

FINANCIAL HIGHLIGHTS 2022









Investments

2022 Rs. 3,092 Million



Profit After Tax

2022 Rs. 347 Million



Earnings Per Share

2022 Rs. 4.82



Investment Income

2022 Rs. 268 Million



CONTENTS

02	Corporate Information
03	Our Board of Directors
04	Our Vision & Our Mission
08	Our Products
11	Organizational Structure
12	Our Management
16	Chairman's Review
17	Chairman's Review - Urdu
18	President's Message
20	Directors' Report to members of the Group
29	Directors' Report to members of the Group - Urdu
30	Directors' Report
39	Directors' Report - Urdu
40	Statement on Risk Management and Internal Control
42	Statement on Risk Management and Internal Control - Urdu
43	Principal Risks and Uncertainties Facing the Company
47	Principal Risks and Uncertainties Facing the Company - Urdu
48	Board Committees
52	Financial Calendar
53	Financial Analysis
63	Statements and Reports
68	Financial Statements
273	Pattern of Shareholding
276	Notice of Annual General Meeting
286	Notice of Annual General Meeting - Urdu
287	Form of Proxy

CORPORATE INFORMATION

ANNUAL REPORT 2022

Board of Directors

Lt Gen Naveed Mukhtar (Retd)

Chairman

AVM Mohammad Athar Shams (Retd)

Member

Rizwan Ullah Khan

Member

Brig Mukhtar Ahmed (Retd)

Member

Malik Riffat Mahmood

Member

Mr. M. Munir Malik

Member

Mr. Imran labal

Member

Ms. Saima Akbar Khattak

Member

President & Chief Executive Officer

Mr. Abdul Waheed

Chief Financial Officer

Mr. Suleman Khalid

Company Secretary

Mr. Haseeb Gul

Head of Internal Audit

Mr. Ali Noor

Executive, Risk Management & Compliance Committee

AVM Mohammad Athar Shams (Retd)

Chairman

Rizwan Ullah Khan

Member

Brig Mukhtar Ahmed (Retd)

Member

Mr. Abdul Waheed

Member

Audit Committee

Mr. M. Munir Malik

Chairman

Malik Riffat Mahmood

Member

Brig Mukhtar Ahmed (Retd)

Member

Ethics, Human Resource and Remuneration Committee

Mr. Imran labal

Chairman

Brig Mukhtar Ahmed (Retd)

Member

Mr. Abdul Waheed

Member

Underwriting, Reinsurance & Coinsurance Committee

AVM Mohammad Athar Shams (Retd)

Chairman

Mr. Zaheer Abbas

Member

Mr. Shahzad Ameer

Member

Mr. Shahzad Munir

Member

Claims Settlement Committee

Malik Riffat Mahmood

Chairman

Mr. Abdul Waheed

Member

Mr. M. Qasim

Member

Mr. Nadeem Ahmad

Member

Investment Committee

Malik Riffat Mahmood

Chairman

Mr. M. Munir Malik

Member

Mr. Abdul Waheed

Member

Mr. Suleman Khalid

Member

Mr. Shahid Qayyum

Member

External Auditors

Yousuf Adil

Chartered Accountants

Islamabad

Shariah Compliance Auditors

S.M. Suhail & Co. Chartered Accountants Islamabad

Shariah Advisor

Mufti Ehsan Waguar

Legal Advisors

Hassan Kaunain Nafees

Bankers

Askari Bank Limited

Allied Bank Limited

Habib Bank Limited

The Bank of Punjab

Bank Alfalah Limited

Summit Bank Limited

NRSP Microfinance Bank Limited

Silk Bank Limited

Faysal Bank Limited

Bank Al Habib Limited

Meezan Bank Limited

Finca Microfinance Bank Limited

Zarai Taraqiati Bank Limited

Samba Bank Limited

United Bank Limited

U Microfinance Bank Limited

JS Bank Limited

The Bank of Khyber

Al Baraka Bank Limited

Punjab Provincial Cooperative Bank Limited

Registrar & Share Transfer Office

THK Associates (Private) Limited

32-C, Jami Commercial Street # 2,

DHA Phase 7, Karachi 75400, Pakistan. PABX: +92 (021) 111-000-322

FABA. +92 (021) 111-000-3

Direct: +92 (021) 35310188 Fax: +92 (021) 35310191

Registered Office/Head Office

3rd Floor, AWT Plaza, The Mall,

Rawalpindi, Pakistan

Ph: +92-51-9028101-2

Fax: +92-51-9272424 Email: info@agico.com.pk

OUR BOARD OF DIRECTORS



Lt Gen Naveed Mukhtar Chairman (Retd)



AVM Mohammad Athar Shams (Retd)



Mr. Rizwan Ullah Khan



Brig Mukhtar Ahmed



Malik Riffat Mahmood



Mr. Imran Iqbal



Mr. M. Munir Malik



Ms. Saima Akbar Khattak









OUR **PRODUCTS**



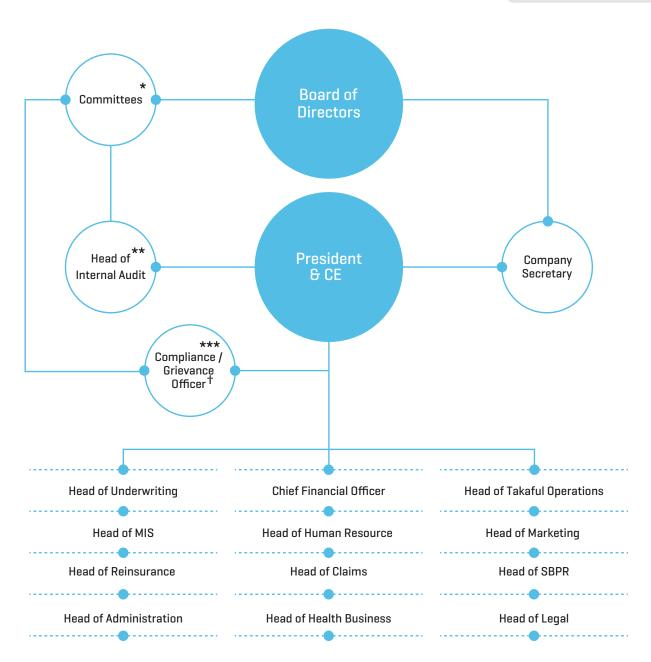




ORGANIZATIONAL

STRUCTURE

ASKARI GENERAL INSURANCE CO. LTD



*Committees include the following:-

- Audit Committee
- Executive, Risk Management & Compliance Committee
- Ethics, Human Resource and Remuneration Committee
- Underwriting, Reinsurance & Coinsurance Committee
- Claims Settlement Committee
- Investment Committee

- ** Internal Audit functionally reports to the Audit Committee
- *** Compliance Officer functionally reports to the Executive, Risk Management & Compliance Committee
- † Grievance Officer functionally reports to Claims Settlement Committee

OUR MANAGEMENT

Rana Shahbaz Ahmed Head of Marketing Mr. Suleman Khalid Chief Financial Officer

Mr. Zahid Mehmood Chaudhry Head of Human Resource Mr. Mustafa Salman Pasha Head of Strategic Business Planning & Relations



Mr. Zaheer Abbas Head of Underwriting

Mr. Shahzad Ameer Head of Reinsurance

Mr. Anwar Ahmed Malik Head of Compliance / Grievance Function

Mr. Muhammad Qasim Head of Claims



OUR MANAGEMENT

Mr. Raza Ali Head of Takaful Operations

Mr. Muhammad Hassan Shafique Head of Risk Management

Mr. Hassan Aziz Rana Head of Legal Affairs





CHAIRMAN'S REVIEW

ANNUAL REPORT 2022

Esteemed Shareholders,

I am pleased to present this review on overall performance of Askari General Insurance Company Limited during yet another challenging year for the businesses primarily because of economic and political instability. I will be sharing the role played by the Board of Directors in dealing with these challenges.

During 2022, we remained committed towards our internal and external stakeholders. Our priority was to continue the growth trajectory we have built over the past decade, by taking care of our workforce we were able to achieve highest-ever Gross Premium Written of Rs 4.5 billion which reflects an increase of 12% over last year. The Board continues to provide guidance towards anchoring the Company towards growth while managing macro and micro risks associated with the business environment. Profit contribution from Window Takaful Operations was also registered during the year.

The Company registered an increase in the bottom line as the profits of the Company increased by 7% over the last year. The underwriting profits suffered a decline of 4% due to inflation, squeezing margins and rising claim costs. PKR depreciation faced during 2022 also contributed negatively to the operational performance of the company.

During the year Super Tax for two years was imposed on profits of the company which led to decline in EPS of the company from last year. Despite a decline in the EPS of the company, the Board committed to its return towards the shareholders and

recommended a disbursement of 29% (Rs. 2.9 per share) final cash dividend for the year 2022.

Reflecting a continued recognition of the financial strength of the Company both PACRA and VIS Credit Rating agencies awarded Insurer Financial Strength rating as Double A+ (AA+).

On governance side, members of the Board actively contributed towards giving a direction to the management to steer through the economic challenges.

We are also grateful to our clients and shareholders for their continued trust, which has been the cornerstone of our continued success. I would also like to thank the Securities & Exchange Commission of Pakistan, Insurance Association of Pakistan, and our reinsurers for their continued support.

I am confident that the Company will overcome the challenges and regain its growth trajectory on the on the back of guidance of Board of Directors, innovative product portfolio while continuing to focus on continuously improving client experience with the Company.



Lt Gen Naveed Mukhtar (Retd)

Chairman

Rawalpindi March 15, 2023

ASKARI GENERAL INSURANCE CO. LTD

معزز شيئر ہولڈرز،

مجھے عسکری جبزل انشورنس کمپنی لمیٹڈ کی مجموعی کار کردگی ہے بارے میں یہ جائزہ پیش کرتے ہوئے خوشی ہور ہی ہے کہ بنیادی طور پر معاشی اور سیاسی عدم استحکام کی وجہ سے کاروبار کے لیے ایک اور مشکل سال ہے۔ میں ان چیلنجوں سے نمٹنے کے لیے بورڈ آف ڈائر یکٹرز کے کردار کو شیئر کروں گا۔

2022 کے دوران، ہم اپنے اندرونی اور بیرونی اسٹیک ہولڈرز کے لیے پرعزم رہے۔ ہماری ترجیح اس ترقی کی رفتار کو جاری رکھنا تھی جو ہم نے گزشتہ دہائی کے دوران بنایا ہے، اپنی افرادی قوت کا خیال رکھتے ہوئے ہم 4.5 بلین روپے کی اب تک کی بلند ترین مجموعی پر بمیم تحریر کرنے میں کامیاب ہوئے جو گزشتہ سال کے مقابلے میں 12 فیصد اضافے کی عکاس کرتا ہے۔ بورڈکارو باری ماحول سے وابستہ میکرواور مائیکروخطرات کا انتظام کرتے ہوئے کمپنی کو ترقی کی طرف لے جانے کے لیے رہنمائی فراہم کرتا رہتا ہے۔ ونڈو تکا فل آپریشنز سے منافع کا حصہ بھی سال کے دوران درج کیا گیا۔

کمپنی نے باٹم لائن میں اضافہ درج کیا کیونکہ کمپنی کے منافع میں پچھلے سال کے مقابلے میں 7 فیصداضافہ ہوا ہے۔انڈر رائنگ منافع میں افراط زر، نچوڑنے والے مار جن اور دعوے کے بڑھتے ہوئے اخراجات کی وجہ سے 4 فیصد کی کی کاسامنا کر ناپڑا۔ 2022 میں روپے کی قدر میں کی نے بھی کمپنی کی آپریشنل کار کردگی میں منفی کردار اداکیا۔

سال کے دوران کمپنی کے منافع پر 2 سال کے لیے سپر ٹیکس عامد کیا گیا جس کی وجہ سے کمپنی کے ای پی ایس میں گزشتہ سال کے مقابلے میں کمی واقع ہوئی۔ کمپنی کے ای پی ایس میں کمی کے باوجود، بورڈ نے خصص یافتگان کی طرف اپنی والیسی کاعزم کیااور سال 2022 کے لیے 29 فیصد (2.9روپے فی شیئر) حتی نقد منافع کی تقسیم کی سفارش کی۔

پی اے سی آ راےاور وی آئی ایس کریڈٹ رٹینگ ایجنسیوں نے کمپنی کی مالی طاقت کی مسلسل شاخت کوظاہر کرتے ہوئے بیمہ کنندہ کی مالی طاقت کی درجہ بندی کو ڈبل اے پلس محے طور پر نوازا۔

گور منس کی طرف، بورڈ کے اراکین نے معاثی چیلنجول سے نمٹنے کے لیے انتظامیہ کو ہدایت دینے کے لیے فعال کردار اداکیا۔

ہم اپنے کلا کنٹس اور شیئر ہولڈرز کے مسلسل اعتاد کے لیے ان کے شکر گزار ہیں، جو ہماری مسلسل کامیابی کاسٹگ بنیاد ہے۔ میں سیکیور ٹیز اینڈ ایکیچنج کمیشن آف پاکتان، انشورنس ایسوسی ایشن آف پاکتان، اور ہمارے ری بیمہ کنندگان کا بھی مسلس حمایت کاشکریہ ادا کر ناچاہوں گا۔

مجھے یقین ہے کہ کمپنی چیلنجوں پر قابو پالے گی اور کمپنی کے ساتھ کلائٹ کے تج بے کومسلسل بہتر بنانے پر توجہ مر کوز کرتے ہوئے بورڈ آف ڈائریکٹرز کی رہنمائی، اختراعی پروڈکٹ پورٹ فولیو کی پشت پراپی ترقی کی رفتار کو دوبارہ حاصل کرے گی۔

لیفتیننٹ حبزل نوید مختار (ر) راولپنڈی

چيئر مين 15 مارچ 2023







PRESIDENT'S MESSAGE

ASKARI GENERAL INSURANCE CO. LTD

In 2022, Pakistan faced economic challenges, devastating floods and rapid changes in government and subsequent political chaos. The current account deficit spurred a financial crisis whereby the import-driven nature of Pakistan's economy suffered with the depreciation of PKR in terms of higher commodity and finished good prices. The policy rate was jacked up to 16% by the end of year 2022; which resulted in reduced bank lending. Shadows over IMF program review and thin forex reserves reduced the imports and resulting exports thereby negatively impacting the related insurance business.

The general insurance industry gross premium revenue grew nearly 30 per cent in 2022. The sharp increase in the revenues was primarily associated with depreciation of PKR. The size of paid claims rose considerably mainly due to high inflation, fire incidents at multiple industrial units and floods, in which more than 33 million people and 113 districts were affected across Pakistan. Depreciation of the Pakistani rupee against USD triggered challenge for the insurance industry whereby international reinsurers, due to their revenue and profitability declining in USD terms, started tightening reinsurance capacities for Pakistan's general insurance industry.

Your company posted a 12% growth in Gross Premiums Underwritten (Including Takaful Contribution). Underwriting profits of Rs. 186 million were recorded with a slight decline of 4% over previous year. Investment income of the company increased by 6% over previous year. Your company was subjected to 4% Super Tax on two years profit owing to which it's Earning Per Share (EPS) dropped by 5% to Rs. 4.82 per share.

The new financial year will bring in its own set of challenges which are already lined up. We are well prepared to sail through these turbulent times and hope that 2023 would be a gateway to prosperity and stability for Pakistan.

The journey of profitability, innovation and excellence would not have been possible without the continued support and belief of the clients, employees, business partners and regulators. We look forward to serving and working closely with all stakeholders.

49

Mr. Abdul Waheed
President & Chief Executive

DIRECTORS' REPORT

Unconsolidated financial information for the year 2022

ANNUAL REPORT 2022

On behalf of the Board of Directors, we are pleased to present the Directors' Report of Askari General Insurance Company Limited (the Company) along with Audited Unconsolidated Financial Statements and the Auditors' Report thereon for the year ended December 31, 2022.

ECONOMIC REVIEW

Pakistan's economy has been facing various challenges in recent years, including a large trade deficit, high inflation, and a heavy debt burden. These challenges further accelerated in year 2022 where political uncertainty pushed the economic uncertainty even further. The Pakistani rupee has been on a steep depreciation against the US dollar, which has sent the inflation skyrocketing. Moreover, the country's foreign exchange reserves have stayed extremely thin.

The general insurance industry in Pakistan has faced several challenges, including intense competition, high claim costs and economic instability. The industry has struggled to maintain underwriting profitability. The intense competition has led to companies offering lower premiums and broader coverage, ultimately leading to a high claim ratio.

The devaluation of the Pakistani rupee has also impacted the industry, as it has resulted in higher reinsurance costs for insurance companies. With reinsurers' revenue and profitability declining in USD terms, Pakistan's general insurance industry is losing ranks in reinsurer's priorities.

During 2022, SBP raised the policy rate to 16%, to moderate the aggregate demand and control the rising Current Account Deficit (CAD). This has negatively affected the overall business activity and resultantly the insurance industry as well.

AGICO in 2022

The Company, despite challenging economic conditions, successfully managed to underwrite a gross premium of Rs. 4.5 billion (inclusive of Rs. 456 million of Takaful contribution) in the year 2022 (2021: Rs. 4.0 billion). During 2022, the Company's prime focus was to improve its underwriting performance, maintaining better liquidity and retention of clientele. Profit after tax and Earning Per Share (EPS) were 347 million and 4.82 per share in the year 2022.

KEY HIGHLIGHTS CREDIT RATING

The Company has maintained Insurer Financial Strength Rating of "AA+" in the year 2022, awarded by both Pakistan Credit Rating Company Limited (PACRA) and VIS credit rating agency, with stable future outlook.

DIGITAL INITIATIVES

IMS ERP undergoes continuous evolution every year, driven by advancements in architecture and technology. To accommodate these changes, we are adopting an SOA-based architecture that enables our core ERP to seamlessly integrate data injection and reporting across multiple channels. Additionally, we are transitioning our application implementation to native technologies, allowing us to cater to all devices using a single application. To ensure rapid data retrieval, we are also implementing intermediate No-SQL databases. Our primary objective is to provide exceptional customer service, which can be a major challenge given the vast and diverse customer base we serve. With the proliferation of digital channels and the rise of mobile devices, customer engagement tactics have become increasingly complex. Therefore, we have tailored our ERP to be highly configurable, allowing us to meet the unique needs of our clients. Finally, we have implemented a comprehensive risk management and IT security system, which helps us safeguard critical assets and navigate the changing boundaries between client and insurer in the context of cyber risk.

The MIS team at AGICO has developed all the modules for our business processes in-house. These modules are interlinked and provide a unified environment for working with the same data lifecycle. Our main advantage lies in the fact that we have developed these modules internally. We use data analytics tools to augment our core ERP and deliver customer-facing apps and web portals. By developing these tools in-house, we can keep pace with the latest market trends and incorporate quality assurance and controls into our business processes to handle changing market conditions.

LISTED COMPANIES (CODE OF CORPORATE GOVERNANCE) REGULATIONS, 2019 & CODE OF CORPORATE GOVERNANCE FOR INSURERS, 2016

Listed Companies (Code of Corporate Governance) Regulations, 2019 (Regulations) and Code of Corporate Governance for Insurers, 2016 are applicable to the Company. The Company has duly complied with the provisions of these Regulations. A Statement of Compliance in this regard can be viewed at page xx.

DIVIDEND DISTRIBUTION

The Board of Directors has recommended a final cash dividend of Rs. 2.90 per share to the shareholders whose names appear in the share register of the Company at the start of the book closure period.

PERFORMANCE REVIEW

The key performance indicators of the Company are summarized below:

	31 December	
	2022	2021
	(Rupees in t	thousand)
Gross premium written (Inclusive of Takaful Contribution)	4,500,148	4,009,173
Net premium revenue	2,427,949	2,172,782
Net claims	1,548,191	1,377,015
Underwriting profit	186,438	193,743
Investment, Rental and other income	326,990	276,949
Profit before tax - General Insurance Operations	478,661	449,385
Profit before tax - Window Takaful Operations (OPF)	61,369	54,849
Profit after tax	346,589	366,879
Earnings per share (Rs.)	4.82	5.10
	•	

SEGMENT WISE PERFORMANCE ANALYSIS

The segment wise performance analysis for each class of business is as follows:

Motor

Motor segment shown a considerable growth in business, as a result, it became the highest contributor in overall business with gross premium written of Rs. 1291 million (2021: 1166 million). Business mix of this segment is 29% of total gross premium written in the year 2022. This segment reported contribution of Rs. 457 million (2021: Rs 448 million).

Accident & Health

Health segment was the second significant contributor towards the total underwritten premium. This segment secured business of Rs. 1063 million in the year 2022 (2021: Rs. 1095 million), which translated to a share of 24% (2021: 27%) of the total business portfolio. This segment reported contribution of Rs. 112 million (2021: Rs. 11 million).

Miscellaneous

This segment comprises of engineering insurance, bond insurance, crop insurance, travel insurance etc. Business mix of this segment is 21% of underwritten business in 2022 with gross premium underwritten of Rs. 960 million in 2022 (2021: 847 million). This segment reported contribution of Rs. 201 million (2021: Rs 242 million).

Fire & Property Damage

Gross premium underwritten for this segment was Rs. 815 million in the year 2022 (2021: Rs. 624 million). This segment contributed 18% towards total gross premium of the Company in the year 2022 (2021: 16%). The contribution from this segment in the year

2022 was Rs. 85 million (2021: Rs. 78 million).

Marine, Aviation & Transport

This segment contributed 8% to our total business underwritten in 2022 with gross premium underwritten of Rs. 371 million (2021: Rs. 277 million). This segment reported contribution of Rs. 85 million in the year 2022 (2021: Rs. 66 million).

Investment, Rental and other Income

Overall Investment and other income increased by 18% to Rs. 327 million in the year 2022, as compared to Rs. 277 million for the year 2021. Increase in investment and other income was majorly due to high policy rate and investment in fixed income securities during the year 2022.

WINDOW TAKAFUL OPERATIONS

Window Takaful Operations (WTO) have been continuously adding volume and profitability towards business of the Company and we expect this trend to continue in the coming years as well.

The written contribution from WTO during 2022 was Rs. 458 million (2021: Rs. 403 million) while the profit from Operator's Fund for the year 2022 was Rs. 61 million as compared to Rs. 55 million of 2021.

CONTRACT FOR TRACKING AND OTHER SERVICES

In accordance with section 208(2) of Companies Act, 2017, we would like to inform the shareholders that the Company has continued its contract for provision of tracking and other services with Asktech (Pvt.) Ltd, a subsidiary of the Company. Tracking services have been sought to minimize the risks in motor insurance business. We have ensured that the transactions with the said company are on arm's length.

AUDITORS

External Auditors

Yousuf Adil Chartered Accountants audited the financial statements of the Company for the year 2022 and being re-eligible, presented themselves for reappointment.

Shariah Compliance Auditors

S.M. Suhail & Co. Chartered Accountants, being re-eligible for reappointment, as Shariah Compliance Auditors of the company, as required under Takaful Rules 2012, were reappointed in the Board meeting held on 15th March 2023.

CORPORATE AND FINANCIAL REPORTING FRAMEWORK Statement of Directors Responsibilities

In compliance with the Corporate and Financial Reporting Framework of the Code of Corporate Governance, the Directors confirm the following:

The financial statements, together with the notes forming an integral part of these statements, have been prepared by the management of the Company in conformity with the Companies Act, 2017 and the Insurance Ordinance 2000; present fairly its state of affairs, the results of its

DIRECTORS' REPORT

Unconsolidated financial information for the year 2022

ANNUAL REPORT 2022

- operations, cash flows and changes in equity.
- Proper books of accounts of the Company have been maintained.
- Appropriate accounting policies have been consistently applied in preparation of these financial statements and accounting estimates are based on reasonable and prudent judgment.
- International Accounting Standards, International Financial Reporting Standards or any other regulation or law (including but not limited to the Shariah guidelines I principles) as applicable in Pakistan, have been followed in preparation of financial statements and any departure there from has been adequately disclosed;
- The system of internal controls is sound in design and has been effectively implemented and monitored throughout the year.
- There are no significant doubts upon the Company's ability to continue as a going concern.
- There has been no material departure from the best practices of corporate governance.
- There are no statutory payments on account of taxes, duties, levies and charges which are outstanding as at 31 December 2022, except as disclosed in the financial statements. All such dues primarily related to the dues of last month of the financial year 2022 and were subsequently deposited in Government treasury in time.
- The related party transactions are approved or ratified by the Audit Committee and the Board of Directors.

Board Performance Evaluation

The Company's Board of Directors undergoes a self-evaluation exercise each year against a set of parameters. This evaluation is performed primarily to assist the Board in evaluating its quality of governance as it enables the Board members to perform their roles and responsibilities more effectively towards progress of your Company. This self-evaluation is carried out under an evaluation methodology based on certain parameters.

The evaluation exercise addresses areas of critical importance which include, but are not limited to, the following:

- Apprising the basic organization of the Board of Directors
- Assessment of overall roles and responsibilities of the Board members
- Effectiveness and efficiency of the operation of the Board and its Committees; and
- Assess performance and participation of individual Board members

The result of the Board's self-assessment of its overall performance was satisfactory against the set criteria.

Directors' Remuneration Policy

To comply with the relevant legal requirements and Articles of Association, the Company has policy with respect to the remuneration of Chairman, Non-Executive, Executive and Independent Directors. Directors are only paid a fee for attending the meetings of the Board and its sub-committees and are also reimbursed for expenses borne by them in that regard, as per the Articles of Association.

Key Financial Data

Key operational and financial data for the last 6 years is annexed at page 60 of the Annual Report.

Value of investments in Provident Fund and Gratuity Fund

The value of investments in provident fund and gratuity fund, on the basis of audited accounts, as at 31 December 2022 was:

Name of Fund	2022	2021
	Rupees in	Millions
Employees' Provident Fund	134	113
Employees' Gratuity Fund	181	143

Composition of Board

a.

Male

At present, the total number of directors are Nine (09) as per the following:

Eight (08)

	1110.10	2.9.1. (00)
b.	Female	One (01)
Categor	у	Name of Director
Independent Directors Mr. M. Munir Malik Mr. Imran Iqbal		THE THE THE STATE OF THE STATE
Non-Executive Directors		Lt Gen Naveed Mukhtar (Retd) AVM Mohammad Athar Shams (Retd) Rizwan Ullah Khan Brig Mukhtar Ahmed (Retd) Malik Riffat Mahmood
Executiv	e Directors	Mr. Abdul Waheed
Female Director		Ms. Saima Akbar Khattak

The number of elected/nominated directors on the Board are eight (8) whereas the Chief Executive is a "deemed director" under section 183(3) of the Companies Act, 2017.

During the year, non-executive directors of the Company, Rizwan Ullah Khan and Brig Mukhtar Ahmed (Retd) were appointed; therefore filling the casual vacancy.

Board Meetings

During the year 2022, five meetings of the Board of Directors were held. Attendance in those meetings, by each of the director (at the Board of the Company in 2022) was as follows:



Name of Director	Meetings Attended
Lt Gen Naveed Mukhtar (Retd)	5
AVM Mohammad Athar Shams (Retd)	5
Rizwan Ullah Khan	4
Brig Mukhtar Ahmed	4
Malik Riffat Mahmood	5
Mr. Imran Iqbal	5
Mr. M. Munir Malik	3
Ms. Saima Akbar Khattak	4

The Board granted leave of absence to those directors who could not attend the Board Meetings. The list of the Board Committees, their composition and Terms of references are given at page xxxx of this report.

Pattern of Shareholding

The pattern of shareholding is given at page 273 of this report. There was no trading in shares of the Company by the Directors, Chief Executive Officer, Chief Financial Officer, Company Secretary and their spouses and minor children.

Statement on Risk Management and Internal Controls

The statement on Risk Management and Internal Controls is given at page 40 of this report.

Principal Risks and Uncertainties Facing the Company

The information relating to principal risks and uncertainties faced by the Company is given at page 43 of this report.

Board Committees

During the year 2022, the Audit Committee held five meetings whereas Ethics, Human Resource & Remuneration Committee held two meetings. The composition of the Board Committees and their terms of references are given at page 48 of this report.

Further, the Company has four sub committees of the Board which cover the core areas of business; these are Underwriting, Reinsurance & Coinsurance Committee, Claims Settlement Committee, Executive, Risk Management & Compliance Committee, and Investment Committee. The names of members and the terms of references of these committees are given at page 49 of this report.

OUTLOOK

Pakistan economy is passing through challenging phase. A vigilant approach would be adopted to cater the business risks. We strive to maintain a balance between growth, profitability, and liquidity. Further, with a blend of insurance expertise together with well-established and implemented internal controls system, improved IT systems and dedicated team who strives to achieve higher business levels as well as profits, even at most difficult times, gives us confidence to achieve success at times ahead.

ACKNOWLEDGMENTS

We would like to take this opportunity to thank our Regulators, the Insurance Association of Pakistan (IAP), for their continued support, and our valued reinsurers and other stakeholders for their trust and confidence in us. Finally, we place on record our appreciation for the commitment and hard work of our employees towards the growth of the Company.

For and on behalf of the Board

Abdul Waheed
President & Chief Executive

Lt Gen Naveed Mukhtar (Retd) Chairman – Board of Directors

Rawalpindi March 15, 2023

ڈائر بیٹر کی رپورٹ سال2022کے لیے غیر مربوط مالی معلومات

اعترافات

ہم اس موقع پر اپنے ریگولیٹرز، انشورنس ایسو کی ایشن آف پاکستان (IAP) کاشٹر سے ادا کرنا چاہیں گے کہ ان کی مسلس عمایت، اور ہمارے قابل فقدرری بیمہ کنندگان اور دیگر اسٹیک ہولڈرز کا ہم پر اعتاد اور بجر وسہ ہے۔ آخر میں، ہم کمپنی کی ترقی کے لیے اپنے طاز مین کے عزم اور محنت کی تعریف کرتے ہیں۔

بور ڈے لیے اور اس کی جانب سے

لیفٹینٹ جزل نوید مختار (ر) چیئرمین - بورڈا آف ڈائریکٹرز

ئېدالوحيد مار ادر چند رانگزیج

راولپنڈی

15 مارچى, 2023

يور ڈ میٹنگز

سال 2022 کے دوران بورڈآف ڈائریکٹرزکے پانچ اجلاس ہوئے۔ان اجلاسوں میں ہر ایک ڈائریکٹر (2022 میں کمپنی کے بورڈ میں) کی حاضری حسب ذیل تھی:

میٹنگز میں شرکت کی۔	ڈائریکٹر کا نام
5	لیفشینٹ جزل نوید مختار (ر)
5	اے وی ایم مجمد اطهر نشمس (ر)
4	ر خوان الله خان
4	بریگیڈیئر مختاراحمہ (ر)
5	ملک رفعت محمود
5	جناب عمران اقبال
3	جناب ايم منير ملك
4	محترمه صائمه اكبر خنك

بورڈ نے ان ڈائر یکٹرز کو غیر حاضری کی چھٹی دے دی جو بورڈ کے اجلاس میں شرکت نہیں کر کے۔ بورڈ کمیٹیوں کی فہرست، ان کی تشکیل اور حوالہ جات کی شرائط اس رپورٹ کے صفحہ 60 پر دی گئی ہیں۔

شيئر ہولڈ نگ کانمونہ

شیئر ہولڈنگٹ کانمونداس رپورٹ کے صفحہ 273 پر دیا گیا ہے۔ ڈائر کیٹرز، چیف ایگزیکٹوآ فیسر، چیف فنانشل آفیسر، کمپنی سیکرٹری اور ان کی شریک حیات اور نابالغ بچوں کی طرف ہے کمپنی کے شیئرز میں کوئی تجارت نہیں ہوئی۔

رسك مينجمنث اور اندر وني كشرولزير بيان

رسک مینجمنٹ اور انٹرنل کٹٹرولز کا بیان اس رپورٹ کے صفحہ 40 پر دیا گیا ہے۔

کمپنی کو در پیش بنیادی خطرات اور غیریقینی صور تحال

کمپنی کو در پیش بنیادی خطرات اور غیر تقینی صورتحال سے متعلق معلومات اس رپورٹ کے صفحہ 43 پر دی گئی ہیں۔

بورڈ کمیٹیال

سال 2022 کے دوران، آڈٹ کمیٹی نے پانچ اجلاس منعقد کیے جبکہ اخلاقیات، انسانی وسائل اور معاوضے کی کمیٹی نے دواجلاس منعقد کیے۔ بورڈ کمیٹیوں کی تشکیل اور ان کے حوالہ جات کی شرائطاس رپورٹ کے صفحہ 48 پر دی گئی ہیں۔

مزید، کمپنی کے پاس پورڈ کی چارذ بلی کمیٹیاں ہیں جو کاروبار کے بنیادی شعبوں کااحاط کرتی ہیں۔ یہ انڈر رائنگ، ری ہیمہ اور کوانشور نس کمیٹی، کلیمز سینطمنٹ کمیٹی، ایگزیکٹو، رسک مینجنٹ اینڈ کسپلائنس کمیٹی، اورانویسٹمنٹ کمیٹی ہیں۔ اراکین کے نام اوران کمیٹیوں کے حوالہ جات کی شرائط اس رپورٹ کے صفحہ 49 پر دیے گئے ہیں۔

نقظه نظر

پاکتنانی معیشت مشکل دور سے گزر رہی ہے۔ اگرچہ صور تحال سے نکنا، موجودہ منظر نامے میں کاروبار کی ترقی کائی مشکل ہے۔ کاروباری خطرات سے مثنے کے لیے چوکس انداز اپنایا جائے گا۔ ہم ترقی، منافع اور کیکو ٹی ترادر کھنے کی کوشش کرتے ہیں۔ مزید برآں، اچھی طرح سے قائم اور مافذ کردہ اندرونی کھڑول سٹم کے ساتھ ساتھ انثورنس کی مہارت کے امتزاج کے ساتھ ، بہترآئی ٹی سسٹمزاور سرشار ٹیم جو املی کاروباری سطم کے ساتھ ساتھ منافع حاصل کرنے کی کوشش کرتی ہے، حتی کہ مشکل ترین وقتوں میں بھی، جمیں کامیابی حاصل کرنے کا اعتاد فراہم کرتی ہے۔

ڈائر کیٹر کی ربورٹ سال 2022 کے غیر مربوط مالی معلومات

بور ڈ کی کار کر د گی کا جائزہ

کپنی کا بورڈ آف ڈائر کیٹرز ہر سال پیرامیٹرز کے ایک سیٹ کے خلاف خود تنتینے میں مثل ہے گزرتا ہے۔ یہ تشخییں بنیادی طور پر بورڈ کو اس کے حکمرانی کے معیار کا جائزہ لینے میں مدد کرنے کے لیے کیا جاتا ہے کیونکہ یہ بورڈ کے اراکین کوآپ کی کمپنی کی ترتی کے لیے اپنے کروار اور ذمہ داریوں کوزیادہ مؤثر طریقے سے انجام دینے کے قابل بناتا ہے۔ یہ خود تشخیص مخصوص پیرامیٹرز کی نبیاد پر تشخیصی طریقہ کارکے تحت کیا جاتا ہے۔

تشخیصی مثق اہم اہمیت کے شعبوں پر توجہ دیتی ہے جس میں درج ذیل شامل ہیں، لیکن ان تک محدود نہیں ہیں:

- بور ڈآف ڈائر کیٹرز کی بنیادی تنظیم سے آگاہ کرنا
- بورڈ کے اراکین کے مجموعی کر داروں اور ذمہ داریوں کا اندازہ
 - بور ڈاور اس کی کمیٹیوں کے کام کی تاثیر اور کار کر د گی؛اور
- انفرادی بور ڈکے ارا کین کی کار کرد گی اور شرکت کااندازہ لگانا

ڈائریکٹرزکے معاوضے کی مالیسی

متعلقہ قانونی تقاضوں اور ایسوسی ایشن کے مضامین کی تعمیل کرنے کے لیے، کمپنی کے پاس چیئر مین، مان ایگزیکٹیو، ایگزیکٹو اور آزاد ڈائر کیٹرز کے معاوضے کے حوالے سے پالیسی ہے۔ ڈائریکٹرز کو بورڈ اور اس کی ذیلی کمیٹیوں کے اجلاسوں میں شرکت کے لیے صرف فیس ادا کی جاتی ہے اور ایسو کی ایشن کے آر ٹیکٹر کے مطابق، اس سلسلے میں ان کے ذریعے اٹھائے جانے والے اخراجات کی ادائیگی بھی کی جاتی ہے۔

كليدى مالياتى ديثا

گزشتہ 6 سالوں کا کلیدی آپریشنل اور مالیاتی ڈیٹاسالانہ رپورٹ کے صفحہ XXXپر منسلک ہے۔

یراویڈنٹ فنڈ اور گریجویٹی فنڈ میں سر مابیہ کاری کی قدر

یراویڈنٹ فنڈ اور گریجویٹی فنڈ میں سر مایہ کاری کی قدر ، آ ڈٹ شدہ کھاتوں کی بنیادیر ، جبیبا کہ 31 دسمبر 2022 تک تھی:

2021	2022	فنڈ کا نام
ا میں	روپے کروڑول	
113	134	ايمپلائز پراويڈنٹ فنڈ
143	181	ايمپيائز گريچه ئي فنڈ

بور ڈکی تشکیل

اس وقت ڈائریکٹرز کی کل تعدادآ ٹھے (09) درج ذیل ہے:

آٹھ (08) b. خاتون

نبره	<i>ڈائریکٹر</i> کا نام
آزاد ڈائر پکٹر ز	جناب ایم منیر ملک
	جناب عمران اقبال
نان ایگزیکو دائر یکٹر ز	لیفتنین حبزل نوید مختار (ر)
	اے وی ایم محد اطبر شش (ر)
	ر ضوان الله خان
	بریگیڈیئر مختاراحمہ (ر)
	ملک ر فعت محمود
انگریکوڈائر یکٹرز	جناب عبدالوحيد
خانون دائر يکثر	محترمه صائمه اکبر خنگ

بور ڈمیں منتف/نامز د ڈائر کیٹرز کی تعداد آٹھ (8) ہے جبہ چیف ایگز کیٹو کمپینزایک 2017 کے سیکٹن 183(3) کے تحت ایک "ڈیمڈ ڈائر کیٹر" ہے۔ سال کے دوران، کمپنی کے نان ایگزیمٹوڈائریکٹرز، کی دو خالی آسامیوں پر رضوان اللہ خان اور بریکیٹریئر مختاراحمہ (ریٹائرڈ) کا تقرر کیا گیا۔

ایک (01)

میرین، ابوی ایشن اور ٹرانسپورٹ

اس شعبہ نے 2022 میں ہمارے کل انڈر رائٹ کاروبار میں 8 فیصد کا حصہ ڈالا جس میں مجموعی تحریری پر بیمیم کا 371 ملین (2021: 277 ملین) روپے ہے۔ اس شعبہ نے سال 2022 میں 85 ملین (2021: 66 ملین) روپ کی شراکت دی۔

سرمایه کاری، کرایه اور دیگرآمدنی

مجو عی طور پر سرمایہ کاری اور دیگر آمدنی سال 2022 میں 18 فیصد اضافے کے ساتھ 327 ملین ہو گئی، جو کہ سال 2021 کے لیے 277 ملین تھی۔ سرمایہ کاری اور دیگر آمدنی میں اضافے کی بڑی وجہ سال 2022 کے دوران مقررہ آمدنی کی سیکیور ٹیز میں اعلیٰ پاکسی کی شرح اور سرمایہ کاری تھی۔

ونڈو تکا فل آپریشنز

ونڈو تکا فل آپریشنز (WTO) کمپنی کے کار وبار کے جم اور منافع میں مسلسل اضافہ کررہے ہیں اور ہم امید کرتے ہیں کدید رجمان آنے والے سالوں میں بھی جاری رہے گا۔

2022 کے دوران WTO کی طرف سے تحریری شراکت 458 ملین روپ (2021: 403 ملین روپ) رہی۔ جبکہ سال 2022 کے لیے آپریٹرز فنڈ سے منافع 2021کے 55 ملین روپ کے مقالبے میں 61 ملین روپ ہے۔ ٹریٹنگ اور دیگر خدمات کے لیے معاہدہ

کمپنیزایٹ، 2017کے بیکش 208(2)کے مطابق، ہم ش شراکت داروں کو مطلع کرنا چاہتے ہیں کہ کمپنی نے کمپنی کی ذیلی کمپنی ایٹ Asktech (Pvt.) Ltdکے ساتھ ٹریکنگ اور دیگر غدمات کی فراہمی کے لیے اپنامعاہدہ جاری رکھا ہوا ہے۔ موٹر انشورنس کے کاروبار میں خطرات کو کم کرنے کے لیے ٹریکنگ سرومز کی کوشش کی گئی ہے۔ ہم نے اس بات کو بیٹنی بنایا ہے کہ مذکورہ کمپنی کے ساتھ لین دین آسان ہو۔ سب

بير وني آ ڈيٹرز

یوسف عادل جارٹرڈاکاز نٹنٹس نے سال 2022 کے لیے کمپنی کے مالیاتی گوشواروں کاآڈٹ کیااور دوبارہ اہل ہونے کے بعد خود کو دوبارہ تقرری کے لیے پیش کیا۔

شريعه كميلائنسآ ڈيٹرز

الیں ایم سہبل اینڈ کمپنی چارٹرڈاکاوَنٹنٹس، دوبارہ تقرری کے اہل ہوتے ہوئے، کمپنی کے شریعہ کمپلائنس آڈیٹرز کے طور پر، جیسا کہ ٹکا فل رولز 2012 کے تحت ضروری تھا، 15 مارچ 2023 کو ہونے والی بورڈ میٹنگ میں دوبارہ تعینات کیا گیا۔

كار پوريث اور مالياتي رپور ننگ فريم ورک

ڈائریکٹرز کی ذمہ داریوں کا بیان

کوڈآ ف کارپوریٹ گور منس کے کارپوریٹ اور مالیاتی رپورٹنگ فریم ورک کی تغیل میں، ڈائر یکٹرز درج ذیل کی تصدیق کرتے ہیں:

- مالی گو شوارے، ان گو شواروں کا ایک لازمی حصہ بننے والے نوٹس کے ساتھے، کمپنی کی انتظامیہ نے کمپنیز ایکٹ، 2017 اور انشور نس آرڈیننس 2000 کے مطابق تیار کیے ہیں۔ اس کی حالت، اس کے کاموں کے نتائج، کیش فلواور ایک بیٹن کا مور پر بیش کرتے ہیں۔ اس کی حالت، اس کے کاموں کے نتائج، کیش فلواور ایک بیٹن کا میں میں میں میں ایک بیٹن کو انتظامیہ نے دور پر بیٹن کرتے ہیں۔
 - کمپنی کے کھاتوں کی درست بکس رکھی گئی ہیں۔
 - ان مالیاتی گوشواروں کی تیاری میں مناسب اکاؤنٹنگ پالیسیوں کامسلسل اطلاق کیا گیا ہے اور اکاؤنٹنگ کے تخیینے معقول اور دانشمندانہ فیصلے پر مبنی ہیں۔
- بین الاقوامی اکاؤنٹنگ اشینڈر ڈز، اعثر میشنل فنانشل رپور ننگ اشینڈر ڈزیا کوئی دوسرا ضابطہ یا قانون (بشمول شرعی رہنما خطوط ااصولوں تکث محدود نہیں) جبیبا کدیا پکتان میں لا گو ہوتا ہے، مالیاتی گوشواروں کی تیاری میں بیروی کی گئی ہے اور وہاں ہے کسی بھی انحراف کامناسب طور پر انکشاف کیا گیا ہے۔
 - اندرونی کشرولز کا نظام ڈیزائن کے لحاظ سے درست ہے اوراسے یورے سال مؤثر طریقے سے لا گواور مانیٹر کیا گیا ہے۔
 - جاری تشویش کے طور پر فمپنی جاری رکھنے کی صلاحیت پر کوئی خاص شک نہیں ہے۔
 - ا کار اوریٹ گورننس کے بہترین طریقوں سے کوئی مادی انحراف نہیں ہوا ہے۔
- مسیسے دیو ٹر اور چار بڑ کی مد میں کوئی قانونی اوائیگیاں نہیں ہیں جو کہ 31 و سمبر 2022 تک بقایا ہیں، سوائے اس کے کہ مالی بیانات میں ظاہر کیا گیا ہو۔ اس طرح کے تمام واجبات بنیادی طور پر مالی سال 2022 کے آخری میں جع کرائے گئے تھے۔
 - متعلقہ فریق کے لین دین کوآ ڈٹ کمیٹی اور بورڈآف ڈائر بکٹر زکے ذریعے منظور یا توثیق کیا جاتا ہے۔

ڈائر بیٹر کی ربورٹ سال 2022 کے لیے غیر مربوط مالی معلومات

ANNUAL REPORT 2022

ڈیویڈنڈ ڈسٹری ہیوشن

بور ڈآف ڈائریکٹرزنے 2.90 روپے فی شیئر کے حتمی نقد منافع کی سفارش کی ہےان شیئر ہولڈرز کو جن کے نام بک بند ہونے کی مدت کے آغاز پر کمپنی کے شیئر رجشر میں ظاہر ہوتے ہیں۔

کار کروگی کا جائزہ

. کمپنی کی کار کردگی کے اہم اشاریوں کاخلاصہ ذیل میں دیا گیا ہے:

تمبر	31 د مجبر	
2021	2022	
رمیں)	(روپے مزا	
4,009,173	4,500,148	
2,172,782	2,427,949	
1,377,015	1,548,191	
193,743	186,438	
276,949	326,990	
449,385	478,661	
54,849	61,369	
366,879	346,589	
5.10	4.82	

شعبه واركار كردگى كا تجزيه

کار وبار کے ہر طبقے کے لیے سیگنٹ وائز کار کردگی کا تجزیہ حسب ذیل ہے:

موثر

موٹر کے شعبہ نے کاروبار میں خاطر خواہ ترتی د کھائی، نتیجاً، یہ مجموعی طور پر کاروبار میں سب ہے زیادہ شراکت دارین گیا جس کا مجموعی پر پیم ا 1291 ملین (2021 نامائین) روپے لکھا گیا۔ اس شعبہ کابزنس سال 2022 میں کھیے گئے کل مجموعی پر پیم 2014 فیصد ہے۔ اس شعبہ نے روپے 457 ملین (2021 : 448 ملین) روپے کی شراکت دی ۔

حادثه اور صحت

صحت کا شعبہ کل زیر تحریر پر بیمیم میں دوسرااہم حصد دار تھا۔ اس شعبہ نے سال 2022 میں 1063 ملین (2021: 1095 ملین اوپ) کاکاروبار محفوظ کیا۔ ، جو کل کاروباری پورٹ فولیو کے 24 فیصد (2021: 27 فیصد) بنتا ہے۔ اس طبقہ نے 112 ملین (2021: 11 ملین) روپے کی شراکت دی۔

متفرق

اس شعبہ میں انجینئرنگ انثورنس، بانڈ انثورنس، کراپ انثورنس، ٹریول انثورنس وغیروشامل ہیں۔اس شعبہ کا مشتر کھ بزنس 2022 میں انڈر رائٹ بزنس کا 21 فیصد ہے جس میں مجموعی پریمیم 2022 میں 960 ملین (2021 847 ملین) رویے کی شراکت دی۔ ملین) کا تحریر جوا۔اس شعبہ نے 201 ملین (2021 242 ملین) رویے کی شراکت دی۔

آ گ اور املاک کا نقصان

اس شعبہ کے لیے زیر تحریر مجموعی پر بیمیم سال 2022 ملین (815 ملین (2021) 624 ملین) روپے تھا۔ اس شعبہ نے سال 2022 ملیں 81 فیصد (2021) 16 فیصد) کمپنی کے کل مجموعی پر بیمیم ملیں حصہ ڈالا۔ سال 2022 ملیں اس شعبہ کی طرف سے تعاون 85 ملین (2021) 75 ملین) روپے رہا۔



ڈائر بیٹر کی ربورٹ سال 2022 کے لیے غیر مربوط مالی معلومات

ASKARI GENERAL INSURANCE CO. LTD

پورڈا آف ڈائر یکٹرز کی جانب ہے، ہمیں عسکری جزل انشورنس کمپنی لمیٹڈ (کمپنی) کے ڈائر یکٹرز کی رپورٹ کے ساتھ 31 دسمبر 2022 کو ختم ہونے والے سال کے لیے آ ڈٹ شدہ غیر مربوط مالیاتی محوشواروں اور اس پر آ ڈیٹرز کی رپورٹ بیش کرتے ہوئے خوشی ہورہی ہے۔

ا قضادی حائزه

پاکتان کی معیشت کو حالیہ برسوں میں مختلف چیلنجز کا سامنارہا ہے، جن میں بڑا تجارتی خسارہ، بلند افراط زر اور قرضوں کا بھاری بوچھ شامل ہیں۔ سال 2022 میں ان چیلنجوں میں مزید تیزی آئی جہاں سیا ک بے بیٹین نے معاشی غیر بیٹین صور تحال کو مزید آگے بڑھادیا ہےاور امریکی ڈالر کے مقابلے پاکتانی روپے کی قدر میں زبر دست گراوٹ ہے جس کی وجہ سے مچھائی آسان کو چھور ہی ہے۔ مزید ہیر کہ ملک کے زر مباد لدکے ذخار انتہائی کم رہ گئے ہیں۔

پاکتان میں حبزل انشورنس انڈسٹری کو کئی چیلنجز کاسامناہے، جن میں شدید مسابقت، زیادہ دعوے کی لاگت اور معاشی عدم ایخکام شامل ہیں۔ صنعت نے انڈر را کننگ منافع کو بر قرار رکھنے کے لیے جدو جہد کی ہے۔ شدید مسابقت کی وجہ سے کپنیاں کم پر میم اور وسیع تر کوری کی پیشکش کرتی ہیں، ہاتھ دعوی کا تناسب بلند ہوتا ہے۔

پاکتانی روپے کی قدر میں کمی نے صنعت کو بھی متاثر کیا ہے، کیونکد اس کے نتیج میں انثورنس کمپنیوں کے لیے دوبارہ بیمہ کی لاگت میں اضافہ ہوا ہے۔ ری بیمہ کنندگان کی آمدنی اور منافع USD کے لحاظ سے کم ہونے کے ساتھ، پاکتان کی حبزل انثورنس انڈسٹری ری بیمہ کنندگان کی ترجیات میں درجہ کھورہی ہے۔

2022 کے دوران، SBP نے مجموعی طلب کو معتدل کرنے اور بڑھتے ہوئے کرنٹ اکاؤنٹ خیارے (CAD) کو کھڑول کرنے کے لیے پالیسی ریٹ کو بڑھا کر 16 فیصد کر دیا ہے۔اس نے مجموعی کاروباری سر گرمیوں اور نیتجاً انشورنس انٹرسٹری کو بھی منفی طور پر متاثر کیاہے۔

2022 میں AGICO کمپنی،

کمپنی مشکل معاشی حالات کے باوجود، کامیابی ہے سال 2022 میں 4.5 بلین (2021: 4.0 بلین روپے) (بشمول تکا فل شراکت کے 456 ملین روپے) کا مجموعی پر بمیم انڈر رائٹ کرنے میں کامیاب رہی۔

سال 2022 کے دوران، کمپنی کی اولین توجہ اپنی انڈر را کننگ کی کار کرد گی محو بہتر بنانا، بہتر کیکو یڈیٹ کو برقرار رکھنا اور کابک کوبر قرار رکھنا تھا۔ سال 2022 میں ٹیکس کے بعد منافع اور فی شیئر کمائی 347 (EPS) ملین اور 4.82 فی شیئر رہی۔

اہم جھلکیاں

كزييْرْ ٹ رٹينگ

۔ کمپنی نے پاکستان کریڈٹ رٹینگ کمپنی لمیٹٹر (PACRA) اور VIS کریڈٹ رٹینگ انجینی دونوں کی جانب ہے مشخکم مستقتل کے آؤٹ لک کے ساتھ سال 2022میں "AA+" کی بیمہ کنندہ کی مالیاتی طاقت کی درجہ بندی بر قرار رکھی ہے۔

د یجیٹل اقدامات

IMS ERP ہر سال سلسل ارتقاء سے گزرتا ہے، جو کہ فن تغییر اور عینالوبی میں پیشرفت کی وجہ ہے ہے۔ ان تبدیلیوں کو ایڈ جسٹ کرنے کے لیے، ہم ایک SOA پنی فن تغییر کو اپنار ہے ہیں جو ہارے بنیاوی SAP بعضر کو جس کے دفیظ امجیکسٹن اور متعدد چیننلز میں رپورٹک کو مربوط کرنے کے تابل بناتا ہے۔ مربد برآل، ہم اپنی اسپیکسٹن کے نفاذ کو مقامی مکینالوجیز میں منتقل کر رہے ہیں، جس ہمیں ایک ہی اسپیکسٹن کا استعال کرتے ہوئے تمام آلات کو پورا کرنے کی اجازت ملتی ہے۔ تیزی ہے ڈیٹا کی بازیافت کو نیٹی کا بازیافت کو نیٹین بازی کے لیے، ہم انٹر میڈیٹ SAC ڈیٹا کی بازیافت کو نیٹین کا استعال کرتے ہم انٹر میڈیٹ کو مربوط کرنے کے لیے، ہم انٹر میڈیٹ SAC ڈیٹوں کو بھی نافذ کر رہے ہیں۔ ہمارائیادی مقصد غیر معمولی محفر مربوس فراہم کر نا ہے، ہو کہ تمارے بیش کردہ وستے اور متوان کو اور موبائل آلات کے عروج کے ساتھ، محفر کی مشخولیت کی حکمت عمل تیزی ہے پیچیدہ ہو گئی ہے۔ لبندا، ہم نے اپنے ERP کو انتہائی قابل ترتیب بنانے کے لیے تیار کیا ہے، جس ہمیں نظر کیٹس کی منظر د ضروریات کو پورا کرنے کی اجازت ملتی ہے۔ آخر میں، ہم نے ایک جامع رسک مینجہنٹ اور آئی ٹی سیکیورٹی سٹم نافذ کیا ہے، جو ہمیں اہم افاقوں کی حفاظت اور سائبر رسک کے نظر میں کا اعتف اور بیر کندہ کے در میان میں جو کو کی صدود کو نیویگیٹ کرنے میں مدد کرتا ہے۔

AGICO میں MIS ٹیم نے اندرون ملک ہمارے کاروباری عمل کے لیے تمام ماڈیو لزیتار کیے ہیں۔ یہ ماڈیول آپس میں جڑے ہیں اور ایک ہی ڈیٹا لائف سا کیکل کے ساتھ کام کرنے کے لیے ایک متحد ماحول فراہم کرتے ہیں۔ ہمارا بنیاد ی فائدہ اس حقیقت میں ہے کہ ہم نے ان ماڈیولز کوائدرونی طور پر تیار کیا ہے۔ ہم اپنے بنیادی ERP کوبڑھانے کے لیے ڈیٹا ایٹائیٹس ٹولز کااستعال کرتے ہیں اور صارفین کو در پیش ایپس اور ویب پور طُنز فراہم کرتے ہیں۔ ان ٹولز کوائدرون ملک تیار کرتے، ہم مارکیٹ کے تازہ ترین ربخانات کے ساتھ رفار پر قرار رکھ سکتے ہیں اور مارکیٹ کے برلتے ہوئے حالات کو سنجیالئے کے لیے ایپ کاروباری عمل میں کواٹی اشور بنس اور کھڑولز کو شامل کو سکتے ہیں۔

لسٹر کمپنیاں (کوڈآ ف کارپوریٹ گورننس) ریگولیشنز، 2019اور کوڈآ ف کارپوریٹ گورننس برائے ہیمہ کنندگان، 2016

لسٹہ کمپنیز (کوڈآف کارپوریٹ گور منس) ریگونیشنز، 2019 (ریگونیشنز) اور کوڈآف کارپوریٹ گور منس برائے ہیمہ کنندگان، 2016 کمپنی پر لاگو ہیں۔ کمپنی نے ان ضوابط کی شقوں کی مناسب تعمیل کی ہے۔ اس سلسلے میں تعمیل کا بیان صفحہ xxپر دیکھا جا سکتا ہے۔



DIRECTORS' REPORT

Consolidated financial information for the year 2022

ANNUAL REPORT 2022

On behalf of the Board of Directors, we are pleased to present the Directors' Report of Askari General Insurance Company Limited (the Company) along with Audited Consolidated Financial Statements and the Auditors' Report thereon for the year ended December 31, 2022.

ECONOMIC REVIEW

Pakistan's economy has been facing various challenges in recent years, including a large trade deficit, high inflation, and a heavy debt burden. These challenges further accelerated in year 2022 where political uncertainty pushed the economic uncertainty even further. The Pakistani rupee has been on a steep depreciation against the US dollar, which has sent the inflation skyrocketing. Moreover, the country's foreign exchange reserves have stayed extremely thin.

The general insurance industry in Pakistan has faced several challenges, including intense competition, high claim costs and economic instability. The industry has struggled to maintain underwriting profitability. The intense competition has led to companies offering lower premiums and broader coverage, ultimately leading to a high claim ratio.

The devaluation of the Pakistani rupee has also impacted the industry, as it has resulted in higher reinsurance costs for insurance companies. With reinsurers' revenue and profitability declining in USD terms, Pakistan's general insurance industry is losing ranks in reinsurer's priorities.

During 2022, SBP raised the policy rate to 16%, to moderate the aggregate demand and control the rising Current Account Deficit (CAD). This has negatively affected the overall business activity and resultantly the insurance industry as well.

AGICO in 2022

The Company, despite challenging economic conditions, successfully managed to underwrite a gross premium of Rs. 4.5 billion (inclusive of Rs. 456 million of Takaful contribution) in the year 2022 (2021: Rs. 4.0 billion). During 2022, the Company's prime focus was to improve its underwriting performance, maintaining better liquidity and retention of clientele. Profit after tax and Earning Per Share (EPS) were 355 million and 4.94 per share in the year 2022.

KEY HIGHLIGHTS

CREDIT RATING

The Company has maintained Insurer Financial Strength Rating of "AA+" in the year 2022, awarded by both Pakistan Credit Rating Company Limited (PACRA) and VIS credit rating agency, with stable future outlook.

DIGITAL INITIATIVES

IMS ERP undergoes continuous evolution every year, driven by advancements in architecture and technology. To accommodate these changes, we are adopting an SOA-based architecture that enables our core ERP to seamlessly integrate data injection and reporting across multiple channels. Additionally, we are transitioning our application implementation to native technologies, allowing us to cater to all devices using a single application. To ensure rapid data retrieval, we are also implementing intermediate No-SQL databases. Our primary objective is to provide exceptional customer service, which can be a major challenge given the vast and diverse customer base we serve. With the proliferation of digital channels and the rise of mobile devices, customer engagement tactics have become increasingly complex. Therefore, we have tailored our ERP to be highly configurable, allowing us to meet the unique needs of our clients. Finally, we have implemented a comprehensive risk management and IT security system, which helps us safeguard critical assets and navigate the changing boundaries between client and insurer in the context of cyber risk.

The MIS team at AGICO has developed all the modules for our business processes in-house. These modules are interlinked and provide a unified environment for working with the same data lifecycle. Our main advantage lies in the fact that we have developed these modules internally. We use data analytics tools to augment our core ERP and deliver customer-facing apps and web portals. By developing these tools in-house, we can keep pace with the latest market trends and incorporate quality assurance and controls into our business processes to handle changing market conditions.

LISTED COMPANIES (CODE OF CORPORATE GOVERNANCE) REGULATIONS, 2019 & CODE OF CORPORATE GOVERNANCE FOR INSURERS, 2016

Listed Companies (Code of Corporate Governance) Regulations, 2019 (Regulations) and Code of Corporate Governance for Insurers, 2016 are applicable to the Company. The Company has duly complied with the provisions of these Regulations. A Statement of Compliance in this regard can be viewed at page xx.

DIVIDEND DISTRIBUTION

The Board of Directors has recommended a final cash dividend of Rs. 2.90 per share to the shareholders whose names appear in the share register of the Company at the start of the book closure period.

PERFORMANCE REVIEW

The key performance indicators of the Company are summarized below:

DIRECTORS' REPORT

Consolidated financial information for the year 2022

ASKARI GENERAL INSURANCE CO. LTD

	31 December	
	2022	2021
	(Rupees in	thousand)
Gross premium written (Inclusive of Takaful Contribution)	4,499,140	4,009,173
Net premium revenue	2,426,941	2,172,782
Net claims	1,548,191	1,377,015
Underwriting profit	188,459	173,624
Investment, Rental and other income	327,751	276,985
Profit before tax - General Insurance Operations	481,291	450,609
Profit before tax - Window Takaful Operations (OPF)	68,568	54,849
Profit after tax	355,088	367,413
Earnings per share (Rs.)	4.94	5.11

SEGMENT WISE PERFORMANCE ANALYSIS

The segment wise performance analysis for each class of business is as follows:

Motor

Motor segment shown a considerable growth in business, as a result, it became the highest contributor in overall business with gross premium written of Rs. 1291 million (2021: 1166 million). Business mix of this segment is 29% of total gross premium written in the year 2022. This segment reported contribution of Rs. 457 million (2021: Rs 448 million).

Accident & Health

Health segment was the second significant contributor towards the total underwritten premium. This segment secured business of Rs. 1063 million in the year 2022 (2021: Rs. 1095 million), which translated to a share of 24% (2021: 27%) of the total business portfolio. This segment reported contribution of Rs. 112 million (2021: Rs. 11 million).

Miscellaneous

This segment comprises of engineering insurance, bond insurance, crop insurance, travel insurance etc. Business mix of this segment is 21% of underwritten business in 2022 with gross premium underwritten of Rs. 960 million in 2022 (2021: 847 million). This segment reported contribution of Rs. 201 million (2021: Rs 242 million).

Fire & Property Damage

Gross premium underwritten for this segment was Rs. 815 million in the year 2022 (2021: Rs. 624 million). This segment contributed 18% towards total gross premium of the Company in the year

2022 (2021: 16%). The contribution from this segment in the year 2022 was Rs. 85 million (2021: Rs. 78 million).

Marine, Aviation & Transport

This segment contributed 8% to our total business underwritten in 2022 with gross premium underwritten of Rs. 371 million (2021: Rs. 277 million). This segment reported contribution of Rs. 85 million in the year 2022 (2021: Rs. 66 million).

Investment, Rental and other Income

Overall Investment and other income increased by 18% to Rs. 328 million in the year 2022, as compared to Rs. 277 million for the year 2021. Increase in investment and other income was majorly due to high policy rate and investment in fixed income securities during the year 2022.

WINDOW TAKAFUL OPERATIONS

Window Takaful Operations (WTO) have been continuously adding volume and profitability towards business of the Company and we expect this trend to continue in the coming years as well.

The written contribution from WTO during 2022 was Rs. 458 million (2021: Rs. 403 million) while the profit from Operator's Fund for the year 2022 was Rs. 69 million as compared to Rs. 55 million of 2021.

CONTRACT FOR TRACKING AND OTHER SERVICES

In accordance with section 208(2) of Companies Act, 2017, we would like to inform the shareholders that the Company has continued its contract for provision of tracking and other services with Asktech (Pvt.) Ltd, a subsidiary of the Company. Tracking services have been sought to minimize the risks in motor insurance business. We have ensured that the transactions with the said company are on arm's length.

AUDITORS

External Auditors

Yousaf Adil & Co. Chartered Accountants audited the financial statements of the Company for the year 2022 and being re-eligible, presented themselves for reappointment.

Shariah Compliance Auditors

S.M. Suhail & Co. Chartered Accountants, being re-eligible for reappointment, as Shariah Compliance Auditors of the company, as required under Takaful Rules 2012, were reappointed in the Board meeting held on 15th March 2023.

CORPORATE AND FINANCIAL REPORTING FRAMEWORK Statement of Directors Responsibilities

In compliance with the Corporate and Financial Reporting Framework of the Code of Corporate Governance, the Directors confirm the following:

 The financial statements, together with the notes forming an integral part of these statements, have been prepared by the management of the Company in conformity with the Companies Act, 2017 and the Insurance Ordinance 2000; present fairly its state of affairs, the results of its operations, cash flows and changes in equity.

- Proper books of accounts of the Company have been maintained.
- Appropriate accounting policies have been consistently applied in preparation of these financial statements and accounting estimates are based on reasonable and prudent judgment.
- International Accounting Standards, International Financial Reporting Standards or any other regulation or law (including but not limited to the Shariah guidelines I principles) as applicable in Pakistan, have been followed in preparation of financial statements and any departure there from has been adequately disclosed;
- The system of internal controls is sound in design and has been effectively implemented and monitored throughout the year.
- There are no significant doubts upon the Company's ability to continue as a going concern.
- There has been no material departure from the best practices of corporate governance.
- There are no statutory payments on account of taxes, duties, levies and charges which are outstanding as at 31 December 2022, except as disclosed in the financial statements. All such dues primarily related to the dues of last month of the financial year 2022 and were subsequently deposited in Government treasury in time.
- The related party transactions are approved or ratified by the Audit Committee and the Board of Directors.

Board Performance Evaluation

The Company's Board of Directors undergoes a self-evaluation exercise each year against a set of parameters. This evaluation is performed primarily to assist the Board in evaluating its quality of governance as it enables the Board members to perform their roles and responsibilities more effectively towards progress of your Company. This self-evaluation is carried out under an evaluation methodology based on certain parameters.

The evaluation exercise addresses areas of critical importance which include, but are not limited to, the following:

- Apprising the basic organization of the Board of Directors
- Assessment of overall roles and responsibilities of the Board members

- Effectiveness and efficiency of the operation of the Board and its Committees; and
- Assess performance and participation of individual Board members.

The result of the Board's self-assessment of its overall performance was satisfactory against the set criteria.

Directors' Remuneration Policy

To comply with the relevant legal requirements and Articles of Association, the Company has policy with respect to the remuneration of Chairman, Non-Executive, Executive and Independent Directors. Directors are only paid a fee for attending the meetings of the Board and its sub-committees and are also reimbursed for expenses borne by them in that regard, as per the Articles of Association.

Key Financial Data

Key operational and financial data for the last 6 years is annexed at page 60 of the Annual Report.

Value of investments in Provident Fund and Gratuity Fund

The value of investments in provident fund and gratuity fund, on the basis of audited accounts, as at 31 December 2022 was:

Name of Fund	2022	2021
	Rupees in M	Millions
Employees' Provident Fund	134	113
Employees' Gratuity Fund	181	143

Composition of Board

At present, the total number of directors are Nine (09) as per the following:

a.	Male	Eight (08)
b.	Female	One (01)
Category		Name of Director
Independent Directors		Mr. M. Munir Malik Mr. Imran Iqbal
Non-Executive Directors		Lt Gen Naveed Mukhtar (Retd) AVM Mohammad Athar Shams (Retd) Rizwan Ullah Khan Brig Mukhtar Ahmed (Retd) Malik Riffat Mahmood
Executive Directors		Mr. Abdul Waheed
Female Director		Ms. Saima Akbar Khattak

DIRECTORS' REPORT

Consolidated financial information for the year 2022

ASKARI GENERAL INSURANCE CO. LTD

The number of elected/nominated directors on the Board are eight (8) whereas the Chief Executive is a "deemed director" under section 183(3) of the Companies Act, 2017.

During the year, non-executive directors of the Company, Rizwan Ullah Khan and Brig Mukhtar Ahmed (Retd) were appointed; therefore filling the casual vacancy.

Board Meetings

During the year 2022, five meetings of the Board of Directors were held. Attendance in those meetings, by each of the director (at the Board of the Company in 2022) was as follows:

Name of Director	Meetings Attended
Lt Gen Naveed Mukhtar (Retd)	5
AVM Mohammad Athar Shams (Retd)	5
Rizwan Ullah Khan	4
Brig Mukhtar Ahmed	4
Malik Riffat Mahmood	5
Mr. Imran Iqbal	5
Mr. M. Munir Malik	3
Ms. Saima Akbar Khattak	4

The Board granted leave of absence to those directors who could not attend the Board Meetings. The list of the Board Committees, their composition and Terms of references are given at page xxxx of this report.

Pattern of Shareholding

The pattern of shareholding is given at page 273 of this report. There was no trading in shares of the Company by the Directors, Chief Executive Officer, Chief Financial Officer, Company Secretary and their spouses and minor children.

Statement on Risk Management and Internal Controls

The statement on Risk Management and Internal Controls is given at page 40 of this report.

Principal Risks and Uncertainties Facing the Company

The information relating to principal risks and uncertainties faced by the Company is given at page 43 of this report.

Board Committees

During the year 2022, the Audit Committee held five meetings whereas Ethics, Human Resource & Remuneration Committee held two meetings. The composition of the Board Committees and their terms of references are given at page 48 of this report.

Further, the Company has four sub committees of the Board which cover the core areas of business; these are Underwriting, Reinsurance & Coinsurance Committee, Claims Settlement Committee, Executive, Risk Management & Compliance Committee, and Investment Committee. The names of members and the terms of references of these committees are given at page 49 of this report.

OUTLOOK

Pakistan economy is passing through challenging phase. A vigilant approach would be adopted to cater the business risks. We strive to maintain a balance between growth, profitability, and liquidity. Further, with a blend of insurance expertise together with well-established and implemented internal controls system, improved IT systems and dedicated team who strives to achieve higher business levels as well as profits, even at most difficult times, gives us confidence to achieve success at times ahead.

ACKNOWLEDGMENTS

We would like to take this opportunity to thank our Regulators, the Insurance Association of Pakistan (IAP), for their continued support, and our valued reinsurers and other stakeholders for their trust and confidence in us. Finally, we place on record our appreciation for the commitment and hard work of our employees towards the growth of the Company.

For and on behalf of the Board

4.5

Abdul Waheed
President & Chief Executive

Lt Gen Naveed Mukhtar (Retd)
Chairman – Board of Directors

Rawalpindi

March 15, 2023

بورڈ نے ان ڈائر کیٹر ز کو غیر حاضری کی چھٹی دے دی جو بورڈ کے اجلاس میں شرکت نہیں کرسکے۔ بورڈ کمیٹیوں کی فہرست، ان کی تشکیل اور حوالہ جات کی شرائطاس رپورٹ کے صفحہ 60 پر دی گئی ہیں۔

شيئر ہولڈ نگ کانمونہ

شیئر ہولڈنگ کا نمونہ اس رپورٹ کے صفحہ 273 پر دیا گیا ہے۔ ڈائر بکٹرز، چیف ایگز کیٹوآ فیسر، چیف فٹانشل آ فیسر، کمپنی سیکرٹری اور ان کی شریک حیات اور نابالغ بچوں کی طرف سے کمپنی کے شیئرز میں کوئی تجارت نہیں ہوئی۔

رسك مينجمنث اور اندر ونی کشرولز پربیان

رسک مینجمنٹ اور انٹر نل کیٹرولز کا بیان اس رپورٹ کے صفحہ 40 پر دیا گیا ہے۔

کمپنی کو در پیش بنیادی خطرات اور غیریقینی صورتحال

کمپنی کو در پیش بنیادی خطرات اور غیرینینی صورتحال سے متعلق معلومات اس رپورٹ کے صفحہ 43 پر دی گئی ہیں۔

بورة كميثيان

سال 2022 کے دوران، آ ڈٹ کمیٹی نے پانچ اجلاس منعقد کیے جبکہ اخلاقیات، انسانی وسائل اور معاوضے کی کمیٹی نے دواجلاس منعقد کیے۔ بورڈ کمیٹیوں کی تشکیل اور ان کے حوالہ جات کی شرائطاس رپورٹ کے صفحہ 48 پر دی گئی ہیں۔

مزید، کمپنی کے پاس بورڈ کی چار ذیلی کمیٹیاں ہیں جو کاروبار کے بنیادی شعبوں کااحاطہ کرتی ہیں۔ یہ انڈررا ئنگ، ری بیمہ اور کوانشورنس کمیٹی، کلیمزسینٹلمنٹ کمیٹی،ایگزیکٹو، رسک مینجمنٹ اینڈ کمپلائنس کمیٹی،اور انویسٹمنٹ کمپٹی ہیں۔ اراکین کے نام اوران کمیٹیوں کے حوالہ جات کی شرائطاس رپورٹ کے صفحہ 49 پر دیے گئے ہیں۔

نقظه نظر

پاکتانی معیشت مشکل دور سے گزر رہی ہے۔ اگرچہ صورتحال سے نکٹا، موجودہ منظر نامے میں کاروبار کی ترقی کافی مشکل ہے۔ کاروبار کی خطرات سے نمٹنے کے لیے چو کس انداز اپنایا جائے گا۔ ہم ترقی، منافع اور لیکویڈ بڑے کے درمیان توازن بر قرار رکھنے کی کوشش کرتے ہیں۔ مزید برآں، اچھی طرح سے قائم اور نافذ کردہ اندرونی کشرول سسٹم کے ساتھ ساتھ انشورنس کی مہارت کے امتزاج کے ساتھ، بہترآئی ٹی سسٹمزاور سرشار ٹیم جواعلی کاروباری سطح کے ساتھ ساتھ منافع حاصل کرنے کی کوشش کرتی ہے، حتی کہ مشکل ترین و قتوں میں بھی، ہمیں کامیابی حاصل کرنے کا عتاد فراہم کرتی ہے۔

اعتزافات

ہم اس موقع پر اپنے ریگولیٹرز، انشورنس ایسو کی ایشن آف پاکستان (۱AP) کاشکر ہیدادا کرنا چاہیں گے کہ ان کی مسلسل حمایت، اور ہمارے قابل قدر ری بیمہ کنندگان اور دیگر اسٹیک ہولڈرز کا ہم پر اعتاد اور بھروسہ ہے۔ آخر میں، ہم کمپنی کی ترقی کے لیے اپنے ملاز مین کے عزم اور محنت کی تعریف کرتے ہیں۔

بور ڈکے لیے اور اس کی جانب سے

لیفشینٹ جزل نوید مختار (ر) چیئر مین - پور ڈآف ڈائریکٹر ز \ عبدالوحيد صدرادر چفاايگزيکڻو

راولپنڈی 15 مارچی, 2023



ڈائر بیٹر کی ربورٹ سال 2022کے لیے جامع مالیاتی معلومات

ASKARI GENERAL INSURANCE CO. LTD

فنذكانام	2022	2021
	روپے کروڑول	میں
ايمپلائز پراويڈنٹ فنڈ	134	113
ايميلائز گريچوڭى فنڈ	181	143

بورڈ کی تشکیل

اس وقت ڈائر کیٹرز کی کل تعداد آٹھ (09) درج ذیل ہے:

a. مرد آٹھ (08) b. خاتون ایک (01)

ڈائر پکٹر کا نام	ازمره
جناب ایم منیر ملک	آزاد ڈائر یکٹر ز
جناب عمران اقبال	
لیفشینث حبزل نوید مخار (ر)	نان ایگزیکو ڈائریکٹرز
اے وی ایم محمد اطہر عشس (ر)	
ر ضوان الله خان	
بريگيڈيئر مختاراجمد (ر)	
ملک رفعت محبود	
جناب عبدالوحيد	ایگزیکٹوڈائریکٹرز
محترمه صائمه اکبر خنگ	خانون ذائر يحشر

بور ڈمیں منتخب/نامزد ڈائریکٹرز کی تعداد آٹھ (8) ہے جبکہ چیف ایگزیکٹو کمپنیزایکٹ 2017 کے سیکٹن 183(3) کے تحت ایک "ڈیمڈ ڈائریکٹر" ہے۔ سال کے دوران، کمپنی کے نان ایگزیکٹو ڈائریکٹرز، کی دوخالی آسامیوں پر رضوان اللہ خان اور بریگیڈیئر مختار احمد (ریٹائرڈ) کا تقر رکیا گیا۔

بور ڈ میٹنگز

میٹنگز میں شر کت کی۔	ڈائر کیٹر کا نام
5	ليفشينت حبزل نويد مختار (ر)
5	اے وی ایم محمد اطهر مشس (ر)
4	ر ضوان الله خان
4	بریگیڈیئر مختاراحمد (ر)
5	ملک رفعت محمود
5	جناب عمران اقبال
3	جناب ایم منیر ملک
4	محرّ مه صائمه اکبر خنگ

کارپوریٹ اور مالیاتی رپورٹنگ فریم ورک

ڈائریکٹرز کی ذمہ داریوں کابیان

کوڈا آف کارپوریٹ گورننس کے کارپوریٹ اور مالیاتی رپورننگ فریم ورک کی تعمیل میں، ڈائریکٹرز درج ذیل کی تصدیق کرتے ہیں:

- مالی گوشوارے، ان گوشواروں کا ایک لاز می حصہ بننے والے نوٹس کے ساتھ ، کمپنی کی انظامیہ نے کمپنیز ایک، 2017 اور انشور نس آرڈینس 2000 کے مطابق تیار کیے ہیں۔اس کی حالت، اس کے کاموں کے نتائج، کیش فلواور ایکو یئم میں تبدیلیوں کو منصفانہ طور پر چیش کرتے ہیں۔
 - آئینی کے کھاتوں کی درست بکس رکھی گئی ہیں۔
 - ان مالياتی گو شواروں کی تیاری میں مناسب اکاؤنٹگ یالیسیوں کاسلسل اطلاق کیا گیا ہے اور اکاؤنٹنگ کے تخیینے معقول اور وانشمندانہ فیصلے پر مبنی ہیں۔
- ۔ بین الا قوامی اکاؤ بننگ اسٹینڈرڈز، انٹر بیشنل فٹانشل رپورٹنگ اسٹینڈرڈز یا کوئی دوسراضابطہ یا قانون (بشمول شرعی ر جنماخطوط ااصولوں تک محدود نہیں) جیسا کہ پاکستان میں لا گو ہو تا ہے، مالیاتی گوشواروں کی تیاری میں پیروی کی گئی ہے اور وہاں سے کسی بھی انحراف کا مناسب طور پر اکتشاف کیا گیا ہے۔
 - اندرونی کشرولز کا نظام ڈیزائن کے لحاظ سے درست ہےاوراسے پورے سال مؤثر طریقے سے لا گواور مانیٹر کیا گیا ہے۔
 - جاری تشویش کے طور پر کمپنی جاری رکھنے کی صلاحیت پر کوئی خاص شک نہیں ہے۔
 - کارپوریٹ گورننس کے بہترین طریقوں سے کوئی مادی انحراف نہیں ہوا ہے۔
- ت مسیسز، ڈیو ٹیز اور چارجز کی مدمیں کوئی قانونی ادائیگیاں نہیں میں جو کہ 31 دسمبر 2022 تک بقایا ہیں، سوائے اس کے کہ مالی بیانات میں ظاہر کیا گیا ہو۔ اس طرح کے تمام واجبات بنیادی طور پر مالی سال 2022 کے آخری مہینے کے واجبات سے متعلق ہیں اور بعد میں وقت پر سرکاری خزانے میں جع کرائے گئے تھے۔
 - متعلقہ فریق کے لین دین کوآ ڈٹ نمیٹی اور بورڈآ ف ڈائر بکٹرز کے ذریعے منظور یا توثیق کیا جاتا ہے۔

بور ڈ کی کار کر د گی کا جائزہ

کمپنی کا بورڈ آف ڈائر بکٹرز ہر سال پیرامیٹر زمے ایک سیٹ مے خلاف خود تشخیص مثل ہے گزرتا ہے۔ یہ تشخیص بنیادی طور پر بورڈ کواس کے حکمرانی مے معیار کا جائزہ لینے میں مدد کرنے کے لیے کیا جاتا ہے کیونکہ یہ بورڈ کے اراکین کوآپ کی کمپنی کی ترقی کے لیے اپنے کر دار اور ذمہ داریوں کو زیادہ موثر طریقے ہے انجام دینے کے قابل بناتا ہے۔

تشخیصی مثق اہم اہمیت کے شعبول پر توجہ دیتی ہے جس میں درج ذیل شامل ہیں، لیکن ان تک محدود نہیں ہیں:

- بورڈ آف ڈائریکٹرز کی بنیادی تنظیم سے آگاہ کرنا
- بورڈ کے اراکین کے مجموعی کر داروں اور ذمہ داریوں کا اندازہ
 - بور ڈاور اس کی کمیٹیوں کے کام کی تا ثیر اور کار کردگی؛اور
- انفرادی بور ڈیے اراکین کی کار کردگی اور شرکت کا اندازہ لگانا

انفرادی بورڈ کے اراکین کی کار کرد گی اور شرکت کااندازہ لگا نا

ڈائر یکٹرزکے معاوضے کی یالیسی

متعلقہ قانونی تقاضوں اور ایسوی ایشن کے مضامین کی تغیل کرنے کے لیے ، کمپنی کے پاس چیئر مین ، مان ایگز کیٹیو واکر آزاد ڈائر پکٹر زکے معاوضے کے حوالے ہے پالیسی ہے۔ ڈائر پکٹر زکو بور ڈاور اس کی ذیلی کمیٹیوں کے اجلاسوں میں شرکت کے لیے صرف فیس اوا کی جاتی ہے اور ایسوس کا یشن کے آر ٹیکلز کے مطابق ، اس سلسلے میں ان کے ذریعے اٹھائے جانے والے اخراجات کی اوا ٹیگل بھی کی جاتی ہے۔

کلیدی مالیاتی ڈیٹا

گزشتہ 6 سالوں کا کلیدی آپریشنل اور مالیاتی ڈیٹا سالانہ رپورٹ کے صفحہ XXX پر منسلک ہے۔

پراویڈنٹ فنڈ اور گریجویٹی فنڈ میں سرمایہ کاری کی قدر

پراویڈنٹ فنڈاور گریجویٹی فنڈ میں سرمایہ کاری کی قدر، آڈٹ شدہ کھاتوں کی بنیاد پر، جیسا کہ 31 دسمبر 2022 تک تھی:



ڈائر بکٹر کی ربورٹ سال2022 کیے جامع الیاتی معلومات

ASKARI GENERAL INSURANCE CO. LTD

متفرق

اس شعبہ میں انجینئر کٹ انشورنس، بانڈ انشورنس، کراپ انشورنس،ٹریول انشورنس وغیرہ شامل ہیں۔اس شعبہ کابزنس 2022 میں انڈر رائٹ بزنس کا 21 فیصد ہے جس میں مجموعی پر بمیم 2022 میں 960 ملین (2021: 847 ملین) کا تحریر ہوا۔اس طبقہ نے 201 ملین (2021: 242 ملین) رویے کی شراکت دی۔

آگ اور املاک کا نقصان

اس شعبہ کے لیے زیر تحریر مجموعی پر بمیم سال 2022 میں 815 ملین (2021 ، 624 ملین روپ) تھا۔ اس شعبہ نے سال 2022 میں 18 فیصد (2021 : 16 فیصد) کمپنی کے کل مجموعی پر بمیم میں حصہ ڈالا۔ سال 2022 میں اس شعبہ کی طرف سے تعاون 85 ملین (2021 : 78 ملین) روپے رہا۔

میرین،ایوی ایش اور ٹرانسپورٹ

اس شعبہ نے 2022 میں ہمارے کل انڈر رائٹ کاروبار میں 8 فیصد کا حصہ ڈالا جس میں مجموعی تحریری پر بیم کا 371 ملین (2021: 277 ملین روپے) ہے۔اس شعبہ نے سال 2022 میں 85 ملین (2021: 65 ملین روپے) کی شراکت دی۔ 66 ملین روپے) کی شراکت دی۔

سرمایه کاری، کرایه اور دیگر آمدنی

مجموعی طور پر سرمایہ کاری اور دیگر آمدنی سال 2022 میں 18 فیصد اضافے کے ساتھ 328 ملین ہو گئی، جو کہ سال 2021 کے لیے 277 ملین تھی۔ سرمایہ کاری اور دیگر آمدنی میں اضافے کی بڑی وجہ سال 2020 کے دوران مقررہ آمدنی کی سیکیور شیز میں اعلیٰ یا لیسی کی شرح اور سرمایہ کاری تھی۔

ونڈو تکا فل آپریشنز

ونڈو تکا فل آپریشنز (WTO) کمپنی کے کاروبار کے حجم اور منافع میں مسلسل اضافہ کررہے ہیں اور ہم امید کرتے ہیں کہ بیر جان آنے والے سالوں میں بھی جاری رہےگا۔

2022 کے دوران WTO کی طرف سے تحریری شراکت 458 ملین روپے (2021: 403 ملین روپے) رہی۔ جبکہ سال 2022 کے لیے آپریٹرز فنڈ سے منافع 2021 کے 55 ملین روپے کے مقابلے میں 69 ملین روپے ہے۔

ٹریکنگ اور دیگر خدمات کے لیے معاہدہ

آڈیٹرز

بير وني آ ڈیٹرز

یوسف عادل چارٹرڈاکاؤنٹنٹس نے سال 2022 کے لیے کمپنی کے مالیاتی گوشواروں کاآ ڈٹ کیااور دوبارہ اہل ہونے کے بعدخود کو دوبارہ تقرری کے لیے پیش کیا۔

شريعه كمپلائنسآ ڈیٹرز

الیں ایم سہبل اینڈ کمپنی چارٹرڈ اکاؤنٹنٹس، دوبارہ تقرری کے اہل ہوتے ہوئے، کمپنی کے شریعہ کمپلا ئنس آڈیٹر زکے طور پر، جبیبا کہ تکا فل رولز 2012کے تحت ضروری تھا، 15 مارچ 2023 کو ہونے والی بورڈ میٹنگ میں دوبارہ تعینات کیا گیا۔ پور ٹلز فراہم کرتے ہیں۔ان ٹولز کو اندرون ملک تیار کرکے ، ہم مارکیٹ کے تازہ ترین رجمانات کے ساتھ رفقار بر قرار رکھ سکتے ہیں اور مارکیٹ کے بدلتے ہوئے حالات کو سنجالنے کے لیے اپنے کاروباری عمل میں کوالٹی اشور بنس اور کھڑولز کو شامل کر سکتے ہیں۔

لسٹر کمپنیاں (کوڈآفکارپوریٹ گورننس) ریگولیشنز، 2019 اور کوڈآفکارپوریٹ گورننس برائے بیمہ کنندگان، 2016

لسٹٹر کمپنیز (کوڈآف کارپوریٹ گورننس) ریگولیشنز، 2019 (ریگولیشنز) اور کوڈآف کارپوریٹ گورننس برائے بیمہ کنندگان، 2016 کمپنی پر لاگو ہیں۔ کمپنی نے ان ضوابط کی شقوں کی مناسب تغیل کی ہے۔ اس سلسلے میں تغیل کا بیان صفحہ xx پر دیکھا جاسکتا ہے۔

ڈیویڈنڈ ڈسٹری بیوشن

بور ڈآف ڈائریکٹر زنے 90 ۔ 2روپے فی شیئر کے حتمی نقد منافع کی سفارش کی ہےان شیئر ہولڈرز کو جن کے نام بک بند ہونے کی مدت کے آغاز پر کمپنی کے شیئر رجٹر میں ظاہر ہوتے ہیں۔

کار کردگی کا جائزه

کمپنی کی کار کرد گی کے اہم اشاریوں کاخلاصہ ذیل میں و پاگیا ہے:

	31	وسمبر
-	2022	2021
	(روپےم	(ارمیں)
	4,499,140	4,009,173
	2,426,941	2,172,782
	1,548,191	1,377,015
	188,459	173,624
	327,751	276,985
	481,291	450,609
	68,568	54,849
	355,088	367,413
	4.94	5.11

شعبه واركار كرد گى كا تجزيه

کار و بار کے مرطبقے کے لیے سیکسٹ وائز کار کردگی کا تجربہ حسب ذیل ہے:

موٹر

موٹر کے شعبہ نے کاروبار میں خاطر خواہ ترتی د کھائی، نیتجناً، بیر مجموعی طور پر کاروبار میں سب ہے زیادہ شراکت دار بن گیا جس کا مجموعی پر پمیم 1291 ملین (2021 ملین) روپے لکھا گیا۔اس شعبہ کابزنس سال 2022میں لکھے گئے کل مجموعی پر پمیم 209 فیصد ہے۔اس طبقہ نے روپے 457 ملین (2021) 448 ملین روپے کی شراکت کی دی۔

حادثذاور صحبة

صحت کا شعبہ کل زیر تحریر پر بیم میں دوسرااہم حصہ دار تھا۔ اس شعبہ نے سال 2022 میں 1063 ملین (2021: 1095 ملین روپ) کاکاروبار محفوظ کیا۔ ، جو کل کاروباری پورٹ فولیوکے 24 فیصد (2021: 2021 ملین 2021) میں 2021 میں 2021 ملین (2021: 11 ملین) روپے کی شراکت دی۔



ڈائر بکٹر کی ربورٹ سال2022کے لیے جامع مالیاتی معلومات

ASKARI GENERAL INSURANCE CO. LTD

بورڈآف ڈائر یکٹرز کی جانب ہے، ہمیں عسکری جزل انشورنس کمپنی لمیٹڈ (کمپنی) کے ڈائر یکٹرز کی رپورٹ کے ساتھ 31 دسمبر 2022 کو ختم ہونے والے سال کے لیے آ ڈٹ شدہ جامع مالیاتی گو شواروں اور اس پر آڈیٹرز کی رپورٹ پیش کرتے ہوئے خوشی ہورہی ہے۔

ا قضادی جائزه

پاکتتان کی معیشت کو حالیہ برسوں میں مختلف چیلنجز کاسامنارہا ہے، جن میں بڑا تجارتی خسارہ، بلند افراط زر اور قرضوں کا بھاری بوچھ شامل ہیں۔ سال 2022 میں ان چیلنجوں میں مزید تیزی آئی جہاں سیاسی بے بیٹنی نے معاثی غیر یقنی صورتحال کو مزید آگے بڑھادیا ہے اور امریکی ڈالرمے مقابلے پاکتانی روپ کی قدر میں زبر دست گراوٹ ہے جس کی وجہ سے مہنگائی آسان کو چھور بی ہے۔ مزید رہے کہ ملک کے زر مبادلہ کے ذخائر انتہائی کم رہ گئے ہیں۔

پاکتان میں جزل انشورنس انڈسٹری کو کئی چیلنجز کاسامناہے، جن میں شدید مسابقت، زیادہ دعوے کی لاگت اور معاشی عدم اسٹیکام شامل ہیں۔ صنعت نے انڈر را کیڈنگ منافع کو بر قرار رکھنے کے لیے جدو جہد کی ہے۔ شدید مسابقت کی وجہ سے کمپنیاں کم پر میمیم اور وسیع تر کورج کی پیشکش کرتی ہیں، بالاقر دعویٰ کا تناسب بلند ہوتا ہے۔

پاکتتانی روپے کی قدر میں کی نے صنعت کو بھی متاثر کیا ہے، کیونکہ اس کے نتیجے میں انثورنس کمپنیوں کے لیے دوبارہ بیمہ کی لاگت میں اضافہ ہوا ہے۔ ری بیمہ کنندگان کی آمدنی اور منافع USD کے لحاظ سے کم ہونے کے ساتھے، پاکتان کی جزل انشورنس انڈسٹری ری بیمہ کنندگان کی ترجیحات میں درجہ کھورہی ہے۔

2022 کے دوران، SBP نے مجبوعی طلب کو معتدل کرنے اور بڑھتے ہوئے کرنٹ اکاؤنٹ خسارے (CAD) کو کشرول کرنے کے لیے پالیسی ریٹ کو بڑھا کر 16 فیصد کر دیا ہے۔اس نے مجبوعی کاروباری سر گرمیوں اور نیتجناً انثورنس انڈسٹری کو بھی منفی طور پر متاثر کیا ہے۔

2022میں AGICOکینی،

کمپنی مشکل معاشی حالات کے باوجود، کامیابی سے سال 2022 میں 4.5 بلین (2021: 4.0 بلین روپے) (بشمول تکافل شراکت کے 456 ملین روپے) کا مجموعی پریمیم انڈر رائٹ کرنے میں کامیاب رہی۔

سال 2022 کے دوران، کمپنی کی اولین توجہ اپنی انڈر را کنگ کی کار کرد گی کو بہتر بنانا، بہتر لیکویڈ پٹی کوبر قرار رکھنا اور گائب کوبر قرار رکھنا تھا۔ سال 2022 میں ٹیکس کے بعد منافع اور فی شیئر کمائی (EPS) 355 ملین اور 4.9.4 فی شیئر رہی۔

اہم جھلکیاں

كريثه ٹ رٹينگ

کمپنی نے پاکتتان کریڈٹ رٹینگ کمپنی لمیٹڈ (PACRA) اور VIS کریڈٹ رٹینگ انجینسی دونوں کی جانب ہے مشخلم مشقبل کے آؤٹ لک کے ساتھ سال 2022 میں "AA+" کی بیمہ کنندہ کی مالیاتی طاقت کی درجہ بندی برقرار رکھی ہے،۔

وليجيثل اقدامات

PRA IMP کرتے ہوئے ڈیٹا نمیک اور تاج ، جو کہ فن تغیر اور ٹیکنالوجی میں پیشرفت کی وجہ ہے۔ ان تبدیلیوں کو ایڈ جسٹ کرنے کے لیے ، ہم ایک اسپکیسٹن کا بیٹر کو میں بیٹر فت کی وجہ ہے۔ ان تبدیلیوں کو ایڈ جسٹ کرنے کے لیے ، ہم ایک اسپکیسٹن کا بغیر کو اپنار ہے ہیں ، جس ہے ہیں اسپکیسٹن کا بغیر کسی رکاوٹ کے ڈیٹا نمیک ہیں اسپکیسٹن کا استعمال کرتے ہوئے تمام آلات کو پورا کرنے کی اجازت ملتی ہے۔ تیزی ہے ڈیٹا کی بازیافت کو نیٹی بنانے کے لیے ، ہم ایٹی اسپکیسٹن کا استعمال کرتے ہوئے تمام آلات کو پورا کرنے کی اجازت ملتی ہے۔ تیزی ہے ڈیٹا کی بازیافت کو نیٹی بنانے کے لیے ، ہم ایٹی اسپکیسٹن کا مورد کے ساتھ ، کھر کی مشغولیت کی مقصد غیر معمولی کشمر سروس فراہم کرنا ہے ، جو کہ ہمارے پیش کردہ وسیج اور متنوع کشفر میں کے پیش فراہ مورد کی ہے ہمارے پیشلور کی مسبح کو انتہائی قابل ترتیب بنانے کے لیے تیار کیا ہے ، جس ہمیں اپنے کا کنٹ اور آئی ٹی مفرد ضروریات کو پورا کرنے کی اجازت ملتی ہے آخر میں ، ہم نے ایک جامع رسک مینجنٹ اور آئی ٹی سے در میاں بدلاج ہوئی حدود کو نیو گیٹ کرنے میں مدد کرتا ہے۔ سے میں کا کنٹ اور تیک میں مناز کیا ہے ، جو ہمیں اہم اخالوں کی حفاظت اور سائبر رسک کے تناظر میں کا کنٹ اور بیک رسک کو نیو کر سے کہ میں مددود کو نیو گیٹ کرنے میں مدد کرتا ہے۔ میں میں مال کے در کے لیس کو لیس کو لیس کی در نیس کی میں کی کس کی میں میں کی کس کی میں کسکٹر کی میں میں کی کس کی میں میں کی کس کا کنٹ اور تیک میں میں کی کرنے میں میں میں کی در اتحد کام کر نو کر لیس کو لیس کی میں میں کی کرنے میں میں میں کی در اتحد کام کر نو کر لیس کو لیس کو لیس کو لیس کو لیس کو لیس کو لیس کی کس کی اسٹور کیس کر سے میں کس کی میں کس کو لیس کی کرنے میں میں میں کی کرنے میں کس کی کس کی کرنے میں میں میں کس کو لیس کو کس کر کس کر کس کو لیس کو لیس کو لیس کو کس کو لیس کو لیس کو کس کر کس کر کس کر کس کر کس کی کرنے کس کیس کر کس کی کرنے کس کی کس کیس کی کرنے کس کیس کیس کر کس کی کرنے کس کو لیس کو کس کو کس کی کرنے کس کیس کر کس کیس کر کس کیس کو کس کرنے کس کیس کر کس کیس کر کس کیس کیس کر کس کیس کر کس کیس کیس کو کس کیس کر کس کرنے کس کرنے کس کیس کر کس کیس کیس کر کس کیس کیس کر کس کرنے کس کرنے کس کیس کر کس کرنے کس کرنے کس کر کس کیس کی

MIS میں MIS میں خاندرون ملک ہمارے کاروباری عمل کے لیے تمام ماڈیولز تیار کیے ہیں۔ بیر ماڈیول آپس میں جڑے ہوئے ہیں اور ایک ہی ڈیٹا اینالیکس ٹولز کا استعمال کرتے ہیں اور صارفین کو در پیش امیں اور ویب کے در پیش امیں اور ویب کر تھیں۔ ہم اپنے بنیادی ERP کرتے ہیں۔ ہمارا بنیادی فائدہ اس حقیقت میں ہے کہ ہم نے ان ماڈیولز کو اندرونی طور پر تیار کیا ہے۔ ہم اپنے بنیادی ERP کوبڑھانے کے لیے ڈیٹا اینالیکس ٹولز کا استعمال کرتے ہیں اور صارفین کو در پیش امیں اور ویب

STATEMENT ON RISK MANAGEMENT AND INTERNAL CONTROL

ANNUAL REPORT 2022



BOARD RESPONSIBILITIES

The Board of Directors ("the Board") of askari general insurance company limited (Company) recognizes the importance of maintaining a good system of risk management and internal controls to safeguard investment of shareholders and assets of the Company. The Board acknowledges its overall responsibility for reviewing the adequacy and integrity of the Company's system of risk management and internal controls, identifying principal risks and establishing an appropriate control environment and framework to manage risks and evaluating the Company's operational effectiveness and efficiency.

The Board has thoroughly reviewed the adequacy and effectiveness of the system of risk management and internal controls of the Company. It acknowledges the fact that owing to inherent limitations, the systems for this purpose can only manage rather than eliminate risk of business failure. Therefore, these systems cannot provide absolute assurance against

material misstatements or losses and the effectiveness of an internal control system may vary over time.

SYSTEM OF RISK MANAGEMENT

The Board also acknowledges that all areas of the Company's activities involve some degree of risks and appreciates that effective risk management is part of best business management practices aimed at successfully achieving the Company's goals and objectives. Operationally, the respective key management staff is responsible for managing the risks of their departments. Any significant risks facing the Company are highlighted at appropriate level of hierarchy to ensure such risks are closely monitored and appropriately addressed. The abovementioned practices culminate into an on-going process used to identify, evaluate and manage significant risks that affect the achievement of the Company's goals & objectives.

SYSTEM OF INTERNAL CONTROLS

The key measures implemented in the Company are as follows:-

- A well-defined organizational structure with well-defined responsibility matrix that sets out the authority delegated to the members of management;
- Documented policies and procedures for all significant processes;
- A management reporting system to facilitate the collection, processing, monitoring and dissemination of critical information for management review and decision;
- Performance reports such as quarterly financial reviews, business development and other corporate matters are regularly provided to the Directors for discussion and deliberations at meetings of the Board;
- Review of quarterly and annual financial results by the Audit Committee;
- Regular meetings by the management team to discuss and review reports for business development and to resolve key operations and managements issues; and
- Reviewing adequacy and effectiveness of the system of internal control, with the assistance of the internal audit function.

INTERNAL AUDIT FUNCTION

The Company has an in-house internal audit function that constantly reviews the adequacy and integrity of the internal control systems of the Company.

The functions of the internal audit are as follows:-

- Perform audit work in accordance with the pre-approved internal audit plan;
- ii. Carry out review of the system of internal controls of the Company;

- iii. Review and comment on the effectiveness and adequacy of the existing control policies and procedures;
- iv. Provide recommendations, if any, for the improvement of the control policies and procedures; and
- v. Review and comment on the implementation status of the recommendations by the internal audit function.

The internal audit function reports directly to the Audit Committee. The internal audit reports are submitted to the Audit Committee who reviews and deliberates on the findings before making the necessary recommendations to the Board to strengthen its system of internal control and policies.

CONCLUSION

The Board has utmost assurance that the Company's risk management and internal control systems are operating adequately and effectively, in all material aspects, based on the risk management and internal control system of the Company.

The Board reiterates its commitment towards operating a sound system of internal controls and effective risk management practices throughout the Company. It is the view of the Board that the system of internal controls is adequate, considering the size of the Company's operations and functions; and that there was no breakdown or weaknesses in the system of internal control that may have resulted in a significant loss to the Company for the year ended 31 December 2022. The Board will remain vigilant and continue implementing the necessary measures to improve and strengthen the Company's system of risk management and internal controls to adapt to the ever changing and challenging business environment.

رسك مينجنٹ اینڈ انٹرنل کنٹرول سے متعلق بیان

بورڈ کی ذمہداریاں

عسکری جزل انشورنس کمپنی لمیٹٹر (سمپنی) کا بورڈ آف ڈائر یکٹرز ("دی بورڈ") سکپنی کے اٹا ثوں اور جھے داروں کی سرمایہ کاری کو محفوظ کرنے کے "رسک مینجنٹ اینڈ انٹول کنٹرول" کے ایچھے نظام کو برقر اررکھنے کی اہمیت کو شلیم کرتا ہے۔ بورڈ، بڑے خدشات کی پہچان کرتے ہوئے نیز خدشات کو قابو کرنے، کمپنی کے آپیشنل اثر درسوخ اور کارکردگی کا ندازہ کرنے اور مناسب کنٹرول والا ماحول کا انتظامی ڈھانچہ بناتے ہوئے، کمپنی کے "رسک پنجمنٹ اینڈ انٹرنل کنٹرول" کی شناخت اور موزونیت کومڈ نظر رکھنے کے لئے اپنی مجموعی ذمہ داری کو شلیم کرنے کا اعتراف کرتا ہے۔

بورڈ نے کمپنی کے "رسک مینجمنٹ اینڈ انفرل کنٹرول" کے نظام کی موزونیت اور مؤثریت کا اچھی طرح سے جائزہ لیا ہے۔ بورڈ اس حقیقت کا اعتراف کرتا ہے کہ معتدل حدود کی وجہ سے ،اس مقصد کے نظام ، کا روباری ناکا می کے خطرے کوشتم کرنے کے بجائے صرف اسے منظم کر سکتے ہیں۔ لبہذا ، پدنظام مواد کی خلطی بیا نیوں یا نقصانات کے خلاف مطمئن یقین دہانی نہیں فراہم کرسکتا اور ایک اندرونی کنٹرول کے نظام کی تا ثیروقیاً فو قباً مختلف ہوتی ہے۔

رسك مينجمنث كانظام

پورڈی بھی اعتراف کرتا ہے کہ کپنی کی سرگرمیوں کے تمام شعبہ جات میں کسی حدتک خدشہ شامل ہوتا ہے اور بورڈ یہ تھی اعتراف کرتا ہے کہ مؤثر رسک میٹجنٹ بہترین کاروباری میٹجنٹ کے طریقوں کا حصہ ہے جن کا مقصد کمپنی کے اغراض و مقاصد کو کامیابی سے حاصل کرنا ہے ۔ عملی طور پر ،متعلقہ کلیدی میٹجنٹ اشاف اپنے اپنے شعبہ جات کے خدشات کا انتظام کرنے کا خود فرمہ دار ہے ۔ کمپنی کو در پیش کسی بھی اہم خطرے کے متعلق تنظیمی ڈھانچے کے مقعلقہ مناسب افراد کو باخبر کیا جائے تا کہ ان خدشات کی قریب ہے نگرانی کی جائے اور مناسب طریقے سے ان کو حل کیا جائے ۔ مندرجہ بالاطریقوں کا استعمال اس جاری عمل میں مفید ہے جو عمل ایسے نمایاں خدشات کی شاخت کرنے ، ان کی تشخیص کرنے اور ان کو قابو کرنے کے لیے استعمال ہوتا ہے جو خدشات کمپنیوں کے الہذاف اور مقاصد کی کا ممیا بی کومتا ترکرتے ہیں ۔

داخلى كنثرول كانظام

كميني ميں لا گوا ہم اقد امات مندرجہ ذیل ہیں: -

- » بالکل واضح ذمدداری بیان کرنے والے میڑس کے ساتھ ایک بالکل واضح نظیمی ڈھانچہ جومینجنٹ کے اراکین کوتفویض کردہ اختیار مقرر کرتا ہے ؛
 - » تمام اہم عمل کاریوں کے لئے دستاویزی پالیسیاں اور طریقہ کار؛
- » انتظامی جائزے اور فیصلے کے لئے اہم تقیدی معلومات کوجمع کرنا، اس کی پروسیسنگ کرنا، اس کی تگرانی کرنا اور اس کو پھیلانے کے عمل کوہل بنانے کے لیے مینجمنٹ رپورٹنگ سسٹم
- » کارکردگی کی رپورٹیں جیسا کہ سہ ماہی مالیاتی جائزے،کاروباری ترتی اور دیگر کارپوریٹ ہے متعلقہ معاملات بورڈ کے اجلاسوں میں بحث ومباحثہ اورغور وفکر کے لیے با قاعدگی سے ڈائر یکٹرزکوفراہم کی جاتی ہیں؟ » آڈٹ کیٹی کی طرف سے سہ ماہی اور سالانہ مالیاتی نتائج کا جائزہ؟

- » رپورٹوں اور کاروباری ترقی پر تبادلہ خیال کرنے اور اہم عمل کاربیں اور انتظامی مسائل کوحل کرنے کے لئے انتظامی ٹیم کی طرف سے با قاعدہ اجلاس؛ اور
 - » داخلی آ ڈٹ فنکشن کی مدد ہے، داخلی کنٹر ول کے نظام کی موز ونیت اور مؤثریت کا جائز ہ لینا۔

داخلي آ د الشكشن

سمپنی کے پاس ایک داخلی آڈٹ فنکشن ہے جو کمپنی کی واخلی کنٹر ول کے نظام کی موزونیت اور سالمیت کانسلسل سے جائز ہالیتا ہے۔

داخلی آڈٹ کے افعال مندرجہ ذیل ہیں:-

- ا پہلے سے منظور شدہ داخلی آ ڈٹ منصوبہ کے مطابق آ ڈٹ کے کام سرانجام دینا؛
 - ii کمپنی کے داخلی کنٹرول کے نظام کا جائزہ لینے کی کوشش کرنا ؟
- iii موجوده کنٹرول کی پالیسیول اور طریقه کار کی مؤیر اور مناسب نظر ثانی اوراس پر تبصره ؛
- iv کنٹرول پالیسیوں اور طریقہ کاروں کی بہتری کے لئے سفارشات مہیا کرنا، اگر کوئی ہے تو؛ اور
 - ۷ واخلی آ ڈٹ فنکشن کی سفارشات کی نفاذ کی حیثیت پرنظر ثانی اور تبصرہ کرنا۔

داخلی آؤٹ فنکشن براہ راست آؤٹ کمیٹی کور پورٹ کرتا ہے۔ داخلی آؤٹ ر پورٹس آؤٹ کمیٹی کو پیش کی جاتی ہے جو، داخلی کنفرول اور پالیسیول کے نظام کو مضبوط کرنے کے لئے بورڈ کو ضروری سفارشات کرنے سے پہلۓ منائج پرنظر ثانی کرتا ہے۔

متنج

بورڈ نے انتہائی یقین دہانی کی ہے کہ کپنی کے "رسک پنجمنٹ اینڈ انٹرل کنٹرول سٹم" پر بنیا در کھتے ہوئے سمپنی کے "رسک پنجمنٹ اینڈ انٹرل کنٹرول سسٹمز "تمام مادی پہلوؤں میں موزوں اور موثر انداز میں کام کر رہے ہیں۔

بورڈ نے کپنی بھر میں داخلی کنٹرول اور مؤثر خطرے کے انتظام کے طریقوں کی کے موثر نظام کو چلانے کے لئے اپنی عزم کا اعادہ کیا ہے۔ کہپنی کے آپریشن اور افعال کے سائز پرغور کرتے ہوئے ، یہ بورڈ کا نقط نظر ہے کہ اندرونی کنٹرول کا نظام مناسب ہے؛ اور یہ کدراخلی کنٹرول کے نظام میں کوئی ایسی خرابی یا کمزور کن بیسی تھی جواسم دسمبر 1919ء کوفتم ہونے والے سال کے لئے کمپنی میں اہم نقصان کا باعث بن سکتی تھی۔ بورڈ مختاط رہے گا اور مسلم اسکم بینی کی بیسی میں کو بہتر بنانے اور مضبوط کرنے کے لیے ، بھی بھی بدلئے والے اور مشکل کاروباری ماحول کے مطابق ، ضروری اقدامات پڑ مملدر آید جاری رکھی گا۔

PRINCIPAL RISKS AND UNCERTAINTIES FACING THE COMPANY

ASKARI GENERAL INSURANCE CO. LTD



STRATEGIC RISKS

Strategic risks are the result of Company's strategic objectives and business strategy decisions. The Company's Board of Directors have established an Executive, Risk Management & Compliance Committee through which it actively supervises the management of these risks and creates mitigating strategies wherever required.

BUSINESS RISKS

These risks are associated with the commercial essence of an entity. Common examples are reduced market share, amendments to product-pricing regulations or other regulatory changes undermining the organization's profitability are a few examples of these risks affecting the Company.

OPERATIONAL RISKS

These include risk of adverse change in the value of capital resources resulting from operational events such as inadequacy or failure of internal systems, personnel, procedures or controls etc.

FINANCIAL RISKS

The Company's activities exposes it to a variety of financial risks. The Company's overall risk management program focuses on the unpredictability of financial markets and seeks to minimize potential adverse effects on the financial performance. The Company consistently manages its exposure to financial risk without any material change from previous year in the manner described in notes below. The Board of Directors has overall responsibility for the establishment and oversight of Company's risk management framework. The Board is also responsible for developing the Company's risk management policies. These risks are divided into following categories:

1. CREDIT RISK

Credit risk is the risk that arises with the possibility that one party to a financial instrument will fail to discharge its obligation and cause the other party to incur a financial loss. The Company attempts to control credit risk by monitoring credit exposures by undertaking transactions with a large number of counterparties in various industries and by continually assessing the credit worthiness of counterparties.

Concentration of credit risk occurs when a number of counterparties have a similar type of business activities. As a result, any change in economic, political or other conditions would affect their ability to

PRINCIPAL RISKS AND UNCERTAINTIES FACING THE COMPANY

ANNUAL REPORT 2022

meet contractual obligations in similar manner. The management monitors and limits the Company's exposure to credit risk through monitoring of client's exposure and maintaining conservative estimates of provisions for doubtful assets, if required. The management believes it is not exposed to significant concentration of credit risk as its financial assets are adequately diversified in entities of sound financial standing, covering various industrial sectors.

The Company has diversified portfolio of investment to mitigate the risk. The major credit risk exposure relates to held to maturity investment that are placed with Government of Pakistan and a financial institution as mentioned in note 10 to the financial statements. The Company has also maintained a provision against certain certificates of investments as disclosed in note 10.5 to the financial statements.

2. MARKET RISK

Market risk is the risk that the fair value or future cash flows of a financial instrument will fluctuate as a result of change in market variable such as interest / mark up rate, foreign exchange rate and equity prices. The objective is to manage and control market risk exposures within acceptable parameters, while optimizing the return. The market risks associated with the Company's business activities are as follows:

A). Interest / Mark up rate risk

Interest / mark-up rate risk is the risk that the fair value or future cash flows of financial instruments will fluctuate due to changes in the market interest / mark up rates. The Company invests in securities and has deposits that are subject to interest / mark up rates risk. The Company limits interest / mark up rate risk by monitoring changes in interest / mark up rates in the currencies in which its cash and investments are denominated. The Company's financial liabilities are not exposed to interest / mark up rate risk.

B). Foreign currency risk

Foreign currency risk is the risk that fair value or future cash flows of financial instruments will fluctuate because of changes in foreign exchange rates. The Company, at present, is not materially exposed to currency risk as majority of the transactions are carried out in Pak Rupees.

C). Price risk

Price risk represents the risk that the fair value of a financial instrument will fluctuate because of changes in the market prices (other than those arising from interest / mark up rate risk or currency risk), whether those changes are caused by factors specific to the individual financial instrument or its issuer, or factors affecting all or similar financial instruments traded in the market. For further details relating to Price Risk, please refer note no. 41 to the financial statements.

3. LIQUIDITY RISK

Liquidity risk is the risk that the Company will not be able to meet its financial obligations when they fall due. Prudent liquidity risk management implies maintaining sufficient cash and marketable securities. Liquidity requirements are monitored by management to ensure that adequate funds are available to meet any obligations as they arise. To guard against risk, the Company has diversified funding sources and assets are managed with liquidity in mind, maintaining a healthy balance of cash and cash equivalents and readily marketable securities.

For further information relating to Liquidity Risks facing the Company, please refer to note no. 41 to the financial statements.

Key Sources of Estimating Uncertainty

The preparation of financial statements requires management and the Board of Directors to make estimates and judgments that impact reported amounts of assets, liabilities, revenues and expenses and related disclosures of contingencies. The estimates and associated assumptions are based on historical experience and various other factors that the management and the Board believe to be reasonable under the prevailing conditions. The results of these estimates and assumptions form the basis for making judgments about the carrying values of assets and liabilities that are not readily apparent from other sources. Actual results may differ from these estimates under different assumptions or conditions. The key areas of estimating uncertainty, which may have a significant effect on the amounts recognized in the financial statements, are discussed below:

Provision for unearned premiums

The unearned premium reserve is the unexpired portion of the premium which relates to business in force at the balance sheet date. Calculation of unearned premiums is performed by applying 1/365 method as specified in the Insurance Accounting Regulations, 2017.

Premium deficiency reserve (liability adequacy test)

The Company maintains a provision in respect of premium deficiency for the class of business where the unearned premium liability is inadequate to meet the expected future liability, after reinsurance, from claims and other supplementary expenses expected to be incurred after the balance sheet date in respect of the unexpired policies in that class of business at the balance sheet date. The movement in the premium deficiency reserve is recorded as an expense in profit and loss account for the year, if any.

Provision for outstanding claims (including IBNR)

A liability for outstanding claims (including IBNR) is recognized in respect of all claims incurred up to the balance sheet date that is measured at the undiscounted value of expected future payments. An actuary carries out the valuation of IBNR claims based on guidelines issued by the Securities and Exchange Commission of Pakistan.

Employees' retirement benefits

The Company operates defined benefit pension fund and defined benefit gratuity fund for its employees. The accounting of these benefits is performed in accordance with International Accounting Standard (IAS) 19 – Employee Benefits.

Deferred taxation

Deferred tax asset or liability is recognized using the balance sheet liability method for all temporary differences between the amounts

attributed to assets and liabilities for financial reporting and taxation purposes. The amount of deferred tax recognized is based on the expected manner of realization or settlement of the carrying amount of assets and liabilities using tax rates enacted at the balance sheet date.

Impairment in value of investments

All impairment losses are recognized in the profit and loss account. Provisions for impairment are reviewed at each balance sheet date and are adjusted to reflect the current best estimates. Changes in the provisions are recognized as income or expense in the profit and loss account.

Investment properties

Investment Property is accounted for under cost model in accordance with approved International Accounting Standard (IAS) 40, "Investment Property" and S.R.O. 938 issued by the Securities and Exchange Commission of Pakistan. Valuation of investment properties are also carried out by independent valuers having relevant professional qualifications.

Useful lives of fixed assets

The assets' residual values, useful lives and method for depreciation are reviewed at each financial year end and adjusted if impact on depreciation is significant.

Premium due but unpaid and Amounts due from other insurers/reinsurers

The Company reviews its premium due but unpaid and amounts due from other insurers / reinsurers portfolio to assess their recoverability and provision required there-against. While assessing this requirement, various factors including the delinquency and financial position of the counter party are considered.

داری کو پورا کرنے کے لئے مناسب فنٹر زموجود ہیں۔خطرے سے بیچنے کے لئے بمپنی نے لیکویڈیٹی ڈئن میں رکھنے کے ساتھ نقذ ، نقذ مساوات اور مارکیٹنگ سیکیورٹییز کے صحت مند توازن کو برقر ارر کھتے ہوئے فنڈنگ وسائل اوراثا ثہ جات کومختلف جگہوں پراگایا ہے۔

کمپنی کو در پیش لیکویڈیٹی خطرات سے متعلق مزید معلومات کے لئے ، براہ کرم نوٹ نمبر 41 کی طرف رہنمائی کریں۔

غیریقینی صورتحال کا تخمینه کرنے کے اہم ذرائع

مالی بیانات کی تیاری کے لیے اس چیز کی ضرورت ہوتی ہے کہ پورڈ آف ڈائر یکٹرزا لیے تخینے اور فیصلے کرے جو کہ اٹا نہ جات، واجبات، آمد نیول اور اخراجات اور متعلقہ افواہوں کے بارے میں اطلاع کی مقدار پراثر انداز ہوں۔ تخینیہ جات اور منسلک مفروضات تاریخی تجر ہے اور دیگر متعدد موال پر بینی ہیں جن کے بارے میں انتظامیہ اور بورڈ کا بیخیال ہے کہ بیموجودہ حالات کے تحت مناسب ہیں۔ اِن تحینوں اور مفروضوں کے نتائج اُن اٹا تو اور اور واجبات کے اقدار کے بارے میں فیصلہ کرنے کے لئے بنیاد بناتے ہیں جو کہ دوسرے ذرائع سے آسانی سے فیا ہر نہیں ہوتے ہیں۔ مختلف نتائج یا طلات کے تحت اصل نتائج اُن تنجینوں سے مختلف ہو سکتے ہیں۔ غیر شینی تخینہ کی اہم وجو ہات، جس کا مالی بیانات میں تسلیم کردہ مقداروں پر ایک اہم اثر ہوسکتا ہے، کے بیارے میں ذبل میں تاولہ خیال کیا گیا ہے:

غیر موصول شدہ پریمیم کے لئے فراہمی

غیر موصول شدہ پر بمیم ریز رو، بیلنس شیٹ ڈیٹ میں مذکور کاروبار سے متعلق پر بمیم کاغیر متوقع حصہ ہے۔ "انشورنس اکا وَنٹنگ ریگولیشنز، ۱۷۰۷ء" میں بیان کردہ طریقہ کار کے ۱/۴۲ ویں جھے کو لا گو کرنے سے غیر موصول کردہ پر بمیموں کا حساب لگایا جاتا ہے۔

پریمیم کی کمی والی آمدن (واجبات جانچنے کا ٹسیٹ)

سکینی، کاروبار کی کلاس کے لئے پر بمیم کی کی سلسلہ میں شرط کو برقر ارد تھتی ہے جہاں، مکرریمیہ کاری کے بعد، مستقبل کے متوقع واجبات کو پورا کرنے کے لئے غیر موصول پر بمیم واجبات نا قابل اعتاد ہے، ایسے دعویٰ جات اور دیگراضا فی اخراجات میں ہے جن کے بارے میں بیتوقع ہے کہ یہ پیکنس شیٹ ڈیٹ میں کاروبار کی اس کلاس میں غیر متوقع پالیسی کے حوالے ہے پیکنس شیٹ ڈیٹ کے بعد خرج ہوں گے۔ پر بمیم کی کی آمدن میں تحریک، بوقی ضرورت، سال کے لئے منافع اور نقصان کے اکا وزئے میں خرج کے طور پر ریکارڈ کی گئی ہے۔

بقایا جاتی رقوم کے دعویٰ کے لئے شرط (IBNRسمیت)

بقایا جاتی رقوم کے دعویٰ (بشمول آئی بی این آر) کی ذمدداری ان تمام دعووں کے سلسلے میں تسلیم کی جاتی ہے جو اس بیلنس شیٹ ڈیٹ تک خرچ ہوئے جس کی متوقع مستقبل کی ادائیگیوں کے غیررعایتی اقدار تک پیائش ہوئی۔ آئی بی این آر کے اُن دعویٰ جات کی تشخیص عمل میں لائی گئی جو دعویٰ جات اُن ہدایات پر جنی تھے جو "سیکورٹیز اینڈ ایجیجنج کمیشن آف پاکستان" نے جاری کیس۔

ملازمین کے ریٹائر منٹ فوائد

سمپنی اپنے ملازموں کے لئے مقررہ بنی فٹ پنشن فنڈ اور مقررہ بنی فٹ گریجوکٹ فنڈ چلاتی ہے۔ان فوائد کی اکاؤنٹنگ" بین الاقوامی اکاؤنٹنگ شینڈرڈ (آئی اے ایس) 19- ملاز مین فوائد " کے مطابق کی جاتی ہے۔

معطل ٹیکس

مالیاتی رپورٹنگ اورٹیس کے مقاصد کے لئے اٹا ثوں اور واجبات کی منسوب کردہ رقوم کے درمیان تمام عارضی اختلافات کے لئے بیٹس شیٹ واجبات کا طریقہ استعال کرتے ہوئے معطل ٹیکس اثاثہ یا واجبات کو سلیم کیا جاتا ہے۔ شناخت شدہ معطل ٹیکس کی رقم کی بنیاد، بیٹنس شیٹ ڈیٹ میں نافذ کردہ ٹیکس کی شرح کا استعال کرتے ہوئے، اٹا ثوں اور واجبات کی رقم کی وصولی یا تصفیہ کے متوقع طریقہ کا ریہے۔

سرمایه کاری کی قیمت میں نقصان

منافع اورنقصان کے اکاؤنٹ میں تمام نقصانات کوشلیم کیاجا تا ہے۔ ہر بیلنس شیٹ ڈیٹ میں نقصان کی شرا لکط کا جا تا ہے۔ کا جائزہ لیاجا تا ہے اورموجودہ بہترین تخینوں کی عکاسی کرنے کے لئے اسے ایڈ جسٹ کیا جا تا ہے۔ شرا لکط میں تبدیلی کومنافع اورنقصان کے اکاؤنٹ میں آ مدنی یااخراج کے طور پرشلیم کیاجا تا ہے۔

سرمایه کاری کی جائیداد

سرمایدکاری کی جائیداد کو سیکورشیز اینڈ ایکنچنج کمیشن آف پاکستان کی طرف سے جاری کردہ S.R.O 938،
"سرمایدکاری پراپر ٹی" اور منظور شدہ بین الاقوامی اکاؤنٹنگ شینڈ رڈ (آئی اے ایس) ۴۴ کے مطابق لاگت ماڈل کے تحت ثنار کیا جاتا ہے۔ سرماید کاری پراپرٹی کی تشخیص بھی خود مختار قابلِ قدرا شخاص کی طرف سے کی جاتے ہیں جو متعلقہ پیشے درانداہلیت رکھتے ہوں۔

فكسد اثاثون كامفيد بقاء

ا ثاثے کے باتی رہنے والے اقد ار، مفید بقاء اورا تحصال کے طریقہ کار کی ہرمالی سال کے اختتام پرنظر ثانی کی جاتی ہیں اورا گرفیتوں میں اضافہ بہت نمایاں ہوتو آئیس ایڈ جسٹ کیا جاتا ہے۔

پر پییم واجبات کیکن دیگر بیمہ کاروں/مکرر ذمہ نویسوں کی طرف سے غیرا داشدہ اور قابل ادار قوم

سمپنی اپنے اُن پریمیم واجبات جو کہ ابھی تک ہیمہ کاروں/مکرر ذمہ نویسوں کے پورٹ نولیو کی طرف سے غیرادا شدہ اور قابلِ ادا ہیں، ان کا جائزہ لیتی ہے تا کہ ان کی بحالی اور مطلو بہ فراہمی کے لئے رسائی حاصل کرے۔ اس نقاضے کا ندازہ کرتے ہوئے، ہم منصب یارٹی کی لا قانونیت اور مالی پوزیش سمیت کئی عوال شامل ہیں۔

مینی کودر پیش برای خطرات اور غیریقینی صورتحال

ASKARI GENERAL INSURANCE CO. LTD

اسٹر پیٹجک رسک

اسٹر ینجگ رسک سمپنی کے اسٹر ینجگ مقاصداور کاروباری حکمتِ عملی کے فیصلے کا نتیجہ ہیں۔ سمپنی کے بورڈ آف ڈائر مکٹرز نے ایک "ایگزیکٹو، رسک مینجہنٹ اینڈ کمہلائنس کمیٹی" قائم کردی ہے جس کے ذریعہ بیمپنی ان خطرات کے انتظام کی مؤثر طریقے سے مگرانی کرتی ہے اور جہال بھی ضروری ہو بیمپنی ان خطرات کو کم کرنے کے لیے حکمت عملی بناتی ہے۔

كاروبارى رسك

بی خطرات کی ادارے کے تجارتی جزوے نسلک ہوتے ہیں۔ کمپنی کومتاثر کرنے والے ان خطرات کی چند مثالوں میں مارکیٹ شیئر کی کمی مصنوعات کی قیمتوں کا تعین کرنے والے قواعد وضوابط میں ترمیم یا کمپنی کے منافع کو کم کرنے والی دیگرریگولیٹری تبدیلیاں بہت عام مثالیس ہیں۔

آ پریشنل رسک

ان میں آپریشنل واقعات کے منتجے میں کپیٹل وسائل کی قدر میں منفی تبدیلی کا خطرہ شامل ہوتا ہے جیسا کہ اندرونی نظام،المِکارحضرات،طریقۂ کاریا کنٹرول وغیرہ کانا کافی ہونایاان چیزوں کی ناکامی۔

مالياتی رسک

کپنی کی سرگرمیاں مختلف مالیاتی خطرات سے نمٹنے کے لئے ظہور میں آتی ہیں۔ کپنی کا مجموعی رسک مینجنٹ پروگرام مالیاتی ماریکٹوں کی غیرمتوقع صلاحیت پرتوجہ مرکوز کرتا ہے اور مالی کارکردگی پر مکنٹ شفی انرات کو کم کرنے کی کوشش کرتا ہے۔ کمپنی درج ذیل اہم ملاحظات میں بیان کردہ طریقہ سے پچھلے سال کی نسبت اس سال بھی کسی چیز کی تبدیلی کے بغیر مالیاتی خطرے کے ظہور کا تسلسل سے انتظام کررہی ہے۔ بورڈ آف ڈ ائر کیکٹرز پر کمپنی کے رسک مینجنٹ فریم ورک کے قیام اوراس کی گمرانی کی مجموعی ذمہ داری ہے۔ کمپنی کی رسک مینجنٹ پالیسیوں کی بہتری کے لئے بھی بورڈ ہی ذمہ دارہے۔ یہ خطرات مندرجہ ذیل اقسام میں تقسیم کے گئے ہیں:

كريدك رسك (قرض كاخطره)

کریڈٹ رسک ایسا خطرہ ہے جواس امکان سے پیدا ہوتا ہے کہ ایک مالی آلہ پرایک پارٹی اپنی ذمہ داری کو ہٹانے میں ناکام ہوجائے اور دوسری پارٹی کو مالی نقصان پہنچا دے ۔ کمپنی، مختلف صنعتوں میں بہت ی ہم منصب پارٹیوں کے ساتھ لین دین کا آغاز کرتے ہوئے اور ہم منصب پارٹیوں کے کریڈٹ کی اہلیت کا جائزہ لیتے ہوئے کریڈٹ کی کوشش کرتی ہے۔

لیتے ہوئے کریڈٹ کے ظہور کی گرانی کے ذریعے کریڈٹ رسک کنٹرول کرنے کی کوشش کرتی ہے۔

کریڈٹ رسک کا ارتکاز اس وقت ہوتا ہے جب گئی ہم منصب پارٹیاں ایک ہی قتم کی کا روباری سرگرمیاں کرتی ہیں۔ اس کے نتیج میں، معاثی، سیاسی یا دیگر حالات میں کوئی بھی تبدیلی اسی طریقے سے ان کے معاہدے کو پورا کرنے کی صلاحیت پراٹر انداز ہوگی۔ پنجنے نے ،اگر ضرورت پڑتے تو کا لائٹ کی پوشیدہ حقیقت کی گرانی اور پورا کرنے کی صلاحیت پراٹر انداز ہوگی۔ پنجنے نے ،اگر ضرورت پڑتے تو کالائٹ کی پوشیدہ حقیقت کی گرانی اور پڑنے سے روکتی ہے یااس خطرے کو کم کردیتی ہے ۔ پنجنٹ کا خیال ہے کہ کریڈٹ رسک پر بہت زیادہ توجہ مرکوز کرنے کی ضرورت نہیں ہے کیونکہ کپنی کے مالی اثاثہ جات مالیاتی کی ظرف سے مضبوط اداروں میں ہے جو مرکز کرنے کی ضرورت نہیں ہے کیونکہ کپنی کے مالی اثاثہ جات مالیاتی کی ظرف سے مضبوط اداروں میں ہے جو ادارے محتاج شروعی شعبہ جات کا احاط کے ہوئے ہیں۔

خطرے کو کم کرنے کے لئے کمپنی کے پاس سرماریکاری کا ایک متنوع پورٹ فولیو ہے۔ اہم کریڈٹ رسک کے واقع ہونے کا تعلق اس میچورٹی سرماریکاری کے ساتھ رکھی واقع ہونے کا تعلق اس میچورٹی سرماریکاری کے ساتھ رکھی جاتی ہے جیسا کہ مالیاتی بیانات کے ملاحظ نمبر 10.5 میں فدکور ہے۔ کمپنی نے سرماریکاری کے بعض سرٹیفکیٹ کے خلاف ایک شق بھی برقر اررکھی ہے جیسا کہ مالیاتی بیانات کے ملاحظ نمبر 10.5 میں انکشاف کیا ہے۔

ماركيث رسك

مارکیٹ رسک ایسا خطرہ ہے کہ جس میں مارکیٹ کے متغیرات جیسا کہ سود/منافع کی شرح، غیرملکی کرنسی کی شرح اورا یکوئن کی قیتوں وغیرہ میں تبدیلی کے متغیرات جیسا کل کی منصفانہ قیمت یا مستقبل کے نقد بہاؤ میں کمی بیشتی ہوجائے گی۔اصل مقصد قابلی قبول پیرا میٹرز کے اندر رہتے ہوئے مارکیٹ رسک سے تمثینے کا انتظام کرنا اوراسے کنٹرول کرنا ہے، جبکہ والیسی کو بہتر بنانا مقصود ہو کیپنی کی کاروباری سرگرمیوں کے ساتھ منسلک مارکیٹ رسک مندرجہ ذیل ہیں:

اے) سود/منافع کی شرح کارسک

سود/منافع کی شرح کارسک ایسا خطرہ ہے کہ جس میں مارکیٹ سود/منافع کی شرح میں تبدیلی کے نتیجے میں مالی وسائل کی منصفانہ قیت یا مستقبل کے نقد بہاؤ میں کی بیشی ہوجائے گی۔ کمپنی سیکی وسائل کی منصفانہ قیت یا مستقبل کے نقد بہاؤ میں صود/منافع کی شرح کارسک موجود ہے۔ کمپنی اس کرنی میں سود/منافع کی شرح میں تبدیلی کو مد نظر رکھتے ہوئے سود/منافع کی شرح سے رسک کو محدود کرتی ہے جس کرنی میں کمپنی کے نقد رقوم اور سرماییکاری کی نشان زدگی گئی ہوتی ہے۔

بی) غیرملکی کرنسی رسک

غیر ملکی کرنسی رسک ایسا خطرہ ہے جس میں غیر ملکی کرنسی کی شرح میں تبدیلیوں کی وجہ سے مالی وسائل کی منصفانہ قیمت یا مستقبل کے نقذ بہاؤ میں تبدیلی آ جائے گی۔اس وقت کمپنی مادی طور پر کرنسی رسک میں مبتلانہیں ہے کیونکد زیادہ ترلین دین پاکستانی رو پوں میں کیاجا تاہے۔

سی) قیمتوں کارسک

قیتوں کا رسک ایبا خطرہ ہے کہ جس میں مارکیٹ کی قیتوں) سود/ منافع کی شرح کے رسک یا کرنی رسک کے علاوہ (میں تبدیلی کی وجہ سے مالیاتی وسائل کی منصفانہ قیت میں کی بیشی واقع ہوگی، چاہان تبدیلیوں کی وجہ انفرادی مالیاتی وسائل یااس کے اجراء کنندہ کے ساتھ مخصوص عوامل ہوں، یا مارکیٹ میں تجارت کیے جانے والے تمام یا ایک چیسے مالیاتی وسائل پراثر انداز ہونے والے عوامل ہوں۔ قیتوں کے رسک سے متعلق مزید تفصیلات کے لئے، براہ کرم نوٹ نمبر 41 کی طرف رہنمائی کریں۔

ليكويدي ين رسك (مائع جاتى خطرات)

لیویڈیٹی رسک ایسا خطرہ ہے جس میں کمپنی اپنے پر لاگوہونے والے مالی واجبات کو پورا کرنے میں کامیاب نہیں ہو سکے گی۔متوقع لیکویڈیٹی رسک مینجنٹ کا مطلب مناسب نقذرقم اور مارکیٹنگ سیکیورٹیز کو برقر اررکھنا ہے۔انتظامیہ کیکویڈیٹی کی کی ضروریات کی تگرانی کرتی ہے تا کہ اس بات کویٹینی بنایا جاسکے کہ کسی بھی درمیش ذمہ

BOARD COMMITTEES

ANNUAL REPORT 2022

The company has six committees at the board level. These committees meet on quarterly basis to review the company's performance, which strengthens its governance framework.

The terms of reference and composition of these committees are given below:

Executive, Risk Management and Compliance Committee

The terms of reference of this committee include the following:

- a. Oversee the activities of the risk management function / department.
- Monitoring the compliance function and the insurer's risk profile in respect of compliance with the laws applicable to it as well as the internal policies and procedures.
- c. Supervise and monitor matters reported using the insurer's whistle blowing or other confidential mechanisms for employees and others to report compliance concerns or potential breaches, violations, or frauds.
- d. Approve all investments over Rs. 10 million and review progress of investments.
- e. Review yearly budget and recommend its approval to the Board.
- f. Review monthly performance of the Company.
- g. Review and approve claim payments over Rs. 1 million.
- h. Review legal suits filed by or against the Company.
- i. Consider any other matter related to the performance and operations of the Company.

The Committee comprises of four members, including the Chairman of this committee, three of whom are non-executive directors. Following is the composition of this committee:

Name	Status in Committee
AVM Mohammad Athar Shams (Retd)	Chairman
Rizwan Ullah Khan	Member
Brig Mukhtar Ahmed (Retd)	Member
Mr. Abdul Waheed	Member

Audit Committee

The terms of reference of this committee include the following:

- determination of appropriate measures to safeguard the Company's assets;
- review of quarterly, half-yearly and annual financial statements of

the Company, prior to their approval by the Board of Directors, focusing on:

- major judgmental areas;
- o significant adjustments resulting from the audit;
- o the going concern assumption;
- o any changes in accounting policies and practices;
- o compliance with applicable accounting standards;
- compliance with listing regulations and other statutory and regulatory requirements; and
- o significant related party transactions.
- review of preliminary announcements of results prior to publication;
- facilitating the external audit and discussion with external auditors of major observations arising from interim and final audits and any matter that the auditors may wish to highlight (in the absence of management, where necessary);
- review of management letter issued by external auditors and management's response thereto;
- ensuring coordination between the internal and external auditors of the Company;
- review of the scope and extent of internal audit and ensuring that the internal audit function has adequate resources and is appropriately placed within the Company;
- consideration of major findings of internal investigations and management's response thereto;
- ascertaining that the internal control systems including financial and operational controls, accounting systems and the reporting structure are adequate and effective;
- review of the Company's statement on internal control systems prior to endorsement by the Board of Directors;
- determination of compliance with relevant statutory requirements;
- monitoring compliance with the best practices of corporate governance and identification of significant violations thereof; and
- consideration of any other issue or matter as may be assigned by the Board of Directors.

The Committee comprises of three members, including the

Chairman of this committee, all of whom are non-executive directors. Following is the composition of this committee:

Name	Status in Committee
Mr. M. Munir Malik	Chairman
Mr. Malik Riffat Mehmood	Member
Brig Mukhtar Ahmed (Retd)	Member

Ethics, Human Resource & Remuneration Committee

The terms of reference of this committee include the following:

- a. recommending human resource management policies to the board;
- b. recommending to the board the selection, evaluation, compensation (including retirement benefits) and succession planning of the CEO;
- recommending to the board the selection, evaluation, compensation (including retirement benefits) of CFO, Company Secretary and Head of Internal Audit; and
- d. consideration and approval on recommendations of CEO on such matters for key management positions who report directly to CEO.
- e. proposing a remuneration approach and related policies for the insurer covering the remuneration policy, remuneration governance and structure (including approval policy for the level and composition of compensation), and the components of compensation (such as the amount of fixed remuneration, shares or options, other variable remuneration, pension rights, redundancy pay and other forms of compensation and benefits, as well as the performance criteria and their application);
- f. reviewing and making recommendations to the Board of Directors regarding the specific remuneration of the Board members, the Chief Executive Officer, Chief Financial Officer, Company Secretary, Compliance Officer and Head of Internal Audit.

The committee comprises of three members including the Chairman of this Committee, out of which one is independent, and

one is a non-executive director. Following is the composition of this committee:

Name	Status in Committee
Mr. Imran Iqbal	Chairman
Brig Mukhtar Ahmed (Retd)	Member
Mr. Abdul Waheed	Member

Furthermore, the Company has three sub-committees of the Board, which cover the core areas of business. These committees meet on regular basis and are headed by non-executive directors. The functions and composition of the committees are given below:

Underwriting, Reinsurance & Coinsurance Committee

The Underwriting, Reinsurance & Coinsurance Committee formulates the under writing policy of the Company. It sets out the criteria for assessing various types of insurance risks and determines the premium policy of different insurance covers. It regularly reviews the underwriting and premium policies of the Company with due regard to relevant factors such as business portfolio and the market development.

This committee also ensures that adequate reinsurance arrangements are made for the Company. It peruses the proposed reinsurances arrangements prior to their execution, reviews the arrangements from time to time and subject to the consent of the participating reinsures, makes appropriate adjustments to those arrangements in the light of the market development. It also assesses the effectiveness of the reinsurance program for the future reference

Following is the composition of this committee:

Name of Member	Status in Committee
AVM Mohammad Athar Shams (Retd)	Chairman
Mr. Zaheer Abbas	Member
Mr. Shahzad Ameer	Member
Mr. Shahzad Munir	Member

Claims Settlement Committee

This committee devises the claims settling policy of the Company.

BOARD COMMITTEES

ANNUAL REPORT 2022

It oversees the claims position of the Company and ensures that adequate claims reserves are made. It pays particular attention to significant claims cases or events, which give rise to a series of claims. The Claims Settlement Committee determines the circumstances under which the claims disputes be brought to its attention and decide how to deal with such claim's disputes. It also oversees the implementation of the measures for combating fraudulent claims cases.

Following is the composition of this committee:

Name	Status in Committee
Mr. Malik Riffat Mehmood	Chairman
Mr. Abdul Waheed	Member
Mr. M. Qasim	Member
Mr. Nadeem Ahmad	Member

Investment Committee

The Investment Committee is responsible for framing the investment policy for the Company and ensuring that the overall investment portfolio is managed in line with the approved investment policy. The functions of the committee are outlined below:

- Reviewing overall investment portfolio and investments and encashments made during the period under consideration;
- Reviewing the investment income generated in comparison with budgeted targets during the period under consideration;
- Reviewing and recommending the annual investment budget for the Board's approval;

- Assessing the macroeconomic and microeconomic factors for the foreseeable future and to issue guidance for further investments/disinvestments, restructuring of investment portfolio and reallocation of funds etc. so as to make timely decisions to maximize profits (or reduce possible losses), within the parameters of prudent and sound investment operations;
- Assessing the performance benchmarks for the investment portfolio;
- To ensure that the investment decisions are in synchronization with overall business strategy and investment policy of the Company; and
- To recommend changes in the investment policy guidelines, as and when considered necessary, to the Board of Directors.

Following is the composition of this committee:

Name	Status in Committee
Mr. Malik Riffat Mehmood	Chairman
Mr. M. Munir Malik	Member
Mr. Abdul Waheed	Member
Mr. Suleman Khalid	Member
Mr. Shahid Qayyum	Member



The year 2022 has been challenging for the company as it has been for the country. We will continue facing these headwinds for sometime till the fiscal and governance issues are sorted by the domestic and international forces impacting the situation. There has been a 70 percent drop on the sale of new vehicles exacerbated by substantial increase in the prices of the vehicles. All imported items have been impacted by the depreciation of the currency and more challenging environment is expected putting pressure on the availability and prices of the devices. Insurance companies have played a major role in the growth of the tracking industry through demand created by the bank financing of the vehicles. This particular segment has been severely affected by high interest rates, increasing vehicle prices and regulatory restriction on financing by the banks.

We are managing the situation to the best of our abilities. The shortfall from traditional channels has been compensated by aggressive penetration in commercial/logistics market and we have been blessed with success due to our ability to meet the technical requirements of this sector. Notable breakthroughs were achieved by winning the contracts for National Highway Motor Police (NHMP) and Rawalpindi Waste Management Company. We also had a major breakthrough with logistics management in the cement sector and in the cash security/ delivery sector. These penetrations were primarily due to our ability to provide tailormade targeted solutions to the customers. Going forward we believe this technical capability will be critical to growth and profitability.

We tried to introduce a heart monitoring remote medical device to diversify the product line which did not lead to fruition due to foreign exchange fluctuations. We continue to explore areas that complement our existing business allowing diversification and growth. We wish to leverage on our core competencies and position ourselves in the Business Process Outsourcing (BPO) market enabling us to earn foreign currency.

We have strengthened our HR despite the constraints as we believe the success of this organization is people dependent. We give our sincere gratitude to our valued customers for their confidence in us and our team for their hard work and dedication. Special thanks to our Board of Directors for their valuable guidance and support.

Mr. Taimoor Afzal Chief Executive Officer AskTech (Pvt) Ltd.

FINANCIAL CALENDAR



FINANCIAL **ANALYSIS**

CONTENTS

Performance at a Glance	54
Graphical Analysis of Balance sheet	54
Graphical Analysis of Profit and Loss Account	55
Statement of Value Added	57
Financial Statement Analysis - Vertical	58
Financial Statement Analysis - Horizontal	59
Glimpse of Six Year Performance	60
Financial Ratios	61

PERFORMANCE AT A GLANCE

ANNUAL REPORT 2022

GRAPHICAL ANALYSIS OF BALANCE SHEET



Shareholders' Equity and Liabilities





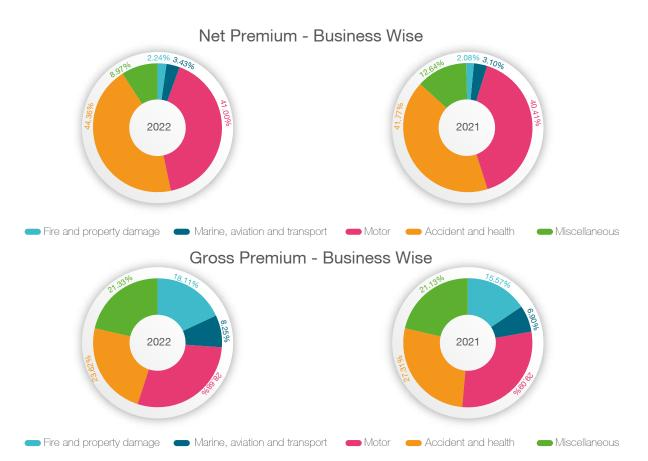


PERFORMANCE AT A GLANCE

ASKARI GENERAL INSURANCE CO. LTD



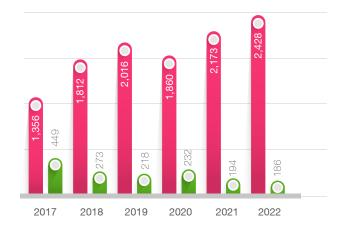
GRAPHICAL ANALYSIS OF PROFIT & LOSS





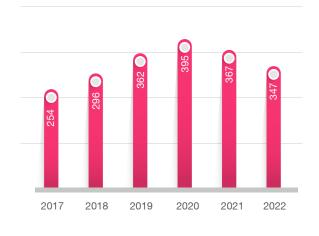
PERFORMANCE AT A GLANCE

ANNUAL REPORT 2022

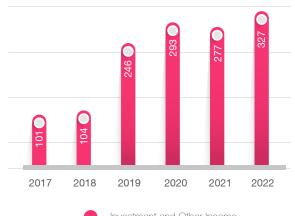












STATEMENT OF **VALUE ADDED**FOR THE YEAR ENDED DECEMBER 31, 2022

ASKARI	GENERAL	INISI	IRANCE	CO	LTF

	2022	2021
	Rupees in the	ousand
Wealth Generated		
Net Premium Revenue	2,427,948	2,172,782
Commission from reinsurer	320,710	304,193
Investment income and profit on bank deposits	293,621	263,832
Rental income	5,991	4,984
Other income	27,379	8,133
Gain on Takaful	61,369	54,849
	3,137,018	2,808,772
Less:		
Claims, commission and expenses (excluding employees		
remuneration, depreciation and other taxes)	1,956,130	1,744,640
Net wealth generated	1,180,888	1,064,129
Wealth distribution:		
Employees' remuneration	522,761	465,990
Government taxes (includes income tax, WWF and other taxes)	193,442	137,358
Finance cost	25,605	13,385
	741,808	616,730
Distribution		
Cash Dividend	197,730	197,730
Stock Dividend	-	
	197,730	197,730
Retained in business:		
Depreciation and amortization	92,491	80,519
Earnings	148,859	169,149
	241,350	249,668
Total Wealth Distributed	1,180,888	1,064,129



VERTICAL **ANALYSIS**

	CCCC		2000		Cacca		0,500		0.00		00017	
Balance Sheet	Bupees '000'	%	Rupees '000	%	Rupees '000	%	Rupees '000	%	Burgers (000)	%	Rupees '000	%
Cash and Bank Deposits	291,610	4.16	196,392	3,12	231,797	3,95	342,237	6,30	147,175	3,03	191,755	4.23
Loans to Employees	342	0.00	357	0.01	222	8 6	12	00.00	324	0.01	801	0.02
Investments	3,101,836	44.29	2,775,132	44.14	2,550,902	43.47	2,216,837	40,82	1,831,910	37.74	1,643,014	36.21
Investment Property	36,571	0.52	37,881	09'0	39,191	0.67	40,501	0.75	41,811	0.86	43,121	0.95
Deferred Taxation	35,595	0.51	21,945	0.35	13,748	0.23	15,592	0.29	31,940	0.66	12,989	0.29
Ourrent Assets - without investments, advances and cash and bank	2,763,033	39.45	2,515,054	40.00	2,338,914	39.86	2,247,921	41.39	2,357,261	48.56	2,404,616	53.00
Fixed Assets-Tangible and Intangible	405,136	5.78	405,135	6.44	383,751	6.54	285,910	5.26	228,906	4.72	120,400	2,65
House Building Finance	3,129	0.04	4,012	90'0	2,863	0.05	2,961	0.05	12,771	8	00	8
Total Assets from Window Takaful Operations - Operators' Fund (OPF)	366,960	5.24	331,192	5.27	306,866	5.23	279,427	5,14	202,467	4.17	120,437	2.65
Total Assets	7,004,213	100.00	6,287,100	100.00	5,868,254	100.00	5,431,398	100.00	4,854,565	100.00	4,537,133	100.00
Share Holders' Equity	2,462,108	35.15	2,316,327	35.24	2,181,933	36,40	1,966,379	36.84	1,686,721	32.73	1,510,290	33,62
Underwriting Provisions	2,700,673	38.56	2,455,739	37.36	2,315,988	38,64	2,117,312	39,67	2,195,594	42.60	2,045,241	45,53
Staff Retirement Benefits	74,859	1.07	78,743	1.20	70,788	1.18	67,081	1.26	54,390	1.06	40,988	0.91
Creditors and Accruals	1,379,129	19.69	1,066,156	20.60	929,642	17.79	1,035,769	17.42	751,407	20.10	773,271	16.73
Finance Lease Liability	199,754	2.85	213,106	3.24	209,092	3.49	100,390	1.88	59,591	1.16	63,770	1.42
Deposits and other payables	59,063	0.84	43,137	0.66	43,137	0.72	55,818	1.05	45,610	0.88	33,604	0.75
Other Liabilities	9,708	0.14	10,971	0.15	9,105	0,18	945	0.17	945	0.14	528	60'0
Total Liabilities from Window Takaful Operations - OPF	118,919	1.70	102,923	1.57	95,887	1,600	91,699	1.718	69,209	1.34	43,091	96'0
Total Equity and Liabilities	7,004,213	100.00	6,573,811	100,00	5,993,951	100,00	5,337,426	100,00	5,154,042	100,00	4,492,440	100,00
Profit & Loss Account												
Net Premium Revenue	2,427,948	100.00	2,172,782	100.00	1,860,234	100.00	2,016,249	100.00	1,811,751	100,00	1,356,189	100.00
Net Claims	1,548,190	63.77	1,377,015	63.38	1,116,735	60.03	1,250,767	62.03	1,069,485	59.03	622,365	45.89
Expenses	764,292	31.48	658,995	30.33	647,055	34.78	639,228	31.70	553,133	30.53	536,302	39,54
Net Commission	61,811	2.55	49,050	2.26	124,677	6.70	82,512	4.09	75,563	4.17	46,999	3,47
Investment Income including Rental & Bank Deposits Returns	299,612	12.34	268,815	12.37	284,130	15.27	224,875	11.15	81,824	4.52	98,320	7.25
Other Income	27,379	1.13	8,133	0.37	8,800	0.47	21,022	1.04	21,718	1.20	2,957	0.22
Finance Cost	25,605	1.05	13,385	0.62	16,982	0.91	12,356	0.61	4,297	0.24	5,056	0,37
Impairment in Value of Available for Sale Securities	34,970	1.44		1	00		-45,103	-2.24	38,711	2.14	4,463	0.33
Profit Before Window Takaful Operations and Tax	478,662	19.71	449,385	20.68	497,102	26.72	442,307	21.94	363,940	20.09	340,742	25.12
Profit / (loss) from Window Takaful Operations - OPF	61,369	2.53	54,849	2,52	62,898	3,38	67,157	3,33	26,907	3.14	23,755	1.75
Taxation - net	193,442	7.97	137,355	6.32	164,841	8,86	147,626	7.32	125,080	06.90	110,807	8.17
Profit After Tax	346,589	14.27	366,879	16,89	395,159	21.24	361,838	17,95	295,767	16.32	253,690	18.71

HORIZONTAL **ANALYSIS**

			Rupees '000	000,				% increas	e / (decrease)	% increase / (decrease) over preceding vear	ig vear	
Balance Sheet	2022	2021	2020	2019	2018	2017	2022	2021	2020	2019	2018	2017
Cash and Bank Deposits	291.610	196.392	231 797	342.237	147.175	191.755	48.48	(15.27)	(32.27)	132.54	(23.25)	26.24
Loans to Employees	342	357	222	12	324	801	(4.35)	60,85	1,719.67	(96.23)	(59.57)	(40.40)
Investments	3,101,836	2,775,132	2,550,902	2,216,837	1,831,910	1,643,014	11.77	8.79	15,07	21.01	11,50	99'6
Investment Property	36,571	37,881	39,191	40,501	41,811	43,121	(3.46)	(3.34)	(3.23)	(3.13)	(3.04)	(2.95)
Deferred Taxation	35,595	21,945	13,748	15,592	31,940	12,989	62.20	59.62	(11,83)	(51.18)	145,90	16.25
Ourrent Assets - without investments, advances and cash and bank	2,763,033	2,515,054	2,338,914	2,247,921	2,357,261	2,404,616	9.86	7.53	4.05	(4.64)	(1.97)	33,02
Fixed Assets-Tangible and Intangible	405,136	405,135	383,751	285,910	228,906	120,400	00:00	5.57	34.22	24.90	90.12	(76'6)
House Building Finance	3,129	4,012	2,863	2,961	12,771	1	(22.02)	40.14	(3,30)	1	1	1
Total Assets from Window Takaful Operations - OPF	366,960	331,192	306,866	279,427	202,467	120,437	10.80	7.93	9.82	38.01	68,11	54.31
Total Assets	7,004,213	6,287,100	5,868,254	5,431,398	4,854,565	4,537,133	11.41	7.14	8.04	11,88	7.00	21.75
Share Holders' Equity	2,462,108	2,316,327	2,181,933	1,966,379	1,686,721	1,510,290	6.29	6,16	10.96	16,58	11,68	9.03
Underwriting Provisions	2,700,673	2,455,739	2,315,988	2,117,312	2,195,594	2,045,241	9.97	6.03	95'6	(3.57)	7,35	23.84
Staff Retirement Benefits	74,859	78,743	70,788	67,081	54,390	40,988	(4.93)	11,24	5,53	23.33	32.70	26.67
Creditors and Accruals	1,379,129	1,066,156	929,642	1,035,769	751,407	773,271	29.36	14.68	(10.25)	37.84	(2.83)	52.21
Finance Lease Liability	199,754	213,106	209'085	100,390	59,591	63,770	(6.27)	1.92	108.28	68.47	(6.55)	(9.74)
Deposits and other payables	59,063	43,137	43,137	55,818	45,610	33,604	36.95		(22.72)	22.38	35.73	9.32
Other Labilities	9,708	10,971	9,105	945	945	528	(11.51)	20.50	863,12		78.93	85.77
Total Liabilities from Window Takaful Operations - OPF	118,919	102,923	95,887	91,699	69,209	43,091	15.54	7.34	4.57	32,50	60.61	76.17
Total Family and Linking	70040	007	70 77 77	100 007	7 000 1	7 610 700	77 77	707	7 70	11 75	7	77
rotal Equity and Liabilities Profit & Loss Account	7,0004,213	0,287,100	2/6,000,0	0,460,694	4,800,407	4,010,704	±.	1,5,1	0/./	0/:1-	79.1	0/17
Net Premium Revenue	2.427.948	2,172,782	1.860.234	2.016.249	1.811.751	1.356.189	11.74	16.80	(7.74)	11 29	33.59	80 40
Nat Claime	1 5/8 100	1 977 015	1 116 795	1 250 787	1 080 185	ROO 365	10.43	03.31	(10.79)	1 유 0 자	71 8/1	(a/a)
Fxnenses	764 292	658 995	647 055	639 228	553 133	536.302	15.98	1 85	1 20	15.56	3.14	12.23
Net Commission	61,811	49,050	124,677	82,512	75,563	46,999	26.02	(99'09)	51,10	9.20	60.78	(3.54)
Investment Income including Rental & Bank Deposits Returns	299,612	268,815	284,130	224,875	81,824	98,320	11.46	(5.39)	26.35	174.83	(16.78)	(25.00)
Other Income	27,379	8,133	8,800	21,022	21,718	2,957	236.63	(2.58)	(58.14)	(3.21)	634.47	(53.14)
Finance Cost	25,605	13,385	16,982	12,356	4,297	5,056	91.30	(21.18)	37.44	187,55	(15.01)	25.87
Impairment in Value of Available for Sale Securities	34,970	,		(45,103)	38,711	4,463	1	,	(100:00)	(216.51)	767.37	92.20
Profit Before Window Takaful Operations and Tax	478,662	449,385	497,102	442,307	363,940	340,742	6.51	(09:60)	12,39	21.53	6.81	8.18
Profit / (loss) from Window Takaful Operations - OPF	61,369	54,849	62,898	67,157	56,907	23,755	11.89	(12.80)	(6.34)	18.01	139.56	328.56
Taxation - net	193,442	137,355	164,841	147,626	125,080	110,807	40.83	(16.67)	11.66	18.03	12.88	32,37
Profit After Tax	346.589	366.879	395, 159	361.838	295,767	253.690	(5.53)	(7.16)	100	22.34	16.59	7.13
	0,0		5	5	5	000	(20:0)	5		5	200	2

SIX YEARS **PERFORMANCE**

Financial Position	2022	2021	2020	2019	2018	2017
			Rupees in thousand	usand		
Paid-Up Capital	719	719	719	719	625	625
Retained Profits	1,576	1,425	1,269	1,056	888	694
Reserves - others	167	172	194	192	174	191
Equity	2,462	2,316	2,181	1,966	1,687	1,510
Underwriting Reserve	1,824	1,720	1,494	1,388	1,642	1,539
Investments	3,102	2,775	2,551	2,217	1,832	1,643
Investment Property	37	38	90 00	14	42	43
Fixed Assets - Tangible and Intangible	405	405	384	286	229	120
Total Assets	7,004	6,287	5,868	5,431	4,855	4,537
Market Share Price (Rs.)	17.00	19.00	25,05	25.00	25.90	26.27
Breakup Value Per Share (Rs.)	34.24	32.22	30.34	27.35	26,98	24.16
Financial Performance						
Gross Premiums Written including Takaful	4,500	4,009	3,331	3,401	3,180	2,766
Net Premium Revenue	2,428	2,173	1,860	2,016	1,812	1,356
Net Claims	1,548	1,377	1,117	1,251	1,069	622
Underwriting Income	186	194	232	218	273	449
Management and Other Expenses	764	629	647	629	553	536
Investment and Other Income	327	277	293	246	104	101
Finance Cost	26	13	17	12	40	05
Profit Before Tax including Takaful Ops	540	449	497	442	364	341
Profit Atter Tax	347	367	395	362	296	254
Dividend	29.00%	27.50%	28%	25%	15%	722%
Bonus Shares	% 0	%0	%0	%0	15%	%0
Earning Per Share (Rs.) (Restated)	4.82	5.10	5.50	5.03	4.11	4.06
Cash Flows Summary						
Operating Activities	460	256	206	575	364	257
Investing Activities	(81)	(60)	(55)	(226)	(274)	(75)
Financing Activities	(284)	(289)	(261)	(155)	(134)	(143)
Cash & Cash Equiv. at the year end	292	196	232	342	147	192
7/7		Ì		ò	i l	0
D/A	35%	3/%	37%	30°	32%	33%

ASKARI GENERAL INSURANCE CO. LTD

FINANCIAL RATIOS

riontability							
Profit Before Tax / Gross Premium	%	18.34	12.58	16.81	14.98	13.24	13.18
Profit Before Tax / Net Premium	%	33.99	23.21	30.10	25.27	23.23	26.88
Profit After Tax / Gross Premium	%	2.70	9.15	11.86	10.64	08:6	9.17
Profit After Tax / Net Premium	%	14.27	16.89	21.24	17.95	16.32	18.71
Underwriting Result / Gross Premium	%	4.14	4.83	96'9	6.41	8.57	16.24
Underwriting Result / Net Premium	%	7.68	8.92	12.47	10.80	15.04	33.13
Profit Before Tax / Total Income	%	26.01	19.68	23.81	21.04	20.47	21.03
Profit After Tax / Total Income	%	10.92	14.32	16,80	14,95	14.39	14.64
Combined ratio	%	79.32	79.79	85.14	79.53	77.03	74.91
Net Claims / Net Premium	%	63.77	63.38	60.03	62.03	59.03	45.89
Management and Other Expense / Net Premium	%	31.48	30.33	34.78	31.70	30.53	39.54
Return to Share Holders							
Return on Equity - PAT	%	14.08	16.82	20.10	21.45	19.58	18.31
Earning Growth	%	-5.53	-7.16	9.21	22.34	16.59	7.13
Return on Assets (Book value)	%	4.95	5.84	6.73	6.66	60'9	5.59
Earning Per Share	Rs.	4.82	5.10	5.50	5.03	4,11	4.06
Breakup Value Per Share	Rs.	34.24	32.22	30.34	27.35	26.98	24.16
Market Share Price	Rs.	17.00	19.00	25.05	25.00	25.90	25.04
Performance / Liquidity							
Current Ratio	Times	0.94	0.95	1.44	1.38	1,39	1.44
Cash / Current Liabilities	Times	0.07	0.05	0.07	0.10	0.05	0.07
Total Assets Turnover	Times	0.64	0.64	0.57	0.63	0.66	0.61
Fixed Assets Turnover	Times	11.11	06.0	8.68	11.89	13.89	22.98
Total Liabilities / Equity	Times	1.84	1.71	1.69	1.76	1.88	2.00
Paid-up Capital / Total Assets	%	10.27	11.44	12,25	13.24	12.88	13.78
Eaming Assets / Total Assets	%	44.81	44.74	48.09	47.86	41.63	41.39
Equity / Total Assets	%	35.15	36.84	37.17	36.20	34.75	33.29
Cash Flow from Operations / Premium Written	%	10.23	6.38	6.19	16.91	11.45	ο. Σ.



STATEMENTS & REPORTS

CONTENTS

Review Report on Compliance with the CCG	64
Statement of Compliance with the Code of Corporate Governance (CCG)	65



18-B-1, Chohan Mansion G-8 Markaz, Islambad Pakistan

Tel: +92 (51) 8734400-3 Fax: +92 (51) 8350602 www.yousufadil.com

ANNUAL REPORT 2022

YOUSUF ADIL

INDEPENDENT AUDITORS REVIEW REPORT

To the members of Askari General Insurance Company Limited
Review Report on the Statement of Compliance contained in Listed Companies (Code of Corporate Governance) Regulations,
2019 and Code of Corporate Governance for Insurers, 2016

We have reviewed the enclosed Statement of Compliance with the Listed Companies (Code of Corporate Governance) Regulations, 2019 and the Code of Corporate Governance for Insurers, 2016 (both herein referred to as 'the Regulations') prepared by the Board of Directors of Askari General Insurance Company Limited ('the Company') for the year ended December 31, 2022 in accordance with the requirements of regulation 36 of the Listed Companies (Code of Corporate Governance) Regulations, 2019 and provision lxxvi of the Code of Corporate Governance for Insurers, 2016.

The responsibility for compliance with the Regulations is that of the Board of Directors of the Company. Our responsibility is to review whether the Statement of Compliance reflects the status of the Company's compliance with the provisions of the Regulations and report if it does not and to highlight any non-compliance with the requirements of the Regulations. A review is limited primarily to inquiries of the Company's personnel and review of various documents prepared by the Company to comply with the Regulations.

As a part of our audit of the financial statements we are required to obtain an understanding of the accounting and internal control systems sufficient to plan the audit and develop an effective audit approach. We are not required to consider whether the Board of Directors' statement on internal control covers all risks and controls or to form an opinion on the effectiveness of such internal controls, the Company's corporate governance procedures and risks.

The Regulations require the Company to place before the Audit Committee, and upon recommendation of the Audit Committee, place before the Board of Directors for their review and approval, its related party transactions. We are only required and have ensured compliance of this requirement to the extent of the approval of the related party transactions by the Board of Directors upon recommendation of the Audit Committee.

Based on our review, nothing has come to our attention which causes us to believe that the Statement of Compliance does not appropriately reflect the Company's compliance, in all material respects, with the requirements contained in the Regulations as applicable to the Company for the year ended December 31, 2022.

Yournf Add Chartered Accountants

Islamabad

Date: 6 April 2023

UDIN: CR202210134I6c3ERvNP



STATEMENT OF COMPLIANCE WITH THE CODE OF CORPORATE GOVERNANCE

ASKARI GENERAL INSURANCE CO. LTD

Name of the Company:

Askari General Insurance Company Limited (the Company)

Year Ending: 31 December 2022

This statement is being presented in compliance with the Code of Corporate Governance for Insurers, 2016 (CCG 2016) and the Listed Companies (Code of Corporate Governance) Regulations, 2019 (Regulations 2019).

The Company has applied the principles contained in CCG 2016 and Regulations 2019 in the following manner:

1. The total number of directors are nine (09) as per the following:

a.	Male	Eight (08)
b.	Female	One (01)

 The Company encourages representation of independent, non-executive directors and directors representing minority interests on its Board of Directors. At present the Board includes:

Category	Name of Director
Independent Directors	Mr. M. Munir Malik Mr. Imran Iqbal Ms. Saima Akbar Khattak
Non-Executive Directors	Lt Gen Naveed Mukhtar (Retd) AVM Mohammad Athar Shams (Retd) Rizwan Ullah Khan Brig Mukhtar Ahmed (Retd) Malik Riffat Mahmood
Executive Directors	Mr. Abdul Waheed
Female Director	Ms. Saima Akbar Khattak

All independent directors meet the criteria of independence as laid down under CCG 2016 and Regulations 2019.

- The directors have confirmed that none of them is serving as a director in more than seven listed companies, including this company.
- 4. All the resident directors of the insurer are registered as taxpayers and none of them has defaulted in payment of any loan to a banking company, a DFI or an NBFI or, being a member of stock exchange, has been declared as a defaulter by a stock exchange.
- 5. A casual vacancy occurred on the Board on 27th April, 2022 which was filled by the directors within 90 days thereof.

- The Company has prepared a Code of Conduct & Ethics and has ensured that appropriate steps have been taken to disseminate it throughout the company along with its supporting policies and procedures.
- 7. The Board has developed a vision/mission statement, overall corporate strategy and significant policies of the insurer. A complete record of particulars of significant policies along with the dates on which they were approved or amended has been maintained.
- All the powers of the Board have been duly exercised and decisions on relevant matters have been taken by Board/ shareholders as empowered by the relevant provisions of the Companies Act, 2017 (Act) and Regulations 2019.
- 9. The meetings of the Board were presided over by the Chairman and, in his absence, by a director elected by the Board for this purpose. The Board has complied with the requirements of Act and the Regulations 2019 with respect to frequency, recording and circulating minutes of meeting of Board.
- The Board of directors have a formal policy and transparent procedures for remuneration of directors in accordance with the Act and the Regulations 2019.
- 11. No Orientation courses / training programs have been conducted for its directors during the year to apprise them of their duties and responsibilities. However, policies regarding roles and responsibilities of directors were provided to newly appointed director.
- 12. The Board has established a system of sound internal control, which is effectively implemented at all levels within the insurer. The insurer has adopted and complied with all the necessary aspects of internal controls given in the CCG 2016.
- 13. The Board has approved appointment of Chief Financial Officer (CFO), Company Secretary and Head of Internal Audit, including their remuneration and terms and conditions of employment and complied with relevant requirements of the Regulations.
- 14. The Directors' Report for this year has been prepared in compliance with the requirements of the CCG 2016 and the Regulations 2019 and fully describes the salient matters required to be disclosed.



STATEMENT OF COMPLIANCE WITH THE CODE OF CORPORATE GOVERNANCE

ANNUAL REPORT 2022

- 15. CFO and Chief Executive Officer (CEO) duly endorsed the financial statements before approval of the Board.
- 16. The Directors, Chief Executive Officer and other executives do not hold any interest in the shares of the insurer other than disclosed in the pattern of shareholding.
- 17. The Company has complied with all the corporate and financial reporting requirements of CCG 2016 and Regulations 2019.
- The Board has put in place a mechanism for an annual evaluation of the Board's own performance as required under the Regulations 2019.
- The Board has formed the following Management Committees under the CCG 2016:

Underwriting, Reinsurance & Coinsurance Committee:

Name of the Member	Category
AVM Mohammad Athar Shams (Retd)	Chairman
Mr. Shahzad Ameer	Member
Mr. Zaheer Abbas	Member
Mr. Shahzad Munir	Member

Claims Settlement Committee:

Name of the Member	Category
Malik Riffat Mahmood	Chairman
Mr. Abdul Waheed	Member
Mr. M. Qasim	Member
Mr. Nadeem Ahmad	Member

Executive, Risk Management & Compliance Committee:

Name of the Member	Category
AVM Mohammad Athar Shams (Retd)	Chairman
Rizwan Ullah Khan	Member
Brig. Mukhtar Ahmed (Retd)	Member
Mr. Abdul Waheed	Member

20. The Board has formed the following Board Committees under CCG 2016/Regulations 2019:

Ethics, Human Resource & Remuneration Committee:

Name of the Member	Category
Mr. Imran Iqbal	Chairman
Brig Mukhtar Ahmed (Retd)	Member
Mr. Abdul Waheed	Member

Investment Committee:

Name of the Member	Category
Malik Riffat Mahmood	Chairman
Mr. M. Munir Malik	Member
Mr. Abdul Waheed	Member
Mr. Suleman Khalid	Member
Mr. Shahid Qayyum	Member

21. The Board has formed an Audit Committee. It comprises of three (3) members, of whom one is independent director and two are non-executive director. The chairman of the Committee is an independent director. The composition of the Audit Committee is as follows:

Audit Committee:

Name of the Member	Category
Mr. M. Munir Malik	Chairman
Malik Riffat Mahmood	Member
Brig Mukhtar Ahmed (Retd)	Member

22. During the year meeting of the Committees, were held as follows:

Committee	No of Meetings
Underwriting, Reinsurance & Coinsurance Committee	2
Claims Settlement Committee	2
Executive, Risk Management & Compliance Committee	2
Ethics, Human Resource & Remuneration Committee	2
Investment Committee	3
Audit Committee	5

- 23. The terms of reference of the aforesaid committees have been formed, documented and advised to the committees for compliance.
- 24. The Board has set up an effective internal audit function who is considered suitably qualified and experienced for the purpose and is conversant with the policies and procedures of the Company and they are involved in the internal audit function on regular basis.
- 25. The Chief Executive Officer, Chief Financial Officer, Compliance Officer and the Head of Internal Audit possess such qualification and experience as required under the



Code of Corporate Governance for Insurers, 2016. The persons heading the underwriting, claim, reinsurance, risk management and grievance functions / departments possess qualification and experience of direct relevance to their respective functions, as required under Section-12 of the Insurance Ordinance, 2000 (Ordinance No. XXXIX of 2000):

Name of Persons	Designation
Mr. Abdul Waheed	Chief Executive Officer
Mr. Zaheer Abbas	Head of Underwriting
Mr. Shahzad Ameer	Head of Reinsurance
Mr. M. Qasim	Head of Claims
Mr. Hassan Shafiq	Head of Risk Management
Mr. Anwar Ahmed Malik	Compliance Officer / Head of Grievance Function
Mr. Suleman Khalid	Chief Financial Officer
Mr. Haseeb Gul	Company Secretary
Mr. Ali Noor	Head of Internal Audit

- 26. The Statutory auditors of the insurer have been appointed from the panel of auditors approved by the Commission in terms of Section 48 of the Insurance Ordinance, 2000 (Ordinance No. XXXIX of 2000). The statutory auditors have confirmed that they have been given a satisfactory rating under the Quality Control Review program of the Institute of Chartered Accountants of Pakistan, that they or any of the partner of the firm, their spouses and minor children do not hold shares of the insurer and that the firm and all its partners are in compliance with the International Federation of Accountants (IFAC) guidance on code of ethics as adopted by the Institute of Chartered Accountants of Pakistan.
- 27. The statutory auditors and the partners of the firm involved in audit are not a close relative (spouse, parent, dependent and non-dependent children) of the CEO, CFO, Head of Internal Audit, Company Secretary or Director of the Company.
- 28. The statutory auditors or the persons associated with them have not been appointed to provide other services except in accordance with the Act, these regulations or any other regulatory requirement and the auditors have confirmed that

- they have observed IFAC guidelines in this regard.
- 29. The Board ensures that the appointed actuary complies with the requirements set out for him in the Code of Corporate Governance for Insurers, 2016.
- The Board ensures that the investment policy of the Company has been drawn up in accordance with the provisions of the CCG 2016.
- 31. The Board ensures that the risk management system of the Company is in place as per requirements of the CCG 2016.
- The Board has set up a risk management function/ department, which carries out its tasks as covered under the CCG 2016.
- 33. The Board ensured that, as part of the risk management system, the Company obtained rating from JCR-VIS and PACRA, which is being used by its risk management function/department and the respective Committee as a risk monitoring tool. The rating assigned by VIS and PACRA on 17 November 2022 and 14 February 2023 respectively, was "AA" (Double A) with Stable outlook.
- 34. The Board has set up a grievance department/function, which fully complies with the requirements of the CCG 2016.
- The Company has not obtained any exemptions from the Securities & Exchange Commission of Pakistan in respect of any of the requirements of the CCG 2016 and Regulations 2019.
- We confirm that all material principles contained in CCG 2016 and all requirements of the Regulations 2019 have been complied with.

Lt Gen Naveed Mukhtar (Retd)

Chairman - Board of Directors

Abdul Waheed
President & Chief Executive

Rawalpindi March 15, 2022

UNCONSOLIDATED FINANCIAL **STATEMENTS**

FOR THE YEAR ENDED 31 DECEMBER 2022

CONTENTS

Auditors' Report to the Members on Unconsolidated Financial Statements	69
Statement of Financial Position	74
Statement of Comprehensive Income	76
Cash Flow Statement	77
Statement of Changes in Equity	79
Notes to and forming part of the Financial Statements	80





18-B-1, Chohan Mansion G-8 Markaz, Islambad Pakistan

Tel: +92 (51) 8734400-3 Fax: +92 (51) 8350602 www.yousufadil.com

ASKARI GENERAL INSURANCE CO. LTD

INDEPENDENT AUDITORS' REPORT

To the members of Askari General Insurance Company Limited Report on the Audit of the Unconsolidated Financial Statements

Opinion

We have audited the annexed unconsolidated financial statements of Askari General Insurance Company Limited (the Company), which comprise the unconsolidated statement of financial position as at December 31, 2022, and the unconsolidated statement of comprehensive income, the unconsolidated statement of changes in equity and the unconsolidated statement of cash flows for the year then ended, and notes to the unconsolidated financial statements, including a summary of significant accounting policies and other explanatory information and we state that we have obtained all the information and explanations which, to the best of our knowledge and belief, were necessary for the purposes of the audit.

In our opinion and to the best of our information and according to the explanations given to us, the unconsolidated statement of financial position, the unconsolidated statement of comprehensive income, the unconsolidated statement of changes in equity and the unconsolidated statement of cash flows together with the notes forming part thereof, conform with the accounting and reporting standards as applicable in Pakistan and give the information required by the Insurance Ordinance, 2000 and the Companies Act, 2017 (XIX of 2017), in the manner so required and respectively give a true and fair view of the state of Company's affairs as at December 31, 2022, and of the profit, toral comprehensive income, the changes in equity and its cash flows for the year then ended.

Basis for Opinion

We conducted our audit in accordance with International Standards on Auditing (ISAs) as applicable in Pakistan. Our responsibilities under those standards are further described in the Auditor's Responsibilities for the Audit of the Unconsolidated Financial Statements section of our report. We are independent of the Company in accordance with the International Ethics Standards Board for Accountants' Code of Ethics for Professional Accountants as adopted by the Institute of Chartered Accountants of Pakistan (the Code) and we have fulfilled our other ethical responsibilities in accordance with the Code. We believe that the audit evidence we have obtained is sufficient and appropriate to provide a basis for our opinion.

Key Audit Matters

Key audit matters are those matters that, in our professional judgment, were of most significance in our audit of the unconsolidated financial statements of the current period. These matters were addressed in the context of our audit of the unconsolidated financial statements as a whole, and in forming our opinion thereon, and we do not provide a separate opinion on these matters.

YOUSUF ADIL

ANNUAL REPORT 2022

Following are the key audit matters:

S. No.	Key audit matter(s)
1	Revenue Recognition
	(Refer notes 24 and 28 of the unconsolidated financial statements)
	The Company generated its revenue primarily from two main sources namely premiums on insurance policies (2,427.95 million) and investment income (267.96 million) for the year ended December 31, 2022.
	Premiums from insurance policies comprise of 90% of the total revenue. Premium income is one of the key performance indicators of the Company. Because of the significance of the premium as key performance indicator and risk that revenue transactions may not be recognized
	in the appropriate period in line with revenue recognition policy, we considered this area as a key audit matter.

How the matters were addressed in our audit

Our audit procedures in respect of this matter included the following:

- Obtained the understanding, evaluated the design and implementation and operating effectiveness controls over the process of capturing, processing and recording of premiums;
- Assessed whether the Company's accounting policy for revenue recognition from premium is compliant with the requirements of applicable laws, accounting and reporting standards as applicable in Pakistan;
- Evaluated the completeness, accuracy and reliability of the underlying policies/data used for revenue recognition from premiums;
- Checked the premiums recorded on sample basis from the underlying policies issued to insurance contract holders;
- Checked the policies on sample basis where premium was recorded close to year end and subsequent to year end to evaluate that revenue from premiums was recognized in the appropriate accounting period;
- Recalculated the unearned portion of premium revenue to ensure that appropriate amount has been recorded as revenue for the current period; and
- Assessed the relevant presentation and disclosures made in the financial statements to ascertain that these are compliant with laws, accounting and reporting standards as applicable in Pakistan.

Yousuf Adil Chartered Accountants

18-B-1, Chohan Mansion G-8 Markaz, Islambad Pakistan

Tel: +92 (51) 8734400-3 Fax: +92 (51) 8350602 www.yousufadil.com

ASKARI GENERAL INSURANCE CO. LTD

Valuation of Claims Liabilities including Provision for Incurred but Not Reported(IBNR) Claims Reserves

YOUSUF ADIL

2

(Refer notes 3.9 and 25 of the annexed unconsolidated financial statements)

As at December 31, 2022, claims liabilities represent 17% (Rs. 763.29 million including Rs. 304.10 million of IBNR reserves) of its total liabilities. Valuation of claim liabilities involves significant management judgment regarding uncertainty in the estimation of claims. Claims liabilities are recognized on intimation of the insured event based on management judgment and estimate. Provision for IBNR is calculated by the Company as required under Circular No. 9 of 2016 issued by the Securities and Exchange Commission of Pakistan based on the advice of actuary. The actuarial valuation process also involves significant judgment and the use of actuarial assumptions.

Because of the significance of the impact of these judgments / estimations and assumptions used in determination of claims liabilities and calculation of provision for IBNR, we consider this area as Key Audit Matter.

Our audit procedures in relation to this matter included the following:

- Assessed the design and implementation of the relevant controls over the measurement and calculation of IBNR reserves and evaluated the appropriateness of methodologies and assumptions used.
- Evaluated the completeness, accuracy and reliability of the underlying data used by the management for the actuarial valuation.
- Involved an independent actuarial expert to test the assumptions and assess the reasonableness of the assumptions used by management and their actuary.
- Checked the adequacy of IBNR reserves and assessed an internal consistency and a reasonableness of basic actuarial figures with the prior year.
- Assessed whether the financial statement disclosures in relation to the valuation of IBNR reserves are compliant with the relevant accounting and reporting standards as applicable in Pakistan.

Information Other than the Unconsolidated and Consolidated Financial Statements and Auditor's Reports Thereon

Management is responsible for the other information. The other information comprises the information included in the annual report, but does not include the unconsolidated and consolidated financial statements and our auditor's reports thereon.

Our opinion on the unconsolidated financial statements does not cover the other information and we do not express any form of assurance conclusion thereon.

In connection with our audit of the unconsolidated financial statements, our responsibility is to read the other information and, in doing so, consider whether the other information is materially inconsistent with the unconsolidated financial statements or our knowledge obtained in the audit or otherwise appears to be materially misstated. If, based on the work we have performed, we conclude that there is a material misstatement of this other information, we are required to report that fact. We have nothing to report in this regard.

Responsibilities of Management and Board of Directors for the Unconsolidated Financial Statements

Management is responsible for the preparation and fair presentation of the unconsolidated financial statements in accordance with accounting and reporting standards as applicable in Pakistan and the requirements of Insurance Ordinance, 2000 and, the Companies Act, 2017 (XIX of 2017), and for such internal control as management determines is necessary to enable the preparation of the unconsolidated financial statements that are free from material misstatement, whether due to fraud or error.

In preparing the unconsolidated financial statements, management is responsible for assessing the Company's ability to continue as a going concern, disclosing, as applicable, matters related to going concern and using the going concern basis of accounting unless management either intends to liquidate the Company or to cease operations, or has no realistic alternative but to do so.

Board of directors are responsible for overseeing the Company's financial reporting process.

Auditor's Responsibilities for the Audit of the Unconsolidated Financial Statements

Our objectives are to obtain reasonable assurance about whether the unconsolidated financial statements as a whole are free from material misstatement, whether due to fraud or error, and to issue an auditor's report that includes our opinion. Reasonable assurance is

YOUSUF ADIL

ANNUAL REPORT 2022

a high level of assurance, but is not a guarantee that an audit conducted in accordance with ISAs as applicable in Pakistan will always detect a material misstatement when it exists. Misstatements can arise from fraud or error and are considered material if, individually or in the aggregate, they could reasonably be expected to influence the economic decisions of users taken on the basis of these unconsolidated financial statements.

As part of an audit in accordance with ISAs as applicable in Pakistan, we exercise professional judgment and maintain professional skepticism throughout the audit. We also:

- Identify and assess the risks of material misstatement of the unconsolidated financial statements, whether due to fraud or error, design and perform audit procedures responsive to those risks, and obtain audit evidence that is sufficient and appropriate to provide a basis for our opinion. The risk of not detecting a material misstatement resulting from fraud is higher than for one resulting from error, as fraud may involve collusion, forgery, intentional omissions, misrepresentations, or the override of internal control.
- Obtain an understanding of internal control relevant to the audit in order to design audit procedures that are appropriate in the circumstances, but not for the purpose of expressing an opinion on the effectiveness of the Company's internal control.
- Evaluate the appropriateness of accounting policies used and the reasonableness of accounting estimates and related disclosures
 made by management.
- Conclude on the appropriateness of management's use of the going concern basis of accounting and, based on the audit evidence obtained, whether a material uncertainty exists related to events or conditions that may cast significant doubt on the Company's ability to continue as a going concern. If we conclude that a material uncertainty exists, we are required to draw attention in our auditor's report to the related disclosures in the unconsolidated financial statements or, if such disclosures are inadequate, to modify our opinion. Our conclusions are based on the audit evidence obtained up to the date of our auditor's report. However, future events or conditions may cause the Company to cease to continue as a going concern.
- Evaluate the overall presentation, structure and content of the unconsolidated financial statements, including the disclosures, and
 whether the unconsolidated financial statements represent the underlying transactions and events in a manner that achieves fair
 presentation.

We communicate with the board of directors regarding, among other matters, the planned scope and timing of the audit and significant audit findings, including any significant deficiencies in internal control that we identify during our audit.

We also provide the board of directors with a statement that we have complied with relevant ethical requirements regarding independence, and to communicate with them all relationships and other matters that may reasonably be thought to bear on our independence, and where applicable, related safeguards.

From the matters communicated with the board of directors, we determine those matters that were of most significance in the audit of the unconsolidated financial statements of the current period and are therefore the key audit matters. We describe these matters in our auditor's report unless law or regulation precludes public disclosure about the matter or when, in extremely rare circumstances, we determine that a matter should not be communicated in our report because the adverse consequences of doing so would reasonably be expected to outweigh the public interest benefits of such communication.

Report on Other Legal and Regulatory Requirements

Based on our audit, we further report that in our opinion:

- (a) proper books of account have been kept by the Company as required by the Insurance Ordinance, 2000 and the Companies Act, 2017 (XIX of 2017);
- (b) the unconsolidated statement of financial position, the unconsolidated statement of comprehensive income, the unconsolidated statement of changes in equity and the unconsolidated statement of cash flows together with the notes thereon have been drawn up in conformity with the Insurance Ordinance, 2000, the Companies Act, 2017 (XXI of 2017), and are in agreement with the books of account;



Yousuf Adil

Chartered Accountants

18-B-1, Chohan Mansion G-8 Markaz, Islambad Pakistan

Tel: +92 (51) 8734400-3 Fax: +92 (51) 8350602 www.yousufadil.com

ASKARI GENERAL INSURANCE CO. LTD

- (c) investments made, expenditure incurred and guarantees extended during the year were for the purpose of the company's business; and;
- (d) zakat deductible at source under the Zakat and Ushr Ordinance, 1980 (XVIII of 1980), was deducted by the Company and deposited in the Central Zakat Fund established under section 7 of that Ordinance.

Other Matter

Prior Year Financial Statements Audited by Predecessor Auditor

The unconsolidated financial statements of the Company for the year ended December 31, 2021 were audited by another firm of Chartered Accountants who expressed an unmodified opinion on those statements on April 29, 2022.

The engagement partner on the audit resulting in this independent auditor's report is Mr. Shahzad Ali.

Yournf 441 Chartered Accountants

Islamabad

Date: 6 April 2023

UDIN: AR2022101349ULvcK2ws

UNCONSOLIDATED STATEMENT OF

FINANCIAL POSITION

AS AT 31 DECEMBER 2022

ANNUAL REPORT 2022

		31 December	31 December	
		2022	2021	
	Note	Rupees in t	thousand	
ASSETS				
Property and equipment	5	395,144	404,439	
Intangible assets	6	9,992	696	
Investment property	7	36,571	37,881	
Investment in subsidiary	8	10,000	10,000	
Investments	•			
- Equity securities	9	341,988	206,533	
- Debt securities	10	2,749,845	2,558,599	
Loans and other receivables	11	197,437	153,090	
Insurance / Reinsurance receivables	12	1,474,879	1,435,030	
Reinsurance recoveries against outstanding claims	25	310,712	245,466	
Salvage recoveries accrued		3,341	3,769	
Taxation - payments less provision		-	17,706	
Deferred commission expense / Acquisition cost	26	108,258	102,363	
Deferred taxation	15	35,595	21,945	
Prepayments	16	671,877	561,999	
Cash and bank	17	291,610	196,392	
Total assets from Window Takaful Operations - OPF	44	366,960	331,192	
Total Assets		7,004,209	6,287,100	

Suleman Khalid Chief Financial Officer

Abdul Waheed President & Chief Executive

		31 December	31 December
		2022	2021
	Note	Rupees in t	housand
EQUITY AND LIABILITIES			
Capital and reserves attributable to Company's equity holde	rs		
Ordinary share capital	18	719,019	719,019
Share premium	19	121,161	121,161
Reserves	19	46,077	51,113
Unappropriated profit		1,575,852	1,425,034
Total Equity		2,462,109	2,316,327
Liabilities		`	
Underwriting Provisions			
- Outstanding claims including IBNR	25	763,291	639,160
- Unearned premium reserves	24	1,823,622	1,719,511
- Unearned reinsurance commission	26	113,761	97,068
Retirement benefit obligations	13	30,675	40,109
Staff compensated absences	14	44,185	38,633
Liabilities against assets - secured	20	199,754	213,106
Taxation - provision less payment		26,708	-
Premium received in advance		63,361	47,597
Insurance / Reinsurance payables	21	1,034,109	833,479
Unclaimed dividends		9,708	10,971
Other creditors and accruals	22	254,946	185,079
Deposits and other payables		59,061	43,137
Total Liabilities		4,423,181	3,867,851
Total liabilities from Window Takaful Operations - OPF	44	118,919	102,923
Total Equity and Liabilities		7,004,209	6,287,100
Contingencies and commitments	23		

The annexed notes 1 to 48 form an integral part of these unconsolidated financial statements.

Malik Riffat Mahmood
Director

AVM Mohammad Athar Shams (Retd) **Director**

marianshans

Lt Gen Naveed Mukhtar (Retd) **Chairman**



UNCONSOLIDATED STATEMENT OF

COMPREHENSIVE INCOME

FOR THE YEAR ENDED 31 DECEMBER 2022

ANNUAL REPORT 2022

		31 December	31 December	
		2022	2021	
	Note	Rupees in th	ousand	
Net insurance premium	24	2,427,948	2,172,782	
Net insurance claims	25	(1,548,190)	(1,377,015	
Net commission and other acquisition costs	26	61,811	49,050	
Insurance claims and acquisition expenses		(1,486,379)	(1,327,965	
Management expenses	27	(755,131)	(651,074	
Underwriting results		186,438	193,740	
Investment income	28	267,960	252,402	
Rental income	29	5,991	4,984	
Other income	30	53,039	19,560	
Other expenses	31	(9,161)	(7,922	
Results of operating activities		504,267	462,770	
Finance costs	32	(25,605)	(13,385	
Profit before tax from General Operations		478,662	449,385	
Profit before tax from Window Takaful Operations - OPF	33	61,369	54,849	
Profit before tax		540,031	504,234	
Income tax expense	34	(193,441)	(137,355	
Profit after tax		346,590	366,879	
Other comprehensive income:				
Items that will be reclassified subsequently to profit and loss acco	ount:	•		
Unrealised (loss) / gain on Available-for-sale investments - net		(4,149)	(21,972	
Unrealized loss on available for sale investments from Window Takaful tions - OPF (net)	Opera-	(887)	6	
		(5,036)	(21,911	
Items that will not be reclassified subsequently to profit and loss acc	ount:			
Effect of remeasurement of staff retirement benefit plans - net		2,020	(12,788	
Total comprehensive income for the period		343,574	332,180	
Earnings (after tax) per share - Rupees	35	4.82	5.10	

The annexed notes 1 to 48 form an integral part of these unconsolidated financial statements.

Chief Financial Officer President & Chief Executive Director

Abdul Waheed

Malik Riffat Mahmood

AVM Mohammad Athar Shams (Retd) Lt Gen Naveed Mukhtar (Retd) Director Chairman



UNCONSOLIDATED

CASH FLOW STATEMENT

FOR THE YEAR ENDED 31 DECEMBER 2022

ASKARI GENERAL INSURANCE CO. LTD

		2022	2021
		Rupees in thou	ısand
Operating cash flows	5		
a) Underwriting ac	tivities:		
Premium receive	d	4,012,553	3,401,08
Reinsurance pre	nium paid	(1,456,638)	(831,092
Claims paid		(1,889,692)	(1,887,268
Reinsurance and	other recoveries received	475,547	338,53
Commission paid	i i	(244,413)	(229,565
Commission rece	sived	316,927	144,678
Management exp	penses paid	(663,831)	(573,856
Net cash flows	(used in) / generated from underwriting activities	550,453	362,512
b) Other operating	activities:		
Income tax paid		(142,065)	(149,313
Other expenses	paid	(9,700)	(8,327
Other operating r	eceipts / (payments)	61,505	50,93
Advances to em	ployees	16	(135
Net cash used i	n other operating activities	(90,244)	(106,843
Total cash flow gene	rated from all operating activities	460,209	255,669
Investing activities:			
Profit / return rec	eived	276,383	218,15
Dividends receive	ed	19,250	17,020
Payments for inv	estments	(2,652,674)	(5,447,827
Proceeds from in	vestments	2,310,030	5,225,840
Fixed capital exp	enditure	(36,022)	(18,967
Proceeds from d	isposal of fixed assets	2,291	3,200
Total cash used in in	esting activities	(80,742)	(2,574
Financing activities:			
Financial charges	s paid	(25,605)	(13,385
Repayment of ob	oligation under finance lease	(68,642)	(78,249
Dividend paid		(198,993)	(195,864
Staff house build	ing finance - net	884	(1,149
Mark-up on staff	house building finance received	477	199
Funds Amortized	Against Leased Vehicles	7,692	
Equity transaction	ns costs paid	(62)	(55
Total cash used in fir	ancing activities	(284,249)	(288,503
Net cash used in all	activities	95,218	(35,405
Cash and cash equiv	alents at beginning of the period	196,392	231,79
Cash and cash equiv	alents at end of the period	291,610	196,392

The annexed notes 1 to 48 form an integral part of these unconsolidated financial statements.

Suleman Khalid Chief Financial Officer President & Chief Executive Director

Abdul Waheed

Malik Riffat Mahmood

mallanshans

AVM Mohammad Athar Shams (Retd) Lt Gen Naveed Mukhtar (Retd)

Director

Chairman



CASH FLOW STATEMENT

FOR THE YEAR ENDED 31 DECEMBER 2022

HALAA	IAI	DEDODT	2022

	2022	2021
	Rupees in tho	usand
Reconciliation to Profit and Loss Account		
Operating cash flows	460,209	255,669
Depreciation expense	(92,490)	(80,519
Financial charges	(25,605)	(13,385
Gain on disposal of fixed assets	2,160	2,563
Decrease in assets other than cash	134,192	547,309
Decrease in liabilities other than running finance	(435,491)	(675,397
Unrealized gain on investments - held for trading	91	19
Provision for diminution in value of investments	(34,970)	
Dividend income	19,250	16,979
Investment income	282,069	234,870
Profit on bank deposits	25,661	11,430
Income tax provision	(193,441)	(137,355
Gain on trading	1,521	534
Tax paid	142,065	149,310
Profit after taxation from General Insurance Operations	285,221	312,030
Profit from Window Takaful Operations - OPF	61,369	54,849
Profit after taxation	346,590	366,879

Definition of cash:

Cash comprises cash in hand, bank balances, stamp in hand and short term placements with banks which are readily convertible to cash in hand and which are used in the cash management function on a day-to-day basis.

	2022	2021
ash for the purpose of cash flow statement consists of:	Rupees in tho	ousand
Cash and other equivalents		
Cash in hand	1,561	1,490
Stamp in hand	762	416
	2,323	1,906
Current and other accounts		
Current accounts	24,146	45,365
Deposit accounts	265,141	149,121
	289,287	194,486
Total	291,610	196,392

The annexed notes 1 to 48 form an integral part of these unconsolidated financial statements.

Chief Financial Officer President & Chief Executive Director

Abdul Waheed

Malik Riffat Mahmood

mallaishens

AVM Mohammad Athar Shams (Retd) Lt Gen Naveed Mukhtar (Retd) Director Chairman



UNCONSOLIDATED STATEMENT OF CHANGES IN EQUITY

FOR THE YEAR ENDED 31 DECEMBER 2022

ASKARI GENERAL INSURANCE CO. LTD

	Share capital		F	Reserves		Total reserves	Total equity
	Issued, subscribed and paid up	Capital reserve		Revenue res	erve		
		Share premium	General reserve	Available for sale investment revaluation reserve	Unappropriated profit		
				Rupees	in thousand		
Balance as at 01 January 2021	719,019	121,161	70,000	3,025	1,268,728	1,462,914	2,181,933
Total comprehensive income for the year		•					
Profit for the year	-	-	-	-	366,879	366,879	366,879
Other comprehensive income for the year	-	-	-	(21,911)	(12,788)	(34,699)	(34,699)
Total comprehensive income for the year	-	-	-	(21,911)	354,091	332,180	332,180
Changes in owners' equity		•	•				
Cash dividend 2020: Rupees 2.75 per share	-	-	-	-	(197,730)	(197,730)	(197,730
Equity transaction costs	-	-	-	-	(55)	(55)	(55
	-	-	-	-	(197,785)	(197,785)	(197,785
Balance as at 31 December 2021	719,019	121,161	70,000	(18,887)	1,425,034	1,597,308	2,316,327
Balance as at 01 January 2022	719,019	121,161	70,000	(18,887)	1,425,034	1,597,308	2,316,327
Total comprehensive income for the year		•					
Profit for the year	-	-	-	-	346,590	346,590	346,590
Other comprehensive loss for the year	-	-	-	(5,036)	2,020	(3,016)	(3,016)
Total comprehensive income for the year	-	-	-	(5,036)	348,610	343,574	343,574
Changes in owners' equity		•					
Cash dividend 2021: Rupees 2.75 per share	-	_	-	-	(197,730)	(197,730)	(197,730)
Equity transaction costs	-	-	-	-	(62)	(62)	(62
	-	-	-	-	(197,792)	(197,792)	(197,792
Balance as at 31 December 2022	719,019	121,161	70,000	(23,923)	1,575,852	1,743,090	2,462,109

The annexed notes 1 to 48 form an integral part of these unconsolidated financial statements.

Chief Financial Officer President & Chief Executive Director

Abdul Waheed

Malik Riffat Mahmood

AVM Mohammad Athar Shams (Retd) Lt Gen Naveed Mukhtar (Retd) Chairman

Director

PART OF THE FINANCIAL STATEMENTS

FOR THE YEAR ENDED 31 DECEMBER 2022

ANNUAL REPORT 2022

1 LEGAL STATUS AND NATURE OF BUSINESS

Askari general insurance company limited ("the Company") was incorporated under the Companies Ordinance, 1984 as a public limited company on 12 April 1995. The Company is engaged in non-life insurance business comprising of fire, marine, motor, health and miscellaneous. The Company commenced its commercial operations on 15 October 1995. Shares of the Company are quoted on Pakistan Stock Exchange Limited. The registered office and principal place of business of the Company is located at AWT Plaza, Rawalpindi. The Company has 20 branches in Pakistan. The Company is a subsidiary of Army Welfare Trust.

The Company was granted license to work as Window Takaful Operator (WTO) dated August 10, 2015 by the Securities and Exchange Commission of Pakistan (SECP) under Takaful Rules, 2012 to carry on Window Takaful Operations in Pakistan.

2 BASIS OF PREPARATION AND STATEMENT OF COMPLIANCE

2.1 Statement of Compliance

These unconsolidated financial statements have been prepared in accordance with the accounting and reporting standards as applicable in Pakistan. The accounting and reporting standards as applicable in Pakistan for financial reporting consist of:

- International Financial Reporting Standards (IFRS) issued by the International Accounting Standard Board (IASB) as are notified under the Companies Act, 2017; and
- Provisions of and directives issued under the Companies Act, 2017, Insurance Ordinance, 2000, Insurance Rules, 2017, Insurance Accounting Regulations, 2017, Takaful Rules, 2012 and General Takaful Accounting Regulation, 2019.

In case requirements differ, the provisions or directives of the Companies Act, 2017, the Insurance Ordinance, 2000, the Insurance Rules, 2017, the Insurance Accounting Regulations, 2017 and the Takaful Rules, 2012 and General Takaful Accounting Regulation, 2019 shall prevail.

The Securities and Exchange Commission of Pakistan ("SECP") vide its S.R.O 89(1)/2017 dated 9 February, 2017 has prescribed format of the presentation of annual financial statements for general insurance companies. These financial statements have been prepared in accordance with the format prescribed by the SECP.

Total assets, total liabilities and profit / (loss) of the Window Takaful Operations of the Company referred to as the Operator's Fund has been presented in these financial statements in accordance with the requirements of Circular 25 of 2015 dated 9 July 2015.

A separate set of financial statements of Window Takaful Operations has been reported which is annexed to these financial information as per the requirements of the SECP Takaful Rules, 2012.

2.2 Basis of measurement

These unconsolidated financial statements have been prepared on the historical cost convention except for certain financial instruments which are stated at their fair values and obligation under certain employee retirement benefit funds including staff compensated absences which are measured at their present values as determined under the provisions of IAS-19, "Employee Benefits".

2.3 Functional and presentation currency

These unconsolidated financial statements are presented in Pakistani Rupees, which is the Company's functional and presentation currency. Figures have been rounded off to the nearest rupees in thousand, unless otherwise stated.

PART OF THE FINANCIAL STATEMENTS

FOR THE YEAR ENDED 31 DECEMBER 2022

ASKARI GENERAL INSURANCE CO. LTD

2.4 Standards, interpretations and amendments to the accounting and reporting standards as applicable in Pakistan that are effective in the current year

The following amendments are effective for the year ended December 31, 2022. These amendments are either not relevant to the Company's operations or are not expected to have significant impact on the Company's financial statements other than certain additional disclosures.

Effective from Accounting period beginning on or after

Amendments to IAS 16 'Property, Plant and Equipment' - Proceeds before intended use January 01, 2022 Amendments to IAS 37 'Provisions, Contingent Liabilities and Contingent Assets' -

Onerous Contracts — cost of fulfilling a contract January 01, 2022

Amendment to IFRS 16 'Leases' - Covid-19 related rent concessions extended beyond

 June 30, 2021
 April 01, 2021

 Annual Improvements to IFRS Standards 2018-2020 Cycle - IFRS 16 "Leases"
 January 01, 2022

2.5 Standards, interpretations and amendments to the accounting and reporting standards as applicable in Pakistan that are not yet effective

The following amendments are effective for accounting periods, beginning on or after the date mentioned against each of them. These amendments are either not relevant to the Company's operations or are not expected to have significant impact on the Company's financial statements other than certain additional disclosures.

Effective from Accounting period beginning on or after

Amendments to IAS 1 'Presentation of Financial Statements' - Disclosure of accounting policies

Amendments to IAS 8 'Accounting Policies, Changes in Accounting

Estimates and Errors' - Definition of accounting estimates

Amendments to 'IAS 12 Income Taxes' - deferred tax related to assets and liabilities arising from a single transaction.

January 01, 2023

Amendments to IFRS 16 ' Leases' - Clarification on how seller-lessee subsequently measures sale and leaseback transactions

January 01, 2024

Amendments to IFRS 10 and 28 - Sale or Contribution of Assets between an Investor and its Associate or Joint Venture

Deferred indefinitely

Other than the aforesaid amendments, IASB has also issued the following standards which have not been adopted locally by the Securities and Exchange Commission of Pakistan:

- IFRS 1 First Time Adoption of International Financial Reporting Standards
- IFRS 17 Insurance Contracts

- IFRS 9 - Financial Instruments

IFRS 9 'Financial Instruments' has become applicable, however as an insurance company, the management has opted temporary exemption from the application of IFRS 9 as allowed by International Accounting Standards Board (IASB) for entities whose activities are predominantly connected with insurance and percentage of their liabilities connected with insurance relative to their total amount of liabilities to be greater than 90%. Additional disclosures, as required by the IASB, for being eligible to apply the temporary exemption from the application of IFRS 9 are given below:

PART OF THE FINANCIAL STATEMENTS

FOR THE YEAR ENDED 31 DECEMBER 2022

ANNUAL REPORT 2022

The tables below set out the fair values as at the end of reporting period and the amount of change in the fair value during that period for the following two groups of financial assets separately:

(a) Financial assets with contractual terms that give rise on specified dates to cash flows that are solely payments of principal and interest (SPPI) on the principal amount outstanding, excluding any financial asset that meets the definition of held for trading in IFRS 9, or that is managed and whose performance is evaluated on a fair value basis, and

(b) All other financial assets

	As at December 31, 2022							
	Fail the	SPPI test		Pass the SPPI	test			
F	air Value	Change in unrealized gain / (loss) during the period	Carrying Value	Cost less Impairment	Change in unrealized gain / (loss) during the period			

			Rupees in thousands	
Financial assets				
Cash and Bank*	=	=	291,610	
Investment in equity securities -available-for-				
sale	241,594	(, ,	-	
Investment in debt securities -				
available-for-sale*	=	=	235,025	- 293
Investment in debt securities - held to				
maturity	=	=	2,514,527	
Loans and other receivables*	-	-	197,436	
Total	241,594	(70,528)	3,238,598	- 293

^{*} The carrying amount of these financial assets measured applying IAS 39 are a reasonable approximation of their fair values.

3 SUMMARY OF SIGNIFICANT ACCOUNTING POLICIES

The accounting policies as set out below have been applied consistently to all periods presented in these unconsolidated financial statements.

3.1 Property and Equipment

These are stated at cost less accumulated depreciation and impairment losses, if any, except for capital work in progress which is stated at cost less impairment losses, if any. Depreciation is charged on depreciable amount over the estimated useful life using straight line method. Depreciation is charged on monthly basis where full month depreciation is charged in the month of addition and no depreciation is charged in the month of disposal.



PART OF THE FINANCIAL STATEMENTS

FOR THE YEAR ENDED 31 DECEMBER 2022

ASKARI GENERAL INSURANCE CO. LTD

Subsequent costs are included in the asset's carrying amount or recognized as a separate asset, as appropriate, only when it is probable that future economic benefits associated with the items will flow to the Company and the cost of the item can be measured reliably. All other repair and maintenance costs are charged to the profit and loss account in the year in which they are incurred. The gain or loss on disposal or retirement of an asset represented by the difference between the sale proceeds and the carrying amount of the asset is recognized as an income or expense.

3.2 Intangible assets

Software development cost are only capitalized to the extent that future economic benefits are expected to flow to the entity. Intangible assets with finite useful lives are stated at cost less accumulated amortization and impairment losses, if any. Amortization is charged on the amortizable amount over the useful life of the asset by applying straight line method. Intangible assets with indefinite useful lives are stated at cost less impairment losses, if any.

3.3 Investment property

Investment Property is accounted for under cost model in accordance with approved International Accounting Standard (IAS) 40, "Investment Property" and S.R.O. 938 dated 12 December 2002 issued by the Securities and Exchange Commission of Pakistan.

Depreciation is charged on depreciable amount on straight line basis over its estimated useful life at the rate of 2.5% per annum.

Subsequent capital expenditures on existing properties and gains or losses on disposals are accounted for in the same manner as tangible fixed assets.

3.4 Insurance contracts

Insurance contracts are those contracts under which the Company as insurer has accepted insurance risk from the insurance contract holder (insured) by agreeing to compensate the insured if a specified uncertain future event (the insured event) adversely affects the insured. Once a contract has been classified as an insurance contract, it remains an insurance contract for the remainder of its tenure, even if the insurance risk reduces significantly during this period, unless all rights and obligations are extinguished or expired.

Insurance contracts are classified into following main categories, depending on the nature and duration of risk and whether or not the terms and conditions are fixed.

- Fire and property damage;
- Marine, aviation and transport;
- Motor;
- Health and accident; and
- Miscellaneous.

These contracts are normally one year insurance contracts except marine and miscellaneous classes. Normally all marine insurance contracts are of three months period. In miscellaneous class, some engineering insurance contracts are of more than one year period, whereas, normally travel insurance contracts and few bond insurance contracts in miscellaneous class expire within one month time.

These contracts are provided to all types of customers based on assessment of insurance risk by the Company. Normally personal insurance contracts e.g. vehicle, travel, personal accident, etc. are provided to individual customers, whereas, insurance contracts of fire and property, marine, aviation and transport, accident and health and other commercial line products are provided to commercial organizations.

PART OF THE FINANCIAL STATEMENTS

FOR THE YEAR ENDED 31 DECEMBER 2022

ANNUAL REPORT 2022

Fire and property insurance contracts mainly compensate the Company's customers for damage suffered to their properties or for the value of property lost. Customers who undertake commercial activities on their premises could also receive compensation for the loss of earnings caused by the inability to use the insured properties in their business activities.

Marine insurance covers the loss or damage of vessels, cargo, terminals, and any transport or property by which cargo is transferred, acquired, or held between the points of origin and final destination.

Motor insurance provides protection against losses incurred as a result of theft, traffic accidents and against third party liability that could be incurred in an accident.

Health insurance includes coverage of in-patient-hospital, out-patient-department, medical and other related expenses of disease, sickness or accidental injury incurred during the period of insurance.

Liability insurance contracts protect the insured against the risk of causing harm to third parties as a result of their legitimate activities. Damages covered include both contractual and non-contractual events.

Other various types of insurance are classified in miscellaneous category which includes mainly engineering, terrorism, personal accident, worker compensation, travel, products of financial institutions, livestock and crop insurance etc.

The Company also accepts insurance risk pertaining to insurance contracts of other insurer as reinsurance inward. The insurance risk involved in these contracts is similar to the contracts undertaken by the Company as insurer.

Reinsurance contracts

Those insurance contracts that are issued by one insurer (the reinsurer) to compensate another insurer (the cedant) for losses on one or more contracts issued by the cedant are reinsurance contracts. The Company enters into reinsurance contracts with both foreign and local reinsurers.

3.5 Deferred Commission Expense

Commission expense incurred in obtaining and recording policies is deferred and recognized as an expense in accordance with the pattern of recognition of premium revenue.

3.6 Receivables and payables under insurance contracts

Receivable under insurance contracts are recognized when due, at the fair value of the consideration receivable less provision for doubtful debts, if any. If there is objective evidence that the receivable is impaired, the Company reduces the carrying amount of the receivable accordingly and that impairment loss is recognized in the profit and loss account.

3.7 Reinsurance contracts held

The Company enters into reinsurance contracts in the normal course of business in order to limit the potential for losses arising from certain exposures. Outward reinsurance premiums are accounted for in the same year as the related premiums for the direct or accepted reinsurance business being reinsured. Reinsurance premium is recognized as expense after taking into account the proportion of deferred premium expense which is calculated using pattern similar to calculation of premium income for the same policy. The deferred portion of premium expense is recognized as prepayment.

Reinsurance liabilities represent balances due to reinsurance companies. Amounts payable are estimated in the manner consistent with the related reinsurance contract. Reinsurance assets represent balances due from reinsurance companies. Amounts recoverable from reinsurance are estimated in a manner consistent with the provision for outstanding claims or settled claims associated with the reinsurance policies and are in accordance with the related reinsurance contracts. Reinsurance liabilities or assets are derecognized when the contractual rights are extinguished or expired.

FOR THE YEAR ENDED 31 DECEMBER 2022

ASKARI GENERAL INSURANCE CO. LTD

The Company assesses its reinsurance assets for impairment on balance sheet date. If there is any objective evidence that the reinsurance asset is impaired, the Company reduces the carrying amount of the reinsurance asset to its recoverable amount and recognizes that impairment loss in the profit and loss account.

Pakistan Reinsurance Company Limited (PRCL) retrocession business is booked on the basis of PRCL statements pertaining to the previous years.

3.8 Revenue Recognition

3.8.1 Premiums

Premium written under all insurance policies is recognized as income over the period of insurance from the date of issuance of policy to its expiry, after taking into account the unearned portion of premiums. Amount is recorded as premium written at the time the policy is written. Where the pattern of incidence of risk varies over the year of the policy, premium is recognized as revenue in accordance with the pattern of the incidence of risk. The portion of premium written relating to the unexpired year of coverage is recognized as unearned premium by the Company. The unearned premium is calculated by applying 1/365 method as specified in the Insurance Accounting Regulations, 2017.

Premium income includes administrative surcharge that represents documentation charges recovered by the Company from policy holders in respect of policies issued. Administrative surcharge is recognized as premium income at the time of issuance of policy.

3.8.2 Commission

Commission expense incurred on issuance of policies is deferred and recognized as asset and is recognized in the profit and loss account as an expense in accordance with pattern of recognition of premium revenue. Commission and other forms of revenue (apart from recoveries) from reinsurers are deferred and recognized as liability and recognized in the profit and loss account as revenue in accordance with the pattern of recognition of the reinsurance premium. Profit / commission, if any, under the terms of reinsurance arrangements, is recognized when the Company's right to receive the same is established.

3.8.3 Investment income

Following are recognized as investment income;

- Income from held to maturity investments is recognized on a time proportion basis taking into account the effective yield on the investments. The difference between the redemption value and the purchase price of the held to maturity investments is amortized and taken to the profit and loss account over the term of the investment.
- Dividend income on securities held for trading and available for sale securities and is recognized when the Company's right to receive the dividend is established
- Gain / loss on sale of available-for-sale investments is recognized in profit and loss account in the year of sale

3.9 Claim expense including provision for outstanding claims including Incurred But Not Reported

The Company recognizes liability in respect of all claims incurred up to the balance sheet date which is measured at the undiscounted value of the expected future payments. The claims are considered to be incurred at the time of the incident giving rise to the claims except as otherwise expressly indicated in an insurance contract. The liability for claims include amounts relating to unpaid reported claims, claims incurred but not reported (IBNR) and expected claims settlement costs.

Provision for liability in respect of unpaid reported claims as at 31 December 2022 is made on the basis of individual case estimates by using Chain Ladder Method (Development technique) on the basis of recommendation by an independent actuary under the guidelines issued by Insurance Division of SECP vide its Circular 9 of 2016 dated March 09, 2016 for estimation of IBNR claims reserve, which were effective from 01 July 2016.

PART OF THE FINANCIAL STATEMENTS

FOR THE YEAR ENDED 31 DECEMBER 2022

ANNUAL REPORT 2022

	IBNR		
Class of business	Gross	Net	
	Rupees in thousand		
- Fire and property damage;	5,483	1,371	
- Marine, aviation and transport;	25,051	945	
- Motor;	63,799	63,154	
- Accident and health; and	174,188	171,703	
- Miscellaneous.	35,582	2,364	
	304,103	239,537	

3.10 Reinsurance recoveries against claims

Claims recoveries receivables from the reinsurers are recognized as an asset at the same time as the claims which give rise to the right of recovery are recognized as a liability and are measured at the amount expected to be received in accordance with respective reinsurance arrangements.

3.11 Premium deficiency reserve

The Company is required as per the Insurance Accounting Regulations, 2017, to maintain a provision in respect of premium deficiency for the class of business where the unearned premium reserve is not adequate to meet the expected future liability, after reinsurance from claims, and other supplementary expenses expected to be incurred after the reporting date in respect of the unexpired policies in that class of business at the reporting date. The movement in the premium deficiency reserve is recorded as an expense in the statement of comprehensive income.

The Company determines adequacy of liability of premium deficiency by carrying out analysis of its loss ratio of expired periods of the contracts. For this purpose average loss ratio of last three years inclusive of claim settlement cost but excluding major exceptional claims are taken into consideration to determine ultimate loss ratio to be applied on unearned premium. The liability of premium deficiency in relation to accident and health insurance is calculated in accordance with the advice of the actuary.

No provision has been made as the unearned premium reserve for each class of business as at the year end is adequate to meet the expected future liability after reinsurance from claims and other expenses, expected to be incurred after the reporting date in respect of policies in force at reporting date.

3.12 Provision for unearned premium and prepaid reinsurance premium ceded

In accordance with the requirements of Insurance Rules, 2017, provision for unearned premium is calculated by applying 1/365 method. Unearned portion of premium is recognized as liability.

The deferred portion of reinsurance premium is recognized as reinsurance premium ceded using 1/365 method.

3.13 Creditors, accruals and provisions

Liabilities for creditors and other amounts payable are carried at cost which is the fair value of the consideration to be paid in the future for the services received, whether or not billed to the Company.

Provisions are recognized when the Company has a present legal or constructive obligation as a result of past events and it is probable that an outflow of resources embodying economic benefits will be required to settle the obligation and a reliable estimate of the amount can be made. Provisions are reviewed at each reporting date and adjusted to reflect the current best estimate.

PART OF THE FINANCIAL STATEMENTS

FOR THE YEAR ENDED 31 DECEMBER 2022

ASKARI GENERAL INSURANCE CO. LTD

3.14 Investments in subsidiary and associate

Investments in subsidiary and associated undertakings are carried at cost less impairment loss, if any.

At each reporting date, the carrying amounts of investments if any, in subsidiary and associates is reviewed to assess whether there is any indication that such investments have suffered an impairment loss. If any such indication exists, the recoverable amount is estimated in order to determine the extent of the impairment loss, if any. In making an estimate of recoverable amount of these investments, the management considers future dividend stream and an estimate of the terminal value of these investments. Impairment losses are recognized as expense in the profit and loss account.

Currently the Company has investment in AskTeck (Pvt.) Ltd. which is wholly owned subsidiary and classified as investments in subsidiary at reporting dates, presented in these financial statements.

3.15 Investments

3.15.1 Classification

The classification of financial assets is determined at initial recognition and depends on the purpose for which the financial assets were acquired. Currently, the financial assets of the Company are classified into the following categories:

a) In equity securities

Surplus / (deficit) arising on revaluation of quoted securities which are classified as available for sale investments is taken to a separate account which is shown in the statement of financial position as revaluation surplus. The surplus / (deficit) arising on these securities is taken to the profit and loss account when actually realized upon disposal or in case of impairment of securities. The unrealized surplus / (deficit) arising on revaluation of quoted securities which are classified as held for trading is taken to the profit and loss account. Provision for diminution in the values of securities is made after considering impairment, if any, in their value and is taken to profit and loss account. Impairment is booked when there is an objective evidence of significant or prolonged decline in the value of such securities. Unquoted investments are recorded at cost less accumulated impairment losses, if any.

b) In debt securities

These are investments with fixed or determinable payments and fixed maturities which the Company has the intention and ability to hold till maturity. Provision for impairment against debt securities is made in accordance with the requirements of the law. In case of unquoted equity securities, the breakup value of the security should be considered to determine impairment amount. Premium or discount on debt securities classified as available for sale and held to maturity is amortized using effective interest method and taken to the profit and loss account.

c) In term deposits

These are investments with fixed or determinable payments and fixed (short term) maturities which the Company has the intention and ability to hold till maturity.

Investments which are designated at fair value through profit or loss upon initial recognition.

3.15.2 Offsetting of financial assets and financial liabilities

Financial assets and liabilities are offset and the net amount presented in the balance sheet when, and only when, the Company has a legal right to offset the amounts and intends either to settle them on a net basis or to realize the asset and

PART OF THE FINANCIAL STATEMENTS

FOR THE YEAR ENDED 31 DECEMBER 2022

ANNUAL REPORT 2022

settle the liability simultaneously.

3.16 Taxation

Current

Provision of current tax is based on the taxable income for the year determined in accordance with the prevailing law for taxation of income. The charge for current tax is calculated using prevailing tax rates or tax rates expected to apply to the profit for the year, if enacted. The charge for current tax also include adjustments, where considered necessary, to provision for tax made in previous years arising from assessments finalized during the current year for such years.

Deferred taxation

Deferred tax is accounted for using the balance sheet liability method in respect of all temporary differences at the balance sheet date between the tax bases and carrying amounts of assets and liabilities for financial reporting purposes. Deferred tax liabilities are generally recognized for all taxable temporary differences and deferred tax assets are recognized to the extent that it is probable that taxable profits will be available against which the deductible temporary differences unused tax losses and tax credits can be utilized. Deferred tax assets and liabilities are measured at the tax rates that are expected to apply to the year when the asset is realized or the liability is settled, based on the tax rates (and tax laws) that have been enacted or substantively enacted at the balance sheet date. Deferred tax is charged or credited to the profit and loss account, except in the case of items credited or charged to other comprehensive income or equity in which case it is included in other comprehensive income or equity.

3.17 Employees' retirement benefits

a) Defined benefit plan

The Company operates a funded gratuity scheme covering all eligible employees completing the minimum qualifying year of service as specified by the scheme. The assets of the funded plan are held independently in a separate fund. Provision for gratuity is made to cover obligations under the scheme in accordance with the actuarial recommendations. The latest actuarial valuation was carried out as at 31 December 2022.

Actuarial valuation was carried out using the Projected Unit Credit Method based on the following significant assumptions:

14.50% per annum	11.75% per annum
14.50% per annum	
14.50% per annum	11.75% per annum
8 years	9 years
SLIC 2001 - 2005	OLIO 2001 2000
	14.50% per annum 14.50% per annum 8 years SLIC 2001 - 2005

The Company recognizes the actuarial gains or losses in other comprehensive income in the year in which they arise.

b) Defined contribution plan

The Company operates a recognized staff provident fund as a defined contribution plan for all eligible employees. Equal monthly contributions are made both by the Company and the employees to the fund at the rate of 8.33% of basic salary. The Company's contribution is charged to income during the year.



PART OF THE FINANCIAL STATEMENTS

FOR THE YEAR ENDED 31 DECEMBER 2022

ASKARI GENERAL INSURANCE CO. LTD

c) Compensated absences

Provisions for compensated absences is recognized annually to cover the obligation for compensated absences and charged to profit and loss account. The provision is determined using the projected unit credit method.

The latest actuarial valuation was carried out as at 31 December 2022 based on the following significant assumptions:

	2022	2021
Discount rate		11.75% per annum
Expected rate of increase in salary		11.75% per annum
Average number of leaves accumulated per annum	5 days	5 days
Mortality rate		SLIC 2001 - 2005

3.18 Management expenses

Management expenses have been allocated to various classes of business on equitable basis. Expenses not allocable to underwriting business are charged under other expenses.

3.19 Earnings per share

The Company presents basic and diluted earnings per share (EPS) data for its ordinary share. Basic EPS is calculated by dividing the profit or loss attributable to ordinary shareholders of the Company by the weighted average number of ordinary shares outstanding during the year.

3.20 Segment reporting

A business segment is a distinguishable component of the Company that is engaged in providing services that are subject to risks and returns that are different from those of other business segments. The Company accounts for segment reporting of operating results using the classes of business as specified under the Insurance Ordinance, 2000 and the Insurance Accounting Regulations, 2017. The reported operating segments are also consistent with the internal reporting provided to Strategy Committee and Board of Directors which are responsible for allocating resources and assessing performance of the operating segments. The performance of segments is evaluated on the basis of underwriting results of each segment. The Company has following business segments:

Fire insurance segment provides insurance cover against damages caused by fire, riot and strike, explosion, earthquake, atmospheric damage, flood, electric fluctuation and impact.

Marine insurance segment provides coverage against cargo risk, war risk and damages occurring in inland transit.

Motor insurance provides comprehensive vehicle coverage and indemnity against third party loss.

Accident and health provides inpatient and outpatient medical coverage.

Miscellaneous insurance provides cover against burglary, loss of cash in safe and cash in transit, personal accident, money, engineering losses and other coverage.

Investment and income taxes are managed on an overall basis and are therefore, not allocated to any segment. Assets, liabilities and capital expenditures that are directly attributable to segments have been assigned to them while the carrying



PART OF THE FINANCIAL STATEMENTS

FOR THE YEAR ENDED 31 DECEMBER 2022

ANNUAL REPORT 2022

amount of certain assets pertaining to two or more segments have been allocated to segments on a reasonable basis. Those assets and liabilities which cannot be allocated to a particular segment on a reasonable basis are reported as unallocated corporate assets and liabilities.

3.21 Foreign currency transactions

Transactions in foreign currencies are translated into reporting currency at the rates of exchange prevailing at the date of transactions. Monetary assets and liabilities denominated in foreign currencies are translated at the rate of exchange ruling at the balance sheet date. All exchange differences are routed through profit and loss account.

3.22 Finance income

Finance income comprises interest income on funds invested, dividend income, exchange gain and changes in the fair value of financial assets at fair value through profit or loss - held for trading. Income on bank deposits is accrued on a time proportion basis using effective rate of interest. Income on investments is recognized on time proportion basis taking into account the effective yield of such securities. Dividend income on equity investments is recognized when the right to receive the payment is established. Foreign currency gains and losses are reported on a net basis.

3.23 Impairment of assets

a) Non-derivative financial assets

All financial assets are assessed at each reporting date to determine whether there is objective evidence that it is impaired. A financial asset is impaired if there is objective evidence of impairment as a result of one or more events that occurred after the initial recognition of the asset, and that loss event(s) had an impact on the estimated future cash flows of that asset that can be estimated reliably.

Objective evidence that financial assets are impaired includes default or delinquency by a debtor, restructuring of an amount due to the Company on terms that the Company would not consider otherwise, indications that a debtor or issuer will enter bankruptcy, adverse changes in the payment status of borrowers or issuers and economic conditions that correlate with defaults or the disappearance of an active market for a security.

The Company considers evidence of impairment for financial assets measured at amortized cost at both a specific asset and collective level. All individually significant assets are assessed for specific impairment. Those found not to be specifically impaired are then collectively assessed for any impairment that has been incurred but not yet identified. Assets that are not individually significant are collectively assessed for impairment by grouping together assets with similar risk characteristics.

In assessing collective impairment, the Company uses historical trends of the probability of default, the timing of recoveries and the amount of loss incurred, adjusted for management's judgement as to whether current economic and credit conditions are such that the actual losses are likely to be greater or lesser than suggested by historical trends.

An impairment loss in respect of a financial asset measured at amortized cost is calculated as the difference between its carrying amount and the present value of the estimated future cash flows discounted at the asset's original effective interest rate. Losses are recognized in profit or loss and reflected as allowance against financial asset measured at amortized cost. Interest on the impaired asset is recognized only to the extent it is considered recoverable. When an event occurring after the impairment was recognized causes the amount of impairment loss to decrease, the decrease in impairment loss is reversed through profit or loss.

b) Non-financial assets

The carrying amounts of the Company's non-financial assets are reviewed at each reporting date to determine whether there is any indication of impairment. If any such indication exists, then the asset's recoverable amount is estimated. An impairment loss is recognized if the carrying amount of an asset or cash-generating unit (CGU) exceeds its recoverable amount.



PART OF THE FINANCIAL STATEMENTS

FOR THE YEAR ENDED 31 DECEMBER 2022

ASKARI GENERAL INSURANCE CO. LTD

The recoverable amount of an asset or CGU is the greater of its value in use and its fair value less costs to sell. In assessing value in use, the estimated future cash flows are discounted to their present value using a pre-tax discount rate that reflects current market assessments of the time value of money and the risks specific to the asset or CGU. For impairment testing, assets are grouped together into the smallest group of assets that generates cash inflows from continuing use that are largely independent of the cash inflows of other assets or CGUs.

Impairment losses are recognized in profit or loss.

An impairment loss is reversed only to the extent that the asset's carrying amount does not exceed the carrying amount that would have been determined, net of depreciation or amortization, if no impairment loss had been recognized.

3.24 Right of use assets and lease liability

A contract is, or contains a lease if the contract conveys a right to control the use of an identified asset for a period of time in exchange for consideration. The Company mainly lease properties for its operations and recognizes a right-of use asset and lease liability at the lease commencement date. The right-of-use asset is initially measured at cost, and subsequently at cost less any accumulated depreciation and impairment losses, and adjusted for certain remeasurements of the lease liability. The right-of-use asset is depreciated using the straight line method from the commencement date to the earlier of end of the useful life of the right-of-use asset or end of lease term. The estimated useful lives of assets are determined on the same basis as that for owned assets. In addition, the right-of-use asset is periodically reduced by impairment losses, if any. The lease liability is initially measured at the present value of the lease payments that are not paid at the commencement date, discounted using the incremental borrowing rate of the Company. The lease liability is subsequently increased by the interest cost on the lease liability and decreased by lease payments made. It is remeasured when there is a change in future lease payments arising from a change in an index or rate, a change in assessment of whether extension option is reasonably certain to be exercised or a termination option is reasonably certain not to be exercised. The Company has elected not to recognize right-of-use assets and lease liabilities for short term and low value assets. The lease payments associated with these leases are recognized as an expense on a straight line basis over the lease term. The right-of-use assets are presented in the same line item as it presents underlying assets for the same nature it owns.

3.25 Dividend Distribution

Cash dividends declared, bonus shares issued and other reserves' appropriations are recognized in the year in which these announcements or appropriations are made.

3.26 Cash and cash equivalents

Cash and cash equivalents are carried in the statement of financial position at cost. For the purposes of cash flow statement, cash and cash equivalents comprise cash balances and call deposits with maturities of three months or less from the acquisition date that are subject to an insignificant risk of changes in their fair value, and are used by the Company in the management of its short-term commitments.

4 CRITICAL ACCOUNTING ESTIMATES AND JUDGEMENTS

The preparation of financial statements in conformity with the requirements of accounting and reporting standards as applicable to insurance companies in Pakistan requires management to make judgements/estimates and assumptions that affect the application of policies and reported amounts of assets and liabilities, income and expenses. These judgements/estimates and assumptions are based on historical experience, current trends and various other factors that are believed to be reasonable under the circumstances, the result of which form the basis of making the estimates about carrying values of assets and liabilities that are not readily apparent from other sources.

Actual results may differ from their estimates. The estimates and underlying assumptions are reviewed on an ongoing basis. Revision to accounting estimates are recognized in the year in which the estimate is revised if the revision affects only that year, or in the year of the revision and future years if the revision affects both current and future years.

FOR THE YEAR ENDED 31 DECEMBER 2022

ANNUAL REPORT 2022

In particular, the matters involving a higher degree of judgement or complexity, or areas where assumptions and estimates are significant to the financial statements are discussed below:

a) Income tax

In making the estimates for income taxes currently payable by the Company, the management takes into account current income tax laws and the decisions of appellate authorities on certain issues in the past. In making the provision for deferred taxes, estimates of the Company's future taxable profits are taken into account.

b) Fixed assets, depreciation and amortization

In making estimates of the depreciation / amortization method, the management uses depreciation / amortization rate which reflects the pattern in which economic benefits are expected to be consumed by the Company. These rates are reviewed at each financial year end and if there is a change in the expected pattern of consumption of the future economic benefits embodied in the assets, the depreciation / amortization rates would be changed to reflect the change in pattern. Further, the assets' residual values are reviewed and adjusted if appropriate, at each financial year end.

c) Outstanding claims including incurred but not reported (IBNR)

The liability for IBNR is computed through Chain Ladder Method (Development technique) in light of the guidelines issued by Insurance Division of SECP vide its Circular 9 of 2016 dated March 09, 2016 for estimation of IBNR claims reserve, the liability for IBNR for all classes of business is based on actuary recommendation. Any significant change in assumption used event may affect the management's judgement which could affect the provision made for IBNR. Reinsurance recoveries against outstanding claims and salvage recoveries are recognized as an asset and are measured at the amount expected to be received.

d) Premium deficiency reserves

The Company carries out an analysis of loss / combined ratios for the expired year, such ratio being calculated after taking into account the relevant IBNR provision for the determination of premium deficiency reserve for each class of business.

e) Defined benefit plan

Defined benefit plan is provided to eligible employees of the Company. Calculations in this respect require assumptions to be made of future outcomes, the principal ones being in respect of increase in remuneration, the expected long-term return on plan assets and the discount rate used to convert future cash flows to current values. Calculations are sensitive to changes in the underlying assumptions.

f) Impairment

The carrying amount of the Company's assets are reviewed at each balance sheet date to determine whether there is any indication of impairment loss. If any such indication exists, recoverable amount is estimated in order to determine the extent of impairment loss, if any. An impairment loss is recognized whenever the carrying amount of an asset exceeds its recoverable amount. Provisions for impairment are reviewed at each balance sheet date and adjusted to reflect the current best estimates.

g) Provision against premium due but unpaid & amount due from other insurers/reinsurers

The Company reviews its premium due but unpaid and amounts due from other insurers / reinsurers portfolio to assess their recoverability and provision required there-against. While assessing this requirement, various factors including the delinquency and financial position of the counter party are considered.

h) Classification of investments

In classifying investments as "fair value through profit and loss" the Company has determined securities which are acquired with the intention to trade by taking advantage of short term market / interest rate movements.



PART OF THE FINANCIAL STATEMENTS

FOR THE YEAR ENDED 31 DECEMBER 2022

ASKARI GENERAL INSURANCE CO. LTD

In classifying investments as "held-to-maturity" the Company has determined financial assets with fixed or determinable payments and fixed maturity. In making this judgement, the Company evaluates its intention and ability to hold such investments to maturity.

The investments which are not classified as fair value through profit and loss or held to maturity are classified as available for sale.

i) Allocation of management expenses

Management expenses which are not specifically related to a class of business are allocated on all classes of business on equitable basis.

j) Provisions

A provision is recognized in the statement of financial position when the Company has a legal or constructive obligation as a result of past event and it is probable that outflow of resources embodying economic benefits will be required to settle the obligation and a reliable estimate can be made of the amount of obligation.

k) Fair value of investments

The fair value of held for trading and available for sale investments is determined by reference to their quoted closing repurchase price at the reporting date. Any change in the estimate might effect carrying amounts of investments held for trading with corresponding effect in profit and loss account. Fair value of held to maturity instruments is determined with reference to general interest rates prevailing in the market. Fair value of held to maturity investments is determined for disclosure purpose only.

l) Lease term

The Company applies judgement to determine the lease term for some lease contracts in which it is a lessee that includes renewal options. The assessment of whether the Company is reasonably certain to exercise such options impacts the lease term, which significantly affects the amount of lease liability and right of use assets recognized.

			2022	2021
		Note	Rupees in tho	usand
5	PROPERTY AND EQUIPMENT			
	Capital work-in-progress	5.1	-	-
	Operating assets	5.2	395,144	404,439
			395,144	404,439
5.1	Movement in Capital work-in-progress is	as follows:		
	Opening balance		-	1,637
	Additions		-	9,914
	Transfers		-	(11,550)
	Closing balance		-	-

CIAL **STATEMENTS**

HE YEAR ENDED 31 DECEMBER 2022

ANNUAL RE

Rupees in thousand

	Note					2022	22				
			O	Cost			Depre	Depreciation		Written	Useful life /
		As at 1 January	Additions / (Disposals)	Adjustments	As at 31 December	As at 1 January	For the period	(Disposals) / As at Adjustments 31 December		down value as at 31 December	Lease term (years)
Building	5.2.1	146,412	1	1	146,412	10,988	3,660	1	14,648	131,764	40
umiture and fixtures		28,143	(572)	1	27,571	22,662	2,905		19,413	8,158	5
Somputers and office equipment		74,945	(13,554)	1	61,391	66,621	7,125		48,757	12,634	က
Vlotor vehicles (Owned)		23,775	(327)	1	23,448	15,914	3,201		18,505	4,943	5
Right of use assets - Motor vehicles		180,786	34,235	1	215,021	76,263	35,906	(22,131)	90,038	124,983	5
Right of use assets - Rental properties		188,618	1,245	1	189,863	62,512	27,427	3,268	93,207	96,656	2 to 20
Iracking devices		87,123	8,224	1	95,347	80,905	4,474	(1,114)	84,265	11,082	က
Leasehold improvements		37,462	(0)	1	37,462	26,960	5,578	T	32,538	4,924	3
		767,264	29,251	ı	796,515	362,824	90,278	(51,730)	401,371	395,144	

						Rupees in thousand	thousand				
						2021	21				
			O	Cost			Depr	Depreciation		Written	Useful life /
		As at 1 January	Additions / (Disposals)	Additions / Adjustments (Disposals)	As at 31 December	As at 1 January	For the period	(Disposals) / Adjustments	As at 31 December	down value as at 31 December	Lease term (years)
Building	5.2.1	142,602	3,810	1	146,412	7,367	3,621	1	10,988	135,424	40
furniture and fixtures			179	1	28,143	20,275	2,906		22,662	5,481	Ŋ
Computers and office equipment		72,907	2,038	1	74,945	62,048	6,741			8,324	ന
Votor vehicles (Owned)		22,393	1,382	1	23,775	14,154	3,756	(1,996)		7,861	ಬ
Right of use assets - Motor vehicles		153,653	27,133	1	180,786	87,811	28,277			104,523	ಬ

<u>.</u> :
<u>B</u>
Jare
ಕ
Ö.
,46
S
9
₩
9
of t
rea
a
total
9
=
lore
Lah
Wer,
. (
_
ska
of⊳
6
은
æ
at
ted
ocat
0
offic
9
Ď
<u>ө</u>
/alc
ing)
anyi
()
the
Ę
Se
bre
S
Ë
_
2
ľÖ.

754,762

2 to 20 3 3

6,218 10,502 404,439

362,825

(89,728)

78,872

373,680

6,225

104,523 126,106

76,263 62,512 80,905 26,960

> (42,271) (2,948)

23,213 4,133

87,811 81,570 79,720 20,735

180,786 188,618 87,123 37,462 767,264

153,653 220,478 86,022 28,743

1,101 8,719 12,502

(31,860)

Right of use assets - Rental properties Right of use assets - Motor vehicles

Leasehold improvements

Tracking devices

5.2.2 Cost of fully depreciated assets that are still in use as at December 31, 2022 is Rs. 186,538 thousand (2021: Rs. 262,897 thousand)

5.2

Operating assets

FOR THE YEAR ENDED 31 DECEMBER 2022

				Relationship		Cost de	Accumulated depreciation	Book value	Sale proceeds	Gain on sale
							Rup	Rupees in thousand		
								2022		
Vehicles sold to following in-service/ resigning employees as per Company's policy	mployees as per Company's	s policy								
Muhammad Iqbal				Employee	yee	1,930	1,930	1	1	
Umer Sohail Khaliq				Employee	yee	1,141	1,141	1	1	
Ali Siddiqui				Employee	yee	1,141	1,141			
Rasil Sarwat				Employee	yee	2,070	2,034	36	36	
Hammad Haider				Employee	yee	1,066	1,066	1	1	
Sohail Kamran				Employee	yee	1,088	1,088	1	1	
Imran Shahzad Tarrar				Employee	yee	1,336	1,336			
Zulfiqar				Employee	yee	1,152	1,152			
Khurshid Shaheen				Employee	nyee	1,412	1,412		1	
Bushra Safdar				Employee	yee	1,714	1,714	1	1	
Dr Shahzad				Employee	yee	1,880	1,880	ı	ı	
Muhammad Kamran				Employee	yee	1,412	1,412			
Nadeem Ahsan				Employee	ууөө	1,412	1,412			
Nadeem Iqbal				Employee	ууөө	1,837	1,837		1	
Shahzad Ameer				Employee	ууөө	1,575	1,575		1	
Aggregate value of other items with individual book value not exceeding Rs. 50,000/	ook value not exceeding Rs.	50,000/-								
Motor vehicles (Owned)				Negotiation	ation	610	610		1,879	1,879
Furniture and fixtures				Negotiation	ution	6,154	6,154	1	8	8
Computers and office equipment				Negotiation	ution	25,084	24,989	96	356	261
Right of use assets - Rental properties				Negotiation	ution	3,589	3,589	1	,	
Tracking devices				Negotiation	ıtion	1,376	1,376	1	1	
Total						58,980	58,849	131	2,291	2,160
2021						45,145	44,508	637	3,200	2,563
INTANGIBLE ASSETS		Cost	st			Amo	Amortization		Written down	Useful life
	As at 1 January	Additions / (Disposals)	Adjustments	As at 31 December	As at 1 January	For the period	d (Disposals) / Adjustments	/ As at 31 December	Value as at31 December	(years)
					Rupees i	Rupees in thousand				
Computer software	5,579	10,200	•	15,779	5,348	650	0	- 5,998	9,781	2 to 10
Antivirus	260	1		760	295	253		- 549	211	
2022	6,339	10,200		16,539	5,643	903		- 6,547	9,992	
Computer software	5,579	,	,	5,579	5,265	83		- 5,348	231	2 to 10
Antivirus	760	1	1	760	42	253		- 295	465	n
3021	6339			6 330	700.3	800		0.00	000	

Details of disposal of fixed assets during the year

PART OF THE FINANCIAL STATEMENTS

FOR THE YEAR ENDED 31 DECEMBER 2022

ANNUAL REPORT 2022

7 INVESTMENT PROPERTY

This represents the carrying amount of two offices in Islamabad Stock Exchange building, classified as investment property based on the management's intention to hold the property for earning rentals and / or capital appreciation.

	2022	2021
	Rupees in th	
Cost		
Balance at beginning of the year	52,400	52,400
Balance at end of the year	52,400	52,400
Depreciation		
Balance at beginning of the year	(14,519)	(13,209)
Depreciation for the year	(1,310)	(1,310)
Balance at end of the year	(15,829)	(14,519)
	36,571	37,881
Useful life (years)	40	40

- 7.1 The market value of the investment property as on 31 December 2022 is Rs. 117.9 million (2021: Rs. 100.084 million) as per valuation carried out by an independent valuer. Useful life of the investment property is estimated to be 40 years.
- 7.2 The amount of depreciation has been allocated to management expenses.

			2022	2021
8	INVESTMENT IN SUBSIDIARY	Note	Rupees in the	
	AskTech (Private) Limited - At cost	8.1	10,000	10,000

Rupees in thousand

0 1	Nama	Country of	Acceta	Liabilitiaa	Revenues	Drofit//loos)	% interest
0.1	name	Incorporation	Assets	Liabilities		Pronv(ioss)	held
					2022		
	AskTech (Private) Limited	Pakistan	40,547	22,588	78,741	7,747	100
					2021		
	AskTech (Private) Limited	Pakistan	29,559	19,098	55,201	782	100

AskTech (Private) Limited is engaged in establishing, developing, expanding, enhancing, managing and operating information technology services, GPS/GSM based tracking and systems. The Company acquired 100% shareholding in AskTech (Private) Limited in February 2019. The Company holds 99.96% shares of AskTech (Private) Limited whereas the directors nominated by the Company on the Board of Directors of AskTech (Private) Limited hold qualification shares of 0.04%.

FOR THE YEAR ENDED 31 DECEMBER 2022

ASKARI GENERAL INSURANCE CO. LTD

					2022		2021
9	INVESTMENTS IN EQUITY SECUP	RITIES		Note	Rup	oees in thousa	ınd
	Fair value through profit and loss			9.1	100,	397	673
	Available-for-sale			9.2	241,	591	205,859
	Total equity securities				341,	988	206,533
		Number of s	shares / units	20)22	202	21
		2022	2021	Cost	Carrying value	Cost	Carrying value
					Rupees	in thousand	
9.1	Fair value through profit or loss						
	Mutual funds						
	786 Smart Fund (Dawood Income Fund)	-	7,897	-	-	654	673
	AWT Financial Sector Fund	998,443	-	100,306	100,397	-	-
		998,443	7,897	100,306	100,397	654	673
			2022			2021	
		Cost	Impairment / provision	Carrying value	Cost	Impairment / provision	Carrying value
				Rupees in	thousand		
9.2	Available-for-sale						
	Listed shares	312,120	(34,972)	277,148	232,161	-	232,161
	Mutual funds - AFS	-	-	-	2,939	-	2,939
	Unrealized (deficit)/surplus on revaluation	_	-	(35,557)	=	-	(29,241)
		312,120	(34,972)	241,591	235,100	-	205,859

FOR THE YEAR ENDED 31 DECEMBER 2022

ANNUAL REPORT 2022

		2022			2021	
-	Cost	Impairment / provision	Carrying value	Cost	Impairment / provision	Carrying value
			Rupees in	thousand		
Listed shares						
Askari Bank Limited	3,993	-	3,993	3,353	-	3,353
Avanceon Limited	-	-	-	2,547	=	2,547
Bank Al Habib Limited	-	-	-	4,789	-	4,789
Cnergyico PK Limited	-	-	-	732	-	732
Engro Corporation Limited	-	-	-	1,644	-	1,644
Fauji Cement Company Limited	1,571	-	1,571	846	-	846
Fauji Fertilizer Bin Qasim Limited	-	-	-	5,444	-	5,444
Fauji Fertilizer Company Limited	-	-	_	14,451	-	14,451
Faysal Bank Limited	676	-	676	-	-	
GlaxoSmithKline Pakistan Limited	1,178	(476)	702	2,597	=	2,597
Habib Bank Limited	35,874	(15,481)	20,394	21,063	=	21,063
Honda Atlas Cars (Pakistan) Limited	7,662	(2,176)	5,487	4,674	=	4,674
International Industries Limited	3,314	-	3,314	893	-	893
International Steels Limited	3,768	-	3,768	1,722	-	1,722
Lucky Cement	9,429	-	9,429	4,353	=	4,350
MCB Bank Limited	129,021	-	129,021	58,923	-	58,923
National Refinery Limited	3,210	-	3,210	756	=	756
Nishat Mills Limited	2,796	-	2,796	6,160	-	6,160
Oil & Gas Development Company	24,313	-	24,313	15,905	=	15,905
Pak Elektron Limited	-	-	-	4,820	-	4,820
Pak Suzuki Motor Company Limited	18,036	(6,083)	11,953	15,465	-	15,468
Pakistan Petroleum Limited	19,850	-	19,850	11,476	-	11,476
Pakistan State Oil Company Limited	30,006	(9,560)	20,447	24,704	-	24,704
Sui Northern Gas Pipeline Limited	6,484	_	6,484	6,857	-	6,857
System Limited	_	-	_	5,423	-	5,420
The Searl Company Limited	2,741	(1,196)	1,545	1,418		1,418
United Bank Limited	8,198	<u> </u>	8,198	11,148		11,148
	312,120	(34,972)	277,151	232,161	-	232,16
Unrealized surplus / (deficit) on revaluation			(35,557)	<u></u>		(29,709
, , ,			241,594			202,452
Mutual funds						
Dawood Income Fund	_	_	_	2,939		2,939
	_	_	_	2,939	-	2,93
Unrealized (deficit) / surplus on revaluation			_			46
			_			3,40



FOR THE YEAR ENDED 31 DECEMBER 2022

ASKARI GENERAL INSURANCE CO. LTD

9.3	Investments in u	units / shares	- quoted						
	Number shares / ເ		Face value per share / unit		Investee n	ame		Carrying value	ie
	2022	2021	Rupees				2	022	2021
								Rupees in thou	sand
				Open-End	d Mutual Funds				
	-	39,989	1C	0 786 Smart	Fund (Dawood	Income Fund)			2,939
			Carrying value	e - before provi	sion			_	2,939
	······································	······································	Provision for a	diminution in ma	arket value		······································	-	-
			Carrying value	Э				-	2,939
			Market value)				-	3,408
10	INVESTMENTS	IN DEBT SEC	CURITIES						
					2022			2021	
				Cost	Impairment / provision	Carrying value	Cost	Impairment / provision	Carrying value
			Note			Rupees in	thousand		
	HELD TO MATU	RITY							
	Government Se	curities							
	Pakistan Investme	ent Bonds	10.1	2,172,187	-	2,172,187	2,174,760	-	2,174,760
	Treasury Bills		10.2	342,340	-	342,340	122,007	-	122,007
				2,514,527	-	2,514,527	2,296,767	-	2,296,767
	AVAILABLE-FO	R-SALE							
	Term Finance Ce	rtificates	10.3	160,000	-	160,000	160,000	-	160,000
	Sukuks		10.4	75,025	-	75,025	100,025	-	100,025
	Unrealized surplu	ıs on revaluatio	on			293			1,807
			•	235,025	-	235,318	260,025	-	261,832
	LOANS AND RE	CEIVABLES				•	•		
	Certificates of Inv	restments		11,128	(11,128)	-	11,128	(11,128)	-
				2,760,680	(11,128)	2,749,845	2,567,920	(11,128)	2,558,599

FOR THE YEAR ENDED 31 DECEMBER 2022

ANNUAL REPORT 2022

Face Value	Profit Rate %	Profit Payment	Type of Security	Maturity Date	2022	2021
					Rupees in	thousand
50,000,000	8.75%	On Maturity	Pakistan Investment Bonds	12-Jul-28	40,973	39,927
37,500,000	8.75%	On Maturity	Pakistan Investment Bonds	12-Jul-28	30,767	29,987
25,000,000	9.00%	On Maturity	Pakistan Investment Bonds	19-Sep-22	-	24,365
25,000,000	9.50%	On Maturity	Pakistan Investment Bonds	19-Sep-24	23,927	23,389
25,000,000	8.00%	On Maturity	Pakistan Investment Bonds	10-Dec-30	22,336	22,123
50,000,000	9.50%	On Maturity	Pakistan Investment Bonds	19-Sep-24	50,071	50,095
150,000,000	9.50%	On Maturity	Pakistan Investment Bonds	19-Sep-24	149,789	149,643
200,000,000	7.00%	On Maturity	Pakistan Investment Bonds	20-Aug-23	197,429	193,732
120,000,000	7.50%	On Maturity	Pakistan Investment Bonds	15-Oct-25	113,481	111,522
50,000,000	8.00%	On Maturity	Pakistan Investment Bonds	10-Dec-30	44,199	43,740
200,000,000	7.00%	On Maturity	Pakistan Investment Bonds	20-Aug-23	198,148	195,491
350,000,000	7.50%	On Maturity	Pakistan Investment Bonds	15-Oct-25	336,597	332,511
175,000,000	7.50%	On Maturity	Pakistan Investment Bonds	15-Oct-25	168,217	166,150
200,000,000	8.00%	On Maturity	Pakistan Investment Bonds	10-Dec-30	181,368	179,857
100,000,000	8.00%	On Maturity	Pakistan Investment Bonds	10-Dec-30	90,584	89,821
70,000,000	7.00%	On Maturity	Pakistan Investment Bonds	20-Aug-23	69,379	68,48
140,000,000	7.50%	On Maturity	Pakistan Investment Bonds	15-Oct-25	134,418	132,71
60,000,000	8.00%	On Maturity	Pakistan Investment Bonds	10-Dec-30	54,015	53,53
240,000,000	9.50%	On Maturity	Pakistan Investment Bonds	19-Sep-24	241,755	242,60
25,000,000	9.00%	On Maturity	Pakistan Investment Bonds	19-Sep-22	-	25,06
30,000,000	7.50%	On Maturity	Pakistan Investment Bonds	29-Apr-27	24,734	
					2,172,187	2,174,760

10.1.1 These carry interest at effective rate of 8.49% to 13.49% per annum (2021: 8.56% to 13.60% per annum) and will mature by 10 December 2030 (2021: 10 December 2030). Market value of PIBs carried at amortised cost amounts to Rs. 2,310.7 million (2021: Rs.2,052.5 million).



FOR THE YEAR ENDED 31 DECEMBER 2022

ASKARI GENERAL INSURANCE CO. LTD

10.2	Treasury Bills						
	Face Value	Profit Rate %	Profit Payment	Type of Security	Maturity Date	2022	2021
						Rupees in t	nousand
	125,000,000	10.66%	Maturity	Treasury Bills	10-Mar-22	-	122,007
	75,000,000	15.67%	Maturity	Treasury Bills	12-Jan-23	72,389	-
	175,000,000	15.70%	Maturity	Treasury Bills	26-Jan-23	168,898	-
	105,000,000		Maturity	Treasury Bills	9-Mar-23	101,053	-
						342,340	122,007

10.2.1 Treasury bills are placed as statutory deposit with State Bank of Pakistan in accordance with the requirements of clause (a) of sub section 2 of section 29 of Insurance Ordinance, 2000.

10.3 Term Finance Certificates

Number of certificates		Credit rating	Mark up Rate	Investee name	Value of Certificates	
2022	2021				2022	2021
					Rupees in	thousand
15,000	15,000	AA	6-M KIBOR Plus 150 bps	Bank Al Habib	75,000	75,000
15,000	15,000	AA		Bank Alfalah	75,000	75,000
2,000	2,000		6-M KIBOR Plus 200 bps		10,000	10,000
					160,000	160,000

10.3.1 The term finance certificates have a maturity of ten years and are maturing on 05 January 2028 to 20 December 2028 (2020: 05 January 2028 to 20 December 2028)

10.4 Sukuks

Number of co	Number of certificates Mark up Rate		Investee name	Value of Certificates	
 2022	2021			2022	2021
				Rupees in	thousand
 50	50	Based on Monthly Shariah Pool		50,025	50,025
500	50	3-M KIBOR Plus 190 bps	The Hub Power Company Limited	25,000	50,000
		Cost of certificates		75,025	100,025
		Unrealised surplus on rev	valuation	293	1,807
		Carrying value		75,318	101,832

FOR THE YEAR ENDED 31 DECEMBER 2022

			2022	2021
		Note	Rupees in tho	usand
11	LOANS AND OTHER RECEIVABLES			
	Sundry receivables	11.1	137,573	100,693
	Advances to employees	11.2	342	357
	Staff house building finance	11.3	3,129	4,012
	Accrued investment income		56,393	48,029
			197,437	153,090
11.1	Sundry receivables			
	Security deposits		16,333	16,693
	Advances to suppliers - unsecured, considered good		3,373	1,836
	Receivable against sale of laptops		5,060	3,152
	Receivable against sale of vehicles		611	611
	Receivable from subsidiary		5,003	598
	Deposit against vehicles ljarah		28,220	17,454
	Health Claim recoverable		21,557	31,170
	Earnest money		49,028	18,345
	Other receivables - unsecured, considered good		8,388	10,834
			137,573	100,693
11.2	These represent short term interest free advances giver considered good. The maximum amount due from executive from the considered good.	cutives at the end of	f any month during the year	
	Rs. Nil) and outstanding balance at 31 December 2022	,	· · · · · · · · · · · · · · · · · · ·	
11.3	These represent housebuilding finance loans given to charged at the rate of 6 months KIBOR. These are secu	· -		ployment. Interest is
	Charged at the rate of omortins Nibon. These are sect	area aria considerea	2022	2021
12	INSURANCE / REINSURANCE RECEIVABLES	Note	Rupees in tho	
	Due from insurance contract holders	12.1	1,336,412	1,279,055
	Less: provision for impairment of receivables from		<u>/</u> /	
	insurance contract holders	12.2	(9,965)	(10,174)
			1,326,447	1,268,881
	Due from other insurers / reinsurers	12.4	149,051	171,541
	Less: provision for impairment of receivables from			
	other insurers / reinsurers	12.5	(619)	(5,392)
			148,432	166,149
			1,474,879	1,435,030



PART OF THE FINANCIAL STATEMENTS

FOR THE YEAR ENDED 31 DECEMBER 2022

ASKARI GENERAL INSURANCE CO. LTD

12.1 Due from insurance contract holders

This includes premium amounting to Rs. 2,712 thousand (2021: Rs. 2,611 thousand) and Rs. 81,628 thousand (2021: Rs. 78,077 thousand) receivable from the Parent and associated undertakings respectively, the movement of which is as follows:

		2022	2021
		Rupees in the	ousand
	Receivable from parent:		
	Balance at beginning of the year	2,611	1,639
	Insurance premium written (including government levies,		
	administrative surcharge and policies stamps)	10,619	10,776
	Premium received during the year	(10,518)	(9,804)
	Balance at end of the year	2,712	2,611
	Payable / (Receivable) from subsidiary:		
	Balance at beginning of the year	(599)	13,297
	Services acquired	74,537	50,327
	Paid during the year	(78,941)	(64,223)
	Balance at end of the year	(5,003)	(599)
	Receivable from associated undertakings:		
	Balance at beginning of the year	78,077	69,079
	Insurance premium written (including government levies,		
	administrative surcharge and policies stamps)	147,782	138,287
	Premium received during the year	(144,232)	(129,289)
	Balance at end of the year	81,627	78,077
12.2	Provision for doubtful balances		
	Balance at beginning of the year	10,174	20,760
	Provision made / (reversed) during the year	(209)	(10,586)
_	Balance at end of the year	9,965	10,174



FOR THE YEAR ENDED 31 DECEMBER 2022

ANNUAL REPORT 2022

		2022	2021
		Rupees in the	ousand
12.3	Age analysis of amounts receivable from related		
	parties:		
	Receivable from parent:		
	Up to 1 year	2,457	2,253
	1 to 2 years	228	242
	2 to 3 years	27	116
		2,712	2,611
	Receivable from associated undertakings:		
	Up to 1 year	79,314	74,453
	1 to 2 years	1,463	2,288
	2 to 3 years	850	1,336
		81,627	78,077
12.4	Due from other insurers / reinsurers		
	Considered good	148,432	171,541
	Considered doubtful	619	5,392
		149,051	176,933
	Provision for doubtful balances	(619)	(5,392)
		148,432	171,541
12.5	Provision for doubtful balances		
	Balance at beginning of the year	5,392	15,500
	Provision made during the year	(4,773)	(10,108)
	Balance at end of the year	619	5,392

PART OF THE FINANCIAL STATEMENTS

FOR THE YEAR ENDED 31 DECEMBER 2022

ASKARI GENERAL INSURANCE CO. LTD

13 RETIREMENT BENEFIT OBLIGATIONS

The company operates an approved gratuity scheme for all employees. The eligible employees under the scheme are 327 (2021: 327). The latest actuarial valuation of gratuity scheme was carried out as at December 31, 2022 under the Projected Unit Credit Method as per the requirements of approved accounting standard - International Accounting Standard 19, the details of which are as follows:

			2022	2021
		Note	Rupees in tho	usand
13.1	Amount recognized in the balance sheet			
	Present value of defined benefit obligation	13.3	212,020	178,024
	Benefits due but not paid during the year		4,012	4,067
			216,032	182,091
	Fair value of plan assets	13.4	(185,357)	(141,982)
	Net liability at end of the year		30,675	40,109
13.2	Movement in liability recognized in balance shee	et		
	Balance at beginning of the year		40,109	36,469
	Expense for the year		19,113	16,461
	Actuarial (gain) / loss recognized in other comprehe	nsive		
	income		(3,015)	18,011
			56,207	70,941
	Contributions to the fund during the year		(25,532)	(30,832)
	Balance at end of the year		30,675	40,109
13.3	Reconciliation of the present value of defined be	enefits obligation		
	Present value of obligations as at beginning of the y	ear	178,024	142,393
	Current service cost		16,378	14,653
	Interest cost		20,597	13,883
	Benefits paid		(2,972)	(5,566)
	Benefits due but not paid		(2,507)	(1,822)
	Actuarial (gain) / loss		2,500	14,483
	Present value of obligations as at end of the year		212,020	178,024



FOR THE YEAR ENDED 31 DECEMBER 2022

ANNUAL REPORT 2022

		2022	2	2021	
13.4	Movement in the fair value of plan assets		Rupees in thousand		
	Fair value of plan assets as at beginning of the year		141,982	108,435	
	Interest income on plan assets		17,861	12,075	
	Contribution to the fund		25,532	30,832	
	Benefits paid		(5,533)	(5,832)	
	Actuarial (gain) / loss		5,515	(3,528)	
	Fair value of plan assets as at end of the year		185,357	141,982	
13.5	Expense for the year				
	Current service cost		16,378	14,653	
	Interest cost		20,596	13,883	
	Interest income on plan assets		(17,861)	(12,075)	
	Expense for the year		19,113	16,461	
13.6	The estimated charge to profit & loss account for the defined benefi	t plan for the year e	nding December (31, 2023 is Rs.	
	18,404 thousand and expected contribution for the year ending 31,	2023 is Rs 25,533	3 thousands.		
13.7	Composition of fair value of plan assets				
	202	2	20	21	
	Fair value	Percentage	Fair value	Percentage	

	2022		2021		
	Fair value Percentage		Fair value	Percentage	
	Rupees in thousand	%	Rupees in thousand	%	
Debt instruments	22,442	12%	67,799	48%	
Cash and bank balances	639	0%	20,962	15%	
Mutual funds	162,277	88%	53,221	37%	
Fair value of plan assets	185,358	100%	141,982	100%	

PART OF THE FINANCIAL STATEMENTS

FOR THE YEAR ENDED 31 DECEMBER 2022

ASKARI GENERAL INSURANCE CO. LTD

13.8	Comparison of present value of defined obligation, fair value of plan assets and surplus / (deficit) of gratuity fund for the last four years:					
		2022	2021	2020	2019	2018
			R	lupees in thousa	nd	
	Present value of defined					
	benefit obligation	212,020	178,024	142,393	124,970	107,728
	Fair value of plan assets	(185,357)	(141,982)	(108,435)	(89,814)	(80,303)
	Deficit	26,663	36,043	33,958	35,156	27,425
	Effect of remeasurement:					
	- Actuarial (gain) / loss on					
	experience adjustment					
	on obligation	2,500	14,483	1,488	(2,409)	2,502
	- Actuarial (loss) / gain on					
	on plan assets	5,515	(3,528)	(2,046)	(9,262)	(8,511)

13.9 Sensitivity Analysis

The calculation of the defined benefit obligation is sensitive to the assumption used. The following table summarizes the impact on the defined benefit obligation at the end of the reporting period as a result of a change in the respective assumptions by one percent.

	Ir	Increase / decrease in defined benefit obligation 2022 2021			
	20				
		Rupees in thousand			
	1% increase	1% decrease	1% increase	1% decrease	
Discount rate	195,693	230,689	163,571	195,140	
Future salary growth	230,719	195,374	195,164	163,230	

The above sensitivity analysis is based on a change in an assumption while holding all other assumptions constant. In practice, this is unlikely to occur, and changes in some of the assumptions may be correlated. When calculating the sensitivity of the defined benefit obligation to significant actuarial assumptions the same method (present value of the defined benefit obligation calculated with the projected unit credit method at the end of the reporting period) has been applied as when calculating the defined benefit obligation recognized within the statement of financial position.

FOR THE YEAR ENDED 31 DECEMBER 2022

ANNUAL REPORT 2022

			2022	2021
13.10	Significant Actuarial Assumption		per anr	ıum
	The following significant assumptions have been used for	valuation of this scheme:		
	a) Expected rate of increase in salary level		14.50%	11.75%
	b) Discount rate		14.50%	11.75%
13.11	Risks			
	These defined benefit plans expose the Company to actual final salary risk, asset volatility, withdrawal and market (inve		risk, currency risk, ir	nterest rate risk,
			2022	2021
		Note	Rupees in th	nousand
14				
14	STAFF COMPENSATED ABSENCES The company provides leave encashment plan to all emple: 327). The latest actuarial valuation of leave encashment			e are 327 (202
14	The company provides leave encashment plan to all emplo	byees. The eligible employed was carried out as at Dece	es under the schem mber 31, 2022 und	e are 327 (2021 er the Projected
14.1	The company provides leave encashment plan to all emplors: 327). The latest actuarial valuation of leave encashment Unit Credit Method as per the requirements of approved a	byees. The eligible employed was carried out as at Dece	es under the schem mber 31, 2022 und	e are 327 (2021 er the Projected
	The company provides leave encashment plan to all emplors : 327). The latest actuarial valuation of leave encashment Unit Credit Method as per the requirements of approved a details of which are as follows:	byees. The eligible employed was carried out as at Dece	es under the schem mber 31, 2022 und	e are 327 (202 er the Projected Standard 19, the
	The company provides leave encashment plan to all emplors and the street actuarial valuation of leave encashment. Unit Credit Method as per the requirements of approved a details of which are as follows: Movement in liability	byees. The eligible employed was carried out as at Dece	es under the schem mber 31, 2022 und ational Accounting S	e are 327 (2021) ler the Projected Standard 19, the
	The company provides leave encashment plan to all emplorations: 327). The latest actuarial valuation of leave encashment. Unit Credit Method as per the requirements of approved a details of which are as follows: Movement in liability Balance at beginning of the year	oyees. The eligible employed was carried out as at Dece accounting standard - Intern	es under the schem mber 31, 2022 und ational Accounting S 38,633	e are 327 (2021) ler the Projected Standard 19, the 34,320 7,573
	The company provides leave encashment plan to all emploration. The latest actuarial valuation of leave encashment Unit Credit Method as per the requirements of approved a details of which are as follows: Movement in liability Balance at beginning of the year Charge for the year	oyees. The eligible employed was carried out as at Dece accounting standard - Intern	ational Accounting S 38,633 7,526	e are 327 (2021 ler the Projected Standard 19, the 34,320 7,573 (3,260
14.1	The company provides leave encashment plan to all emploration. The latest actuarial valuation of leave encashment Unit Credit Method as per the requirements of approved a details of which are as follows: Movement in liability Balance at beginning of the year Charge for the year Benefits paid	oyees. The eligible employed was carried out as at Dece accounting standard - Intern	as under the scheme mber 31, 2022 und ational Accounting S 38,633 7,526 (1,974)	e are 327 (2021) ler the Projected Standard 19, the 34,320 7,573 (3,260
14.1	The company provides leave encashment plan to all emplors 327). The latest actuarial valuation of leave encashment Unit Credit Method as per the requirements of approved a details of which are as follows: Movement in liability Balance at beginning of the year Charge for the year Benefits paid Balance at end of the year	oyees. The eligible employed was carried out as at Dece accounting standard - Intern	as under the scheme mber 31, 2022 und ational Accounting S 38,633 7,526 (1,974)	e are 327 (2021) ler the Projected Standard 19, the 34,320 7,573 (3,260 38,633
	The company provides leave encashment plan to all emplors and the street actuarial valuation of leave encashment. Unit Credit Method as per the requirements of approved a details of which are as follows: Movement in liability Balance at beginning of the year Charge for the year Benefits paid Balance at end of the year Charge for the year	oyees. The eligible employed was carried out as at Dece accounting standard - Intern	38,633 7,526 (1,974) 44,185	er the Projected
14.1	The company provides leave encashment plan to all emplorations of leave encashment. Unit Credit Method as per the requirements of approved a details of which are as follows: Movement in liability Balance at beginning of the year Charge for the year Benefits paid Balance at end of the year Charge for the year Charge for the year Charge for the year	oyees. The eligible employed was carried out as at Dece accounting standard - Intern	38,633 7,526 (1,974) 44,185	e are 327 (2021) ler the Projected Standard 19, the 34,320 7,573 (3,260 38,633



FOR THE YEAR ENDED 31 DECEMBER 2022

ASKARI GENERAL INSURANCE CO. LTD

		2022	2021
15	DEFERRED TAXATION	Rupees in tho	ousand
	Deferred tax debits arising in respect of:		
	- Provision for impairment in loans and receivables investments	3,673	3,227
	- Effect of remeasurement of staff retirement benefit plans	5,253	6,248
	- Unrealized losses on AFS investments	11,637	7,956
	- Provision against premium due but unpaid	3,288	2,950
	- Provision against amounts due from other insurers / reinsurers	204	1,564
	- Provision for diminution in value of AFS investments	11,540	-
		35,595	21,945
15.1	Movement in deferred tax balances is as follows:		
	As at January 01	21,945	13,748
	Recognized in profit & loss account:		
	- Provision for impairment in loans and receivables investments	446	-
	- Provision against premium due but unpaid	338	(3,070)
	- Provision against amounts due from other insurers / reinsurers	(1,359)	(2,931)
	- Provision for diminution in value of AFS investments	11,540	-
	Recognized in OCI:		
	- Effect of remeasurement of staff retirement benefit plans	(995)	5,223
	- Unrealized losses on AFS investments	3,681	8,975
	As at December 31	35,595	21,945
16	PREPAYMENTS		
	Prepaid reinsurance premium ceded	665,084	559,058
	Prepaid rent	2,624	75
	Others	4,169	2,866
		671,877	561,999
17	CASH AND BANK		
	Cash & cash equivalents:		
	Cash in hand	1,561	1,490
	Policy & Revenue stamps, Bond papers	762	416
		2,323	1,906
	Cash at bank		
	Current accounts	24,146	45,365
	Deposit accounts - local currency	265,141	149,121
		289,287	194,486

17.1 These carry an annual effective markup rate ranging from 3.7% to 14.5% (2021: 2.52% to 8%).



PART OF THE FINANCIAL STATEMENTS

FOR THE YEAR ENDED 31 DECEMBER 2022

ANNUAL REPORT 2022

During the year, the Company has obtained running finance facility of Rs. 300,000 thousand from Bank Al Habib Limited at 3 months average KIBOR + 0.4%, prevailing on the date of disbursement. Tenor of the facility is one year. 110% lein is marked over market value of Pakistan Investment Bonds as security procured through Bank Al Habib's account maintained at Pak Oman Investment Bank.

18	SHARE CAPITA	L		2022	2021
18.1	Authorized Capi	ital		Rupees ir	thousand
	100,000,000		Ordinary shares of Rs. 10 each	1,000,000	1,000,000
18.2	Issued, subscr	ibed and paid-u	ıp share capital		
	2022	2021		2022	2021
	Number o	of shares		Rupe	es in thousand
			Ordinary shares of Rs. 10 each issued as:		
	24,358,699	24,358,699	- fully paid cash shares	243,587	243,587
	47,543,196	47,543,196	- fully paid bonus shares	475,432	475,432
	71,901,895	71,901,895		719,019	719,019

			2022	2021
		Note	Rupees in tho	usand
19	RESERVES			
	Capital reserve			
	Share premium		121,161	121,161
	Revenue reserves			
	General reserves		70,000	70,000
	AFS Revaluation reserve		(23,923)	(18,887)
			46,077	51,112
			167,238	172,273
20	LEASE LIABILITIES			
	Lease liability - right of use assets - rental properties		112,202	140,879
	Lease liabilities - right of use assets - vehicles		87,552	72,227
			199,754	213,106

FOR THE YEAR ENDED 31 DECEMBER 2022

ASKARI GENERAL INSURANCE CO. LTD

20.1	Lease liabilities - right of use assets
------	---

			2022			2021	
		Minimum lease payments	Financial charges for future periods	Present value of minimum lease payments	Minimum lease payments	Financial charges for future periods	Present value of minimum lease payments
			•	Rupees in t	housand		
	Not later than one year	80,398	23,824	56,785	74,989	14,932	60,057
	Later than one year and not later than five years	141,624	30,832	110,792	156,989	33,778	123,211
	Later than five years	52,688	20,510	32,177	57,639	27,801	29,838
		274,710	75,166	199,754	289,617	76,511	213,106
20.2	Interest rate used in calculation of lease liability is 6-months KIBOR +.7% for vehicles and 1-year KIBOR + 1% for rental properties						
					2022		2021
				Note	Rupee	s in thousan	d
21	INSURANCE / REINSURAI	NCE PAYABLES					
	Amount due to other insurers	3			604,42	1	429,064
	Amount due to foreign reinsu	ırers			429,68	8	404,415
					1,034,10	9	833,479
22	OTHER CREDITORS AND	ACCRUALS					
	Agents' commission payable	! 			78,76	2	61,256
	Tax deducted at source				5,14	8	5,107
	Federal excise duty / federal	insurance fee			75,90	3	45,949
	Accrued expenses				11,01	4	7,002
	Fund received against leased	d vehicle		22.1	22,58	3	20,029
	Fund received against vehicl	e ljarah		22.1	13,55	0	7,733
	Unearned rental income				2,37	6	5,749
	Others				45,61	0	32,253
					254,94	6	185,079
22.1	Funds received from execu	ıtives					
	Fund received against leased	d vehicle			9,58	9	6,330
	Fund received against vehicl				5,47		197

6,527

15,061

PART OF THE FINANCIAL STATEMENTS

FOR THE YEAR ENDED 31 DECEMBER 2022

ANNUAL REPORT 2022

23 CONTINGENCIES AND COMMITMENTS

23.1 Contingencies

- 23.1.1 The Inland Revenue authority framed an order under section 161/205 of the Ordinance creating a tax demand of Rs. 4.25 million for alleged non-withholding of tax on various heads of account for the Tax Year 2015. The Company filed an appeal before the Commissioner Inland Revenue (Appeals) [the "CIR(A)"] against the impugned order. The CIR(A) confirmed the order. Subsequently, being aggrieved with the order, the Company filed second appeal before the Appellate Tribunal Inland Revenue [ATIR], which is subjudice till date.
- 23.1.2 Tax assessments for Assessment Years 1996-1997 to 1999-2000 were finalized by the tax authorities mainly by curtailing management expenses and thereby raising demands aggregating to Rs. 6.6 million. On appeals filed by the Company, these assessments were set aside by the ATIR. The Department has filed reference applications to the High Court on question of admissibility of management expenses for the Assessment Years 1996-1997 to 1999-2000.
- 23.1.3 The Inland Revenue Tax authorities issued an order raised a demand of Rs. 1.39 million on account of inadmissible claim of input tax credit, short payment of Federal Excise Duty for the tax period 2017. The Company being aggrieved with decision filed an appeal before Commissioner Inland Revenue (Appeals) who uphold the decision. Subsequently the Company filed an appeal before Appellate Tribunal Inland Revenue which is pending disposal to date.
- 23.1.4 The Inland Revenue Tax authorities issued a demand of Rs. 1.39 million on account of inadmissible claim of input tax credit, short payment of Federal Excise Duty for the tax period 2017. The Company being aggrieved with decision filed an appeal before Commissioner Inland Revenue (Appeals) who uphold the decision. Subsequently the Company filed an appeal before Appellate Tribunal Inland Revenue which is pending disposal to date.
- 23.1.5 Taxation officer of Sindh Revenue Board (SRB) framed the Order-in-Original No 285 of 2022 dated 11 February 2022 raising a tax demand of Rs 288.13 million on account of non-payment of Sindh sales tax on reinsurnace premiums and commission from reinsurer for the period January 2014 to December 2015. The management believes that the nature of demand is not appropriate as per applicable rules/laws/regulations and would result in double taxation and has filed an appeal before the CIR(A).
- 23.1.6 Taxation officer of SRB issued show cause notice No 818082 dated 28 January 2022 alleging the Company for under declaration of insurance premiums and short payment of sindh sales tax for tax periods January 2014 through December 2015. The Company has obtained stay from High Court of Sindh against the notice.
- 23.1.7 The Inland Revenue Tax autorities issued an Order-in-Origianl No 04/2020 dated 31 december 2020 raising a demand of Rs 1.39 million on account of inadmissible claim input tax credit and short payment of Federal Excise Duty for the tax period 2017. The Company preferred an appeal before the CIR(A) who deleted the tax demand to the extent of Rs 9,277 and upheld the remaining impugned tax demand through Order-in-Appeal No 06 dated 12 July 2021. Being aggrieved with the Appellate Order of CIR(A), the Company has filed an appeal before the ATIR which is pending disposal. The Company has deposited total 15% of the impugned tax demand to avail stay order against the recovery of the impugned tax demand.
- 23.1.8 Certain claims have been filed against the Company. The management, based on the opinion of its legal counsels, believes that the above mentioned matters are most likely to be decided in favour of the Company at superior appellate forums and no charge is required to be recognised and carried in the financial statements. Management on the basis of nature and facts of the claims believes that expected outcome of these cases will be favorable and adverse financial impact, if any, on these financial statements is not likely to be material.

23.2 Commitments

23.2.1 The Company's commitment under Ijarah arrangement with Meezan Bank Limited is Rs. 67.04 million (2021: Rs 37.6 million). The contracts have a term of five years.

		2022	2021
		Rupees in the	ousand
	Future Minimum Ijarah (lease) payments are as under:		
	Not later than one year	16,861	9,139
	Later than one year and not later than five years	50,186	28,469
		67,047	37,608
	ljarah payments recognized in expense during the year	16,506	8,067
23.2.2	The Company's commitment under rental agreements with lease term of les	s than 1 year are:	
	Not later than one year	2,624	2,385
	Rental payments recognized in expense during the year	10.544	10.072

PART OF THE FINANCIAL STATEMENTS

FOR THE YEAR ENDED 31 DECEMBER 2022

ASKARI GENERAL INSURANCE CO. LTD

		2022	2021
		Rupees in thou	ısand
24	NET INSURANCE PREMIUM		
	Written gross premium	4,042,262	3,606,497
	Add: Unearned premium reserve opening	1,719,511	1,493,846
	Less: Unearned premium reserve closing	1,823,622	1,719,511
	Premium earned	3,938,151	3,380,832
	Less: Reinsurance premium ceded	1,616,229	1,323,827
	Add: Prepaid reinsurance premium opening	559,058	443,281
	Less: Prepaid reinsurance premium closing	665,084	559,058
	Reinsurance expense	1,510,203	1,208,050
		2,427,948	2,172,782
		2,427,948	2,172,782
25	NET INSURANCE CLAIMS	2,427,948	2,172,782
25	NET INSURANCE CLAIMS Claims paid	2,427,948 1,889,692	
25			1,887,268
25	Claims paid	1,889,692	1,887,268 639,160
25	Claims paid Add: Outstanding claims including IBNR closing	1,889,692 763,291	1,887,268 639,160 735,247
25	Claims paid Add: Outstanding claims including IBNR closing Less: Outstanding claims including IBNR opening	1,889,692 763,291 639,160	1,887,268 639,160 735,247 1,791,18
25	Claims paid Add: Outstanding claims including IBNR closing Less: Outstanding claims including IBNR opening Claims expense	1,889,692 763,291 639,160 2,013,823	1,887,268 639,160 735,24 1,791,18
25	Claims paid Add: Outstanding claims including IBNR closing Less: Outstanding claims including IBNR opening Claims expense Less: Reinsurance and other recoveries received	1,889,692 763,291 639,160 2,013,823	1,887,268 639,160 735,247 1,791,18 549,740
25	Claims paid Add: Outstanding claims including IBNR closing Less: Outstanding claims including IBNR opening Claims expense Less: Reinsurance and other recoveries received Add: Reinsurance and other recoveries in	1,889,692 763,291 639,160 2,013,823 400,386	1,887,268 639,160 735,247 1,791,18 549,740
25	Claims paid Add: Outstanding claims including IBNR closing Less: Outstanding claims including IBNR opening Claims expense Less: Reinsurance and other recoveries received Add: Reinsurance and other recoveries in respect of outstanding claims closing	1,889,692 763,291 639,160 2,013,823 400,386	1,887,268 639,160 735,24 1,791,18 549,746
25	Claims paid Add: Outstanding claims including IBNR closing Less: Outstanding claims including IBNR opening Claims expense Less: Reinsurance and other recoveries received Add: Reinsurance and other recoveries in respect of outstanding claims closing Less: Reinsurance and other recoveries in	1,889,692 763,291 639,160 2,013,823 400,386	2,172,782 1,887,268 639,160 735,247 1,791,181 549,746 245,466 381,046 414,168

25.1 Claim Development

The Company maintains adequate reserves in respect of its insurance business in order to protect against adverse future claims experience and developments. The uncertainties about the amount and timing of claim payments are normally resolved within one year. The following table shows the development of the claims over a period of time. All amounts are presented in gross numbers before reinsurance.

FOR THE YEAR ENDED 31 DECEMBER 2022

	Accident Year	2017 & prior	2018	2019	2020	2021	2022	Total
					Rupees in t	housand		
	At the end of accident year	8,920	18,534	25,764	29,786	1,735,753	2,058,520	
	One year later	10,502	22,302	29,863	688,815	549,750	-	
	Two years later	28,172	25,718	55,773	40,409	-	-	
	Three years later	34,363	10,835	39,460	-	-	-	
	Four years later	21,321	3,318	-	-	-	-	
	Five year later	10,665	-	-	-	-	-	
	Current estimate of cumulative claims	10,665	3,318	39,460	40,409	549,750	2,058,520	2,702,12
	Less: Cumulative payments to date	-	(1,763)	(18,767)	(24,726)	(492,698)	(1,400,877)	(1,938,83
	Liability recognized in statement of financial position	10,665	1,555	20,693	15,683	57,052	657,643	763,29
25.2	The provision for IBNR on the basis of actuarial valuation carried out as at December 31, 2022 amounted to Rs. 304,102							
	thousands (2021: Rs 239,537 thousand	ls).	······		···········			
						2	022	2021
26	NET COMMISSION AND OTHER ACQU	JISITION C	OSTS				Rupees in tho	usand
	Commission paid or payable					2	64,794	238,930
	Add: Deferred commission expense ope	ening				1	02,363	118,575
	Less: Deferred commission expense cla	osing				1	08,258	102,363
	Net commission					2	58,899	255,142
	Less: Commission received or recovera	ble				3	337,403	314,365
	Add: Unearned reinsurance commis	sion openir	ng				97,068	86,896
	Less: Unearned reinsurance commis	ssion closin	g			-	113,761	97,068
	Commission from reinsurers		······································			3	20,710	304,193

PART OF THE FINANCIAL STATEMENTS

FOR THE YEAR ENDED 31 DECEMBER 2022

ASKARI GENERAL INSURANCE CO. LTD

			2022	2021
27	MANAGEMENT EXPENSES	Note	Rupees in thou	sand
	Employees benefit cost	27.1	522,761	465,990
	Rent		10,544	10,072
	Communication		8,341	5,135
	Tracker devices		5,455	3,578
	Monitoring of trackers		27,770	27,282
	Printing and stationery		11,653	9,345
	Traveling and entertainment		6,766	3,959
	Depreciation and amortization		92,491	80,519
	Repair and maintenance		13,440	11,894
	Utilities		21,579	14,425
	Advertisement		1,352	1,915
	Legal and professional charges		8,673	8,088
	Bank charges		1,813	1,750
	Provision against premium due but unpaid		(4,982)	(10,586)
	Vehicle Ijarah rentals		16,506	8,067
	Miscellaneous		10,969	9,641
			755,131	651,074
27.1	Employees benefit cost			
	Salaries, allowance and other benefits		485,328	428,962
	Charges for post employment benefits	27.2	37,433	37,028
			522,761	465,990

This includes charges for defined benefit plans, staff compensated absences and defined contribution plans amounting to Rs. 19.11 million (2021: Rs. 16.46 million), Rs. 7.52 million (2021: Rs. 7.57 million) and Rs. 14.51 million (2021: Rs. 12.99 million) respectively.

FOR THE YEAR ENDED 31 DECEMBER 2022

ANNUAL REPORT 2022

			2022	2021
28	INVESTMENT INCOME	Note	Rupees in tho	usand
	Dividend income on investments			
	Dividend income on securities held for trading		528	34
	Dividend income on available for sale investments		18,722	16,945
			19,250	16,979
	Income from debt securities			
	Return on government securities		246,415	200,714
	Return on other fixed income securities		36,985	25,721
			283,400	226,435
	Net realised gains on investments			
	Gain on trading of held for trading investments		1,521	534
	(Loss) / Gain on sale of available-for-sale investmen	nts	(1,184)	8,568
			337	9,102
	Unrealized profit on re-measurement of investment	ts held for trading	91	19
	Provision for diminution in available-for-sale investm	ients	(34,970)	=
	Reversal for diminution in value of Certificate of Inve	estments	-	-
	Investment related expenses		(148)	(133)
	Total investment income		267,960	252,402
29	RENTAL INCOME			
	Rental income		6,013	5,009
	Less: expenses of investment property		(22)	(25)
			5,991	4,984
30	OTHER INCOME			
	Profit on bank deposits		25,661	11,430
	Gain on sale of fixed assets	5.2.3	2,160	2,563
	Mark-up on staff house building finance		477	199
	Funds amortized against leased vehicles		7,692	4,826
	Others		17,049	545
			53,039	19,563

FOR THE YEAR ENDED 31 DECEMBER 2022

ASKARI GENERAL INSURANCE CO. LTD

		2022	2021
31	OTHER EXPENSES	Rupees in the	ousand
	Subscription	7,026	6,022
	Auditors' remuneration	2,135	1,900
		9,161	7,922
31.1	Auditors' remuneration		
	Audit fee	1,135	900
	Half yearly review	450	450
	Special purpose review	250	450
	Code of Corporate Governance	100	100
	Other certifications	200	-
		2,135	1,900
32	FINANCE COSTS		
	Interest on lease liabilities	24,964	13,385
	Interest on running finance	641	-
		25,605	13,385
33	WINDOW TAKAFUL OPERATIONS - OPF		
	Wakala fee	170,125	158,419
	Management expenses	(94,636)	(79,446)
	Commission expenses	(49,248)	(44,348)
	Modarib's share of PTF investment income	9,797	5,384
	Investment income	19,784	12,875
	Other income - net	5,547	1,965
	Profit from Window Takaful Operations - OPF	61,369	54,849

FOR THE YEAR ENDED 31 DECEMBER 2022

ANNUAL REPORT 2022

			2022		2021
34	INCOME TAX EXPENSE		Rupe	ees in thousand	d
	For the year				
	Current		204,4	105	130,819
	Deferred		(10,9	64)	5,883
	Prior year				
	Current			-	653
			193,4	141	137,355
34.1	Relationship between tax expense and accounting pro	ofit			
		2022	2021	2022	2021
		Effective tax	rate - %	Rupees in	thousand
	Profit for the year before taxation			540,031	504,234
	Tax at the applicable rate	29.00%	29.00%	156,609	146,228
	Effect of items that are not considered				
	in determining taxable income - net	-0.52%	-1.89%	(2,814)	(9,525)
	Effect of tax rate change	4.00%	0.00%	21,601	=
	Effect of prior year adjustment	3.34%	0.13%	18,044	653
		35.82%	27.24%	193,441	137,355
34.2	Taxation charged to other comprehensive income				
	Deferred tax income / (expense)			(2,686)	(14,173)
				2022	2021
35	EARNINGS PER SHARE			Rupees in	thousand
	Profit after tax (Rupees in thousand)			346,590	366,879
	Weighted average number of shares			71,902	71,902
	Earnings (after tax) per share - (Rupees)			4.82	5.10

FOR THE YEAR ENDED 31 DECEMBER 2022

ASKARI GENERAL INSURANCE CO. LTD

36 COMPENSATION OF DIRECTORS AND EXECUTIVES

36.1 The aggregate amounts charged in these unconsolidated financial statements for remuneration, including all benefits, to the Chief Executive, Directors and Executives of the Company are as follows:

		2022			2021	
	Chief Executive	Directors	Executives	Chief Executive	Directors	Executives
			Rupees in t	housand		
Fees	-	1,560	-	-	1,565	E
Managerial remuneration	18,658	-	41,826	16,226	-	23,906
Leave encashment	949	-	1,213	859	-	775
Bonus	8,113	-	15,890	7,055	-	8,700
Charge to defined benefit plan	1,744	-	3,695	1,430	-	2,004
Rent and house maintenance	8,396	-	18,518	7,302	-	10,607
Utilities	1,866	-	4,115	1,623	-	2,357
Conveyance	935	-	10,019	1,317	-	9,883
Provident fund	1,554	-	2,955	1,352	-	1,574
Others	597	-	11,912	36	-	2,435
	42,812	1,560	110,143	37,200	1,565	62,241
No of person(s)	1	8	25	1	8	14

36.2 The Chief Executive and Executives are also provided with Company maintained cars.

PART OF THE FINANCIAL STATEMENTS

FOR THE YEAR ENDED 31 DECEMBER 2022

ANNUAL REPORT 2022

37 RELATED PARTY TRANSACTIONS

The Company is a subsidiary of Army Welfare Trust ("the parent company") therefore all subsidiaries and associated undertakings of the parent company are related parties of the Company. Other related parties comprise of directors, key management personnel, entities with common directorships and entities over which the directors are able to exercise influence. Balances with related parties are shown in the note 12.1 and the remuneration of chief executive, executives and directors is disclosed in note 36 to the unconsolidated financial statements. Transactions with related parties other than those disclosed elsewhere in these financial statements are as follows:

	2022	2021
Transactions with the parent company:	Rupees in tho	usand
Insurance premium written (including government levies		
administrative surcharge and policies stamps)	10,619	10,776
Premium received during the period	10,519	9,804
Insurance claims paid	2,842	1,113
Rent paid	29,782	27,593
Dividend Paid	106,502	88,929
Transactions with subsidiary:		
Investment made	-	-
Services acquired	74,537	50,327
Payments made	(78,941)	(64,223)
Insurance premium written (including government levies	1 044	1,014
administrative surcharge and policies stamps)		1,014
Premium received during the period	1,035	967
Insurance claims paid	740	664
Transactions with associated undertakings:		
Army Welfare Sugar Mills		
Insurance premium written (including government levies		
administrative surcharge and policies stamps)	12,402	9,003
Premium received during the period	12,454	7,890
Insurance claims paid	672	108
Askari Aviation (Private) Limited		
Insurance premium written (including government levies		
administrative surcharge and policies stamps)	2,593	2,830
Premium received during the period	3,241	2,455
Insurance claims paid	917	380



FOR THE YEAR ENDED 31 DECEMBER 2022

ASKARI GENERAL INSURANCE CO. LTD

	2022	2021
Askari Development and Holdings (Private) Limited	Rupees in tho	usand
Insurance premium written (including government levies		
administrative surcharge and policies stamps)	7,320	8,298
Premium received during the period	7,760	8,176
nsurance claims paid	249	209
Askari Enterprises (Private) Limited		
Insurance premium written (including government levies		
administrative surcharge and policies stamps)	240	33
Premium received during the period	336	28
Insurance claims paid	50	19
Askari CNG and Fuels		
Insurance premium written (including government levies		
administrative surcharge and policies stamps)	4,878	2,49
Premium received during the period	7,507	3,37
Insurance claims paid	369	1,14
Askari Guards (Private) Limited		
Insurance premium written (including government levies		
administrative surcharge and policies stamps)	60,880	67,90
Premium received during the period	61,811	56,29
Insurance claims paid	15,993	2,78
Askari Lagoon Faisalabad		
Insurance premium written (including government levies		
administrative surcharge and policies stamps)	67	6
Premium received during the period	203	
Insurance claims paid	-	5

FOR THE YEAR ENDED 31 DECEMBER 2022

ANNUAL REPORT 2022

	2022	2021
Askari Shoe Project	Rupees in t	housand
Insurance premium written (including government levies		
administrative surcharge and policies stamps)	2,403	1,641
Premium received during the period	2,390	1,594
Insurance claims paid	1,046	570
Askari Tours and Travels		
Insurance premium written (including government levies		
administrative surcharge and policies stamps)	1,095	431
Premium received during the period	224	145
Insurance claims paid	30	7
Askari Woolen Mills		
Insurance premium written (including government levies		
administrative surcharge and policies stamps)	1,264	714
Premium received during the period	1,346	770
Insurance claims paid	180	261
AWT Plaza Project		
Insurance premium written (including government levies		
administrative surcharge and policies stamps)	223	223
Premium received during the period	-	-
Insurance claims paid	240	203
Army Welfare Trust CEO (Army Projects) Office		
Insurance premium written (including government levies		
administrative surcharge and policies stamps)	-	(4
Premium received during the period	-	(4
Insurance claims paid	-	

FOR THE YEAR ENDED 31 DECEMBER 2022

ASKARI GENERAL INSURANCE CO. LTD

	2022	2021
Blue Lagoon	Rupees in th	ousand
Insurance premium written (including government levies		
administrative surcharge and policies stamps)	505	260
Premium received during the period	664	
nsurance claims paid	-	60
Fauji Security Services (Private) Limited		
Insurance premium written (including government levies		
administrative surcharge and policies stamps)	25,149	19,067
Premium received during the period	22,686	21,910
Insurance claims paid	1,129	1,208
MAL Pakistan Limited		
Insurance premium written (including government levies		
administrative surcharge and policies stamps)	15,003	12,122
Premium received during the period	12,648	13,262
nsurance claims paid	5,017	4,564
Petrosel Lubricants (Private) Limited		
Insurance premium written (including government levies		
administrative surcharge and policies stamps)	(149)	
Premium received during the period	-	
Insurance claims paid	-	
Army Welfare Housing Scheme		
Insurance premium written (including government levies		
administrative surcharge and policies stamps)	566	41
Premium received during the period	523	41
Insurance claims paid	24	2



FOR THE YEAR ENDED 31 DECEMBER 2022

ANNUAL REPORT 2022

	2022	2021
Army Welfare Real Estate Division	Rupees in th	ousand
Insurance premium written (including government levies		
administrative surcharge and policies stamps)	2,210	1,363
Premium received during the period	2,058	1,208
Insurance claims paid	599	763
Askari Apparel		
Insurance premium written (including government levies		
administrative surcharge and policies stamps)	(206)	-
Premium received during the period	-	-
Insurance claims paid	-	-
AWT Investments Limited		
Insurance premium written (including government levies		
administrative surcharge and policies stamps)	2,878	2,750
Premium received during the period	2,313	2,758
Insurance claims paid	1,809	680
Services Travels		
Insurance premium written (including government levies		
administrative surcharge and policies stamps)	92	124
Premium received during the period	92	124
Insurance claims paid	17	
Askari Life Assurance		
Insurance premium written (including government levies		
administrative surcharge and policies stamps)	1,640	2,84
Premium received during the period	4,101	2,783
Insurance claims paid	3,691	1,455

FOR THE YEAR ENDED 31 DECEMBER 2022

ASKARI GENERAL INSURANCE CO. LTD

	2022	2021
Askari Seeds	Rupees in the	ousand
Insurance premium written (including government levies		
administrative surcharge and policies stamps)	1,360	1,38
Premium received during the period	1,400	1,27
Insurance claims paid	366	60
Medask		
Insurance premium written (including government levies		
administrative surcharge and policies stamps)	5,225	4,01
Premium received during the period	435	4,56
Insurance claims paid	1,498	1,01
Jolidays (Private Limited)		
Insurance premium written (including government levies		
administrative surcharge and policies stamps)	144	4,01
Premium received during the period	40	4,56
Insurance claims paid	73	1,0
Transactions with other related parties		
Contributions to Employees Provident Fund Trust	47,432	41,94



FOR THE YEAR ENDED 31 DECEMBER 2022

ANNUAL REPORT 2022

					2022					
	Held-for- trading	Available-for- sale	Held-to- maturity	Loans and receivables	Other financial liabilities	Total	Level 1	Level 2	Level 3	Total
				E	Rupees in thousand	ısand				
Financial assets measured at fair value										
Investment at fair value through profit or loss	100,397	1	1	1	1	100,397	100,397	1		100,397
Investment at fair value through other comprehensive income	1	266,883	1	1	1	266,883	241,591	1	25,293	266,883
Investment at fair value through profit and loss - WTO	155,471					155,471	155,471			155,471
Investment at available for sale - WTO		22,008				22,008	17,008		5,000	22,008
Financial assets not measured at fair value										
Investments										
- Government securities	1	1	2,514,527	1	1	2,514,527	1	1	2,276,061	2,276,061
- Fixed term deposits	1	210,025	1	1		210,025	1	1		
Loans to employees	1	1	1	342	1	342	1	1		•
Accrued investment income*	•	1	1	56,393	1	56,393	1	1		1
Staff house building finance	1	1	1	3,129	1	3,129	1	1	1	•
Sundry receivables*	'	1	1	137,573	1	137,573	1	1		1
Amounts due from insurance contract holders*	1	1	1	1,326,447		1,326,447	1	1		
Amounts due from other insurers / reinsurers*	1	1	1	148,432		148,432	1	1		1
Reinsurance recoveries against outstanding claims*	1	1	1	310,712	1	310,712	1	1		1
Salvage recoveries accrued*	1	1	1	3,341	1	3,341	1	1		,
Cash and bank deposits*	1	1	1	291,610	1	291,610	1	1	1	•
Total assets of Window Takaful Operations - OPF	•	1		161,395		161,395		1		ı
Financial liabilities not measured at fair value										
Provision for outstanding claims (including IBNR)*	1	1	1	1	(763,291)	(763,291)		1	1	1
Lease liabilities	1	1	1	1	(199,754)	(199,754)	1	1		,
Amounts due to other insurers / reinsurers*	1	1	1		(1,034,109)	(1,034,109)	1	1		1
Unclaimed dividend*	1	1		1	(9,708)	(80,708)		1		ı
Accrued expenses*	•	1	1	1	(11,014)	(11,014)	1	1	1	1
Other creditors and accruals*	•	1	1	1	(243,932)	(243,932)	1	1	1	1
Deposits and other payables*	•	1	1	1	(59,061)	(59,061)	1	1	1	ı
Total liabilities of Window Takaful Operations - OPF	1	1	1	1	(38,258)	(38,258)	1	1		1

FAIR VALUE OF FINANCIAL INSTRUMENTS

FINANCIAL STATEMENTS

FOR THE YEAR ENDED 31 DECEMBER 2022

2021

|--|

	trading	Available-101- sale	maturity	Loans and receivables	Otner financial liabilities	Iotal		Z evel Z	S BANG	300
					Rupees in thousand	thousand				
Financial assets measured at fair value										
Investment at fair value through profit and loss	673	1	1	1	1	673	673	1	1	673
Investment at fair value through other comprehensive income	1	467,691	1	1	1	467,691	205,859	261,832	1	467,691
Investment at fair value through profit and loss - WTO	1	1	1	1	1	1	1	1	1	1
Investment at available for sale - WTO	1	1	1			1	1	1	1	1
Financial assets not measured at fair value										
Investments										
- Government securities	1	1	2,296,767	1	1	2,296,767		1	1	1
- Fixed term deposits	1	210,025	1	1	1	210,025	1		1	1
Loans to employees	1	1	1	357	1	357		1	1	1
Accrued investment income*	1	1	1	48,029	1	48,029		1	1	1
Staff house building finance	1	,		4,012	,	4,012			,	'
Sundry receivables*	1	1	1	100,693	1	100,693	1	1	1	1
Amounts due from insurance contract holders*	1	1	1	1,268,881	1	1,268,881	1	1	1	1
Amounts due from other insurers / reinsurers*	1	1	1	166,149	1	166,150		1	1	1
Reinsurance recoveries against outstanding claims*	1	1	1	245,466	1	245,466		1	1	1
Salvage recoveries accrued*	1	,		3,769	,	3,769		,	,	'
Cash and bank deposits*	1	1	1	196,392	1	196,392	1	1	1	1
Total assets of Window Takaful Operations - OPF	1	5,000	1	331,191	1	336, 191	1	1	1	1
Financial liabilities not measured at fair value								-		
Provision for outstanding claims (including IBNR)*	1	1	1	1	(639,160)	(639,160)		1	1	1
Lease liabilities	1	1	1	1	(213,106)	(213,106)		1	1	1
Amounts due to other insurers / reinsurers*	1	1	1		(833,479)	(833,479)		1	1	1
Unclaimed dividend*	1	1	1		(10,971)	(10,971)		1	1	1
Accrued expenses*	1	1	1	1	(200'2)	(2005)	1	1	1	1
Other creditors and accruals*	1	1	1	1	(178,077)	(178,077)	1	1	1	1
Deposits and other payables*	1	1	1	1	(43,137)	(43,137)		1	1	1
Total liabilities of Window Takaful Operations -OPF	1	1	1	1	(102,922)	(102,922)	1	1	1	1
	673	682,717	2,296,767	2,364,939	(2,027,854)	3,317,241	206,532	261,832	1	468,364

The Company has not disclosed the fair value of these frems because their carrying amounts are a reasonable approximation of fair value.

Fair value is the price that would be received to sell an asset or paid to transfer a liability in an orderly transaction between market participants at the measurement date. The Company measures fair values using the following fair value hierarchy that reflects the significance of the inputs used in making the measurements:

Level 1: Fair value measurements using quoted prices (unadjusted) in active markets for identical assets or liabilities.

Level 2: Fair value measurements using inputs other than quoted prices included within Level 1 that are observable for the asset or liability, either directly (i.e. as prices) or indrectly (i.e. derived from prices). Level 3: Fair value measurements using inputs for the asset or liability that are not based on observable market data (i.e. unobservable inputs).

FOR THE YEAR ENDED 31 DECEMBER 2022

ANNUA

	rire and property damage	ıy dallıaye	ivialii le, aviale	Marine, aviation and transport	MOTOR	o.	Accident and nealth	Id Health	Iviiscellalieous	enone	Iotal	=
	2022	2021	2022	2021	2022	2021	2022	2021	2022	2021	2022	2021
					ш.	Rupees in thousand	usand					
Pemium recelvable (inclusive of Faderal Excise Duty, Federal insurance Fee and Administrative surcharge)	804,706	611,741	356,741	260,250	1,256,430	1,135,995	1,051,638	1,080,796	997,901	877,421	4,467,415	3,966,202
Less: Federal Excise Duty	108,075	77,588	39,841	28,950	170,937	154,533	1	1	52,694	52,306	371,548	313,377
Federal Insurance Fee	6,920	4,990	2,993	2,205	10,809	9,775	10,316	10,656	9,384	8,117	40,422	35,743
Stamp Duty	352	210	11,808	9,335	785	848	7	5	233	184	13,184	10,582
Gross written premium (inclusive of administrative surcharge)	689,359	528,953	302,099	219,760	1,073,899	970,838	1,041,315	1,070,135	935,590	816,814	4,042,262	3,606,500
Gross premium	689,554	523,596	294,490	211,591	1,035,183	938,891	1,037,527	1,065,451	925,329	804,965	3,982,083	3,544,494
Administrative surcharge	6,222	5,811	9,378	8,401	38,668	32,016	982	066	7,588	7,690	62,842	54,907
Facultative inward premium	4,372	5,981		130					850	3,506	5,223	9,617
Service charges	(10,790)	(6,434)	(1,769)	(362)	48	(69)	2,803	3,694	1,822	652	(7,886)	(2,519)
hsurance premium earned	603,609	495,231	267,356	195,825	1,037,289	917,955	1,112,123	1,053,784	917,774	718,036	3,938,151	3,380,831
Insurance premium ceded to reinsurers	(549,258)	(449,989)	(184,159)	(128,463)	(41,800)	(39,882)	(35,116)	(146,261)	(698,869)	(443,455)	(1,510,203)	(1,208,050)
Net insurance premium	54,351	45,242	83,197	67,363	995,489	878,073	1,077,007	907,523	217,905	274,581	2,427,949	2,172,781
Oommission hoome	119,221	121,095	60,252	49,591	4,285	6,088	5,619	23,347	131,333	104,072	320,710	304,193
Net underwriting income	173,572	166,337	143,449	116,954	999,774	884,161	1,082,626	930,870	349,238	378,653	2,748,659	2,476,975
hsurance claims	(182,373)	(182,974)	(91,509)	(669'96)	(493,866)	(419,766)	(967,841)	(984,026)	(278,233)	(97,716)	(2,013,822)	(1,791,181)
Insurance claims recovered from reinsueres	160,076	152,214	73,557	77,142	(1,156)	26,815	30,904	121,042	202,251	36,952	465,632	414,165
Net claims	(22,297)	(30,760)	(17,952)	(19,556)	(495,023)	(392,952)	(936,938)	(872,984)	(75,982)	(60,764)	(1,548,190)	(1,377,016)
Commission expense	(66,201)	(57,210)	(40,011)	(81,573)	(47,507)	(43,559)	(33,221)	(47,258)	(71,960)	(75,542)	(258,899)	(255,143)
Management expense	(27,435)	(20,962)	(41,996)	(31,212)	(544,590)	(444,271)	(31,116)	(27,404)	(109,994)	(127,224)	(755,131)	(651,074)
Underwriting results	57,639	57,404	43,491	34,613	(87,345)	3,379	81,352	(16,777)	91,302	115,123	186,438	193,743
Investment income											267,960	252,402
Rental income											5,991	4,985
Other income											53,039	19,563
Finance costs											(25,605)	(13,385)
Other expenses											(9,161)	(7,922)
											478,662	449,384
Profit before tax from Window Takaful Operations - OPF											61,369	54,849
Droft hofore to												



SEGMENT INFORMATION

FOR THE YEAR ENDED 31 DECEMBER 2022

ASKARI GENERAL INSURANCE CO. LTD

	Fire and property damage	rty damage	Marine, aviation	Marine, aviation and transport	Mo	Motor	Accident and health	nd health	Miscellaneous	neous	Total	al
	2022	2021	2022	2021	2022	2021	2022	2021	2022	2021	2022	2021
						Rupees in thousand	usand					
Corporate Segment												
assets - Conventional	510,344	384,026	214,609	178,468	814,691	798,417	841,465	843,231	576,309	550,983	2,957,418	2,750,125
Corporate Segment												
assets - Takaful OPF	24,080	17,097	12,165	8,106	37,509	30,674	2,024	3,410	4,278	4,825	80,056	64,112
Corporate unallocated												
assets - Conventional											3,679,847	3,205,785
Corporate unallocated												
assets - Takaful OPF											286,888	267,080
Consolidated total assets											7,004,209	6,287,098
Corporate Segment												
liabilities - Conventional	569,126	432,384	252,662	199,253	1,196,123	1,033,615	1,274,827	1,181,460	716,257	635,675	4,008,995	3,482,387
Corporate Segment												
labilities - Takaful OPF	26,738	19,944	12,654	060'6	61,242	52,446	3,033	3,148	5,228	5,222	108,895	89,850
Corporate unallocated												
Segment liabilities - Conventional											414,186	385,464
Corporate unallocated											10,024	13,073
Segment liabilities - Takaful OPF												
Consolidated total liabilities											4,542,100	3,970,775

PART OF THE FINANCIAL STATEMENTS

FOR THE YEAR ENDED 31 DECEMBER 2022

ANNUAL REPORT 2022

	Held to maturity	Available- for-sale	Fair value through P&L	Loans and receivables	Total
			Rupees in thousa	ınd	
At beginning of previous year	2,216,657	323,591	654	-	2,540,902
Additions	4,428,087	712,741	195,000	-	5,335,828
Disposals (sale and redemptions)	(4,347,977)	(537,694)	(195,000)	-	(5,080,671)
Fair value net gain (excluding net realised gains)	-	(30,947)	19	-	(30,928
Designated at fair value through profit / loss upon initial recognition	-	-	-	-	-
Classified as held for trading	-	-	-	-	-
Impairment (loss) / reversal	-	-	-	-	-
At beginning of current year	2,296,767	467,691	673		2,765,131
Additions	1,699,489	338,474	809,099	-	2,847,063
Disposals (sale and redemptions)	(1,481,729)	(286,451)	(709,466)	-	(2,477,645
Fair value net gain (excluding net realised gains)	-	(42,804)	91	-	(42,713
Designated at fair value through profit / loss			•		
upon initial recognition	_				
Classified as held for trading	-	-	-	-	
Impairment reversal	-	-	-	-	
At end of current year	2,514,527	476,910	100,397		3,091,836

41 MANAGEMENT OF FINANCIAL AND INSURANCE RISK

41.1 Financial risk

The Company's activities exposes it to a variety of financial risks: credit risk, liquidity risk and market risk (including interest / mark-up rate risk and price risk). The Company's overall risk management program focuses on the unpredictability of financial markets and seeks to minimize potential adverse effects on the financial performance. The Company consistently manages its exposure to financial risk without any material change from previous year in the manner described in notes below.

The Board of Directors has overall responsibility for the establishment and oversight of Company's risk management framework. The Board is also responsible for developing the Company's risk management policies.

i) Credit risk

Credit risk is the risk that arises with the possibility that one party to a financial instrument will fail to discharge its obligation and cause the other party to incur a financial loss. The Company attempts to control credit risk by monitoring credit exposures by undertaking transactions with a large number of counterparties in various industries and by continually assessing the credit worthiness of counterparties.

Concentration of credit risk occurs when a number of counterparties have a similar type of business activities. As a result, any change in economic, political or other conditions would effect their ability to meet contractual obligations in similar manner. The management monitors and limits the Company's exposure to credit risk through monitoring of client's exposure and maintaining conservative estimates of provisions for doubtful assets, if required. The management believes it is not exposed to significant concentration of credit risk as its financial assets are adequately diversified in entities of sound financial standing, covering various industrial sectors.



FOR THE YEAR ENDED 31 DECEMBER 2022

ASKARI GENERAL INSURANCE CO. LTD

The carrying amount of financial assets represents the maximum credit exposure, as specified below:

	2022	2021
	Rupees in tho	ousand
Bank deposits	289,287	196,392
Investments	3,091,833	2,765,132
Salvage recoveries accrued	3,341	3,769
Advances to employees	342	357
Amounts due from insurance contract holders	1,326,447	1,254,309
Amounts due from other insurers / reinsurers	148,432	180,72
Accrued investment income	56,393	48,029
Reinsurance recoveries against outstanding claims	310,712	245,466
Staff house building finance	3,129	4,012
Sundry receivables	137,573	100,692
	5,367,488	4,798,879

The Company does not hold any collateral against the above balances except for staff house building finance. Provision against receivable is written off when the Company expects that it cannot recover the balance due. Except as already provided for in these unconsolidated financial statements, past due balances were not impaired as they relate to a number of policy holders and other insurers / reinsurers for whom there is no recent history of default. The age analysis of gross receivables is as follows:

	Amount due from insurance contract holders	Amount due from other insurers / reinsurers	Reinsurance recoveries against outstanding claims	Sundry receivables	2022 Aggregate	2021 Aggregate
			Rupees in	thousand		
Up to 1 year	1,123,799	143,105	263,169	137,573	1,667,646	1,487,235
1-2 years	194,955	6,054	18,258	-	219,267	204,501
2-3 years	14,600	(449)	6,187	-	20,337	49,437
Over 3 years	3,058	341	23,098	-	26,498	23,044
	1,336,412	149,051	310,712	137,573	1,933,748	1,764,217

The credit quality of Company's bank balances can be assessed with reference to external credit ratings as follows:

a)

FOR THE YEAR ENDED 31 DECEMBER 2022

ANNUAL REPORT 2022

	Rating Financial institution	Rat	ting	Rating agency	2022	2021
		Long term	Short term		Rupees in th	nousand
	Askari Bank Limited	AA+	A1+	PACRA	237,284	154,002
	Summit Bank Limited	BBB-	A-3	JCR-VIS	957	25
	Habib Bank Limited	AAA	A-1+	JCR-VIS	852	231
	Faysal Bank Limited	AA	A1+	PACRA	2,001	2,692
	Silk Bank Limited	A-	A-2	JCR-VIS	-	1
	Bank Al Falah Limited	AA+	A1+	PACRA	7	11
	Bank Al-Habib Limited	AAA	A1+	PACRA	1,356	1,610
	Meezan Bank Limited	AAA	A-1+	JCR-VIS	14,988	4
	The Bank Of Punjab	AA+	A1+	PACRA	387	1,164
	NRSP Microfinance Bank	A-	A2	PACRA	1,409	3,768
	JS Bank Limited	AA-	A1+	PACRA	1,116	3,181
	Sindh Bank Limited	A+	A-1	JCR-VIS	-	-
	Bank Of Khyber	А	A1	PACRA	1,294	29
	Punjab Provincial Cooperative Bank	Exempted	Exempted	Not applicable	1,565	1,811
	Zarai Taraqiyati Bank	AAA	A-1+	JCR-VIS	2,441	24,995
	Samba Bank Limited	AA	A-1	JCR-VIS	-	-
	Allied Bank Limited	AAA	A1+	PACRA	2,459	778
	Telenor Microfinance Bank	А	A-1	JCR-VIS	-	-
	Finca Microfinance Bank	А	A1	PACRA	3,098	2
	U Microfinance Bank	A+	A-1	JCR-VIS	10	24
	MCB Islamic Banking	А	A1	PACRA	-	1
	United Bank Limited	AAA	A-1+	JCR-VIS	18,064	156
Ī					289,287	194,486

with reference to external credit rating as follows:

		2022		2021
	Amount due from other insurers / reinsurers	Reinsurance recoveries against outstanding claims	Aggregate	Aggregate
Rating		Rupees in		
A or above	149,051	310,712	459,763	431,579
Others	-	-	-	-
	149,051	310,712	459,763	431,579



PART OF THE FINANCIAL STATEMENTS

FOR THE YEAR ENDED 31 DECEMBER 2022

ASKARI GENERAL INSURANCE CO. LTD

c) The Company has diversified portfolio of investment to mitigate the risk. The credit risk exposure relates to investment in debt securities as mentioned in note 10 to the unconsolidated financial statements. The Company has also maintained a provision against certain certificates of investments as disclosed in note 10.5 to the unconsolidated financial statements.

ii) Liquidity risk

Liquidity risk is the risk that the Company will not be able to meet its financial obligations when they fall due. Prudent liquidity risk management implies maintaining sufficient cash and marketable securities. Liquidity requirements are monitored by management to ensure that adequate funds are available to meet any obligations as they arise. To guard against risk, the Company has diversified funding sources and assets are managed with liquidity in mind, maintaining a healthy balance of cash and cash equivalents and readily marketable securities.

The table below summarises the maturity profile of the Company's financial liabilities. The contractual maturities of these liabilities at the year end have been determined on the basis of the remaining period at the balance sheet date to the contractual maturity date. Financial liabilities not having a contractual maturity are assumed to mature on the expected date on which these liabilities will be settled.

		202	22	
	Carrying amount	Contractual cash flows	Up to one year	More than one year
		Rupees in	thousand	
Provision for outstanding claims (including IBNR)	763,291	763,291	763,291	-
Amounts due to other insurers / reinsurers	1,034,109	1,034,109	1,034,109	-
Other creditors and accruals	89,777	89,777	89,777	-
Unclaimed dividend	9,708	9,708	9,708	-
Deposits and other payables	59,061	59,061	59,061	-
Lease liabilities	199,754	199,754	56,785	142,969
Other liabilities	45,610	45,610	45,610	-
	2,201,310	2,201,310	2,058,341	142,969
		202	21	
	Carrying amount	Contractual cash flows	Up to one year	More than one year
		Rupees in t	thousand	
Provision for outstanding claims (including IBNR)	639,160	639,160	639,160	-
Amounts due to other insurers / reinsurers	833,479	833,479	833,479	-
Accrued expenses	7,002	7,002	7,002	-
Other creditors and accruals	182,523	182,523	182,523	-
Unclaimed dividend	10,971	10,971	10,971	-
Deposits and other payables	43,137	43,137	43,137	-
Liabilities liabilities	213,106	213,106	60,057	153,049
Other liabilities	35,663	35,663	35,663	-
	1,965,041	1,965,041	1,811,992	153,049



PART OF THE FINANCIAL STATEMENTS

FOR THE YEAR ENDED 31 DECEMBER 2022

ANNUAL REPORT 2022

iii) Market risk

a) Market risk is the risk that the fair value or future cash flows of a financial instrument will fluctuate as a result of change in market variable such as interest / mark up rate, foreign exchange rate and equity prices. The objective is to manage and control market risk exposures within acceptable parameters, while optimizing the return. The market risks associated with the Company's business activities are interest / mark up rate risk and price risk.

Interest / mark up rate risk

Interest / mark-up rate risk is the risk that the fair value or future cash flows of financial instruments will fluctuate due to changes in the market interest / mark up rates. The Company invests in securities and has deposits that are subject to interest / mark up rates risk. The Company limits interest / mark up rate risk by monitoring changes in interest / mark up rates in the currencies in which its cash and investments are denominated. The Company's financial liabilities are not exposed to interest / mark up rate risk. At the balance sheet date exposure to interest bearing financial assets is as follows:

2022	2021	2022	2021
	(,	Carrying	amounts
		Rupees in	
3.70% to			
14.5%			
8.49% to	8.50% to		
13.49%	13.48%	3,091,033	2,700,102
		3,356,974	2,914,253
	3.70% to 14.5%	3.70% to 14.5% 2.80% to 8% 8.49% to 8.50% to	Rupees in 3.70% to 14.5% 2.80% to 8% 265,141 8.49% to 8.50% to 13.49% 13.48% 3,091,833

b) Foreign currency risk

Foreign currency risk is the risk that fair value or future cash flows of financial instruments will fluctuate because of changes in foreign exchange rates. The Company, at present, is not materially exposed to currency risk as majority of the transactions are carried out in Pak Rupees.

c) Price risk

Price risk is the risk that the fair value or future cash flows of a financial instrument will fluctuate because of changes in market prices (other than those arising from interest rate risk or foreign currency risk), whether those changes are caused by factors specific to the individual financial instrument or its issuer, or factors affecting all similar financial instruments traded in the market.

The Company's listed securities are susceptible to market price risk arising from uncertainties about the future value of investment securities. The Company limits market risk by maintaining a diversified portfolio and by continuous monitoring of developments in equity market.

The following table summarises the Company's price risk as at December 31, 2022 and 2021. It shows the effects of an estimated increase of 10% in the market prices as on those dates. A decrease of 10% in the fair values of the listed securities would affect it in a similar and opposite manner.

	Fair value	Price change	Effect on fair value
	(Rupees in '000		(Rupees in '000)
December 31, 2022	341,988	+10%	34,199
	341,988	-10%	(34,199)
December 31, 2021	206,533	+10%	20,653
	206,533	-10%	(20,653)

PART OF THE FINANCIAL STATEMENTS

FOR THE YEAR ENDED 31 DECEMBER 2022

ASKARI GENERAL INSURANCE CO. LTD

iv) Fair value of financial instruments

Fair value is the amount for which an asset could be exchanged, or a liability settled, between knowledgeable, willing parties in an arm's length transaction. The carrying values of all financial assets and financial liabilities approximate their fair values except for available for sale and held to maturity investments whose fair values are determined for disclosure purpose only and have been disclosed in their respective notes to these financial statements.

Determination of fair values

Fair values have been determined for measurement / or disclosure purpose based on the following methods:

Investment in fair value through profit and loss account - held for trading

The fair value of held for trading investment is determined by reference to their closing repurchase price / price quoted on the stock exchange at the reporting date.

Available-for-sale investment

The fair value of available for sale investment is determined by reference to their closing repurchase price / price quoted on the stock exchange at the reporting date. They are being carried at fair value.

Held to maturity investment

Fair value for held to maturity investment is estimated as the present values of future cash flows, discounted at the market rate of interest at the reporting date. They are being carried at fair value.

Non-derivatives financial assets and liabilities

The fair value is estimated based on the present values of future cash flows, discounted at the market rate of interest at the reporting date. However, since these assets and liabilities are due to be settled within one year, their fair values approximate their carrying values.

v) Capital management

The Company's objective when managing capital is to safeguard the Company's ability to continue as a going concern so that it can continue to provide returns for shareholders and benefits for other stakeholders; and to maintain a strong capital base to support the sustained development of its business.

The Company manages its capital structure by monitoring return on net assets and makes adjustments to it in the light of changes in economic conditions

In accordance with the requirements of the Insurance Rules, 2017 issued by the SECP, minimum paid-up capital requirement to be complied with by insurance/ takaful companies as at December 31, 2017 and for subsequent years is Rs. 500 million. As at December 31, 2022, the Company's paid-up capital is in excess of the prescribed limit.

41.2 Insurance risk

The risk under any one insurance contract is the possibility that the insured event occurs and the uncertainty of the amount of the resulting claim. By the very nature of an insurance contract, this risk is random and therefore unpredictable. The principal risk that the Company faces under its insurance contracts is that the actual claims exceed the carrying amount of the insurance liabilities. This could occur because the frequency or severity of claims is greater than estimated. Insurance events are random, and the actual number and amount of claims will vary from year to year from the level established.

Based on past experience, management is of the view that the larger the portfolio of similar insurance contracts, the smaller the relative variability about the expected outcome is. In addition, a more diversified portfolio is less likely to be affected by a change in any subset of the portfolio. The Company has developed its insurance underwriting strategy to diversify the type of insurance risks accepted and within each of these categories to achieve a sufficiently large population of risks to reduce the variability of the expected outcome.

Factors that aggravate insurance risk include lack of risk diversification in terms of type and amount of risk, geographical location and type of industry covered.

(a) Frequency and severity of claims

Political, environmental, economical and climatic changes give rise to more frequent and severe extreme events (for example, fire, theft, steal, riot and strike, explosion, earthquake, atmospheric damage, hurricanes, typhoons, river flooding, electric fluctuation, terrorism, war risk, damages occurring in inland transit, burglary, loss of cash in safe and cash in transit, travel and personal accident, money losses, engineering

FOR THE YEAR ENDED 31 DECEMBER 2022

ANNUAL REPORT 2022

losses and other events) and their consequences (for example subsidence claims). For certain contracts, the Company has also limited the number of claims that can be paid in any policy year or introduced a maximum amount payable for claims in any policy year.

Insurance contracts which are divided into direct and facultative arrangements are further subdivided into five segments: fire, marine, motor, accident and health and miscellaneous. The insurance risk arising from these contracts is concentrated in the territories in which the Company operates, and there is a balance between commercial and personal properties / assets in the overall portfolio of insured properties / assets. The Company underwrites insurance contract in Pakistan.

The Company manages these risks through its underwriting strategy, adequate reinsurance arrangements and proactive claims handling.

The underwriting strategy attempts to ensure that the underwritten risks are well diversified in terms of type and amount of risk, industry and geography. The Company has the right to re-price the risk on renewal. It also has the ability to impose deductibles and reject fraudulent claims. Insurance contracts also entitle the Company to pursue third parties for payment of some or all costs (for example, subrogation). The claim payments are limited to the extent of sum insured on occurrence of the insured event.

The Company has entered into reinsurance cover / arrangements with local and foreign reinsurers having good credit rating by reputable rating agencies, to reduce its exposure to risks and resulting claims. Keeping in view the maximum exposure in respect of key zone aggregates, a number of proportional and non-proportional facultative reinsurance arrangements are in place to protect the net account in case of a major catastrophe. The effect of such reinsurance arrangements is that the Company recovers the share of claims from reinsurers thereby reducing its exposure to risk. Apart from the adequate event limit which is a multiple of the treaty capacity or the primary recovery from the proportional reinsurance arrangements, any loss over and above the said limit would be recovered under non-proportional treaty which is very much in line with the risk management philosophy of the Company. In compliance of the regulatory requirement, the reinsurance agreements are duly submitted with Securities and Exchange Commission of Pakistan on an annual basis.

The Company has claims department dealing with the mitigation of risks surrounding claims incurred whether reported or not. This department investigates and settles all claims based on surveyor's report / assessment. The unsettled claims are reviewed individually on a periodic basis and adjusted to reflect the latest information on the underlying facts, contractual terms and conditions, and other factors. The Company actively manages and pursues early settlements of claims to reduce its exposure to unpredictable developments.

(b) Sources of uncertainty in the estimation of future claim payments

Claims reported and otherwise are analyzed separately. The development of large losses / catastrophes is analyzed separately. The shorter settlement year for claims allows the Company to achieve a higher degree of certainty about the estimated cost of claims including IBNR. However, the longer time needed to assess the emergence of a subsidence claim makes the estimation process more uncertain for these claims.

The estimated cost of claims includes direct expenses to be incurred in settling claims, net of the expected subrogation value, reinsurance and other recoveries. The Company takes all reasonable steps to ensure that it has appropriate information regarding its claims exposures. However, given the uncertainty in establishing claims provisions, it is likely that the final outcome may be different from the original liability established. The liability comprises amount in relations to unpaid reported claims, claims incurred but not reported (IBNR), expected claims settlement costs and a provision for unexpired risks at the end of the reporting year.

Liability in respect of outstanding claims is based on the best estimate of the claims intimated or assessed. In calculating the estimated cost of unpaid claims (both reported and not), the Company estimation techniques are a combination of loss-ratio-based estimates (where the loss ratio is defined as the ratio between the ultimate cost of insurance claims and insurance premiums earned in a prior financial years in relation to such claims) and an estimate based upon actual claims experience using predetermined basis where greater weight is given to actual claims experience as time passes.

In estimating the liability for the cost of reported claims not yet paid, the Company considers any information available from surveyor's assessment and information on the cost of settling claims with similar characteristics in previous years. Claims are assessed on a case-by-case basis separately.



PART OF THE FINANCIAL STATEMENTS

FOR THE YEAR ENDED 31 DECEMBER 2022

ASKARI GENERAL INSURANCE CO. LTD

			Ag	je-wise Breaku	ıp	
Particulars	Total amount	1 to 6 months	7 to 12 months	13 to 24 months	25 to 36 months	Beyond 36 months
			Rupees in	thousand		
Claims not encashed	106 223	88 782	5.190	8 464	3 786	.

(c) Key assumptions

The principal assumption underlying the liability estimation of IBNR and Premium Deficiency Reserves is that the Company's future claim development will follow similar historical pattern for occurrence and reporting. The management uses qualitative judgement to assess the extent to which past occurrence and reporting pattern will not apply in future. The judgement includes external factors e.g. treatment of one-off occurrence claims, changes in market factors, economic conditions, etc.

(d) Changes in assumptions

The Company did not change its assumptions for the insurance contracts as disclosed in above (b) and (c).

(e) Sensitivity analysis

The risks associated with the insurance contracts are complex and subject to number of variables which complicate quantitative sensitivity analysis. The Company makes various assumptions and techniques based on past claims development experience. This includes indications such as average claims cost, ultimate claim numbers and expected loss ratios. The Company considers that the liability for insurance claims recognized in the balance sheet is adequate. However, actual experience will differ from the expected outcome.

As the Company enters into short term insurance contracts, it does not assume any significant impact of changes in market conditions on unexpired risks. However, some results of sensitivity testing are set out below, showing the impact on profit before tax net of reinsurance.

	Profit befo	ore tax	Shareholders	equity
	2022	2021	2022	2021
	Rupees in tl		Rupees in the	
10% increase in loss				
Fire and property damage	(1,789)	(1,658)	(1,199)	(1,177)
Marine aviation and transport	(2,154)	(2,357)	(1,443)	(1,674)
Motor	(16,626)	(14,711)	(11,139)	(10,445)
Health	(20,524)	(15,614)	(13,751)	(11,086)
Miscellaneous	(4,165)	(5,030)	(2,791)	(3,571)
	(45,258)	(39,370)	(30,323)	(27,954)

A 10% decrease would have had equal but opposite effect on the profit and loss account and shareholders' equity.

Cash flow sensitivity analysis for variable rate instruments

The following table demonstrates the sensitivity to a reasonably possible change in interest rates, with all other variables held constant, to the Company's profit before tax and equity based upon closing balances and rates:



PART OF THE FINANCIAL STATEMENTS

FOR THE YEAR ENDED 31 DECEMBER 2022

ANNUAL REPORT 2022

	Increase / (decrease) in basis points	Effect on profit before tax	Effect on equity
		(Rupees in '000)	
December 31, 2022	100	4,533	3,037
	-100	(4,533)	(3,037)
December 31, 2021	100	3,631	2,578
	-100	(3,631)	(2,578)

(f) Concentration of insurance risk

A concentration of risk may also arise from a single insurance contract issued to a particular type of policyholder, within a geographical location or to types of commercial business. The Company minimizes its exposure to significant losses by obtaining reinsurance from a number of reinsurers, who are dispersed over several geographical regions.

To optimize benefits from the principle of average and law of large numbers, geographical spread of risk is of extreme importance. There are a number of parameters which are significant in assessing the accumulation of risks with reference to the geographical location, the most important of which is risk survey. The concentration of risk by type of contracts is summarized below by reference to liabilities.

	Gross sum insured	Reinsurance	Net
	Ru	upees in thousand	
2022			
Fire and property	744,390,706	666,441,971	77,948,735
Marine, aviation and transport	613,988,830	372,182,600	241,806,230
Motor	67,852,699	1,885,714	65,966,985
Miscellaneous	482,876,418	371,986,705	110,889,713
	1,909,108,653	1,412,496,990	496,611,663
2021			
Fire and property	513,552,364	491,036,489	22,515,875
Marine, aviation and transport	446,832,021	231,704,510	215,127,511
Motor	57,638,482	2,728,206	54,910,276
Miscellaneous	355,458,156	215,707,699	139,750,457
	1,373,481,023	941,176,904	432,304,119

The Company's class wise major risk exposure is as follows:

	Maximum Gross I	
	2022	2021
	Rupees in th	nousand
Fire and property	90,869,307	65,260,599
Marine, aviation and transport	37,400,000	21,000,000
Motor	3,078,032	1,810,783
Liability	1,890,000	1,485,000
Miscellaneous	23,196,748	20,913,300



FOR THE YEAR ENDED 31 DECEMBER 2022

ASKARI GENERAL INSURANCE CO. LTD

		m / Lerest / m	Interest / mark-up bearing financial	financial	Non-interest	Non-interest / mark-up bearing financial	d financial	
	Effective rate % per		instruments			instruments	2	<u>-</u>
	annum	Maturity up to one year	Maturity after one year	Sub total	Maturity up to one year	Maturity after one year	Sub total	otal
				Rupees in thousand	housand			
Financial assets								
Irvestments								
Equity securities		•		1	341,988		341,988	341,988
Debt securities		807,296	1,942,549	2,749,845	ı	1	1	2,749,845
Loans and other receivables		64	3,064	3,129	137,570	1	137,570	140,698
Insurance / reinsurance receivables		1	1	1	1,474,879	1	1,474,879	1,474,879
Reinsurance recoveries against outstanding claims		1	ı	1	310,712	ı	310,712	310,712
Salvage recoveries accrued		1	ı	1	3,341	ı	3,341	3,341
Cash and bank	3.7% to 14.5%	265,141	•	265,141	26,469	•	26,469	291,610
Total assets of Window Takaful Operations - Operator's Fund		92,076	1	92,076	274,884	1	274,884	366,960
		1,164,577	1,945,613	3,110,191	2,569,843		2,569,843	5,680,033
Financial liabilities								
Outstanding claims including IBNR		1	1	1	(763,291)	1	(763,291)	(763,291)
Insurance / reinsurance payables		1	1	1	(1,034,109)	1	(1,034,109)	(1,034,109)
Other creditors and accruals			1		(135,386)	1	(135,386)	(135,386)
Deposits and other payables			1		(59,061)	1	(59,061)	(59,061)
Liabilities against assets - secured		(58,785)	(142,969)	(199,754)	1	1	•	(199,754)
Unicaimed dividends		1	ı	ı	(90,708)	ı	1	
Total liabilities of Window Takaful Operations - Operator's Fund					(118,919)	1	(118,919)	(118,919)
		(56,785)	(142,969)	(199,754)	(2,120,477)	'	(2,110,765)	(2,310,519)
Interest risk sensitivity gap		1,107,793	1,802,644	2,910,437	449,370		459,078	3,369,515
Cimilativa interast risk sansitivity dan		1	0.00					



FOR THE YEAR ENDED 31 DECEMBER 2022

ANNUAL REPORT 2022

	Effective rate % per	Interest / m	Interest / mark-up bearing financial instruments	Iinancial	Non-interest	Non-interest / mark-up bearing financial instruments	ıg tınancıal	F 4
	annum	Maturity up to one year	Maturity after one year	Sub total	Maturity up to one year	Maturity after one year	Sub total	lotal
				Rupees in thousand	thousand			
Financial assets								
Investments								
Equity securities		'		1	206,533	1	206,533	206,533
Debt securities	8.56% to 13,60%	171,436	2,387,163	2,558,599	1	1	1	2,558,599
Loans and other receivables	8,15% to 10,28%	74	3,938	4,012	149,078	1	149,078	153,090
Insurance / reinsurance receivables		1	1	1	1,435,030	ı	1,435,030	1,435,030
Reinsurance recoveries against outstanding claims		1	1	1	245,466	1	245,466	245,466
Salvage recoveries accrued		1	1	1	3,769	1	3,769	3,769
Cash and bank	2.52% to 8.00%	149,121	ı	149,121	47,270	1	47,270	196,392
Total assets of Window Takaful Operations - Operator's Fund		288'99	1	66,887	264,304	1	264,304	331,191
		387,518	2,391,101	2,778,619	2,351,450		2,351,449	5,130,069
Financial liabilities								
Outstanding claims including IBNR		1		'	(639,160)		(639,160)	(639,160)
Insurance / reinsurance payables		1	1	1	(833,479)	ı	(833,479)	(833,479)
Other creditors and accruals		1	1	1	(185,079)		(185,079)	(185,079)
Deposits and other payables		1	ı	1	(43,137)		(43,137)	(43,137)
Liabilities against assets - secured		(60,057)	(153,049)	(213,106)	,	1	1	(213,106)
Unicaimed dividends		1	1	1	(10,971)	1	(10,971)	(10,971)
Total liabilities of Window Takaful Operations - Operator's Fund		1	,	•	(103,041)	1	(103,041)	(103,041)
		1	,		(1,814,866)		(1,814,866)	(2,027,972)
Interest risk sensitivity aap		387.518	2.391.101	2.778.619	536.585		536.584	3.102.098
H-0 ()) - -			0	
		1	000000000000000000000000000000000000000					

NOTES TO AND FORMING PART OF THE FINANCIAL STATEMENTS

FOR THE YEAR ENDED 31 DECEMBER 2022

ASKARI GENERAL INSURANCE CO. LTD

42	STATEMENT OF SOLVENCY	2022
	Assets	
	Property and equipment	395,144
	Intangible assets	9,992
	Investment property	36,571
	Investment in subsidiary	10,000
	Investments	
	- Equity securities	341,988
	- Debt securities	2,749,845
	Loans and other receivables	197,437
	Insurance / Reinsurance receivables - unsecured,	
	considered good	1,474,879
	Reinsurance recoveries against outstanding claims	310,712
	Salvage recoveries accrued	3,341
	Taxation - payments less provision	-
	Deferred commission expense / Acquisition cost	108,258
	Deferred taxation	35,595
	Prepayments	671,877
	Cash and bank	291,610
•••••	Total assets from Window Takaful Operations - OPF	366,960
	Total Assets (A)	7,004,209

NOTES TO AND FORMING PART OF THE FINANCIAL STATEMENTS

FOR THE YEAR ENDED 31 DECEMBER 2022

ANNUAL REPORT 2022

		2022
		Rupees in thousand
	In-admissible assets as per following clauses of section 32(2) of the Insurance Ordinance, 2000	
(d)	loans to employees	3,470
(g)	receivable from related parties	79,33
(g)	investment in subsidiary	10,000
(h)	insurance / reinsurance receivables for more than three months	599,39
(i)	intangible assets	9,992
(j)	deferred tax asset	35,59
(k)	security deposit receivable	16,33
(k)	security deposits	59,06
(l)	assets subject to encumbrances	330,00
J)-(i)	vehicles	129,92
J)-(ii)	office equipment	23,71
J)-(ii)	office equipment (window takaful operator's fund)	57
J)-(iii)	fixtures and fittings	8,15
J)-(iii)	fixtures and fittings (window takaful operator's fund)	36
32(5)	Right of use assets - Rental properties	96,65
	Total of In-admissible assets (B)	1,402,58
	Total Admissible Assets (C=A-B)	5,601,623
	Total Liabilities	
	Total Liabilities Underwriting Provisions	
	Underwriting Provisions	763,29
	Underwriting Provisions - Outstanding claims including IBNR	1,823,62
	Underwriting Provisions - Outstanding claims including IBNR - Unearned premium reserves	1,823,62 113,76
	Underwriting Provisions - Outstanding claims including IBNR - Unearned premium reserves - Unearned reinsurance commission	1,823,62 113,76 30,67
	Underwriting Provisions - Outstanding claims including IBNR - Unearned premium reserves - Unearned reinsurance commission Retirement benefit obligations	1,823,62 113,76 30,67 44,18
	Underwriting Provisions - Outstanding claims including IBNR - Unearned premium reserves - Unearned reinsurance commission Retirement benefit obligations Staff compensated absences Lease liabilities	1,823,62 113,76 30,67 44,18 199,75
	Underwriting Provisions - Outstanding claims including IBNR - Unearned premium reserves - Unearned reinsurance commission Retirement benefit obligations Staff compensated absences	1,823,62 113,76 30,67 44,18 199,75 26,70
	Underwriting Provisions - Outstanding claims including IBNR - Unearned premium reserves - Unearned reinsurance commission Retirement benefit obligations Staff compensated absences Lease liabilities Taxation - provision less payment Premium received in advance	1,823,62 113,76 30,67 44,18 199,75 26,70 63,36
	Underwriting Provisions - Outstanding claims including IBNR - Unearned premium reserves - Unearned reinsurance commission Retirement benefit obligations Staff compensated absences Lease liabilities Taxation - provision less payment	1,823,62 113,76 30,67 44,18 199,75 26,70 63,36 1,034,10
	Underwriting Provisions - Outstanding claims including IBNR - Unearned premium reserves - Unearned reinsurance commission Retirement benefit obligations Staff compensated absences Lease liabilities Taxation - provision less payment Premium received in advance Insurance / Reinsurance Payables Unclaimed dividend	1,823,62 113,76 30,67 44,18 199,75 26,70 63,36 1,034,10
	Underwriting Provisions - Outstanding claims including IBNR - Unearned premium reserves - Unearned reinsurance commission Retirement benefit obligations Staff compensated absences Lease liabilities Taxation - provision less payment Premium received in advance Insurance / Reinsurance Payables Unclaimed dividend Other Creditors and Accruals	1,823,62 113,76 30,67 44,18 199,75 26,70 63,36 1,034,10 9,70 254,94
	Underwriting Provisions - Outstanding claims including IBNR - Unearned premium reserves - Unearned reinsurance commission Retirement benefit obligations Staff compensated absences Lease liabilities Taxation - provision less payment Premium received in advance Insurance / Reinsurance Payables Unclaimed dividend	1,823,62 113,76 30,67 44,18 199,75 26,70 63,36 1,034,10 9,70 254,94 59,06
	Underwriting Provisions - Outstanding claims including IBNR - Unearned premium reserves - Unearned reinsurance commission Retirement benefit obligations Staff compensated absences Lease liabilities Taxation - provision less payment Premium received in advance Insurance / Reinsurance Payables Unclaimed dividend Other Creditors and Accruals Deposits and other payables Total Liabilities	1,823,623 113,76 30,674 44,183 199,754 26,700 63,36 1,034,100 9,700 254,940 59,06 4,423,18
	Underwriting Provisions - Outstanding claims including IBNR - Unearned premium reserves - Unearned reinsurance commission Retirement benefit obligations Staff compensated absences Lease liabilities Taxation - provision less payment Premium received in advance Insurance / Reinsurance Payables Unclaimed dividend Other Creditors and Accruals Deposits and other payables	763,29° 1,823,622 113,76° 30,678 44,188 199,754 26,708 63,36° 1,034,108 9,708 254,946 59,06° 4,423,18° 118,918 4,542,100



NOTES TO AND FORMING PART OF THE FINANCIAL STATEMENTS

FOR THE YEAR ENDED 31 DECEMBER 2022

ASKARI GENERAL INSURANCE CO. LTD

			2022
		Rı	upees in thousand
	Minimum solvency requirement (higher of following)		485,590
	Method A - U/s 36(3)(a)	150,000	
	Method B - U/s 36(3)(b)	485,590	
	Method C - U/s 36(3)(c)	322,223	
	Excess in Net Admissible Assets over Minimum Requirem	nents	573,933
43	The investments out of provident fund have been made in acc	ordance with the provisions of Section 2	218 of the Companies
43	Act, 2017 and the conditions specified thereunder.		
		2022	2021
		Rupees in th	
44	WINDOW TAKAFUL OPERATIONS - OPF		
	Assets		
	Cash and bank deposits	92,076	66,887
	Investments	177,479	179,450
	Current assets - others	96,462	84,247
	Fixed assets	943	608
	Total assets	366,960	331,192
	Total liabilities - current	118,919	102,923

Details of total assets, total liabilities and segment disclosure of window takaful operations are stated in the annexed financial statements.

45 CORRESPONDING FIGURES

Corresponding figures have been rearranged and reclassified, wherever considered necessary, for the purposes of comparison and to reflect the substance of the transactions.



OTES TO AND FORMING

PART OF THE FINANCIAL STATEMENTS

FOR THE YEAR ENDED 31 DECEMBER 2022

ANNUAL REPORT 2022

46 NON ADJUSTING EVENT AFTER BALANCE SHEET DATE

The Board of Directors of the Company in the meeting held on 15 March 2023 have proposed a final cash dividend of Rupees 2.9 per share.

47 DATE OF AUTHORISATION FOR ISSUE

These unconsolidated financial statements have been authorized for issue by the Board of Directors of the Company on 15 March 2023.

48 **GENERAL**

Number of employees

Total number of employees at the end of the year were 377 (2021: 384). Average number of employees during the year were 381 (2021: 391).

Chief Financial Officer President & Chief Executive Director

Abdul Waheed

Malik Riffat Mahmood

mallaishens

AVM Mohammad Athar Shams (Retd) Lt Gen Naveed Mukhtar (Retd) Chairman Director



CONSOLIDATED FINANCIAL STATEMENTS

FOR THE YEAR ENDED 31 DECEMBER 2022

CONTENTS

Auditors' Report to the Members on Consolidated Financial Statements	146
Consolidated Statement of Financial Position	150
Consolidated Statement of Comprehensive Income	152
Consolidated Cash Flow Statement	153
Consolidated Statement of Changes in Equity	155
Notes to and forming part of the Consolidated Financial Statements	156



Chartered Accountants

18-B-1, Chohan Mansion G-8 Markaz, Islambad Pakistan

Tel: +92 (51) 8734400-3 Fax: +92 (51) 8350602 www.yousufadil.com



ANNUAL REPORT 2022

INDEPENDENT AUDITORS' REPORT

To the members of Askari General Insurance Company Limited Report on the Audit of the Consolidated Financial Statements

Opinion

We have audited the annexed consolidated financial statements of Askari General Insurance Company Limited and its subsidiary (the Group), which comprise the consolidated statement of financial position as at December 31, 2022, and the consolidated statement of comprehensive income, the consolidated statement of changes in equity and the consolidated statement of cash flows for the year then ended, and notes to the consolidated financial statements, including a summary of significant accounting policies and other explanatory information.

In our opinion, consolidated financial statements give a true and fair view of the consolidated financial position of the Group as at December 31, 2022, and (of) its consolidated financial performance and its consolidated cash flows for the year then ended in accordance with the accounting and reporting standards as applicable in Pakistan.

Basis for Opinion

We conducted our audit in accordance with International Standards on Auditing (ISAs) as applicable in Pakistan. Our responsibilities under those standards are further described in the Auditor's Responsibilities for the Audit of the Consolidated Financial Statements section of our report. We are independent of the Group in accordance with the International Ethics Standards Board for Accountants' Code of Ethics for Professional Accountants as adopted by the Institute of Chartered Accountants of Pakistan (the Code) and we have fulfilled our other ethical responsibilities in accordance with the Code. We believe that the audit evidence we have obtained is sufficient and appropriate to provide a basis for our opinion.

Key Audit Matters

Key audit matters are those matters that, in our professional judgment, were of most significance in our audit of the consolidated financial statements of the current period. These matters were addressed in the context of our audit of the consolidated financial statements as a whole, and in forming our opinion thereon, and we do not provide a separate opinion on these matters.



YOUSUF ADIL

Following is the Key audit matter:

	wing is the Key audit matter:		
S.	Key audit matter		
No.			
1	Valuation of Incurred But Not Reported (IBNR) claims reserves		
	(Refer notes 3.16 and 24 of the annexed consolidated financial statements)		
	As at December 31, 2022, provision for IBNR amounted to Rs 239.926 million.		
	The provision for IBNR claims is calculated by the Company as required under Circular No. 9 of 2016 issued by the Securities and Exchange Commission of Pakistan (SECP). As per the SECP Circular No. 9 of 2016, an insurer shall estimate and maintain the provision for IBNR for each class of business by using the prescribed method which is "Chain Ladder Method" or any other alternate method as allowed under the provisions of the Guidelines.		
	The determination of provision for IBNR claims involves estimation and judgment. Because of the significance of the impact of these judgments / estimations, we considered the area of IBNR as a key audit matter.		

How the matter was addressed in our audit

Our audit procedures in relation to this matter included amongst others:

- Assessed the design and operating effectiveness of the relevant controls over the measurement and calculation of IBNR reserves and evaluated the appropriateness of methodologies and assumptions used.
- Evaluated the completeness, accuracy and reliability of the underlying data utilised by the management to support the actuarial valuation.
- Involved an independent actuarial expert to test the assumptions and assess the reasonableness of the assumptions used therein.
- Checked the adequacy of IBNR reserves and assessed an internal consistency and a reasonableness of basic actuarial figures with the prior year.
- Assessed whether the financial statement disclosures in relation to the valuation of IBNR reserves are compliant with the relevant accounting and reporting standards applicable in Pakistan

Information Other than the consolidated Financial Statements and Auditor's Reports Thereon

Management is responsible for the other information. The other information comprises the information included in the Group's annual report, but does not include the consolidated financial statements and our auditor's report thereon.

Our opinion on the financial statements does not cover the other information and we do not express any form of assurance conclusion thereon.

In connection with our audit of the financial statements, our responsibility is to read the other information and, in doing so, consider whether the other information is materially inconsistent with the financial statements or our knowledge obtained in the audit or otherwise appears to be materially misstated. If, based on the work we have performed, we conclude that there is a material misstatement of this other information, we are required to report that fact. We have nothing to report in this regard.

Responsibilities of Management and Board of Directors for the Consolidated Financial Statements

Management is responsible for the preparation and fair presentation of the financial statements in accordance with accounting and reporting standards as applicable in Pakistan and Companies Act, 2017 and for such internal control as management determines is necessary to enable the preparation of the consolidated financial statements that are free from material misstatement, whether due to fraud or error.

In preparing the consolidated financial statements, management is responsible for assessing the Group's ability to continue as a going concern, disclosing, as applicable, matters related to going concern and using the going concern basis of accounting unless management either intends to liquidate the Group or to cease operations, or has no realistic alternative but to do so.

Board of directors are responsible for overseeing the Group's financial reporting process.





ANNUAL REPORT 2022

Auditor's Responsibilities for the Audit of the Consolidated Financial Statements

Our objectives are to obtain reasonable assurance about whether the consolidated financial statements as a whole are free from material misstatement, whether due to fraud or error, and to issue an auditor's report that includes our opinion. Reasonable assurance is a high level of assurance, but is not a guarantee that an audit conducted in accordance with ISAs as applicable in Pakistan will always detect a material misstatement when it exists. Misstatements can arise from fraud or error and are considered material if, individually or in the aggregate, they could reasonably be expected to influence the economic decisions of users taken on the basis of these financial statements.

As part of an audit in accordance with ISAs as applicable in Pakistan, we exercise professional judgment and maintain professional skepticism throughout the audit. We also:

- Identify and assess the risks of material misstatement of the consolidated financial statements, whether due to fraud or error, design
 and perform audit procedures responsive to those risks, and obtain audit evidence that is sufficient and appropriate to provide a
 basis for our opinion. The risk of not detecting a material misstatement resulting from fraud is higher than for one resulting from error,
 as fraud may involve collusion, forgery, intentional omissions, misrepresentations, or the override of internal control.
- Obtain an understanding of internal control relevant to the audit in order to design audit procedures that are appropriate in the circumstances, but not for the purpose of expressing an opinion on the effectiveness of the Group's internal control.
- Evaluate the appropriateness of accounting policies used and the reasonableness of accounting estimates and related disclosures
 made by management.
- Conclude on the appropriateness of management's use of the going concern basis of accounting and, based on the audit evidence obtained, whether a material uncertainty exists related to events or conditions that may cast significant doubt on the Group's ability to continue as a going concern. If we conclude that a material uncertainty exists, we are required to draw attention in our auditor's report to the related disclosures in the consolidated financial statements or, if such disclosures are inadequate, to modify our opinion. Our conclusions are based on the audit evidence obtained up to the date of our auditor's report. However, future events or conditions may cause the Group to cease to continue as a going concern.
- Evaluate the overall presentation, structure and content of the consolidated financial statements, including the disclosures, and
 whether the consolidated financial statements represent the underlying transactions and events in a manner that achieves fair
 presentation.
- Obtain sufficient appropriate audit evidence regarding the financial information of the entities or business activities within the Group
 to express an opinion on the consolidated financial statements. We are responsible for the direction, supervision and performance
 of the group audit. We remain solely responsible for our audit opinion.

We communicate with the Board of Directors regarding, among other matters, the planned scope and timing of the audit and significant audit findings, including any significant deficiencies in internal control that we identify during our audit.

We also provide the Board of Directors with a statement that we have complied with relevant ethical requirements regarding independence, and to communicate with them all relationships and other matters that may reasonably be thought to bear on our independence, and where applicable, related safeguards.

From the matters communicated with the Board of Directors, we determine those matters that were of most significance in the audit of the consolidated financial statements of the current period and are therefore the key audit matters. We describe these matters in our auditor's report unless law or regulation precludes public disclosure about the matter or when, in extremely rare circumstances, we determine that a matter should not be communicated in our report because the adverse consequences of doing so would reasonably be expected to outweigh the public interest benefits of such communication.



Yousuf Adil

Chartered Accountants

18-B-1, Chohan Mansion G-8 Markaz, Islambad Pakistan

Tel: +92 (51) 8734400-3 Fax: +92 (51) 8350602 www.yousufadil.com

ASKARI GENERAL INSURANCE CO. LTD

Other Matter

Prior Year Financial Statements Audited by Predecessor Auditor

The consolidated financial statements of the Company for the year ended December 31, 2021 were audited by another auditor, KPMG Taseer Hadi & Co. Chartered Accountants, who expressed an unmodified opinion on those statements on April 30, 2022.

The engagement partner on the audit resulting in this independent auditor's report is Mr. JehanZeb Amin.

Chartered Accountants

Yournf Adil

Islamabad

Date: 6 April 2023

UDIN: AR202210134yfJ1g3huk

CONSOLIDATED STATEMENT OF

FINANCIAL POSITION

AS AT 31 DECEMBER 2022

ANNUAL REPORT 2022

		31 December	31 December	
		2022	2021	
	Note	Rupees in t	thousand	
ASSETS				
Property and equipment	5	417,054	418,970	
Intangible assets	6	9,992	696	
Investment property	7	36,571	37,881	
Investments				
- Equity securities	8	341,988	206,532	
- Debt securities	9	2,749,845	2,558,599	
Loans and other receivables	10	205,284	161,479	
Insurance / Reinsurance receivables	11	1,474,879	1,435,030	
Reinsurance recoveries against outstanding claims	24	310,712	245,466	
Salvage recoveries accrued		3,339	3,769	
Taxation - payments less provision		-	17,016	
Deferred commission expense / Acquisition cost	25	108,258	102,363	
Deferred taxation	14	36,324	21,945	
Prepayments	15	672,960	562,807	
Cash and bank	16	295,746	201,374	
Total assets from Window Takaful Operations - OPF	43	366,960	331,192	
Total Assets		7,029,912	6,305,119	

Suleman Khalid Chief Financial Officer

Abdul Waheed President & Chief Executive

		31 December	31 December
		2022	2021
	Note	Rupees in t	housand
EQUITY AND LIABILITIES			
Capital and reserves attributable to Company's equity holde	rs		
Ordinary share capital	17	719,019	719,019
Share premium	18	121,161	121,161
Reserves	18	46,077	51,113
Unappropriated profit		1,584,559	1,425,243
Total Equity		2,470,816	2,316,537
Liabilities		`	
Underwriting Provisions			
- Outstanding claims including IBNR	24	763,291	639,160
- Unearned premium reserves	23	1,823,622	1,719,511
- Unearned reinsurance commission	25	113,761	97,068
Retirement benefit obligations	12	30,675	40,109
Staff compensated absences	13	44,185	38,633
Liabilities against assets - secured	19	199,754	213,106
Taxation - provision less payment		28,864	-
Premium received in advance		63,361	47,598
Insurance / Reinsurance payables	20	1,034,109	833,479
Unclaimed dividends		9,708	10,971
Other creditors and accruals	21	269,786	202,887
Deposits and other payables		59,061	43,137
Total Liabilities		4,440,177	3,885,659
Total liabilities from Window Takaful Operations - OPF	43	118,919	102,923
Total Equity and Liabilities		7,029,912	6,305,119
Contingencies and commitments	22		

The annexed notes 1 to 47 form an integral part of these consolidated financial statements.

Malik Riffat Mahmood
Director

AVM Mohammad Athar Shams (Retd) **Director**

mallansham

Lt Gen Naveed Mukhtar (Retd) **Chairman**



CONSOLIDATED STATEMENT OF COMPREHENSIVE INCOME

FOR THE YEAR ENDED 31 DECEMBER 2022

ANNUAL REPORT 2022

		31 December	31 December
		2022	2021
	Note	Rupees in th	ousand
Net incurrence promium		0.400.041	0.170.700
Net insurance premium Net insurance claims	23 24	2,426,941	2,172,782
	······	(1,548,190)	(1,377,015
Net commission and other acquisition costs	25	61,811	49,050
Insurance claims and acquisition expenses		(1,486,379)	(1,327,965
Management expenses	26	(752,103)	(671,193
Underwriting results		188,459	173,624
Investment income	27	267,960	252,402
Rental income	28	5,991	4,984
Other income	29	53,800	41,022
Other expenses	30	(9,313)	(8,038
Results of operating activities	······	506,897	463,994
Finance costs	31	(25,605)	(13,385
Profit before tax from General Operations		481,292	450,609
Profit before tax from Window Takaful Operations - OPF	32	68,568	54,849
Profit before tax		549,860	505,458
Income tax expense	33	(194,772)	(138,045
Profit after tax		355,088	367,410
Other comprehensive income:			
Items that will be reclassified subsequently to profit and loss accou	ınt:		
Unrealised (loss) / gain on Available-for-sale investments - net		(4,149)	(21,972
Unrealized loss on available for sale investments from Window Takaful Operations - OPF (net)		(887)	6
		(5,036)	(21,911
Items that will not be reclassified subsequently to profit and loss acco	unt:	······································	
Effect of remeasurement of staff retirement benefit plans - net	······································	2,020	(12,788
Total comprehensive income for the period		352,072	332,714
Earnings (after tax) per share - Rupees	34	4.94	5.11

The annexed notes 1 to 47 form an integral part of these consolidated financial statements.

Chief Financial Officer President & Chief Executive Director

Abdul Waheed

Malik Riffat Mahmood

mallaishans

AVM Mohammad Athar Shams (Retd) Lt Gen Naveed Mukhtar (Retd) Chairman Director



CONSOLIDATED **CASH FLOW STATEMENT**

FOR THE YEAR ENDED 31 DECEMBER 2022

		2022	2021
0-	nation and flam	Rupees in thou	sanu
	erating cash flows		
a)	Underwriting activities:	4.040.550	0.404.004
	Premium received	4,012,553	3,401,081
	Reinsurance premium paid	(1,456,638)	(831,092)
	Claims paid	(1,889,692)	(1,887,268)
	Reinsurance and other recoveries received	475,547	338,534
	Commission paid	(244,413)	(229,565)
	Commission received	316,927	144,678
	Management expenses paid	(726,102)	(625,847)
	Net cash flows (used in) / generated from underwriting activities	488,182	310,522
b)	Other operating activities:		
	Income tax paid	(142,065)	(149,313)
	Other expenses paid	(9,851)	(8,443)
	Other operating receipts / (payments)	122,321	107,037
	Advances to employees	16	(135)
	Net cash used in other operating activities	(29,579)	(50,853)
Tota	l cash flow generated from all operating activities	458,603	259,669
Inve	sting activities:		
	Profit / return received	277,143	218,157
	Dividends received	19,250	17,023
	Payments for investments	(2,652,673)	(5,447,827)
	Proceeds from investments	2,310,030	5,225,840
	Fixed capital expenditure	(36,021)	(18,967)
	Proceeds from disposal of fixed assets	2,291	3,200
Tota	l cash used in investing activities	(79,980)	(2,574)
Fina	ncing activities:		
	Financial charges paid	(25,605)	(13,385)
	Repayment of obligation under finance lease	(68,643)	(78,249)
	Dividend paid	(198,993)	(195,864)
	Staff house building finance - net	884	(1,149)
	Mark-up on staff house building finance received	477	199
	Funds Amortized Against Leased Vehicles	7,691	-
	Equity transactions costs paid	(62)	(55)
Tota	l cash used in financing activities	(284,251)	(288,502)
	cash used in all activities	94,372	(31,408)
Cas	h and cash equivalents at beginning of the period	201,374	232,782
	h and cash equivalents at end of the period	295,746	201,374

The annexed notes 1 to 47 form an integral part of these consolidated financial statements.

Suleman Khalid Chief Financial Officer President & Chief Executive Director

Abdul Waheed

Malik Riffat Mahmood

mallanhans

AVM Mohammad Athar Shams (Retd) Lt Gen Naveed Mukhtar (Retd) Director Chairman



CASH FLOW STATEMENT

FOR THE YEAR ENDED 31 DECEMBER 2022

ANNUAL	REPORT	2022

	2022	2021
	Rupees in tho	usand
Reconciliation to Profit and Loss Account		
Operating cash flows	458,603	259,669
Depreciation expense	(98,341)	(83,194)
Financial charges	(25,605)	(13,385)
Gain on disposal of fixed assets	2,160	2,563
Decrease in assets other than cash	149,144	553,765
Decrease in liabilities other than running finance	(441,115)	(681,954
Unrealized gain on investments - held for trading	91	19
Provision For Diminution In Value Of Investments	(34,970)	
Dividend income	19,250	16,979
Investment income	282,068	234,870
Profit on bank deposits	26,421	11,430
Income tax provision	(194,772)	(138,045
Gain on trading	1,521	534
Tax paid	142,065	149,313
Profit after taxation from General Insurance Operations	286,520	312,563
Profit from Window Takaful Operations - OPF	68,568	54,849
Profit after taxation	355,088	367,413

Definition of cash:

Cash comprises cash in hand, bank balances, stamp in hand and short term placements with banks which are readily convertible to cash in hand and which are used in the cash management function on a day-to-day basis.

	2022	2021
ash for the purpose of cash flow statement consists of:	Rupees in the	ousand
Cash and other equivalents		
Cash in hand	1,621	1,549
Stamp in hand	762	416
	2,383	1,965
Current and other accounts		
Current accounts	24,663	45,517
Deposit accounts	268,700	153,892
	293,363	199,409
Total	295,746	201,374

The annexed notes 1 to 47 form an integral part of these consolidated financial statements.

Chief Financial Officer President & Chief Executive Director

Abdul Waheed

Malik Riffat Mahmood

mallaishens

AVM Mohammad Athar Shams (Retd) Lt Gen Naveed Mukhtar (Retd)

Director

Chairman



CONSOLIDATED STATEMENT OF CHANGES IN EQUITY

FOR THE YEAR ENDED 31 DECEMBER 2022

ASKARI GENERAL INSURANCE CO. LTD -

	Share capital		F	Reserves		Total reserves	Total equity
	Issued, subscribed	Capital reserve		Revenue res	erve		
	and paid up	Share premium	General reserve	Available for sale investment revaluation reserve	Unappropriated profit		
				Rupees	in thousand		
Balance as at 01 January 2021	719,019	121,161	70,000	3,025	1,268,403	1,462,589	2,181,608
Total comprehensive income for the year				······································			
Profit for the period	-	-	-	-	367,413	367,413	367,413
Other comprehensive income for the year	-	-	-	(21,911)	(12,788)	(34,699)	(34,699)
Total comprehensive income for the year	-	-	-	(21,911)	354,625	332,714	332,714
Changes in owners' equity		***************************************	***************************************				
Cash dividend 2020: Rupees 2.75 per share	-	-	-	-	(197,730)	(197,730)	(197,730
Equity transaction costs	-	-	-	-	(55)	(55)	(55)
	-	-	-	-	(197,785)	(197,785)	(197,785)
Balance as at 31 December 2021	719,019	121,161	70,000	(18,887)	1,425,243	1,597,518	2,316,537
Balance as at 01 January 2022	719,019	121,161	70,000	(18,887)	1,425,243	1,597,518	2,316,537
Total comprehensive income for the period		······································	······································			······································	
Profit for the period	-	-	-	-	355,088	355,088	355,088
Other comprehensive loss for the period	-	-	-	(5,036)	2,020	(3,016)	(3,016)
Total comprehensive income for the year	-	-	-	(5,036)	357,108	352,072	352,072
Changes in owners' equity			<u></u>				
Cash dividend 2021: Rupees 2.75 per share	-	_	-	-	(197,730)	(197,730)	(197,730)
Equity transaction costs		-	-	-	(62)	(62)	(62)
	_		_	-	(197,792)	(197,792)	(197,792)
Balance as at 31 December 2022	719,019	121,161	70,000	(23,923)	1,584,559	1,751,797	2,470,816

The annexed notes 1 to 47 form an integral part of these consolidated financial statements.

Abdul Waheed

Malik Riffat Mahmood

Chief Financial Officer President & Chief Executive Director

AVM Mohammad Athar Shams (Retd) Lt Gen Naveed Mukhtar (Retd)

Director

Chairman



CONSOLIDATED FINANCIAL STATEMENTS

FOR THE YEAR ENDED 31 DECEMBER 2022

ANNUAL REPORT 2022

1 LEGAL STATUS AND NATURE OF BUSINESS

Askari general insurance company limited ("the Company") was incorporated under the Companies Ordinance, 1984 as a public limited company on 12 April 1995. The Company is engaged in non-life insurance business comprising of fire, marine, motor, health and miscellaneous. The Company commenced its commercial operations on 15 October 1995. Shares of the Company are quoted on Pakistan Stock Exchange Limited. The registered office and principal place of business of the Company is located at AWT Plaza, Rawalpindi. The Company has 20 branches in Pakistan. The Company is a subsidiary of Army Welfare Trust.

The Company was granted license to work as Window Takaful Operator (WTO) dated August 10, 2015 by the Securities and Exchange Commission of Pakistan (SECP) under Takaful Rules, 2012 to carry on Window Takaful Operations in Pakistan.

AskTech (Private) Limited was incorporated in Pakistan on December 17, 2018 as a private limited company under the Companies Act, 2017. AskTech (Private) Limited was acquired by Askari General Insurance Company Limited as a wholly owned subsidiary on February 01, 2019. The registered office and principal place of business of the subsidiary company is located at 1st Floor, Ferozsons Building, Harding Road, Saddar, Rawalpindi. The subsidiary specializes in establishing, developing, expanding, enhancing, managing and operating information technology services, GPS/GSM based tracking and systems.

For the purpose of these consolidated financial statements, the Company and its above referred wholly owned subsidiary AskTech (Pvt) Ltd is referred to as the Group.

2 BASIS OF PREPARATION AND STATEMENT OF COMPLIANCE

2.1 Statement of Compliance

These consolidated financial statements have been prepared in accordance with the accounting and reporting standards as applicable in Pakistan. The accounting and reporting standards as applicable in Pakistan for financial reporting consist of:

- International Financial Reporting Standards (IFRS) issued by the International Accounting Standard Board (IASB) as are notified under the Companies Act, 2017; and
- Provisions of and directives issued under the Companies Act, 2017, Insurance Ordinance, 2000, Insurance Rules, 2017, Insurance Accounting Regulations, 2017, Takaful Rules, 2012 and General Takaful Accounting Regulation, 2019.

In case requirements differ, the provisions or directives of the Companies Act, 2017, the Insurance Ordinance, 2000, the Insurance Rules, 2017, the Insurance Accounting Regulations, 2017 and the Takaful Rules, 2012 and General Takaful Accounting Regulation, 2019 shall prevail.

The Securities and Exchange Commission of Pakistan ("SECP") vide its S.R.O 89(1)/2017 dated 9 February, 2017 has prescribed format of the presentation of annual financial statements for general insurance companies. These financial statements have been prepared in accordance with the format prescribed by the SECP.

Total assets, total liabilities and profit / (loss) of the Window Takaful Operations of the Company referred to as the Operator's Fund has been presented in this consolidated financial statements in accordance with the requirements of Circular 25 of 2015 dated 9 July 2015.

A separate set of financial statements of Window Takaful Operations has been reported which is annexed to these consolidated financial statements as per the requirements of the SECP Takaful Rules, 2012.

2.2 Basis of measurement

These consolidated financial statements have been prepared on the historical cost convention except for certain financial instruments which are stated at their fair values and obligation under certain employee retirement benefit funds including staff compensated absences which are measured at their present values as determined under the provisions of IAS-19, "Employee Benefits".



CONSOLIDATED FINANCIAL STATEMENTS

FOR THE YEAR ENDED 31 DECEMBER 2022

ASKARI GENERAL INSURANCE CO. LTD

2.3 Basis of consolidation

Subsidiary is an entity over which the Company has the control and power to govern the financial and operating policies generally accompanying a shareholding of more than one half of the voting rights or otherwise has power to elect and appoint more than one half of its directors. Subsidiaries are fully consolidated from the date on which control is transferred to the Group and are de-consolidated from the date that control ceases.

The assets, liabilities, income and expenses of subsidiary company have been consolidated on a line by line basis and the carrying value of investments held by the parent company is eliminated against the subsidiary shareholders' equity in the consolidated financial statements.

Material intra-company balances and transactions have been eliminated for consolidation purposes.

2.4 Functional and presentation currency

These consolidated financial statements are presented in Pakistani Rupees, which is the Company's functional and presentation currency. Figures have been rounded off to the nearest rupees in thousand, unless otherwise stated.

2.5 Standards, interpretations and amendments to the accounting and reporting standards as applicable in Pakistan that are effective in the current year

The following amendments are effective for the year ended December 31, 2022. These amendments are either not relevant to the Group's operations or are not expected to have significant impact on the Group's financial statements other than certain additional disclosures.

period beginning on or after

Amendments to IAS 16 'Property, Plant and Equipment' - Proceeds before intended use

Amendments to IAS 37 'Provisions, Contingent Liabilities and Contingent Assets'
Onerous Contracts — cost of fulfilling a contract

Amendments to IFRS 3 'Business Combinations' - Reference to the conceptual framework

Annual Improvements to IFRS Standards 2018-2020 Cycle - related to IFRS 9

January 01, 2022

January 01, 2022

2.6 Standards, interpretations and amendments to the accounting and reporting standards as applicable in Pakistan that are not yet effective

The following amendments are effective for accounting periods, beginning on or after the date mentioned against each of them. These amendments are either not relevant to the Group's operations or are not expected to have significant impact on the Group's financial statements other than certain additional disclosures.

Effective from Accounting period beginning on or after

Effective from Accounting

Amendments to IAS 1 'Presentation of Financial Statements' - Disclosure of accounting policies January 01, 2023 Amendments to IAS 8 'Accounting Policies, Changes in Accounting Estimates and

Errors' - Definition of accounting estimates January 01, 2023

Amendments to IFRS 16 'Leases' - Clarification on how seller-lessee subsequently

measures sale and leaseback transactions

January 01, 2024

Amendments to 'IAS 12 Income Taxes' - deferred tax related to assets and liabilities arising from a single transaction.

Effective from Accounting period beginning on or after

Amendments to IAS 1 'Presentation of Financial Statements' - Classification of liabilities as current or non-current

January 01, 2024

January 01, 2023

Amendments to IFRS 10 and 28 - Sale or Contribution of Assets between an Investor and its Associate or Joint Venture

Deferred indefinitely



CONSOLIDATED FINANCIAL STATEMENTS

FOR THE YEAR ENDED 31 DECEMBER 2022

ANNUAL REPORT 2022

Other than the aforesaid amendments, IASB has also issued the following standards which have not been adopted locally by the Securities and Exchange Commission of Pakistan:

- IFRS 1 First Time Adoption of International Financial Reporting Standards
- IFRS 17 Insurance Contracts
- IFRS 9 Financial Instruments

'IFRS 9 'Financial Instruments' has become applicable, however as an insurance company, the management has opted temporary exemption from the application of IFRS 9 as allowed by International Accounting Standards Board (IASB) for entities whose activities are predominantly connected with insurance and percentage of their liablities connected with insurance relative to their total amount of liablities to be greater than 90%. Additional disclosures, as required by the IASB, for being eligible to apply the temporary exemption from the application of IFRS 9 are given below:

The tables below set out the fair values as at the end of reporting period and the amount of change in the fair value during that period for the following two groups of financial assets separately:

(a) Financial assets with contractual terms that give rise on specified dates to cash flows that are solely payments of principal and interest (SPPI) on the principal amount outstanding, excluding any financial asset that meets the definition of held for trading in IFRS 9, or that is managed and whose performance is evaluated on a fair value basis, and

(b) All other financial assets

	As at	December 3	31, 2022	
Fail the	SPPI test		Pass the SPPI	test
Fair Value	Change in unrealized gain / (loss) during the period	Carrying Value	Cost less Impairment	Change in unrealized gain / (loss) during the period

		period		poriod
			Rupees in thousa	
Financial assets				
Cash and Bank*	-	-	295,746	-
Investment in equity securities -available-for-				
sale	241,594	(70,528)	-	-
Investment in debt securities -				
available-for-sale*	=	=	235,025	- 2
Investment in debt securities - held to				
maturity	-	-	2,514,527	-
Loans and other receivables*	-	-	205,850	-
Total	241,594	(70,528)	3,251,148	- 2

^{*} The carrying amount of these financial assets measured applying IAS 39 are a reasonable approximation of their fair values.



CONSOLIDATED FINANCIAL STATEMENTS

FOR THE YEAR ENDED 31 DECEMBER 2022

ASKARI GENERAL INSURANCE CO. LTD

3 SUMMARY OF SIGNIFICANT ACCOUNTING POLICIES

The accounting policies as set out below have been applied consistently to all periods presented in these consolidated financial statements.

3.1 Property and Equipment

These are stated at cost less accumulated depreciation and impairment losses, if any, except for capital work in progress which is stated at cost less impairment losses, if any. Depreciation is charged on depreciable amount over the estimated useful life using straight line method. Depreciation is charged on monthly basis where full month depreciation is charged in the month of addition and no depreciation is charged in the month of disposal.

Subsequent costs are included in the asset's carrying amount or recognized as a separate asset, as appropriate, only when it is probable that future economic benefits associated with the items will flow to the Company and the cost of the item can be measured reliably. All other repair and maintenance costs are charged to the profit and loss account in the year in which they are incurred. The gain or loss on disposal or retirement of an asset represented by the difference between the sale proceeds and the carrying amount of the asset is recognized as an income or expense.

3.2 Intangible

Software development cost are only capitalized to the extent that future economic benefits are expected to flow to the entity. Intangible assets with finite useful lives are stated at cost less accumulated amortization and impairment losses, if any. Amortization is charged on the amortizable amount over the useful life of the asset by applying straight line method. Intangible assets with indefinite useful lives are stated at cost less impairment losses, if any.

3.3 Investment property

Investment Property is accounted for under cost model in accordance with approved International Accounting Standard (IAS) 40, "Investment Property" and S.R.O. 938 issued by the Securities and Exchange Commission of Pakistan.

Depreciation is charged on depreciable amount on straight line basis over its estimated useful life at the rate of 2.5% per annum.

Subsequent capital expenditures on existing properties and gains or losses on disposals are accounted for in the same manner as tangible fixed assets.

3.4 Insurance contracts

Insurance contracts are those contracts under which the Company as insurer has accepted insurance risk from the insurance contract holder (insured) by agreeing to compensate the insured if a specified uncertain future event (the insured event) adversely affects the insured. Once a contract has been classified as an insurance contract, it remains an insurance contract for the remainder of its tenure, even if the insurance risk reduces significantly during this period, unless all rights and obligations are extinguished or expired.

Insurance contracts are classified into following main categories, depending on the nature and duration of risk and whether or not the terms and conditions are fixed.

- Fire and property damage;
- Marine, aviation and transport;
- Motor;
- Health and accident; and
- Miscellaneous.

These contracts are normally one year insurance contracts except marine and miscellaneous classes. Normally all marine insurance contracts are of three months period. In miscellaneous class, some engineering insurance contracts are of more than one year period, whereas, normally travel insurance contracts and few bond insurance contracts in miscellaneous class expire within one month time.

CONSOLIDATED FINANCIAL STATEMENTS

FOR THE YEAR ENDED 31 DECEMBER 2022

ANNUAL REPORT 2022

These contracts are provided to all types of customers based on assessment of insurance risk by the Company. Normally personal insurance contracts e.g. vehicle, travel, personal accident, etc. are provided to individual customers, whereas, insurance contracts of fire and property, marine, aviation and transport, accident and health and other commercial line products are provided to commercial organizations.

Fire and property insurance contracts mainly compensate the Company's customers for damage suffered to their properties or for the value of property lost. Customers who undertake commercial activities on their premises could also receive compensation for the loss of earnings caused by the inability to use the insured properties in their business activities.

Marine insurance covers the loss or damage of vessels, cargo, terminals, and any transport or property by which cargo is transferred, acquired, or held between the points of origin and final destination.

Motor insurance provides protection against losses incurred as a result of theft, traffic accidents and against third party liability that could be incurred in an accident.

Health insurance includes coverage of in-patient-hospital, out-patient-department, medical and other related expenses of disease, sickness or accidental injury incurred during the period of insurance.

Liability insurance contracts protect the insured against the risk of causing harm to third parties as a result of their legitimate activities. Damages covered include both contractual and non-contractual events.

Other various types of insurance are classified in miscellaneous category which includes mainly engineering, terrorism, personal accident, worker compensation, travel, products of financial institutions, livestock and crop insurance etc.

The Company also accepts insurance risk pertaining to insurance contracts of other insurer as reinsurance inward. The insurance risk involved in these contracts is similar to the contracts undertaken by the Company as insurer.

Reinsurance contracts

Those insurance contracts that are issued by one insurer (the reinsurer) to compensate another insurer (the cedant) for losses on one or more contracts issued by the cedant are reinsurance contracts. The Company enters into reinsurance contracts with both foreign and local reinsurers.

3.5 Deferred Commission Expense

Commission expense incurred in obtaining and recording policies is deferred and recognized as an expense in accordance with the pattern of recognition of premium revenue.

3.6 Receivables and payables under insurance contracts

Receivable under insurance contracts are recognized when due, at the fair value of the consideration receivable less provision for doubtful debts, if any. If there is objective evidence that the receivable is impaired, the Company reduces the carrying amount of the receivable accordingly and that impairment loss is recognised in the profit and loss account.

3.7 Reinsurance contracts held

The Company enters into reinsurance contracts in the normal course of business in order to limit the potential for losses arising from certain exposures. Outward reinsurance premiums are accounted for in the same year as the related premiums for the direct or accepted reinsurance business being reinsured. Reinsurance premium is recognised as expense after taking into account the proportion of deferred premium expense which is calculated using pattern similar to calculation of premium income for the same policy. The deferred portion of premium expense is recognised as prepayment.

Reinsurance liabilities represent balances due to reinsurance companies. Amounts payable are estimated in the manner consistent with the related reinsurance contract. Reinsurance assets represent balances due from reinsurance companies. Amounts recoverable from reinsurance are estimated in a manner consistent with the provision for outstanding claims or settled claims associated with the reinsurance policies and are in accordance with the related reinsurance contracts.



CONSOLIDATED FINANCIAL STATEMENTS

FOR THE YEAR ENDED 31 DECEMBER 2022

ASKARI GENERAL INSURANCE CO. LTD

Reinsurance liabilities or assets are derecognized when the contractual rights are extinguished or expired.

The Company assesses its reinsurance assets for impairment on balance sheet date. If there is any objective evidence that the reinsurance asset is impaired, the Company reduces the carrying amount of the reinsurance asset to its recoverable amount and recognizes that impairment loss in the profit and loss account.

Pakistan Reinsurance Company Limited (PRCL) retrocession business is booked on the basis of PRCL statements pertaining to the previous years.

3.8 Revenue Recognition

3.8.1 Premiums

Premium written under all insurance policies is recognized as income over the period of insurance from the date of issuance of policy to its expiry, after taking into account the unearned portion of premiums. Amount is recorded as premium written at the time the policy is written. Where the pattern of incidence of risk varies over the year of the policy, premium is recognized as revenue in accordance with the pattern of the incidence of risk. The portion of premium written relating to the unexpired year of coverage is recognized as unearned premium by the Company. The unearned premium is calculated by applying 1/365 method as specified in the Insurance Accounting Regulations, 2017.

Premium income includes administrative surcharge that represents documentation charges recovered by the Company from policy holders in respect of policies issued. Administrative surcharge is recognised as premium income at the time of issuance of policy.

3.8.2 Income from Tracker related services

The Company provide consultancy services which include vehicle monitoring services to companies having PTA license to establish, maintain and operate Data Class Value Added services in Pakistan, Digital scanning and other IT related services. Income of consultancy fee is recognized on the basis of contract period.

Sales revenue is recognized on installation of the device in the vehicle, transfer of ownership and possession to the client. Minor accessories are charged to expense as and when purchased.

Rental revenue under a service agreement is recognized as income from the month of activation of monitoring to completion of the contract period. Income is recognized on monthly basis where full month income is charged in the month of activation of service and no income is recognized in the month of termination of services.

Annual Vehicle Monitoring fee under a service agreement is recognized as income from the month of activation of monitoring to completion of contract period. Income is recognized on monthly basis where full month income is charged in the month of activation of service and no income is recognized in the month of termination of services.

3.8.3 Commission

Commission expense incurred on issuance of policies is deferred and recognized as asset and is recognized in the profit and loss account as an expense in accordance with pattern of recognition of premium revenue. Commission and other forms of revenue (apart from recoveries) from reinsurers are deferred and recognized as liability and recognized in the profit and loss account as revenue in accordance with the pattern of recognition of the reinsurance premium. Profit / commission, if any, under the terms of reinsurance arrangements, is recognized when the Company's right to receive the same is established.

3.8.4 Investment income

Following are recognised as investment income;

- Income from held to maturity investments is recognized on a time proportion basis taking into account the effective yield on the investments. The difference between the redemption value and the purchase price of the held to maturity investments is amortized and taken to the profit and loss account over the term of the investment.

CONSOLIDATED FINANCIAL STATEMENTS

FOR THE YEAR ENDED 31 DECEMBER 2022

ANNUAL REPORT 2022

- Dividend income on securities held for trading and available for sale securities and is recognized when the Company's right to receive the dividend is established
- Gain / loss on sale of available-for-sale investments is recognized in profit and loss account in the year of sale

3.9 Claim expense including provision for outstanding claims including Incurred But Not Reported

The Company recognizes liability in respect of all claims incurred up to the balance sheet date which is measured at the undiscounted value of the expected future payments. The claims are considered to be incurred at the time of the incident giving rise to the claims except as otherwise expressly indicated in an insurance contract. The liability for claims include amounts relating to unpaid reported claims, claims incurred but not reported (IBNR) and expected claims settlement costs.

Provision for liability in respect of unpaid reported claims as at 31 December 2022 is made on the basis of individual case estimates by using Chain Ladder Method (Development technique) on the basis of recommendation by an independent actuary under the guidelines issued by Insurance Division of SECP vide its Circular 9 of 2016 dated March 09, 2016 for estimation of IBNR claims reserve, which were effective from 01 July 2016.

	IBNR	
Class of business	Gross	Net
	Rupees in thou	
Fire and property damage;	5,483	1,371
Marine, aviation and transport;	25,051	945
Motor;	63,799	63,154
- Accident and health; and	174,188	171,703
- Miscellaneous.	35,582	2,364
	304,103	239,537

3.10 Reinsurance recoveries against claims

Claims recoveries receivables from the reinsurers are recognized as an asset at the same time as the claims which give rise to the right of recovery are recognized as a liability and are measured at the amount expected to be received in accordance with respective reinsurance arrangements.

3.11 Premium deficiency reserve

The Company is required as per the Insurance Accounting Regulations, 2017, to maintain a provision in respect of premium deficiency for the class of business where the unearned premium reserve is not adequate to meet the expected future liability, after reinsurance from claims, and other supplementary expenses expected to be incurred after the reporting date in respect of the unexpired policies in that class of business at the reporting date. The movement in the premium deficiency reserve is recorded as an expense in the statement of comprehensive income.

The Company determines adequacy of liability of premium deficiency by carrying out analysis of its loss ratio of expired periods of the contracts. For this purpose average loss ratio of last three years inclusive of claim settlement cost but excluding major exceptional claims are taken into consideration to determine ultimate loss ratio to be applied on unearned premium. The liability of premium deficiency in relation to accident and health insurance is calculated in accordance with the advice of the actuary.

No provision has been made as the unearned premium reserve for each class of business as at the year end is adequate to meet the expected future liability after reinsurance from claims and other expenses, expected to be incurred after the reporting date in respect of policies in force at reporting date.



CONSOLIDATED FINANCIAL STATEMENTS

FOR THE YEAR ENDED 31 DECEMBER 2022

ASKARI GENERAL INSURANCE CO. LTD

3.12 Provision for unearned premium and prepaid reinsurance premium ceded

In accordance with the requirements of Insurance Rules, 2017, provision for unearned premium is calculated by applying 1/365 method. Unearned portion of premium is recognized as liability.

The deferred portion of reinsurance premium is recognised as reinsurance premium ceded using 1/365 method.

3.13 Creditors, accruals and provisions

Liabilities for creditors and other amounts payable are carried at cost which is the fair value of the consideration to be paid in the future for the services received, whether or not billed to the Company.

Provisions are recognised when the Company has a present legal or constructive obligation as a result of past events and it is probable that an outflow of resources embodying economic benefits will be required to settle the obligation and a reliable estimate of the amount can be made. Provisions are reviewed at each reporting date and adjusted to reflect the current best estimate.

3.14 Investments

3.14.1 Classification

The classification of financial assets is determined at initial recognition and depends on the purpose for which the financial assets were acquired. Currently, the financial assets of the Company are classified into the following categories:

a) In equity securities

Surplus / (deficit) arising on revaluation of quoted securities which are classified as available for sale investments is taken to a separate account which is shown in the statement of financial position as revaluation surplus. The surplus / (deficit) arising on these securities is taken to the profit and loss account when actually realised upon disposal or in case of impairment of securities. The unrealized surplus / (deficit) arising on revaluation of quoted securities which are classified as held for trading is taken to the profit and loss account. Provision for diminution in the values of securities is made after considering impairment, if any, in their value and is taken to profit and loss account. Impairment is booked when there is an objective evidence of significant or prolonged decline in the value of such securities. Unquoted investments are recorded at cost less accumulated impairment losses, if any.

b) In debt securities

These are investments with fixed or determinable payments and fixed maturities which the Company has the intention and ability to hold till maturity. Provision for impairment against debt securities is made in accordance with the requirements of the law. In case of unquoted equity securities, the breakup value of the security should be considered to determine impairment amount. Premium or discount on debt securities classified as available for sale and held to maturity is amortised using effective interest method and taken to the profit and loss account.

c) In term deposits

These are investments with fixed or determinable payments and fixed (short term) maturities which the Company has the intention and ability to hold till maturity.

Investments which are designated at fair value through profit or loss upon initial recognition.

3.14.2 Offsetting of financial assets and financial liabilities

Financial assets and liabilities are offset and the net amount presented in the balance sheet when, and only when, the Company has a legal right to offset the amounts and intends either to settle them on a net basis or to realise the asset and settle the liability simultaneously.



CONSOLIDATED FINANCIAL STATEMENTS

FOR THE YEAR ENDED 31 DECEMBER 2022

ANNUAL REPORT 2022

3.15 Taxation

Current

Provision of current tax is based on the taxable income for the year determined in accordance with the prevailing law for taxation of income. The charge for current tax is calculated using prevailing tax rates or tax rates expected to apply to the profit for the year, if enacted. The charge for current tax also include adjustments, where considered necessary, to provision for tax made in previous years arising from assessments finalized during the current year for such years.

Deferred taxation

Deferred tax is accounted for using the balance sheet liability method in respect of all temporary differences at the balance sheet date between the tax bases and carrying amounts of assets and liabilities for financial reporting purposes. Deferred tax liabilities are generally recognized for all taxable temporary differences and deferred tax assets are recognized to the extent that it is probable that taxable profits will be available against which the deductible temporary differences unused tax losses and tax credits can be utilized. Deferred tax assets and liabilities are measured at the tax rates that are expected to apply to the year when the asset is realized or the liability is settled, based on the tax rates (and tax laws) that have been enacted or substantively enacted at the balance sheet date. Deferred tax is charged or credited to the profit and loss account, except in the case of items credited or charged to other comprehensive income or equity in which case it is included in other comprehensive income or equity.

3.16 Employees' retirement benefits

a) Defined benefit plan

The Company operates a funded gratuity scheme covering all eligible employees completing the minimum qualifying year of service as specified by the scheme. The assets of the funded plan are held independently in a separate fund. Provision for gratuity is made to cover obligations under the scheme in accordance with the actuarial recommendations. The latest actuarial valuation was carried out as at 31 December 2022.

Actuarial valuation was carried out using the Projected Unit Credit Method based on the following significant assumptions:

Class of business	2022	2021
Discount rate		11.75% per annum
Expected return on plan assets	·	11.75% per annum
Expected rate of increase in salary		11.75% per annum
Average expected remaining working life time of the employee	8 years	9 years
Mortality rate	SLIC 2001 - 2005	SLIC 2001 - 2005
	•••••••••••••••••••••••••••••••••••••••	

The Company recognizes the actuarial gains or losses in other comprehensive income in the year in which they arise.

b) Defined contribution plan

The Company operates a recognized staff provident fund as a defined contribution plan for all eligible employees. Equal monthly contributions are made both by the Company and the employees to the fund at the rate of 8.33% of basic salary. The Company's contribution is charged to income during the year.

c) Compensated absences

Provisions for compensated absences is recognised annually to cover the obligation for compensated absences and charged to profit and loss account. The provision is determined using the projected unit credit method.



CONSOLIDATED FINANCIAL STATEMENTS

FOR THE YEAR ENDED 31 DECEMBER 2022

ASKARI GENERAL INSURANCE CO. LTD

The latest actuarial valuation was carried out as at 31 December 2022 based on the following significant assumptions:

Class of business	2022	2021
Discount rate	14.50% per annum	14.50% per annum
Expected rate of increase in salary	14.50% per annum	14.50% per annum
Average number of leaves accumulated per annum	5 days	5 days
Mortality rate	SLIC 2001 - 2005 with 1 year setback	SLIC 2001 - 2005 with 1 year setback

3.17 Management expenses

Management expenses have been allocated to various classes of business on equitable basis. Expenses not allocable to underwriting business are charged under other expenses.

3.18 Earnings per share

The Company presents basic and diluted earnings per share (EPS) data for its ordinary share. Basic EPS is calculated by dividing the profit or loss attributable to ordinary shareholders of the Company by the weighted average number of ordinary shares outstanding during the year.

3.19 Segment reporting

A business segment is a distinguishable component of the Company that is engaged in providing services that are subject to risks and returns that are different from those of other business segments. The Company accounts for segment reporting of operating results using the classes of business as specified under the Insurance Ordinance, 2000 and the Insurance Accounting Regulations, 2017. The reported operating segments are also consistent with the internal reporting provided to Strategy Committee and Board of Directors which are responsible for allocating resources and assessing performance of the operating segments. The performance of segments is evaluated on the basis of underwriting results of each segment. The Company has following business segments:

Fire insurance segment provides insurance cover against damages caused by fire, riot and strike, explosion, earthquake, atmospheric damage, flood, electric fluctuation and impact.

Marine insurance segment provides coverage against cargo risk, war risk and damages occurring in inland transit.

Motor insurance provides comprehensive vehicle coverage and indemnity against third party loss.

Accident and health provides inpatient and outpatient medical coverage.

Miscellaneous insurance provides cover against burglary, loss of cash in safe and cash in transit, personal accident, money, engineering losses and other coverage.

Investment and income taxes are managed on an overall basis and are therefore, not allocated to any segment. Assets, liabilities and capital expenditures that are directly attributable to segments have been assigned to them while the carrying amount of certain assets pertaining to two or more segments have been allocated to segments on a reasonable basis. Those assets and liabilities which cannot be allocated to a particular segment on a reasonable basis are reported as unallocated corporate assets and liabilities.



CONSOLIDATED FINANCIAL STATEMENTS

FOR THE YEAR ENDED 31 DECEMBER 2022

ANNUAL REPORT 2022

3.20 Foreign currency transactions

Transactions in foreign currencies are translated into reporting currency at the rates of exchange prevailing at the date of transactions. Monetary assets and liabilities denominated in foreign currencies are translated at the rate of exchange ruling at the balance sheet date. All exchange differences are routed through profit and loss account.

3.21 Finance income

Finance income comprises interest income on funds invested, dividend income, exchange gain and changes in the fair value of financial assets at fair value through profit or loss - held for trading. Income on bank deposits is accrued on a time proportion basis using effective rate of interest. Income on investments is recognized on time proportion basis taking into account the effective yield of such securities. Dividend income on equity investments is recognized when the right to receive the payment is established. Foreign currency gains and losses are reported on a net basis.

3.22 Impairment of assets

a) Non-derivative financial assets

All financial assets are assessed at each reporting date to determine whether there is objective evidence that it is impaired. A financial asset is impaired if there is objective evidence of impairment as a result of one or more events that occurred after the initial recognition of the asset, and that loss event(s) had an impact on the estimated future cash flows of that asset that can be estimated reliably.

Objective evidence that financial assets are impaired includes default or delinquency by a debtor, restructuring of an amount due to the Company on terms that the Company would not consider otherwise, indications that a debtor or issuer will enter bankruptcy, adverse changes in the payment status of borrowers or issuers and economic conditions that correlate with defaults or the disappearance of an active market for a security.

The Company considers evidence of impairment for financial assets measured at amortised cost at both a specific asset and collective level. All individually significant assets are assessed for specific impairment. Those found not to be specifically impaired are then collectively assessed for any impairment that has been incurred but not yet identified. Assets that are not individually significant are collectively assessed for impairment by grouping together assets with similar risk characteristics.

In assessing collective impairment, the Company uses historical trends of the probability of default, the timing of recoveries and the amount of loss incurred, adjusted for management's judgement as to whether current economic and credit conditions are such that the actual losses are likely to be greater or lesser than suggested by historical trends.

An impairment loss in respect of a financial asset measured at amortised cost is calculated as the difference between its carrying amount and the present value of the estimated future cash flows discounted at the asset's original effective interest rate. Losses are recognised in profit or loss and reflected in as allowance against financial asset measured at amortized cost. Interest on the impaired asset is recognized only to the extent it is considered recoverable. When an event occurring after the impairment was recognised causes the amount of impairment loss to decrease, the decrease in impairment loss is reversed through profit or loss.

b) Non-financial assets

The carrying amounts of the Company's non-financial assets are reviewed at each reporting date to determine whether there is any indication of impairment. If any such indication exists, then the asset's recoverable amount is estimated. An impairment loss is recognised if the carrying amount of an asset or cash-generating unit (CGU) exceeds its recoverable amount.

The recoverable amount of an asset or CGU is the greater of its value in use and its fair value less costs to sell. In assessing value in use, the estimated future cash flows are discounted to their present value using a pre-tax discount rate that reflects current market assessments of the time value of money and the risks specific to the asset or CGU. For impairment testing, assets are grouped together into the smallest group of assets that generates cash inflows from continuing use that are largely independent of the cash inflows of other assets or CGUs.



CONSOLIDATED FINANCIAL STATEMENTS

FOR THE YEAR ENDED 31 DECEMBER 2022

ASKARI GENERAL INSURANCE CO. LTD

Impairment losses are recognised in profit or loss.

An impairment loss is reversed only to the extent that the asset's carrying amount does not exceed the carrying amount that would have been determined, net of depreciation or amortisation, if no impairment loss had been recognised.

3.23 Right of use assets and lease liability

A contract is, or contains a lease if the contract conveys a right to control the use of an identified asset for a period of time in exchange for consideration. The Company mainly lease properties for its operations and recognizes a right-of use asset and lease liability at the lease commencement date. The right-of-use asset is initially measured at cost, and subsequently at cost less any accumulated depreciation and impairment losses, and adjusted for certain remeasurements of the lease liability. The right-of-use asset is depreciated using the straight line method from the commencement date to the earlier of end of the useful life of the right-of-use asset or end of lease term. The estimated useful lives of assets are determined on the same basis as that for owned assets. In addition, the right-of-use asset is periodically reduced by impairment losses, if any. The lease liability is initially measured at the present value of the lease payments that are not paid at the commencement date, discounted using the incremental borrowing rate of the Company. The lease liability is subsequently increased by the interest cost on the lease liability and decreased by lease payments made. It is remeasured when there is a change in future lease payments arising from a change in an index or rate, a change in assessment of whether extension option is reasonably certain to be exercised or a termination option is reasonably certain not to be exercised. The Company has elected not to recognise right-of-use assets and lease liabilities for short term and low value assets. The lease payments associated with these leases are recognised as an expense on a straight line basis over the lease term. The right-of-use assets are presented in the same line item as it presents underlying assets for the same nature it owns.

3.24 Dividend Distribution

Cash dividends declared, bonus shares issued and other reserves' appropriations are recognized in the year in which these announcements or appropriations are made.

3.25 Cash and cash equivalents

Cash and cash equivalents are carried in the statement of financial position at cost. For the purposes of cash flow statement, cash and cash equivalents comprise cash balances and call deposits with maturities of three months or less from the acquisition date that are subject to an insignificant risk of changes in their fair value, and are used by the Company in the management of its short-term commitments.

4 CRITICAL ACCOUNTING ESTIMATES AND JUDGEMENTS

The preparation of financial statements in conformity with the requirements of accounting and reporting standards as applicable to insurance companies in Pakistan requires management to make judgements/estimates and assumptions that affect the application of policies and reported amounts of assets and liabilities, income and expenses. These judgements/estimates and assumptions are based on historical experience, current trends and various other factors that are believed to be reasonable under the circumstances, the result of which form the basis of making the estimates about carrying values of assets and liabilities that are not readily apparent from other sources.

Actual results may differ from their estimates. The estimates and underlying assumptions are reviewed on an ongoing basis. Revision to accounting estimates are recognized in the year in which the estimate is revised if the revision affects only that year, or in the year of the revision and future years if the revision affects both current and future years.

In particular, the matters involving a higher degree of judgement or complexity, or areas where assumptions and estimates are significant to the financial statements are discussed below:

a) Income tax

In making the estimates for income taxes currently payable by the Company, the management takes into account current income tax laws and the decisions of appellate authorities on certain issues in the past. In making the provision for deferred taxes, estimates of the Company's future taxable profits are taken into account.



CONSOLIDATED FINANCIAL STATEMENTS

FOR THE YEAR ENDED 31 DECEMBER 2022

ANNUAL REPORT 2022

b) Fixed assets, depreciation and amortisation

In making estimates of the depreciation / amortisation method, the management uses depreciation / amortisation rate which reflects the pattern in which economic benefits are expected to be consumed by the Company. These rates are reviewed at each financial year end and if there is a change in the expected pattern of consumption of the future economic benefits embodied in the assets, the depreciation / amortisation rates would be changed to reflect the change in pattern. Further, the assets' residual values are reviewed and adjusted if appropriate, at each financial year end.

c) Outstanding claims including incurred but not reported (IBNR)

The liability for IBNR is computed through Chain Ladder Method (Development technique) in light of the guidelines issued by Insurance Division of SECP vide its Circular 9 of 2016 dated March 09, 2016 for estimation of IBNR claims reserve, the liability for IBNR for all classes of business is based on actuary recommendation. Any significant change in assumption used event may affect the management's judgement which could affect the provision made for IBNR. Reinsurance recoveries against outstanding claims and salvage recoveries are recognized as an asset and are measured at the amount expected to be received.

d) Premium deficiency reserves

The Company carries out an analysis of loss / combined ratios for the expired year, such ratio being calculated after taking into account the relevant IBNR provision for the determination of premium deficiency reserve for each class of business.

e) Defined benefit plan

Defined benefit plan is provided to eligible employees of the Company. Calculations in this respect require assumptions to be made of future outcomes, the principal ones being in respect of increase in remuneration, the expected long-term return on plan assets and the discount rate used to convert future cash flows to current values. Calculations are sensitive to changes in the underlying assumptions.

f) Impairment

The carrying amount of the Company's assets are reviewed at each balance sheet date to determine whether there is any indication of impairment loss. If any such indication exists, recoverable amount is estimated in order to determine the extent of impairment loss, if any. An impairment loss is recognised whenever the carrying amount of an asset exceeds its recoverable amount. Provisions for impairment are reviewed at each balance sheet date and adjusted to reflect the current best estimates.

g) Provision against premium due but unpaid & amount due from other insurers/reinsurers

The Company reviews its premium due but unpaid and amounts due from other insurers / reinsurers portfolio to assess their recoverability and provision required there-against. While assessing this requirement, various factors including the delinquency and financial position of the counter party are considered.

h) Classification of investments

In classifying investments as "fair value through profit and loss" the Company has determined securities which are acquired with the intention to trade by taking advantage of short term market / interest rate movements.

In classifying investments as "held-to-maturity" the Company has determined financial assets with fixed or determinable payments and fixed maturity. In making this judgement, the Company evaluates its intention and ability to hold such investments to maturity.

The investments which are not classified as fair value through profit and loss or held to maturity are classified as available for sale.



CONSOLIDATED FINANCIAL STATEMENTS

FOR THE YEAR ENDED 31 DECEMBER 2022

ASKARI GENERAL INSURANCE CO. LTD

i) Allocation of management expenses

Management expenses which are not specifically related to a class of business are allocated on all classes of business on equitable basis.

j) Provisions

A provision is recognized in the statement of financial position when the Company has a legal or constructive obligation as a result of past event and it is probable that outflow of resources embodying economic benefits will be required to settle the obligation and a reliable estimate can be made of the amount of obligation.

k) Fair value of investments

The fair value of held for trading and available for sale investments is determined by reference to their quoted closing repurchase price at the reporting date. Any change in the estimate might effect carrying amounts of investments held for trading with corresponding effect in profit and loss account. Fair value of held to maturity instruments is determined with reference to general interest rates prevailing in the market. Fair value of held to maturity investments is determined for disclosure purpose only.

l) Lease term

The Company applies judgement to determine the lease term for some lease contracts in which it is a lessee that includes renewal options. The assessment of whether the Company is reasonably certain to exercise such options impacts the lease term, which significantly affects the amount of lease liability and right of use assets recognised.

			2022	2021
		Note	Rupees in tho	ousand
5	PROPERTY AND EQUIPMENT			
	Capital work-in-progress	5.1	7,114	4,353
	Operating assets	5.2	409,940	414,617
			417,054	418,970
5.1	Movement in Capital work-in-progress is as	follows:		
	Opening balance		4,353	1,724
	Additions		-	9,914
	Transfers		2,761	(7,285)
	Closing balance		7,114	4,353



D AND FORMING PART OF THE

CONSOLIDATED FINANCIAL STATEMENTS

FOR THE YEAR ENDED 31 DECEMBER 2022

ANNUAL F

Note			2022	52				
ŏ	Cost			Depre	Depreciation		Written	Useful life
As at Additions / 1 January (Disposals)	Additions / Adjustments (Disposals)	s As at 31 December	As at 1 January	For the period	(Disposals) / Adjustments	(Disposals) / As at as at Adjustments 31 December 31 December	down value as at 31 December	(years)
146,412	1	146,412	10,988	3,660	1	14,648		40
28,719 (572)	_	28,147	23,205	2,924	(6,154)			5
Somputers and office equipment 78,534 (11,883	-	66,651	69,068	8,132	(25,151)	52,048	14,602	က
24,506	- (,	24,179	16,581	3,253	(610)	19,223	4,956	5
180,786 34,23	35 -	215,021	76,263		(22,131)		124,983	5
Right of use assets - Rental properties 1,245	- 45	189,863	62,512	27,427	3,268	93,207	96,657	2 to 20
98,681 15,677	22	114,358	83,524		(3,607)	90,476	23,883	က
37,462	- (0)	37,462	26,960	5,578	1	32,538	4,924	က
783,718 38,375		822 093	369.101	97.439	(54,385)	412,153	409,940	

	Useful life	(years)
	Written	down value as at 31 December
		þer
	eciation	
Rupees in thousand 2021 Dansariation Metten Heafullife	Depr	For the period
		As at 1 January
		As at As at 31 December 1 January
	Cost	Adjustments 3:
	ŏ	Additions / (Disposals)
		As at 1 January

Furniture and fixtures Computers and office equipment	5.2.1 142,002	3,810	1	146,412	7,367	3,621	1	10,988	135,424	40
jinge		179	1	28,719	20,760	2,964	(519)	23,205	5,514	Ŋ
		2,749	1	78,534	64,109	7,449	(2,490)	890'69	9,466	ന
Motor vehicles (Owned)	23,124	1,382		24,506	14,730	3,846	(1,996)	16,581	7,925	ಬ
Right of use assets - Motor vehicles	153,653	27,133	1	180,786	87,811	28,277	(39,826)	76,263	104,523	IJ
Right of use assets - Rental properties	220,478	(31,860)	1	188,618	81,570	23,213	(42,271)	62,512	126,106	2 to 20
Tracking devices		11,577	1	98,681	79,823	5,840	(2,138)	83,524	15,157	က
Leasehold improvements		8,719	1	37,462	20,735	6,225	1	26,960	10,501	ო
	760,030	23,689		783,718	376,905	81,435	(89,240)	369,101	414,617	

^{5.2.1} This represents the carrying value of one office located at 8th Floor of Askari Tower, Lahore. The total area of the office is 5,460 square feet.

Cost of fully depreciated assets that are still in use as at December 31, 2022 is Rs. 186,538 thousand (2021: Rs. 262,897 thousand) 5.2.2

CONSOLIDATED FINANCIAL STATEMENTS

FOR THE YEAR ENDED 31 DECEMBER 2022

ASKARI GENERAL INSURANCE CO. LTD

	Particulars of assets / buyers				Relationship		Cost	Accumulated depreciation	Book value	Sale proceeds	Gain on sale
								2	Rupees in thousand		
									2022		
	Vehicles sold to following in-service/ resigning employees as per Company's policy	es as per Company's	; policy								
	Muhammad Iqbal				Employee	oyee	1,930	1,930	1	1	1
	Umer Sohail Khaliq				Emp	Employee	1,141	1,141			
	Ali Siddiqui				Emp	Employee	1,141	1,141	1	1	
	Rasil Satwa				Empl	Employee	2,070	2,034	36	36	1
	Hammad Haider				Emp	Employee	1,066	1,066	1	1	1
	Sohail Kamran				Emp	Employee	1,088	1,088	1	1	1
	Imran Shahzad Tarrar				Emp	Employee	1,336	1,336		1	
	Zulfqar				Empl	Employee	1,153	1,153	1	1	
	Khurshid Shaheen				Emp	Employee	1,412	1,412	1	1	1
	Bushra Safdar				Emp	Employee	1,714	1,714	1	1	1
	Dr Shahzad				Emp	Employee	1,880	1,880		1	1
	Muhammad Kamran				Emp	Employee	1,412	1,412	1	1	1
	Nadeem Ahsan				Empl	Employee	1,412	1,412	1		
	Nadeem Iqbal				Empl	Employee	1,837	1,837	1	1	1
	Shahzad Ameer				Empl	Employee	1,575	1,575	1	1	
	Aggregate value of other items with individual book value not exceeding Rs. 50,000/	lue not exceeding Rs.	50,000/-								
	Motor vehicles (Owned)				Negotiation	ation	610	610		1,879	1,879
	Furniture and fixtures				Negotiation	ation	6,154	6,154		20	20
	Computers and office equipment				Negotiation	ation	25,084	24,989	95	356	261
	Right of use assets - Rental properties				Negotiation	ation	3,589	3,589	1	1	1
	Tracking devices				Negotiation	ation	1,376	1,376	1	1	1
	Total						58,980	58,849	131	2,291	2,160
	2021						45,145	44,508	637	3,200	2,563
ဖ	INTANGIBI E ASSETS		Ö	Cost			An	Amortization		Written down	Useful life
		As at 1 January	Additions / (Disposals)	Adjustments	As at 31 December	As at 1 January	For the period	od (Disposals) / Adjustments	/ As at s 31 December		(years)
						Rupees	Rupees in thousand				
	Computer software	5,579	10,200	1	15,779	5,348		650	- 5,998	8 9,781	2 to 10
	Antivirus	092			760	295		253	- 549	9 211	ဇ
	2022	6,339	10,200		16,539	5,643		903	- 6,547	7 9,992	
	Computer coffware	6 670			5.570	7 7 7 8		ca	A O O	0.00	c ct ct ct
	Antivinie	760			760	002,0 A2		253	01000 RQC		n 3 5 w
	7 III	007			000	706.3		200	L		0
	2021	0,000	1		0,00	55.5		000			



Details of disposal of fixed assets during the year

CONSOLIDATED FINANCIAL STATEMENTS

FOR THE YEAR ENDED 31 DECEMBER 2022

ANNUAL REPORT 2022

7	INVESTMENT PROPERTY		
	This represents the carrying amount of two offices in Islamaba	d Stock Exchange building, classified as inv	estment property
	based on the management's intention to hold the property for	earning rentals and / or capital appreciation	n.
		2022	2021
		Rupees in th	ousand
	Cost		
	Balance at beginning of the year	52,400	52,400
	Balance at end of the year	52,400	52,400
	Depreciation		
	Balance at beginning of the year	(14,519)	(13,209)
	Depreciation for the year	(1,310)	(1,310)
	Balance at end of the year	(15,829)	(14,519)
		36,571	37,881
	Useful life (years)	40	40

- 7.1 The market value of the investment property as on 31 December 2022 is Rs. 117.9 million (2021: Rs. 100.084 million) as per valuation carried out by an independent valuer. Useful life of the investment property is estimated to be 40 years.
- 7.2 The amount of depreciation has been allocated to management expenses.

			2022	2021
8	INVESTMENTS IN EQUITY SECURITIES	Note	Rupees in th	
	Fair value through profit and loss	8.1	100,397	673
	Available-for-sale	8.2	241,591	205,859
	Total equity securities		341,988	206,532

	Number of shares / units		2022		202	21	
	2022	2021	Cost	Carrying value	Cost	Carrying value	
					in thousand		
Fair value through profit or loss							
Mutual funds							
786 Smart Fund (Dawood Income Fund)	_	7,897	_	_	654	673	
AWT Financial Sector Fund	998,443	-	100,306	100,397	-	-	
	998,443	7,897	100,306	100,397	654	673	
	Fair value through profit or loss Mutual funds 786 Smart Fund (Dawood Income Fund)	Fair value through profit or loss Mutual funds 786 Smart Fund (Dawood Income Fund) -	Rumber of shares / units 2022 2021 Fair value through profit or loss Mutual funds 786 Smart Fund (Dawood Income Fund) - 7,897 AWT Financial Sector Fund 998,443 -	Number of shares / units 20 2022 2021 Cost Fair value through profit or loss Mutual funds - 7,897 - AWT Financial Sector Fund 998,443 - 100,306	Number of shares / units 2022 2022 2021 Cost value Carrying value Rupees in Fair value through profit or loss Mutual funds - 786 Smart Fund (Dawood Income Fund) - 7,897 - - AWT Financial Sector Fund 998,443 - 100,306 100,397	Number of shares / units 2022 2021 Cost Carrying value	

CONSOLIDATED FINANCIAL STATEMENTS

FOR THE YEAR ENDED 31 DECEMBER 2022

ASKARI GENERAL INSURANCE CO. LTD -

		2022			2021			
		Cost	Impairment / provision	Carrying value	Cost	Impairment / provision	Carrying value	
				Rupees in	thousand			
8.2	Available-for-sale							
	Listed shares	312,120	(34,972)	277,148	232,161	-	232,161	
	Mutual funds - AFS	_	-	-	2,939	-	2,939	
	Unrealized (deficit)/surplus on revaluation	_	-	(35,557)	-	=	(29,241)	
		312,120	(34,972)	241,591	235,100	=	205,859	

	2022			2021		
	Cost	Impairment / provision	Carrying value	Cost	Impairment / provision	Carrying value
			Rupees in	thousand		
Listed shares						
Askari Bank Limited	3,993	-	3,993	3,353	-	3,353
Avanceon Limited	-	-	-	2,547	-	2,547
Bank Al Habib Limited	-	-	-	4,789	-	4,789
Cnergyico PK Limited	-	-	-	732	-	732
Engro Corporation Limited	-	-	-	1,644	-	1,644
Fauji Cement Company Limited	1,571	-	1,571	846	-	846
Fauji Fertilizer Bin Qasim Limited	-	-	-	5,444	=	5,444
Fauji Fertilizer Company Limited	-	-	-	14,451	-	14,451
Faysal Bank Limited	676	-	676	-	-	-
GlaxoSmithKline Pakistan Limited	1,178	(476)	702	2,597	=	2,597
Habib Bank Limited	35,874	(15,481)	20,394	21,063	-	21,063
Honda Atlas Cars (Pakistan) Limited	7,662	(2,176)	5,487	4,674	-	4,674
International Industries Limited	3,314	-	3,314	893	=	893
International Steels Limited	3,768	-	3,768	1,722	-	1,722
Lucky Cement	9,429	-	9,429	4,353	-	4,353
MCB Bank Limited	129,021	-	129,021	58,923	=	58,923
National Refinery Limited	3,210	-	3,210	756	-	756
Nishat Mills Limited	2,796	-	2,796	6,160	-	6,160
Oil & Gas Development Company	24,313	-	24,313	15,905	-	15,905
Pak Elektron Limited	-	-	-	4,820	-	4,820
Pak Suzuki Motor Company Limited	18,036	(6,083)	11,953	15,465	-	15,465
Pakistan Petroleum Limited	19,850	-	19,850	11,476	=	11,476
Pakistan State Oil Company Limited	30,006	(9,560)	20,447	24,704	-	24,704



CONSOLIDATED FINANCIAL STATEMENTS

FOR THE YEAR ENDED 31 DECEMBER 2022

ANNUAL REPORT 2022

		2022			2021	
-	Cost	Impairment / provision	Carrying value	Cost	Impairment / provision	Carrying value
			Rupees in	thousand		
Sui Northern Gas Pipeline Limited	6,484	-	6,484	6,857	-	6,857
System Limited	-	-	-	5,423	-	5,423
The Searl Company Limited	2,741	(1,196)	1,545	1,418		1,418
United Bank Limited	8,198	-	8,198	11,148	=	11,148
	312,120	(34,972)	277,151	232,163	-	232,163
Unrealized surplus / (deficit) on revaluation			(35,557)			(29,709)
			241,594			202,454
Mutual funds						
Dawood Income Fund	_	-	_	2,939	-	2,939
	-	-	-	2,939	-	2,939
Unrealized surplus / (deficit) on revaluation			_	•		469
			_	-		3,408



CONSOLIDATED FINANCIAL STATEMENTS

FOR THE YEAR ENDED 31 DECEMBER 2022

ASKARI GENERAL INSURANCE CO. LTD -

	Number of shares / units	Face value per share / unit		Investee name			Carrying value			
	2022 2021					2	2022	2021		
		Rupees					Rupees in thou	sand		
	- 39,989	10	0 786 Smar	t Fund (Dawood	Income Fund)		-	2,939		
		Carrying value	e - before prov	ision			_	2,939		
		Provision for a	diminution in m	arket value		······································	-	-		
		Carrying value					-	2,939		
		Market value)				-	3,408		
9	INVESTMENTS IN DEBT SECURITIES									
				2022			2021			
			Cost	Impairment / provision	Carrying value	Cost	Impairment / provision	Carrying value		
		Note			Rupees in	thousand				
	HELD TO MATURITY									
	Government Securities									
	Pakistan Investment Bonds	9.1	2,172,187	-	2,172,187	2,174,760	-	2,174,760		
	Treasury Bills	9.2	342,340	-	342,340	122,007	-	122,007		
			2,514,527	-	2,514,527	2,296,767	-	2,296,767		
	AVAILABLE-FOR-SALE	•	•	•	***************************************	***************************************	•	•		
	Term Finance Certificates	9.3	160,000	-	160,000	160,000	-	160,000		
	Sukuks	9.4	75,025	-	75,025	100,025	-	100,025		
	Unrealized surplus on revalua	tion		•	293		•	1,807		
		•	235,025	-	235,318	260,025	-	261,832		
	LOANS AND RECEIVABLES	3		•		•				
	Certificates of Investments		11,128	(11,128)	-	11,128	(11,128)			
			2.760.680	(11,128)	2.749.845	2,567,920	(11,128)	2,558,599		

CONSOLIDATED FINANCIAL STATEMENTS

FOR THE YEAR ENDED 31 DECEMBER 2022

ANNUAL REPORT 2022

9.1	Pakistan Investment Bonds Face Value	Profit Rate %	Profit Payment	Type of Security	Maturity Date	2022	2021
		11010 70	Taymon			Rupees in	thousand
	50,000,000	8.75%	On Maturity	Pakistan Investment Bonds	12-Jul-28	40,973	39,927
	37,500,000	8.75%	On Maturity	Pakistan Investment Bonds	12-Jul-28	30,767	29,987
	25,000,000	9.00%	On Maturity	Pakistan Investment Bonds	19-Sep-22	-	24,365
	25,000,000	9.50%	On Maturity	Pakistan Investment Bonds	19-Sep-24	23,927	23,389
	25,000,000	8.00%	On Maturity	Pakistan Investment Bonds	10-Dec-30	22,336	22,123
	50,000,000	9.50%	On Maturity	Pakistan Investment Bonds	19-Sep-24	50,071	50,095
	150,000,000	9.50%	On Maturity	Pakistan Investment Bonds	19-Sep-24	149,789	149,643
	200,000,000	7.00%	On Maturity	Pakistan Investment Bonds	20-Aug-23	197,429	193,732
	120,000,000	7.50%	On Maturity	Pakistan Investment Bonds	15-Oct-25	113,481	111,522
	50,000,000	8.00%	On Maturity	Pakistan Investment Bonds	10-Dec-30	44,199	43,740
	200,000,000	7.00%	On Maturity	Pakistan Investment Bonds	20-Aug-23	198,148	195,491
	350,000,000	7.50%	On Maturity	Pakistan Investment Bonds	15-Oct-25	336,597	332,511
	175,000,000	7.50%	On Maturity	Pakistan Investment Bonds	15-Oct-25	168,217	166,150
	200,000,000	8.00%	On Maturity	Pakistan Investment Bonds	10-Dec-30	181,368	179,857
	100,000,000	8.00%	On Maturity	Pakistan Investment Bonds	10-Dec-30	90,584	89,821
	70,000,000	7.00%	On Maturity	Pakistan Investment Bonds	20-Aug-23	69,379	68,489
	140,000,000	7.50%	On Maturity	Pakistan Investment Bonds	15-Oct-25	134,418	132,719
	60,000,000	8.00%	On Maturity	Pakistan Investment Bonds	10-Dec-30	54,015	53,530
	240,000,000	9.50%	On Maturity	Pakistan Investment Bonds	19-Sep-24	241,755	242,602
	25,000,000	9.00%	On Maturity	Pakistan Investment Bonds	19-Sep-22	-	25,064
	30,000,000	7.50%	On Maturity	Pakistan Investment Bonds	29-Apr-27	24,734	
						2,172,187	2,174,760

^{9.1.1} These carry interest at effective rate of 8.49% to 13.49% per annum (2021: 8.56% to 13.60% per annum) and will mature by 10 December 2030 (2021: 10 December 2030). Market value of PIBs carried at amortised cost amounts to Rs. 2,310.7 million (2021: Rs.2,052.5 million).



CONSOLIDATED FINANCIAL STATEMENTS

FOR THE YEAR ENDED 31 DECEMBER 2022

ASKARI GENERAL INSURANCE CO. LTD

9.2	Treasury Bills						
	Face Value	Profit Rate %	Profit Payment	Type of Security	Maturity Date	2022	2021
						Rupees in t	housand
	125,000,000	10.66%	Maturity	Treasury Bills	10-Mar-22	-	122,007
	75,000,000	15.67%	Maturity	Treasury Bills	12-Jan-23	72,389	-
	175,000,000	15.70%	Maturity	Treasury Bills	26-Jan-23	168,898	-
	105,000,000		Maturity	Treasury Bills	9-Mar-23	101,053	-
						342,340	122,007

9.2.1 Treasury bills are placed as statutory deposit with State Bank of Pakistan in accordance with the requirements of clause (a) of sub section 2 of section 29 of Insurance Ordinance, 2000.

9.3 Term Finance Certificates

	Number of certificates		Credit Mark up Rate rating	Investee name	Value of Certificates	
2022	2022				2022	2021
					Rupees in	thousand
15,000	15,000	AA		Bank Al Habib	75,000	75,000
15,000	15,000	AA		Bank Alfalah	75,000	75,000
2,000	2,000		6-M KIBOR Plus 200 bps		10,000	10,000
					160,000	160,000

9.3.1 The term finance certificates have a maturity of ten years and are maturing on 05 January 2028 to 20 December 2028 (2020: 05 January 2028 to 20 December 2028)

9.4 Sukuks

			Investee name	umo.	
Number of ce		Mark up Rate	investee name	Value of Certificates	
2022	2021			2022	2021
 				Rupees in	thousand
 50	50	Based on Monthly Shariah Pool	Meezan Bank Limited	50,025	50,025
500	500	3-M KIBOR Plus 190 bps	The Hub Power Company Limited	25,000	50,000
		Cost of certificates		75,025	100,025
		Unrealised surplus on rev	valuation	293	1,807
		Carrying value		75,318	101,832



CONSOLIDATED FINANCIAL STATEMENTS

FOR THE YEAR ENDED 31 DECEMBER 2022

			2022	2021
		Note	Rupees in the	ousand
10	LOANS AND OTHER RECEIVABLES			
	Sundry receivables	10.1	143,977	108,716
	Advances to employees	10.2	347	365
	Staff house building finance	10.3	3,129	4,012
	Accrued investment income		57,831	48,387
			205,284	161,480
10.1	Sundry receivables			
	Security deposits		16,921	18,012
	Advances to suppliers - unsecured, considered good		3,373	1,836
	Receivable against sale of laptops		5,292	3,218
	Receivable against sale of vehicles		611	611
	Deposit against vehicles ljarah		28,406	17,752
	Health Claim recoverable		21,557	31,170
	Earnest money		49,028	18,345
	Other receivables - unsecured, considered good		18,789	17,772
			143,977	108,716
10.2	These represent short term interest free advances giver considered good. The maximum amount due from exerts. Nil) and outstanding balance at 31 December 2022	cutives at the end o	of any month during the year was Rs. Nil	
10.3	These represent housebuilding finance loans given to	employees in acc	ordance with terms of em	ployment. Interest is
	charged at the rate of 6 months KIBOR. These are secu	ured and considere	d good.	
			2022	2021
11	INSURANCE / REINSURANCE RECEIVABLES	Note	Rupees in the	ousand
	Due from insurance contract holders	11.1	1,336,412	1,279,055
	Less: provision for impairment of receivables from			
	insurance contract holders	11.2	(9,965)	(10,174
			1,326,447	1,268,881
	Due from other insurers / reinsurers	11.4	149,051	171,541
	Less: provision for impairment of receivables from			
	other insurers / reinsurers	11.5	(619)	(5,392)

1,474,879

1,435,030



CONSOLIDATED FINANCIAL STATEMENTS

FOR THE YEAR ENDED 31 DECEMBER 2022

ASKARI GENERAL INSURANCE CO. LTD

11.1 Due from insurance contract holders

This includes premium amounting to Rs. 2,712 thousand (2021: Rs. 2,611 thousand) and Rs. 81,628 thousand (2021: Rs. 78,077 thousand) receivable from the Parent and associated undertakings respectively, the movement of which is as follows:

		2022	2021	
		Rupees in thousand		
	Receivable from parent:			
	Balance at beginning of the year	2,611	1,639	
	Insurance premium written (including government levies,			
	administrative surcharge and policies stamps)	10,619	10,776	
	Premium received during the year	(10,519)	(9,804)	
	Balance at end of the year	2,711	2,611	
	Receivable from associated undertakings:			
	Balance at beginning of the year	78,077	69,079	
	Insurance premium written (including government levies,			
	administrative surcharge and policies stamps)	147,782	138,287	
	Premium received during the year	(144,232)	(129,289)	
	Balance at end of the year	81,627	78,077	
11.2	Provision for doubtful balances			
	Balance at beginning of the year	10,174	20,760	
	Provision made / (reversed) during the year	(209)	(10,586)	
	Balance at end of the year	9,965	10,174	

CONSOLIDATED FINANCIAL STATEMENTS

FOR THE YEAR ENDED 31 DECEMBER 2022

ANNUAL REPORT 2022

		2022	2021
		Rupees in tho	ousand
11.3	Age analysis of amounts receivable from related		
	parties:		
	Receivable from parent:		
	Up to 1 year	2,456	2,253
	1 to 2 years	228	242
	2 to 3 years	27	116
		2,711	2,611
	Receivable from associated undertakings:		
	Up to 1 year	79,314	74,453
	1 to 2 years	1,463	2,288
	2 to 3 years	850	1,336
		81,627	78,077
11.4	Due from other insurers / reinsurers		
	Considered good	148,432	171,541
	Considered doubtful	619	5,392
		149,051	176,934
	Provision for doubtful balances	(619)	(5,392)
		148,432	171,541
115	Provision for doubtful balances		
	Balance at beginning of the year	5,392	15,500
	Provision made during the year	(4,773)	(10,108)
	Balance at end of the year	619	5,392

CONSOLIDATED FINANCIAL STATEMENTS

FOR THE YEAR ENDED 31 DECEMBER 2022

ASKARI GENERAL INSURANCE CO. LTD

12 RETIREMENT BENEFIT OBLIGATIONS

The company operates an approved gratuity scheme for all employees. The eligible employees under the scheme are 327 (2021: 327). The latest actuarial valuation of gratuity scheme was carried out as at December 31, 2022 under the Projected Unit Credit Method as per the requirements of approved accounting standard - International Accounting Standard 19, the details of which are as follows:

			2022	2021
		Note	Rupees in tho	usand
12.1	Amount recognized in the balance sheet			
	Present value of defined benefit obligation	12.3	212,020	178,024
	Benefits due but not paid during the year		4,012	4,067
			216,032	182,091
	Fair value of plan assets	12.4	(185,357)	(141,982)
	Net liability at end of the year		30,675	40,109
12.2	Movement in liability recognized in balance shee	•t		
	Balance at beginning of the year		40,109	36,469
	Expense for the year		19,113	16,461
	Actuarial (gain) / loss recognized in other comprehen	nsive		
	income		(3,015)	18,011
			56,207	70,941
	Contributions to the fund during the year		(25,532)	(30,832)
	Balance at end of the year		30,675	40,109
12.3	Reconciliation of the present value of defined be	enefits obligation		
	Present value of obligations as at beginning of the ye	ear	178,024	142,393
	Current service cost		16,378	14,653
	Interest cost		20,597	13,883
	Benefits paid		(2,972)	(5,566)
	Benefits due but not paid		(2,507)	(1,822)
	Actuarial (gain) / loss		2,500	14,483
	Present value of obligations as at end of the year		212,020	178,024

CONSOLIDATED FINANCIAL STATEMENTS

FOR THE YEAR ENDED 31 DECEMBER 2022

ANNUAL REPORT 2022

		2022	2021
12.4	Movement in the fair value of plan assets	Rupees in tho	ousand
	Fair value of plan assets as at beginning of the year	141,982	108,435
	Interest income on plan assets	17,861	12,075
	Contribution to the fund	25,532	30,832
	Benefits paid	(5,533)	(5,832)
	Actuarial gain / (loss)	5,515	(3,528)
	Fair value of plan assets as at end of the year	185,357	141,982
12.5	Expense for the year		
	Current service cost	16,378	14,653
	Interest cost	20,596	13,883
	Interest income on plan assets	(17,861)	(12,075
	Expense for the year	19,113	16,461

12.6 The estimated charge to profit & loss account for the defined benefit plan for the year ending December 31, 2023 is Rs. 18,404 thousand and expected contribution for the year ending 31, 2023 is Rs 25,533 thousands.

12.7 Composition of fair value of plan assets

	2022		2021			
	Fair value	Fair value Percentage Fair value		Fair value Percentage Fair value Percentage		Percentage
	Rupees in thousand	%	Rupees in thousand	%		
Debt instruments	22,442	12%	67,799	48%		
Cash and bank balances	639	0%	20,962	15%		
Mutual funds	162,277	88%	53,221	37%		
Fair value of plan assets	185,358	100%	141,982	100%		



CONSOLIDATED FINANCIAL STATEMENTS

FOR THE YEAR ENDED 31 DECEMBER 2022

ASKARI GENERAL INSURANCE CO. LTD

12.8	Comparison of present value of defined obligation, fair value of plan assets and surplus / (deficit) of gratuity fund for the last four years:						
		2022	2021	2020	2019	2018	
			Rupees in thousa	sand			
	Present value of defined						
	benefit obligation	212,020	178,024	142,393	124,970	107,728	
	Fair value of plan assets	(185,357)	(141,982)	(108,435)	(89,814)	(80,303)	
	Deficit	26,663	36,042	33,958	35,156	27,425	
	Effect of remeasurement:						
	- Actuarial (gain) / loss on						
	experience adjustment						
	on obligation	2,500	14,483	1,488	(2,409)	2,502	
	- Actuarial (loss) / gain on						
	on plan assets	5,515	(3,528)	(2,046)	(9,262)	(8,511)	

12.9 Sensitivity Analysis

The calculation of the defined benefit obligation is sensitive to the assumption used. The following table summarizes the impact on the defined benefit obligation at the end of the reporting period as a result of a change in the respective assumptions by one percent.

	Increase / decrease in defined benefit obligation			
	2022		2021	
		Rupees ir	n thousand	
	1% increase	1% decrease	1% increase	1% decrease
Discount rate	195,693	230,689	163,571	195,140
Future salary growth	230,719	195,374	195,164	163,230

The above sensitivity analysis is based on a change in an assumption while holding all other assumptions constant. In practice, this is unlikely to occur, and changes in some of the assumptions may be correlated. When calculating the sensitivity of the defined benefit obligation to significant actuarial assumptions the same method (present value of the defined benefit obligation calculated with the projected unit credit method at the end of the reporting period) has been applied as when calculating the defined benefit obligation recognized within the statement of financial position.



CONSOLIDATED FINANCIAL STATEMENTS

FOR THE YEAR ENDED 31 DECEMBER 2022

REPORT	

			2022	2021
2.10	Significant Actuarial Assumption		per ann	um
	The following significant assumptions have been used for va	luation of this scheme:		
	a) Expected rate of increase in salary level		14.50%	11.759
	b) Discount rate		14.50%	11.759
12.11	Risks			
	These defined benefit plans expose the Company to actuari	al risks, such as longevity	risk, currency risk, in	terest rate risk
	final salary risk, asset volatility, withdrawal and market (invest	ment) risk.		
			2022	2021
		Note	Rupees in th	nousand
13	STAFF COMPENSATED ABSENCES	13.1	44,185	38,63
13	STAFF COMPENSATED ABSENCES The company provides leave encashment plan to all employ			
13		rees. The eligible employee	es under the scheme	e are 327 (202
13	The company provides leave encashment plan to all employ	rees. The eligible employed as carried out as at Dece	es under the scheme mber 31, 2022 und	e are 327 (202 er the Projected
13	The company provides leave encashment plan to all employ : 327). The latest actuarial valuation of leave encashment w	rees. The eligible employed as carried out as at Dece	es under the scheme mber 31, 2022 und	e are 327 (202 er the Projecte
13.1	The company provides leave encashment plan to all employ : 327). The latest actuarial valuation of leave encashment w. Unit Credit Method as per the requirements of approved ac	rees. The eligible employed as carried out as at Dece	es under the scheme mber 31, 2022 und	e are 327 (202 er the Projecte
	The company provides leave encashment plan to all employ : 327). The latest actuarial valuation of leave encashment w Unit Credit Method as per the requirements of approved ac details of which are as follows:	rees. The eligible employed as carried out as at Dece	es under the scheme mber 31, 2022 und	e are 327 (202 er the Projecte Standard 19, th
	The company provides leave encashment plan to all employ : 327). The latest actuarial valuation of leave encashment w Unit Credit Method as per the requirements of approved ac details of which are as follows: Movement in liability	rees. The eligible employed as carried out as at Dece	es under the scheme mber 31, 2022 und ational Accounting S	e are 327 (202 er the Projecte Standard 19, th
	The company provides leave encashment plan to all employ : 327). The latest actuarial valuation of leave encashment w. Unit Credit Method as per the requirements of approved ac details of which are as follows: Movement in liability Balance at beginning of the year	rees. The eligible employer ras carried out as at Dece counting standard - Intern	es under the scheme mber 31, 2022 und ational Accounting S 38,633	e are 327 (202 er the Projecte Standard 19, th
	The company provides leave encashment plan to all employ : 327). The latest actuarial valuation of leave encashment with Unit Credit Method as per the requirements of approved actuals of which are as follows: Movement in liability Balance at beginning of the year Charge for the year	rees. The eligible employer ras carried out as at Dece counting standard - Intern	es under the scheme mber 31, 2022 und ational Accounting S 38,633 7,526	34,32 (3,260
	The company provides leave encashment plan to all employ : 327). The latest actuarial valuation of leave encashment with Unit Credit Method as per the requirements of approved actuals of which are as follows: Movement in liability Balance at beginning of the year Charge for the year Benefits paid	rees. The eligible employer ras carried out as at Dece counting standard - Intern	ational Accounting S 38,633 7,526 (1,974)	34,32 33,260
13.1	The company provides leave encashment plan to all employ : 327). The latest actuarial valuation of leave encashment w. Unit Credit Method as per the requirements of approved ac details of which are as follows: Movement in liability Balance at beginning of the year Charge for the year Benefits paid Balance at end of the year	rees. The eligible employer ras carried out as at Dece counting standard - Intern	ational Accounting S 38,633 7,526 (1,974)	34,32: (3,260 38,63
13.1	The company provides leave encashment plan to all employ : 327). The latest actuarial valuation of leave encashment w. Unit Credit Method as per the requirements of approved ac details of which are as follows: Movement in liability Balance at beginning of the year Charge for the year Benefits paid Balance at end of the year Charge for the year	rees. The eligible employer ras carried out as at Dece counting standard - Intern	38,633 7,526 (1,974) 44,185	34,32 (3,260 38,63
13.1	The company provides leave encashment plan to all employ : 327). The latest actuarial valuation of leave encashment w. Unit Credit Method as per the requirements of approved ac details of which are as follows: Movement in liability Balance at beginning of the year Charge for the year Benefits paid Balance at end of the year Charge for the year Charge for the year Charge for the year	rees. The eligible employer ras carried out as at Dece counting standard - Intern	38,633 7,526 (1,974) 44,185	e are 327 (202 er the Projected



CONSOLIDATED FINANCIAL STATEMENTS

FOR THE YEAR ENDED 31 DECEMBER 2022

ASKARI GENERAL INSURANCE CO. LTD -

		2022	2021
14	DEFERRED TAXATION	Rupees in tho	ousand
	Deferred tax debits arising in respect of:		
	- Provision for impairment in loans and receivables investments	3,672	3,227
	- Effect of remeasurement of staff retirement benefit plans	5,253	6,248
	- Unrealized losses on AFS investments	11,637	7,956
	- Provision against premium due but unpaid	3,288	2,950
	- Provision against amounts due from other insurers / reinsurers	204	1,564
	- Provision for diminution in value of AFS investments	11,540	-
	- Others	730	-
		36,324	21,945
15.1	Movement in deferred tax balances is as follows:		
	As at January 01	21,945	13,748
	Recognized in profit & loss account:		
	- Provision for impairment in loans and receivables investments	445	-
	- Provision against premium due but unpaid	338	(3,070)
	- Provision against amounts due from other insurers / reinsurers	(1,360)	(2,931)
	- Provision for diminution in value of AFS investments	11,540	
	- Others	730	-
	Recognized in OCI:		
	- Effect of remeasurement of staff retirement benefit plans	(995)	5,223
	- Unrealized losses on AFS investments	3,681	8,975
		3,33.	2,3.3
	As at December 31	36,324	21,945
15	PREPAYMENTS		
	Prepaid reinsurance premium ceded	665,084	559,058
	Prepaid rent	2,624	75
	Others	5,252	3,674
		672,960	562,807
16	CASH AND BANK		
	Cash & cash equivalents:		
	Cash in hand	1,621	1,549
	Policy & Revenue stamps, Bond papers	762	416
		2,383	1,965
	Cash at bank		
	Current accounts	24,663	45,517
	Deposit accounts - local currency	268,700	153,892
		293,363	199,409



CONSOLIDATED FINANCIAL STATEMENTS

FOR THE YEAR ENDED 31 DECEMBER 2022

ANNUAL REPORT 2022

16.2 During the year, the Company has obtained running finance facility of Rs. 300,000 thousand from Bank Al Habib Limited at 3 months average KIBOR + 0.4%, prevailing on the date of disbursement. Tenor of the facility is one year. 110% Lein is marked over market value of Pakistan Investment Bonds as security procured through Bank Al Habib's account maintained at Pak Oman Investment Bank.

17	SHARE CAPITA	NL			2022	2021
17.1	Authorized Cap	oital			Rupees ir	n thousand
	2022	2021				
	Number	of shares				•••••
	100,000,000	100,000,000	Ordinary shares of Rs. 10 ea	ch	1,000,000	1,000,000
17.2	Issued, subsci	ribed and paid-u	ıp share capital			
	2022	2021			2022	2021
	Number	of shares			Rupe	es in thousand
			Ordinary shares of Rs. 10 ea	ch issued as:		
	24,358,699	24,358,699	- fully paid cash shares		243,587	243,587
	47,543,196	47,543,196	- fully paid bonus shares		475,432	475,432
	71,901,895	71,901,895			719,019	719,019
17.3			rectors hold 42,600,734 (2021 vely at the year end.		· 	
				202	·····	2021
18			N	ote	Rupees in thousar	nd
10	RESERVES					
	Capital reserve					
	Share premium)				
	•••••				121,161	121,161
	Revenue reserv	res			121,161	121,161
	Revenue reserv General reserv				(23,923)	(18,887)
	····· •····	/es			1	
	General reserv	/es			(23,923)	(18,887)
	General reserv	/es			(23,923) (23,923)	(18,887)
19	General reserv	reserve			(23,923) (23,923) 46,077	(18,887) (18,887) 51,113
19	General reserv AFS Revaluatio	res on reserve	- rental properties		(23,923) (23,923) 46,077	(18,887) (18,887) 51,113
19	General reserv AFS Revaluation LEASE LIABILIT Lease liability - riv	res on reserve	······································		(23,923) (23,923) 46,077 167,238	(18,887) (18,887) 51,113 172,274



CONSOLIDATED FINANCIAL STATEMENTS

FOR THE YEAR ENDED 31 DECEMBER 2022

ASKARI GENERAL INSURANCE CO. LTD

			2022			2021	
		Minimum lease payments	Financial charges for future periods	Present value of minimum lease payments	Minimum lease payments	Financial charges for future periods	Present value of minimum lease payments
				Rupees in t	housand		
	Not later than one year	80,398	23,824	56,785	74,989	14,932	60,057
	Later than one year and not later than five years	141,624	30,832	110,792	156,989	33,778	123,211
	Later than five years	52,688	20,510	32,177	57,639	27,801	29,838
		274,710	75,166	199,754	289,617	76,511	213,106
19.2	Interest rate used in calculati properties.	on of lease liabilit	y is 6-months	KIBOR +.7% for v	ehicles and 1-ye	ear KIBOR + 1	1% for rental
					2022		2021
				Note	Rupee	s in thousan	d
20	INSURANCE / REINSURA	NCE PAYABLES					
	Amount due to other insurers	3			604,42	1	429,064
	Amount due to foreign reinsu	ırers			429,68	8	404,415
					1,034,10	9	833,479
21	OTHER CREDITORS AND	ACCRUALS					
	Agents' commission payable)			78,76	2	61,256
	Tax deducted at source				5,28	2	5,185
	Federal excise duty / federal	insurance fee			76,72	7	46,116
	Accrued expenses				11,62	3	9,166
	Fund received against lease	d vehicle		21.1	22,58	3	20,029
	Fund received against vehicl	e ljarah		21.1	13,55	0	7,733
	Unearned rental income			•	2,37	6	5,749
	Others			•	58,88	3	47,654
					269,78	6	202,887
21.1	Funds received from execu	ıtives					
	Fund received against lease	d vehicle			9,58	9	6,330
	Fund received against vehicl				5,47	_	197

6,527

15,061

CONSOLIDATED FINANCIAL STATEMENTS

FOR THE YEAR ENDED 31 DECEMBER 2022

ANNUAL REPORT 2022

22 CONTINGENCIES AND COMMITMENTS

22.1 Contingencies

- 22.1.1 The Inland Revenue authority framed an order under section 161/205 of the Ordinance creating a tax demand of Rs. 4.25 million for alleged non-withholding of tax on various heads of account for the Tax Year 2015. The Company filed an appeal before the Commissioner Inland Revenue (Appeals) [the "CIR(A)"] against the impugned order. The CIR(A) confirmed the order. Subsequently, being aggrieved with the order, the Company filed second appeal before the Appellate Tribunal Inland Revenue [ATIR], which is subjudice till date.
- 22.1.2 Tax assessments for Assessment Years 1996-1997 to 1999-2000 were finalized by the tax authorities mainly by curtailing management expenses and thereby raising demands aggregating to Rs. 6.6 million. On appeals filed by the Company, these assessments were set aside by the ATIR. The Department has filed reference applications to the High Court on question of admissibility of management expenses for the Assessment Years 1996-1997 to 1999-2000.
- 22.1.3 The Inland Revenue Tax authorities issued an order raised a demand of Rs. 1.39 million on account of inadmissible claim of input tax credit, short payment of Federal Excise Duty for the tax period 2017. The Company being aggrieved with decision filed an appeal before Commissioner Inland Revenue (Appeals) who uphold the decision. Subsequently the Company filed an appeal before Appellate Tribunal Inland Revenue which is pending disposal to date.
- 22.1.4 The Inland Revenue Tax authorities issued an order raised a demand of Rs. 1.39 million on account of inadmissible claim of input tax credit, short payment of Federal Excise Duty for the tax period 2017. The Company being aggrieved with decision filed an appeal before Commissioner Inland Revenue (Appeals) who uphold the decision. Subsequently the Company filed an appeal before Appellate Tribunal Inland Revenue which is pending disposal to date.
- 22.1.5 Taxation officer of Sindh Revenue Board (SRB) framed the Order-in-Original No 285 of 2022 dated 11 February 2022 raising a tax demand of Rs 288.13 million on account of non-payment of Sindh sales tax on reinsurace premiums and commission from reinsurer for the period January 2014 to December 2015. The management believes that the nature of demand is not appropriate as per applicable rules/laws/regulations and would result in double taxation and has filed an appeal before the CIR(A).
- 22.1.6 Taxation officer of SRB issued show cause notice No 818082 dated 28 January 2022 alleging the Company for under declaration of insurance premiums and short payment of sindh sales tax for tax periods January 2014 through December 2015. The Company has obtained stay from High Court of Sindh against the notice.
- 22.1.7 The Inland Revenue Tax autorities issued an Order-in-Origianl No 04/2020 dated 31 december 2020 raising a demand of Rs 1.39 million on account of inadmissible claim input tax credit and short payment of Federal Excise Duty for the tax period 2017. The Company preferred an appeal before the CIR(A) who deleted the tax demand to the extent of Rs 9,277 and upheld the remaining impugned tax demand through Order-in-Appeal No 06 dated 12 July 2021. Being aggrieved with the Appellate Order of CIR(A), the Company has filed an appeal before the ATIR which is pending disposal. The Company has deposited total 15% of the impugned tax demand to avail stay order against the recovery of the impugned tax demand.

Others

22.1.8 Certain claims have been filed against the Company. The management, based on the opinion of its legal counsels, believes that the above mentioned matters are most likely to be decided in favour of the Company at superior appellate forums and no charge is required to be recognised and carried in the financial statements. Management on the basis of nature and facts of the claims believes that expected outcome of these cases will be favorable and adverse financial impact, if any, on these financial statements is not likely to be material.

22.2 Commitments

22.2.1 The Company's commitment under ljarah arrangement with Meezan Bank Limited is Rs. 67.04 million (2021: Rs 37.6 million). The contracts have a term of five years.

	2022	2021
	Rupees in the	ousand
Future Minimum Ijarah (lease) payments are as under:		
Not later than one year	17,431	9,139
Later than one year and not later than five years	50,567	28,469
	67,998	37,608



CONSOLIDATED FINANCIAL STATEMENTS

FOR THE YEAR ENDED 31 DECEMBER 2022

ASKARI GENERAL INSURANCE CO. LTD -

22.2.2	The Company's commitment under rental agreements with lease term	2022	2021
	NL.L. d.	Rupees in tho	
	Not later than one year	2,624	2,385
	Rental payments recognized in the expense during the year	10,544	10,072
		2022	2021
		Rupees in tho	ousand
23	NET INSURANCE PREMIUM		
	Written gross premium	4,041,255	3,606,497
	Add: Unearned premium reserve opening	1,719,511	1,493,846
	Less: Unearned premium reserve closing	1,823,622	1,719,511
	Premium earned	3,937,144	3,380,832
	Less: Reinsurance premium ceded	1,616,229	1,323,827
	Add: Prepaid reinsurance premium opening	559,058	443,281
	Less: Prepaid reinsurance premium closing	665,084	559,058
	Reinsurance expense	1,510,203	1,208,050
		2,426,941	2,172,782
24	NET INSURANCE CLAIMS		
	Claims paid	1,889,692	1,887,268
	Add: Outstanding claims including IBNR closing	763,291	639,160
	Less: Outstanding claims including IBNR opening	639,160	735,247
	Claims expense	2,013,823	1,791,181
	Less: Reinsurance and other recoveries received	400,386	549,746
	Add: Reinsurance and other recoveries in		
	respect of outstanding claims closing	310,712	245,466
	Less: Reinsurance and other recoveries in		
	respect of outstanding claims opening	245,465	381,046
	Reinsurance and other recoveries revenue	465,633	414,166
		1,548,190	1,377,015

24.1 Claim Development

The Company maintains adequate reserves in respect of its insurance business in order to protect against adverse future claims experience and developments. The uncertainties about the amount and timing of claim payments are normally resolved within one year. The following table shows the development of the claims over a period of time. All amounts are presented in gross numbers before reinsurance.



CONSOLIDATED FINANCIAL STATEMENTS

FOR THE YEAR ENDED 31 DECEMBER 2022

ANNUAL	

	Accident Year	2017 & prior	2018	2019	2020	2021	2022	Total
					Rupees in t	housand		
	At the end of accident year	8,920	18,534	25,764	29,786	1,735,753	2,058,520	
	One year later	10,502	22,302	29,863	688,815	549,750	-	
	Two years later	28,172	25,718	55,773	40,409	-	-	
	Three years later	34,363	10,835	39,460	-	-	-	
	Four years later	21,321	3,318	-	-	-	-	
	Five year later	10,665	-	-	-	-	-	
	Current estimate of cumulative claims	10,665	3,318	39,460	40,409	549,750	2,058,520	2,702,122
	Less: Cumulative payments to date	-	(1,763)	(18,767)	(24,726)	(492,698)	(1,400,877)	(1,938,831
	Liability recognized in statement of financial							700.00
	position	10,665	1,555	20,693	15,683	57,052	657,643	763,29
24.2	position The provision for IBNR on the basis of ac		· · · · · · · · · · · · · · · · · · ·	· · · · · · · · · · · · · · · · · · ·	· · · · · · · · · · · · · · · · · · ·	· · · · · · · · · · · · · · · · · · ·	· · · · · · · · · · · · · · · · · · ·	<u> </u>
24.2		ctuarial valu	· · · · · · · · · · · · · · · · · · ·	· · · · · · · · · · · · · · · · · · ·	· · · · · · · · · · · · · · · · · · ·	· · · · · · · · · · · · · · · · · · ·	· · · · · · · · · · · · · · · · · · ·	<u> </u>
24.2	The provision for IBNR on the basis of ac	ctuarial valu	· · · · · · · · · · · · · · · · · · ·	· · · · · · · · · · · · · · · · · · ·	· · · · · · · · · · · · · · · · · · ·	31, 2022 am	ounted to Rs.	304,102
	The provision for IBNR on the basis of ac	otuarial valuada).	ation carrie	· · · · · · · · · · · · · · · · · · ·	· · · · · · · · · · · · · · · · · · ·	31, 2022 am	ounted to Rs.	2021
	The provision for IBNR on the basis of action thousands (2021: Rs 239,937 thousand	otuarial valuada).	ation carrie	· · · · · · · · · · · · · · · · · · ·	· · · · · · · · · · · · · · · · · · ·	31, 2022 am	ounted to Rs.	304,102 2021
	The provision for IBNR on the basis of acthousands (2021: Rs 239,937 thousand	otuarial valuadas).	ation carrie	· · · · · · · · · · · · · · · · · · ·	· · · · · · · · · · · · · · · · · · ·	31, 2022 am 2	ounted to Rs. 022 Rupees in tho	304,102 2021 usand
24.2	The provision for IBNR on the basis of acthousands (2021: Rs 239,937 thousand NET COMMISSION AND OTHER ACQUE Commission paid or payable	ctuarial valuads). UISITION C	ation carrie	· · · · · · · · · · · · · · · · · · ·	· · · · · · · · · · · · · · · · · · ·	2 2 2	ounted to Rs. 022 Rupees in tho 64,794	2021 usand 238,930
	The provision for IBNR on the basis of acthousands (2021: Rs 239,937 thousand NET COMMISSION AND OTHER ACQUE Commission paid or payable Add: Deferred commission expense op	ctuarial valuads). UISITION C	ation carrie	· · · · · · · · · · · · · · · · · · ·	· · · · · · · · · · · · · · · · · · ·	2 2 2 1	ounted to Rs. 022 Rupees in tho 64,794 02,363	2021 usand 238,930 118,575
	The provision for IBNR on the basis of acthousands (2021: Rs 239,937 thousand NET COMMISSION AND OTHER ACQUE Commission paid or payable Add: Deferred commission expense op Less: Deferred commission expense cla	ctuarial valuads). UISITION Comments ening psing	ation carrie	· · · · · · · · · · · · · · · · · · ·	· · · · · · · · · · · · · · · · · · ·	2 2 1 1	022 Rupees in tho 64,794 02,363 08,258	2021 usand 238,930 118,575 102,363
	The provision for IBNR on the basis of acthousands (2021: Rs 239,937 thousand NET COMMISSION AND OTHER ACQUE Commission paid or payable Add: Deferred commission expense op Less: Deferred commission expense cla	ctuarial valuades). UISITION Comments ening posing	ation carrie	· · · · · · · · · · · · · · · · · · ·	· · · · · · · · · · · · · · · · · · ·	2 2 1 1	ounted to Rs. 022 Rupees in tho 64,794 02,363 08,258 58,899 337,403	2021 usand 238,930 118,575 102,363 255,142 314,365
	The provision for IBNR on the basis of acthousands (2021: Rs 239,937 thousand NET COMMISSION AND OTHER ACQUE Commission paid or payable Add: Deferred commission expense op Less: Deferred commission expense cla Net commission Less: Commission received or recovera	ening psing able sion openin	ation carrie	· · · · · · · · · · · · · · · · · · ·	· · · · · · · · · · · · · · · · · · ·	2 2 1 1 2	ounted to Rs. 022 Rupees in tho 64,794 02,363 08,258 58,899	2021 usand 238,930 118,575 102,363 255,142
	The provision for IBNR on the basis of acthousands (2021: Rs 239,937 thousand NET COMMISSION AND OTHER ACQUE Commission paid or payable Add: Deferred commission expense op Less: Deferred commission expense classical Net commission Less: Commission received or recoverated the commission of the commission of the commission received or recoverated the commission received the commission re	ening psing able sion openin	ation carrie	· · · · · · · · · · · · · · · · · · ·	· · · · · · · · · · · · · · · · · · ·	2 2 1 1 2	ounted to Rs. 022 Rupees in tho 64,794 02,363 08,258 58,899 337,403	2021 usand 238,930 118,575 102,363 255,142 314,365 86,896



CONSOLIDATED FINANCIAL STATEMENTS

FOR THE YEAR ENDED 31 DECEMBER 2022

ASKARI GENERAL INSURANCE CO. LTD

			2022	2021
26	MANAGEMENT EXPENSES	Note	Rupees in tho	usand
•••••	Employees benefit cost	26.1	539,940	496,918
	Rent		10,544	10,072
	Communication		8,414	6,643
	Tracker devices		5,455	3,585
	Monitoring of trackers		6,790	-
	Printing and stationery		11,768	7,699
	Traveling and entertainment		6,863	5,062
	Depreciation and amortization		93,679	83,083
	Repair and maintenance		13,605	9,324
	Utilities		21,579	14,425
	Advertisement		1,393	1,961
	Legal and professional charges		8,929	8,311
	Bank charges		1,840	1,768
	Provision against premium due but unpaid		(4,982)	(10,586)
	Vehicle Ijarah rentals		17,047	8,709
	Miscellaneous		9,239	24,219
			752,103	671,193
26.1	Employees benefit cost			
	Salaries, allowance and other benefits		502,507	459,890
	Charges for post employment benefits	26.2	37,433	37,028
			539,940	496,918

26.2 This includes charges for defined benefit plans, staff compensated absences and defined contribution plans amounting to Rs. 19.11 million (2021: Rs. 16.46 million), Rs. 7.52 million (2021: Rs. 7.57 million) and Rs. 14.51 million (2021: Rs. 12.99 million) respectively.

CONSOLIDATED FINANCIAL STATEMENTS

FOR THE YEAR ENDED 31 DECEMBER 2022

ANNUAL REPORT 2022

			2022	2021
27	INVESTMENT INCOME Not	е	Rupees in tho	usand
	Dividend income on investments			
	Dividend income on securities held for trading		528	34
	Dividend income on available for sale investments		18,722	16,945
			19,250	16,979
	Income from debt securities			
	Return on government securities		246,415	200,714
	Return on other fixed income securities		36,985	25,721
			283,400	226,435
	Net realised gains on investments			
	Gain on trading of held for trading investments		1,521	534
	(Loss) / Gain on sale of available-for-sale investments		(1,184)	8,568
			337	9,102
	Unrealized profit on re-measurement of investments held for tradir	ng	91	19
	Provision for diminution in available-for-sale investments		(34,970)	-
	Reversal for diminution in value of Certificate of Investments		-	
	Investment related expenses		(148)	(133)
	Total investment income		267,960	252,402
28	RENTAL INCOME			
	Rental income		6,013	5,009
	Less: expenses of investment property		(22)	(25)
			5,991	4,984
29	OTHER INCOME			
	Profit on bank deposits		25,862	11,528
	Vehicle monitoring and other services			20,651
	Gain on sale of fixed assets		2,160	2,563
	Mark-up on staff house building finance		477	199
	Funds amortized against leased vehicles		7,692	4,826
	Others		17,609	1,255
			53,800	41,022



CONSOLIDATED FINANCIAL STATEMENTS

FOR THE YEAR ENDED 31 DECEMBER 2022

ASKARI GENERAL INSURANCE CO. LTD

		2022	2021
30	OTHER EXPENSES	Rupees in the	ousand
	Subscription	7,026	6,023
	Auditors' remuneration	2,287	2,015
		9,313	8,038
30.1	Auditors' remuneration		
	Audit fee	1,287	1,015
	Half yearly review	450	450
	Special purpose review	250	450
	Code of Corporate Governance	100	100
	Other certifications	200	-
		2,287	2,015
31	FINANCE COSTS		
	Interest on lease liabilities	24,964	13,385
	Interest on running finance	641	-
		25,605	13,385
32	WINDOW TAKAFUL OPERATIONS - OPF		
	Wakala fee	170,125	158,419
	Management expenses	(87,437)	(79,446)
	Commission expenses	(49,248)	(44,348)
	Modarib's share of PTF investment income	9,797	5,384
	Investment income	19,784	12,875
	Other income - net	5,547	1,965
	Profit from Window Takaful Operations - OPF	68,568	54,849



CONSOLIDATED FINANCIAL STATEMENTS

FOR THE YEAR ENDED 31 DECEMBER 2022

ANNUAL REPORT 2022

			2022		2021
33	INCOMETAX EXPENSE		Rupe	ees in thousand	d
	For the year				
	Current		206,4	165	131,509
	Deferred		(11,6	93)	5,883
	Prior year				
	Current			-	653
			194,7	772	138,045
33.1	Relationship between tax expense and accounting profit				
		2022	2021	2022	2021
		Effective tax	rate - %	Rupees in	thousand
	Profit for the year before taxation			549,860	505,458
	Tax at the applicable rate	29.00%	29.00%	159,459	146,583
	Effect of items that are not considered				
	in determining taxable income - net	-0.86%	-1.82%	(4,725)	(9,191)
	Effect of tax rate change	4.00%	=	21,994	=
	Effect of prior year adjustment	3.28%	0.13%	18,044	653
		35.42%	27.31%	194,772	138,045
33.2	Taxation charged to other comprehensive income				
	Deferred tax income / (expense)			(1,232)	(14,173)
				2022	2021
34	EARNINGS PER SHARE				
	Profit after tax (Rupees in thousand)			355,088	367,413
	Weighted average number of shares			71,902	71,902
	Earnings (after tax) per share - (Rupees)			4.94	5.11



CONSOLIDATED FINANCIAL STATEMENTS

FOR THE YEAR ENDED 31 DECEMBER 2022

ASKARI GENERAL INSURANCE CO. LTD

35 COMPENSATION OF DIRECTORS AND EXECUTIVES

35.1 The aggregate amounts charged in these unconsolidated financial statements for remuneration, including all benefits, to the Chief Executive, Directors and Executives of the Company are as follows:

		2022			2021	
	Chief Executive	Directors	Executives	Chief Executive	Directors	Executives
		•	Rupees in t	housand	•	
Fees	-	1,560	-	=	1,565	-
Managerial remuneration	20,578	-	43,666	16,226	-	23,906
Leave encashment	949	-	1,213	859	-	775
Bonus	8,113	-	15,890	7,055	-	8,700
Charge to defined benefit plan	1,744	-	3,695	1,430	-	2,004
Rent and house maintenance	8,396	-	18,518	7,302	-	10,607
Utilities	1,866	-	4,115	1,623	-	2,357
Conveyance	935	-	10,019	1,317	-	9,883
Provident fund	1,554	-	2,955	1,352	-	1,574
Others	2,495	-	13,437	36	-	2,435
	46,630	1,560	113,508	37,200	1,565	62,241
No of person(s)	2	12	26	2	12	14

35.2 The Chief Executive and Executives are also provided with Company maintained cars.



CONSOLIDATED FINANCIAL STATEMENTS

FOR THE YEAR ENDED 31 DECEMBER 2022

ANNUAL REPORT 2022

36 RELATED PARTY TRANSACTIONS

The Company is a subsidiary of Army Welfare Trust ("the parent company") therefore all subsidiaries and associated undertakings of the parent company are related parties of the Company. Other related parties comprise of directors, key management personnel, entities with common directorships and entities over which the directors are able to exercise influence. Balances with related parties are shown in the note 12.1 and the remuneration of chief executive, executives and directors is disclosed in note 36 to the unconsolidated financial statements. Transactions with related parties other than those disclosed elsewhere in these financial statements are as follows:

	2022	2021
Transactions with the parent company:	Rupees in tho	ousand
Insurance premium written (including government levies		
administrative surcharge and policies stamps)	10,619	10,776
Premium received during the period	10,519	9,804
nsurance claims paid	2,842	1,113
Rent paid	29,782	27,593
Dividend Paid	106,502	88,929
Transactions with associated undertakings:		
Army Welfare Sugar Mills		
nsurance premium written (including government levies		
administrative surcharge and policies stamps)	12,402	9,003
Premium received during the period	12,454	7,890
Insurance claims paid	672	108
Askari Aviation (Private) Limited		
Insurance premium written (including government levies		
administrative surcharge and policies stamps)	2,593	2,830
Premium received during the period	3,241	2,455
Insurance claims paid	917	380



CONSOLIDATED FINANCIAL STATEMENTS

FOR THE YEAR ENDED 31 DECEMBER 2022

ΔSKARI	GENERAL	INSUE	ANCE	\bigcirc	LTD
AOIVAI II	GLINLINAL	. 11 1001 1	AI VUL	$\cup \cup$.	

	2022	2021
Askari Development and Holdings (Private) Limited	Rupees in the	ousand
Insurance premium written (including government levies		
administrative surcharge and policies stamps)	7,320	8,298
Premium received during the period	7,760	8,176
Insurance claims paid	249	209
Askari Enterprises (Private) Limited		
Insurance premium written (including government levies		
administrative surcharge and policies stamps)	240	33:
Premium received during the period	336	28
Insurance claims paid	50	19
Askari CNG and Fuels		
Insurance premium written (including government levies		
administrative surcharge and policies stamps)	4,878	2,49
Premium received during the period	7,507	3,37
Insurance claims paid	369	1,14
Askari Guards (Private) Limited		
Insurance premium written (including government levies		
administrative surcharge and policies stamps)	60,880	67,90
Premium received during the period	61,811	56,29
Insurance claims paid	15,993	2,78
Askari Lagoon Faisalabad		
Insurance premium written (including government levies		
administrative surcharge and policies stamps)	67	6
Premium received during the period	203	
Insurance claims paid	_	5



CONSOLIDATED FINANCIAL STATEMENTS

FOR THE YEAR ENDED 31 DECEMBER 2022

ANNUAL REPORT 2022

	2022	2021
Askari Shoe Project	Rupees in the	ousand
Insurance premium written (including government levies		
administrative surcharge and policies stamps)	2,403	1,641
Premium received during the period	2,390	1,594
Insurance claims paid	1,046	570
Askari Tours and Travels		
Insurance premium written (including government levies		
administrative surcharge and policies stamps)	1,095	431
Premium received during the period	224	145
Insurance claims paid	30	7
Askari Woolen Mills		
Insurance premium written (including government levies		
administrative surcharge and policies stamps)	1,264	714
Premium received during the period	1,346	770
Insurance claims paid	180	261
AWT Plaza Project		
Insurance premium written (including government levies		
administrative surcharge and policies stamps)	223	223
Premium received during the period	-	-
Insurance claims paid	240	203
Army Welfare Trust CEO (Army Projects) Office		
Insurance premium written (including government levies		
administrative surcharge and policies stamps)	-	(4)
Premium received during the period	-	(4)
Insurance claims paid	-	-



CONSOLIDATED FINANCIAL STATEMENTS

FOR THE YEAR ENDED 31 DECEMBER 2022

ASKARI GENERAL INSURANCE CO. LTD

	2022	2021
Blue Lagoon	Rupees in th	ousand
Insurance premium written (including government levies		
administrative surcharge and policies stamps)	505	263
Premium received during the period	664	-
Insurance claims paid	-	60
Fauji Security Services (Private) Limited		
Insurance premium written (including government levies		
administrative surcharge and policies stamps)	25,149	19,067
Premium received during the period	22,686	21,913
Insurance claims paid	1,129	1,208
MAL Pakistan Limited		
Insurance premium written (including government levies		
administrative surcharge and policies stamps)	15,003	12,122
Premium received during the period	12,648	13,262
Insurance claims paid	5,017	4,564
Petrosel Lubricants (Private) Limited		
Insurance premium written (including government levies		
administrative surcharge and policies stamps)	(149)	-
Premium received during the period	-	-
Insurance claims paid	-	-
Army Welfare Housing Scheme		
Insurance premium written (including government levies		
administrative surcharge and policies stamps)	566	418
Premium received during the period	523	418
Insurance claims paid	24	24



CONSOLIDATED FINANCIAL STATEMENTS

FOR THE YEAR ENDED 31 DECEMBER 2022

ANNUAL REPORT 2022

	2022	2021
Army Welfare Real Estate Division	Rupees in the	ousand
Insurance premium written (including government levies		
administrative surcharge and policies stamps)	2,210	1,363
Premium received during the period	2,058	1,208
Insurance claims paid	599	763
Askari Apparel		
Insurance premium written (including government levies		
administrative surcharge and policies stamps)	(206)	-
Premium received during the period	-	-
Insurance claims paid	-	
AWT Investments Limited		
Insurance premium written (including government levies		
administrative surcharge and policies stamps)	2,878	2,750
Premium received during the period	2,313	2,758
Insurance claims paid	1,809	680
Services Travels		
Insurance premium written (including government levies		
administrative surcharge and policies stamps)	92	124
Premium received during the period	92	124
Insurance claims paid	17	
Askari Life Assurance		
Insurance premium written (including government levies		
administrative surcharge and policies stamps)	1,640	2,84
Premium received during the period	4,101	2,783
Insurance claims paid	3,691	1,455



CONSOLIDATED FINANCIAL STATEMENTS

FOR THE YEAR ENDED 31 DECEMBER 2022

ASKARI GENERAL INSURANCE CO. LTD

	2022	2021
Askari Seeds	Rupees in tho	ousand
Insurance premium written (including government levies		
administrative surcharge and policies stamps)	1,360	1,38
Premium received during the period	1,400	1,27
Insurance claims paid	366	60
Medask		
Insurance premium written (including government levies		
administrative surcharge and policies stamps)	5,225	4,01
Premium received during the period	435	4,56
Insurance claims paid	1,498	1,01
Jolidays (Private Limited)		
Insurance premium written (including government levies		
administrative surcharge and policies stamps)	144	4,01
Premium received during the period	40	4,56
Insurance claims paid	73	1,01
Transactions with other related parties		
Contributions to Employees Provident Fund Trust	47,432	41,94



CONSOLIDATED FINANCIAL STATEMENTS

FOR THE YEAR ENDED 31 DECEMBER 2022

ANNUAL REPORT 2022

					2022					
	Held-for- trading	Available-for- sale	Held-to- maturity	Loans and receivables	Other financial liabilities	Total	Level 1	Level 2	Level 3	Total
				Œ	Rupees in thousand	sand				
Financial assets measured at fair value										
Investment at fair value through profit or loss	100,397		1		1	100,397	100,397	1	1	100,397
Investment at Available-for-sale		266,883		1		266,883	266,883	1	25,293	292,176
Investment at fair value through profit and loss - WTO	155,471	1	1	1	1	155,471	155,471	1	1	155,471
Investment at available for sale - WTO	,	22,008	1	ı	1	22,008	17,008	1	5,000	22,008
Financial assets not measured at fair value										
Investments										
- Government securities	1		2,514,527	1		2,514,527	1	1	2,276,061	2,276,061
- Fixed term deposits		210,025				210,025	1	1	1	
Loans to employees	1	1	1	347		347	1	1	1	
Accrued investment income*	1	1	1	57,831	1	57,831	1	1	1	
Staff house building finance	1	1		3,129	1	3,129	1	1	1	
Sundry receivables*	1			143,977		143,977	1	1	1	
Amounts due from insurance contract holders*	1			1,326,447	1	1,326,447			1	
Amounts due from other insurers / reinsurers*	1			148,432	1	148,432		1	1	
Reinsurance recoveries against outstanding claims*	I			310,712	1	310,712			1	
Salvage recoveries accrued*	I	1		3,339	1	3,339			1	
Cash and bank deposits*	1			295,746		295,746	1	1	1	
Total assets of Window Takaful Operations - OPF	1			161,395		161,395	1	1	1	
Financial liabilities not measured at fair value										
Provision for outstanding claims (including IBNR)*	1	1		1	(763,291)	(763,291)	1	1	1	
Lease liabilities	1	1		1	(199,754)	(199,754)	1	1	1	
Amounts due to other insurers / reinsurers*	1	1		1	(1,034,109)	(1,034,109)	1	1	1	
Unclaimed dividend*	1			1	(9,708)	(9,708)		1	1	
Accrued expenses*	1			1	(11,623)	(11,623)		1	1	
Other creditors and accruals*	I	1	1	1	(258,163)	(258,163)	1	1	1	
Deposits and other payables*	I	1		1	(59,061)	(59,061)	I	1	1	
Total liabilities of Window Takaful Operations - OPF	1	1		1	(38,258)	(38,258)	1	1	1	



FAIR VALUE OF FINANCIAL INSTRUMENTS

D AND FORMING PART OF TH

CONSOLIDATED FINANCIAL STATEMENTS

FOR THE YEAR ENDED 31 DECEMBER 2022

2021

Einancial accede macaurad et fair valua					liabilities					
Einonojal accepts modeling at fair value					Rupees in thousand	thousand				
Investment at fair value through profit and loss	673	1	1	1	1	673	673	1	1	673
Investment at fair value through other comprehensive income	1	467,693				467,693	205,861	261,832	1	467,693
Investment at fair value through profit and loss - WTO	1	1	1	1	1		1	1	1	1
Investment at available for sale - WTO		1	1							1
Financial assets not measured at fair value			-							
Investments	7									
- Government securities	T.	1	2,296,767	1		2,296,767	1		1	1
- Fixed term deposits	1	210,025	1	1	1	210,025	1	1	1	1
Loans to employees	1	1	1	365		365		,	1	1
Accrued investment income*	1	1	1	48,387		48,387			1	1
Staff house building finance	1			4,012		4,012				1
Sundry receivables*	1	1	1	108,715	1	108,715	1	,	1	1
Amounts due from insurance contract holders*	1	1	1	1,268,881		1,268,881			1	1
Amounts due from other insurers / reinsurers*	1	1		166,149	1	166,149	1	1	1	1
Reinsurance recoveries against outstanding claims*	1	1	1	245,466		245,466	1	1	1	1
Salvage recoveries accrued*	1			3,769		3,769				
Cash and bank deposits*	1	1	1	201,374		201,374			1	1
Total assets of Window Takaful Operations - OPF	1	5,000	1	120,843	1	125,843	1	1	,	1
Financial liabilities not measured at fair value										
Provision for outstanding claims (including IBNR)*	1	1			(639,160)	(639,160)	1	1	1	1
Lease liabilities	1	1	,	1	(213,106)	(213,106)	1	1	1	1
Amounts due to other insurers / reinsurers*	1	1	1	1	(833,479)	(833,479)	1	,		1
Unclaimed dividend*	,				(10,971)	(10,971)		,		1
Accrued expenses*	1	1	1	1	(9,166)	(9,166)	1	1		1
Other creditors and accruals*					(193,721)	(193,721)				
Deposits and other payables*	1	1	1	1	(43,137)	(43,137)			1	1
Total liabilities of Window Takaful Operations -OPF	1	1	1	1	(33,718)	(33,718)		1		1
	673	682,718	2,296,767	2,167,961	(1,976,458)	3,171,661	206,534	261,832		468,366

The Company has not disclosed the fair value of these items because their carrying amounts are a reasonable approximation of fair value.

Fair value is the price that would be received to sell an asset or paid to transfer a liability in an orderly transaction between market participants at the measurement date. The Company measures fair values using the following fair value hierarchy that reflects the significance of the inputs used in making the measurements:

Level 1: Fair value measurements using quoted prices (unadjusted) in active markets for identical assets or liabilities

Level 2: Fair value measurements using inputs other than quoted prices included within Level 1 that are observable for the asset or liability, either directly (i.e. as prices) or indrectly (i.e. derived from prices). Level 3: Fair value measurements using inputs for the asset or liability that are not based on observable market data (i.e. unobservable inputs).

CONSOLIDATED FINANCIAL STATEMENTS

FOR THE YEAR ENDED 31 DECEMBER 2022

ANNUA

	Fire and property damage	ty damage	Mall E, aviato	Manne, aviation and transport	M	Motor	Accident and health	id nealth	Miscellarieous	enna	เอเล	
	2022	2021	2022	2021	2022	2021	2022	2021	2022	2021	2022	2021
						Rupees in thousand	usand					
Pemium recavable (inclusive of Federal Excise Duty, Federal Insurance Fee and Administrative surcharge)	804,706	611,741	356,741	260,250	1,256,430	1,135,995	1,050,631	1,080,796	997,901	877,421	4,466,408	3,966,202
Less: Federal Excise Duty	108,075	77,588	39,841	28,950	170,937	154,533			52,694	52,306	371,548	313,377
Federal Insurance Fee	6,920	4,990	2,993	2,205	10,809	9,775	10,316	10,656	9,384	8,117	40,422	35,743
Stamp Duty	352	210	11,808	9,335	785	848	7	O	233	184	13,184	10,582
Gross written premium (inclusive of administrative surcharge)	689,359	528,963	302,099	219,760	1,073,899	970,838	1,040,308	1,070,135	935,590	816,814	4,041,255	3,606,500
Gross premium	689,554	523,595	294,490	211,591	1,035,183	938,891	1,036,420	1,065,451	925,329	804,965	3,980,976	3,544,494
Administrative surcharge	6,222	5,811	9,378	8,401	38,668	32,016	982	086	7,588	7,690	62,842	54,907
Facultative inward premium	4,372	5,981	1	130	1				850	3,506	5,223	9,617
Service charges	(10,790)	(6,434)	(1,769)	(362)	48	(89)	2,803	3,694	1,822	652	(7,886)	(2,519)
hsurance premium earned	603,609	495,231	267,356	195,825	1,037,289	917,955	1,111,116	1,053,784	917,774	718,036	3,937,144	3,380,831
Insurance premium ceded to reinsurers	(549,258)	(449,989)	(184,159)	(128,463)	(41,800)	(39,882)	(35,116)	(146,261)	(698,869)	(443,455)	(1,510,203)	(1,208,050)
Net insurance premium	54,351	45,242	83,197	67,363	995,489	878,073	1,076,000	907,523	217,905	274,581	2,426,942	2,172,781
Commission hoome	119,221	121,095	60,252	49,591	4,285	6,088	5,619	23,347	131,333	104,072	320,710	304,193
Net underwriting income	173,572	166,337	143,449	116,954	999,774	884,161	1,081,619	930,870	349,238	378,653	2,747,652	2,476,975
hsurance claims	(182,373)	(182,974)	(91,509)	(669,96)	(493,866)	(419,766)	(967,841)	(994,026)	(278,233)	(97,716)	(2,013,823)	(1,791,181)
Insurance claims recovered from reinsueres	160,076	152,214	73,557	77,142	(1,156)	26,815	30,904	121,042	202,251	36,952	465,633	414,165
Net claims	(22,297)	(30,760)	(17,952)	(19,556)	(495,023)	(392,952)	(936,938)	(872,984)	(75,982)	(60,764)	(1,548,190)	(1,377,016)
Commission expense	(66,201)	(57,210)	(40,011)	(31,573)	(47,507)	(43,559)	(33,221)	(47,258)	(71,960)	(75,542)	(258,899)	(255,143)
Management expense	(27,313)	(20,962)	(41,810)	(31,212)	(542,358)	(444,271)	(31,116)	(27,404)	(109,506)	(127,224)	(752,103)	(651,074)
Underwriting results	57,761	57,404	43,677	34,613	(85,114)	3,379	80,345	(16,777)	91,790	115,123	188,459	193,743
Investment income											267,960	252,402
Rental income											5,991	4,984
Other income											53,800	41,022
Finance costs											(25,605)	(13,385)
Other expenses											(9,313)	(8,038)
											481,292	470,728
Profit before tax from Window Takaful Operations - OPF											68,568	54,849
Profit before tax												



SEGMENT INFORMATION

CONSOLIDATED FINANCIAL STATEMENTS

FOR THE YEAR ENDED 31 DECEMBER 2022

ASKARI GENERAL INSURANCE CO. LTD

	Fire and property damage	ty damage	Marine, aviation and transport	and transport	Motor	ō	Accident and health	nd health	Miscellaneous	snoer	Total	la:
	2022	2021	2022	2021	2022	2021	2022	2021	2022	2021	2022	2021
					ш	Rupees in thousand	usand					
Corporate Segment												
assets - Conventional	510,406	384,052	214,704	178,506	835,738	802,857	841,921	843,749	576,558	551,139	2,979,327	2,760,303
orate Segment												
assets - Takaful OPF	24,080	17,097	12,165	8,106	37,509	30,674	2,024	3,410	4,278	4,825	80,056	64,112
Corporate unallocated												
assets - Conventional											3,683,642	3,213,627
Corporate unalboated												
assets - Takaful OPF											286,888	267,080
Consolidated total assets											7,029,912	6,305,122
										J		
Corporate Segment												
llabilities - Conventional	569,156	432,388	252,708	199,258	1,196,674	1,033,682	1,274,903	1,181,530	716,377	635,697	4,009,818	3,482,555
Corporate Segment												
liabilities - Takaful OPF	26,738	19,944	12,654	060'6	61,242	52,446	3,033	3,148	5,228	5,222	108,895	89,850
Corporate unallocated												
Segment liabilities - Conventional											430,359	403,104
Insurance claims recovered from reinsueres												
Corporate unallocated											10,024	13,073
Segment liabilities - Takaful OPF												
Consolidated total liabilities											4.559.096	3.988.582

CONSOLIDATED FINANCIAL STATEMENTS

FOR THE YEAR ENDED 31 DECEMBER 2022

ANNUAL REPORT 2022

39	MOVEMENT IN INVESTMENTS	Held to	Available-	Fair value	Loans and	
		maturity	for-sale	through P&L	receivables	Total
				Rupees in thousa	ınd	
	At beginning of previous year	2,216,657	323,591	654	-	2,540,901
	Additions	4,428,087	712,741	195,000	-	5,335,828
	Disposals (sale and redemptions)	(4,347,977)	(537,694)	(195,000)	-	(5,080,671
	Fair value net gain (excluding net realised gains)	-	(30,947)	19	-	(30,928
	Designated at fair value through profit / loss	_	_	_	_	
	upon initial recognition	_				
	Classified as held for trading	-	=	=	-	
	Impairment (loss) / reversal	-	-	-	-	
	At beginning of current year	2,296,767	467,691	673		2,765,13
	Additions	1,699,489	338,474	809,099	-	2,847,06
	Disposals (sale and redemptions)	(1,481,729)	(286,451)	(709,466)	-	(2,477,645
	Fair value net gain (excluding net realised gains)	-	(42,804)	91	-	(42,713
	Designated at fair value through profit / loss upon initial recognition	-	-	-	-	
	Classified as held for trading	-	-	-	-	
	Impairment reversal	-	-	-	-	
	At end of current year	2,514,527	476,910	100,397		3,091,83

40 MANAGEMENT OF FINANCIAL AND INSURANCE RISK

40.1 Insurance risk

The Company's activities exposes it to a variety of financial risks: credit risk, liquidity risk and market risk (including interest / mark-up rate risk and price risk). The Company's overall risk management program focuses on the unpredictability of financial markets and seeks to minimize potential adverse effects on the financial performance. The Company consistently manages its exposure to financial risk without any material change from previous year in the manner described in notes below.

The Board of Directors has overall responsibility for the establishment and oversight of Company's risk management framework. The Board is also responsible for developing the Company's risk management policies.

i) Credit risk

Credit risk is the risk that arises with the possibility that one party to a financial instrument will fail to discharge its obligation and cause the other party to incur a financial loss. The Company attempts to control credit risk by monitoring credit exposures by undertaking transactions with a large number of counterparties in various industries and by continually assessing the credit worthiness of counterparties.

Concentration of credit risk occurs when a number of counterparties have a similar type of business activities. As a result, any change in economic, political or other conditions would effect their ability to meet contractual obligations in similar manner. The management monitors and limits the Company's exposure to credit risk through monitoring of client's exposure and maintaining conservative estimates of provisions for doubtful assets, if required. The management believes it is not exposed to significant concentration of credit risk as its financial assets are adequately diversified in entities of sound financial standing, covering various industrial sectors.



CONSOLIDATED FINANCIAL STATEMENTS

FOR THE YEAR ENDED 31 DECEMBER 2022

ASKARI GENERAL INSURANCE CO. LTD

The carrying amount of financial assets represents the maximum credit exposure, as specified below:

	2022	2021
	Rupees in tho	ousand
Bank deposits	293,363	196,392
Investments	3,091,833	2,765,132
Salvage recoveries accrued	3,339	3,769
Advances to employees	347	357
Amounts due from insurance contract holders	1,326,447	1,254,309
Amounts due from other insurers / reinsurers	148,432	180,721
Accrued investment income	57,831	48,029
Reinsurance recoveries against outstanding claims	310,712	245,466
Staff house building finance	3,129	4,012
Sundry receivables	144,977	100,692
	5,379,411	4,798,879

The Company does not hold any collateral against the above balances except for staff house building finance. Provision against receivable is written off when the Company expects that it cannot recover the balance due. Except as already provided for in these unconsolidated financial statements, past due balances were not impaired as they relate to a number of policy holders and other insurers / reinsurers for whom there is no recent history of default. The age analysis of gross receivables is as follows:

	Amount due from insurance contract holders	Amount due from other insurers / reinsurers	Reinsurance recoveries against outstanding claims	Sundry receivables	2022 Aggregate	2021 Aggregate
			Rupees in	thousand		
Up to 1 year	1,123,799	143,105	263,169	144,977	1,674,050	1,487,235
1-2 years	194,955	6,054	18,258	-	219,267	204,501
2-3 years	14,600	(449)	6,187	-	20,338	49,437
Over 3 years	3,058	341	23,098	-	26,497	23,044
	1,336,412	149,051	310,712	144,977	1,940,152	1,764,217

The credit quality of Company's bank balances can be assessed with reference to external credit ratings as follows:

a)



CONSOLIDATED FINANCIAL STATEMENTS

FOR THE YEAR ENDED 31 DECEMBER 2022

ANNUAL REPORT 2022

Rating Financial institution	Rat	ting	Rating agency	2022	2021
	Long term	Short term		Rupees in th	ousand
Askari Bank Limited	AA+	A1+	PACRA	241,359	158,925
Summit Bank Limited	BBB-	A-3	JCR-VIS	957	25
Habib Bank Limited	AAA	A-1+	JCR-VIS	852	231
Faysal Bank Limited	AA	A1+	PACRA	2,001	2,692
Silk Bank Limited	Α-	A-2	JCR-VIS	-	1
Bank Al Falah Limited	AA+	A1+	PACRA	7	11
Bank Al-Habib Limited	AAA	A1+	PACRA	1,356	1,610
Meezan Bank Limited	AAA	A-1+	JCR-VIS	14,988	4
The Bank Of Punjab	AA+	A1+	PACRA	387	1,164
NRSP Microfinance Bank	A-	A2	PACRA	1,409	3,768
JS Bank Limited	AA-	A1+	PACRA	1,116	3,181
Sindh Bank Limited	A+	A-1	JCR-VIS	-	-
Bank Of Khyber	А	A1	PACRA	1,294	29
Punjab Provincial Cooperative Bank	Exempted	Exempted	Not applicable	1,565	1,811
Zarai Taraqiyati Bank	AAA	A-1+	JCR-VIS	2,441	24,995
Samba Bank Limited	AA	A-1	JCR-VIS	-	-
Allied Bank Limited	AAA	A1+	PACRA	2,459	778
Telenor Microfinance Bank	А	A-1	JCR-VIS	-	-
Finca Microfinance Bank	А	A1	PACRA	3,098	2
U Microfinance Bank	A+	A-1	JCR-VIS	10	24
MCB Islamic Banking	А	A1	PACRA	-	1
United Bank Limited	AAA	A-1+	JCR-VIS	18,064	156
				293,362	199,409

b)	The credit quality of amounts due from other insurers / reinsurers and reinsurance recoveries against outstanding claims can be assessed
	with reference to external credit rating as follows:

		2022		2021
	Amount due from other insurers / reinsurers	Reinsurance recoveries against outstanding claims	Aggregate	Aggregate
Rating		Rupees in		
A or above	149,051	310,712	459,763	431,579
Others	-	-	-	-
	149,051	310,712	459,763	431,579



CONSOLIDATED FINANCIAL STATEMENTS

FOR THE YEAR ENDED 31 DECEMBER 2022

ASKARI GENERAL INSURANCE CO. LTD

c) The Company has diversified portfolio of investment to mitigate the risk. The credit risk exposure relates to investment in debt securities as mentioned in note 10 to the unconsolidated financial statements. The Company has also maintained a provision against certain certificates of investments as disclosed in note 10.5 to the unconsolidated financial statements.

ii) Liquidity risk

Liquidity risk is the risk that the Company will not be able to meet its financial obligations when they fall due. Prudent liquidity risk management implies maintaining sufficient cash and marketable securities. Liquidity requirements are monitored by management to ensure that adequate funds are available to meet any obligations as they arise. To guard against risk, the Company has diversified funding sources and assets are managed with liquidity in mind, maintaining a healthy balance of cash and cash equivalents and readily marketable securities.

The table below summarises the maturity profile of the Company's financial liabilities. The contractual maturities of these liabilities at the year end have been determined on the basis of the remaining period at the balance sheet date to the contractual maturity date. Financial liabilities not having a contractual maturity are assumed to mature on the expected date on which these liabilities will be settled.

		202	22	
	Carrying amount	Contractual cash flows	Up to one year	More than one year
		Rupees in	thousand	
Provision for outstanding claims (including IBNR)	763,291	763,291	763,291	-
Amounts due to other insurers / reinsurers	1,034,109	1,034,109	1,034,109	-
Other creditors and accruals	90,385	90,385	90,385	-
Unclaimed dividend	9,708	9,708	9,708	-
Deposits and other payables	59,061	59,061	59,061	-
Lease liabilities	199,754	199,754	56,785	142,969
Other liabilities	58,883	58,883	58,883	-
	2,215,191	2,215,191	2,072,222	142,969
		202	21	
	Carrying amount	Contractual cash flows	Up to one year	More than one year
		Rupees in t	thousand	
Provision for outstanding claims (including IBNR)	639,160	639,160	639,160	-
Amounts due to other insurers / reinsurers	833,479	833,479	833,479	-
Accrued expenses	7,002	7,002	7,002	-
Other creditors and accruals	182,523	182,523	182,523	-
Unclaimed dividend	10,971	10,971	10,971	-
Deposits and other payables	43,137	43,137	43,137	-
Lease liabilities	213,106	213,106	60,057	153,049
Other liabilities	35,663	35,663	35,663	-
	1,965,041	1,965,041	1,811,992	153,049



CONSOLIDATED FINANCIAL STATEMENTS

FOR THE YEAR ENDED 31 DECEMBER 2022

ANNUAL REPORT 2022

iii) Market risk

a) Market risk is the risk that the fair value or future cash flows of a financial instrument will fluctuate as a result of change in market variable such as interest / mark up rate, foreign exchange rate and equity prices. The objective is to manage and control market risk exposures within acceptable parameters, while optimizing the return. The market risks associated with the Company's business activities are interest / mark up rate risk and price risk.

Interest / mark up rate risk

Interest / mark-up rate risk is the risk that the fair value or future cash flows of financial instruments will fluctuate due to changes in the market interest / mark up rates. The Company invests in securities and has deposits that are subject to interest / mark up rates risk. The Company limits interest / mark up rate risk by monitoring changes in interest / mark up rates in the currencies in which its cash and investments are denominated. The Company's financial liabilities are not exposed to interest / mark up rate risk. At the balance sheet date exposure to interest bearing financial assets is as follows:

	2022	2021	2022	2021
		nterest rate (%)	, ,	amounts
			Rupees in	
Fixed rate financial assets				
Deposit accounts	3.70% to	2.80% to 8%		153,892
Deposit accounts	14.5%		,	,
Investments		8.50% to		
IIIVestifierits	13.49%	13.48%	3,091,836	2,700,100
			3,360,536	2,919,025

b) Foreign currency risk

Foreign currency risk is the risk that fair value or future cash flows of financial instruments will fluctuate because of changes in foreign exchange rates. The Company, at present, is not materially exposed to currency risk as majority of the transactions are carried out in Pak Rupees.

c) Price risk

Price risk is the risk that the fair value or future cash flows of a financial instrument will fluctuate because of changes in market prices (other than those arising from interest rate risk or foreign currency risk), whether those changes are caused by factors specific to the individual financial instrument or its issuer, or factors affecting all similar financial instruments traded in the market.

The Company's listed securities are susceptible to market price risk arising from uncertainties about the future value of investment securities. The Company limits market risk by maintaining a diversified portfolio and by continuous monitoring of developments in equity market.

The following table summarises the Company's price risk as at December 31, 2022 and 2021. It shows the effects of an estimated increase of 10% in the market prices as on those dates. A decrease of 10% in the fair values of the listed securities would affect it in a similar and opposite manner.

	Fair value	Price change	Effect on fair value
	(Rupees in '000		(Rupees in '000)
December 31, 2022	341,991	+10%	34,199
	341,991	-10%	(34,199)
December 31, 2021	206,534	+10%	20,653
	206,534	-10%	(20,653)



CONSOLIDATED FINANCIAL STATEMENTS

FOR THE YEAR ENDED 31 DECEMBER 2022

ASKARI GENERAL INSURANCE CO. LTD

iv) Fair value of financial instruments

Fair value is the amount for which an asset could be exchanged, or a liability settled, between knowledgeable, willing parties in an arm's length transaction. The carrying values of all financial assets and financial liabilities approximate their fair values except for available for sale and held to maturity investments whose fair values are determined for disclosure purpose only and have been disclosed in their respective notes to these financial statements.

Determination of fair values

Fair values have been determined for measurement / or disclosure purpose based on the following methods:

Investment in fair value through profit and loss account - held for trading

The fair value of held for trading investment is determined by reference to their closing repurchase price / price quoted on the stock exchange at the reporting date.

Available-for-sale investment

The fair value of available for sale investment is determined by reference to their closing repurchase price / price quoted on the stock exchange at the reporting date. They are being carried at fair value.

Held to maturity investment

Fair value for held to maturity investment is estimated as the present values of future cash flows, discounted at the market rate of interest at the reporting date. They are being carried at fair value.

Non-derivatives financial assets and liabilities

The fair value is estimated based on the present values of future cash flows, discounted at the market rate of interest at the reporting date. However, since these assets and liabilities are due to be settled within one year, their fair values approximate their carrying values.

v) Capital management

The Company's objective when managing capital is to safeguard the Company's ability to continue as a going concern so that it can continue to provide returns for shareholders and benefits for other stakeholders; and to maintain a strong capital base to support the sustained development of its business.

The Company manages its capital structure by monitoring return on net assets and makes adjustments to it in the light of changes in economic conditions

In accordance with the requirements of the Insurance Rules, 2017 issued by the SECP, minimum paid-up capital requirement to be complied with by insurance/ takaful companies as at December 31, 2017 and for subsequent years is Rs. 500 million. As at December 31, 2022, the Company's paid-up capital is in excess of the prescribed limit.

40.2 Insurance risk

The risk under any one insurance contract is the possibility that the insured event occurs and the uncertainty of the amount of the resulting claim. By the very nature of an insurance contract, this risk is random and therefore unpredictable. The principal risk that the Company faces under its insurance contracts is that the actual claims exceed the carrying amount of the insurance liabilities. This could occur because the frequency or severity of claims is greater than estimated. Insurance events are random, and the actual number and amount of claims will vary from year to year from the level established.

Based on past experience, management is of the view that the larger the portfolio of similar insurance contracts, the smaller the relative variability about the expected outcome is. In addition, a more diversified portfolio is less likely to be affected by a change in any subset of the portfolio. The Company has developed its insurance underwriting strategy to diversify the type of insurance risks accepted and within each of these categories to achieve a sufficiently large population of risks to reduce the variability of the expected outcome.

Factors that aggravate insurance risk include lack of risk diversification in terms of type and amount of risk, geographical location and type of industry covered.

(a) Frequency and severity of claims

Political, environmental, economical and climatic changes give rise to more frequent and severe extreme events (for example, fire, theft, steal, riot and strike, explosion, earthquake, atmospheric damage, hurricanes, typhoons, river flooding, electric fluctuation, terrorism, war risk, damages occurring in inland transit, burglary, loss of cash in safe and cash in transit, travel and personal accident, money losses, engineering

CONSOLIDATED FINANCIAL STATEMENTS

FOR THE YEAR ENDED 31 DECEMBER 2022

ANNUAL REPORT 2022

losses and other events) and their consequences (for example subsidence claims). For certain contracts, the Company has also limited the number of claims that can be paid in any policy year or introduced a maximum amount payable for claims in any policy year.

Insurance contracts which are divided into direct and facultative arrangements are further subdivided into five segments: fire, marine, motor, accident and health and miscellaneous. The insurance risk arising from these contracts is concentrated in the territories in which the Company operates, and there is a balance between commercial and personal properties / assets in the overall portfolio of insured properties / assets. The Company underwrites insurance contract in Pakistan.

The Company manages these risks through its underwriting strategy, adequate reinsurance arrangements and proactive claims handling,

The underwriting strategy attempts to ensure that the underwritten risks are well diversified in terms of type and amount of risk, industry and geography. The Company has the right to re-price the risk on renewal. It also has the ability to impose deductibles and reject fraudulent claims. Insurance contracts also entitle the Company to pursue third parties for payment of some or all costs (for example, subrogation). The claim payments are limited to the extent of sum insured on occurrence of the insured event.

The Company has entered into reinsurance cover / arrangements with local and foreign reinsurers having good credit rating by reputable rating agencies, to reduce its exposure to risks and resulting claims. Keeping in view the maximum exposure in respect of key zone aggregates, a number of proportional and non-proportional facultative reinsurance arrangements are in place to protect the net account in case of a major catastrophe. The effect of such reinsurance arrangements is that the Company recovers the share of claims from reinsurers thereby reducing its exposure to risk. Apart from the adequate event limit which is a multiple of the treaty capacity or the primary recovery from the proportional reinsurance arrangements, any loss over and above the said limit would be recovered under non-proportional treaty which is very much in line with the risk management philosophy of the Company. In compliance of the regulatory requirement, the reinsurance agreements are duly submitted with Securities and Exchange Commission of Pakistan on an annual basis.

The Company has claims department dealing with the mitigation of risks surrounding claims incurred whether reported or not. This department investigates and settles all claims based on surveyor's report / assessment. The unsettled claims are reviewed individually on a periodic basis and adjusted to reflect the latest information on the underlying facts, contractual terms and conditions, and other factors. The Company actively manages and pursues early settlements of claims to reduce its exposure to unpredictable developments.

(b) Sources of uncertainty in the estimation of future claim payments

Claims reported and otherwise are analyzed separately. The development of large losses / catastrophes is analyzed separately. The shorter settlement year for claims allows the Company to achieve a higher degree of certainty about the estimated cost of claims including IBNR. However, the longer time needed to assess the emergence of a subsidence claim makes the estimation process more uncertain for these claims.

The estimated cost of claims includes direct expenses to be incurred in settling claims, net of the expected subrogation value, reinsurance and other recoveries. The Company takes all reasonable steps to ensure that it has appropriate information regarding its claims exposures. However, given the uncertainty in establishing claims provisions, it is likely that the final outcome may be different from the original liability established. The liability comprises amount in relations to unpaid reported claims, claims incurred but not reported (IBNR), expected claims settlement costs and a provision for unexpired risks at the end of the reporting year.

Liability in respect of outstanding claims is based on the best estimate of the claims intimated or assessed. In calculating the estimated cost of unpaid claims (both reported and not), the Company estimation techniques are a combination of loss-ratio-based estimates (where the loss ratio is defined as the ratio between the ultimate cost of insurance claims and insurance premiums earned in a prior financial years in relation to such claims) and an estimate based upon actual claims experience using predetermined basis where greater weight is given to actual claims experience as time passes.

In estimating the liability for the cost of reported claims not yet paid, the Company considers any information available from surveyor's assessment and information on the cost of settling claims with similar characteristics in previous years. Claims are assessed on a case-by-case basis separately.



CONSOLIDATED FINANCIAL STATEMENTS

FOR THE YEAR ENDED 31 DECEMBER 2022

ASKARI GENERAL INSURANCE CO. LTD

			Αç	je-wise Breakı	ap	
Particulars	Total amount	1 to 6 months	7 to 12 months	13 to 24 months	25 to 36 months	Beyond 36 months
			Rupees in			
Claims not encashed	106,223	88,782	5,190	8,464	3,786	

(c) Key assumptions

The principal assumption underlying the liability estimation of IBNR and Premium Deficiency Reserves is that the Company's future claim development will follow similar historical pattern for occurrence and reporting. The management uses qualitative judgement to assess the extent to which past occurrence and reporting pattern will not apply in future. The judgement includes external factors e.g. treatment of one-off occurrence claims, changes in market factors, economic conditions, etc.

(d) Changes in assumptions

The Company did not change its assumptions for the insurance contracts as disclosed in above (b) and (c).

(e) Sensitivity analysis

The risks associated with the insurance contracts are complex and subject to number of variables which complicate quantitative sensitivity analysis. The Company makes various assumptions and techniques based on past claims development experience. This includes indications such as average claims cost, ultimate claim numbers and expected loss ratios. The Company considers that the liability for insurance claims recognized in the balance sheet is adequate. However, actual experience will differ from the expected outcome.

As the Company enters into short term insurance contracts, it does not assume any significant impact of changes in market conditions on unexpired risks. However, some results of sensitivity testing are set out below, showing the impact on profit before tax net of reinsurance.

	Profit befo	ore tax	Shareholders	' equity
	2022	2021	2022	2021
	Rupees in th		Rupees in the	
10% increase in loss				
Fire and property damage	(1,789)	(1,658)	(1,199)	(1,177)
Marine aviation and transport	(2,154)	(2,357)	(1,443)	(1,673)
Motor	(16,626)	(14,711)	(11,139)	(10,445)
Health	(20,524)	(15,614)	(13,751)	(11,086)
Miscellaneous	(4,165)	(5,029)	(2,791)	(3,571)
	(45,258)	(39,369)	(30,323)	(27,952)

A 10% decrease would have had equal but opposite effect on the profit and loss account and shareholders' equity.

Cash flow sensitivity analysis for variable rate instruments

The following table demonstrates the sensitivity to a reasonably possible change in interest rates, with all other variables held constant, to the Company's profit before tax and equity based upon closing balances and rates:



CONSOLIDATED FINANCIAL STATEMENTS

FOR THE YEAR ENDED 31 DECEMBER 2022

ANNUAL REPORT 2022

Increase / (decrease) in basis points	Effect on profit before tax	Effect on equity
	(Rupees in '000)	
100	4,568	3,061
-100	(4,568)	(3,061)
100	3,631	2,433
-100	(3,631)	(2,433)
	(decrease) in basis points 100 -100 100 -100	(decrease) in basis points Effect on profit before tax (Rupees in '000) 100 4,568 -100 (4,568)

(f) Concentration of insurance risk

A concentration of risk may also arise from a single insurance contract issued to a particular type of policyholder, within a geographical location or to types of commercial business. The Company minimizes its exposure to significant losses by obtaining reinsurance from a number of reinsurers, who are dispersed over several geographical regions.

To optimize benefits from the principle of average and law of large numbers, geographical spread of risk is of extreme importance. There are a number of parameters which are significant in assessing the accumulation of risks with reference to the geographical location, the most important of which is risk survey. The concentration of risk by type of contracts is summarized below by reference to liabilities.

	Gross sum insured	Reinsurance	Net
	Ri	upees in thousand	d
2022			
Fire and property	744,390,706	666,441,971	77,948,735
Marine, aviation and transport	613,988,830	372,182,600	241,806,230
Motor	67,852,699	1,885,714	65,966,985
Miscellaneous	482,876,418	371,986,705	110,889,713
	1,909,108,653	1,412,496,990	496,611,663
2021			
Fire and property	513,552,364	491,036,489	22,515,875
Marine, aviation and transport	446,832,021	231,704,510	215,127,511
Motor	57,638,482	2,728,206	54,910,275
Miscellaneous	355,458,156	215,707,699	139,750,457
	1,373,481,023	941,176,904	432,304,118

The Company			

	Maximum Gross I	•
	2022	2021
	Rupees in th	nousand
Fire and property	90,869,307	65,260,599
Marine, aviation and transport	37,400,000	21,000,000
Motor	3,078,032	1,810,783
Liability	1,890,000	1,485,000
Miscellaneous	23,196,748	20,913,300



CONSOLIDATED FINANCIAL STATEMENTS

FOR THE YEAR ENDED 31 DECEMBER 2022

2022

ASKARI GENERAL INSURANCE CO. LTD.

		,						
	Effective rate % per	Interest / m	Interest / mark-up bearing financial instruments	tinancial	Non-interest	Non-interest / mark-up bearing financial instruments	ng tinancial	H
	annum	Maturity up to one year	Maturity after one year	Sub total	Maturity up to one year	Maturity after one year	Sub total	Ota
				Rupees in thousand	housand			
Financial assets								
Investments								
Equity securities		,	1	1	341,988		341,988	341,988
Debt securities		807,296	1,942,549	2,749,845	1	1	1	2,749,845
Loans and other receivables		64	3,064	3,128	143,974	1	143,974	147,102
Insurance / reinsurance receivables			1	1	1,474,879	1	1,474,879	1,474,879
Reinsurance recoveries against outstanding claims		1	1		310,712	1	310,712	310,712
Salvage recoveries accrued		1	ı	1	3,339	1	3,339	3,339
Cash and bank	3.7% to 14.5%	268,700	1	268,700	27,047	1	27,047	295,746
Total assets of Window Takaful Operations - Operator's Fund		92,076	1	92,076	273,941	1	273,941	366,017
		1,168,136	1,945,613	3,113,748	2,575,881		2,575,881	5,689,628
Financial liabilities								
Outstanding claims including IBNR		1	1	1	(763,291)		(763,291)	(763,291)
Insurance / reinsurance payables		1	T	1	(1,034,109)	T.	(1,034,109)	(1,034,109)
Other creditors and accruals		1	ı	1	(149,268)	ı	(149,268)	(149,268)
Deposits and other payables		1	1	•	(59,061)	1	(59,061)	(59,061)
Liabilities against assets - secured		(58,785)	(142,970)	(199,754)	1	1	1	(199,754)
Unicaimed dividends		1	ı	1	(9,708)	T	(90,708)	(9,708)
Total liabilities of Window Takaful Operations - Operator's Fund			1	1	(118,919)	1	(118,919)	(118,919)
		(56,785)	(142,970)	(199,754)	(2,134,356)	,	(2,134,356)	(2,334,109)
Interest risk sensitivity gap		1,111,351	1,801,644	2,913,994	441,524	1	441,524	3,355,519
Oumulative interest risk sensitivity gap		1,111,351	2,912,995					

CONSOLIDATED FINANCIAL STATEMENTS

FOR THE YEAR ENDED 31 DECEMBER 2022

ANNUAL REPORT 2022

	Effective rate % per	Interest / m	Interest / mark-up bearing financial instruments	financial	Non-interest	Non-interest / mark-up bearing financial instruments	ng financial	- - -
	annum	Maturity up to one year	Maturity after one year	Sub total	Maturity up to one year	Maturity after one year	Sub total	lotal
				Rupees in thousand	thousand			
Financial assets								
Investments								
Equity securities		-		1	206,533	1	206,533	206,533
Debt securities	8,56% to 13,60%	171,436	2,387,163	2,558,599	1	1	1	2,558,599
Loans and other receivables	8,15% to 10,28%	74	3,938	4,012	157,467	1	157,467	161,479
Insurance / reinsurance receivables		1	1	1	1,435,030	1	1,435,030	1,435,030
Reinsurance recoveries against outstanding claims			1	1	245,466	1	245,466	245,466
Salvage recoveries accrued		1	ı	1	3,769	ı	3,769	3,769
Cash and bank	2.52% to 8,00%	153,892	ı	153,892	47,483	ı	47,483	201,374
Total assets of Window Takaful Operations - Operator's Fund		288'99	1	66,887	264,304	1	264,304	331,191
		392,289	2,391,101	2,783,390	2,360,052	-	2,360,052	5,143,441
Financial liabilities								
O total or closes in all or in a local DND					000			7
			'		(009,100)	'	(009,100)	(009, 100)
Other creditors and accruals			1	'	(202,887)		(202,887)	(202,887)
Deposits and other payables		1	1	1	(43,137)		(43,137)	(43,137)
Liabilities against assets - secured		(60,057)	(153,049)	(213,106)	1	1	1	(213,106)
Unicaimed dividends		1	1		(10,971)	1	(10,971)	(10,971)
Total liabilities of Window Takaful Operations - Operator's Fund		1		1	(103,041)	1	(103,041)	(103,041)
		'	,	-	(1,832,675)	'	(1,832,675)	(2,045,781)
Interest risk sensitivity gap		392,289	2,391,101	2,783,390	527,377	1	527,377	3,097,660
O malashisa interacat rick concitit it van		080 000	782 200					
CUITIDIATIVE INTEREST HOW SENSITIVITY SAD		ののソーノのの	7.700,000					

CONSOLIDATED FINANCIAL STATEMENTS

FOR THE YEAR ENDED 31 DECEMBER 2022

ASKARI GENERAL INSURANCE CO. LTD

41	STATEMENT OF SOLVENCY	2022
	Assets	
	Property and equipment	417,054
	Intangible assets	9,992
•••••	Investment property	36,571
•••••	Investment in subsidiary	-
•	Investments	
•••••	- Equity securities	341,988
•••••	- Debt securities	2,749,845
	Loans and other receivables	205,284
	Insurance / Reinsurance receivables - unsecured,	4.474.070
	considered good	1,474,879
	Reinsurance recoveries against outstanding claims	310,712
	Salvage recoveries accrued	3,339
•••••	Taxation - payments less provision	-
•••••	Deferred commission expense / Acquisition cost	108,258
•	Deferred taxation	36,329
•••••	Prepayments	672,960
•••••	Cash and bank	295,746
•••••	Total assets from Window Takaful Operations - OPF	366,960
	Total Assets (A)	7,029,912



CONSOLIDATED FINANCIAL STATEMENTS

FOR THE YEAR ENDED 31 DECEMBER 2022

		2022
		Rupees in thousand
	In-admissible assets as per following clauses of section 32(2) of the Insurance Ordinance, 2000	
(d)	loans to employees	3,475
(g)	receivable from related parties	89,342
(g)	investment in subsidiary	10,000
(h)	insurance / reinsurance receivables for more than three months	589,394
(i)	intangible assets	9,992
(j)	deferred tax asset	36,324
(k)	security deposit receivable	16,921
(k)	security deposits	59,061
(l)	assets subject to encumbrances	330,000
(U)-(i)	vehicles	129,939
(U)-(ii)	office equipment	38,485
U)-(ii)	office equipment (window takaful operator's fund)	573
U)-(iii)	fixtures and fittings	8,171
U)-(iii)	fixtures and fittings (window takaful operator's fund)	369
32(5)	Right of use assets - Rental properties	96,657
	Total of In-admissible assets (B)	1,418,703
	Total Admissible Assets (C=A-B)	5,611,209
	Total Liabilities	
	Underwriting Provisions	
	- Outstanding claims including IBNR	763,291
	- Unearned premium reserves	1,823,622
	- Unearned reinsurance commission	113,761
	Retirement benefit obligations	30,675
	Staff compensated absences	44,185
	Lease liabilities	199,754
	Taxation - provision less payment	28,864
	Premium received in advance	63,361
	Insurance / Reinsurance Payables	1,034,109
	Unclaimed dividend	9,708
	Unclaimed dividend Other Creditors and Accruals	
		269,786
	Other Creditors and Accruals	9,708 269,786 59,061 4,440,176

4,559,095

1,052,114



Total Liabilities (D)

Total Net Admissible Assets (E=C-D)

CONSOLIDATED FINANCIAL STATEMENTS

FOR THE YEAR ENDED 31 DECEMBER 2022

ASKARI GENERAL INSURANCE CO. LTD -

			2022
		Ru	pees in thousand
	Minimum solvency requirement (higher of followin	g)	485,38
	Method A - U/s 36(3)(a)		
	Method B - U/s 36(3)(b)		
	Method C - U/s 36(3)(c)		
	Excess in Net Admissible Assets over Minimum R	equirements	566,72
42	The investments out of provident fund have been made	le in accordance with the provisions of Section 2	18 of the Companie
+2	Act, 2017 and the conditions specified thereunder.		
		2022	2021
		Rupees in tho	ousand
43	WINDOW TAKAFUL OPERATIONS - OPF		
	Assets		
	Cash and bank deposits	92,076	66,88
	Investments	177,479	179,45
	Current assets - others	96,462	84,24
	Fixed assets	943	60
		943 366,960	60 331,19
	Fixed assets		

Details of total assets, total liabilities and segment disclosure of window takaful operations are stated in the annexed financial statements.

44 CORRESPONDING FIGURES

Corresponding figures have been rearranged and reclassified, wherever considered necessary, for the purposes of comparison and to reflect the substance of the transactions.



CONSOLIDATED FINANCIAL STATEMENTS

FOR THE YEAR ENDED 31 DECEMBER 2022

ANNUAL REPORT 2022

45 NON ADJUSTING EVENT AFTER BALANCE SHEET DATE

The Board of Directors of the Company in the meeting held on 15 March 2023 have proposed a final cash dividend of Rupees 2.9 per share.

DATE OF AUTHORISATION FOR ISSUE 46

These unconsolidated financial statements have been authorized for issue by the Board of Directors of the Company on 15 March 2023.

47 **GENERAL**

Number of employees

Total number of employees at the end of the year were 377 (2021: 384). Average number of employees during the year were 381 (2021: 391).

Chief Financial Officer President & Chief Executive Director

Abdul Waheed

Malik Riffat Mahmood

AVM Mohammad Athar Shams (Retd) Lt Gen Naveed Mukhtar (Retd) Chairman

Director

mallanshams



WINDOW TAKAFUL OPERATIONS FINANCIAL STATEMENTS

FOR THE YEAR ENDED 31 DECEMBER 2022

CONTENTS

Shariah Compliance Auditors' Report	222
Shariah Advisor's Report	224
Auditors' Report to the Members on Window Takaful Operations	225
Statement of Financial Position	228
Statement of Comprehensive Income	230
Cash Flow Statement	231
Statement of Changes in Equity	233
Notes to and Forming Part of The Financial Statements	234



Islamabad Office Suite No. 361-C, St. 33, F-11/2, Islamabad, Pakistan. Phone: +92-51-2211577-8 E-mail: info.islamabad@ smsco.pk

URL: www.smsco.pk

ANNUAL REPORT 2022

INDEPENDENT REASONABLE ASSURANCE REPORT ON WINDOW TAKAFUL OPERATIONS OF ASKARI GENERAL INSURANCE COMPANY LIMITED FOR THE YEAR 31 DECEMBER 2022

TO THE BOARD OF DIRECTORS ON THE STATEMENT OF MANAGEMENT'S ASSESSMENT OF COMPLIANCE WITH THE TAKAFUL RULES 2012

We were engaged by the Board of Directors of Askari General Insurance Company Limited (the Company) to report on the management's assessment of compliance, as set out in the annexed Statement of Compliance (the Statement) prepared by the management for the year ended 31 December 2022, with the Takaful Rules, 2012, in the form of an independent reasonable assurance conclusion about whether the annexed statement presents fairly the status of compliance with the Takaful Rules, 2012, in all material respects.

APPLICABLE CRITERIA

The criteria against which the subject matter information for the Statement is assessed comprise of the provision of the Takaful Rules, 2012 as issued by the Securities and Exchange Commission of Pakistan (SECP).

RESPONSIBILITIES OF MANAGEMENT

The management of the Company is responsible for preparation of the annexed Statement that is free from material misstatement This responsibility includes designing, implementing and maintaining internal controls relevant to the preparation of the annexed Statement that is free from material misstatement, whether due to fraud or error. It also includes ensuring the overall compliance with the Takaful Rules, 2012.

The Management of the Company is also responsible for preventing and detecting fraud and for identifying and ensuring that the Takaful Operations comply with laws and regulations applicable to its activities. They are also responsible for ensuring that the management, where appropriate, the Board of Directors, and personnel involved with the Takaful Operations, compliance with the Takaful Rules, 2012 are properly trained, systems are properly updated and that any changes in reporting encompass all significant business units.

OUR INDEPENDENCE AND QUALITY CONTROL

The firm applies International Standard on Quality Control 1 "Quality Control for firms that perform Audits and Reviews of Historical Financial Information, and Other Assurance and Related Services Engagements" and accordingly maintains a comprehensive system of quality control including documented policies and procedures regarding compliance with ethical requirements, professional standards and applicable legal and regulatory requirements.

We have complied with the independence and other ethical requirements of the Code of Ethics for Chartered Accountants issued by the Institute of Chartered Accountants of Pakistan, which is founded on fundamental principles of integrity, objectivity, professional competence and due care, confidentiality and professional behavior.

OUR RESPONSIBILITY AND SUMMARY OF WORK PERFORMED

Our responsibility is to carry out an independent reasonable assurance engagement to express a conclusion as to whether the Statement is prepared in accordance with the applicable criteria, based on our work performed and the evidences obtained.

We conducted our engagement in accordance with International Standard on Assurance Engagements 3000 (Revised), 'Assurance Engagements other than audits or reviews of historical financial statements' (ISAE 3000) (Revised) issued by the International Auditing and Assurance Standards Board.

That standard requires that we plan and perform our procedures to obtain reasonable level of assurance about whether the Statement presents fairly the status of compliance with the Takaful Rules 2012, in all material respects.



The procedures selected by us for the engagement depended on our judgment, including the assessment of the, risks of the Company's material non-compliance with the Takaful Rules 2012, whether due to fraud or error. In making those risk assessments, we considered internal control relevant to the Company's compliance with the Takaful Rules, 2012, in order to design assurance procedures that are appropriate in the circumstances but not for the purpose of expressing a conclusion as to the effectiveness of the Company's internal control over the compliance with the Takaful Rules, 2012.

A reasonable assurance is less than an absolute assurance. A system of internal control. because of its nature, may not prevent or detect all instances of non-compliance with Takaful Rules, 2012, and consequently cannot provide absolute assurance that the objective of compliance with Takaful Rules, 2012, will be met. Also, projection of any evaluation of effectiveness to future periods is subject to the risk that the controls may become inadequate or fail.

The procedures performed included;

- Evaluate the systems, procedures and practices in place with respect to the Takaful operations against the Takaful Rules, 2012 and Shariah Advisor's guidelines;
- Evaluating the governance arrangements including the reporting of events and status to those charged with relevant responsibility, such as the Shariah Advisor and the Board of Directors;
- Test for a sample of transactions relating to Takaful operations to ensure that these are carried out in accordance with the laid down procedures and practices including the regulations relating to Takaful operations as laid down in Takaful Rules, 2012; and
- Review the statement of management's assessment of compliance of the Takaful transactions during the year ended December 31, 2022, with the Takaful Rules, 2012.

We believe that the evidence we have obtained through performing our procedures were sufficient and appropriate to provide a basis for our conclusion..

CONCLUSION

In our opinion, the Statement for the year ended December 31, 2022 present fairly the status of compliance of the Company with the Takaful Rules, 2012, in all material respects.

The engagement partner on the Shariah audit resulting in this independent auditors' report is Syed Imran Haider, FCA.

In Sulan & Co.

S.M. Suhail & Co. Chartered Accountants Karachi

Our Ref: SMS-A-05232023 Date: Februrary 17, 2023



ANNUAL REPORT 2022

Shariah Advisor Report to the Board of Directors

For the year ended 31st December 2022

As shariah Advisor of Askari General Insurance Company Limited (Window Takaful Operations) I have carefully reviewed all the product documents Including PTF policies, Takaful PMDs, Co-Takaful agreement, Re-Takaful agreement, Surplus Distribution Mechanism, Investment Policy and Mechanism, etc. I confirm that overall transactions and activates of Window Takaful Operations performed during the year are in line with guidelines of Shariah Advisor as well as requirements of Takaful Rules 2012.

According to my information Shariah principals have been followed in every aspect of practical implementation of Askari General Insurance Company Limited (Window Takaful Operation).

والله سبحانه وتعالىٰ اعلم

Ew. thu

Mufti Ehsan Waquar Ahmad Shariah Advisor Askari General insurance Company Limited (Window Takaful Operations) January 18, 2023.





18-B-1, Chohan Mansion G-8 Markaz, Islambad Pakistan

Tel: +92 (51) 8734400-3 Fax: +92 (51) 8350602 www.yousufadil.com

INDEPENDENT AUDITORS' REPORT

To the members of Askari General Insurance Company Limited Report on the Audit of the Financial Statements

Opinion

We have audited the annexed financial statements of Askari General Insurance Company Limited – Window Takaful Operations (the Operator), which comprise the statement of financial position of OPF and PTF as at December 31, 2022, and the statement of comprehensive income, the statement of changes in operator's fund and participants' takaful fund and the statement of cash flows for the year then ended, and notes to the financial statements, including a summary of significant accounting policies and other explanatory information and we state that we have obtained all the information and explanations which, to the best of our knowledge and belief, were necessary for the purposes of the audit.

In our opinion and to the best of our information and according to the explanations given to us, the statement of financial position of OPF and PTF, the statement of comprehensive income, the statement of changes in operator's fund and participants' takaful fund and the statement of cash flows together with the notes forming part thereof, conform with the accounting and reporting standards as applicable in Pakistan and give the information required by the Insurance Ordinance, 2000 and the Companies Act, 2017 (XIX of 2017), in the manner so required and respectively give a true and fair view of the state of Operator's affairs as at December 31, 2022 and total comprehensive income, the changes in operator's fund and participants' takaful fund and its cash flows for the year then ended.

Basis for Opinion

We conducted our audit in accordance with International Standards on Auditing (ISAs) as applicable in Pakistan. Our responsibilities under those standards are further described in the Auditor's Responsibilities for the Audit of the Financial Statements section of our report. We are independent of the Operator in accordance with the International Ethics Standards Board for Accountants' Code of Ethics for Professional Accountants as adopted by the Institute of Chartered Accountants of Pakistan (the Code) and we have fulfilled our other ethical responsibilities in accordance with the Code. We believe that the audit evidence we have obtained is sufficient and appropriate to provide a basis for our opinion.

Information Other than the Financial Statements and Auditor's Reports Thereon

Management is responsible for the other information. The other information comprises the information included in the annual report, but does not include the financial statements and our auditor's report thereon.

Our opinion on the financial statements does not cover the other information and we do not express any form of assurance conclusion thereon.

In connection with our audit of the financial statements, our responsibility is to read the other information and, in doing so, consider whether the other information is materially inconsistent with the financial statements or our knowledge obtained in the audit or otherwise appears to be materially misstated. If, based on the work we have performed, we conclude that there is a material misstatement of this other information, we are required to report that fact. We have nothing to report in this regard.





ANNUAL REPORT 2022

Responsibilities of Management and Board of Directors for the Financial Statements

Management is responsible for the preparation and fair presentation of the financial statements in accordance with accounting and reporting standards as applicable in Pakistan and the requirements of Insurance Ordinance, 2000 and, the Companies Act, 2017 (XIX of 2017), and for such internal control as management determines is necessary to enable the preparation of financial statements that are free from material misstatement, whether due to fraud or error.

In preparing the financial statements, management is responsible for assessing the Operator's ability to continue as a going concern, disclosing, as applicable, matters related to going concern and using the going concern basis of accounting unless management either intends to liquidate the Operator or to cease operations, or has no realistic alternative but to do so.

Board of directors are responsible for overseeing the Operator's financial reporting process.

Auditor's Responsibilities for the Audit of the Financial Statements

Our objectives are to obtain reasonable assurance about whether the financial statements as a whole are free from material misstatement, whether due to fraud or error, and to issue an auditor's report that includes our opinion. Reasonable assurance is a high level of assurance, but is not a guarantee that an audit conducted in accordance with ISAs as applicable in Pakistan will always detect a material misstatement when it exists. Misstatements can arise from fraud or error and are considered material if, individually or in the aggregate, they could reasonably be expected to influence the economic decisions of users taken on the basis of these financial statements.

As part of an audit in accordance with ISAs as applicable in Pakistan, we exercise professional judgment and maintain professional skepticism throughout the audit. We also:

- Identify and assess the risks of material misstatement of the financial statements, whether due to fraud or error, design and perform
 audit procedures responsive to those risks, and obtain audit evidence that is sufficient and appropriate to provide a basis for our
 opinion. The risk of not detecting a material misstatement resulting from fraud is higher than for one resulting from error, as fraud may
 involve collusion, forgery, intentional omissions, misrepresentations, or the override of internal control.
- Obtain an understanding of internal control relevant to the audit in order to design audit procedures that are appropriate in the circumstances, but not for the purpose of expressing an opinion on the effectiveness of the Operator's internal control.
- Evaluate the appropriateness of accounting policies used and the reasonableness of accounting estimates and related disclosures made by management.
- Conclude on the appropriateness of management's use of the going concern basis of accounting and, based on the audit evidence obtained, whether a material uncertainty exists related to events or conditions that may cast significant doubt on the Operator's ability to continue as a going concern. If we conclude that a material uncertainty exists, we are required to draw attention in our auditor's report to the related disclosures in the financial statements or, if such disclosures are inadequate, to modify our opinion. Our conclusions are based on the audit evidence obtained up to the date of our auditor's report. However, future events or conditions may cause the Operator to cease to continue as a going concern.



YOUSUF ADIL

Yousuf Adil Chartered Accountants

18-B-1, Chohan Mansion G-8 Markaz, Islambad Pakistan

Tel: +92 (51) 8734400-3 Fax: +92 (51) 8350602 www.yousufadil.com

ASKARI GENERAL INSURANCE CO. LTD

• Evaluate the overall presentation, structure and content of the financial statements, including the disclosures, and whether the financial statements represent the underlying transactions and events in a manner that achieves fair presentation.

We communicate with the board of directors regarding, among other matters, the planned scope and timing of the audit and significant audit findings, including any significant deficiencies in internal control that we identify during our audit.

We also provide the board of directors with a statement that we have complied with relevant ethical requirements regarding independence, and to communicate with them all relationships and other matters that may reasonably be thought to bear on our independence, and where applicable, related safeguards.

Report on Other Legal and Regulatory Requirements

Based on our audit, we further report that in our opinion:

- (a) proper books of account have been kept by the Operator as required by the Insurance Ordinance, 2000 and the Companies Act, 2017 (XIX of 2017);
- (b) the statement of financial position, the statement of comprehensive income, the statement of changes in operator's fund and participants' takaful fund and the statement of cash flows together with the notes thereon have been drawn up in conformity with the Insurance Ordinance, 2000, the Companies Act, 2017 (XXI of 2017), and are in agreement with the books of account;
- (c) investments made, expenditure incurred and guarantees extended during the year were for the purpose of the Operator's business;
- (d) no Zakat was deductible at source under the Zakat and Ushr Ordinance, 1980 (XVIII of 1980).

Other Matter

Prior Year Financial Statements Audited by Predecessor Auditor

The financial statements of the Operator for the year ended December 31, 2021 were audited by another auditor, KPMG Taseer Hadi & Co. Chartered Accountants, who expressed an unmodified opinion on those statements on April 30, 2022.

The engagement partner on the audit resulting in this independent auditor's report is Mr. JehanZeb Amin.

Yournf Adil
Chartered Accountants

Islamabad

Date: 6 April 2023

UDIN: AR202210134GpOiTYxfB



STATEMENT OF FINANCIAL POSITION

AS AT 31 DECEMBER 2022

		Operator	's Fund	Participants' T	akaful Fund
		2022	2021	2022	2021
ASSETS	Note		Rupees in t	housand	
Property and equipment	5	943	608	-	
Investments					
- Equity securities	6	157,303	143,366	184,629	167,853
- Debt securities	7	20,176	36,084	15,117	25,723
Loans and Other Receivables	8	6,686	9,402	878	3,685
Takaful/Retakaful receivable	9	-	1,204	113,137	80,096
Deferred wakala fee		-	-	80,661	69,082
Salvage recoveries accrued		-	-	3,900	9,576
Deferred taxation	11	298	-	-	
Receivable from PTF	10	62,633	44,554	-	
Retakaful recoveries against outstanding		-	-	65,667	49,895
claims / Benefits					
Deferred Commission expense/Acquisition cost	20	23,012	19,685	-	
Taxation - provision less payments		3,632	9,096	-	
Tax deducted at source - PTF		-	-	-	6,205
Prepayments	12	201	306	80,464	69,546
	13	92,076	66,887	111,363	106,862

The annexed notes 1 to 37 form an integral part of these financial statements.

Suleman Khalid
Chief Financial Officer

Abdul Waheed President & Chief Executive

		Operator	's Fund	Participants' Takaful Fu	
		2022	2021	2022	2021
FUNDS AND LIABILITIES	Note		Rupees in	thousand	
Funds attributable to:					
Operator's Fund					
Statutory Fund		50,000	50,000	-	
Reserves		(296)	591	-	
Accumulated profit		198,337	177,678	-	
Balance of Operator's Fund		248,041	228,269	-	
Waqf/Participants' Takaful Fund					
Cede money		-	-	1,000	1,000
Reserves		-	-	117	723
Accumulated surplus		-	-	91,192	49,650
Balance of Participants' Takaful Fund		-	-	92,309	51,373
Liabilities					
PTF Underwriting Provisions					
Outstanding claims including IBNR		-	-	140,103	132,662
Unearned contribution reserves		-	-	200,737	175,358
Unearned retakaful rebate		-	-	19,255	16,340
		_	-	360,095	324,360
Contribution received in advance		-	-	6,447	5,642
Takaful / retakaful payables	14	6,336	5,849	123,605	152,580
Unearned wakala fees		80,661	69,082	-	-
Payable to OPF	10	-	-	62,633	44,554
Deferred taxation	11	-	123	-	-
Other creditors and accruals	15	31,922	27,869	10,727	10,014
		118,919	102,923	203,412	212,790
Total Liabilities		118,919	102,923	563,507	537,150
Total funds and liabilities		366,960	331,192	655,816	588,523

Malik Riffat Mahmood Director

Contingencies and Commitments

mallanshans

16

AVM Mohammad Athar Shams (Retd) **Director**



Lt Gen Naveed Mukhtar (Retd)
Chairman



ENT OF **COMPREHENSIVE INCOME**

FOR THE YEAR ENDED 31 DECEMBER 2022

		2022	2021
	Note	Rupees in thousa	and
Participants' Takaful Fund			
Contribution earned		262,383	249,389
Less: Contribution ceded to retakaful		(184,403)	(146,396
Net contribution revenue	17	77,980	102,990
Retakaful rebate earned	18	46,976	31,582
Net underwriting income		124,956	134,57
Net claims - reported / settled including IBNR	19	(98,328)	(122,840
Other direct expenses	23	(7,500)	(7,775
Surplus before investment income		19,128	3,96
Investment income	24	24,492	13,46
Other income	25	7,719	2,29
Less: Mudarib's share of investment income	26	(9,797)	(5,384
Results of operating activities		22,414	10,368
Surplus transferred to accumulated surplus		41,542	14,32
Other comprehensive income			
Items that will be subsequently reclassified to profit and loss account			
Unrealized (loss) / gain on available-for-sale investments		(606)	22
Other comprehensive income for the year		(606)	229
Total comprehensive income for the year		40,936	14,55
OPF Revenue Account			
Wakala fee	21	170,125	158,41
Commission expense	20	(49,248)	(44,348
General administrative and Management expenses	22	(94,636)	(79,446
		26,241	34,62
Modarib's share of PTF investment income	26	9,797	5,38
Investment income	24	19,784	12,87
Direct expenses	27	(484)	(484
Other income	25	6,031	2,44
Results of operating activities	20	35,128	20,22
Profit before taxation		61,369	54,84
Taxation	28	(19,202)	(15,411
Profit after taxation		42,167	39,43
Other comprehensive income			······································
Items that will be subsequently reclassified to profit and loss account			
Unrealized (loss) / gain on Available-for-sale investments - net		(887)	6
Other comprehensive income for the year		(887)	6
<u> </u>		. ,	

The annexed notes 1 to 37 form an integral part of these financial statements.

Chief Financial Officer President & Chief Executive Director

Abdul Waheed

Malik Riffat Mahmood

AVM Mohammad Athar Shams (Retd) Lt Gen Naveed Mukhtar (Retd)

Director

Chairman



STATEMENT OF CASH FLOWS

FOR THE YEAR ENDED 31 DECEMBER 2022

- ASKARI GENERAL INSURANCE CO. LTD

		Operator's Fund		Participants' Takaful Fun	
		2022	2021	2022	2021
Ор	erating Cash Flows		Rupees in tl	nousand	
a)	Takaful activities				
	Contribution received	-	- "	416,345	381,749
	Re-takaful Contribution paid	-	-	(157,726)	(103,658
	Claims paid	-	-	(188,617)	(142,396
	Re-takaful and other recoveries received	-	-	33,447	22,200
	Commission paid	(42,937)	(42,695)	-	
	Re-takaful rebate received	-	-	37,295	21,182
	Wakala fee received/ (paid)	167,881	156,074	(167,881)	(156,074
	Modarib's share received / (paid)	5,541	6,514	(5,541)	(6,514
	Management / Direct expenses paid	(89,976)	(77,993)	(7,500)	(7,775
	Net cash generated from underwriting activities	40,509	41,900	(40,178)	8,714
b)	Other operating activities:		***************************************	•	
	Income tax paid	(14,158)	(18,774)	-	(2,384
	Other expenses paid	(184)	(478)	-	
	Other operating payments	(4,158)	(18)	(345)	(7,211
	Other operating receipts	5,006	1,369	20,851	(2,525
	Net cash (outflows) / inflow from other operating activities	(13,494)	(17,901)	20,506	(12,120
Tota	al cash generated from / (used in) all operating activities	27,015	23,999	(19,672)	(3,406
c)	Investment activities:			······································	
	Profit / return received	4,414	2,084	6,456	2,236
	Dividend received	10,918	8,262	16,153	8,88
	Payment for investments	(11,882)	(14,151)	(13,434)	(14,756
	Proceeds from disposals of investments	21,832	7,915	14,998	6,008
	Fixed capital expenditure	(802)	(37)	-	
Tota	al cash generated from / (used in) investing activities	24,481	4,073	24,173	2,369
d)	Financing activities:			······································	
	Payment against Ijarah	(4,798)	(5,611)	-	
	Pay-out in respect of Dividend	(21,508)	(22,209)	-	
Tota	al cash used in financing activities	(26,306)	(27,820)	-	
Net	t cash generated from / (used in) all activities	25,189	252	4,501	(1,037
Cas	sh and cash equivalents at beginning of the year	66,887	66,635	106,862	107,899
Cas	sh and cash equivalents at end of the year	92,076	66,887	111,363	106,862

Malik Riffat Mahmood

Chief Financial Officer President & Chief Executive Director

Abdul Waheed

Director

AVM Mohammad Athar Shams (Retd) Lt Gen Naveed Mukhtar (Retd) Chairman



EMENT OF **CASH FLOWS**

FOR THE YEAR ENDED 31 DECEMBER 2022

ANNUAL REPORT 2022

	Operator ³	's Fund	Participants' 7	akaful Fund
	2022	2021	2022	2021
Reconciliation to Profit and Loss Account:		Rupees in t	housand	
Operating cash flows	27,015	23,999	(19,672)	(3,406)
Depreciation expense	(468)	(410)	-	-
Dividend income	10,918	8,262	16,153	8,881
Increase in assets other than cash	18,953	5,423	131,870	75,710
Increase in liabilities other than running finance	(17,807)	(2,352)	(101,640)	(75,624)
Unrealized gain on investments held for trading	5,072	1,301	5,556	2,215
Investment income	3,794	3,312	2,783	2,365
Other income	4,532	2,151	6,492	1,804
Tax paid	14,158	18,774	-	2,384
Decrease in deposit against vehicle ljarah	(4,799)	(5,611)	-	-
Profit/ surplus for the year	61,368	54,849	41,542	14,328
Attributed to				
Participants' Takaful Fund	-	-	41,542	14,328
Operator's Fund	61,369	54,849	-	-
	61,369	54,849	41,542	14,328

Definition of cash:

Cash comprises of cash in hand, bank balances, stamp in hand and short term placements with banks which are readily convertible to cash in hand and which are used in the cash management function on a day-to-day basis.

	•	Operator's Fund		akaful Fund
	2022	2021	2022	2021
		Rupees in t		
Cash and other equivalents	-	=	320	191
Current and other accounts	92,076	66,887	111,043	106,671
	92,076	66,887	111,363	106,862

The annexed notes 1 to 37 form an integral part of these financial statements.

Chief Financial Officer President & Chief Executive Director

Abdul Waheed

Malik Riffat Mahmood

marianshams

AVM Mohammad Athar Shams (Retd) Lt Gen Naveed Mukhtar (Retd)

Director

Chairman



STATEMENT OF STATEMENT OF CHANGES IN OPERATOR'S **FUND AND PARTICIPANTS' TAKAFUL FUND**

FOR THE YEAR ENDED 31 DECEMBER 2022

ASKARI GENE	ERAL INSI	IRANCE	COL	TD

		Operator	's Fund	
	Statutory Fund	Available-for- sale investments revaluation reserve	Accumulated Profit Surplus	Total
		Rupees in t	housand	
Balance as at January 01, 2021	50,000	530	160,449	210,979
Total comprehensive income for the year			•	
Profit for the year	-	-	39,438	39,438
Other comprehensive income for the year	-	61	-	61
	-	61	39,438	39,499
Changes in Operator's Fund				
Transfer of Profit to the Company	-	-	(22,209)	(22,209)
Balance as at December 31, 2021	50,000	591	177,678	228,269
Balance as at January 01, 2022	50,000	591	177,678	228,269
Total comprehensive income for the year			•	
Profit for the year	-	-	42,167	42,167
Other comprehensive income for the year	-	(887)	-	(887)
	-	(887)	42,167	41,280
Changes in Operator's Fund				
Transfer of Profit to the Company	-	-	(21,508)	(21,508)
Balance as at December 31, 2022	50,000	(296)	198,337	248,041
		Participants' T	akaful Fund	
	Cede Money	Available-for- sale investments revaluation reserve	Accumulated Profit	Total
		Rupees in t	housand	
Balance as at January 01, 2021	1,000	497	35,322	36,819
Total comprehensive income for the year				
Surplus for the year	-		14,328	14,328
Other comprehensive income for the year	-	226	-	226
	-	226	14,328	14,554
Balance as at December 31, 2021	1,000	723	49,650	51,373
Balance as at January 01, 2022	1,000	723	49,650	51,373
Total comprehensive income for the year				
Surplus for the year	-	-	41,542	41,542
Other comprehensive income for the year	-	(606)	-	(606)
	-	(606)	41,542	40,936
Balance as at December 31, 2022	1,000	117	91,192	92,309

The annexed notes 1 to 37 form an integral part of these financial statements.

Chief Financial Officer President & Chief Executive Director

Abdul Waheed

Malik Riffat Mahmood

Director

mallanshans

AVM Mohammad Athar Shams (Retd) Lt Gen Naveed Mukhtar (Retd)





NOTES TO AND FORMING PART

OF THE FINANCIAL STATEMENTS

FOR THE YEAR ENDED 31 DECEMBER 2022

ANNUAL REPORT 2022

1 LEGAL STATUS AND NATURE OF BUSINESS

Askari General Insurance Company Limited ("the Operator") was incorporated under the Companies Ordinance, 1984 (Repealed with the enactment of Companies Act, 2017 on May 30, 2017) on 12 April, 1995. The Operator is registered in Pakistan Stock Exchange and is engaged in general insurance business. The registered office and principal place of the Operator is located at AWT Plaza, Rawalpindi.

The Operator has been allowed to undertake Window Takaful Operations (WTO) on 10 August 2015 by Securities and Exchange Commission of Pakistan under SECP Takaful Rules 2012 to carry on General Window Takaful Operations in Pakistan.

For the purpose of carrying on the takaful business, the Operator has formed a Waqf/ Participants' Takaful Fund (PTF) under the Waqf deed. The Waqf deed governs the relationship of Operator and participants for management of takaful operations.

2 BASIS OF PREPARATION AND STATEMENT OF COMPLIANCE

These financial statements of the WTO have been prepared in accordance with approved accounting and reporting standards as applicable in Pakistan. Approved accounting standards comprise of such International Financial Reporting Standards (IFRS) issued by the International Accounting Standards Board (IFAS) and Islamic Financial Accounting Standards (IFAS) issued by the Institute of Chartered Accountants of Pakistan as are notified under the Companies Act, 2017, provisions of and directive issued under the Companies Act, 2017, the Insurance Ordinance, 2000, the Takaful Rules, 2012 and the General Takaful Regulations, 2019. In case requirements differ, the provisions or directives of the Companies Act, 2017, Insurance Ordinance, 2000 the Takaful Rules, 2012, the General Takaful Accounting Regulations, 2019 shall prevail.

These financial statements reflect the financial position and results of operations of both the Operator's Fund (OPF) and Participants' Takaful Fund (PTF) in a manner that the assets, liabilities, income and expenses of the Operator and PTF remain separately identifiable.

2.1 Basis of measurement

These financial statements have been prepared under the historical cost convention except for certain financial instruments which are stated at their fair values.

2.2 Functional and presentation currency

These financial statements are presented in Pak Rupees which is the Operator's functional and presentation currency. All financial information presented in Pak Rupees has been rounded to the nearest thousand.

2.3 Standards, interpretations and amendments to accounting and reporting standards as applicable in Pakistan that are effective in the current year

The following amendments are effective for the year ended December 31, 2022. These amendments are either not relevant to the Company's operations or are not expected to have significant impact on the Company's financial statements other than certain additional disclosures.



NOTES TO AND FORMING PART

OF THE FINANCIAL STATEMENTS

FOR THE YEAR ENDED 31 DECEMBER 2022

ASKARI GENERAL INSURANCE CO. LTD

Effective from Accounting period beginning on or after

Amendments to IAS 16 'Property, Plant and Equipment' - Proceeds before intended use

January 01, 2022

Amendments to IAS 37 'Provisions, Contingent Liabilities and Contingent Assets' -

January 01, 2022

Onerous Contracts — cost of fulfilling a contract

Amendment to IFRS 16 'Leases' - Covid-19 related rent concessions extended beyond

April 01, 2021

June 30, 2021

Annual Improvements to IFRS Standards 2018-2020 Cycle - IFRS 16 "Leases"

January 01, 2022

Standards, interpretations and amendments to the accounting and reporting standards as applicable in Pakistan that are not yet effective

The following amendments are effective for accounting periods, beginning on or after the date mentioned against each of them. These amendments are either not relevant to the Company's operations or are not expected to have significant impact on the Company's financial statements other than certain additional disclosures.

Effective from Accounting period beginning on or after

Amendments to IAS 1 'Presentation of Financial Statements' - Disclosure of accounting policies January 01, 2023

Amendments to IAS 8 'Accounting Policies, Changes in Accounting Estimates

January 01, 2023

and Errors' - Definition of accounting estimates Amendments to 'IAS 12 Income Taxes' - deferred tax related to assets and liabilities arising

from a single transaction.

January 01, 2023

January 01, 2024

Amendments to IFRS 16 'Leases' -Clarification on how seller-lessee subsequently measures sale and leaseback transactions

Amendments to IFRS 10 and 28 - Sale or Contribution of Assets between an Investor and

its Associate or Joint Venture

Deferred indefinitely

Other than the aforesaid amendments, IASB has also issued the following standards which have not been adopted locally by the Securities and Exchange Commission of Pakistan:

- IFRS 1 First Time Adoption of International Financial Reporting Standards
- IFRS 17 Insurance Contracts
- IFRS 9 Financial Instruments

IFRS 9 'Financial Instruments' has become applicable, however as an insurance company, the management has opted temporary exemption from the application of IFRS 9 as allowed by International Accounting Standards Board (IASB) for entities whose activities are predominantly connected with insurance. Additional disclosures, as required by the IASB, for being eligible to apply the temporary exemption from the application of IFRS 9 are given below:

The tables below set out the fair values as at the end of reporting period and the amount of change in the fair value during that period for the following two groups of financial assets separately:

(a) Financial assets with contractual terms that give rise on specified dates to cash flows that are solely payments of principal and interest (SPPI) on the principal amount outstanding, excluding any financial asset that meets the definition of held for trading in IFRS 9, or that is managed and whose performance is evaluated on a fair value basis, and



NOTES TO AND FORMING PART

OF THE FINANCIAL STATEMENTS

FOR THE YEAR ENDED 31 DECEMBER 2022

ANNUAL REPORT 2022

(b) All other financial assets

Operator's Fund

	Fail the	SPPI test		Pass the SPPI t	est
	Fair Value	Change in unrealized gain / (loss) during the period	Carrying Value	Cost less Impairment	Change in unrealized gain / (loss) during the period
		Ru	pees in thou	sands	
Financial assets					
Cash and Bank*	-	-	92,076	-	-
Investment in equity securities -					
available-for-sale	155,471	5,072	-	-	-
Investment in debt securities -					
available-for-sale*	-	-	20,176	-	176
Loans and other receivables*	-	-	1,339	-	-
Total	155,471	5,072	113,591	-	176.00

Participation Takaful Fund

	Fail the	SPPI test		Pass the SPPI	test
	Fair Value	Change in unrealized gain / (loss) during the period	Carrying Value	Cost less Impairment	Change in unrealized gain / (loss) during the period
	Rupees in thousands				
Financial assets					
Cash and Bank*	-	-	111,363	-	
Investment in equity securities -					
available-for-sale	184,629	5,556	-	-	
Investment in debt securities -			•		•
available-for-sale*	-	-	15,117	-	
Loans and other receivables*	=	=	878	=	
Total	184,629	5,556	127,358	-	

^{*} The carrying amount of these financial assets measured applying IAS 39 are a reasonable approximation of their fair values.



NOTES TO AND FORMING PART

OF THE FINANCIAL STATEMENTS

FOR THE YEAR ENDED 31 DECEMBER 2022

ASKARI GENERAL INSURANCE CO. LTD

3 SUMMARY OF SIGNIFICANT ACCOUNTING POLICIES

The accounting policies applied in the preparation of these financial statements are set out below:-

3.1 Property and Equipments

These are stated at cost less accumulated depreciation and impairment losses, if any, except for capital work in progress which is stated at cost less impairment losses, if any. Depreciation is charged on depreciable amount over the estimated useful life.

Depreciation is charged on monthly basis where full depreciation is charged in the month of addition and no depreciation is charged in the month of disposal.

Subsequent costs are included in the asset's carrying amount or recognised separate asset, as appropriate, only when it is probable that future economic benefits associated with the items will flow to the Company and the cost of the item can be measured reliably. All other repair and maintenance costs are charged to the profit and loss account in the year in which they are incurred. The gain or loss on disposal or retirement of an asset represented by the difference between the sale proceeds and the carrying amount of the asset is recognised as an income or expense.

3.2 Takaful contracts

Takaful contracts are those contracts where the Participants' Takaful Fund (PTF) has accepted significant Takaful risk from another party (the participants) by agreeing to compensate the participants if a specified uncertain future event adversely affects the policyholders.

Once a contract has been classified as a Takaful contract, it remains a Takaful contract for the remainder of its lifetime, even if the Takaful risk reduces significantly during this period, unless all rights and obligations are extinguished or expired.

The Operator underwrites non-life takaful contracts that can be categorised into Fire and Property Damage, Marine, Aviation and Transport, Motor, health and accident and Miscellaneous contracts. Contracts may be concluded for a fixed term of one year, for less than one year and in some cases for more than one year. However, most of the contracts are for twelve months duration. Takaful contracts entered into by the Operator under which the contract holder is another Takaful Operator (inwards retakaful) of a facultative nature are included within the individual category of takaful contracts, other than those which fall under Treaty. The takaful risk involved in these contracts is similar to the contracts undertaken by the Operator as takaful operator.

Fire and Property takaful contracts mainly compensate the customers for damage suffered to their property. Customers who undertake commercial activities on their premises could also receive compensation for the loss of earnings caused by the inability to use the covered properties in their business activities (business interruption cover).

Marine, Aviation and Transport class of business provides coverage against loss and damage to goods in transit by any means of conveyance, physical loss or damage to aircraft, ships, and liabilities to third parties and passengers arising from their use.

Motor takaful covers physical loss or damage to the vehicle and liabilities to third parties as provided under the requirements of the Motor Vehicle Ordinance, 1965.



NOTES TO AND FORMING PART

OF THE FINANCIAL STATEMENTS

FOR THE YEAR ENDED 31 DECEMBER 2022

ANNUAL REPORT 2022

All other takaful contracts like cash in hand, cash in transit, personal accident, infidelity, public liabilities, crop, livestock, travel, bankers and other financial institutions packages, product liabilities, professional indemnity, workers compensation etc. are included under Miscellaneous takaful cover.

3.3 Deferred commission expense

Commission incurred in obtaining and recording are deferred and recognised as an asset. These costs are charged to the profit and loss account based on the pattern of recognition of contribution revenue.

3.4 Reserve for unearned contribution

The unearned portion of contribution net of Wakala fee is set aside as a reserve. Unearned Contribution determined as a ratio of the unexpired period of the policy and the total period, both measured to the nearest day, as specified in the Insurance Accounting Regulations, 2017.

3.5 Contribution deficiency reserves

The Operator is required as per the General Takaful Accounting Regulations, 2019, to maintain a provision in respect of contribution deficiency for the class of business where the unearned contribution reserve is not adequate to meet the expected future liability, after retakaful recoveries from claims, and supplementary expenses expected to be incurred after the reporting date in respect of the unexpired takaful contracts in that class of business at the reporting date. The movement in the contribution deficiency reserve is recorded as an expense in the profit and loss account.

The Operator determines adequacy of liability of contribution deficiency by carrying out analysis of its loss ratio of expired period of contracts. The liability of contribution deficiency in relation to accident and health takaful contracts is based on actuary recommendation.

No provision has been made as the unearned contribution reserve for each class of business as at the year end is adequate to meet the expected future liability after retakaful from claims and other expenses, expected to be incurred after the reporting date in respect of policies in force at reporting date.

3.6 Retakaful contracts held

The Operator cedes retakaful in the normal course of business for the purpose of limiting its net loss potential through the diversification of its risks. Assets, liabilities, income and expense arising from ceded retakaful contracts are presented separately from the assets, liabilities, income and expense from the related takaful contracts because the retakaful arrangements do not relieve the PTF from its direct obligation to its policyholders.

3.7 Outstanding claims including incurred but not reported (IBNR)

The liability for IBNR is computed through Chain Ladder Method (Development technique) in light of the guidelines issued by Insurance Division of SECP vide its Circular 9 of 2016 dated March 09, 2016 for estimation of IBNR claims reserve, the liability for IBNR for all classes of business is based on actuary recommendation. Any significant change in assumption used event may affect the management's judgment which could affect the provision made for IBNR. Reinsurance recoveries against outstanding claims and salvage recoveries are recognized as an asset and are measured at the amount expected to be received.

3.8 Amount due to / from retakaful operators

Amount due to / from retakaful operators are carried at cost less provision for impairment, if any. Cost represents the fair value of the consideration to be received / paid in the future for services rendered.



NOTES TO AND FORMING PART

OF THE FINANCIAL STATEMENTS

FOR THE YEAR ENDED 31 DECEMBER 2022

ASKARI GENERAL INSURANCE CO. LTD

3.9 Segment reporting

The Operator's operating businesses are recognised and managed separately according to the nature of services provided with each segment representing a strategic business unit that serves different markets.

3.10 Cash and cash equivalents

Cash and cash equivalents comprise cash and bank balances, stamps in hand and call deposits with maturities of three months of less from the acquisition date that are subject to an insignificant risk of changes in their fair value, and are used by the Operator in the management of its short-term commitments.

3.11 Revenue recognition

- a) Contribution income under a policy is recognised over the period of takaful net of wakala fee.
- b) Wakala fee charged from PTF is recognised upfront.
- c) Rebate from retakaful operators is recognised at the same time of takaful of underlying takaful policy by the Operator.
- d) Dividend income is recognised when the right to receive the dividend is established.
- e) Profit on Islamic investment products is recognised on an accrual basis.
- f) Gain / loss on sale of available for sale investments are included in profit and loss account.

3.12 ljarah

ljarah rentals are recognised as an expense on accrual basis as an when the rental become due.

3.13 Investments

3.13.1 Classification

The classification of financial assets is determined at initial recognition and depends on the purpose for which the financial assets were acquired. Currently, the financial assets of the Operator are classified into the following categories:

a) In equity securities

Investments in equity securities are carried at through there fair value. At each reporting date, the Company measures the investments at there fair value with any increase or decrease charged to Profit and Loss Account. Upon disposal the proceeds less fair value at the previous reporting date is charged to Profit and Loss.

b) In debt securities

These are investments with fixed or determinable payments and fixed maturities which the Company has the intention and ability to hold till maturity. Provision for impairment against debt securities is made in accordance with the requirements of the law. In case of unquoted equity securities, the breakup value of the security should be considered to determine impairment amount. Premium or discount on debt securities classified as available for sale and held to maturity is amortised using effective interest method and taken to the profit and loss account. Where the fair value of the debt security is available, unrealised gains/losses are recognised in other comprehensive income and upon disposal are reclassified to profit and loss.



NOTES TO AND FORMING PART

OF THE FINANCIAL STATEMENTS

FOR THE YEAR ENDED 31 DECEMBER 2022

ANNUAL REPORT 2022

c) In term deposit

These are investments with fixed or determinable payments and fixed (short term) maturities which the Company has the intention and ability to hold till maturity.

Investments which are designated at fair value through profit or loss upon initial recognition

d) Loans and receivables

Loans and receivables comprise cash and bank deposits, contribution due but unpaid, amounts due from other Takaful & Retakaful operators and sundry receivables.

3.14 Offsetting of financial assets and liabilities

A financial asset and financial liability other than those relating to takaful contract is offset and net amount is reported in the balance sheet when the operator has a legally right to set-off the recognised amounts and it intends either to settle on the net basis or to realise the asset and settle the liability simultaneously.

3.15 Provisions

Provisions are recognised when the Operator has a legal or constructive obligation as a result of a past event and it is probable that outflow of resources embodying economic benefits will be required to settle the obligation and a reliable estimate can be made of the amount of obligation. However, the provision are reviewed at balance sheet date and adjusted to reflect current best estimates.

3.16 Taxation

Current

Provision of current tax is based on the taxable income for the year determined in accordance with the prevailing law for taxation of income. The charge for current tax is calculated using prevailing tax rates or tax rates expected to apply to the profit for the year, if enacted. The charge for current tax also include adjustments, where considered necessary, to provision for tax made in previous years arising from assessments finalized during the current year for such years.

Deferred

Deferred tax is accounted for using the balance sheet liability method in respect of all temporary differences at the balance sheet date between the tax bases and carrying amounts of assets and liabilities for financial reporting purposes. Deferred tax liabilities are generally recognized for all taxable temporary differences and deferred tax assets are recognized to the extent that it is probable that taxable profits will be available against which the deductible temporary differences unused tax losses and tax credits can be utilized. Deferred tax assets and liabilities are measured at the tax rates that are expected to apply to the year when the asset is realized or the liability is settled, based on the tax rates (and tax laws) that have been enacted or substantively enacted at the balance sheet date. Deferred tax is charged or credited to the profit and loss account, except in the case of items credited or charged to other comprehensive income or equity in which case it is included in other comprehensive income or equity.

3.17 Takaful surplus

Takaful surplus attributable to the participants is arrived after charging all direct cost and setting aside various reserves.



NOTES TO AND FORMING PART

OF THE FINANCIAL STATEMENTS

FOR THE YEAR ENDED 31 DECEMBER 2022

ASKARI GENERAL INSURANCE CO. LTD

3.18 Impairment of assets

The carrying amount of assets are reviewed at each reporting date to determine whether there is any indication of impairment of any asset or group of assets. If such indication exists, the recoverable amount of asset is estimated. An impairment loss is recognised whenever the carrying amount of an asset exceeds its recoverable amount. The recoverable amount is the higher of an asset fair value less cost to sell and value in use. Impairment losses are recognised in profit and loss account.

3.19 Management expenses

Expenses allocated to the takaful business represents directly attributable expenses. Expense not directly allocable to takaful business are charged to OPF and allocated on the basis of gross contribution written during the year.

3.20 Qard-e-Hasna

Qard-e-Hasna is provided by Operator's fund to PTF in case of deficit or to fulfill cash flow requirements.

4 CRITICAL ACCOUNTING ESTIMATES AND JUDGEMENTS

The preparation of financial statements in conformity with approved accounting standards requires management to make judgements, estimates and assumptions that effect the application of policies and reported amounts of assets and liabilities, income and expenses.

The judgements, estimates and assumptions are based on historical experience, current trends and various other factors that are believed to reasonable under the circumstances, the results of which form the basis of making the estimates about carrying values of assets and liabilities that are not readily apparent from other sources.

Actual results may differ from these estimates. The estimates and underlying assumptions are reviewed on an ongoing basis. Revisions to accounting estimates are recognised in the period in which the estimate revised if the revision effects only that period or in the revision and future periods if the revision affects both current and future periods.

In particular, the matters involving a higher degree of judgment or complexity, or areas where assumptions and estimates are significant to the financial statements are:

- Reserve for unearned contribution	3.4
- Contribution deficiency reserve	3.5
- Provision for outstanding claims (including IBNR)	3.7
- Useful lives of fixed assets	5.1

			2022	2021
		Note	Rupees in tho	
5	PROPERTY AND EQUIPMENT			
•••••	Operating assets	5.1	943	608
			943	608



NOTES TO AND FORMING PART

OF THE FINANCIAL STATEMENTS

		ŏ	Cost			Depi	Depreciation		Written down	Useful life
	As at January 1, 2022	Additions / (Disposals)	Adjustments	As at December 31, 2022	As at January 1, 2022	For the year	(Disposals) / Adjustments	As at December 31, 2022	value as at December 31, 2022	(years)
					Rupees in	Rupees in thousand				
Furniture & fixtures	504	163	1	299	465	02	(238)	297	370	5
Office equipment	1,080	282	1	1,362	511	397	(119)	789	573	ဇ
	1,584	445	1	2,029	926	467	(357)	1,086	943	
					16	2001				
					7					
	As at	Additions /	Cost / Adjustments	As at December	As at	Dep For the	Depreciation the (Disposals) / Adjustments	/ As at	Written down value as at December	Useful life (years)
	2022			31, 2022	2022		•		31, 2022	
					Rupees ii	Rupees in thousand				
Furniture & fixtures	504	1		504	375	06	-	465	39	5
Office equipment	1,043	37		1,080	191	320	-	511	569	က
	1,547	37		1,584	999	410		926	809	
INVESTMENTS IN EQUITY SECURITIES	တ္သ		ž	Note	20	2022			2021	
				Cost/ Carrying value		Impairment/ Ca provision	Carrying value	Cost/ Carrying value	Impairment/ provision	Carrying value
OPERATOR'S FUNE							edny	Rupees in thousand		
Available-for-sale										
Mutual funds			6,1		2,500	1	2,500	2,500	1	2,500
Unrealized loss on revaluation							(899)	_	_	(253)
					2,500		1,832	2,500	1	2,247
At fair value through profit or loss										
Others										
Mutual funds			6.2		150,399	5,072	155,471	139,818	1,301	141,119
				15	150,399	5,072	155,471	139,818	1,301	141,119
PARTICIPANTS' TAKAFUL FUND										
At fair value through profit and loss										
Related Parties				-						
Mutual funds			Ó	6.3	38,329	1,567	39,897	37,792	537	38,329
Othore										
Wutual funds				6.3 14	140,743	3,989	144,732	127,846	1,678	129,524



OPERATING ASSETS - OPF

NOTES TO AND FORMING PART

OF THE FINANCIAL STATEMENTS

FOR THE YEAR ENDED 31 DECEMBER 2022

ASKARI GENERAL INSURANCE CO. LTD.

6.1	Available-for-sale - OPF	Number of sha	ares / units	202	22	202	21
	Open-end mutual funds	2022	2021	Cost	Carrying value	Cost	Carrying value
					Rupees in	thousand	
	AKD Islamic Stock Fund	50,940	50,940	2,500	1,832	2,500	2,247
			=	2,500	1,832	2,500	2,247
6.2	Fair value through profit and loss - held for trading - OPF						
	Others						
	Open-end mutual funds						
	ABL Islamic Income Fund	3,141,338	2,934,448	33,187	33,822	30,828	31,074
	JS Islamic Income Fund	449,145	424,991	47,888	50,084	44,874	45,359
	NBP Islamic Mahana Amadani Fund	4,054,884	3,772,784	42,230	43,582	39,046	39,395
	Alhamra Islamic Income Fund	256,383	238,699	27,094	27,983	25,070	25,291
				150,399	155,471	139,818	141,119
6.3	Fair value through profit and loss - held for trading - PTF						
	Related Parties						
	Open-end mutual funds						
	AWT (PIML) Islamic Income Fund	355,726	355,726	38,329	39,897	37,792	38,329
	Others					<u>.</u>	
	Open-end mutual funds		•	•			
	AKD Islamic Income Fund	758,373	704,048	39,466	41,277	36,371	36,763
	Atlas Islamic Income Fund	60,329	55,957	31,638	32,705	29,021	29,426
	HBL Islamic Income Fund	299,575	276,005	31,948	33,059	28,651	29,532
	ABL Islamic Cash Fund	3,769,080	3,380,235	37,691	37,691	33,802	33,802
				140,743	144,732	127,845	129,523



NOTES TO AND FORMING PART

OF THE FINANCIAL STATEMENTS

FOR THE YEAR ENDED 31 DECEMBER 2022

ANNUAL REPORT 2022

7	INVESTMENTS IN I	DEBT SECURITIES							
				2022			2021		
			Cost	Impairment / provision	Carrying value	Cost	Impairment / provision	Carrying value	
					Rupees in t	housand			
	Operator's Fund								
	Available-for-sale	······			·····				
	Sukuks	7.1	20,000	-	20,000	35,000	-	35,000	
	Profit on revaluation	n	-		176		=	1,084	
			20,000	-	20,176	35,000	-	36,084	
	Participants' takafu	l fund		······································	······································		······		
	Available-for-sale		•		•	•			
	Sukuks	7.2	15,000	-	15,000	25,000	=	25,000	
	Surplus on revalua	tion	•		117	•		723	
			15,000	-	15,117	25,000	-	25,723	
7.1	Sukuks -OPF								
	Investee Name	Profit Rate	Number of ce	ertificates	202	22	202	21	
			2022	2021	Cost	Carrying value	Cost	Carrying value	
			······································	•••••••••••••••••••••••••••••••••••••••	Rupees in t	thousand	•		
	Meezan Bank Ltd.	Based on monthly Shariah pool	5	5	5,000	5,000	5,000	5,000	
	The Hub Power Co. Ltd.	3 Month KIBOR Plus 190 bps	150	300	15,000	15,176	30,000	31,084	
					20,000	20,176	35,000	36,084	
7.2	Sukuks -PTF								
	Meezan Bank Ltd.	Based on monthly Shariah pool	5	5	5,000	5,000	5,000	5,000	
	The Hub Power Co. Ltd.	3 Month KIBOR Plus 190 bps	100	200	10,000	10,117	20,000	20,723	
					15,000	15,117	25,000	25,723	
8	LOANS AND OTHE	R RECEIVABLES - CO	ONSIDERED GO	OOD	Operator	's Fund	Participants'	akaful Fund	
					2022	2021	2022	2021	
	Receivable against s	sale of asset			546	578	-	-	
	Deposit against ljaral	h - vehicles			5,347	4,636	-	-	
	Accrued investment	income		•	555	437	287	252	
	Other receivable				238	3,751	591	3,433	



NOTES TO AND FORMING PART

OF THE FINANCIAL STATEMENTS

FOR THE YEAR ENDED 31 DECEMBER 2022

ASKARI GENERAL INSURANCE CO. LTD

		Operator	's Fund	Participants'	Takaful Fund
		2022	2021	2022	2021
			Rupees in t	housand	
9	TAKAFUL / RETAKAFUL RECEIVABLES	<u></u>			
	Due from takaful contract holders	-	-	90,902	57,165
	Provision against doubtful balances	-	-	(222)	(222)
				90,680	56,943
	Due from other Takaful/Retakaful Operators 9.1	-	1,204	23,628	24,324
	Provision against doubtful balances	-	-	(1,171)	(1,171)
		-	1,204	22,457	23,153
		-	1,204	113,137	80,096
9.1	This includes contribution amounting to Rs.1.19 million(2021: R	s.(0.04) million) rece	ivable from the asso		gs as follows:
9.1	This includes contribution amounting to Rs.1.19 million(2021: R	s.(0.04) million) rece	ivable from the asso	ociated undertakin	gs as follows:
9.1		s.(0.04) million) rece	ivable from the asso 2022 Rup	ociated undertakin	gs as follows: 2021
9.1	Askari Guards (Private) Limited	s.(0.04) million) rece	ivable from the asso 2022 Rup	ociated undertakin ees in thousand	2021 d (28
9.1		s.(0.04) million) rece	ivable from the asso 2022 Rup 1,	ociated undertakin	gs as follows: 2021
9.1	Askari Guards (Private) Limited	s.(0.04) million) rece	2022 Rup 1,	ociated undertakin ees in thousand 182	gs as follows: 2021 d (28) (12)
9.1	Askari Guards (Private) Limited		2022 Rup 1,	ees in thousand	gs as follows: 2021 d (28) (12)
	Askari Guards (Private) Limited	Operator	2022 Rup 1, 1, 's Fund	ees in thousand 182 5 187 Participants' 2022	gs as follows: 2021 d (28 (12 (40
	Askari Guards (Private) Limited Mobil Askari Lubricants Pakistan Ltd	Operator	2022 Rup 1, 1, 25 Fund 2021	ees in thousand 182 5 187 Participants' 2022	gs as follows: 2021 d (28 (12 (40) Takaful Fund 2021
	Askari Guards (Private) Limited Mobil Askari Lubricants Pakistan Ltd RECEIVABLE / (PAYABLE) (Current account between OPF and PTF)	Operator 2022	2022 Rup 1, 1, 25 Fund 2021 Rupees in the association of the associati	pociated undertaking ees in thousand 182 5 187 Participants' 2022 housand	gs as follows: 2021 d (28 (12 (40) Takaful Fund 2021 (43,630)
	Askari Guards (Private) Limited Mobil Askari Lubricants Pakistan Ltd RECEIVABLE / (PAYABLE) (Current account between OPF and PTF) Wakala fee	Operator 2022 57,453	ivable from the associated from the associated Rup 1, 1, 2, 2, 3, 4, 6, 3, 6,	pociated undertaking ees in thousand 182 5 187 Participants' 2022 housand (57,453)	gs as follows: 2021 d (28 (12 (40) Takaful Fund 2021 (43,630) 408
9.1	Askari Guards (Private) Limited Mobil Askari Lubricants Pakistan Ltd RECEIVABLE / (PAYABLE) (Current account between OPF and PTF) Wakala fee	Operator 2022 57,453 (408)	2022 Rup 1, 1, 28 Fund 2021 Rupees in the association of the associati	pociated undertaking ees in thousand 182 5 187 Participants' 2022 housand (57,453) 408	gs as follows: 2021 d (28) (12) (40) Takaful Fund



NOTES TO AND FORMING PART

OF THE FINANCIAL STATEMENTS

FOR THE YEAR ENDED 31 DECEMBER 2022

ANNUAL REPORT 2022

				Operator	's Fund
11	DEFERRED TAXATION			2022	2021
	Deferred (credit) / debit arising in respect of:			Rupees in	thousand
	Unrealised gain on available-for-sales investments			(163)	241
	Provision for refund of wakala fee against doubtful balances	•		(135)	(118)
				(298)	123
		Operator	's Fund	Participants'	Takaful Fund
		2022	2021	2022	2021
12	PREPAYMENTS		Rupees in t	housand	
	Prepaid retakaful contribution ceded - PTF	-	-	80,464	69,546
	Others - OPF	201	306	-	-
		201	306	80,464	69,546
13	CASH & BANK				
	Cash and cash equivalent	•			
	- Stamps in hand	-	-	320	191
	Cash at bank				
	- Savings account	92,076	66,887	111,043	106,671
		92,076	66,887	111,363	106,862
		Operator	's Fund	Participants'	Takaful Fund
		2022	2021	2022	2021
14	TAKAFUL/RETAKAFUL PAYABLES		Rupees in t	housand	
	Due to takaful participants / retakaful payable	6,336	5,849	123,605	152,580
		6,336	5,849	123,605	152,580
15	OTHER CREDITORS AND ACCRUALS				
	Agents' commission payable	21,898	14,918	-	-
	Federal takaful fee payable	-		593	409
	Federal excise duty payable	161	138	7,796	7,099
	Tax deducted at source	517	576	380	317
	Accrued expenses	1,084	784	-	-
	Others	8,262	11,453	1,958	2,189
		31,922	27,869	10,727	10,014



NOTES TO AND FORMING PART

OF THE FINANCIAL STATEMENTS

FOR THE YEAR ENDED 31 DECEMBER 2022

ASKARI GENERAL INSURANCE CO. LTD -

16 CONTINGENCIES AND COMMITMENTS

Contingency

There is no contingency as at 31 December 2022 (31 December 2021:Nil)

Commitments

The Operator's commitment under Ijarah arrangement with Meezan Bank Limited is Rs.18.58 million (31 December 2021: Rs.15.02 million). The contracts have a term of five years.

	Future Minimum Ijarah (lease) payments are as under:	Operator's I	Fund
		2022	2021
		Rupees in tho	ousand
	Not later than 1 year	4,313	3,359
	Later than 1 year but not later than 5 years	14,262	11,658
		18,575	15,017
	ljarah payments recognized in expense during the year	4,088	1,293
		Participants' Tak	aful Fund
		2022	2021
		Rupees in tho	ousand
17	NET CONTRIBUTION		
	Written Gross Contribution	457,887	402,676
	Less: Wakala fee	(181,704)	(158,218)
	Contribution Net of Wakala Fee	276,183	244,458
	Add: Unearned contribution reserve opening - net	106,276	111,207
	Less: Unearned contribution reserve closing - net	(120,076)	(106,276)
	Contribution earned	262,383	249,389
	Less: Retakaful Contribution ceded	195,321	160,645
	Add: Prepaid retakaful contribution opening	69,546	55,297
	Less Prepaid retakaful contribution closing	(80,464)	(69,546)
	Retakaful expense	184,403	146,396
	Net contribution	77,980	102,993
18	RETAKAFUL REBATE		
	Retakaful Rebate income	49,891	35,966
	Add: Unearned retakaful rebate opening	16,340	11,956
	Less: Unearned retakaful rebate closing	(19,255)	(16,340)
	Rebate from retakaful operators	46,976	31,582



NOTES TO AND FORMING PART

OF THE FINANCIAL STATEMENTS

FOR THE YEAR ENDED 31 DECEMBER 2022

ANNUAL REPORT 2022

	Participants' Tak	aful Fund
	2022	2021
NET CLAIMS	Rupees in tho	usand
Claim paid	188,617	142,396
Add: Outstanding claims including IBNR closing	140,103	132,662
Less: Outstanding claims including IBNR opening	(132,662)	(106,671)
 Claim expense	196,058	168,387
 Less: Retakaful and other recoveries received	81,958	38,100
Add: Retakaful and other recoveries in respect of		
outstanding claims - closing	65,667	49,895
Less: Retakaful and other recoveries in respect of		
outstanding claims - opening	(49,895)	(42,448)
Retakaful and other recoveries revenue	97,730	45,547
Net claims expense	98,328	122,840

19.1

The Company maintains adequate reserves in respect of its takaful business in order to protect against adverse future claims experience and developments. The uncertainties about the amount and timing of claim payments are normally resolved within one year. The following table shows the development of the claims over a period of time. All amounts are presented in gross numbers before retakaful.

Accident Year	2017 & prior	2018	2019	2020	2021	2022	Total
			-	Rupees in tho	ousand		
At the end of accident year	55,696	131,923	129,870	161,125	178,941	227,535	885,090
One year later	21,915	31,858	51,377	89,496	79,780	-	274,427
Two years later	933	2,632	5,810	20,432	-	-	29,808
Three years later	377	677	768	-	-	-	1,823
Four years later	24	163	-	-	-	-	187
Five year later	41	-	-	-	-	-	41
Current estimate of cumulative claims	41	163	768	20,432	79,780	227,535	328,720
Less: Cumulative payments to date	10	8	42	9,759	59,065	119,733	188,617
Liability recognized in statement of financial position	31	155	726	10,673	20,715	107,802	140,103

19.2 The provision for IBNR on the basis of actuarial valuation carried out as at December 31, 2022 amounted to Rs.58,997 thousands (2021: Rs. 35,905 thousands).



OF THE FINANCIAL STATEMENTS

FOR THE YEAR ENDED 31 DECEMBER 2022

ASKARI GENERAL INSURANCE CO. LTD

		Operator's	Fund
		2022	2021
		Rupees in th	ousand
20	COMMISSION EXPENSE		
	Commission paid or payable	52,575	45,970
	Add: Deferred commission expense opening	19,685	18,063
	Less: Deferred commission expense closing	(23,012)	(19,685)
	Commission expense	49,248	44,348
21	WAKALA FEE		
	The Operator manages the general takaful operations for the participal 35% for marine and aviation, 45% for motor, 25% for health and accide written as wakala fee against the services as follows:		
•	Gross wakala fee	181,704	158,218
	Add: Uneamed wakala fee opening	69,082	69,283
	Less: Unearned wakala fee closing	(80,661)	(69,082)
	Net wakala fee income	170,125	158,419
		Operator's	Fund
		2022	2021
22	GENERAL ADMINISTRATIVE AND MANAGEMENT EXPENSES	Rupees in th	ousand
	Employee benefit cost - Note 22.1	61,824	55,210
	Rent	12,896	10,340
	Communication	2,085	1,292
	Printing and stationery	2,883	1,811
	Travelling and entertainment	1,585	1,050
	Depreciation	467	410
	Repairs and maintenance	2,386	2,112
	Utilities	5,399	3,600
	Legal and professional charges - business related	-	1,371
	Bank charges	21	19
	Vehicle Ijarah expenses	4,088	1,255
	Miscellaneous	1,002	976
		94,636	79,446



OF THE FINANCIAL STATEMENTS

FOR THE YEAR ENDED 31 DECEMBER 2022

NNUAL REP	ORI 2022			–	
				perator's Fund	2021
22.1	Employee benefit cost	······································	2022 Dur	pees in thousar	
22.1	Employee benefit cost		ոսբ	Dees in thousar	iu
	Salary, allowances and other benefits		57	,252	53,500
	Charges for post employment benefits		4,	572	1,71C
			61,	,824	55,210
			Partic	ipants' Takaful I	Fund
			2022		2021
23	OTHER DIRECT EXPENSES		Rup	ees in thousar	nd
	Tracker installation and monitoring charges	<u>.</u>	7	,411	7,665
	Inspection charges			-	10
	Bank Charges			89	100
			7,500		7,775
		Operator	's Fund	Participants'	Takaful Fund
		2022	2021	2022	2021
			Rupees in	thousand	
24	INVESTMENT INCOME				
	Income from equity securities - Held for trading				
	- Dividend income	10,918	8,262	16,153	8,881
	Income from debt securities - Held to maturity				
	- Return on fixed income securities	3,794	3,312	2,783	2,365
		14,712	11,574	18,936	11,246
	Net unrealized gains on investment				
	- Net unrealized gains on investments at fair value				
	through profit or loss - held for trading	5,072	1,301	5,556	2,215
	Total investment income	19,784	12,875	24,492	13,461
25	OTHER INCOME	<u></u>	<u>.</u>		
	Return on bank balances	4,532	2,151	6,492	2,291
	Miscellaneous	1,499	298	1,227	=
		6,031	2,449	7,719	2,291



OF THE FINANCIAL STATEMENTS

FOR THE YEAR ENDED 31 DECEMBER 2022

ASKARI GENERAL INSURANCE CO. LTD

26	MODARIB'S FEE				
	The Operator manages the participants' investm	ents as a Modarib	's and charge 40	0% Modarib's share	of the investmen
	income earned by PTF.				
				Operator's	Fund
			······································	2022	2021
27	DIRECT EXPENSES			Rupees in th	ousand
	Auditors' remuneration			303	303
	Shariah Compliance Auditors' remuneration			181	181
				484	484
28	TAXATION				
	For the year				
	Current			18,781	15,529
	Deferred			421	(118)
				19,202	15,411
28.1	Relationship between tax expense and	2022	2021	2022	2021
20.1	accounting profit	Effective to	ax rate - %	Rupees ir	thousand
	Profit for the year before taxation			61,369	54,849
	Tax at the applicable rate	33.00	29.00	20,252	15,906
	Effect of items that are not considered		•		
	in determining taxable income - net	(1.71)	(0.90)	(1,050)	(495
		31.29	28.10	19,202	15,411
				Executi	ves
				2022	2021
29	COMPENSATION OF EXECUTIVES			Rupees in th	
	Managerial remuneration			1,311	1,296
	Bonus			385	-
	Charge to defined benefit plan			_	-
	Rent and house maintenance			581	582
	Utilities			129	129
	Conveyance			489	402
	Provident fund			108	-
	Others			44	-
				3,047	2,409

Executives mean employees, other than the Chief Executive and Directors, whose basic salary exceed twelve hundred thousand rupees in a financial year.



OF THE FINANCIAL STATEMENTS

FOR THE YEAR ENDED 31 DECEMBER 2022

ANNUAL REPORT 2022

30 RELATED PARTY TRANSACTIONS

The related parties comprise of directors, major shareholders, key management personnel, entities under common control, entities with common directors and employees retirement benefit funds. The transactions with related parties are carried out at commercial terms and conditions except for compensation to key management personnel which are on employment terms.

Balance due from associated undertakings are disclosed in note 9 to the financial statements. Transaction with related parties during the year are as follows:

	2022	2021
	Rupees in the	ousand
Askari Guards (Private) Limited		
Contribution written (including government levies and stamp duties)	1,210	1,802
Contribution received during the year	0	1,774
Takaful benefits paid	571	49
Mobil Askari Lubricants Pakistan Limited		
Contribution written (including government levies and		
stamp duties)	3,895	3,326
Contribution received during the year	3,878	3,314
Takaful benefits paid	648	1,878
Askari Life Assurance Co. Limited		
Contribution written (including government levies and stamp duties)	358	383
Contribution received during the year	358	383
Takaful benefits paid	8	128
Army Welfare Trust		
Contribution written (including government levies and stamp duties)	-	631
Contribution received during the year	8	631
Investment in AWT (PIML) Islamic Income Fund	2,104	1,209
Army Welfare Sugar Mills		
Contribution written (including government levies and stamp duties)	2,210	175
Contribution received during the year	2,210	175
Askari Development and Holdings (Pvt) Limited		
Contribution written (including government levies and stamp duties)	1,014	_
Contribution received during the year	1,014	-
Others		
Employees' retirement benefits	3,331	3,008



OF THE FINANCIAL STATEMENTS

FOR THE YEAR ENDED 31 DECEMBER 2022

SEGMENT INFORMATION

31

ASKARI GENERAL INSURANCE CO. LTD

2022 - OPF & PTF						
Participants' Takaful Fund		For	the year ended D	For the year ended December 31, 2022		
	Fire and property damage	Marine, aviation and transport	Motor	Accident and Health	Miscellaneous	TOTAL
			Rupees in thousand	thousand		
Contribution receivable (inclusive of Federal Excise Duty, Federal Takaful Fee and Stamp duty)	144,035	84,524	251,129	21,945	28,039	529,672
Less: Federal Excise Duty	(17,129)	(9,912)	(32,140)	1	(3,331)	(62,512)
Federal Takaful Fee	(1,150)	(689)	(2,124)	(217)	(215)	(4,395)
Stamp dufy	(62)	(4,597)	(211)	1	(8)	(4,878)
Gross written contribution	125,694	69,326	216,654	21,728	24,485	457,887
Gross direct contribution	112,857	68,521	210,631	21,728	21,142	434,879
Facultative inward contribution	12,837	805	6,023	•	3,343	23,008
Takaful contribution earned	116,680	64,809	207,589	19,444	23,986	432,508
Wakala expense	(40,417)	(22,470)	(92,783)	(4,861)	(9,594)	(170,125)
Takaful contribution ceded to retakaful operators	(100,360)	(46,822)	(23,915)	1	(13,306)	(184,403)
Net takaful contribution	(24,097)	(4,483)	90,891	14,583	1,086	77,980
Retakaful Rebate income	26,339	13,570	3,933	1	3,134	46,976
Net underwriting income	2,242	6,087	94,824	14,583	4,220	124,956
Takaful daims	(64,296)	(14,139)	(98,527)	(6,155)	(12,941)	(196,058)
Takaful claims recovered from retakaful operators	58,653	10,879	19,982	1	8,216	97,730
Net takaful claims	(5,643)	(3,260)	(78,545)	(6,155)	(4,725)	(98,328)
PTF Direct expense	(26)	(14)	(7,450)	(5)	(2)	(7,500)
Net takaful claims and expenses	(5,669)	(3,274)	(82,995)	(6,160)	(4,730)	(105,828)
Underwriting result	(3,427)	5,813	8,829	8,423	(510)	19,128
Net investment income						24,492
Other income						7,719
Mudarib's share						(9,797)
Surplus for the year						41,542
			As at 31 December 2022	ember 2022		
Segment assets	105,053	45,765	152,469	15,885	24,656	343,828
Unallocated assets						311,988
Total assets						655,816
Segment liabilities	92,347	50,454	252,028	38,059	33,643	466,531
Unallocated liabilities						96,976
Total liabilities						563,507



OF THE FINANCIAL STATEMENTS

FOR THE YEAR ENDED 31 DECEMBER 2022

ANNUAL REPORT 2022

Operator's Fund		Po	r the year ended	For the year ended 31 December 2022		
	Fire and property damage	Marine, aviation and transport	Motor	Accident and Health	Miscellaneous	TOTAL
			Rupees in thousand	thousand		
Wakala Fee	40,417	22,470	92,783	4,861	9,594	170,125
	(20,631)	(11,439)	(14,161)	(571)	(2,446)	(49,248)
Management expenses	(15,491)	(8,636)	(61,554)	(3,359)	(5,596)	(94,636)
Segment result	4,295	2,395	17,068	931	1,552	26,241
'n						762'6
Investment income						19,784
Other income						6,031
Other expenses						(484)
Profit before tax for the year						61,369
					J	
			As at 31 December 2022	ember 2022		
Segment assets	24,080	12,165	37,509	2,024	4,278	80,056
Unallocated assets						286,904
						366,960
Segment liabilities	26,738	12,654	61,242	3,033	5,228	108,895
Unallocated liabilities						10,024
Total liabilities						118,919
					U	



OF THE FINANCIAL STATEMENTS

FOR THE YEAR ENDED 31 DECEMBER 2022

ASKARI GENERAL INSURANCE CO. LTD.

Participants' Takaful Fund		I.	For the year ended 31 December 2021	1 December 2021		
	Fire and property damage	Marine, aviation and transport	Motor	Accident and Health	Miscellaneous	TOTAL
			Rupees in thousand			
Contribution receivable (inclusive of Federal Excise Duty, Federal Takaful Fee and Stamp cluty)	108,177	69,046	225,490	25,170	35,142	463,025
Less: Federal Excise Duty	(12,067)	(7,910)	(28,157)	'	(4,495)	(52,629)
Federal Takaful Fee	(802)	(549)	(1,856)	(249)	(285)	(3,741)
Stamp duty	(20)	(3,767)	(156)	(F)	(5)	(3,979)
Gross written contribution	95,258	56,820	195,321	24,920	30,357	402,676
Gross direct contribution	81,226	54,824	185,709	24,920	24,565	371,244
Facultative inward contribution	14,032	1,996	9,612		5,792	31,432
Takaful contribution earned	89,741	46,160	192,352	45,543	34,012	407,808
Wakala expense	(31,052)	(15,824)	(86,536)	(11,386)	(13,621)	(158,419)
Takaful contribution ceded to retakaful operators	(75,693)	(31,012)	(27,034)	,	(12,657)	(146,396)
Net takaful contribution	(17,004)	(929)	78,782	34,157	7,734	102,993
Retakaful Rebate income	17,192	7,470	4,420	,	2,500	31,582
Net underwriting income	188	6,794	83,202	34,157	10,234	134,575
Takaful olaims	(25,605)	(7,724)	(93,445)	(28,981)	(12,633)	(168,388)
Takaful claims recovered from retakaful operators	17,894	5,446	16,967		5,241	45,548
Net takaful claims	(7,711)	(2,278)	(76,478)	(28,981)	(7,392)	(122,840)
PTF Direct expense	(33)	(12)	(2,708)	(14)	(8)	(2,775)
Net takaful claims and expenses	(7,744)	(2,290)	(84,186)	(28,995)	(7,400)	(130,615)
Underwriting result	(2,556)	4,504	(984)	5,162	2,834	3,960
Net investment income						13,461
Other income						2,291
Mudarib's share						(5,384)
Surplus for the year						14,328
			As at 31 December 202	mber 2021	J	
Segment assets	80,787	32,111	114,789	24,352	25,908	277,947
Unallocated assets						310,576
Total assets						588,523
Segment liabilities	74,939	37,638	231,689	72,354	39,853	456,473
Unallocated liabilities						80,677
Total liabilities						1000



OF THE FINANCIAL STATEMENTS

FOR THE YEAR ENDED 31 DECEMBER 2022

Fire and property Marine, aviation Motor Accident and Miscolar	Operator's Fund			For the year ended 31 December 2021	31 December 2021		
Rupees in thousand 31,062 15,824 86,536 11,386 (17,384) (17,384) (17,384) (17,384) (17,384) (17,384) (17,384) (17,384) (17,087) (5,372) (50,478) (7,034) (7,034) (17,097) (17,097) (17,097) (19,944)		Fire and property damage	Marine, aviation and transport	Motor	Accident and Health	Miscellaneous	TOTAL
31,062 15,824 86,536 11,386 (17,964) (8,111) (14,058) (1,286) (9,115) (5,372) (50,478) (7,034) 3,973 2,341 22,000 3,066 As at 31 December 2021 17,097 8,106 30,674 3,410				Rupees in t			
(17,964) (8,111) (14,058) (1,286) (9,115) (5,372) (50,478) (7,034) 3,973 2,341 22,000 3,066 As at 31 December 2021 17,097 8,106 30,674 3,410	Wakala Fee	31,052	15,824	86,536		13,621	158,419
(9,115) (6,372) (50,478) (7,034) (6,372) (50,478) (7,034) (7,0	Commission expense	(17,964)	(8,111)	(14,058)	(1,286)	(2,929)	(44,348)
3,973 2,341 22,000 3,066 As at 31 December 2021 17,097 8,106 30,674 3,410 19,944 9,090 52,446 3,148	Management expenses	(9,115)	(5,372)	(50,478)	(7,034)	(7,447)	(79,446)
As at 31 December 2021 17,097 8,106 30,674 3,410 19,944 9,090 52,446 3,148	Segment result	8,973	2,341	22,000	3,066	3,245	34,625
As at 31 December 2021 17,097 8,106 30,674 3,410 19,944 9,090 52,446 3,148							
As at 31 December 2021 17,097 8,106 30,674 3,410 19,944 9,090 52,446 3,148	Mudarib's share of PTF investment income						5,384
As at 31 December 2021 17,097 8,106 30,674 3,410 19,944 9,090 52,446 3,148	Investment income						12,875
As at 31 December 2021 17,097 8,106 30,674 3,410 19,944 9,090 52,446 3,148							2,449
As at 31 December 2021 17,097 8,106 30,674 3,410							(484)
As at 31 December 2021 17,097 8,106 30,674 3,410 19,944 9,090 52,446 3,148	Profit before tax for the year						54,849
78 at 51 December (2021) 17,097 8,106 30,674 3,410 19,944 9,090 52,446 3,148				C + C + C + C + C + C + C + C + C + C +	£000		
17,097 8,106 30,674 3,410 19,944 9,090 52,446 3,148				As at 31 Dece	ember 2021		
19,944 9,090 52,446 3,148		17,097	8,106	30,674	3,410	4,825	64,112
19,944 9,090 52,446 3,148	Unallocated assets						216,316
19,944 9,090 52,446 3,148							280,428
Unallocated liabilities Treat liabilities		19,944	060'6	52,446	3,148	5,222	89,850
Tata librilitae							13,073
							102,923



NOTES TO AND FORMING PART

OF THE FINANCIAL STATEMENTS

FOR THE YEAR ENDED 31 DECEMBER 2022

ASKARI GENERAL INSURANCE CO. LTD

32 FAIR VALUE OF FINANCIAL INSTRUMENTS

The following table shows the carrying amounts and fair values of financial assets and financial liabilities, including their levels in the fair value hierarchy for financial instruments measured at fair value. It does not include fair value information for financial assets and financial liabilities not measured at fair value if the carrying amount is a reasonable approximation of fair value.

32.1	Operator's Fund				2022				
		Held-for- trading	Available- for-sale	Loans and receivables	Other financial liabilities	Total	Level 1	Level 2	Level 3
				F	Rupees in thou	sand			
	Financial assets measured at fair value								
	Investment at fair value through profit and loss	155,471	-	-	-	155,471	155,471	-	-
	Investment at Available-for-sale	-	22,008	-	-	22,008	17,008	-	5,000
	Financial assets not measured at fair value		***************************************	•		***************************************	•	***************************************	••••••
	Cash and bank deposits	-	-	92,076	-	92,076	-	-	-
	Loans and other receivables*	-	-	6,686	-	6,686	-	-	-
	Receivable from PTF*	-	-	62,633	-	62,633	-	-	-
	Financial liabilities not measured at fair value		***************************************	•		***************************************	•	***************************************	••••••
	Takaful / Retakaful payables*		***************************************	•	(6,336)	(6,336)	-	-	-
	Other creditors and accruals*	-	-	-	(31,922)	(31,922)	-	-	-
		155,471	22,008	161,395	(38,258)	300,616	172,479		5,000



NOTES TO AND FORMING PART

OF THE FINANCIAL STATEMENTS

FOR THE YEAR ENDED 31 DECEMBER 2022

					2021				
		Held-for- trading	Available- for-sale	Loans and receivables	Other financial liabilities	Total	Level 1	Level 2	Level 3
				F	Rupees in thou	sand			
	Financial assets not measured at fair value								
	Investment at fair value through profit and loss	141,119	-	-	-	141,119	141,119	-	-
	Investment at Available-for-sale	-	38,331			38,331	33,331	-	5,000
	Financial assets not measured at fair value								
	Cash and bank deposits	-	-	66,887	-	66,887	-	-	-
	Loans and other receivables*	-	-	9,402	-	9,402	-	-	-
	Receivable from PTF	-	-	44,554	-	44,554	-	-	-
	Financial liabilities not measured at fair value	•	•			•••••••••••••••••••••••••••••••••••••••	•	•	
	Takaful / Retakaful payables*	-	-	-	(5,849)	(5,849)	•	•	
	Other creditors and accruals*	-	-	-	(27,869)	(27,869)	-	-	-
		141,119	38,331	120,843	(33,718)	266,575	174,450	-	5,000
32.2	Participants' Takaful Fund	2022							
		Held-for- trading	Available- for-sale	Loans and receivables	Other financial liabilities	Total	Level 1	Level 2	Level
		•	• • • • • • • • • • • • • • • • • • • •		Rupees in thou	ısand			
	Financial assets measured at fair value								
	Investment at fair value through profit and loss	144,732	-	-	-	144,732	144,732	-	•••••
	Investment at Available-for-sale	-	15,117	-	-	15,117	10,117	5,000	••••
	Financial assets not measured at fair value	•		•••••			•••••		
	Cash and bank deposits	_		111,363	-	111,363	-	-	
	Takaful / Retakaful receivables*		_	113,137	_	113,137	-	-	••••••
	Retakaful recoveries against outstanding claims*	-	-	_	65,667	65,667	_	-	
	Financial liabilities not measured at fair value -								
	Provision for outstanding claims (including IBNR)*	-	-	-	140,103	140,103	-	-	
	Takaful / Retakaful payables*	-	-	-	123,605	123,605	-	-	•••••
	Payable to OPF	-	-	-	62,633	62,633	-	-	
	Other creditors and accruals*	-	-	-	10,727	10,727	-	-	
		144,732		224,500					



NOTES TO AND FORMING PART

OF THE FINANCIAL STATEMENTS

FOR THE YEAR ENDED 31 DECEMBER 2022

ASKARI GENERAL INSURANCE CO. LTD

				2021				
	Held-for- trading	Available- for-sale	Loans and receivables	Other financial liabilities	Total	Level 1	Level 2	Level 3
	•	•		Rupees in thou	usand	•	•	•
Financial assets measured at fair value								
Investment at fair value through profit and loss	167,853	-	-	-	167,853	167,853	-	
Investment at Available-for-sale	-	25,723	-	-	25,723	20,723	5,000	•••••
Financial assets not measured at fair value		•				•	•	•••••
Cash and bank deposits	-	-	106,862	-	106,862	-	-	•••••
Takaful/Retakaful receivable*	-	-	80,096	=	80,096	-	-	•••••
Retakaful recoveries against outstanding claims*	-	-	49,895	-	49,895	-	-	
Loans and other receivables*	-	-	-	-	-	-	-	
Financial liabilities not measured at fair value		.	<u>.</u>		.			
Provision for outstanding claims (including		•	• • • • • • • • • • • • • • • • • • • •	(132,662)	(120 660)	•	•••••	•••••
IBNR)*	-	-	-	(132,002)	(132,002)	-	-	
Takaful / Retakaful payables*	=	=	=	(152,580)	(152,580)	=	Ξ	
Payable to OPF	-	-	-	(44,554)	(44,554)	-	-	•
Other creditors and accruals*	-	-	-	(10,014)	(10,014)	-	-	••••••
	167,853	25,723	236,853	(339,810)	90.619	188,576	5,000	

^{*} The Operator has not disclosed the fair value of these items because their carrying amounts are a reasonable approximation of fair value.

Fair value is the price that would be received to sell an asset or paid to transfer a liability in an orderly transaction between market participants at the measurement date.

The Operator measures fair values using the following fair value hierarchy that reflects the significance of the inputs used in making the measurements:

Level 1: Fair value measurements using quoted prices (unadjusted) in active markets for identical assets or liabilities.

Level 2: Fair value measurements using inputs other than quoted prices included within Level 1 that are observable for the asset or liability, either directly (i.e. as prices) or indirectly (i.e. derived from prices).

Level 3: Fair value measurements using inputs for the asset or liability that are not based on observable market data (i.e. unobservable inputs).



OF THE FINANCIAL STATEMENTS

FOR THE YEAR ENDED 31 DECEMBER 2022

ANNUAL REPORT 2022

33	STATEMENT OF SOLVENCY	Participants' Ta	kaful Fund
	Assets	2022	2021
		Rupees in th	ousand
	Investment		
	Equity securities	184,629	167,853
	Debt securities	15,117	25,723
	Loans and other receivables	878	3,685
	Takaful/Retakaful receivables	113,137	80,096
	Salvage recoveries accrued	3,900	9,576
	Retakaful recoveries against outstanding claims	65,667	49,895
	Deferred wakala fee	80,661	69,082
	Tax deducted at source	-	6,205
	Prepayments	80,464	69,546
	Cash & Bank	111,363	106,862
	Total Assets (A)	655,816	588,523
	In-admissible assets as par following clauses of section 32 (2)		
	of the Insurance Ordinance, 2000		
	Takaful and retakaful receivable for more than three months	51,299	31,074
	Receivable from related parties	1,188	(39
	Total In-admissible Assets (B)	52,487	31,035
	Total Admissible Assets (C=A-B)	603,329	557,488
	Total Liabilities		
	Underwriting Provisions		
	Outstanding benefits including IBNR	140,103	132,662
	Unearned contribution reserves	200,737	175,358
		19,255	
	Unearned retakaful rebate Contribution received in advance		16,340
		6,447	5,642
	Takaful/ Retakaful payable	123,605	152,580
	Payable to OPF	62,633	44,554
	Other creditors and accruals	10,727	10,014
	Total Liabilities (D)	563,507	537,150
	Total Net Admissible Assets (E=C-D)	39,822	20,338
		,	20,00



NOTES TO AND FORMING PART

OF THE FINANCIAL STATEMENTS

FOR THE YEAR ENDED 31 DECEMBER 2022

					ASKARI GENERAL IN	ISURANCE CO.
		Held to maturity	Available- for-sale	Fair value through P&L	Loans and receivables	Total
			i	Rupees in thousand	d	
34	MOVEMENT IN INVESTMENTS - OPF					
	At beginning of previous year	-	35,746	132,795	-	168,541
	Additions / Re-investments	-	2,500	7,023	-	9,523
	Disposals (sales and redemptions)	-	-	-	-	-
	Fair value net (loss)/gain	-	85	1,301	-	1,386
	Impairment losses	-	-	-	-	-
	At beginning of current year	-	38,331	141,119	-	179,450
	Additions / Re-investments	-		11,882	-	11,882
	Disposals (sales and redemptions)	-	(15,000)	(1,301)	-	(16,301)
	Fair value net gain	-		-		-
	Classified as availabale for sale	_	_	_		_
	Impairment gains	-	(1,323)	3,771	-	2,448
	At end of current year	-	22,008	155,471	-	177,479
35	MOVEMENT IN INVESTMENTS - PTF					•
	At beginning of previous year	-	25,497	154,525	-	180,022
	Additions / Re-investments	-	-	11,113	-	11,113
	Disposals (sales and redemptions)	=	-	-	=	-
	Fair value net gain	-	226	2,215	-	2,441
	At beginning of current year	-	25,723	167,853	_	193,576
	Additions / Re-investments	-	-	13,434	-	13,434
	Disposals (sales and redemptions)	-	(10,000)	-	-	(10,000)
	Fair value net loss	-	-	3,341	-	3,341
	Classified as availabale for sale	-	-	-	-	-
	Impairment losses		(606)	-	-	(606)
	At end of current year	-	15,117	184,628	-	199,745



NOTES TO AND FORMING PART

OF THE FINANCIAL STATEMENTS

FOR THE YEAR ENDED 31 DECEMBER 2022

ANNUAL REPORT 2022

36 MANAGEMENT OF TAKAFUL AND FINANCIAL RISK

36.1 Takaful risk

The principal risk that is faced under takaful contracts is the possibility that the covered event occurs, the uncertainty of the amount of the resulting claims i.e. the frequency and severity of claims and that the actual claims and benefit payments exceed the carrying amount of the takaful liabilities. By the very nature of the takaful contract, this risk is random and therefore unpredictable. The objective of the Operator is to ensure that sufficient reserves are available to cover these liabilities.

The Operator manages these risks through its underwriting strategy, adequate retakaful arrangements and proactive claims handling. The underwriting strategy aims to minimize takaful risks with a balanced mix and spread of business classes and by observing underwriting guidelines and limits. The Operator underwrites mainly property, motor, marine cargo and transportation and other miscellaneous business. These classes of takaful are generally regarded as short-term takaful contracts where claims are normally intimated and settled within a short time span, usually one year. This helps to mitigate takaful risk.

Underwriting limits are in place to enforce appropriate risk selection criteria. For example, the Operator has the right not to renew individual policies, it can impose deductibles and it has the right to reject the payment of a fraudulent claim. For large risks, particularly in property segment of business, risk inspections are carried out before accepting the risks. Similarly, in case of large risks, annual renewals are also preceded by on-site surveys. Where needed, risk mitigation measures are identified and communicated to the clients to improve the risk to an acceptable level.

Retakaful arrangements in place include treaty and facultative arrangements, on proportional and non-proportional basis and also include catastrophe cover. The effect of such retakaful arrangements is that the PTF may not suffer ultimate net takaful losses beyond the PTF's risk appetite in any one year.

The Operator's arrangement of retakaful is diversified such that it is neither dependent on a single retakaful operator nor the operations of the Operator are substantially dependent upon any single retakaful contract. The Operator obtains retakaful cover only from companies with sound financial health.

a) Frequency and severity of claims

The frequency and severity of claims can be affected by several factors like political violence, environmental and economical, atmospheric disturbances, natural disasters, concentration of risks, civil riots etc. The Operator manages these risk through the measures described above. The Operator has limited its exposure to catastrophic and riot events by use of retakaful arrangements.

The Operator also monitors concentration of risk by evaluating multiple risks covered in the same geographical location. For fire and property risk a particular building and neighbouring buildings, which could be affected by a single claim incident, are considered as a single location. For earthquake risk, a complete city is classified as a single location. Similarly, for marine risk, multiple risks covered in a single vessel voyage are considered as a single risk while assessing concentration of risk. The Operator evaluates the concentration of exposures to individual and cumulative takaful risks and establishes its retakaful policy to reduce such exposures to levels acceptable to the Operator. The concentration of risk by type of contracts is summarized below by reference of liabilities.



OF THE FINANCIAL STATEMENTS

FOR THE YEAR ENDED 31 DECEMBER 2022

		ASKARI GENER	RAL INSURANCE CC
2022	Gross sum takaful	Sum Retakaful	Net
	F	Rupees in thousand	
Fire and property damage	133,506,217	115,994,648	17,511,569
Marine, aviation and transport	169,903,645	77,689,993	92,213,652
Motor	15,583,974	1,044,129	14,539,845
Miscellaneous	5,055,589	3,239,243	1,816,340
	324,049,425	197,968,013	126,081,412
2021	Gross sum takaful	Sum Retakaful	Net
		Rupees in thousand	
Fire and property damage	96,677,267	83,739,011	12,938,256
Marine, aviation and transport	94,613,367	57,029,957	37,583,410
Motor	11,842,450	1,245,524	10,596,926
Miscellaneous	10,982,461	6,243,896	4,738,56
	214,115,545	148,258,388	65,857,15
The Operator's class wise major gross risk expos	sure is as follows:		
		2022	2021
		Rupees in	thousand
Class of business			
Fire and property damage		3,496,419	2,461,200
Marine, aviation and transport		3,000,000	3,000,00
Motor		334,000	138,92 ⁻
Miscellaneous		1,448,000	2,642,30

Since the Operator operates in Pakistan only, hence, all the takaful risks relate to policies written in Pakistan.



NOTES TO AND FORMING PART

OF THE FINANCIAL STATEMENTS

FOR THE YEAR ENDED 31 DECEMBER 2022

ANNUAL REPORT 2022

b) Sources of uncertainty in estimation of future claim payments

The key source of estimation uncertainty at the balance sheet date relates to valuation of outstanding claims, whether reported or not, and includes expected claims settlement costs. Considerable judgment by management is required in the estimation of amounts due to policyholders arising from claims made under takaful contracts. Such estimates are necessarily based on assumptions about several factors involving varying and possibly significant degrees of judgment and uncertainty and actual results may differ from management's estimates resulting in future changes in estimated liabilities. Qualitative judgments are used to assess the extent to which past trends may not apply in the future, for example one-off occurrence, changes in market factors such as public attitude to claiming and economic conditions. Judgment is further used to assess the extent to which external factors such as judicial decisions and government legislation affect the estimates.

In particular, estimates have to be made both for the expected ultimate cost of claims reported at the balance sheet date and for the expected ultimate cost of claims incurred but not reported (IBNR) at the balance sheet date. The details of estimation of outstanding claims (including IBNR) are given under note 3.7.

c) Key assumptions

The principle assumption underlying the liability estimation of IBNR and Premium Deficiency Reserves is that the Company's future claim development will follow similar historical pattern for occurrence and reporting. The management uses qualitative judgement to assess the extent to which past occurrence and reporting pattern will not apply in future. The judgement includes external factors e.g. treatment of one-off occurrence claims, changes in market factors, economic conditions, etc.

d) Changes in assumptions

The Company did not change its assumptions for the insurance contracts as disclosed in above (b) and (c).

e) Sensitivity analysis

The Operator believes that the claim liabilities under takaful contracts outstanding at the year end are adequate. However, these amounts are not certain and actual payments may differ from the claims liabilities provided in the financial statements. The impact on the PTF surplus of the changes in the claim liabilities net of retakaful is analysed below. The sensitivity to changes in claim liabilities net of retakaful is determined separately for each class of business while keeping all other assumptions constant.



NOTES TO AND FORMING PART

OF THE FINANCIAL STATEMENTS

FOR THE YEAR ENDED 31 DECEMBER 2022

ASKARI GENERAL INSURANCE CO. LTD

	Reve		Equ	iity
	2022	2021	2022	2021
10% increase in loss		Rupees in	thousand	
Fire and property damage	847	955	601	678
Marine aviation and transport	519	344	368	244
Motor	4,180	4,531	2,968	3,217
Health	955	1,632	678	1,159
Miscellaneous	943	815	670	579
	7,444	8,277	5,285	5,877

A 10% decrease would have had equal but opposite effect on the profit and loss account and Participants' Takaful Fund Equity.

f) Age-wise breakup of unclaimed Takaful benefits

			Age-wise	Breakup		
Particulars	Total amount	1 to 6 months	7 to 12 months	13 to 24 months	25 to 36 months	Beyond 36 months
			Rupees in t	thousand		
Claims not encashed	8,153	6,740	554	506	354	-

36.2 Financial risk

The Operator's activities expose it to a variety of financial risks: credit risk, liquidity risk and market risk (comprising of currency risk, profit rate risk and other price risk). The Operator's overall risk management policy focuses on the unpredictability of financial markets and seeks to minimize potential adverse effects on the Operator's financial performance.

The Board of Directors has overall responsibility for establishment and over sight of the Operator's risk management framework. There are Board Committees and Management Committees for developing and monitoring the risk management policies.

36.3 Credit risk

Credit risk is the risk, which arises with the possibility that one party to a financial instrument will fail to discharge its obligation and cause the other party to incur a financial loss. The management monitors exposure to credit risk through regular review of credit exposure, undertaking transactions with a large number of counter parties in various industries and by continually assessing the credit worthiness of counter parties.

Concentration of credit risk arises when a number of counterparties have a similar type of business activities. As a result, any change in economic, political or other conditions would affect their ability to meet contractual obligations in similar manner. Due to the nature of financial assets, the Operator believes it is not exposed to any major concentration of credit risk.



NOTES TO AND FORMING PART

OF THE FINANCIAL STATEMENTS

FOR THE YEAR ENDED 31 DECEMBER 2022

ANNUAL REPORT 2022

	Operator's	Fund	Participants' Ta	kaful Fund
	2022	2021	2022	2021
		Rupees in t	housand	
Bank deposits	92,076	66,635	111,363	106,862
Investments	177,479	168,541	199,746	193,576
Loans and Other Receivables	6,686	2,159	878	3,685
Takaful/Retakaful receivable	-	1,028	113,137	80,096
Retakaful recoveries				
against outstanding claims	-	-	65,667	49,895
Salvage recoveries accrued	-	-	3,900	9,576
Receivable from PTF	62,633	43,540	-	-
	338,874	281,903	494,691	443,690

The Operator does not hold any collateral against the above balances. Past due policies were not impaired as they relate to the number of policy holders and other Takaful/ retakaful operators for whom there is no recent history of default. The age analysis of gross receivables is as follows:

a)	Operator's Fund		2022			2021	
		Due from Other takaful/ retakaful Operators	Loans and other receivables	Aggregate	Due from Other takaful/ retakaful Operators	Loans and other receivables	Aggregate
				Rupees in t	housand		
	Upto 1 year	-	6,686	6,686	1,187	9,402	10,589
	1-2 years	-	-	-	11	-	11
	2-3 years	-	-	-	6	-	6
		-	6,686	6,686	1,204	9,402	10,606



OF THE FINANCIAL STATEMENTS

FOR THE YEAR ENDED 31 DECEMBER 2022

ASKARI GENERAL INSURANCE CO. LTD b) Participants' takaful fund 2022 Due from Retakaful Due from other Loans and recoveries takaful takaful/ other against Aggregate contract retakaful outstanding receivables holders operators claims Rupees in thousand Upto 1 year 82,515 17,222 47,715 878 148,331 5,099 1-2 years 8,277 10,112 23,487 7,909 1,307 2-3 years 110 6,493 1,348 Over 3 years 90,902 23,628 65,668 878 179,727 2021 Due from Retakaful Due from other Loans and recoveries takaful takaful/ against other Aggregate contract retakaful outstanding receivables holders operators claims Rupees in thousand Upto 1 year 53,395 17,635 35,896 3,685 110,611 3,586 4,372 13,563 21,521 1-2 years 436 2-3 years 184 2.317 2.937 57.165 24.324 49.895 3.685 135,069 The credit quality of Operator's bank balances and deposits can be assessed with reference to external credit ratings as follows: Rating Rating Financial institution Rating Operator's Fund Participants' Takaful Fund agency Short Long 2022 2021 2022 2021 term Rupees in thousand Askari Islamic Bank A1+ AA+ PACRA 60.640 36,497 22,079 9,558 Meezan Bank A-1+ AAA JCR-VIS 1,602 2,095 86,781 91,785 The Bank of Khyber Α1 Α PACRA 1,262 112 Al Barka Bank Ltd JCR-VIS A-1 Α+ 29,826 28,285 4 4 Faysal Bank Ltd A1+ AΑ **PACRA** 916 5,212 Bank Al-Habib Ltd A1 +AAA PACRA 10

92,076

66,887

111,042



106,671

NOTES TO AND FORMING PART

OF THE FINANCIAL STATEMENTS

FOR THE YEAR ENDED 31 DECEMBER 2022

ANNUAL REPORT 2022

The management monitors exposure to credit risk in contribution receivable from customers through regular review of credit exposure and prudent estimates of provisions for doubtful receivables.

The credit quality of amount due from other takaful & retakaful operators and retakaful recoveries against outstanding claims can be assessed with reference to external credit ratings as follows:

a)	Operator's Fund	2022	2021
		Takaful /	Takaful /
		Retakaful	Retakaful
		Receivable	Receivable
		Rupees in	thousand
	A or above		1,204
		-	1,204

b) Participants' takaful fund

	20	022	202	21
	Other Takaful / Retakaful Receivable	Retakaful recoveries against Outstanding claims	Other Takaful / Retakaful Receivable	Retakaful recoveries against Outstanding claims
			thousand	
A or above	23,628	65,667	24,324	49,895
	23,628	65,667	24,324	49,895

36.4 Liquidity risk

Liquidity risk is the risk that the Operator will encounter difficulty in meeting its obligations associated with financial liabilities. In respect of major loss event, there is also a liquidity risk associated with the timing differences between gross cash outflows and expected retakaful recoveries.

The objective of the Operator's liquidity management process is to ensure, as far as possible, that it will always have sufficient liquidity to meet its claim and other liabilities when due under both normal and stressed conditions without incurring unacceptable losses or risking damage to the Operator's reputation. It includes measuring and monitoring the future cash flows on daily, monthly and quarterly basis, maintaining sufficient cash reserves in bank accounts and a portfolio of highly marketable financial assets that can be easily liquidated in the event of an unforeseen interruption to cash flows.

The table below provides the maturity analysis of the Operator's liabilities as at balance sheet date. The contractual maturities of these liabilities at the year end have been determined on the basis of the remaining period at the balance sheet date to the contractual maturity date. Financial liabilities not having a contractual maturity are assumed to mature on the expected date on which these liabilities will be settled.



OF THE FINANCIAL STATEMENTS

FOR THE YEAR ENDED 31 DECEMBER 2022

- ASKARI GENERAL INSURANCE CO. LTD -

		202	2	
	Carrying amount	Contractual cash flows	Up to one year	More tha
		Rupees in t	housand	
Financial Liabilities - OPF				
Other creditors and accruals	31,922	31,922	31,922	
Takaful/retakaful payable	6,336	6,336	6,336	
	38,258	38,258	38,258	
Financial Liabilities - PTF				
Provision for Outstanding Claims (including IBNR)	140,103	140,103	140,103	
Takaful/retakaful payable	123,605	123,605	123,605	
Wakala fees payable	57,045	57,045	57,045	
Other creditors and accruals	10,727	10,727	10,727	
	331,480	331,480	331,480	
	Carrying amount	Contractual cash flows	Up to one year	More that
		Rupees in t	housand	
Financial Liabilities - OPF				
Other creditors and accruals	27,869	27,869	27,869	
Takaful/retakaful payable	5,849	5,849	5,849	
	33,718	33,718	33,718	
Financial Liabilities - PTF				
Provision for Outstanding Claims (including IBNR)	132,662	132,662	132,662	
Takaful/retakaful payable	152,580	152,580	152,580	
Wakala fees payable	43,222	43,222	43,222	
Other creditors and accruals	10,014	10,014	10,014	
	338,478	338,478	338,478	

36.5 Market risk

Market risk is the risk that the fair value or future cash flows of a financial instrument will fluctuate as a result of change in market prices such as profit rates, foreign exchange rates and equity prices.

The Operator limits market risk by maintaining a diversified portfolio and by continuous monitoring of developments in Government securities, equity and term finance certificates' markets. In addition, the Operator actively monitors the key factors that affect the underlying value of these securities.



D AND FORMING PART

FINANCIAL STATEMENTS

FOR THE YEAR ENDED 31 DECEMBER 2022

ANNUAL REPORT 2022

Profit rate risk is the risk that the fair value or future cash flows of financial instrument will fluctuate because of changes in market profit rates. The Operator has securities and deposits that are subject to profit rate risk. The Operator limits profit rate risk by monitoring changes in profit rates in the currencies in which its financial assets are denominated.

				2022	22			
	Effective rate % per	Interest / n	Interest / mark-up bearing financial instruments	financial	Non-interest	Non-interest / mark-up bearing financial instruments	ng financial	
	annum	Maturity up to one year	Maturity after one year	Sub total	Maturity up to one year	Maturity after one year	Sub total	Total
Financial assets				Rupees in thousand	thousand			
Operator's Fund								
Investments in equity securities		1	1	1	157,303	1	157,303	157,303
Investments in Sukuks	10,22% to 17,81%	1	20,176	20,176	1	1	1	20,176
Loans and other receivables		1	1	1	989'9	1	989'9	989'9
Takaful / re-takaful receivables		1	1	1	1	1	1	
Receivable from PTF		1	1		62,633	1	62,633	62,633
Cash and bank	3,99% to 7,75%	92,076	1	92,076	1	1	1	92,076
		92,076	20,176	112,252	226,622	-	226,622	338,874
Participants' Takaful Fund								
Investments in equity securities		ı	1	-	184,629	1	184,629	184,629
Investments in Sukuks	10,22% to 17,81%	1	15,117	15,117	1	1	1	15,117
Loans and other receivables		1	1	-	878	1	878	878
Takaful / re-takaful receivables		1	1		113,137	1	113,137	113,137
Re-takaful recoveries against								
outstanding claims		,	1	,	65,667	ı	65,667	65,667
Salvage recoveries accrued		1	1	-	3,900	1	3,900	3,900
Cash and bank	3.7% to 8.42%	111,043	,	111,043	320	1	320	111,363
		111,043	15,117	126,160	368,531		368,531	494,691
Financial liabilities								
Operator's Fund								
Takaful / re-takaful payables		1	1	1	(988'9)	1	(988'9)	(988'9)
Other creditors and accruals		-	-	-	(31,922)	1	(31,922)	(31,922)
					(38,258)		(38,258)	(38,258)
Participants' Takaful Fund								
Outstanding claims including IBNR		1	1	1	(140,103)	ı	(140,103)	(140,103)
Payable to OPF			1	1	(62,633)	1	(62,633)	(62,633)
Takaful / re-takaful payables		1	1	1	(123,605)	1	(123,605)	(123,605)
Other creditors and accruals		1	-	1	(10,727)	1	(10,727)	(10,727)
					(007 000)		(000/	(000 000)



Profit rate risk

OF THE FINANCIAL STATEMENTS

FOR THE YEAR ENDED 31 DECEMBER 2022

ASKARI GENERAL INSURANCE CO. LTD

	Effective rate % per	Interest / m	Interest / mark-up bearing financial instruments	financial	Non-interest	Non-interest / mark-up bearing financial instruments	ng financial	ļ.
	annum	Maturity up to one year	Maturity after one year	Sub total	Maturity up to one year	Maturity after one year	Sub total	lotal
Financial assets				Rupees in thousand	thousand			
Operator's Fund								
Investments in equity securities		1	1	1	143,366	1	143,366	143,36
Investments in Sukuks	7.28% to 9.37%	1	36,084	36,084	1	1	1	36,084
Loans and other receivables		1	1	1	9,402	1	9,402	9,40
Takaful / re-takaful receivables		1	1	1	1,204	1	1,204	1,204
Receivable from PTF		1	1	1	44,554	1	44,554	44,554
Cash and bank	2.51% to 7.75%	66,887	1	66,887	1	1	1	66,887
		66,887	36,084	102,971	198,526	,	198,526	301,497
Participants' Takaful Fund								
Investments in equity securities		1	1	1	167,853	1	167,853	167,853
Investments in Sukuks	7,28% to 9,37%	1	25,723	25,723	1	1	ı	25,72
Loans and other receivables			1		3,685	1	3,685	3,685
Takaful / re-takaful receivables		1	1	1	960'08	1	960'08	60'08
Re-takaful recoveries against								
outstanding claims			1	1	49,895	1	49,895	49,895
Salvage recoveries accrued		1	1	1	9,576	1	9,576	9/2/6
Cash and bank	2.51% to 7.75%	106,671	1	106,671	191	1	191	106,862
		106,671	25,723	132,394	311,296		311,296	443,690
Financial liabilities								
Operator's Fund								
Takaful / re-takaful payables		1	1	1	(5,849)	1	(5,849)	(5,849)
Other creditors and accruals			1	1	(27,869)	1	(27,869)	(27,869)
		1		1	(33,718)	-	(33,718)	(33,718)
Participants' Takaful Fund								
Outstanding claims including IBNR		11	,	1	(132,662)	1	(132,662)	(132,662)
Payable to OPF		1	1	1	(44,554)	1	(44,554)	(44,554)
Takaful / re-takaful payables		1	1	1	(152,580)	1	(152,580)	(152,580)
Other creditors and accruals		-	1	1	(10,014)	,	(10,014)	(10,014)
				,	(339 810)		(339.810)	(230 R10)

Cash flow sensitivity analysis for variable rate instruments

decrease in profit rates at period end, assuming that all other variables remain constant, the net income and accumulated profit would have been higher / lower The Operator is exposed to cash flow profit rate risk in respect of its cash and bank balances and Sukuk bonds. In case of 100 basis points (bp) increase / approximately by Rs 1.07 million (2021; Rs 0.97 million) in Operators' fund, Similarly, in case of Participants' Takaful Fund the net income and balance of Wadf PTF would have been higher / lower approximately by Rs 1.18 million (2021: Rs. 1.27 million)



OF THE FINANCIAL STATEMENTS

FOR THE YEAR ENDED 31 DECEMBER 2022

ANNUAL REPORT 2022

36.6 Price risk

Price risk is the risk that the fair value or future cash flows of financial instrument will fluctuate because of changes in market prices (other than those arising from profit rate risk or currency risk), whether those changes are caused by factors specific to the individual financial instrument or its issuer, or factors affecting all similar financial instruments traded in the market.

The following table summarises the Company's price risk as at December 31, 2022 and 2021. It shows the effects of an estimated increase of 10% in the market prices as on those dates. A decrease of 10% in the fair values of equity securities would affect it in a similar and opposite manner.

	Fair value	Price change	Effect on fair value
Operator's Fund	Rupees in thousand		Rupees in thousand
December 31, 2022	157,303	+10%	,
	157,303	-10%	(15,730)
December 31, 2021	143,366	+10%	14,337
	143,366	-10%	\ , , ,
Participants' Takaful Fund			
December 31, 2022	184,629	+10%	18,463
	184,629	-10%	\ , , ,
December 31, 2021	167,853	+10%	16,785
	167,853	-10%	(16,785)

36.8 Fair value

The fair value of all major financial assets is estimated to be not significantly different from their carrying values.

39 DATE OF AUTHORISATION FOR ISSUE

These financial statements were authorized for issue by the Board of Directors on its meeting held on _______.

Suleman Khalid
Chief Financial Officer

Abdul Waheed
President & Chief Executive

AVM Mohammad Athar Shams (Retd) **Director**

mallaisher

Lt Gen Naveed Mukhtar (Retd) Chairman



PATTERN OF **SHAREHOLDING**

AS AT 31 DECEMBER 2022

- ASKARI GENERAL INSURANCE CO. LTD -

No. of Shareholders	From	То	Shares Held	Percentage
304	1	100	11,929	0.0166
662	101	500	244,704	0.3403
189	501	1,000	144,457	0.2009
396	1,001	5,000	1,009,526	1.404
111	5,001	10,000	834,180	1.1602
54	10,001	15,000	656,095	0.9125
15	15,001	20,000	264,901	0.3684
10	20,001	25,000	228,677	0.318
10	25,001	30,000	280,009	0.3894
8	30,001	35,000	269,576	0.3749
3	35,001	40,000	109,023	0.1516
7	40,001	45,000	299,260	0.4162
8	45,001	50,000	389,055	0.5411
5	50,001	55,000	257,019	0.3575
3	55,001	60,000	175,476	0.244
3	60,001	65,000	191,347	0.2661
1	65,001	70,000	69,649	0.0969
2	70,001	75,000	147,000	0.2044
3	75,001	80,000	236,350	0.3287
1	80,001	85,000	81,500	0.1133
3	85,001	90,000	262,382	0.3649
1	90,001	95,000	94,000	0.1307
1	95,001	100,000	100,000	0.1391
2	100,001	105,000	202,970	0.2823
1	110,001	115,000	115,000	0.1599
1	115,001	120,000	117,530	0.1635
1	120,001	125,000	121,256	0.1686
3	125,001	130,000	388,500	0.5403
1	140,001	145,000	141,787	0.1972
1	145,001	150,000	150,000	0.2086
2	150,001	155,000	302,266	0.4204
2	175,001	180,000	352,291	0.49
2	180,001	185,000	365,812	0.5088
			······································	



PATTERN OF **SHAREHOLDING**

AS AT 31 DECEMBER 2022

ANNUAL F	REPORT	2022
----------	--------	------

No. of Shareholders	From	То	Shares Held	Percentage
1	185,001	190,000	188,025	0.2615
1	190,001	195,000	191,844	0.2668
2	195,001	200,000	397,225	0.5525
2	200,001	205,000	406,613	0.5655
1	205,001	210,000	205,938	0.2864
1	210,001	215,000	210,358	0.2926
2	225,001	230,000	457,733	0.6366
1	310,001	315,000	315,000	0.4381
1	370,001	375,000	374,000	0.5202
1	395,001	400,000	399,446	0.5555
1	505,001	510,000	506,810	0.7049
1	530,001	535,000	532,305	0.7403
1	560,001	565,000	563,000	0.783
1	595,001	600,000	599,390	0.8336
1	660,001	665,000	661,250	0.9197
1	775,001	780,000	779,533	1.0842
1	805,001	810,000	808,162	1.124
1	855,001	860,000	858,962	1.1946
1	1,495,001	1,500,000	1,495,508	2.0799
1	1,980,001	1,985,000	1,980,976	2.7551
1	3,110,001	3,115,000	3,113,267	4.3299
1	5,700,001	5,705,000	5,701,303	7.9293
1	42,540,001	42,545,000	42,541,720	59.1663
1842		Company Total	71,901,895	100



PATTERN OF **SHAREHOLDING**

AS AT 31 DECEMBER 2022

ASKARI GENERAL INSURANCE CO. LTD -

Particulars	No. of Shareholders	Shares Held	Percentage
Individuals	1,818	22,760,387	31.65%
Financial Institutions	1	4,562	0.01%
Mutual Funds	1	779,533	1.08%
Charitable Trust	4	42,600,734	59.25%
Others	18	5,756,679	8.01%
Total	1,842	71,901,895	100.00%
Held By			
Particulars	No. of Shareholders	Shares Held	Percentage
Associated companies, undertakings & related parties			
Army Welfare Trust	4	42,600,734	59.25%
Directors, CEO, their spouse & minor children			
Lt Gen Naveed Mukhtar (Retd)	1	3,521	0.00%
Rizwan Ullah Khan (Retd)	1	923	0.00%
AVM Mohammad Athar Shams (Retd)	1	3,521	0.00%
Brig Mukhtar Ahmed (Retd)	1	3,521	0.00%
Malik Riffat Mahmood	1	923	0.00%
Mohammad Munir Malik	1	725	0.00%
Saima Akbar Khattak	1	500	0.00%
Imran Iqbal	1	532,305	0.74%
Banks, Development Financial Institutions, Non Banking Financial Institutions, Insurance Companies, Modarabas & pension funds (other than specified above)			
Escorts Investment Bank Limited	1	4,562	0.01%
Mutual Funds			
CDC - Trustee AKD Opportunity Fund	1	779,533	1.08%
Shareholders holding five percent or more voting rights in the Company			
Muhammad Iqbal	1	5,701,303	7.93%
Individuals - local	1,755	14,435,933	20.08%
- foreign	54	2,077,212	2.89%
Others	18	5,756,679	8.01%
Total	1,842	71,901,895	100.00%
10301	1,042	7 1,001,000	100.0070

ANNUAL REPORT 2022

Notice is hereby given that the 28th Annual General Meeting (AGM) of the shareholders of Askari General Insurance Limited (the Company) will be held at Blue Lagoon, Rawalpindi on Friday April 28, 2023, at 11:00 a.m. to transact the following business:

Ordinary Business:

- 1. To confirm minutes of the 27th Annual General Meeting held on May 30, 2022.
- 2. To elect eight (8) Directors of the Company as fixed by the Board in their meeting held on 15 March 2023 in accordance with provision of section 159(1) of the Companies Act, 2017 for a period of three (3) years commencing from April 21, 2023. The total strength of Board of Directors shall be 9 including President & Chief Executive Officer of the Company, being a deemed Director under section 188 (3) of the Companies Act, 2017.

Following are the names of the retiring Directors, who are eligible for re-election:

- Lt Gen Naveed Mukhtar (Retd)
- AVM Mohammad Athar Shams (Retd)
- Rizwan Ullah Khan (Retd)
- Brig Mukhtar Ahmed (Retd)
- Mr. Malik Riffat Mehmood
- Mr. M. Munir Malik
- Mr. Imran Iqbal
- Ms. Saima Akbar Khattak
- 3. To receive, consider, approve and adopt the annual, Audited Financial Statements (Consolidated and Unconsolidated) of the Company for the year ended December 31, 2022 together with Chairman review, Directors' and Auditors' Reports thereon.

As required under section 223(7) of the Companies Act 2017, Financial statements of the Company have been uploaded on the website of the Company which can be downloaded from the following link:

https://www.agico.com.pk/reports.php

- 4. To consider and approve payment of final cash dividend of 29% (Rs. 2.9 per share) for the year ended December 31, 2022, as recommended by the Directors of the Company.
- 5. To appoint auditors for the year 2023 and to fix their remuneration. The Audit Committee and the Board of Directors have recommended reappointing Yousuf Adil & Co. Chartered Accountants as statutory auditors of the company.

Special Business:

6. To consider, and if deemed fit, pass the following Ordinary Resolution for the transmission of the Annual Audited Accounts through QR enabled code and weblink:

Resolved that "the circulation of Annual Balance Sheet, Profit & Loss Account, Auditors' Report and Directors' Report etc. ("Annual Audited Accounts") of AGICO to its members through QR enabled code and weblink instead of CD/DVD/USB thereof at their registered addresses, as per the Notification No. SRO 389 (I)/2023 dated March 21, 2023 issued by the Securities and Exchange Commission of Pakistan be and is hereby approved."

Further Resolved that "the annual audited financial statements be also circulated to members through email, in case email has been provided by the members of the company, without receiving consents from the members.

7. To transact any other business with permission of the Chairman.

By order of the Board

Haseeb Gul

Company Secretary

Rawalpindi April 07, 2023



ASKARI GENERAL INSURANCE CO. LTD -

IMPORTANT NOTES:

1. Participation by Shareholders

Arrangements have been made by Company to facilitate the participation of the shareholders in AGM through online video conference, in-person participation or through appointed proxies. To avail this facility, the shareholders are requested to please provide below particulars to our Company Secretary Office of the Company at cs@agico.com.pk before close of business hours on April 20, 2023.

Folio/CDC Account No	Name	CNIC No.	Cell No.	Email Address
				i control of the cont
				:
				4 Control of the Cont

The shareholders can also provide their comments/suggestions for the proposed agenda items of the AGM on email: cs@agico.com.pk.

2. Closure of Share Transfer Books

The Share Transfer Books of the Company will remain closed from April 21, 2023 to April 28, 2023 (both days inclusive). Transfers received at our Share Registrars, Messrs. THK Associate (Pvt.) Limited, 32-C Jami Commercial Street -2, DHA Phase 7, Karachi, at the close of business on April 20, 2023 will be treated in time for the purposes of entitlement of members to the final cash dividend and for attending and voting at the AGM.

3. Change of Address

Members of the Company are requested to immediately notify the change in address if any, and ask for consolidation of folio number, provided the member holds more than one folio, to the Share Registrar.

4. E-Voting / Voting by Postal Ballot

If the number of persons who offer themselves to be elected is more than the number of directors fixed under sub-section (1) of section 159 of the Companies Act, 2017, then the company shall provide its members with options of e-voting or voting by postal ballot in accordance with the provisions of the Companies (Postal Ballot) Regulations, 2018.

Shareholders who wish to participate through e-voting, kindly provide immediately through a letter duly signed by them, i.e. Name, Folio/ CDC Account No., E-mail address, contact number to the Share Registrar.

5. Deduction of Withholding Tax on the Amount of Dividend

Under Section 150 of the Income Tax Ordinance, 2001 withholding tax on dividend income will be deducted as follows:

For filers of Income Tax returns 15%

For non-filers of Income Tax returns 30%

To enable the Company to make tax deduction on the amount of cash dividend @ 15% instead of 30%, all the shareholders, including joint shareholders, whose names are not entered into the Active Tax-payers List (ATL) provided on the website of FBR, despite the fact that they, or their joint holders, are filers, are advised to make sure that their names are entered into ATL by the close of business on April 20, 2023.

6. Exemption from Tax and Deduction of Zakat:

Shareholders, who intend to claim exemption from tax and/or zakat (where applicable), are advised to ensure that they have provided valid tax exemption certificates and zakat declaration to their respective broker/company's shares registrar before April 20, 2023.



ANNUAL REPORT 2022

7. Taxation for Joint Shareholders

In order to ensure that holders of shares held in joint names or joint accounts are treated individually as filers or non-filers, all such shareholders are requested to provide shareholding proportions of principal shareholder and joint holder(s) in respect of shares held by them to our Share Registrar, on the address mentioned at end of notice, in writing before close of business on May 23, 2022 as per format given below.

Name of Principal Shareholder/Joint Holders	Shareholding proportions (%)	CNIC No. (copy to be attached)	Folio / CDS Account No.	Total Shares	Signature

NOTE: In the event of non-receipt of the information by April 20, 2023, each shareholder will be assumed to have equal proportion of shares and the tax will be deducted accordingly.

8. ELECTRONIC DIVIDEND MANDATE

Under section 242 of Companies Act, 2017, it is mandatory for all listed Companies to pay cash dividend to its shareholders only through electronic mode directly into the bank account designated by the entitled shareholders. In order to receive dividend directly into their respective bank account, shareholders are requested (if not already provided) to fill in Bank Mandate Form for Electronic Credit of Cash Dividend produced below and also on the Company's website and send it duly signed along with a copy of CNIC to the Share Registrar of the Company, THK Associates (Pvt.) Ltd., 32-C Jami Commercial Street-2, DHA Phase 7, Karachi, Pakistan, in case of physical shares.

In case shares are held in CDC, electronic dividend mandate form must be directly submitted to shareholder's brokers / participant / CDC account services.

In case of non-receipt of information, the Company will be obliged to withhold payment of dividend to such shareholders till provision of prescribed details.

Name of Company	
Folio No	
Name of Shareholder	
CNIC	
Contact No	
Email Address	
International Bank Account Number	PK
(IBAN -24 digit) Mandatory	
Bank's Name	
Branch Name/Address	
New Mailing Address	

Please also note that in compliance with section 244 of the Companies Act, 2017, after completion of required procedure, all dividends unclaimed for a period of three years from the date due and payable shall be deposited with the Federal Government.

9. Circulation of annual reports and notices of meetings:

In compliance with the Section 223(6) of Companies Act 2017, the Company has electronically transmitted the Annual Report 2022 through email to shareholders whose email addresses are available with the Company's Share Registrar, THK Associates



ASKARI GENERAL INSURANCE CO. LTD

(Private) Limited. In those cases, where email addresses are not available with the Company Share Registrar, THK Associates (Private) Limited, printed notice of AGM along with the weblink to download the said financial statements have been dispatched. The Company would provide hard copies of the Annual Report to the Shareholders on their demand at their registered addresses, free of cost, within one week of such request. Those members who desire to receive printed copy of Annual Report 2022 may send an email request to company secretary at cs@agico.com.pk

10. Conversion of Physical Shares into Book-Entry Form:

The Shareholders having physical shares may open CDC sub-account with any of the brokers or Investor Account directly with the Central Depository Company (CDC) of Pakistan Limited to have their physical shares converted into electronic form. This will facilitate them in many ways including safe custody and timely sale of shares. Additionally, Section 72 of the Companies Act, 2017 (Act) requires that after the commencement of the Act from a date notified by the Securities and Exchange Commission of Pakistan (SECP), a company having share capital, shall have shares in electronic form only. Every existing company shall be required to replace its physical shares with book-entry form in a manner as may be specified and from the date notified by SECP, within a period not exceeding four years from the commencement of the Act.

11. Unclaimed Dividend

As per provision of Section 244 of the Act, any shares issued, or dividend declared by the Company which have remained unclaimed/unpaid for a period of three years from the date on which it was due and payable are required to be deposited with Securities and Exchange Commission of Pakistan for the credit of Federal Government after issuance of notices to the shareholders to file their claim.

Shareholders, who by any reason, could not claim their dividend, if any, are advised to contact our Share Registrar, THK Associates (Private) Limited,32-C, Jami Commercial Street-2, DHA Phase 7, Karachi, to collect / enquire about their unclaimed dividend. In case, no claim is lodged with the company in the given time, the Company, after lapse of time period given in the newspaper, shall proceed to deposit the unclaimed/unpaid amount and shares with the Federal Government pursuant to the provision of Section 244(2) of the Act.

An updated list for unclaimed dividend/shares of the Company is available on the Company's website www.agico.com.pk

12. ELECTION OF DIRECTORS:

Statement of material facts under Section 166(3) of the Companies Act, 2017 with respect to Agenda Item No. 2

Section 166 of the Companies Act, 2017 provides that a statement of material facts is annexed to the notice of the general meeting called for the purpose of election of directors which shall indicate the justification for choosing the appointee for appointment as an independent director. The Company is required to have at least three independent directors on its Board in accordance with the Listed Companies (Code of Corporate Governance) Regulations, 2019. The persons to be elected as independent directors shall meet the criteria set out for independence under Section 166 of the Companies Act, 2017 and are listed on the data bank of independent directors maintained by Pakistan Institute of Corporate Governance duly authorized by Securities & Exchange Commission of Pakistan. Further, their selection shall be made based on their respective competencies, requisite skills, knowledge and experience and will be elected as per section 159 of the Companies Act, 2017.

Documents/information required to contest Election of Directors

Any person who seeks to contest the election of Directors shall, whether he/she is a retiring director or otherwise, file with the Company the following documents and information at its registered office not later than fourteen days before the day of the above said meeting:

- His/her Folio Number/CDC Investors Account Number/CDC Sub-Account Number;
- Notice of his/her intention to offer himself/herself for the election of directors in terms of Section 159(3) of the Companies Act, 2017;
- Consent to act as Director under:
 - a. Companies Act, 2017; and
 - b. Listed Companies (Code of Corporate Governance) Regulations, 2019;



ANNUAL REPORT 2022

- Profile along with his/her address to be placed on the website of the Company;
- An attested copy of CNIC or Passport (in case of foreigner);
- A declaration that he/she is not ineligible to become a director under:
 - a. Companies Act, 2017;
 - b. Listed Companies (Code of Corporate Governance) Regulations, 2019; and
 - c. Insurance Companies (Sound and Prudent Management) Regulations, 2012(Note).
 - d. Code of Corporate Governance for Insurers-2016
 - e. PSX Regulations
- He/she is aware of the duties and powers of a director under:
 - a. Companies Act, 2017;
 - b. Securities Act, 2015;
 - c. Listed Companies (Code of Corporate Governance) Regulations, 2019;
 - d. Listing of Companies and Securities Regulations of Pakistan Stock Exchange;
 - e. Memorandum and Articles of Association of the Company; and
 - f. Any other applicable laws/rules/regulations/codes etc.
 - Any other document/information he/she may think necessary.

Note: Annexures A, B & C can be downloaded from the Company's website under the tab "Election of Directors"

Approval from SECP is needed to become director of the Company.

13. Availability of Audited Financial Statement on Company's Website:

The audited financial statements of the Company for the year ended December 31, 2022 have been made available on the Company's website www.agico.com.pk

14. Statement Under Section 134(3) of the Companies Act, 2017 with respect to Agenda Item No. 6

The Securities and Exchange Commission of Pakistan ("SECP") through its Notification No. S.R.O 389(I)/2023 dated March 21, 2023, has allowed companies to circulate the annual balance sheet and profit and loss account, auditor's report and directors report, etc. ("annual audited financial statements") to its members through QR enabled code and weblink. A shareholder may request the Company Secretary or Share Registrar of the Company to provide hard copy of Annual Audited Accounts and the same will be provided at shareholder's registered addresses, free of cost within one week of the demand. In this regard, email address of the Company Secretary / Share Registrar will be placed on website of the Company. A shareholder may also prefer to receive hard copies for all future Annual Audited Accounts. In view of the above, it is proposed that the Ordinary Resolution at Agenda 6 of the Notice of AGM be passed.

None of the Directors of the Company have any personal interest in the afore said Special Business except in their capacity as Shareholders or Directors of the Company.

SPECIAL NOTES

A. For Attending the meeting:

- In case of individuals, the account holder or sub-account holder whose registration details are uploaded as per the Regulations shall authenticate his/her original valid Computerized National Identity Card (CNIC) or the original Passport at the time of attending the meeting.
- ii. The shareholders registered on CDC are also requested to bring their particulars, I.D numbers and account numbers in CDS.
- iii. In case of corporate entity, the Board of Directors' resolution/power of Attorney with specimen signature of the nominee shall be produced (unless it has been provided earlier) at the time of meeting.



ASKARI GENERAL INSURANCE CO. LTD

B. For appointment of proxies:

- i. A Member entitled to attend and vote at the Annual General Meeting may appoint another person as his proxy to attend and vote for him/her. No person shall act as proxy, who is not a member of the Company except that Government of Pakistan/Corporate entity may appoint a person who is not a member of the Company. If the member is corporate entity (other than Government of Pakistan) its common seal should be affixed on the instrument.
- ii. A member shall not be entitled to appoint more than one proxy to attend anyone meeting. If any member appoints more than one proxy for anyone meeting and more than one instruments of proxy are deposited with the company, all such instruments of proxy shall be rendered invalid. The instrument appointing a proxy duly completed, together with Power of Attorney or Board Resolution, if any, under which it is signed or a notarially certified copy thereof, should be deposited with the Company Secretary, Askari General Insurance Company Limited, 3rd Floor, AWT Plaza, The Mall, Rawalpindi, not later than 48 hours before the time of holding the meeting.
- iii. For attending the meeting and appointing proxies, CDC Account Holders will further have to follow the guidelines as laid down in Circular No. 1 of 2000 dated January 26, 2000, issued by Securities and Exchange Commission of Pakistan (SECP). The rights of the members and their proxies exercisable during meetings and all other relevant information are listed in S.137 of the Companies Act 2017, which can be easily accessed on the Securities and Exchange Commission of Pakistan (SECP) website.
- iv. In case of individuals, the account holder or sub-account holder and/or the persons whose registration details are uploaded as per the Regulations shall submit the proxy form as per requirement notified by the Company.
- v. The proxy form shall be witnessed by two persons whose names, addresses and CNIC numbers shall be mentioned on the form.
- vi. Attested copies of CNIC or the passport of the beneficial owners and the proxy shall be furnished with the proxy form.
- vii. The proxy shall produce his/her original CNIC or original passport at the time of the meeting.
- viii. In case of corporate entity being a Member, the Board of Directors' resolution / power of attorney with specimen signature of the nominee / attorney shall have to be submitted (unless it has been provided earlier) along with the proxy form to the Company.

Contact Information:

For any guery/problem/information, the shareholders may contact the Company Secretary and/or the Share Registrar at the following:

Company Representative

Company Secretary 051-9028206, 051-9028101 cs@agico.com.pk

Shares Registrar

THK Associates (Private) Limited 32-C, Jami Commercial Street-2, DHA Phase 7, Karachi



13. کمپنی کی ویب سائٹ پر آؤٹ شدہ مالیاتی مح شوارے کی دستیابی:

31د سمبر 2022 کو ختم ہونے والے سال کے لیے کمپنی کے آڈٹ شدہ مالیاتی گوشوار وں کو کمپنی کی ویب سائٹ <u>www.agico.com.pkپر</u> دستیاب کر دیا گیا ہے۔

14. ايجنداآ تم نمبر 6 عوالے م كمينزايك 2017 كے سيكن 134(3) كے تحت بيان

سکیورٹیز ائیڈ ایٹٹی کیٹین آف پاکتان نے اپنو نوٹیکیٹن نمبر S.R.O 38R.O 38R.O مور خد 21 مارج 2023 کے ذریعے کمپنیوں کو سالانہ بیلنس شیٹ اور منافع و نقصان کے اکاؤنٹ، آڈیٹر کی رپورٹ اور ڈائریکٹرز کی رپورٹ ("سالانہ آڈٹ شدہ مالیاتی بیانات") وغیرہ کو اپنے اراکین کو QR منافع کو ڈاور ویب لئک کے ذریعے تقسیم کرنے کی اجازت دی ہے۔ ایک شیئر ہولڈر کمپنی کے سکرٹری یاشیئر رجٹر ارسے سالانہ آڈٹ شدہ اکاؤنٹ کی بارڈکاپی فراہم کرنے کی درخواست کر سکتا ہے اور اسے شیئر ہولڈر کے رجٹر ڈیٹے پر ڈیمانڈ کے ایک ہفتے کے اندر مفت فراہم کیا جائے گا۔ اس سلسلے میں کمپنی کی ویب سائٹ پر کمپنی سکیرٹری شیئر رجٹر ارکال میل ایڈر لیں ڈال دیا جائے گا۔ شیئر ہولڈر مستقبل کے تمام سالانہ آڈٹ شدہ کھاتوں کی بارڈکاپیاں حاصل کرنے کو ترجے دے سکتا ہے۔ مندرجہ بالامے پیش نظر، یہ حجیہ نے کہ حکم سالوں کے ایکٹرا 6 میں عام قرار داد منظور کی جائے۔

کمپنی کے کسی بھی ڈائر یکٹر کامند کورہ بالا خصوصی کاروبار میں کوئی ذاتی دلچین نہیں ہے سوائے اس کے کہ وہ کمپنی کے شیئر ہولڈرز پاڈائر یکٹرز کی حشیت سے ہوں۔

خصوصى نكات

A اجلاس میں شرکت کے لیے:

- i. افراد کے معالمے میں، اکاؤٹ ہولڈریاذیلی اکاؤٹ ہولڈر جن کی رجٹریش کی تفصیلات ضوابط کے مطابق اپ لوڈ کی گئی ہیں، میٹنگ میں شرکت کے وقت اپنے اصل درست کمپیوٹرائز ڈ قومی شاختی کارڈ (CNIC) مااصل پاسپدرٹ کی تصدیق کرےگا۔
 - ii. سی ڈی سی پر رجٹر ڈشیئر ہولڈرز سے بھی درخواست کی جاتی ہے کہ وہ سی ڈی ایس میں اپنی تفصیلات، آئی ڈی نمبر اور اکاؤنٹ نمبر لائیں۔
- iii. کارپوریٹ ادارے کی صورت میں، میٹنگ کے وقت بورڈ آف ڈائریکٹرز کی ریز ولیوشن/پاور آف اٹارنی جس میں نامزد شخص کے دستخط کے نمونے دستیاب کئے جائیں گے (جب تک یہ پہلے فراہم نہ کیا گیا ہو)۔

B. پاکسیزکی تقرری کے لیے:

- i. سالانہ عام اجلاس میں شرکت کرنے اور ووٹ دینے کا حقدار رکن کسی دوسرے شخص کو شرکت کرنے اور اے ووٹ دینے کے لیے اپنا پراکسی مقرر کر سختا ہے۔ کوئی بھی شخص پراکسی کے طور پر کام نہیں کرےگا، جو کمپنی کار کن نہیں ہے۔ اگر ممبر کارپوریٹ ادارہ ہے (حکومت پاکستان کے علاوہ) اس کی عام مہرانسٹر ومنٹ پر چہال ہوئی چاہیے۔
- ن ایٹ رکن کسی بھی میٹنگ میں شرکت کے لیے ایک سے زیادہ پراکسی مقرر کرنے کاحقدار نہیں ہوگا۔ اگر کوئی ممبر کسی بھی میٹنگ کے لیے ایک سے زیادہ پراکسی کا تقرر کرتا ہے اور پراکسی کے ایک سے زیادہ انسٹر ومنٹس کھیٹی کے پاس جمع کوائے جاتے ہیں توالیہ تمام پراکسی انشر ومنٹس کو غلا قرار دیا جائے کا۔ پاورا ف افار فی بایور ڈریز ولیو شن کے ساتھ ، امناسب طریقے سے ممکل شدہ پراکسی کا تقرر کرنے والا انسٹر ومنٹ ، کمپٹی سیکرٹری ، عسکری جزل انشور نس کمپٹی لمیٹٹر ، تیسری منزل ، اے ڈبلیوٹی پلاذہ ، دی ساس کی ایک نوٹری سے قصدیق شدہ کا پی جمع کرایا جائے۔
- iii. میٹنگ میں شرکت اور پرائسیز کی تقرری کے لیے، می ڈی می افاؤنٹ ہولڈرز کو سیکیور ٹیزائیڈ انتھیج کمیشن آف پاکتتان (SECP) کی طرف سے جاری کردہ 26 جنوری 2000 کے سر کلر نمبر 1 میں بیان کردہ رہنماخطوط پر مزید عمل کرنا ہوگا۔ میٹنگز کے دوران ممبران اور ان کے پرائسیز کے استعال ہونے والے حقوق اور دیگر تمام متعلقہ معلومات کمپیٹز ایکٹ 2017 کے 5.137 میں درج ہیں، جنہیں سیکیور ٹیز ایڈ ایجھیج کیشن آف پاکتان (SECP) کی ویب سائٹ پرآسانی ہے عاصل کیا جا سکتا ہے۔
- iv افراد کے معالمے میں، اکاؤنٹ ہولڈر یاذیلی اکاؤنٹ ہولڈراور/یا وہ افراد جن کی رجٹریشن کی تفصیلات ضوابط کے مطابق اپ لوڈ کی گئی ہیں، کمپنی کی طرف سے مطلع کروہ ضرورت کے مطابق پراکسی فارم جن کرائیں گے۔
 - . پراکسی فارم پر دوافراد گواہی دیں گے جن کے نام، پے اور شناختی کارڈ نمبر فارم پر درج ہوں گے۔
 - vi شاختی کارڈ کی تصدیق شدہ کا بیاں یا فائدہ اٹھانے والے مالکان کے پاسپورٹ اور پراکسی کو پراکسی فارم کے ساتھ بیش کیا جائے گا۔
 - vii یراکسی میٹنگ کے وقت اینااصل شناختی کار ڈیااصل پاسپورٹ پیش کرےگا۔
- viii. کارپوریٹ ادارے کے ممبر ہونے کی صورت ملیں ، بورڈ آف ڈائریکٹرز کی ریزولیو شن / پاور آف اٹارنی جس ملیں نامزد شخص/اٹارنی کے نمونے کے دستخط ہوںگے (جب تکٹ کد اسے پہلے فراہم نہ کیا گیا ہو) کمپنی کو پراکسی فارم کے ساتھ جمع کرانا ہوگا۔

رابطے کی معلومات:

کسی بھی سوال/مئلد/معلومات کے لیے، شیئر ہولڈرز کمپنی سیکرٹری اور ایا شیئر رجٹرار سے درج ذیل پر رابطہ کر سکتے ہیں:

<u> فمپنی کا نما ئنده</u>

کمپنی سیکرٹر ک

9028101-051,9028206-051

cs@agico.com.pk

شيتررجيرار

THKایسوسی ایٹس (پرائیویٹ) کمیٹٹر

c-32، جامی کمرشل اسٹریٹ-2،

ڈی ایجائے فیز 7، کراچی



28 ويسالانه جزل ميٹنگ كي اطلاع

ASKARI GENERAL INSURANCE CO. LTD

شیئر ہولڈرز، جو کسی بھی وجہ سے اپنے ڈیویڈ نڈکاد عویٰ نہیں کرسے،اگر کوئی ہے،انہیں مشورہ دیا جاتا ہے کہ وہ اپنے غیر دعوی شدہ ڈیویڈ نڈھا صل اپوچھ بچھ کرنے کے لئے ہمارے شیئر رجڑار، ٹی انتج کے ایسوسی ایٹس (پرائیویٹ) لمیٹڈ، 32-سی، جامی کمرشل اسٹریٹ-2، ڈی انتج اے فیز 7، کراچی سے رابطہ کریں۔ اگر دیے گئے وقت میں کمپنی کے پاس کوئی دعویٰ درج نہیں کیا جاتا ہے، تو کمپنی، اخبار میں نوٹس میں دی گئی مدت ختم ہونے کے بعد، غیر دعوی شدہ اغیر اداشدہ رقم اور حصص وفاقی حکومت کے پاس جمع کرانے کے لیے ایکٹ کی دفعہ 244(2) کی پروویژن کے لئے آگے بڑھے گی۔ کمپنی کے غیر دعویٰ شدہ ڈیویڈ نڈا حصص کی ایک تازہ ترین فہرست کمپنی کی ویب سائٹ کی میں میں میں میں کی سنتیا ہے۔

12. ۋائرىكىرز كاامتخاب

ا يجند أأسلم نمبر 2 كے حوالے سے كمپينزايك 2017 كے كيشن 166 (3) كے تحت مادى حقائق كابيان

کمپنیز ایک، 2017 کا پیکٹن 166 یہ فراہم کرتا ہے کہ مادی حقائق کا بیان ڈائر بکٹرز کے امتخاب کے مقصد کے لیے بلائی گئی جبزل میٹنگ کے نوٹس سے منسلک ہے جو ایک آزاد ڈائر بکٹرز کے طور پر تقرری کے لیے تقرری کے استخاب کے جواز کی نشاندہی کرے گا۔ کمپنی کو اسٹڈ کمپنیز (کوڈآف کارپوریٹ گورننس) ریگولیشنز، 2019 کے مطابق اپنے بورڈ ملیں کم از کم تین آزاد ڈائر بکٹرز کا ہونا ضروری ہے۔ آزاد ڈائر بکٹرز کے طور پر منتخب ہونے والے افراد سیکشن 166 کے تحت آزادی کے لیے مقرر کردہ معیار پر پورااتریں گے۔ کمپنیز ایک ، 2017 اور پاکستان انسٹی ٹیوٹ آف کارپوریٹ گورننس کے زیر انتظام آزاد ڈائر بکٹرز کے طور پر منتخب ہونے والے افراد سیکیورٹیز اینڈ ایمپنیخ کمیشن آف پاکستان کے ذریعے مجاز ہیں۔ مزید، ان کا امتخاب ان کی متعلقہ قابلیت، مطلوبہ مہارت، علم اور تجربے کی بنیاد پر کیا جائے گا اور ان کا احتخاب کمپنیز ایک ، 2017 کے سیکشن 159 کے مطابق کیا جائے گا۔

ڈائر یکٹرز کاامتخاب لڑنے کے لیے درکار دستاویزات/معلومات

کوئی بھی شخص جو ڈائر کیٹرز کاامتخاب لڑنا جا ہتا ہے، جاہے وہ ریٹائر ہونے والا ڈائر کیٹر ہویا دوسری صورت میں، مندرجہ بالامیٹنگ کے دن سے چودہ دن پیبلے کمپنی کو درج ذیل وستاویزات اور معلومات اس کے رجٹر ڈآفس میں جمع کرائے:

∘ فوليو نمبر/CDC سرمايه كاراكاؤنث نمبر/CDC ذيلي اكاؤنث نمبر.

٥ كمپينرايك، 2017 كے سكتن 159(3) كے مطابق ڈائر يكٹرز كے انتخاب كے ليے اپنے آپ كو پیش كرنے كے ارادے كانوٹس

o کارروائی کے تحت ڈائر یکٹر کے طور پر کام کرنے کی رضامندی۔

.a کمپنیزایک، 2017؛اور

b لسٹڈ کمپینز (کوڈ آف کارپوریٹ گورننس) ریگولیشنز، 2019

پروفائل کے ساتھ اس کے ایڈر ایس کو کمپنی کی ویب سائٹ پر رکھا جائے گا۔

○ CNIC يا پاسپورٹ كى تصديق شده كاني (غير ملكى كى صورت ميں)_

٥ ايك اعلان كه وه وار كر كمر بننے كے ليے نااہل نہيں ہے:

a کمپنیزایک، 2017؛

b. لسٹد کمپنیز (کوڈآ ف کارپوریٹ گورننس) ریگولیشنز، 2019؛اور

c. انشورنس كمينيال (ساؤنڈ اينڈ پروڈنٹ مينجنٹ) ريگوليشنز، 2012 (نوٹ)۔

d. بیمہ کنندگان کے لیے کارپوریٹ گورننس کا کوڈ 2016

PSX .e کے ضوابط

وہ اپنے تحت ڈائر یکٹر کے فرائض اور اختیارات سے واقف ہے۔

a. کمپنیزایک، 2017؛

b. سيكور ٿيزايك ، 2015 ؛

c. لسٹد کمپنیز (کوڈا ف کارپوریٹ گورننس) ریگولیشنز، 2019؛

d. پاکستان اسٹاک ایمیچینج کی کمپنیوں اور سیکیور ٹیزریگولیشنز کی فہرست؛

e کمپنی کی ایسوسی ایشن کے میمورنڈم اور آرٹیکڑ؛ اور

f. كو كى اور قابل اطلاق قوانين / قواعد رضا بطے / كو ڈز وغيره-

کوئی اور دستاو بزامعلومات جو وه ضروری سمجھ سکتا ہے۔

نوٹ: ضیمہ B, Aاور C کو کمپنی کی ویب سائٹ ہے "ڈائریکٹرز کے امتخاب" کے ٹیب کے تحت ڈاؤن لوڈ کیا جاسکتا ہے۔

کمپنی کاڈائریکٹر بننے کے لیے SECP سے منظوری در کار ہے۔



. الْكِتْرانْكَ دْيُويْدْ نْدْمْيِنْدْيْك

کپینزایٹ، 2017 کے سیکشن 242 کے تحت، تمام کسٹلہ کپنیوں کے لیے بیر لازی ہے کہ وہ اپنے شیئر ہولڈرز کو صرف الیکٹرانک موڈ کے ذریعے براہ راست متعلقہ شیئر ہولڈرز کے نامزد کردہ بینک اکاؤنٹ میں ڈیویڈ نڈویویڈ پنداوا کریں۔ براہ راست اپنے متعلقہ بینک اکاؤنٹ میں ڈیویڈ نڈ عاصل کرنے کے لیے، حقدار شیئر ہولڈرز سے درخواست کی جاتی ہے کہ (اگر عبلے سے فراہم نہیں کیا گیا ہو) نیچ و یے گئے کیش ڈیویڈ نڈ کے الیکٹر انگ کریڈٹ کے لیے بینک مینڈیٹ فارم کوپُر کریں اور کمپنی کی ویب سائٹ پر بھی بھیجیں اور فنریکل شیئرز کی صورت میں شاختی کارڈ کی کاپی کے ساتھ اسے دستخط شدہ کمپنی کے شیئر رجٹر ار THK Associates (Pvt.) Ltd., 32-C

> ی ڈی سی میں تصص رکھنے کی صورت میں ،الیکٹرانک ڈیویڈ نڈ مینڈیٹ فارم لاز ماہراہ راست شیئر ہولڈر کے برو کرزانٹر کت کنندہ/سی ڈی سی اکاؤنٹ سروسز کو جمع کرایا جانا چا ہے۔ معلومات نہ ملنے کی صورت میں ، کمپنی مقررہ تفصیلات کی فراہمی تک ایسے شیئر ہولڈرز کو ڈیویڈ نڈ کیا ادائیگی روکنے کی یابند ہو گی۔

	·
	كمپنى كا نام
	فولیو نمبر شیئر ہولڈر کا نام
	شيئر ہولڈر کا نام
	شناختی کار ڈ
	رابطه نمبر ای میل پته انثر میشنل بینک اکاؤنٹ نمبر اندر میشنل بینک اکاؤنٹ نمبر (IBAN -24 digit) لاز می
	ای میل پته
PK	ا انظر نتيشنل مينک اکاؤنٺ نمبر
	الازى (IBAN -24 digit)) لازى
	بينك كانام
	بینک کا نام برانچ کا نام اربیته
	نیا خط و کتابت کا پیتہ

براہ کرم یہ بھی نوٹ کریں کہ کمپنیزایٹ، 2017 کے بیکش 244 کی تقیل میں ، مطلوبہ طریقہ کارگی بیکمیل کے بعد ، مقررہ تاریخ سے تین سال کی مدت کے لیے بغیر دعویٰ کیے گئے تمام منافع اور قابل ادائیگی وفاقی حکومت کے پاس جمع کرائے جائیں گے۔

9. سالاندر اور اور اجلاسو احد نوٹسز کی سر کولیش:

کیپنیزایٹ 2017 کے سیکٹن 22(6) کی تغییل میں، کمپنی نے الیکٹرانک طور پر سالانہ رپورٹ 2022 کو ای میل کے ذریعے ان شیئر ہولڈرز تک پہنچایا ہے جن کے ای میل پتے کمپنی کے شیئر رجٹرار، THKالیوسی ایٹس (پرائیویٹ) کمیٹٹر کے پاس ای میل ایڈریس و ستیاب نہیں ہیں، مذکورہ مالیاتی گوشاروں کو ڈاؤن لوڈ کرنے کے پاس ای میل ایڈریس و ستیاب نہیں ہیں، مذکورہ مالیاتی گوشواروں کو ڈاؤن لوڈ کرنے کے لیے ویب لنگ کے ساتھ AGMکاپرنٹ شدہ نوٹس بھیج دیا گیا ہے۔ کمپنی شیئر ہولڈرز کو ان کے مطالبے پر سالانہ رپورٹ کی ہارڈکاپیاں ان کے رجٹر ڈپتے پر مفت فراہم کرے گی، ایک درخواست کے ایک ہفتے کے اندر۔ جو ممبران سالانہ رپورٹ 2022 کی پرنٹ شدہ کابی حاصل کرنا چاہتے ہیں وہ کمپنی سیکرٹری کو cs@agico.com.pkپرای میل درخواست بھیج سکتے ہیں۔

10. فزيكل شيرز كوبك انزى فارم مين تبديل كرنا:

فزیکل شیئرز رکھنے والے شیئر ہولڈرز کسی بھی برو کرمے ساتھ می ڈی می ذیلی اکاؤنٹ کھول سکتے ہیں یا پاکستان لمیٹڈ کی سینٹرل ڈیپازٹری کمپنی (می ڈی می) کے ساتھ براہ راست انویسٹر اکاؤنٹ کھول سکتے ہیں یا پاکستان لمیٹڈ کی سینٹرل ڈیپازٹری کمپنی (می ڈی می) کے ساتھ براہ راست انویسٹر اکاؤنٹ کھول سکتے ہیں تاکہ ان کے فزیکل شیئرز کو الیکٹر انکٹ شکل میں تبدیل کیا جائے۔ یہ انہیں کی طریقوں سے سہولت فراہم کرے گاہٹمول محفوظ تحویل اور حصص کی بروقت فروخت۔ مزید برآن، کمپنیزایک ، میٹرز کو بکٹ انٹری فارم کے ساتھ اس طریقے سے تبدیل کرے جیسا کہ بیان کیا گیا ہو اور ایس ای کی فی طرف سے مطلع کو دہ شکل میں حصص رکھے گی۔ میر موجودہ کمپنی پر لازم ہوگا کہ وہ اپنے فزیکل شیئرز کو بکٹ انٹری فارم کے ساتھ اس طریقے سے تبدیل کرے جیسا کہ بیان کیا گیا ہو اور ایس ای کی فی طرف سے مطلع کو دہ تاریخ سے ایکٹے نفاذ سے جارسال سے زیادہ نہ ہو۔

11. غير دعوى شده دُيويدُندُ

ایکٹ کے پیکشن 244 کے پروویژن کے مطابق، کمپنی کی طرف سے جاری کروہ کسی بھی خصص، یا ڈایویڈنڈ کا اعلان کیا گیا ہے جو اس تاریخ سے تین سال کی مدت کے لیے بغیر دعویٰ کے اغیر اداشدہ رہ گیا ہے جس دن یہ واجب الادااور قابل ادائیگی ہے، کو شیئر ہولڈرز کو اپنادعوی دائر کرنے کے نوٹسز جاری کرنے کے بعد وفاقی حکومت کے کریڈٹ کے لیے سیکیورٹیزائیڈ ایکھینج کمیشن آف پاکستان کے پاس جمع کرنا ضروری ہے۔

28 ويں سالانہ جنزل میٹنگ کی اطلاع

ASKARI GENERAL INSURANCE CO. LTD

اہم نوٹ:

1. شيئر بولدُرز كي شركت

کینی کی طرف سے AGM میں شیئر ہولڈرز کی آن لائن ویڈیو کانفرنس، ذاتی طور پر شرکت یا مقررہ پرائسیز کے ذریعے شرکت کے لیے انتظامات کیے گئے ہیں۔ اس سہولت سے فائد واٹھانے کے لیے، شیئر ہولڈرز سے درخواست کی جاتی ہے کہ براہ کرم 20 اپریل 2023 کوکارو باری او قات ختم ہونے سے پہلے ہمارے کمپنی سیکریٹری آفس کا Sagico.com.pk پریٹ تفصیلات فراہم کریں۔

ای میل پته	موبائل نمبر	شناختی کار ڈ نمبر	نام	فوليو/سي ڈي سي اکاؤنٹ نمبر

شیئر ہولڈرز AGMکے مجوزہ ایجنڈ آآئٹمزکے لیے اپنے تبھرے/مثورے ای میل: cs@agico.com.pkپر بھی فراہم کر سکتے ہیں۔

2. مصص منتقلی بکس کی بندش

کینی کی حصص کی منتقلی کی بکس 21 اپریل 2023 سے 28 اپریل 2023 تک (دونوں دن سمیت) بندر میں گی۔ 20 اپریل 2023 کو کارو بار کے اختام پر موصول ہونے والی منتقلیوں پر ہمارے شیئر رجٹرار، میسرز ٹی ایج کے ایسو کیایٹ (پرائیویٹ) کمیٹلڈ، 32- سی جامی کمرشل اسٹریٹ -2، ڈی ایچ اے فیر 7، کراچی میں ممبران کے حتی نقذ ڈیویڈ نڈکے حقدار ہونے اور AGM میں شرکت اور وونئگ کے مقاصد کے لیے بروقت عمل کیا جائے گا۔

3. <u>ہے کی تبدیلی</u>

۔ کمپنی کے ممبران سے درخواست کی جاتی ہے کہ ایڈریس میں تبدیلی اگر کوئی ہو تو فوری طور پر مطلع کریں، اور شیئر رجٹرار کو، فولیو نمبر کو کیچا کرنے کا مطالبہ کریں، بشر طیکہ ممبر کے پاس ایک سے زیادہ فولیو ہوں۔

ای دو نگ/ بوسٹل ہیلٹ کے ذریعے دو نگ

اگراپنے آپ کو منتخب ہونے کی پیشکش کرنے والے افراد کی تعداد کمپنیزایک 2017 کے سیکش 159 کی ذیلی دفعہ (1) کے تحت مقرر کردہ ڈائریکٹرز کی تعداد سے زیادہ ہے، تو کمپنی اپنے ارا کین کوا کی ووٹک یا کمپنیز (پوشل بیلٹ) ریگولیشنز، 2018 کی دفعات کے مطابق پوشل بیلٹ کے ذریعے ووٹک کے اختیارات فراہم کرے گی۔

وہ شیئر ہولڈرز جوای ووٹنگ کے ذریعے حصہ لینا چاہتے ہیں، برائے مہربانی فوری طور پراپنے دستخط شدہ خط، بعنی نام، فولیوائ ڈی ک اکاؤنٹ نمبر،ای میل پتہ، رابطہ نمبر شیئر رجٹرار کوفراہم کریں۔

دُ الله يَدْ تَدُ كَارِ قَمْ يرود بولدُ نَكَ لَيْس كَى مَوْتَى

۔ انکم ٹیکس آرڈیننس، 2001 کے بیٹن 150 کے تحت ڈیویڈنڈ کی آمدنی پر ود ہولڈنگ ٹیکس کی سوتی اس طرح کی جائے گی:

ا کم ٹیکس گوشواروں کے فائلرز کے لیے

30%

ائکم ٹیکس گو شوار وں کے نان فائلر زکے لیے

۔ کی تعدیر اس میں میں اس سے سے بیات کے لیے مار کی اس سے بیات کے لیے، تمام شیئر ہولڈرز بشول مشتر کہ شیئر ہولڈرز، جن کے نام FBR کی ویب سائٹ پر موجو دایکٹو ٹیکس پیئرز اسٹ (ATL) میں درج نہیں ہیں، اس حقیقت کے باوجود کہ وہ، یاان کے جوائٹ ہولڈرز، فائلرز ہیں، کو مشورہ دیاجاتا ہے کہ وہ اس بات کو بیتی بنائیں کہ ان کے نام 20 اپریل 2023 کو کاروبار کے اختیام تک اے ٹی امل میں داخل ہوں۔

6. فيس ساستثنا ورز كوة كى كوتى:

شیئر ہولڈرز، جو ٹیکس اور ایاز کوۃ (جہاں قابل اطلاق ہو) ہے اسٹٹی کادعویٰ کرنے کاارادہ رکھتے ہیں،انہیں مشورہ دیا جاتا ہے کہ وہ 20 اپریل 2023 سے پیلے اپنے متعلقہ برو کرا کمپنی کے حصص کے رجٹرار کو ٹیکس سے اسٹٹی کے درست سرشیقیٹ اورز کو قاذیکلریشن فراہم کر دیں۔

7. مشتر که شیئر بولڈرز کے لیے تیس

اس بات کو بیتی بنانے کے لیے کد مشتر کہ ناموں یا مشتر کہ کھاتوں میں رکھے گئے تھم رکھنے والوں کے ساتھ انفرادی طور پر فائلرز یا نان فائلرز کے طور پر برتاؤ کیا جاتا ہے، ایسے تمام شیئر ہولڈرز سے درخواست کی جاتی ہے کہ وہ اپنے باس رکھے ہوئے تھم سکے سلسلے میں پر نسپل شیئر ہولڈر اور جوائئٹ ہولڈرز کے شیئر ہولڈ نگ کا تناسب فراہم کریں۔ ہمارے شیئر رجٹرار کو، نوٹس کے آخر میں بتائے گئے سے پہلے تحریری طور پر بنچے دیے گئے فار میٹ کے مطابق۔

و شخط	كل شيئرز	فوليو/سى ڈى اليس اکاؤنٹ نمبر	شاختی کارڈ نمبر (کائی منسلک کریں)	شيئر ہولڈ گٺ کا تناسب (%)	پر نسپل ثیئر ہولڈر/جوائنٹ ہولڈرز کا نام

نوٹ: 20 اپریل 2023 تک معلومات ند ملنے کی صورت میں، ہر شیئر ہولڈر کے پاس حصص کا مسادی تناسب فرض کیا جائے گااوراس کے مطابق ٹیس کی کٹوتی کی جائے گی۔



28 ويسالانه جزل ميٹنگ كي اطلاع

ANNUAL REPORT 2022

اطلاع وی جاتی ہے کہ عسکری حبزل انشورنس لمیٹیڈ (کمپنی) کے شیئر ہولڈرز کی 28 ویں سالانہ حبزل میٹنگ (AGM) مندرجہ ذیل کاروبار کے لین دین کے لیے جمعہ 28 اپریل 2023 کو صبح 11:00 ہو الطلاع وی جاتی ہے۔ Blue Lagoon، راولپنڈی میں منعقد ہو گی۔:

عام امور:

- 30 مئی 2022 کومنعقدہ 27 ویں سالانہ جبزل میٹنگ کے منٹس کی تصدیق کرنے کے لیے۔
- 2. کمپنی کے آٹھ (8) ڈائر کیٹرز کاا متخاب کرنا جیسا کہ بورڈ نے 15 مارچ 2023 کو ہونے والی میٹنگ میں کمپنیز ایکٹ، 2017 کے سکتن 159(1) کے پروویژن کے مطابق تین (3) سال کی مدت کے لیے طے کمیا تھا۔ 21 اپریل 2023 سے شروع ہو رہا ہے۔ بورڈ آف ڈائر بکٹرز کی کل تعداد کمپنی کے صدر اور چیف ایگز بیکؤ آفیسر سمیت 9 ہو گی، کمپنیز ایکٹ 2017 کے سکتن 188 (3) کے تحت ڈیمڈ ڈائر بکٹر ہونے کے ناطے

ریٹائر ہونے والے ڈائر پکٹرز کے نام درج ذیل ہیں، جود وبارہ انتخاب کے اہل ہیں:

۔ لیفٹینٹ حبزل نوید مختار (ر)

۔اے وی ایم محمد اطہر شمس (ر)

_ر ضوان الله خان

_بریگیڈیئر مختاراحمہ (ر)

_ملک ر فعت محمو د

ـ جناب ايم منير ملك

۔ جناب عمران اقبال

۔ محتر مه صائمه اکبر خٹک

- 3. 31 دسمبر 2022 کوختم ہونے والے سال کے لیے کمپنی کے سالانہ، آڈٹ شدہ مالیاتی گوشواروں (جامع اور غیر مربوط) کو حاصل کرنے، غور کرنے، منظور کرنے اور اپنانے کے لیے چیئر مین جائزہ، ڈائر یکٹر زاور آڈیٹر زکی رپورٹس کے ساتھ۔
 - جبیا کہ کمپنزایٹ 2017 کے کیش 223(7) کے تحت مطلوب ہے، مالیاتی گو شوارے کمپنی کو کمپنی

https://www.agico.com.pk/reports.php کی ویب سائٹ پر اپ لوڈ کر دیا گیا ہے جے درج ذیل لنگ سے ڈاؤن لوڈ کیا جاسکتا ہے۔

- 4. هجر 2022 کو ختم ہونے والے سال کے لیے 29 فیصد (9. 2 رویے فی شیئر) کے حتمی نقد ڈیویڈیڈ کی ادائیگی پر غور اور منظوری کے لیے، جیسا کہ کمپنی کے ڈائریکٹرز نے تجویز کیا ہے۔
- 5. سال 2023 کے لیے آڈیٹرز کا تقرراوران کے معاوضے کا تعین کرنا۔ آڈٹ کمیٹی اور بورڈ آف ڈائریکٹرزنے یوسف عادل اینڈ کمپنی چارٹرڈ اکاؤنٹنٹس کو کمپنی کے قانونی آڈیٹرز کے طور پر دوبارہ تعینات کرنے کی سفارش کی ہے۔

غاص امور : ب

6. غور کرنے کے لیے، اور اگر مناسب سمجھا جائے تو، QR فعال کوڈاور ویب لنک کے ذریعے سالانہ آڈٹ شدہ اکاؤنٹس کی ترسیل کے لیے درج ذیل عام قرار داد پاس کریں:

سیکیورٹیز ایکیچینج کمیشن پاکتان کے نوٹیفکیشن نمبر 2023/(۱) SRO 389 مور نہ 21 مارچ 2023کے مطابق AGICO کے سالانہ بیلنس شیٹ، منافع اور نقصان کے اکاؤنٹ، آڈٹیٹرز کی رپورٹ اورڈائریکٹرز کی رپورٹ وغیرہ کی گردش ("سالانہ آڈٹ شدہ اکاؤنٹس") اس کے اراکین کو CD/DVD/USB نجائے QR فعال کوڈاور ویب لنگ کے ذریعے رسائی دی جائے۔

یں۔ مزید یہ فیصلہ کیا گیاکہ " اداکین سے رضامندی حاصل کیے بغیر سالانہ آ ڈٹ شدہ مالیاتی گوشوارے بھی ای میل کے ذریعے ممبران کو بھیجے جائیں،اگر کمپنی کے ممبران کی طرف سے ای میل فراہم کی گئی ہو

7. چیئر کی اجازت سے کوئی دوسرے امور انجام دینا۔

بور ڈکے حکم سے

راولپنڈی

7اپریل 2023



PROXY FORM

			ASKARI GENERAL INSURANCE CO. L
I/We			being
		_	ordinary shares, hereby
or failing him/her ——		of	
	eeting of the company to be		and on my/our behalf at the I, 2023 at 11:00 a.m. and at
Folio No.	CDC Acc	ount No.	Signature
	Participant ID	Account No.	
			Rs. 50 Revenue Stamp
Signed this Witness:	day of	2023.	
Sig	gnature		
	Name		
A	Address		
CNIC No./Passp	oort No		

Notes:

- 1. Signature should agree with the specimen signature registered with the Company.
- 2. The Proxy Form must be deposited at the Registered Office of the Company not later than 48 hours before the time of holding the Meeting.
- 3. No person shall act as proxy unless he/she is a member of the Company.
- 4. CDC Shareholders and their proxies are each requested to attach an attested Photocopy of their Computerized National Identity Card or Passport with this proxy form before submission to the Company.



مين انهم		آف	
عسکری جزل انشورنس کمپنی لمیٹڈ کے ممبر	(ممبران) ہوتے ہوئے،	عام شيئرزر کھتے ہير	، اور مسٹر <i>ا مسزا</i> مس
	آن		کو نامزدیااسے
	ـــــآن ـــــ		ــــــغیر نامزد کرتے ہیں
•	یے ووٹ دینے کے لیے میر <i>ے اہمادے پر</i> اکسی کے کہ بریں	کے طور پر ، اور میر ی/ہاری طرف سے کمپی ^ن	كى 28 وين سالانه ميثنگ مين جو جمعه 28 اپريل
کو صبح 11:00 بجے منعقد ہو گی۔اوراس۔	کے کسی بھی ملتوی ہونے پر۔		
فوليو نمبر	ی ڈی می	اکاؤنٹ نمبر	دستخط
7		, .	
	شرکت کننده کی شناخت	اكاؤنٺ كانمبر.	
			روپے 50 ریو نیوسٹیمپ
2023 کاس	دن پر د ستخط کئے۔		
گواه :			
وستخط			
نام	_		
شناختی کار ڈنمبر 1 پاسپورٹ نمبر			
اہم نوٹ:			
اہم نوٹ: دستخط کمپنی کے ساتھ رجٹر ڈنمونے کے د	ستخط سے متنفق ہو نا حیا ہیے۔		
د ستخط کمپنی کے ساتھ رجٹر ڈ نمونے کے د ^س		زانا ضرور کی ہے۔	
د ستخط کمپنی کے ساتھ رجٹر ڈنمونے کے د پراکسی فارم میٹنگ کے انعقاد کے وقت بے	ہے 48 گھنٹے پہلے کمپنی کے رجٹر ڈآ فس میں جمع کر	زاناضروری ہے۔	
و ستخط کمپنی کے ساتھ رجٹر ڈنمونے کے د پراکسی فارم میٹنگ کے انعقاد کے وقت سے کوئی بھی شخص پراکسی کے طور پر کام نہیں			ہ اسے کمیبوٹرائز ڈ قومی شاختی کارڈ یا باسیورٹ



Head Office: 3rd Floor, AWT Plaza, The Mall

Rawalpindi, Pakistan
UAN: +92-51-111-444-687
Ph: +92-51-9272425-7
Fax: +92-51-9272424
Email: info@agico.com.pk