

Corporate Briefing Session FY 2022





Program

Program	Presenter	Time
Welcome		03:00 pm
Tilawat e Quran	Ijaz Butt, Senior Officer Corporate Affairs	03:05 pm
Capital Structure and Company profile	Mustafa Kamal Zuberi, Chief Legal Officer and Company Secretary	03:10 pm
Strategic and Operational Developments	Adil Saeed Khan, Chief Financial Officer	03:20 pm
Financial Information		
Question and Answer Session	Adil Saeed Khan and Mustafa Kamal Zuberi	03:40 pm





OUR **HISTORY**

Rafhan Maize Products Co. Limited started its operations in 1953 as a pioneer corn refining industry in Pakistan. From the relatively modest start, the operations of Rafhan Maize have grown into one of the premier agro-based industries in Pakistan over the last 68 years.

Rafhan Maize is an affiliate of Ingredion Incorporated; USA, one of the world's leading corn refiners. Affiliation with a global company enables to guarantee quality products, consistent supply and unequaled services. Rafhan Maize produces high-quality food ingredients and industrial products derived from the wet milling of maize. All these products are being used in more than 50 types of industries in Pakistan and international markets.

Take a look at some of the highlights of our history and how we have grown and transformed into a leading ingredients solutions provider we are today.



2003

Cornwala Plant Started at Jaranwala,

2008

Certification of ISO-9001 : 2000 in Rakh Canal Plant. Faisalabad

2012

Commissioning of Mehran Plant

Corn Products changes its name to Ingredion to better reflect the company's position as a leading ingredient supplier to a range of industries.

2013

Completion of Phase II of Mehran Plant



1953

Rafhan Maize

established as a

Pioneer Corn Refiner

at Rakh Canal Plant,

Faisalabad, Puniab

Com Products Acquired 51% Equity of Rafhan Maize.

1985

Rafhan Maize Converted Into A Public Limited Company.

2001

Ground Breaking of Comwala Plant at Jaranwala, Puniab



2015

Commissioning of MVR Plant at RCP Faisalabad, Punjab

2017

Commissioning of Dextrose Plant at CWP Jaranwala. Punjab

2021

Commissioning of RCP Light Steep Water Mechanical vapor recompressionevaporator

2016

Comissioning of Co-Generation Plant at CWP Jaranwala. Punjab

2019

1999

plus.

Corn Products

Equity increased

from 51% to 70%

Commissioning of RCP Waste Water Treatment Plant



Ground Breaking of Mehran Plant at Kotri, Sindh

Capital Structure

Authorized Shares

PKR 200,000,000

Paid up Capital

PKR 92,364,280

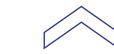
No. of Issued Ordinary Shares

9,236,428

Rafhan Maize Products Co. Limited "RMPL"

71%

29%



Minority Shareholders



Ingredion Incorporated





Board of Directors

Name	Designation	Category
Mike O'Riordan	Chairman	Non-Executive
Humair Ijaz	Chief Executive Officer	Executive
James D. Gray	Director	Non-Executive
Tanya Jaeger	Director	Non-Executive
Marcel Hargett	Director	Non-Executive
Adil Saeed Khan	Chief Financial Officer	Executive
Zulfiqar Monnoo	Director	Non-Executive
Wisal A. Monnoo	Director	Non-Executive
Adil Monnoo	Director	Non-Executive
Tahir Jawaid	Director	Independent
Waqar Malik	Director	Independent
Mustafa Kamal Zuberi	CLO & Company Secretary	Secretary





Income Statement - FY 2022

	FY 2022	FY 2021	%
(PKR m)	Act	Act	
Volume ('000 MT)	563	556	1%
Net Sales	58,756	42,609.6	38%
Headproducts	44,915	33,046	36%
Co-Products	13,841	9,563	45%
Cost of Goods Sold	46,922	32,291	45%
Gross Profit	11,834	10,318	15%
Margins	20.1%	24.2%	(408) bps.
Operating Expenses	1,706	1,332	28%
Operating Income	10,128	8,987	13%
Margins	17.2%	21.1%	(385) bps.
Finance Cost-Net	206	46	348%
Profit before Income Tax	9,922	8,941	11%
Income Tax Expenses	3,742	2,683	39%
Profit for the period	6,179	6,257	-1%
Margins	10.5%	14.7%	(417) bps.
EPS	669.0	677.5	-1%





Balance Sheet (as at 31 Dec 2022)

Amount in PKR Billion	Dec-19	Dec-20	Dec-21	Dec-22
Balance Sheet				
Non Current Assets	6.7	6.6	6.6	7.3
Current Assets	11.8	16.2	17.4	25.4
Total Assets	18.5	22.8	24.0	32.7
Share Capital	0.09	0.09	0.09	0.09
Total Equity	14.6	16.1	15.9	19
Current Liabilities	3.1	5.7	7.4	12.6
Ratios				
Gross Margin	25%	27%	24%	20%
EBITDA Margin	23%	25%	22%	18%
Net Margin	15%	17%	15%	11%
Earning per Share	589.4	659.8	677.5	669.0
Current Ratio	3.8	2.8	2.4	2.0
Return on Equity	37%	38%	39%	32%

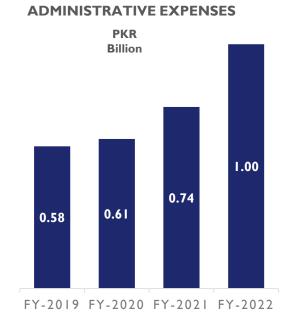




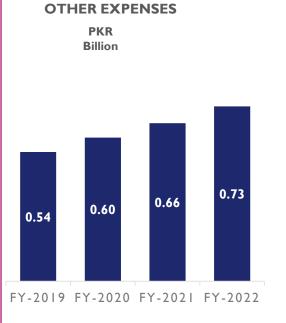
Cost Evolution



Increase in is mainly due to annual merit increase and distribution cost.



Increase in is mainly due to annual merit increase and inflation rate impact

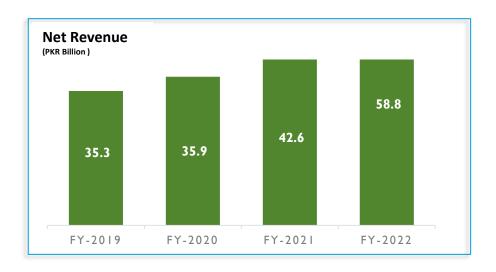


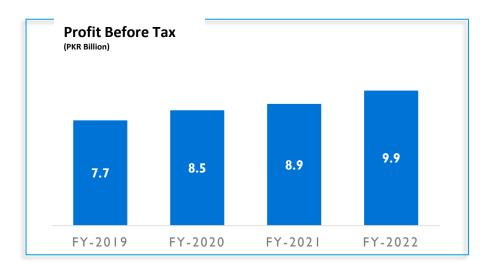
Increase in Other Expenses mainly relates to WPPF & WWF due to higher Income in 2022

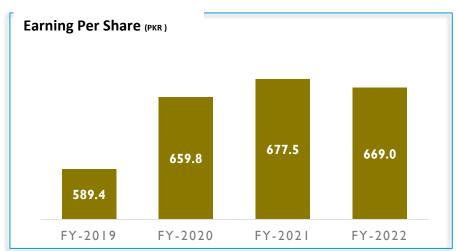


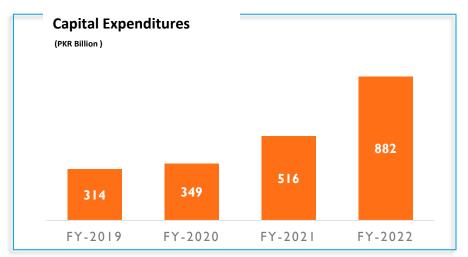


Key Metrics















Question and Answer Session







Thank you



