

August 17, 2023

The General Manager, Pakistan Stock Exchange Limited Stock Exchange Building Stock Exchange Road Karachi

SUBJECT: CORPORATE BRIEFING SESSION (CBS) FOR THE YEAR ENDED MARCH 31, 2023

Dear Sir,

This is to inform you that the Corporate Briefing Session of Hinopak Motors Limited is scheduled to be held on Thursday, August 24, 2023, at 10:00 a.m. at the Registered Office of Hinopak Motors Limited situated at D-2, S.I.T.E., Manghopir Road, Karachi and also through zoom / video-link, to brief the investors / analysts about the Company's Financial Performance for the year ended March 31, 2023 and future outlook.

The participants who wish to attend the CBS in person or via zoom/video-link are requested to share their credentials (Full name, CNIC, Organization name and Folio number (if applicable)) at info@hinopak.com with the subject "Registration for Hinopak Motors Limited CBS - 2023" latest by close of business hours on Tuesday, August 22, 2023. The login credentials of zoom / video-link for online participation will be shared with the individuals who will confirm participation by providing their details.

We would appreciate your assistance in communicating this information to the members of the Exchange.

Thanking you with regards,

Very truly yours, For **Hinopak Motors Limited** 

ABDUL BASIT
COMPANY SECRETARY



# **HINOPAK MOTORS LIMITED**

**CORPORATE BRIEFING SESSION** 

YEAR ENDED MARCH 31, 2023

Date: August 24, 2023



## **COMPANY OVERVIEW**



#### **COMPANY OVERVIEW**

- Hinopak Motors Limited was incorporated in Pakistan in 1985 as a Public limited company and is listed on the Pakistan Stock Exchange.
- ❖The Company is primarily engaged in the assembly, progressive manufacturing and sale of Hino buses and trucks. Company's product range comprises of Light, Medium and Heavy Commercial Vehicles. Company's plant and production site has the capacity of producing 6,000 chassis and 1,800 bodies.
- The majority shareholding of the Company is held by Hino Motors Ltd., Japan and Toyota Tsusho Corporation Japan (Aggregate 89.5%) since 1998.
- The Company offers total of 13 models of vehicles which include 4 LCV models, 3 MCV models, 3 HCV models and 3 models of buses.

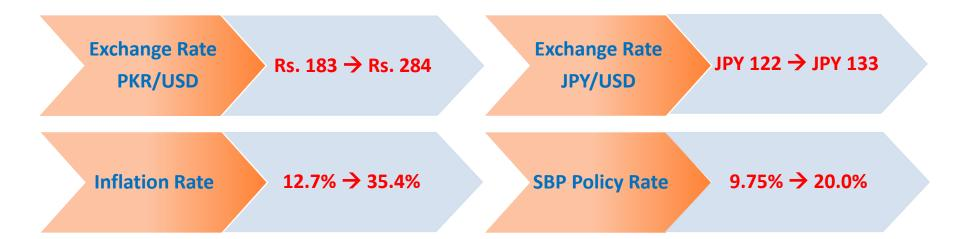


### **ECONOMIC OVERVIEW**



### **ECONOMIC OVERVIEW**

#### **March 2023 vs March 2022**



#### **Other Economic and Regulatory Factors:**

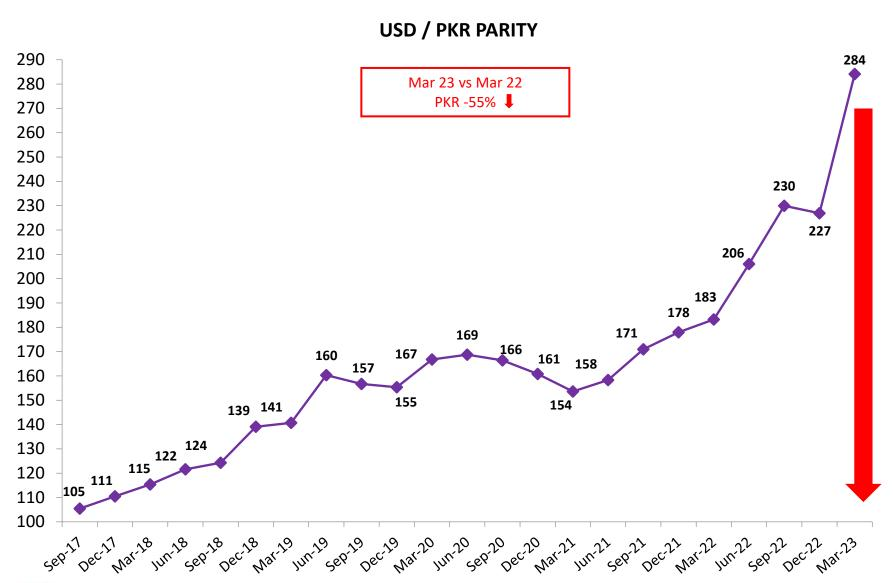
- Political and Economic uncertainty;
- Restrictions on imports of non-essential items;
- Import Margins on LC openings;
- Imposition of Super tax;
- Sales Tax increased from 17% to 18%.



## **FOREIGN EXCHANGE ANALYSIS**



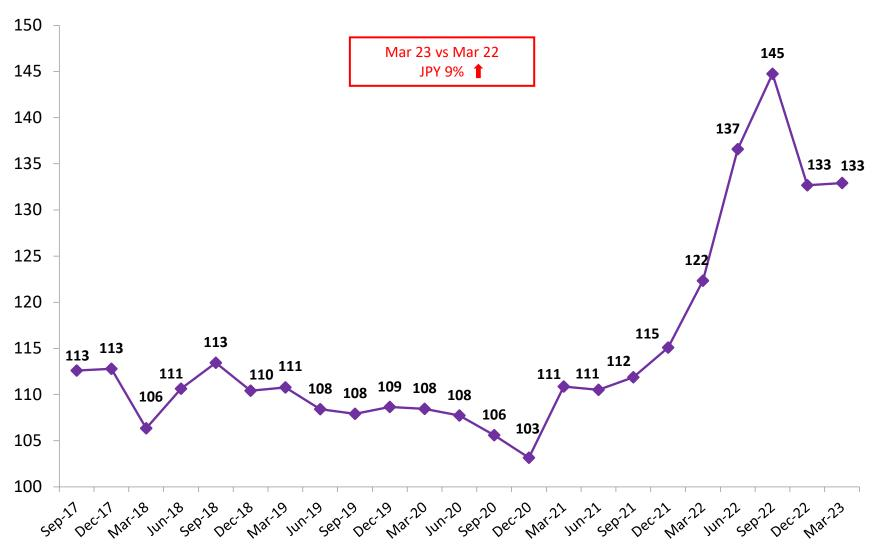
#### FOREIGN EXCHANGE ANALYSIS





#### FOREIGN EXCHANGE ANALYSIS

**USD / JPY PARITY** 





### **FINANCIAL HIGHLIGHTS**



# FINANCIAL HIGHLIGHTS – Profit & Loss A/C

		March 31,		June 30,
Particulars		2022	2023	2023
Units		973	1,000	76
		Rs. in '000		
Turnover		12,530,886	13,185,973	1,866,117
Gross Profit		1,209,551	1,126,607	97,707
Distribution cost & administrative expenses		(757,471)	(814,661)	(203,557)
Other Income		214,476	204,601	23,968
Operating Profit / Loss		666,556	516,547	(81,882)
Finance Cost		(101,772)	(255,858)	(74)
Profit / (loss) before tax		564,784	260,689	(81,956)
Corporate Tax		(147,654)	(244,656)	(23,626)
Profit / (loss) after tax		417,130	16,033	(105,582)
Earnings / (loss) per Share	Rs.	16.82	Rs. 0.65	Rs. (4.26)



#### **FINANCIAL HIGHLIGHTS**

- ❖ Sales Volume marginally increased by 2.8% during the year.
- ❖ The sales revenue for the year ended March 31, 2023 increased to Rs. 13.185 billion from Rs. 12.5 billion in the corresponding period last year due to both volume and price increase.
- ❖ Gross profit margin percentage was 8.50% during the year as compared to 9.70% in March-2022 mainly due to adverse exchange rate parities.
- ❖ Finance cost for the year ended March 31, 2023 substantially Increased to Rs. 255.8 million from Rs. 101.8 million in March 31, 2022 mainly due to exchange loss arising from significant devaluation of PKR against the USD.
- ❖ Despite the challenging business environment during the year, the Company succeeded to earn a breakeven profit after tax of Rs. 16.03 million.
- ❖ The Company falls in the turnover / minimum tax regime i.e. 1.25% of the turnover.
- ❖ Earnings per share was Rs. 0.65 for the year ended March 31, 2023 as compared to earnings per share of Rs. Rs. 16.82 in last year.



### FINANCIAL HIGHLIGHTS – Balance Sheet

	March 31,		June 30,
Particulars	2022	2023	2023
	Rs. in '000		
Non-Current Assets	3,882,942	4,016,921	3,905,220
Inventory	1,815,805	2,043,552	2,288,803
Other Current Assets	4,667,080	3,078,145	3,482,291
Total Assets	10,365,827	9,138,618	9,676,314
Equity	4,965,662	5,154,710	5,049,128
Long-Term Liabilities	169,210	234,618	211,645
Current Liabilities	5,230,955	3,749,290	4,415,541
Total Equity & Liabilities	10,365,827	9,138,618	9,676,314

- Continuous monitoring of the inventory levels and maintaining it according to the production requirements.
- Other current assets mainly included the import margin payment amounting to Rs. 1.26 billion.
- Increase in Equity is mainly attributed to the gain on revaluation of land and buildings and profit for the year.



### **CHALLENGES & OUTLOOK**



### **CHALLENGES & OUTLOOK**

Automobile industry experienced a substantial decline due to:

- > Low demand caused by deteriorating economic conditions;
- > Government restrictions on the import of raw material;
- Significant devaluation of Pak Rupee against the USD;
- > Higher interest rates affecting the sales volumes and profitability;
- > Soaring inflation impacting the purchasing power of the customers.

Although IMF supported Pakistan through a Stand by Arrangement (SBA) to ease out the financial challenges, however, the stability of the political and economic system remains crucial for the survival of the country and the industry going forward.

The management is striving hard to ensure the sustainable business operations.



#### **DISCLAIMER**

# THIS PRESENTATION IS NOT AN OFFER OR SOLICITATION OF AN OFFER TO BUY OR SELL ANY SECURITIES OR ANY INVESTMENT

This presentation has been prepared by Hinopak Motors Limited solely for information purposes. Therefore, no representation or warranty express or implied is made thereto, and no reliance should be placed on the fairness, accuracy, sufficiency, completeness or correctness of the information or any opinion contain herein or any opinion rendered thereto, the information contained in this presentation should be considered in the context of the circumstances prevailing at the time and will not be updated to reflect any developments that may occur after the date of presentation. Neither Hinopak Motors Limited nor any of its respective officials, associates, employees or any person working under or on behalf of, have any responsibility and / or liability of any nature whatsoever for any loss arising from any use of the information give here.

This presentation does not constitute or form part of prospectus, offering circular or memorandum or an offer, solicitation, invitation or recommendation to purchase or subscribe for any securities and no part of it shall form basis of, or be relied upon in connection with, or act as any inducement to enter into any arrangement, agreement, contract, commitment or investment decision in relation to any security.

You agree to keep the contents of this presentation strictly confidential. All or any part of this presentation may not be taken away, reproduced, copied, redistributed retransmitted or disclosed in any manner or form and for any purpose whatsoever.

By attending this presentation, you are agreeing to be bound by the foregoing limitations.





