
ANNUAL REPORT 2023





Weaving Sustainability into Fashion

At Sapphire Textiles Mills Limited, we're more than just a textile manufacturing group; we're the vibrant thread that connects color, fashion, and sustainability. As one of Pakistan's largest vertically integrated textile manufacturers, we take pride in our journey. Just as different colors blend to create a beautiful canvas, we weave together our experiences and expertise to provide a wide range of innovative options for our customers. We believe color has the power to transform not only how people feel about themselves but also how they connect with the world around them. At Sapphire, we're not just in the business of textiles; we're in the business of enriching lives and preserving our planet. Join us on this colorful journey as we continue to invest in the well-being of our people and the health of our planet. Together, we're creating a world where sustainability, style, and vibrant colors coexist harmoniously. Welcome to the world of Sapphire Textiles Mills Limited.

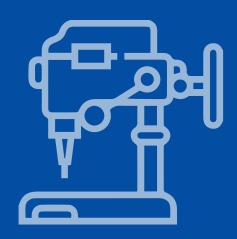
CONTENTS

02
04
10
12
14
21
33
34
36
45
51
52
115
198
202
209
210









COMPANY INFORMATION

BOARD OF DIRECTORS

Mr. Mohammad Abdullah......Chairman Mr. Nadeem AbdullahChief Executive Mr. Shahid Abdullah Mr. Amer Abdullah Mr. Yousuf Abdullah Mr. Nabeel Abdullah Mr. Umer Abdullah Mr. Mirza Saleem Baig Mr. Shahid Shafiq Ms. Mashmooma Zehra Majeed

AUDIT COMMITTEE

Mr. Shahid Shafiq	. Chairman
Mr. Amer Abdullah	Member
Mr. Yousuf Abdullah	Member
Mr. Mirza Saleem Baig	Member

HUMAN RESOURCE & REMUNERATION COMMITTEE

Ms. Mashmooma Zehra Majeed	Chairperson
Mr. Nadeem Abdullah	Member
Mr. Nabeel Abdullah	Member
Mr. Umer Abdullah	Member
Mr. Shahid Shafiq	Member

SHARES REGISTRAR

Hameed Majeed Associates (Pvt.) Ltd.

CHIEF FINANCIAL OFFICER Mr. Abdul Sattar

COMPANY SECRETARY Mr. Zeeshan TAX CONSULTANTS Yousuf Adil Chartered Accountants

AUDITORS

ShineWing Hameed Chaudhri & Company Chartered Accountants

LEGAL ADVISOR

A. K. Brohi & Company

BANKERS

Allied Bank Limited Bank Alfalah Limited Bank Al Habib Limited BankIslami Pakistan Limited Faysal Bank Limited Habib Bank Limited Habib Metropolitan Bank Limited Industrial and Commercial Bank of China Meezan Bank Limited MCB Bank Limited National Bank of Pakistan Soneri Bank Limited Standard Chartered Bank (Pakistan) Limited The Bank of Punjab United Bank Limited

T

Sapphire

AND DOUGH IN

MILLS

Spinning Units

A-17, SITE, Kotri.
A-84, SITE Area, Nooriabad.
63/64-KM, Multan Road, Jumber Khurd, Chunian, District Kasur.
1.5-KM, Warburton Road, Feroze Wattoan, Sheikhupura.

Weaving Unit, Yarn Dyeing Unit, Printing & Processing Unit and Home Textile Unit 2-KM, Warburtan Road, Feroze Wattoan, Sheikhupura.

Stitching Unit

1.5-KM, Off. Defence Road, Bhubtian Chowk, Raiwind Road, Lahore.

REGISTERED OFFICE

212, Cotton Exchange Building I. I. Chundrigar Road, Karachi. Tel: +92 21 111 000 100

www.sapphire.com.pk/stml



DIRECTORS' PROFILE

MIAN MOHAMMAD ABDULLAH (CHAIRMAN)

Mian Mohammad Abdullah, a leading and experienced industrialist of Pakistan is the chairman and founder of Sapphire Group of Companies. He has significant experience of working in different business environments and possesses wide experience of business establishment. At present group has stakes in Textile, Power, Dairy and Retail and is a prominent private sector employer.

Mian Abdullah is an active philanthropist and has served on Board of various philanthropic organizations. He has twice been bestowed with Pakistan's top civilian award, Sitara-e-Imtiaz in recognition of his contribution towards business.



MR. NADEEM ABDULLAH (CHIEF EXECUTIVE OFFICER)

Mr. Nadeem Abdullah has been the Chief Executive Officer of Sapphire Textile Mills Limited for the last 19 years and is also a director in other group companies. He graduated from McGill University Canada. He is serving as Chief Executive Officer of company's subsidiaries in the renewable energy segment.

As Chief Executive Officer of the company, Mr. Nadeem contributed to Company's growth in terms of diversification in the value-added segment including retail and renewable energy. He has vast experience of business establishment and management. He led the business growth of the organization, introduced new product lines and managed the development of many value-added products. He was involved in the development of the group's textile operations, which provided him an in-depth understanding of the business. Mr. Nadeem has expertise in multiple disciplines including sales and marketing, supply chain management, product development and management etc.

MR. SHAHID ABDULLAH

Mr. Shahid Abdullah has been associated with Sapphire Group since 1980. Being a director of various companies of Sapphire Group, he has to plan and forecast for both long and short-term positions. He introduced new lines in the textile business like knitting, cone dyeing, fabric dyeing and finishing. He has achieved considerable experience of spinning, weaving, knitting, dyeing, finishing and power generation. He has experience and is competent in business dealings, especially for procurement of plant and machinery, raw material and other assets. He is well-versed in sales promotion and has successfully created goodwill for Sapphire products in local as well as in export markets. He holds a bachelor's degree in commerce from University of Karachi. He is serving as Chief Executive Officer of Sapphire Fibres limited and Sapphire Electric Company Limited.

DIRECTORS' PROFILE

MR. AMER ABDULLAH

Mr. Amer Abdullah has a Master in Business Administration degree from the U.S. He joined the group at a young age and was appointed as director in 1990 in various group companies. He has undertaken various textile expansion projects and has diversified the dairy business. He is experienced in business dealings especially for procurement of plant and machinery, raw material and other assets. He has rich experience of sales promotion and has successfully added goodwill for Sapphire products in domestic as well as in export markets. He is serving as Chief Executive Officer of Diamond Fabrics Limited and Sapphire Dairies (Private) Limited.



MR. YOUSUF ABDULLAH

Mr. Yousuf Abdullah has a Master in Business Administration degree from the UK. He is the Chief Executive Officer of Sapphire Finishing Mills Limited and is also on the board of other group business. He became Director in various companies of Sapphire Group in 1995. His vision was instrumental in introducing new lines in the textile businesses. Having considerable experience in sales promotion, he added remarkable goodwill of Sapphire products in local as well as international markets.



MR. NABEEL ABDULLAH

Mr. Nabeel Abdullah has done his Bachelor of Science in Economics from the London School of Economics. He has also undertaken numerous professional courses from the Lahore University of Management Sciences. Before joining the Sapphire Group, he also interned at Citi, in their Commercial Bank, in London for 3 months. He with experience of textile manufacturer diversify business in to retailing which has paid off for the group and is enjoying impressive growth. Mr. Nabeel is the Chief Executive Officer of Sapphire Retail Limited and is currently overseeing raw material procurement, sales, production, accounts and finance of Sapphire Textile Mills Ltd.

MR. UMER ABDULLAH

Mr. Umer Abdullah has done his Bachelor of Science in Economics from the University of Toronto. Before joining Sapphire Group, he interned at RBC capital markets, UHN and Akhuwat Foundation. He joined Sapphire in January 2018 and after rotating in various functions of the businesses he is now looking after the Home Textiles business and has ambitious plans to grow it.



MR. MIRZA SALEEM BAIG

Mr. Mirza Saleem Baig is a seasoned banker and prominent financial professional. His professional experience in banking spans over three decades, including senior management positions in local and international banks. He has in-depth knowledge and expertise in Islamic, commercial, retail, consumer, and SME banking.

Mr. Mirza's key experiences included as head of Islamic and commercial banking at Habib Bank Limited, country manager at Mashreq Bank, head of personal banking & country risk manager at Standard Chartered Bank, Vice President at Banker's Equity Limited & Deputy manager at Real Estate Management Corporation.

He had done his MBA from the Institute of Business Administration, Karachi, an MS from the University of Nebraska-Lincoln, USA, and a BE from NED University of Engineering & Technology, Karachi. He is also serving on the board of Boost (Private) Limited, a fintech start-up company.

Outside his career, his engagements were:

Co-Chairman, of Pakistan Banks Association's subcommittee on SMEs, Member of a Technical Committee on Credit Guarantee, State Bank of Pakistan, Member of a Subcommittee of the Government of Pakistan's Task Force on SMEs, and Member of a Board of Governors, Pakistan Society for Training & Development. He was also a member of visiting faculty of IBA and NED Universities and was responsible for the course titled project management systems.

DIRECTORS' PROFILE

MR. SHAHID SHAFIQ

Mr. Shahid Shafiq has an MBA from the Institute of Business Administration (IBA), Karachi with a major in Accounting & Finance. He was awarded 2 Gold Medals at the IBA.

He was the Chief Executive Officer of a textile mill, and has served as the Vice Chairman of APTMA (Sind Zone) and a Member of its Central Managing Committee for a number of terms; and as the Vice Chairman of the Karachi Cotton Association (KCA) and as a Member of the KCA Board for multiple terms. He has served as a Member of the Board of the Privatisation Commission of Pakistan.

Owing to his abiding interest in the field of education, he is a Member of the Board of Governors of the IBA, the Chairman of its Audit & Finance Committee, and a Member of its Selection Board. He is a Member of the Board of Governors of the Textile University of Pakistan (TIP). Earlier, he was appointed by the President of Pakistan as a Member of the Syndicate of the Quaid-i-Azam University, Islamabad, and as the Chairman of a Search Committee to appoint a Vice-Chancellor of a Federal University.

He also volunteers on the Boards of a welfare Hospital and a School in Karachi.



MS. MASHMOOMA ZEHRA MAJEED

Ms. Majeed completed her Chartered Financial Analyst (CFA) program in 2001 from the CFA Institute and the Financial Risk Manager (FRM) Program in 2010. She has a vast experience of over 22 years in Investment and Capital Markets. She has been associated with the asset management industry in Pakistan for over 20 years with her forte being in investment management and product development. She has previously worked in senior positions in Atlas Asset Management Limited, ABAMCO Ltd (now JS Investments Ltd) and Crosby Asset Management Ltd. She started her career with M/s Hameed Majeed Associates (Pvt) Ltd., as Management & Financial Consultant.

Currently, Ms. Majeed is working as Chief Executive Officer (CEO) in Mutual Funds Association of Pakistan (MUFAP) since 2012.

She is on the Board of Atlas Honda Limited from March 13, 2020. She has previously served on the Board of Honda Atlas Cars (Pakistan) Limited from July 1, 2017 to March 13, 2020.









To be one of the premier textile Company recognized for leadership in technology, flexibility, responsiveness and quality.

Our customers will share in our success through innovative manufacturing, certifiable quality, exceptional services and creative alliances. Structured to maintain in depth competence and knowledge about our business, our customer and worldwide markets.

Our workforce will be the most efficient in industry through multiple skill learning and the fostering of framework and security of the safest work environment possible recognized as excellent citizen in the local and regional community through our financial and human resources support and our senility to the environment.






Our mission is to be recognized as premier supplier to the markets we serve by providing quality yarns, fabric and other textile products to satisfy the needs of our customer.

Our mission will be accomplished through excellence in customer service, sales and manufacturing supported by teamwork of all associates.

We will continue our tradition of honesty, fairness and integrity in relationship with our customers, associates, shareholders, community and stakeholders.







The Board of Directors is performing its duties in accordance with law and in the best interest of the Company and its shareholders. As required under the Code of Corporate Governance, an annual evaluation of the Board of Directors of **Sapphire Textile Mills Limited** is conducted. The purpose of this evaluation is to ensure that the Board's overall performance and effectiveness is measured and benchmarked against expectations in the context of objectives set for the Company.

For the financial year ended June 30, 2023, the Board's overall performance and effectiveness have been assessed as satisfactory. That performance is based on an evaluation of integral components, including vision, mission, and values; engagement in strategic planning; formulation of policies; monitoring the organization's business activities; monitoring financial resource management; effective fiscal oversight; equitable treatment of all employees and efficiency in carrying out the Board's business. I would also like to extend my acknowledgment and gratefulness to the Board for its positive contribution and continuous commitment.

Sapphire Textile Mills Limited complies with all the requirements set out in the law(s) with respect to the composition, procedures, and meetings of the Board of Directors and its committees. Necessary Board agenda and related supporting documents were duly made available to the Board in sufficient time prior to the Board and its committee meetings. The Board has exercised all its powers in accordance with relevant laws and regulations and the non-executive and independent Directors are equally involved in important decisions of the Board.

Mohammad Abdullah Chairman

Lahore 26th September 2023

DIRECTORS' REPORT TO THE SHAREHOLDERS

10

63

The Directors of the Company have pleasure in submitting their Report together with the audited financial statements of the Company for the year ended June 30, 2023.

Financial Review

The Summary of key financial numbers are presented below:

	2023	2022	
	Rs. In 000'		
Net turnover	72,837,269	61,373,384	
Gross Profit	10,369,684	11,859,068	
Profit from Operations	9,384,894	11,116,712	
Other Income	2,453,961	3,007,581	
Finance cost	(4,683,561)	(2,659,056)	
Profit before taxation	4,701,333	8,457,656	
Profit after taxation	3,291,173	7,015,552	

The company's net turnover increased from Rs.61.373 billion to Rs.72.837 billion as compared to the previous year. Turnover increased mainly due to increase in selling prices on account of devaluation of Pak Rupee and volumetric growth.

During the current year margins on textile products remain under pressure due to slow down in global demand, high cost of imported cotton and increase in power tariff. The reduction in raw material prices at year end result in adjustment on account of price rationalization of inventory held by company affected the gross profitability. The Gross profit as a percentage of sales decreased to 14.24% from 19.32% during the corresponding year.

Other income which mainly comes from dividends from investments in subsidiary companies and listed companies was Rs.2.453 billion in comparison with Rs.3.008 billion in preceding year. The finance cost during the year increased to Rs. 4.684 billion from Rs. 2.659 billion in the corresponding year. The Company's finance cost increased significantly due to increase in policy rate by State Bank of Pakistan (SBP), higher mark-up rate for export related financing schemes and non-availability of SBP Long Term Finance Facility (LTFF) for earlier planned CAPEX.

Appropriation of Profit

	Rs. In 000'
Profit Before Taxation	4,701,333
Less: Taxation	(1,410,160)
Profit after taxation	3,291,173
Actuarial loss on remeasurement of staff retirement benefits Gain on sales of equity instrument at fair value	(40,259) 40,895
Add: Unappropriated profit brought forward	26,337,253
Appropriations	26,929,062
Final dividend for the year ended June 30, 2022 (100% i.e. Rs.10 per share)	(216,898)
Unappropriated Profit carried forward	29,412,164
Subsequent effects Final dividend for the year ended June 30, 2023 (100% i.e. Rs.10 per share)	(216,898)
Unappropriated Profit Carried Forward	29,195,266

Earnings per Share

The earnings per share for the year ended June 30, 2023 is Rs.151.74 as compared to Rs.323.45 for last year ended June 30, 2022.

Dividend

The Board of Directors of the company is pleased to recommend a cash dividend of 100% i.e. Rs. 10 per share for the year ended June 30, 2023.(June 30, 2022: 100%).

Future Prospects

Textile industry is under pressure due to global recession and high inflation. Domestic environment in the form of political uncertainty as well as high cost of doing business including high financial cost and increased energy prices is creating tremendous pressure.

Management will keep striving to overcome ongoing challenges and is optimistic to achieve reasonable profitability.

Subsidiaries of Sapphire Textile Mills Limited

The Company owns nine subsidiaries out of which six are 100% owned by Sapphire Textile Mills Limited. The brief of each subsidiary is as follows:

1. Sapphire Wind Power Company Limited

The Company is 70% owned by Sapphire Textile Mills Ltd and 30% by Bank Alfalah Limited. The Company has set up a wind farm with capacity of 52.80 MW at Jhimpir which started Commercial operations in November 2015 – the project is operating following best industry practices and is yielding satisfactory results.

2. Sapphire Retail Limited

Sapphire Retail Limited (SRL) is a wholly owned subsidiary of Sapphire Textile Mills Limited. The principal business of SRL is to operate "Sapphire" brand retail outlets for the sale of textile and other products. SRL is principally engaged in carrying out a business of trading of textile products and to buy, sell, import, export and processing through outside manufacturing facilities of textile goods and other allied products. SRL operates through retail outlets in Pakistan and e-stores. SRL operates 45 retail outlets throughout the country.

3. Triconboston Consulting Corporation (Private) Limited

Tricon Boston Consulting Corporation (Private) Limited is 57.125% owned by Sapphire Textile Mills Limited. The company was incorporated under the laws of Pakistan and operating 3 projects having capacity of 50 MW each in Jhimpir. All the three projects have successfully commenced commercial operation in September, 2018.

4. Sapphire International ApS

Sapphire International APS is wholly owned subsidiary of Sapphire Textile Mills Limited and a limited liability Company incorporated in Denmark formed to strengthen exports.

5. Designtex (SMC-Private) Limited

Designtex SMC-Private Limited (the company) was incorporated as SMC Private Company limited by shares under Companies Act, 2017. It is wholly owned subsidiary of Sapphire Retail Limited which is wholly owned subsidiary of Sapphire Textile Mills Limited. The principal business of the company is manufacturing of textile and ancillary products.

6. Sapphire Real Estate (Private) Limited

Sapphire Real Estate (Private) Limited is a wholly owned subsidiary and formed for the purpose of investment in real estate projects.

7. Sapphire Chemicals (Private) Limited

Sapphire Chemicals (Private) Limited is a wholly owned subsidiary and formed for the purpose of manufacture and sale of chemical products.

8. Sapphire Green Energy (Private) Limited

Sapphire Green Energy (Private) Limited a wholly owned subsidiary has been incorporated during the current year with the purpose to make investment in Renewable Energy Projects.

9. Creek Properties (Private) Limited

Creek Properties (Private) Limited (the company) was incorporated in April 2022 as a private Company limited under Companies Act, 2017.



During the current year, Sapphire Real Estate (Private) Limited has made further investment in the company and currently holds 65% shareholding of the company. Sapphire Real Estate (Private) Limited is wholly owned subsidiary of Sapphire Textile Mills Limited. The principal business of the company is marketing and development of real estate projects.

Board of Directors

The Board comprises of three (3) executive directors, four (4) non-executive directors and three (3) independent directors.

During the year six (6) meetings of the Board of Directors were held. The number of meetings attended by each Director is given hereunder:

Name	Category	No of Meetings
Mr. Nadeem Abdullah	Executive Director	6
Mr. Nabeel Abdullah	Executive Director	6
Mr. Umer Abdullah	Executive Director	6
Mr. Mohammad Abdullah	Non- Executive Director	6
Mr. Shahid Abdullah	Non- Executive Director	5
Mr. Amer Abdullah	Non- Executive Director	6
Mr. Yousuf Abdullah	Non- Executive Director	5
Mr. Nadeem Karamat	Independent Director	4
Mr. Shahid Shafiq	Independent Director	6
Ms. Mashmooma Zehra Majeed	Independent Director	6
Mr. Mirza Saleem Baig (*)	Independent Director	1

(*) New Independent Director elected in election of directors held on 15.06.2023

Audit Committee

The Audit Committee held four (4) meetings during the year. Attendance by each member were as follows:

Name	No of Meetings
Mr. Nadeem Karamat	4
Mr. Amer Abdullah	3
Mr. Yousuf Abdullah	3
Mr. Shahid Shafiq	4

Human Resource & Remuneration Committee

The Human Resource & Remuneration Committee held one (1) meeting during the year. Attendance by each member were as follows:

Name	No of Meetings
Mr. Nadeem Karamat	1
Mr. Nadeem Abdullah	1
Mr. Umer Abdullah	1
Ms. Mashmooma Zehra Majeed	1
Mr. Shahid Shafiq	1

Directors Remuneration

The remuneration of the Board members is approved by the Board itself. However, in accordance with the Code of Corporate Governance, it is ensured that no director takes part in deciding his or her own remuneration. The company does not pay remuneration to non- executive directors and independent directors are paid a fee to attend meetings. Remuneration package of Chief Executive and other executive directors is disclosed in Note No.42 to the financial statements.

Statement on Corporate and Financial Reporting Frame Work

The Board of Directors periodically reviews the company's strategic direction. Business plans and targets are set by the Chief Executive and reviewed by the Board. The Board is committed to maintaining a high standard of corporate governance. The Board has reviewed the Code of Corporate Governance and confirms that:

- a) The financial statements together with the notes thereon have been drawn up in conformity with the Companies Act, 2017. These present fairly its state of affairs, the result of its operations, its cash flows and its changes in equity.
- b) The company has maintained proper books of accounts.
- c) Appropriate accounting policies have been consistently applied in preparation of financial statements and accounting estimates are based on reasonable and prudent judgment.
- d) International Accounting Standards, as applicable in Pakistan, have been followed in preparation of financial statements and any departure there from has been adequately disclosed and explained.
- e) The system of internal control, which was in place, is being continuously reviewed by the internal audit and has been effectively implemented. The process of review and monitoring continues with the object to improve it further.
- f) All liabilities in regard to the payment on account of taxes, duties, levies and charges have been fully provided and will be paid in due course or where claim was not acknowledged as debt the same are disclosed as contingent liabilities in the notes to the accounts.
- g) There are no doubts about the company's ability to continue as a going concern.
- h) There has been no material departure from the best practice of Corporate Governance.
- i) A summary of key operating and financial data of the Company are annexed.
- j) The Company is operating Employees' Provident Fund for its eligible employees. The value of investment of the fund as on June 30, 2023 is Rs.577 million.
- k) No trade in the shares of the Company were carried out by the Directors, Chief Executive Officer, Chief financial Officer, Company Secretary, their spouses and minor children.

Code of Conduct

The Code of Conduct has been communicated and acknowledged by each director and employee of the company.

Related Party Transactions

The company is fully complied with the best practices on transfer pricing as contained in the listing regulation of the Stock Exchange of Pakistan. The transactions with related parties were carried out at arm's length prices determined in accordance with the comparable uncontrolled prices method.


During the year, the company carried out transactions with its related parties. Details of these transactions are disclosed in note 43 to unconsolidated financial statements attached therein.

Details of pertinent related party transactions are placed before the Audit Committee and upon recommendation of the Board Audit Committee, the same are placed before the Board of Directors for review and approval in accordance with regulatory requirements.

Corporate Social Responsibility

The company strongly believes in its responsibility towards community at large and has taken various steps in the area of education, health and the natural environment.

The company is an active participant of United Nations Global Compact Program. We are working in line with 2030 vision of United Nations by following global Sustainable Development Goals (SDGs).We are committed to forging partnerships that align with the principles of the United Nations Global Compact (UNGC). This commitment extends to our dedication to achieving Net Zero emissions, in harmony with our responsibility to contribute to the United Nations Sustainable Development Goals (SDGs). Through these partnerships, we aim to combine our strengths and resources with like-minded organizations to collectively address the challenges of climate change and sustainable development, making a positive impact on both our company and the global community.



During the year, company made generous donations for health, education and social welfare projects as reported in Note no.36 to the financial statements.

Auditors

The present Auditors, M/s. Shinewing Hameed Chaudhri, Chartered Accountants will retire in Annual General Meeting and being eligible, have offered themselves for reappointment. The Board of Directors on recommendation of Audit Committee, proposes the appointment of M/s. Shinewing Hameed Chaudhri, Chartered Accountants, as external auditor of the Company for the year ending June 30, 2024.

Pattern of Shareholding

The Pattern of shareholding of the company as at June 30, 2023 is annexed. This statement is prepared in accordance with section 227 (2) (f) of the Companies Act, 2017.

e-have

NADEEM ABDULLAH CHIEF EXECUTIVE

Lahore September 26, 2023

Board Evaluation

The Board of Directors has put in place an effective mechanism to review its performance on self assessment basis. The Board duly provides valuable guidance and ensures effective corporate governance.

Acknowledgment

The Management would like to place on record its appreciation for the support of Board of Directors, regulatory authorities, shareholders, customers, financial institutions, suppliers and dedication and hard work of the Staff and Workers.

On behalf of the Board

000 6000

NABEEL ABDULLAH DIRECTOR

FINANCIAL HIGHLIGHTS FOR THE YEAR ENDED JUNE 30, 2023

FINANCIAL HIGHLIGHTS

FOR THE YEAR ENDED JUNE 30, 2023

Particulars	UOM	2023	2022	2021	2020	2019	2018
Profit & Loss							
Sales	Rs. Million	72,837	61,373	38,471	34,030	34,253	28,896
Gross profit	Rs. Million	10,370	11,859	6,350	4,835	5,406	3,536
Operating profit / EBIT	Rs. Million	9,385	11,117	5,342	3,866	5,031	3,340
Profit before taxation	Rs. Million	4,701	8,458	3,759	1,309	2,946	1,949
Profit after taxation	Rs. Million	3,291	7,016	3,263	1,179	2,559	1,595
Cash dividend	Rs. Million	217	217	325	-	522	321
Balance Sheet							
Property, plant and equipment	Rs. Million	23,645	19,921	14,714	13,119	12,595	11,415
Investment & Other assets	Rs. Million	14,801	13,918	14,493	13,844	14,513	15,568
Net current assets	Rs. Million	7,840	8,133	6,470	4,548	2,041	2,376
Total assets employed	Rs. Million	46,286	41,972	35,677	31,511	29,149	29,359
Represented By:							
Share capital	Rs. Million	217	217	217	217	201	201
Reserves	Rs. Million	28.022	25.893	20.802	16.260	16.181	15.821
Shareholders' equity	Rs. Million	28,022	25,893	21,019	16,200	16,382	16,022
Long term loans and other payables	Rs. Million	17,233	15,061	14,321	14,737	12,257	12,858
Lease Liabilities	Rs. Million	42	57	14,321	14,737	12,207	12,000
Deferred liabilities	Rs. Million	772	744	338	298	510	478
	Rs. Million	46,286	41,972	35,677	31,511	29,149	29.358
		,		,			
Cash Flow Statement							
Operating activities	Rs. Million	2,764	(5,826)	20	19	1,791	1,186
Investing activities	Rs. Million	(3,826)	(4,219)	(1,814)	(701)	(2,185)	(1,155)
Financing activities	Rs. Million	1,364	10,061	1,835	610	436	(47)
Cash and cash equivalents at		,	,	,			
the end of the year	Rs. Million	413	99	75	34	97	55

FINANCIAL HIGHLIGHTS

FOR THE YEAR ENDED JUNE 30, 2023

Particulars	UOM	2023	2022	2021	2020	2019	2018
RATIOS:							
Drofitability Dation							
Profitability Ratios:							
Gross Profit to sales	Percentage	14.24	19.32	16.51	14.21	15.78	12.24
EBITDA to sales	Percentage	15.40	20.54	17.24	15.06	18.07	15.36
Net Profit to sales	Percentage	4.52	11.43	8.48	3.46	7.47	5.52
Return on equity	Percentage	11.65	26.87	15.52	7.16	15.62	9.96
Return on capital employed	Percentage	7.11	16.71	9.15	3.74	8.78	5.43
Liquidity Ratios:							
Current ratio	Times	1.27	1.28	1.40	1.35	1.14	1.18
Quick / acid test ratio	Times	0.48	0.48	0.60	0.66	0.62	0.76
	111103	0.40	0.40	0.00	0.00	0.02	0.70
Capital Structure ratios:							
Financial leverage ratio	Times	1.30	1.35	1.20	1.43	1.35	1.33
Weighted average cost of debt	Percentage	12.71	7.55	6.26	9.34	8.56	5.84
Debt to equity ratio	Times	0.70	0.66	0.79	0.88	0.87	0.87
Interest cover ratio	Times	2.00	4.18	3.37	1.51	2.41	2.40
Turnover ratios:							
Inventory turn over	Days	134.91	132.80	123.84	102.47	81.95	78.41
Inventory turn over ratio	Times	2.64	2.68	2.83	3.38	4.20	4.37
Debtor turnover	Days	24.92	18.49	17.75	19.42	24.87	31.90
Debtors turn over ratio	Times	14.65	19.73	20.57	18.79	14.68	11.44
Creditors turnover	Days	16.39	14.12	16.22	13.35	10.93	12.07
Creditors turnover ratio	Times	22.27	25.85	22.50	27.35	33.38	30.24
Fixed assets turn over ratio	Times	3.34	3.54	2.76	2.65	2.85	2.63
Total assets turn over ratio	Times	0.96	1.00	0.80	0.77	0.80	0.68
Operating cycle	Days	143.44	135.68	125.37	108.55	95.89	98.24
Investment / Market ratios							
Investment / Market ratios:							
Earning per share	Rs. Per share	151.74	323.45	150.44	55.03	121.31	75.60
Price earning ratio	Times	7.68	3.41	5.80	14.83	11.62	15.13
Price to book ratio	Times	0.90	0.92	0.90	1.07	1.82	1.51
Dividend yield	Percentage	0.8579	0.9070	1.72	-	1.84	1.40
Cash dividend per share	Rs. Per share	10.00	10.00	15.00	_	26.00	16.00
Dividend payout ratio	Percentage	6.5902	3.0917	9.97		21.43	21.16
Dividend cover ratio	Times	15.174	32.345	10.03	-	4.67	4.73
Breakup value per share	Rs. Per share	1,301.32	1,203.23	969.05	759.64	776.49	759.44
Market value per share at		,	,				
the end of the year	Rs. Per share	1165.64	1102.5	872.50	816.18	1,409.95	1,143.80
Share Price - High during the year	Rs. Per share	1337.83	1300.75	1,144.32	1,440.00	1,410.98	2,144.80
Share Price - Low during the year	Rs. Per share	876.00	786.00	730.00	612.00	932.31	1,035.94



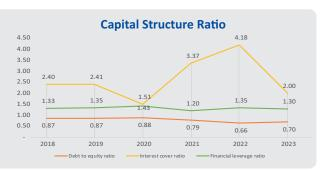


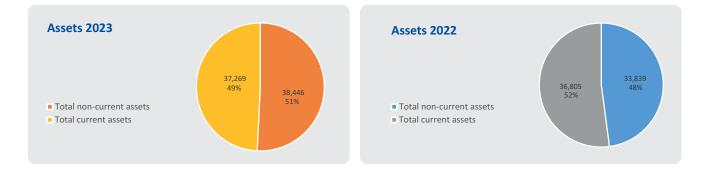














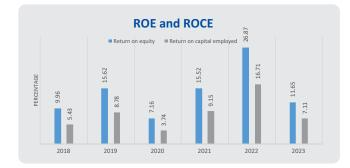
		Fixed Asso	ets Growth		
2023					23,645
2022				19,921	
2021			14,714		
2020			13,119		
2019			12,595		
2018			11,415		
-	5,000	10,000	15,000	20,000	25,000



,000 0 10,000 20,000 30,000 40,000 50,000 60,000 70,000 80,000







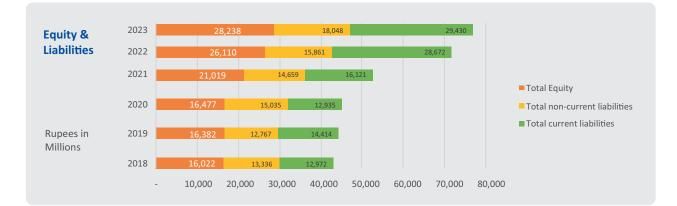


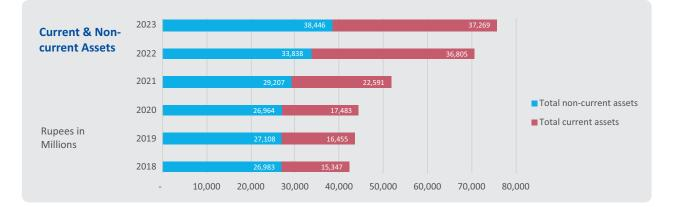




HORIZONTAL ANALYSIS OF FINANCIAL STATEMENT AS AT JUNE 30, 2023

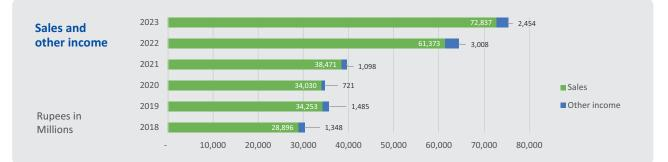
Statement of Financial Position	2023	2022	2021	2020	2019	2018
		Rupees in '000				
Total Equity	28,238,454	26,109,673	21,018,586	16,476,548	16,382,080	16,022,255
Total non-current liabilities	18,047,533	15,861,348	14,658,569	15,034,790	12,766,693	13,336,334
Total current liabilities	29,429,625	28,671,603	16,121,258	12,934,942	14,414,170	12,971,562
Total equity and liabilities	75,715,612	70,642,625	51,798,413	44,446,280	43,562,943	42,330,151
Total non-current assets	38,446,344	33,837,979	29,207,483	26,963,596	27,107,861	26,982,905
Total current assets	37,269,268	36,804,645	22,590,929	17,482,684	16,455,082	15,347,246
Total assets	75,715,612	70,642,625	51,798,412	44,446,280	43,562,943	42,330,151
			Variance	ə in %		
Total Equity	8.15	24.22	27.57	0.58	2.25	(5.72)
Total non-current liabilities	13.78	8.21	(2.50)	17.77	(4.27)	(2.87)
Total current liabilities	2.64	77.85	24.63	(10.26)	11.12	10.96
Total equity and liabilities	7.18	36.38	16.54	2.03	2.91	(0.20)
Total non-current assets	13.62	15.85	8.32	(0.53)	0.46	(5.33)
Total current assets	1.26	62.92	29.22	6.24	7.22	10.30
Total assets	7.18	36.38	16.54	2.03	2.91	(0.20)

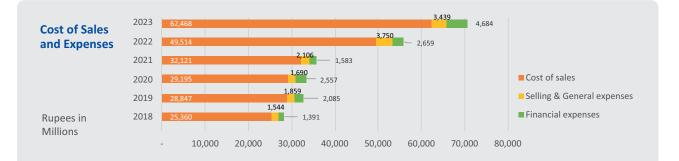




HORIZONTAL ANALYSIS OF FINANCIAL STATEMENT AS AT JUNE 30, 2023

Statement of Profit or Loss	2023	2022	2021	2020	2019	2018
			Rupees	in '000		
Net Sales	72,837,269	61,373,384	38,470,987	34,030,186	34,252,752	28,896,327
Cost of sales	62,467,586	49,514,316	32,120,873	29,195,495	28,847,019	25,360,087
Gross profit	10,369,684	11,859,068	6,350,113	4,834,691	5,405,733	3,536,240
Distribution cost	2,383,299	2,371,130	1,232,187	1,049,687	1,084,078	1,011,944
Administrative expenses	755,307	695,101	472,454	447,255	428,052	413,538
Other operating expenses	300,144	683,706	401,133	192,873	347,189	118,970
Other operating income	2,453,961	3,007,581	1,097,563	721,187	1,485,021	1,348,444
Profit from operations	9,384,894	11,116,712	5,341,902	3,866,062	5,031,435	3,340,232
Finance cost	4,683,561	2,659,056	1,582,533	2,556,977	2,085,427	1,391,491
Profit before taxation	4,701,333	8,457,656	3,759,369	1,309,085	2,946,008	1,948,741
Provision for taxation	1,410,160	1,442,104	496,434	129,996	386,568	353,682
Profit after taxation	3,291,173	7,015,552	3,262,935	1,179,089	2,559,440	1,595,059
			Variance	ə in %		
Net Sales	18.68	59.53	13.05	(0.65)	18.54	12.95
Cost of sales	26.16	54.15	10.02	1.21	13.75	10.71
Gross profit	(12.56)	86.75	31.34	(10.56)	52.87	32.06
Distribution cost	0.51	92.43	17.39	(3.17)	7.13	9.31
Administrative expenses	8.66	47.13	5.63	4.49	3.51	14.78
Other operating expenses	(56.10)	70.44	107.98	(44.45)	191.83	(67.38)
Other operating income	(18.41)	174.02	52.19	(51.44)	10.13	(53.78)
Profit from operations	(15.58)	108.10	38.17	(23.16)	50.63	(15.32)
Finance cost	76.14	68.03	(38.11)	22.61	49.87	43.61
Profit before taxation	(44.41)	124.98	187.18	(55.56)	51.17	(34.50)
Provision for taxation	(2.22)	190.49	281.88	(66.37)	9.30	39.46
Profit after taxation	(53.09)	115.01	176.73	(53.93)	60.46	(41.40)





VERTICAL ANALYSIS OF FINANCIAL STATEMETNS AS AT JUNE 30, 2023

		2023		2022		2021		2020		2019		2018
	Rs. in '000	%										
Balance Sheet												
Total Equity	28,238,454	37.30	26,109,673	36.96	21,018,586	40.58	16,476,548	37.07	16,382,080	37.61	16,022,255	37.85
Total non-current liabilities	18,047,533	23.84	15,861,348	22.45	14,658,569	28.30	15,034,790	33.83	12,766,693	29.31	13,336,334	31.51
Total current liabilities	29,429,625	38.87	28,671,603	40.59	16,121,258	31.12	12,934,942	29.10	14,414,170	33.09	12,971,562	30.64
Total equity and liabilities	75,715,612	100.00	70,642,625	100.00	51,798,413	100.00	44,446,280	100.00	43,562,943	100.00	42,330,151	100.00
Total non-current assets	38,446,344	50.78	33,837,979	47.90	29,207,483	56.39	26,963,596	60.67	27,107,861	62.23	26,982,905	63.74
Total current assets	37,269,268	49.22	36,804,645	52.10	22,590,929	43.61	17,482,684	39.33	16,455,082	37.77	15,347,246	36.26
Total assets	75,715,612	100.00	70,642,625	100.00	51,798,412	100.00	44,446,280	100.00	43,562,943	100.00	42,330,151	100.00
Profit and Loss Account												
Net Sales	72,837,269	100.00	61,373,384	100.00	38,470,987	100.00	34,030,186	100.00	34,252,752	100.00	28,896,327	100.00
Cost of sales	62,467,586	85.76	49,514,316	80.68	32,120,873	83.49	29,195,495	85.79	28,847,019	84.22	25,360,087	87.76
Gross profit	10,369,684	14.24	11,859,068	19.32	6,350,113	16.51	4,834,691	14.21	5,405,733	15.78	3,536,240	12.24
Distribution cost	2,383,299	3.27	2,371,130	3.86	1,232,187	3.20	1,049,687	3.08	1,084,078	3.16	1,011,944	3.50
Administrative expenses	755,307	1.04	695,101	1.13	472,454	1.23	447,255	1.31	428,052	1.25	413,538	1.43
Other operating expenses	300,144	0.41	683,706	1.11	401,133	1.04	192,873	0.57	347,189	1.01	118,970	0.41
Other operating income	2,453,961	3.37	3,007,581	4.90	1,097,563	2.85	721,187	2.12	1,485,021	4.34	1,348,444	4.67
Profit from operations	9,384,894	12.88	11,116,712	18.11	5,341,902	13.89	3,866,062	11.36	5,031,435	14.69	3,340,232	11.56
Finance cost	4,683,561	6.43	2,659,056	4.33	1,582,533	4.11	2,556,977	7.51	2,085,427	6.09	1,391,491	4.82
Profit before taxation	4,701,333	6.45	8,457,656	13.78	3,759,369	9.77	1,309,085	3.85	2,946,008	8.60	1,948,741	6.74
Provision for taxation	1,410,160	1.94	1,442,104	2.35	496,434	1.29	129,996	0.38	386,568	1.13	353,682	1.22
Profit after taxation	3,291,173	4.52	7,015,552	11.43	3,262,935	8.48	1,179,089	3.46	2,559,440	7.47	1,595,059	5.52

COMMENTS ON FINANCIAL STATEMENTS

Statement of Financial Position

Non-current assets

Non-current assets of the Company mainly constitute property, plant and equipment and long term investments in subsidiary companies and investment in blue chip shares. Value of property, plant and equipment increased as company has undertaken capacity enhancement / balancing, modernization and replacement.

Over six years, property, plant and equipment of Sapphire Textile Mills Limited have increased to Rs.23,645 million which is 107% higher than property, plant and equipment held in year 2018. The Company has made emphasis on vertical integration and established finishing, printing and dyeing facilities in these years for growth in value added products.

Current assets

Current assets of the Company mainly constitute stock in trade, trade debts and short term investments in blue chip shares.

Equity

The Company has sound equity aggregating Rs.28,239 million as on 30 June 2023.

Long term financing

Long term financing of the Company has increased in comparison with last year. During the year the company obtained long term loans of Rs.4,723

VERTICAL ANALYSIS OF FINANCIAL STATEMETNS AS AT JUNE 30, 2023

million for investment in plant and machinery. During the year, the company has also repaid long term loans aggregating Rs.2,170 million.

Short term borrowings

Short term loans of the company as on June 30, 2023 were Rs. 15,990 million in comparison with Rs. 16,943 million in corresponding period.

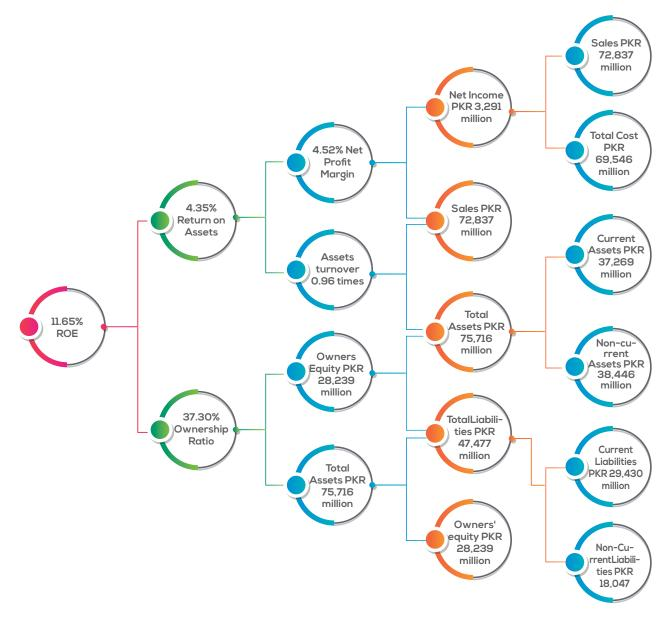
Statement of Profit or Loss

Sales of the company has grown up by 152.06% over the last six years . However, during the current year sales have increased by 18.68% in comparison with last year. Gross profit as a percentage of sales has increased from 12.23% to 14.24% over the period of six years. Gross profit has improved due to more emphasis on value added products and efficient cost levels.

Other income of the company mainly constitute dividend received from subsidiary companies, associated companies and blue chip companies.

Finance cost has increased significantly in comparison with last year due to increase in policy rate by State Bank of Pakistan, higher markup rate for export related schemes and non-availability of SBP Long term Finance Facility (LTFF) for earlier planned CAPEX.

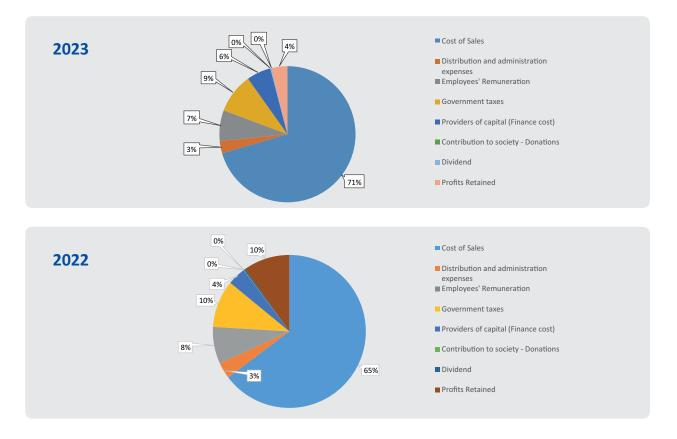
DUEPONT ANALYSIS FOR THE YEAR ENDED JUNE 30, 2023



		2023	2022
Tax Burden	Percentage	29.99	17.05
Interest Burden	Percentage	49.91	23.92
EBIT to sales	Percentage	12.88	18.11
Return on Equity	Percentage	11.65	26.87
Total Assets Turnover	Times	1.00	1.00
Debt to equity ratio	Times	0.70	0.66

OUR VALUE ADITION AND ITS DISTRIBUTION FOR THE YEAR ENDED JUNE 30, 2023

Statement of Financial Position		2023	20	2022		
	Rs. in '00)0 % age	Rs. in '000	% age		
Wealth Generated						
Net Sales including sales tax	78,936,	906 96.989	% 66,438,127	95.67%		
Other operating income	2,453,	961 3.029	% 3,007,581	4.33%		
	81,390,	867 100.00%	69,445,708	100.00%		
Value distribution						
Cost of Sales (excluding employees'						
remuneration, duties and taxes)	57,354,	857 70.479	% 44,958,532	64.74%		
Distribution, administration (Excluding						
employees' remuneration and taxes)	2,407,	984 2.969	% 2,351,885	3.39%		
Employees Remuneration	5,922,	321 7.289	% 5,434,659	7.83%		
Government taxes (includes income tax,						
WPPF, WWF, duties, federal &						
provincial taxes, sales tax etc)	7,705,	691 9.479	% 6,953,483	10.01%		
Providers of capital (Finance cost)	4,683,	561 5.759	% 2,659,056	3.83%		
Dividend	216,	898 0.279	% 216,898	0.31%		
Contribution to society - Donations	25,	280 0.039	% 72,543	0.10%		
Profit retained	3,074,	275 3.789	% 6,798,653	9.79%		
	81,390,	867 100.009	69,445,708	100.00%		



RESULTS REPORTED IN INTERIM FINANCIAL STATEMENTS

FOR THE YEAR ENDED JUNE 30, 2023

		1st Quarte	ər	2nd Quarter			3rd Quarter		4th Quarter			Total			
	FY 23	FY 22	Change	FY 23	FY 22	Change	FY 23	FY 22	Change	FY 23	FY 22	Change	FY 23	FY 22	Change
	Rupees in millions														
Particulars															
Sales	18,296	12,955	41%	16,365	14,776	11%	18,218	15,389	18%	19,958	18,253	9%	72,837	61,373	19%
GP	2,680	2,721	-2%	2,023	3,279	-38%	2,964	3,295	-10%	2,703	2,564	5%	10,370	11,859	-13%
EBITDA	1,552	2,425	-36%	2,613	3,459	-24%	3,274	3,630	-10%	3,776	3,095	22%	11,216	12,609	-11%
PAT	834	1,528	-45%	937	2,006	-53%	1,292	1,621	-20%	229	1,861	-88%	3,291	7,016	-53%
	Rupee p	er share		Rupee pe	er share		Rupee pe	er share		Rupee pe	er share		Rupee pe	er share	
EPS	38.44	70.45	-45%	43.18	92.48	-53%	59.56	74.72	-20%	10.56	85.80	-88%	151.74	323.45	-53%

INDEPENDENT AUDITOR'S REVIEW REPORT TO THE MEMBERS OF SAPPHIRE TEXTILE MILLS LIMITED

Review Report on the Statement of Compliance Contained in the Listed Companies (Code of Corporate Governance) Regulations, 2019

We have reviewed the enclosed Statement of Compliance with the Listed Companies (Code of Corporate Governance) Regulations, 2019 (the Regulations) prepared by the Board of Directors of **SAPPHIRE TEXTILE MILLS LIMITED** (the Company) for the year ended June 30, 2023 in accordance with the requirements of regulation 36 of the Regulations.

The responsibility for compliance with the Regulations is that of the Board of Directors of the Company. Our responsibility is to review whether the Statement of Compliance reflects the status of the Company's compliance with the provisions of the Regulations and report if it does not and to highlight any non-compliance with the requirements of the Regulations. A review is limited primarily to inquiries of the Company's personnel and review of various documents prepared by the Company to comply with the Regulations.

As a part of our audit of the financial statements we are required to obtain an understanding of the accounting and internal control systems sufficient to plan the audit and develop an effective audit approach. We are not required to consider whether the Board of Directors' statement on internal control covers all risks and controls or to form an opinion on the effectiveness of such internal controls, the Company's corporate governance procedures and risks.

The Regulations require the Company to place before the Audit Committee, and upon recommendation of the Audit Committee, place before the Board of Directors for their review and approval, its related party transactions. We are only required and have ensured compliance of this requirement to the extent of the approval of the related party transactions by the Board of Directors upon recommendation of the Audit Committee.

Based on our review, nothing has come to our attention which causes us to believe that the Statement of Compliance does not appropriately reflect the Company's compliance, in all material respects, with the requirements contained in the Regulations as applicable to the Company for the year ended June 30, 2023.

LAHORE: 03 October 2023 UDIN: CR202310104OZehQbGSU Shinewing Hormerd Chanding to SHINEWING HAMEED CHAUDHRI & CO., CHARTERED ACCOUNTANTS

Audit Engagement Partner: Osman Hameed Chaudhri

STATEMENT OF COMPLIANCE WITH LISTED COMPANIES (CODE OF CORPORATE GOVERNANCE) REGULATIONS, 2019

Name of Company : Sapphire Textile Mills Limited (the Company)

Year ended : June 30, 2023

The Company has complied with the requirements of the Listed Companies (Code of Corporate Governance) Regulations, 2019 ("the CCG Regulations") in the following manner:

- 1. The total number of directors are Ten (10) as per the following:
- a. Male : Nine (9)
- b. Female : One (1)
- 2. The composition of the Board is as follows:

Category	Names
Independent Directors(*)	Mr. Mirza Saleem Baig Mr. Shahid Shafiq
Independent Director / Female	Ms. Mashmooma Zehra Majeed
Non-Executive Directors	Mr. Mohammad Abdullah Mr. Shahid Abdullah Mr. Amer Abdullah Mr. Yousuf Abdullah
Executive Directors	Mr. Nadeem Abdullah Mr. Nabeel Abdullah Mr. Umer Abdullah

(*)The independent director meets the criteria of independence under the Companies Act, 2017 ("the Act").

- 3. The directors have confirmed that none of them is serving as a director on more than seven listed companies, including this company.
- 4. The Company has prepared a "Code of Conduct" and has ensured that appropriate steps have been taken to disseminate it throughout the company along with its supporting policies and procedures.
- 5. The Board has developed a vision/mission statement, overall corporate strategy and significant policies of the company. The board has ensured that complete record of particulars

of the significant policies along with the dates of approval or amendments has been maintained.

- 6. All the powers of the Board have been duly exercised and decisions on relevant matters have been taken by board/ shareholders as empowered by the relevant provisions of the Act and these Regulations.
- 7. The meetings of the Board were presided over by the Chairman and, in his absence, by a director elected by the Board for this purpose. The Board has complied with the requirements of Act and the Regulations with respect to frequency, recording and circulating minutes of the meeting of Board.
- 8. The Board have a formal policy and transparent procedures for remuneration of directors in accordance with the Act and these Regulations.
- Out of the total Ten (10) directors of the company, Eight (8) Directors meet the requirements, Four
 (4) Directors have already attained certification under directors training program and four
 (4) directors meet the requirements of the exemption under regulation.
- 10. The Board has approved appointment of CFO, Company Secretary and Head of Internal Audit, including their remuneration and terms and conditions of employment and complied with relevant requirements of the Regulations.
- 11. The financial statements of the Company were duly endorsed by Chief Executive Officer and Chief Financial Officer before approval of the Board.
- 12. The Board has formed committees comprising of members given below:

Committee

٠

•

٠

- a) Audit Committee
 - Mr. Shahid Shafiq (Chairman)
 - Mr. Mirza Saleem Baig (Member)
 - Mr. Yousuf Abdullah (Member)
- Mr. Amer Abdullah (Member)

b) HR and Remuneration Committee

- Ms. Mashmooma Zehra Majeed (Chairperson)
- Mr. Nadeem Abdullah (Member)
- Mr. Umer Abdullah (Member)
- Mr. Shahid Shafiq (Member)
- Mr. Nabeel Abdullah (Member)
- 13. The terms of reference of the aforesaid committees have been formed, documented and advised to the committee for compliance.
- 14. The frequency of meetings of the committees were as per following:

	Committee	Frequency of meetings
b)	Audit Committee HR and Remuneration	Quarterly
	Committee	Annually

- 15. The Board has set up an effective Internal Audit Function.
- 16. The statutory auditors of the Company have confirmed that they have been given a satisfactory rating under the quality control review program of the Institute of Chartered Accountants of Pakistan and registered with Audit Oversight Board of Pakistan, that they and all their partners are in compliance with International Federation of Accountants (IFAC) guidelines on code of ethics as adopted by the Institute of Chartered Accountants of Pakistan and that they and the partners of the firm involved in the audit are not a close relative (Spouse, parents, dependents and non-dependents children) of the chief executive officer, chief financial officer, head of internal audit, company secretary or directors of the company.
- 17. The statutory auditors or the persons associated with them have not been appointed to provide other services except in accordance with the Act, these Regulations or any other regulatory requirement and the auditors have confirmed

that they have observed IFAC guidelines in this regard.

18. We confirm that all other requirements of the Regulations 3,6,7,8,27,32,33 and 36 have been complied with.

Regulation 6 (1) the Listed Companies (Code of Corporate Governance) Regulations, 2019, requires that "each listed company shall have at least two or one third members of the Board, whichever is higher, as independent directors". At time of election of Directors, the Company assessed its compliance with this Regulation. One third of the Company's total number of Directors results in a fractional number (3.33). The fraction has not been rounded up to one and therefore, the Board of Directors currently has 3 independent Directors. The Company considers that the existing composition of the Board of Directors brings in the relevant experience and valuable contributions to the Board.

For and on behalf of the Board

the here NADEEM ABDULLAH

NADEEM ABDULLAH CHIEF EXECUTIVE

0,000 1,000

NABEEL ABDULLAH DIRECTOR

Lahore:

26th September, 2023

NOTICE OF ANNUAL GENERAL MEETING

Notice is hereby given that 55th Annual General Meeting of Sapphire Textile Mills Limited ('The Company') will be held on Thursday, 26th October, 2023 at 2.30 p.m. at Trading Hall, situated at Cotton Exchange Building, I. I Chundrigar Road, Karachi to transact the following business:

ORDINARY BUSINESS

- 1. To confirm minutes of the last General Meeting.
- 2. To receive, consider and adopt the Audited Financial Statements together with the Chairman's, Directors', and Auditors' Reports for the year ended 30th June, 2023.

In accordance with Section 223 of the Companies Act, 2017, and pursuant to S.R.O. 389(I)/2023 dated March 21, 2023, the financial statements have been uploaded on the website of the Company which can be downloaded from the following weblink and QR enabled code:

http://www.sapphire.com.pk/stml/annualreports.htm



- To approve the final Dividend for the year ended 30th June, 2023 as recommended by the Board of Directors.
- To appoint auditors for the year ending 30th June 2024 and fix their remuneration. The present auditors, M/s Shinewing Hameed Chaudhri & Co., Chartered Accountants retire and being eligible, offer themselves for reappointment.

SPECIAL BUSINESS:

- 5. To approve by way of special resolutions with or without modification the following resolutions in respect of related party transactions in terms of Section 208 of the Companies Act, 2017.
- (i) RESOLVED THAT the related Parties transactions conducted during the year as disclosed in note 43 of the unconsolidated financial statements for the year ended 30th June, 2023, be and are hereby ratified, approved, and confirmed.
- (ii) RESOLVED THAT the Board of Directors of the Company be and is hereby authorized to approve the transactions to be conducted with Related Parties on a case-to-case basis during the financial year ending 30th June, 2024.

FURTHER RESOLVED those transactions approved by the Board shall be deemed to have been approved by the shareholders and shall be placed before the shareholders in the next Annual General Meeting for their formal ratification/approval."

6. To consider and approve, with or without modification, by way of Special Resolution the following resolutions, to amend the Article 100 of the Company's Articles of Association.

RESOLVED as and by the special resolution that the Articles of Association of the company be and are hereby amended by substituting with the existing article 100, the following amended article:

Capitalization of Reserve:

Article 100:

"Board of Directors may resolve that moneys, investments or other asset forming part of the Company standing to the credit of the Reserve Fund or in the hands of the Company and available for dividend or representing premiums received on the issue of shares and standing to the credit of the shares premium accounts be capitalized by the issuance of fully paid bonus shares to its shareholders."

FURTHER RESOLVED The Chief Executive Officer and Company Secretary be and are hereby authorized singly to do all acts, deeds and things, take any or all necessary actions to complete all legal formalities and to file the requisite documents with the Securities and Exchange Commission of Pakistan to effectuate and implement the aforesaid resolutions.

Any other Business:

7. To transact any other business with the permission of the chair.

Statements under Section 134 (3) pertaining to the special business of the Companies Act, 2017 and under the Companies (Investment in Associated Companies or Associated Undertakings) Regulations, 2017 are annexed.

By Order of the Board

Karachi 26th September, 2023

Zeeshan Company Secretary

Note:

- 1) The Share Transfer Books of the Company will remain closed and no transfer of shares will be accepted for registration from 20th October, 2023 to 26th October, 2023 (both days inclusive). Transfers received in order, by the M/s. Hameed Majeed Associates (Private) Limited Company Registrar, 4th Floor, Karachi Chambers, Hasrat Mohani Road, Karachi, up to 19th October, 2023, will be considered in time to entitle the transferees for payment of dividend, vote and to attend the meeting.
- 2) A member entitled to attend and vote at this meeting is entitled to appoint another member as his/her proxy to attend and vote on his / her behalf. Proxies in order, to be valid must be deposited at the Registered Office of the Company not less than 48 hours before the time of the meeting. If a member appoints more than one proxy and more than one instrument of proxy is deposited by a member, all such instruments of proxy shall be rendered invalid.

An instrument of proxy applicable for the Meeting is being provided with the notice sent to

the members. Further copies of the instrument may be obtained from the registered office of the Company during normal office hours. The proxy form can also be downloaded from the Company's website: www.sapphire.com.pk/ stml

- CDC shareholders will further have to follow the below mentioned guidelines as laid down in Circular 1, dated 26 January, 2000 issued by Securities and Exchange Commission of Pakistan:
- A. For attending the meeting:
- In case of individuals, the account holder or sub-account holder and/or the person whose securities are in group account and their registration details are uploaded as per the Regulations, shall authenticate his identity by showing his original Computerized National Identity Card (CNIC) or original passport at the time of attending the meeting.
- ii) In case of corporate entity, the board of directors' resolution / power of attorney with specimen signature of the nominee shall be produced (unless it has been provided earlier) at the time of the meeting.
- B. For appointing proxies;
- i) In case of individuals, the account holder or sub account holder and/or the person whose securities are in group account and their registration details are uploaded as per the above Regulations, shall submit the proxy form as per the above requirement.
- ii) The proxy form shall be witnessed by two persons whose names, addressed and CNIC numbers shall be mentioned on the proxy form.
- Any change of address of members should immediately be notified to the Company's Share Registrars, M/s. Hameed Majeed Associates (Private) Limited, 4th Floor, Karachi Chambers, Hasrat Mohani Road, Karachi.
- 5) In order to comply with the directives of the Securities and Exchange Commission of Pakistan, including in terms of Circular No. 4 of 2021, the Company has also arranged video conference facility for those members who are interested in participating virtually in the AGM.

Special arrangements for participating in the AGM through electronic means will be as under:

- a. AGM will be held through Zoom application a video link facility.
- b. Members interested in attending the AGM through Zoom application are hereby requested to get themselves registered with the Company Secretary office by sending an e-mail with subject: "Registration for STML AGM" at the earliest but not later than 48 hours before AGM on E-mail: contact@sapphiretextiles.com.pk along with a valid copy of both sides of CNIC.

Members are advised to mention their Name, Folio/CDC Account Number, CNIC Number, Valid email address and cell number.

Upon receipt of the above information from the interested members, the Company will send the login credentials at their e-mail address. On the date of AGM, members will be able to login and participate in the AGM proceedings through their smartphone/computer devices. The login facility shall be opened thirty (30) minutes before the meeting time to enable the participants to join the meeting after identification/ verification process.

- 6) The members are requested to submit a copy of their Computerized National Identity Card (CNIC), if not provided earlier and immediately notify changes if any to the registrar of the company M/s. Hameed Majeed Associates (Private) Limited, situated at 4th Floor, Karachi Chambers, Hasrat Mohani Road, Karachi.
- 7) Pursuant to Companies (Postal Ballot) Regulations 2018 read with Sections 143 to 145 of the Companies Act, 2017, members can exercise their right to vote through e-voting or postal ballot. The schedule and procedure of postal ballot / E-voting will be placed on the company's website i.e., www.sapphire.com. pk/stml before seven (7) days of the meeting.
- 8) Deposit of physical certificate(s) in CDC Account: As per section 72 of Companies Act, 2017, every company shall be required to replace its physical certificates with book-entry form in a manner as may be specified and from the date notified by the Commission, within a period not exceeding four years from the commencement of the Companies Act, 2017.

Accordingly, a member having physical shares are encouraged to open a CDC sub-account with a broker or Investor Account directly with CDC to place their physical certificates into scrip less form.

- 9) An updated list of unclaimed dividends/shares of the Company is available on the Company's website www.sapphire.com.pk/stml. These are unclaimed dividends/shares which have remained unclaimed or unpaid for three years from the date these have become due and payable.
- 10) Under the provisions of Section 242 of the Companies Act, 2017, it is mandatory for a listed Company to pay cash dividend to its shareholders only through electronic mode directly into bank account designated by the entitled shareholders.

In order to receive dividends directly into their bank account, shareholders are requested to fill in Electronic Credit Mandate Form available on Company's website and send it duly signed along with a copy of CNIC to the Shares Registrar of the Company M/s. Hameed Majeed Associates (Private) Limited, in case of physical shares.

In case shares are held in CDC then Electronic Credit Mandate Form must be submitted directly to shareholder's broker/participant/CDC account services. No further action is required if IBAN has already been incorporated/updated in the CDC account or physical folio of the shareholder.

- (i) The rates of deduction of income tax from dividend payments under Section 150 of the Income Tax Ordinance, 2001 shall be as follows:
- 1. Persons appearing in Active Tax Payers List (ATL) 15%
- 2. Persons not appearing in Active Tax Payers List (ATL) 30%

To enable the Company to make tax deduction on the amount of cash dividend @ 15% instead of 30%, shareholders whose names are not entered into the Active Taxpayers List (ATL) provided on the website of FBR, despite the fact that they are filers, are advised to make sure that their names are entered in ATL before the first day of book closure, otherwise tax on their cash dividend will be deducted @ 30% instead of 15%.

- (ii) Withholding Tax exemption from the dividend income, shall only be allowed if copy of valid tax exemption certificate or stay order from a competent court of law is made available to Hameed Majeed Associates (Private) Limited, by the first day of Book Closure.
- (iii) Further, according to clarification received from Federal Board of Revenue (FBR), with-holding tax will be determined separately on 'Filer/Non-Filer' status of Principal shareholder as well as joint holder(s) based on their shareholding proportions, in case of joint accounts.
- (iv) Zakat is also deductible at source from the dividend at the rate of 2.5% of the face value of the share, other than corporate holders or individuals who have provided an undertaking for non-deduction of zakat. To claim exemption from compulsory deduction of Zakat, shareholders are requested to submit a notarized copy of Zakat Declaration Form "CZ-50" on non-judicial stamp paper of Rs. 50.00 to the Shares Registrar, before the date of book closure.

In this regard all shareholders who hold shares jointly are requested to provide shareholding Proportions of Principal shareholders and Jointholder(s) in respect of shares held by them (only if not already provided) to our Shares Registrar, in writing as follows:

	Folio / CDC			Share Holder	Joint Shareholder(s)		
	Company Name	(IAS/ SUB) Account #	Total Shares	Name and CNIC #	Share Holding Proportions (No of Shares)	Name and CNIC #	Share Holding Proportions (No of Shares)
ſ							

The required information must reach our Share Registrar within 10 days of this notice, otherwise it will be assumed that the shares are equally held by Principal shareholder and Joint Shareholder(s).

- (v) For any query/information, the investors may contact the Company Secretary at phone:
 (021) 111 000 100 & email address: contact@ sapphiretextiles.com.pk and/or Hameed Majeed Associates (Private) Limited at phone:
 (021) 32424826 / (021) 32469573 & email address: khi@hmaconsultants.com
- (vi) The corporate shareholders having CDC accounts are required to have their National Tax Number (NTN) updated with their respective participants, whereas corporate physical shareholders should send a copy of their NTN certificate to the Company or M/s. Hameed Majeed Associates (Private) Limited. The shareholders while sending NTN or NTN certificates, as the case may be, must quote company name and their respective folio numbers. Without the NTN Company would not be in a position to check filer status on the ATL and hence higher tax of 30% may be applied in such cases.
- 12) The Securities and Exchange Commission of Pakistan has allowed the listed companies through SRO 389(I)/ 2023 dated March 21, 2023, to circulate the annual balance sheet and profit and loss account, auditor's report and directors report, etc. ("annual audited financial statements") to its members through QR enabled code and weblink. However, any shareholder may request the company

secretary in writing to provide a printed copy of annual report at their registered address free of cost, within seven (07) days of receipt of such request The shareholders who want to avail this facility may submit request form to the company share registrar The Financial Statements of the company for the year ended 30th June, 2023 along with reports have been placed on the company's website www.sapphire.com.pk/ stml.

13) The Company shall provide video conference facility to its members for attending the General Meeting at places other than the town in which general meeting is taking place, provided that if members, collectively holding 10% or more shareholding residing at a geographical location, provide their consent to participate in the meeting through video conference at least 07 days prior to date of the meeting, the Company shall arrange video conference facility in that city subject to availability of such facility in that city.

In this regard, please fill the following form and submit to registered address of the Company (7) days before holding of the General Meeting:

"I/We, ______ of _____ being a member of Sapphire Textile Mills Limited Ltd, holder of ______ Ordinary Shares as per registered folio # ______ hereby opt for video conference facility at ______."

Signature of Member

Statement under Rule 4(2) of the Companies (Investment in Associated Companies or Associated Undertakings) Regulations, 2017

Company / Date of Reso- lution	Amount of Investment approved	Amount of Investment made to date	Reason
Sapphire Wind Power Com- pany (SWPCL) Limited 17th February, 2014 & subse- quently amended on 26 th Oct, 2015	Collateral/security as may be required by the issuing bank to issue a Stand by Letter of Credit (SBLC) in PKR equivalent up to ap- proximately USD 10 Million in order to secure certain obligations of SWPCL.	Nil	This amount was amended in AGM held on 26 th Oct, 2015 in order to secure the obligation of SWPCL in relation to the re- quired balance of the Debt Service Reserve
Triconboston Consulting Corporation (Private) Lim- ited (TBCCPL), 27 th March 2017	Security / collateral as may be required by the issuing banks in order for the same to issue debt service reserve standby letters of credit together with any replacement standby letters of credit in order to secure the amount up-to USD 24 Million (United States Dollars Twen- ty-Four Million);	Nil	This amount was approved in the EOGM Dated 27 th March, 2017and is in the process of implemen- tation as and when required.
Triconboston Consulting Corporation (Private) Lim- ited (TBCCPL), 27 th March 2017	Security / collateral as may be required by the issuing banks in order for the same to issue excess debt standby letters of credit together with any replacement standby letters of credit in order to secure the amount up-to USD 15 Million (United States Dollars Fifteen Million); and	Nil	This amount was approved in the EOGM Dated 27 th March, 2017and is in the process of implemen- tation as and when required
Triconboston Consulting Corporation (Private) Lim- ited (TBCCPL), 27 th March 2017	To invest by way of loans and advances in the PKR equivalent upto USD 11.3 Million (United States Dollars Eleven Million Three Hundred Thousand) for a period of up-to five (5) years from the commercial operations date of the last of the three (approximately) 150MW wind power Project, and to arrange and deliver: (i) standby letters of credit together with any replacement standby letters of credit in order to secure the Available Contingency Commitment Amount, in favour of the agent/security trustee.	Nil	This amount of loan was approved in the EOGM Dated 27 th March, 2017and is in the process of im- plementation as and when required

Material Changes in Financial Statements of Associated Company

1. SAPPHIRE WIND POWER COMPANY LIMITED

The Company is 70% owned by Sapphire Textile Mills Ltd and 30% by Bank Alfalah Limited. The Company has set up a wind farm with capacity of 52.80 MW at Jhimpir Sindh, which started Commercial operations in Nov 2015 – the project is operating following best industry practices and is yielding satisfactory results.

Financial Results	Financial Year Ended June 30, 2023 Rupees	Financial Year Ended June 30, 2022 Rupees	Financial Year Ended June 30, 2016 Rupees
Net Sales	4,136,782,386	3,799,025,266	1,584,896,926
Gross Profit	2,442,628,660	2,468,368,601	1,020,332,620
Profit Before Tax	1,662,396,844	2,041,321,505	678,614,077
Profit After Tax	1,653,669,861	2,038,017,669	678,235,929

2. TRICONBOSTON CONSULTING CORPORATION (PRIVATE) LIMITED

Triconboston Consulting Corporation (Private) Limited was incorporated under the laws of Pakistan and operating (3) three projects (Project A, Project B and Project C) having capacity of 49.735 MW each in Jhimpir Sindh. The Company has achieved Commercial Operations Date ('COD') on August 16, 2018, September 14, 2018 and September 11, 2018 by Project A, Project B and Project C respectively. The projects are operating following best industry practice and is yielding satisfactory results.

Financial Results	Financial Year Ended June 30, 2023 Rupees	Financial Year Ended June 30, 2022 Rupees	Financial Year Ended June 30, 2017 Rupees
Net Sales	14,510,992,988	11,814,570,375	-
Gross Profit /(Loss)	9,979,635,637	8,361,189,562	(93,798,217)
Profit / (Loss) Before Tax	6,531,575,552	6,608,971,350	(94,039,713)
Profit /(Loss) After Tax	6,444,026,438	6,576,681,639	(95,055,582)

STATEMENT OF MATERIAL FACTS UNDER SECTION 134 (3) OF THE COMPANIES ACT, 2017

1. Item relating to Number 5 (i) of the notice. Ratification and approval of the related party transactions

The Company carries out transactions with its associates and related parties in accordance with its policies, applicable laws, regulations and with approval of board of directors of the company. However, during the year since the Company's Directors are interested in certain transactions (by virtue of being the shareholder or common directorship), therefore due to absent of requisite quorum for approval in Board of Directors meeting, these transactions are being placed for the approval by shareholders in the Annual General Meeting.

All transactions with related parties to be ratified have been disclosed in the note 43 to the unconsolidated financial statements for the year ended 30th June, 2023.

The company carries out transactions with its related parties on an arm's length basis as per the approved policy with respect to 'transactions with related parties' in the normal course of business and periodically reviewed by the Board Audit Committee. Upon the recommendation of the Board Audit Committee, such transactions are placed before the board of directors for approval.

Transactions entered into with the related

parties include, but are not limited to, sale & purchase of goods, dividends paid and received, investments made (in accordance with the approval of shareholders and board where applicable) and sharing of common expenses.

The nature of relationship with these related parties has also been indicated in the note 43 to the unconsolidated financial statements for the year ended 30th June, 2023.

2. Item relating to Number 5 (ii) of the notice. Authorization for the Board of Directors to approve the related party transactions during the year ending 30th June, 2024.

The Company shall be conducting transactions with its related parties during the year ending 30th June, 2024 on an arm's length basis as per the approved policy with respect to 'transactions with related parties' in the normal course of business. The Directors are interested in these transactions due to their common directorship in the subsidiary / associated companies. In order to promote transparent business practices, the Board of Directors seeks authorization from the shareholders to approve transactions with the related parties from time-to-time on case-tocase basis for the year ending 30th June, 2024 and such transactions shall be deemed to be approved by the Shareholders. The nature and scope of such related party transactions is explained above. These transactions shall be placed before the shareholders in the next AGM for their formal approval/ratification.

3. Item relating to Number 6 of the notice.

The Board of Directors has proposed that Article "100" of the Company's Articles of Association be amended to bring it in line with the issuance of the companies (Further Issuance of Shares) Regulation 2020.

A comparison of existing and proposed alterations in the capital clauses of the Articles of Association is provided below:

Articles of	Association
Existing article No 100	Proposed article No 100
Any General Meeting may resolve that moneys, investments or other assets forming part of the Company standing to the credit of the Reserve Fund or in the hands of the Company and available for dividend or representing premiums received on the issue of shares and standing to the credit of the shares premium accounts be capitalized and distributed amongst such of the shareholders as would be entitled to receive the same if distributed by way of dividend and in the same proportions on the footing that they become entitled thereto as Capital and that all or any part of such capitalized funds be applied on behalf of such shareholder in paying up in full any unissued shares of the Company which shall be distributed accordingly and that such distribution or payment shall be accepted by such shareholders in full satisfaction of their interest in the said capitalized sum.	

None of the directors are in any way interested or concerned in the resolution except to the extent of their shareholding in the Company. The said alteration will not affect anyone's interest unfavorably in the company.



SAPPHIRE TEXTILE MILLS LIMITED

For the year ended 30 June 2023

PROXY FORM

I/ We	of	Folio No /
CDC and or Sub Account No		being a
member(s) of Sapphire Textile Mills Limited, and	a holder of	Ordinary Shares, do
hereby appointof		or failing him/ her
of	who is	also a member of Sapphire Textile
Mills Limited, vide registered Folio No / CDC and or	Sub Account No	to act as Proxy on
my/ our behalf at 55th Annual General Meeting of t		
at 2.30 p.m, at Trading Hall, Cotton Exchange Build	ing, I.I Chundrigar Road	, Karachi as well as through Video
Conferencing (VC) and / or any adjournment thereof.		
Signed on thisday of2023		
Signature of shareholder:		
CNIC No:		
Folio No / CDC and or Sub Account No:		
Email address:		Devenue
		Revenue Stamp of Rs. 5/-
Signature of proxy participant		Otamp of Hist of
CNIC No:		
Folio No / CDC and or Sub Account No:		
Email address:		
(Signature should agree with the specimen signatur	e registered with the Co	ompany)
Notes:		
1. No proxy shall be valid unless it is duly stam	ped with a revenue star	np of Rs.5/
2. In the case of Bank or Company, the proxy	form must be execute	ed under its company stamp and
signed by authorized person.		
3. Power of Attorney or other authority (if any)	under which this proxy	form is signed, a certified copy of
that Power of Attorney must be deposited al	ong with this form.	
4. This proxy form duly completed must be de	posited at the Registere	ed Office of the Company at least
48 hours before the time of holding the meet	ting.	
5. In case of CDC account holder:		
i) The proxy form shall be witnessed by two p	ersons, whose names,	addresses CNIC numbers shall be
mentioned on the form.		
ii) Attested copies of CNIC or passport of th	e beneficial owners and	the proxy shall be furnished with
the proxy form.		
iii) The proxy shall produce his original CNIC	or original passport at t	he time of the meeting.
iv) In case of a corporate entity, the Board o	of Directors' resolution/	Power of Attorney with specimen
signature of the proxy holder shall be subm	vittad (uplace it has had	n provided earlier) along with the
Signature of the proxy holder shall be subh	inteu (uniess it nas bee	in proticiou duindi) diorig that are
proxy form to the Company.	inted (drifess it has bee	

Signature :_	 Signature	:	
Name :	 Name	:	
CNIC :	 CNIC	:	
Address :	 Address	:	

	AFFIX CORRECT POSTAGE
The Company Secretary	
SAPPHIRE TEXTILE MILLS LIMITED 212, Cotton Exchange Building, I.I. Chundrigar Road, Karachi.	

	براكسي فارم سفائر ثيكسثائل ملزلم يشرثه	
	برائے سال تتحمہ 30 جون، 2023	
سے ہولیو نمبر / CDCیا ذیلی اکاؤنٹ نمبر	جس کا تعلق	میں اہم ۔
عوفى حصص رکھتے ہیں، بذریعہ (ممبر کانام)	۔۔۔۔۔۔سفائر ٹیکسٹائل ملزلمیٹڈ کے رکن / اراکین ہیں، اور ۔۔۔۔۔۔	
ے متعلق ہے، اور ان کا فولیو نمبر CDC/ اکاؤنٹ نمبر	جو که (شهر کانام)	
جو که (شهر کانام)	۔۔۔۔۔ جہ یا ان کے ناکام رہنے کی صورت میں (ممبر کا نام) ۔۔	
ہے جوسفائر ٹیکسٹائل ملزلمیٹڈ کےرکن /اراکین	متعلق ہے،اوران کا فولیونبر/CDC ا کاؤنٹ نمبر	
اپچی اور ویڈیو کانفرنسنگ کے ذریعے منعقد ہونے والے 55 ویں سالانہ	روز جعرات 26 کتوبر، 2023 کودو پہر 2:30 بچٹر یڈنگ ہال، کاٹن ایکس چینچ بلڈنگ، آئی آئی چندر یگرروڈ، کر ورکسی زیرالتوااجلاس میں شرکت کیلئے اپنا/ہمارا پراکسی مقرر کرتا/ کرتے/ کرتی ہوں	

	,	
کود شخط ہوئے	اس دستاویز بر مورخه 2023	

پاچ روپے کا	
ر يو نيواسڻيمپ	

پراکسی کےدستخط۔۔۔۔۔	حصص یافتہ کے دستخط۔۔۔۔
شافتى كارد نمبر:	شناختی کارڈنمبر:۔۔۔۔۔۔
فوليونبسراسی ڈی تی اوریادیلی اکاؤنٹ نمبر۔۔۔۔۔	فوليونمبر / ی ڈی ی اوریاذیلی ا کاؤنٹ نمبر۔۔۔۔۔
اى مىل ايژرىس:	ای میل ایڈریس:

(د ستخط کمپنی کے ساتھ رجسٹر ڈنمونے کے د ستخط کے مطابق ہونے جاہیں)

نوش:

- کوئی بھی پراسی اس وقت تک درست نہیں شجھی جائے گی جب تک اس پر پانچ (5) روپے کامحصول ٹکٹ نہ لگا یاجائے۔ _1
 - بینک یا کمپنی ہونے کی صورت میں پرانسی فارم پر مجاز څخص کے د یتخط کے ساتھ کمپنی کی مہرلازم ہے۔ -2
- مختار نامہ یادیگر کوئی اتھارٹی (اگر کوئی ہے) جس کے پراکسی فارم پر دستخط ثبت ہوں، کی مصد قد نقل اس فارم کے ساتھ جمع کرایا جانا چاہیے۔ _3
 - یراسی فارم اجلاس سے 48 گھنے قبل تک کمپنی کے شیئر رجسڑ ارآ فس میں کمل طور پڑ پراور دینے خط کے ساتھ موصول ہوجانا چاہیے۔ _4
 - سی ڈی سی اکاؤنٹ ہولڈر ہونے کی صورت میں _5
 - یرائسی فارم پردوافراد جن کے نام اور شناختی کارڈ نمبر بمع پیۃ مےموجود ہوں، بطور گواہ ضروری ہیں۔ (i)
 - بینی فیشل اوز زادر پرانسی کے شاختی کارڈیا پاسپورٹ کی مصدقہ نقول فارم کے ساتھ منسلک ہوں۔ (ii)
 - یراکس اجلاس کے موقع پرا پنااصل شناختی کارڈ یااصل پاسپورٹ پیش کرےگا۔ (iii)
- کار پوریٹ ادارہ ہونے کی صورت میں بورڈ آف ڈائر کیٹرز کی قرار داد امختار نامہ معہ پراکسی کے نمونہ دستخط (اگر پہلے فراہم نہیں کئے گئے) پراکسی فارم کے ہمراہ کمپنی کے پاس جمع کرایا جانا چاہئے (iv)

گواه نمبر 2 گواه نمبر 1 دستخط ـــــــ نام_____ نام______ نام ------------*»*. شناختي كارڈنمبر _____ شناختي كاردنمبر _____

The Company Secretary SAPPHIRE TEXTILE MILLS LIMITED 212, Cotton Exchange Building,	
SAPPHIRE TEXTILE MILLS LIMITED 212, Cotton Exchange Building,	AFFIX CORRECT POSTAGE
212, Cotton Exchange Building,	
I.I. Chundrigar Road, Karachi.	

BALLOT PAPER FOR VOTING THROUGH POST

Annual General Meeting to be held on Thursday, October 26, 2023 at 2:30 pm at Trading Hall, Cotton Exchange Building, I. I Chundrigar Road, Karachi Phone: +92 21 111 000 100 Website: www.sapphire.com.pk/stml

Designated email address of the Chairman at which the duly filled-in ballot paper may be sent: contact@ sapphiretextiles.com.pk

Name of shareholder/joint shareholders	
Registered Address	
Number of shares held and folio number	
CNIC No./Passport No (in case of foreigner) (Copy to be attached)	
Additional Information and enclosures (In case of representative of body corporate, corporation and Federal Government)	

I/we hereby exercise my/our vote in respect of the below resolution(s) through postal ballot by conveying my/our assent or dissent the following resolution by placing tick (\checkmark) mark in the appropriate box below:

Sr. No.	Nature and Description of Resolutions	No. of ordinary shares for which votes cast	I/We assent to the Reso- lutions (FOR)	I/We dissent to the Reso- lutions (AGAINST)
01	Agenda No:05 To approve by way of special resolutions with or without modification the following resolutions in re- spect of related party transactions in terms of Sec- tion 208 of the Companies Act, 2017. (i) RESOLVED THAT the related Parties transactions conducted during the year as disclosed in note 43 of the unconsolidated financial statements for the year ended 30th June, 2023, be and are hereby ratified, approved, and confirmed. (ii) RESOLVED THAT the Board of Directors of the Company be and is hereby authorized to approve the transactions to be conducted with Related Par- ties on a case-to-case basis during the financial year ending 30th June, 2024. FURTHER RESOLVED those transactions ap- proved by the Board shall be deemed to have been approved by the shareholders and shall be placed before the shareholders in the next Annual General Meeting for their formal ratification/approval."			

Sr. No.	Nature and Description of Resolutions	No. of ordinary shares for which votes cast	I/We assent to the Reso- lutions (FOR)	I/We dissent to the Reso- lutions (AGAINST)
02	Agenda No:06 To consider and approve, with or without modifi- cation, by way of Special Resolution the following resolutions, to amend the Article 100 of the Com- pany's Articles of Association.			
	RESOLVED as and by the special resolution that the Articles of Association of the company be and are hereby amended by substituting with the exist- ing article 100, the following amended article:			
	Capitalization of Reserve: Article 100:			
	"Board of Directors may resolve that moneys, invest- ments or other asset forming part of the Company standing to the credit of the Reserve Fund or in the hands of the Company and available for dividend or representing premiums received on the issue of shares and standing to the credit of the shares premium accounts be capitalized by the issuance of fully paid bonus shares to its shareholders."			
	FURTHER RESOLVED The Chief Executive Officer and Company Secretary be and are hereby autho- rized singly to do all acts, deeds and things, take any or all necessary actions to complete all legal formalities and to file the requisite documents with the Securities and Exchange Commission of Paki- stan to effectuate and implement the aforesaid res- olutions.			

Signature of shareholder

Place: _____Date: _____

NOTES/ PROCEDURE FOR SUBMISSION OF BALLOT PAPER:

- 1. Dully filled & signed original postal ballot should be sent to chairman Mr. Mohammad Abdullah, STML 212- Cotton Exchange Building, I. I Chundrigar Road, Karachi, or a scanned copy of the original postal ballot to be emailed at contact@sapphire-textiles.com.pk.
- 2. Copy of CNIC/ Passport (in case of a foreigner) should be enclosed with the postal ballot form.
- 3. Postal ballot forms should reach the chairman of the meeting on or before October 25, 2023, during working hours. Any postal ballot received after this date, will not be considered for voting.
- 4. Signature on postal ballot should match with signature on CNIC/ Passport (In case of a foreigner).
- 5. Incomplete, unsigned, incorrect, defaced, torn, mutilated, overwritten ballot paper will be rejected.
- 6. In case of representative of body corporate and corporation, postal ballot insist he accompanied with copy of CNIC of authorized person, along with a duly attested copy of Board Resolution, Power of Attorney, or Authorization Letter in accordance with Section(s) 138 or 139 of the Companies Act, 2017, as applicable, unless these have already been submitted along with the Proxy Form. In case of foreign body corporate etc., all documents must be attested by the Counsel General of Pakistan having jurisdiction over the member.
- 7. Ballot paper has also been placed on the website of the Company www.sapphire.com.pk/stml. Members may download the ballot paper from the website or use an original/photocopy published in newspapers.

www.jamapunji.pk

~~~~~



#### **Key features:**

- E Licensed Entities Verification
- Scam meter\*
- 🞮 Jamapunji games\*
- Tax credit calculator\*
- Company Verification
- Insurance & Investment Checklist
- 77 FAQs Answered

# Be aware, Be alert, Be safe

Learn about investing at www.jamapunji.pk

- Stock trading simulator (based on live feed from KSE)
- Knowledge center
- Risk profiler\*
- Financial calculator
- Subscription to Alerts (event notifications, corporate and regulatory actions)
- Jamapunji application for mobile device
- Online Quizzes



Jama Punji is an Investor Education Initiative of Securites and Exchange Commission of Pakistan



@jamapunji\_pk

"Mobile apps are also available for download for android and ios devices



# UNCONSOLIDATED FINANCIAL STATEMENTS FOR THE YEAR ENDED 30 JUNE 2023

| Independent Auditor's Report to the Members | 53 |
|---------------------------------------------|----|
| Statement of Financial Position             | 58 |
| Statement of Profit or Loss                 | 59 |
| Statement of Comprehensive Income           | 60 |
| Statement of Changes in Equity              | 61 |
| Statement of Cash Flows                     | 62 |
| Notes to the Financial Statements           | 63 |

# **INDEPENDENT AUDITOR'S REPORT**

To the Members of Sapphire Textile Mills Limited Report on the Audit of the Financial Statements

### Opinion

We have audited the annexed financial statements of **Sapphire Textile Mills Limited** (the Company), which comprise the statement of financial position as at June 30, 2023, the statement of profit or loss, the statement of other comprehensive income, the statement of changes in equity, the statement of cash flows for the year then ended, and notes to the financial statements, including a summary of significant accounting policies and other explanatory information, and we state that we have obtained all the information and explanations which, to the best of our knowledge and belief, were necessary for the purposes of the audit.

In our opinion and to the best of our information and according to the explanations given to us, the statement of financial position, the statement of profit or loss, the statement of other comprehensive income, the statement of changes in equity and statement of cash flows together with the notes forming part thereof conform with the accounting and reporting standards as applicable in Pakistan and give the information required by the Companies Act, 2017 (XIX of 2017), in the manner so required and respectively give a true and fair view of the state of the Company's affairs as at June 30, 2023 and of the profit, other comprehensive income, the changes in equity and its cash flows for the year then ended.

# **Basis for Opinion**

We conducted our audit in accordance with International Standards on Auditing (ISAs) as applicable in Pakistan. Our responsibilities under those standards are further described in the *Auditor's Responsibilities for the Audit of the Financial Statements* section of our report. We are independent of the Company in accordance with the International Ethics Standards Board for Accountants' Code of Ethics for Professional Accountants as adopted by the Institute of Chartered Accountants of Pakistan (the Code) and we have fulfilled our other ethical responsibilities in accordance with the Code. We believe that the audit evidence we have obtained is sufficient and appropriate to provide a basis for our opinion.

# Key Audit Matter

Key audit matters are those matters that, in our professional judgment, were of most significance in our audit of the financial statements of the current period. These matters were addressed in the context of our audit of the financial statements as a whole, and in forming our opinion thereon, and we do not provide a separate opinion on these matters. Following are the key audit matters:

| Sr.<br>No. | Key audit matter                                                                                                                                                                                                                                                                                                                                                                                                                                                                                                                                                                                                                                                                                                                                                                                                                                                                       | How the matter was addressed in our audit                                                                                                                                                                                                                                                                                                                                                                                                                                                                                                                                                                              |
|------------|----------------------------------------------------------------------------------------------------------------------------------------------------------------------------------------------------------------------------------------------------------------------------------------------------------------------------------------------------------------------------------------------------------------------------------------------------------------------------------------------------------------------------------------------------------------------------------------------------------------------------------------------------------------------------------------------------------------------------------------------------------------------------------------------------------------------------------------------------------------------------------------|------------------------------------------------------------------------------------------------------------------------------------------------------------------------------------------------------------------------------------------------------------------------------------------------------------------------------------------------------------------------------------------------------------------------------------------------------------------------------------------------------------------------------------------------------------------------------------------------------------------------|
|            | Capital expenditures<br>Refer note 5 to the financial statements.<br>The Company continued to invest in capital<br>projects with significant capital expenditure<br>incurred during the year ended June 30, 2023.<br>The significant level of capital expenditure<br>requires consideration of the nature of<br>the costs incurred to ensure that their<br>capitalization in property, plant and equipment<br>meets the specific recognition criteria as per<br>the Company's accounting policy.<br>Further, determining which costs meet the<br>criteria for capitalisation, capitalisation of<br>borrowing costs and related expenses and<br>the estimation of economic useful lives and<br>residual values assigned to property, plant and<br>equipment are the areas where management<br>judgement is involved.<br>For these reasons we considered it to be a<br>key audit matter. | <ul> <li>Our audit procedures included the following:</li> <li>Obtained an understanding of the design and implementation of management controls over capitalisation and performed tests of controls over authorization of capital expenditure and accuracy of its recording in the system.</li> <li>Assessed, on a sample basis, costs capitalized during the year by comparing the costs capitalised with the relevant underlying documentation, which included purchase agreements and invoices.</li> <li>Assessed whether the costs capitalized met the relevant criteria for capitalization as per the</li> </ul> |

| Sr.<br>No. | Key audit matter                                                                                                                                                                                                                                                                                                                                                                                                                                                                                                                                                                                                                                                                                                                                                                                                                                                                                                                                                                                                                         | How the matter was addressed in our audit                                                                                                                                                                                                                      |
|------------|------------------------------------------------------------------------------------------------------------------------------------------------------------------------------------------------------------------------------------------------------------------------------------------------------------------------------------------------------------------------------------------------------------------------------------------------------------------------------------------------------------------------------------------------------------------------------------------------------------------------------------------------------------------------------------------------------------------------------------------------------------------------------------------------------------------------------------------------------------------------------------------------------------------------------------------------------------------------------------------------------------------------------------------|----------------------------------------------------------------------------------------------------------------------------------------------------------------------------------------------------------------------------------------------------------------|
| 2          | Valuation of stock-in-trade<br>Rafer note 12 of the financial statements.<br>The total value of stock in trade as at the<br>reporting date amounted to Rs.23.033 billion,<br>representing 62% of the Company's total<br>current assets. Stock in trade as at reporting<br>date included raw material and finished goods.<br>The valuation of finished goods at cost has<br>different components, which includes judgment<br>and assumptions in relation to the allocation<br>of labour and other various overheads which<br>are incurred in bringing the inventories to its<br>present location and conditions. Judgement<br>has also been exercised by the management<br>in determining the net realisable value (NRV)<br>of raw material and finished goods and in<br>determining the appropriate value of slow<br>moving and obsolete stocks.<br>We identified this matter as key in our audit<br>due to the judgement and assumption applied<br>by the Company in determining the cost and<br>NRV of stock in trade at the year-end. | <ul><li>end and reconciled the physical inventory with the inventory lists provided to ensure the completeness of the data.</li><li>Assessed the historical costs recorded in the inventory valuation by checking purchase invoices on sample basis.</li></ul> |
|            |                                                                                                                                                                                                                                                                                                                                                                                                                                                                                                                                                                                                                                                                                                                                                                                                                                                                                                                                                                                                                                          |                                                                                                                                                                                                                                                                |

# Information Other than the Financial Statements and Auditors' Report thereon

Management is responsible for the other information. The other information comprises the information included in the Annual Report, but does not include the financial statements and our auditors' report thereon.

Our opinion on the financial statements does not cover the other information and we do not express any form of assurance conclusion thereon.

In connection with our audit of the financial statements, our responsibility is to read the other information and, in doing so, consider whether the other information is materially inconsistent with the financial statements or our knowledge obtained in the audit or otherwise appears to be materially misstated. If, based on the work we have performed, we conclude that there is a material misstatement of this other information, we are required to report that fact. We have nothing to report in this regard.

### Responsibilities of Management and Board of Directors for the Financial Statements

Management is responsible for the preparation and fair presentation of the financial statements in accordance with the accounting and reporting standards as applicable in Pakistan and the requirements of Companies Act, 2017 (XIX of 2017) and for such internal control as management determines is necessary to enable the preparation of financial statements that are free from material misstatement, whether due to fraud or error.

In preparing the financial statements, management is responsible for assessing the Company's ability to continue as a going concern, disclosing, as applicable, matters related to going concern and using the going concern basis of accounting unless management either intends to liquidate the Company or to cease operations, or has no realistic alternative but to do so.

Board of directors is responsible for overseeing the Company's financial reporting process.

# Auditors' Responsibilities for the Audit of the Financial Statements

Our objectives are to obtain reasonable assurance about whether the financial statements as a whole are free from material misstatement, whether due to fraud or error, and to issue an auditors' report that includes our opinion. Reasonable assurance is a high level of assurance, but is not a guarantee that an audit conducted in accordance with ISAs as applicable in Pakistan will always detect a material misstatement when it exists. Misstatements can arise from fraud or error and are considered material if, individually or in the aggregate, they could reasonably be expected to influence the economic decisions of users taken on the basis of these financial statements.

As part of an audit in accordance with ISAs as applicable in Pakistan, we exercise professional judgment and maintain professional skepticism throughout the audit. We also:

- Identify and assess the risks of material misstatement of the financial statements, whether due to fraud or error, design and perform audit procedures responsive to those risks, and obtain audit evidence that is sufficient and appropriate to provide a basis for our opinion. The risk of not detecting a material misstatement resulting from fraud is higher than for one resulting from error, as fraud may involve collusion, forgery, intentional omissions, misrepresentations, or the override of internal control.
- Obtain an understanding of internal control relevant to the audit in order to design audit procedures that are appropriate in the circumstances, but not for the purpose of expressing an opinion on the effectiveness of the Company's internal control.
- Evaluate the appropriateness of accounting policies used and the reasonableness of accounting estimates and related disclosures made by management.
- Conclude on the appropriateness of management's use of the going concern basis of accounting and, based on the audit evidence obtained, whether a material uncertainty exists related to events or conditions that may cast significant doubt on the Company's ability to continue as a going concern. If we conclude that a material uncertainty exists, we are required to draw attention in our auditors' report to the related disclosures in the financial statements or, if such disclosures are inadequate, to modify our opinion. Our conclusions are based on the audit evidence obtained upto the date of our auditors' report. However, future events or conditions may cause the Company to cease to continue as a going concern.
- Evaluate the overall presentation, structure and content of the financial statements, including the disclosures, and whether the financial statements represent the underlying transactions and events in a manner that achieves fair presentation.

We communicate with the board of directors regarding, among other matters, the planned scope and timing of the audit and significant audit findings, including any significant deficiencies in internal control that we identify during our audit.

We also provide the board of directors with a statement that we have complied with relevant ethical requirements regarding independence, and to communicate with them all relationships and other matters that may reasonably be thought to bear on our independence, and where applicable, related safeguards.

From the matters communicated with the board of directors, we determine those matters that were of most significance in the audit of the financial statements of the current period and are therefore the key audit matters. We describe these matters in our auditors' report unless law or regulation precludes public disclosure about the matter or when, in extremely rare circumstances, we determine that a matter shov uld not be communicated in our report because the adverse consequences of doing so would reasonably be expected to outweigh the public interest benefits of such communication.

# Report on Other Legal and Regulatory Requirements

Based on our audit, we further report that in our opinion:

- a) proper books of account have been kept by the Company as required by the Companies Act, 2017 (XIX of 2017);
- b) the statement of financial position, the statement of profit or loss, the statement of other comprehensive income, the statement of changes in equity and the statement of cash flows together with the notes thereon have been drawn up in conformity with the Companies Act, 2017 (XIX of 2017) and are in agreement with the books of account and returns;
- c) investments made, expenditure incurred and guarantees extended during the year were for the purpose of the Company's business; and
- d) zakat deductible at source under the Zakat and Ushr Ordinance, 1980 (XVIII of 1980), was deducted by the Company and deposited in the Central Zakat Fund established under section 7 of that Ordinance.

### Other Matter

The financial statements for the Company for the year ended June 30, 2022 were audited by another firm of chartered accountants who expressed unmodified opinion on those financial statements on October 03, 2022.

The Engagement partner on the audit resulting in this independent auditors' report is Osman Hameed Chaudhri.

Shinewing Hornerd Chandling co-SHINEWING HAMEED CHAUDHRI & CO. CHARTERED ACCOUNTANTS

Lahore: 03 October 2023 UDIN: AR2023101041kCuem3dQ

# STATEMENT OF FINANCIAL POSITION

| AS AT 30 JUNE 2023                                                                                                                          | Note  | 2023<br>Rupees             | 2022<br>Rupees |
|---------------------------------------------------------------------------------------------------------------------------------------------|-------|----------------------------|----------------|
|                                                                                                                                             | 11010 | hapooo                     | hapooo         |
| Assets                                                                                                                                      |       |                            |                |
| Non current assets                                                                                                                          | 5     | 02 645 400 100             | 10 001 006 050 |
| Property, plant and equipment                                                                                                               |       | 23,645,498,180             | 19,921,336,858 |
| nvestment property                                                                                                                          | 6     | 31,750,000                 | 31,750,000     |
| ntangible assets                                                                                                                            | 7     | -                          | 8,333          |
| _ong-term investments                                                                                                                       | 8     | 14,430,299,029             | 13,504,254,466 |
| _ong-term loans and advances                                                                                                                | 9     | 247,836,567                | 292,698,547    |
| _ong-term deposits                                                                                                                          | 10    | 90,960,692                 | 87,931,092     |
| Current assets                                                                                                                              |       | 38,446,344,468             | 33,837,979,296 |
| Stores, spares and loose tools                                                                                                              | 11    | 606 426 202                | 507 401 951    |
|                                                                                                                                             |       | 606,426,292                | 507,491,851    |
| Stock in trade                                                                                                                              | 12    | 23,033,836,137             | 23,145,128,677 |
| Frade debts                                                                                                                                 | 13    | 6,613,608,124              | 5,656,162,973  |
| Loans and advances                                                                                                                          | 14    | 138,757,698                | 135,320,162    |
| Frade deposits and short term prepayments                                                                                                   | 15    | 18,014,999                 | 36,878,751     |
| Other receivables                                                                                                                           | 16    | 1,210,135,511              | 1,106,540,602  |
| Short-term investments                                                                                                                      | 17    | 1,364,735,401              | 2,988,280,554  |
| Tax refunds due from Government                                                                                                             | 18    | 3,870,665,885              | 3,130,211,673  |
| Cash and bank balances                                                                                                                      | 19    | 413,088,085                | 98,630,045     |
|                                                                                                                                             |       | 37,269,268,132             | 36,804,645,288 |
| Fotal assets                                                                                                                                |       | 75,715,612,600             | 70,642,624,584 |
| Share capital and reserves<br>Authorised share capital<br>35,000,000 ordinary shares of Rs.10 each<br>ssued, subscribed and paid-up capital | 20    | 350,000,000<br>216,897,910 | 350,000,000    |
| Reserves                                                                                                                                    | 21    | 28,021,556,474             | 25,892,774,923 |
| Total equity                                                                                                                                |       | 28,238,454,384             | 26,109,672,833 |
| Non current liabilities                                                                                                                     |       |                            |                |
| ong-term loans and other payables                                                                                                           | 22    | 17,232,965,804             | 15,060,906,546 |
| ease liabilities                                                                                                                            | 23    | 42,078,523                 | 56,576,868     |
|                                                                                                                                             | 20    | 301,695,117                | 376,597,594    |
| Deferred income - Government grant<br>Staff retirement benefit - gratuity                                                                   | 25    | 470,793,864                | 367,267,451    |
| Stan retirement benent - gratuity                                                                                                           | 25    | 18,047,533,308             | 15,861,348,459 |
|                                                                                                                                             |       |                            |                |
| Current liabilities<br>Trade and other payables                                                                                             | 26    | 6,894,050,098              | 6,283,127,734  |
| Contract liabilities                                                                                                                        | 20    | 1,724,443,253              |                |
|                                                                                                                                             |       |                            | 1,563,208,589  |
| Accrued mark-up                                                                                                                             | 28    | 1,201,060,662              | 657,223,949    |
| Short-term borrowings                                                                                                                       | 29    | 15,989,756,607             | 16,943,231,195 |
| Current portion of long-term liabilities                                                                                                    | 30    | 3,618,531,938              | 3,222,581,273  |
| Jnclaimed dividend                                                                                                                          |       | 1,782,350                  | 2,230,552      |
|                                                                                                                                             |       | 29,429,624,908             | 28,671,603,292 |
|                                                                                                                                             |       | 47,477,158,216             | 44,532,951,751 |
| Total liabilities                                                                                                                           | - · · |                            |                |
| Total liabilities<br>Contingencies and commitments<br>Total equity and liabilities                                                          | 31    | 75,715,612,600             | 70,642,624,584 |

Nu lean Chief Executive Officer

60000 logo Director

Chief Financial Officer Sapphire Textile Mills Limited

Stermy

# STATEMENT OF PROFIT OR LOSS FOR THE YEAR ENDED 30 JUNE 2023

|                                        | Note | 2023<br>Rupees   | 2022<br>Rupees   |
|----------------------------------------|------|------------------|------------------|
| Net turnover                           | 32   | 72,837,269,483   | 61,373,383,778   |
| Cost of sales                          | 33   | (62,467,585,565) | (49,514,315,665) |
| Gross profit                           |      | 10,369,683,918   | 11,859,068,113   |
| Distribution cost                      | 34   | (2,383,299,141)  | (2,371,129,929)  |
| Administrative expenses                | 35   | (755,307,456)    | (695,100,951)    |
| Other operating expenses               | 36   | (300,144,054)    | (683,706,174)    |
| Other income                           | 37   | 2,453,960,838    | 3,007,581,172    |
| Profit from operations                 |      | 9,384,894,105    | 11,116,712,231   |
| Finance cost                           | 38   | (4,683,561,253)  | (2,659,056,442)  |
| Profit before taxation                 |      | 4,701,332,852    | 8,457,655,789    |
| Taxation                               | 39   | (1,410,160,179)  | (1,442,103,829)  |
| Profit after taxation                  |      | 3,291,172,673    | 7,015,551,960    |
| Earnings per share - basic and diluted | 40   | 151.74           | 323.45           |

The annexed notes form an integral part of these financial statements.

Nu luce

Chief Executive Officer

60000 load Director

Chief Financial Officer

# STATEMENT OF OTHER COMPREHENSIVE INCOME FOR THE YEAR ENDED 30 JUNE 2023

|                                                                                            | 2023<br>Rupees | 2022<br>Rupees  |
|--------------------------------------------------------------------------------------------|----------------|-----------------|
| Profit after taxation                                                                      | 3,291,172,673  | 7,015,551,960   |
| Other comprehensive income                                                                 |                |                 |
| Items that may be reclassified<br>to statement of profit or loss<br>subsequently           |                |                 |
| Net - gain / (loss) on remeasurement of<br>forward foreign currency contracts              | 66,407,961     | (47,889,319)    |
| Items that will not be reclassified<br>to statement of profit or loss<br>subsequently      |                |                 |
| Unrealised loss on equity instruments at fair value through other comprehensive income     |                |                 |
| - long term                                                                                | (654,795,600)  | (1,068,902,649) |
| - short term                                                                               | (316,846,986)  | (499,118,968)   |
|                                                                                            | (971,642,586)  | (1,568,021,617) |
| Realised gain on sale of investment<br>at fair value through other<br>comprehensive income | 40,895,292     | -               |
| Actuarial (loss) / gain on re-measurement of<br>staff retirement benefit obligation        | (40,258,587)   | 16,792,885      |
|                                                                                            | (971,005,881)  | (1,551,228,732) |
| Total comprehensive income for the year                                                    | 2,386,574,753  | 5,416,433,909   |

The annexed notes form an integral part of these financial statements.

Nu lean

Chief Executive Officer

60000 6000 Director

Chief Financial Officer

|                                                                                            |                                                 |                  |                             | Reserves                                                                    |                               |               |                                             |                 |                 |
|--------------------------------------------------------------------------------------------|-------------------------------------------------|------------------|-----------------------------|-----------------------------------------------------------------------------|-------------------------------|---------------|---------------------------------------------|-----------------|-----------------|
|                                                                                            |                                                 |                  | Capital                     |                                                                             |                               | Revenue       |                                             |                 |                 |
|                                                                                            | Issued,<br>subscribed<br>and paid-up<br>capital | Share<br>premium | Fixed Assets<br>Replacement | Fair value<br>reserve of<br>financial asset<br>at fair value<br>throuch OCI | Cash flow<br>hedge<br>reserve | General       | Unappropriated                              | Sub-total       | Total           |
|                                                                                            |                                                 |                  |                             |                                                                             | R u pe es                     |               |                                             |                 |                 |
| Balance as at July 01, 2021                                                                | 216,897,910                                     | 782,796,090      | 65,000,000                  | (987,844,224)                                                               | (18,518,642)                  | 1,330,000,000 | 1,330,000,000 19,630,254,655 20,801,687,879 | 20,801,687,879  | 21,018,585,789  |
| Transaction with owners of the Company                                                     |                                                 |                  |                             |                                                                             |                               |               |                                             |                 |                 |
| Final dividend related to the year ended<br>June 30, 2021 at the rate of Rs.15 per share   |                                                 | ı                | ı                           |                                                                             |                               |               | (325,346,865)                               | (325,346,865)   | (325,346,865)   |
| Total comprehensive income for the year ended June 30, 2022                                |                                                 |                  |                             |                                                                             |                               |               |                                             |                 |                 |
| Profit for the year                                                                        | 1                                               | I                | 1                           | I                                                                           | I                             | 1             | 7,015,551,960                               | 7,015,551,960   | 7,015,551,960   |
| Other comprehensive income / (loss)                                                        | I                                               | I                | 1                           | (1,568,021,617)                                                             | (47,889,319)                  | I             | 16,792,885                                  | (1,599,118,051) | (1,599,118,051) |
|                                                                                            | 1                                               | ı                | 1                           | (1,568,021,617)                                                             | (47,889,319)                  | 1             | 7,032,344,845                               | 5,416,433,909   | 5,416,433,909   |
| Balance as at June 30, 2022                                                                | 216,897,910                                     | 782,796,090      | 65,000,000                  | (2,555,865,841)                                                             | (66,407,961)                  | 1,330,000,000 | 26,337,252,635                              | 25,892,774,923  | 26,109,672,833  |
| Transaction with owners of the Company                                                     |                                                 |                  |                             |                                                                             |                               |               |                                             |                 |                 |
| Final dividend related to the year ended<br>June 30, 2022 at the rate of Rs.10 per share   | I                                               |                  | 1                           |                                                                             | I                             | I             | (216,897,910)                               | (216,897,910)   | (216,897,910)   |
| Total comprehensive income for the year ended June 30, 2023                                |                                                 |                  |                             |                                                                             |                               |               |                                             |                 |                 |
| Profit for the year                                                                        | 1                                               | 1                | 1                           | 1                                                                           | I                             | 1             | 3,291,172,673                               | 3,291,172,673   | 3,291,172,673   |
| Other comprehensive (loss) / income                                                        | I                                               | I                | 1                           | (971,642,586)                                                               | 66,407,961                    | I             | (40,258,587)                                | (945,493,212)   | (945,493,212)   |
|                                                                                            | 1                                               |                  | I                           | (971,642,586)                                                               | 66,407,961                    | 1             | 3,250,914,086                               | 2,345,679,461   | 2,345,679,461   |
| Reclassification adjustment of realised<br>gain on sale of equity instrument at fair value |                                                 |                  |                             |                                                                             |                               |               |                                             |                 |                 |
| through other comprehensive income                                                         | •                                               | T                | 1                           | (40,895,292)                                                                |                               | 1             | 40,895,292                                  | 1               | 1               |
| Balance as at June 30, 2023                                                                | 216,897,910                                     | 782,796,090      | 65,000,000                  | (3,568,403,719)                                                             | 1                             | 1,330,000,000 | 29,412,164,103                              | 28,021,556,474  | 28,238,454,384  |
| The anneved notes form an internal nert of these financial statements                      | financial statements                            | 0                |                             |                                                                             |                               |               |                                             |                 |                 |

The annexed notes form an integral part of these financial statements.

Chief Executive Officer

Director

Chief Financial Officer

# STATEMENT OF CHANGES IN EQUITY FOR THE YEAR ENDED 30 JUNE 2023

ANNUAL REPORT 2023

# STATEMENT OF CASH FLOWS FOR THE YEAR ENDED 30 JUNE 2023

|                                                          | Note | 2023<br>Rupees  | 2022<br>Rupees  |
|----------------------------------------------------------|------|-----------------|-----------------|
| CASH FLOWS FROM OPERATING ACTIVITIES                     |      |                 |                 |
| Cash generated from / (used in) operations               | 41   | 9,241,656,185   | (431,403,191)   |
| Change in long term loans, advances and deposits         |      | 41,832,380      | (192,326,566)   |
| Finance cost paid                                        |      | (4,167,071,451) | (2,318,555,668) |
| Taxes paid                                               |      | (2,219,266,389) | (2,789,162,587) |
| Staff retirement benefit paid                            |      | (133,240,108)   | (94,286,727)    |
| Net cash generated from / (used in) operating activities |      | 2,763,910,617   | (5,825,734,739) |
| CASH FLOWS FROM INVESTING ACTIVITIES                     |      |                 |                 |
| Fixed capital expenditure                                |      | (5,625,569,716) | (6,706,403,643) |
| Proceeds from disposal of operating fixed assets         |      | 106,242,835     | 103,239,523     |
| Investment in Subsidiary Companies                       |      | (1,655,000,000) | (150,000,000)   |
| Purchase of equity instruments                           |      | (71,993,316)    | (150,000,000)   |
| Proceeds from sale of equity instrument                  |      | 1,452,851,320   | -               |
| Rental income received                                   |      | 80,116,356      | 68,926,020      |
| Dividend income received                                 |      | 1,884,533,359   | 2,612,136,899   |
| Interest income received                                 |      | 2,523,094       | 2,956,481       |
| Net cash used in investing activities                    |      | (3,826,296,068) | (4,219,144,720) |
| CASH FLOWS FROM FINANCING ACTIVITIES                     |      |                 |                 |
| Long term finances - obtained                            |      | 4,722,506,582   | 3,856,917,082   |
| - repaid                                                 |      | (2,169,951,718) | (2,721,896,730) |
| Dividend paid                                            |      | (217,346,112)   | (324,746,068)   |
| Short term borrowings - net                              |      | (953,474,588)   | 9,264,232,659   |
| Repayment of lease liabilities                           |      | (18,136,020)    | (13,602,014)    |
| Net cash generated from financing activities             |      | 1,363,598,144   | 10,060,904,929  |
| Net increase in cash and cash equivalents                |      | 301,212,693     | 16,025,470      |
| Net foreign exchange difference                          |      | 13,245,347      | 7,212,025       |
| Cash and cash equivalents - at beginning of the year     |      | 98,630,045      | 75,392,550      |
| Cash and cash equivalents - at end of the year           |      | 413,088,085     | 98,630,045      |

The annexed notes form an integral part of these financial statements.

Nu lean

Chief Executive Officer

60000 Car Director

Chief Financial Officer

# NOTES TO THE FINANCIAL STATEMENTS FOR THE YEAR ENDED 30 JUNE 2023

#### 1. LEGAL STATUS AND OPERATIONS

Sapphire Textile Mills Limited (the Company) was incorporated in Pakistan on 11 March 1969 as a public limited company under the Companies Act, 1913 (now the Companies Act, 2017). The shares of the Company are listed on Pakistan Stock Exchange.

The Company is principally engaged in manufacturing and sale of yarn, fabrics, home textile products, finishing, stitching and printing of fabrics. Following are the business units of the Company along with their respective locations:

| Business unit                                                  | Location                                                                    |
|----------------------------------------------------------------|-----------------------------------------------------------------------------|
| Registered Office                                              |                                                                             |
| Karachi                                                        | 212, Cotton Exchange Building, I. I. Chundrigar Road, Karachi               |
| Lahore office                                                  | 4th Floor Tricon Corporate Center, 73-E Main Jail Road, Gulberg II, Lahore. |
| Production Plants                                              |                                                                             |
| Spinning                                                       | A-17,Site, Kotri                                                            |
| Spinning                                                       | A-84,Site Area, Nooriabad                                                   |
| Spinning                                                       | 63/64-KM, Multan Road, Jumber Khurd, Chunian, District Kasur.               |
| Spinning                                                       | 1.5-KM, Warburton Road, Feroze Wattoan, Sheikhupura                         |
| Weaving, Yarn Dyeing, Printing,<br>Processing and Home Textile | 2-KM, Warburton Road, Feroze Wattoan, Sheikhupura                           |
| Stitching                                                      | 1.5-KM, Off Defence Road, Bhubtian Chowk, Raiwind Road, Lahore.             |

#### 2. BASIS OF PREPARATION

#### 2.1 Statement of compliance

These financial statements have been prepared in accordance with the accounting and reporting standards as applicable in Pakistan. The accounting and reporting standards applicable in Pakistan comprise of:

- International Financial Reporting Standards (IFRS Standards) issued by the International Accounting Standards Board (IASB) as notified under the Companies Act, 2017 (the Act);
- Provisions of and directives issued under the Act.

Where provisions of and directives issued under the Act differ from the IFRS Standards, the provisions of and directives issued under the Act have been followed.

#### 2.2 Basis of measurement

These financial statements have been prepared under the historical cost convention, except for investment valued at fair value, derivative financial instruments which have been marked to market and staff retirement benefit - gratuity which is stated at present value of defined benefit obligation.

#### 2.3 Functional and presentation currency

These financial statements are presented in Pakistan Rupees, which is the Company's functional currency. All financial information presented in Pakistan Rupees has been rounded to the nearest rupees unless otherwise specified.

# NOTES TO THE FINANCIAL STATEMENTS

FOR THE YEAR ENDED 30 JUNE 2023

#### 2.4 INITIAL APPLICATION OF STANDARDS, AMENDMENTS OR INTERPRETATIONS TO EXISTING STANDARDS

# 2.4.1 Standards, amendments and interpretations to accounting and reporting standards that became effective during the year

The accounting policies adopted in the preparation of these financial statements are consistent with those of the previous financial year, except for change resulted due to adoption of amendments to accounting standards. The below mentioned amendments to approved accounting standards are effective for the financial year beginning on July 01, 2022 and have been adopted by the Company:

#### (a) IAS 37 Provisions, Contingent Liabilities and Contingent Assets

Under IAS 37, a contract is 'onerous' when the unavoidable costs of meeting the contractual obligations – i.e. the lower of the costs of fulfilling the contract and the costs of terminating it – outweigh the economic benefits. The amendments clarify that the 'costs of fulfilling a contract' comprise both the incremental costs – e.g. direct labour and materials and an allocation of other direct costs – e.g. an allocation of the depreciation charge for an item of property, plant and equipment used in fulfilling the contract.

#### (b) IAS 16 Property, Plant and Equipment

Amendment to IAS 16 (regarding proceeds before an asset's intended use) prohibit a company from deducting from the cost of property, plant and equipment amounts received from selling items produced while the Company is preparing the asset for its intended use. Instead, a Company will recognise such sales proceeds and related cost in profit or loss. The amendments apply retrospectively, but only to items of PPE made available for use on or after the beginning of the earliest period presented in the financial statements in which the Company first applies the amendments.

The adoption of the above amendments to accounting standards did not have any material effect on the financial statement of the Company.

# 2.4.2 Standards, amendments to approved accounting standards and interpretations that are not yet effective and have not been early adopted by the Company

The following new standards and amendments to approved accounting standards are not effective for the financial year beginning on July 1, 2022 and have not been early adopted by the Company:

#### (a) IAS 1 Presentation of Financial Statements

#### Effective: January 01, 2024

The amendments clarify how to classify a debt and other liabilities as current or non-current. The IASB issued amendments to IAS 1 to specify the requirements for classifying liabilities as current or non-current. The amendments clarify the following:

- what is meant by a right to defer settlement;
- that a right to defer must exist at the end of the reporting period;
- that classification is unaffected by the likelihood that an entity will exercise its deferral right; and
- only covenants with which an entity is required to comply on or before the reporting date affect the classification of a liability as current or non-current. In addition, an entity has to disclose information in the notes that enables users of financial statements to understand the risk that non-current liabilities with covenants could become repayable within twelve months.

#### (b) IAS 8 Accounting Policies, Changes in Accounting Estimates and Errors

Effective: January 01, 2023

The amendments clarify the distinction between changes in accounting estimates and changes in accounting policies and the correction of errors. The amendments introduce a new definition for accounting estimates clarifying that they are monetary amounts in the financial statements that are subject to measurement uncertainty. The amendments also clarify the relationship between accounting policies and accounting estimates by specifying that a Company develops an accounting estimate to achieve the objective set out by an accounting policie. The amendments will apply prospectively to changes in accounting estimates and changes in accounting policies occurring on or after the beginning of the first annual reporting period in which the company applies the amendments.

#### (c) IAS 1 Presentation of Financial Statements

#### Effective: January 01, 2023

Amendments to IAS 1, 'Presentation of Financial Statements' includes requiring companies to disclose their material accounting policies rather than their significant accounting policies, clarifying that accounting policies related to immaterial transactions, other events or conditions are themselves immaterial and as such need not be disclosed and also clarifying that not all accounting policies that relate to material transactions, other events or conditions are themselves material transactions, other events or conditions are themselves material transactions, other events or conditions are themselves material to a Company's financial statements.

The Company has assessed that the impact of above amendments is not expected to be significant.

There are number of other standards, amendments and interpretations to the approved accounting standards that are not yet effective and are also not relevant to the Company and therefore, have not been presented here.

#### 3. CRITICAL ACCOUNTING ESTIMATES AND JUDGEMENTS

The preparation of financial statements in conformity with approved accounting standards requires management to make judgments, estimates and assumptions that affect the application of policies and the reported amount of assets, liabilities, income and expenses. Estimates and judgments are continually evaluated and are based on historical experience and other factors, including expectations of future events that are believed to be reasonable under the circumstances.

The Company makes estimates and assumptions concerning the future. The resulting accounting estimates will, by definition, seldom equal the related actual results. Judgments, estimates and assumptions made by the management that may have a significant risk of material adjustments to the financial statements in the subsequent years are as follows:

#### (a) Property, plant and equipment

The Company reviews appropriateness of the rates of depreciation, useful lives and residual values for calculation of depreciation on an on-going basis. Further, where applicable, an estimate of recoverable amount of asset is made if indicators of impairment are identified.

#### (b) Stores & spares and stock-in-trade

The Company estimates the net realizable value of stores & spares and stock-in-trade to assess any diminution in the respective carrying values. Net realizable value is determined with reference to estimated selling price less estimated expenditure to make sale.

#### (c) Provision for impairment of trade debts

Impairment losses related to trade and other receivables, are calculated using simplified approach of expected credit loss model. Management used actual credit loss experience over past years for the calculation of expected credit loss. Trade and other receivables are written off when there is no reasonable expectation of recovery.

#### (d) Staff retirement benefits - gratuity

The present value of this obligation depends on a number of factors that is determined on actuarial basis using a number of assumptions. Any change in these assumptions will impact carrying amount of this obligation. The present value of the obligation and underlying assumptions are stated in note 25.

#### (e) Income taxes

In making the estimates for income taxes, the Company takes into account the current income tax laws and decisions taken by appellate authorities on certain issues in the past. There may be various matters where the Company's view differs with the view taken by the income tax department at the assessment stage and where the Company considers that its view on items of a material nature is in accordance with the law. The difference between the potential and actual tax charge, if any, is disclosed as a contingent liability.

# NOTES TO THE FINANCIAL STATEMENTS FOR THE YEAR ENDED 30 JUNE 2023

#### 4. SIGNIFICANT ACCOUNTING POLICIES

The significant accounting policies applied in the preparation of these financial statements are set out below. These polices have been consistently applied to all the years presented.

#### 4.1 Property, plant and equipment

#### Owned assets

Property, plant and equipment except for freehold land, leasehold land and capital work in progress are stated at cost less accumulated depreciation and impairment losses, if any. Freehold land, leasehold land and capital work in progress are stated at cost. Cost of property, plant and equipment consists of historical cost, borrowing cost pertaining to erection / construction period of qualifying assets and other directly attributable cost of bringing the asset to working condition.

#### Subsequent costs

Subsequent costs are included in the asset's carrying amounts or recognized as a separate asset, as appropriate, only when it is probable that future benefits associated with the item will flow to the Company and the cost of the item can be measured reliably. Normal repairs and maintenance are charged to expenses as and when incurred.

#### Depreciation

Depreciation is charged to income on the reducing balance method at rates stated in note 5.1. Depreciation on additions is charged from the month the assets are available for use while no depreciation is charged in the month in which asset is disposed-off.

The depreciation method and useful lives of items of operating fixed assets are reviewed periodically and altered if circumstances or expectations have changed significantly. Any change is accounted for as a change in accounting estimate by changing depreciation charge for the current and future periods.

Residual values and useful lives are reviewed, at each reporting date, and adjusted if impact on depreciation is significant.

#### Disposal

Gains or losses on disposal or retirement of fixed assets are determined as the difference between the sale proceeds and the carrying amount of assets and are included in the statement of profit or loss.

#### Impairment

The Company assesses at each reporting date whether there is any indication that operating fixed assets may be impaired. If such indication exists, the carrying amounts of such assets are reviewed to assess whether they are recorded in excess of their recoverable amount. Where carrying values exceed the respective recoverable amount, assets are written down to their recoverable amounts and the resulting impairment charge is recognized in income currently.

#### Un-allocated capital expenditure

All costs or expenditures attributable to work in progress are capitalized and apportioned to the respective items of property, plant and equipment on completion.

#### 4.1.1 Capital work-in-progress

Capital work-in-progress is stated at cost accumulated up to the statement of financial position date less accumulated impairment losses, if any. Capital work-in-progress is recognized as an operating fixed asset when it is made available for intended use.

#### 4.1.2 Right-of-use assets

Right-of-use assets are initially measured based on the initial amount of the lease liabilities adjusted for any lease payments made at or before the commencement date, plus any initial direct costs incurred and an estimate of costs to dismantle and remove the underlying asset or to restore the underlying asset or the site on which it is located, less any lease incentive received.

#### Depreciation of right of use asset

The right-of-use assets are depreciated over the lease term on the expected pattern of consumption of future economic benefits. The carrying amount of the right-of-use asset is reduced by impairment losses, if any. At transition, the Company recognised right of use assets equal to the present value of lease payments.

#### 4.2 Investment property

Property held for capital appreciation and rental yield, which is not in the use of the Company is classified as investment property. Investment property comprises of land. The Company has adopted cost model for its investment property using the same basis as disclosed for measurement of the Company's owned assets.

#### 4.3 Intangible assets

Intangible assets (including computer software) acquired by the Company are stated at cost less accumulated amortization and impairment losses, if any.

Subsequent expenditure on capitalized intangible assets is capitalized only when it increases the future economic benefits embodied in the specific assets to which it relates. All other expenditures are expensed as incurred.

Amortization is charged to statement of profit or loss on straight line basis over a period of five years. Amortization on addition is charged from the date the asset is put to use while no amortization is charged from the date the asset is disposed off.

#### Subsequent expenditure

Subsequent expenditure on capitalized intangible assets is capitalized only when it increases the future economic benefits embodied in the specific assets to which it relates. All other expenditures are expensed as incurred.

#### Amortization

Amortization is charged to statement of profit or loss on straight line basis over a period of five years. Amortization on addition is charged from the date the asset is put to use while no amortization is charged from the date the asset is disposed off.

#### 4.4 Financial assets

#### Initial measurement

Financial assets are classified, at initial recognition, as subsequently measured at amortized cost or fair value through other comprehensive income (FVTOCI), or fair value through profit or loss.

The classification of financial assets at initial recognition depends on the financial asset's contractual cash flow characteristics and the Company's business model for managing them. With the exception of trade receivables that do not contain a significant financing component or for which the Company has applied the practical expedient, the Company initially measures a financial asset at its fair value plus, in the case of a financial asset not at fair value through profit or loss, transaction costs. Trade receivables that do not contain a significant financing component or for which the Company has applied the practical expedient or for which the Company has applied the practical expedient are measured at the transaction price determined under IFRS 15, Revenue from Contracts with Customers.

In order for a financial asset to be classified and measured at amortized cost or fair value through OCI, it needs to give rise to cash flows that are 'solely payments of principal and interest (SPPI)' on the principal amount outstanding. This assessment is referred to as the SPPI test and is performed at an instrument level.

# NOTES TO THE FINANCIAL STATEMENTS FOR THE YEAR ENDED 30 JUNE 2023

The Company's business model for managing financial assets refers to how it manages its financial assets in order to generate cash flows. The business model determines whether cash flows will result from collecting contractual cash flows, selling the financial assets, or both.

Purchases or sales of financial assets that require delivery of assets within a time frame established by regulation or convention in the market place (regular way trades) are recognized on the trade date, i.e., the date that the Company commits to purchase or sell the asset

#### Subsequent Measurement

#### - Equity Instruments at FVTOCI

Upon initial recognition, the Company can elect to classify irrevocably its equity investments as equity instruments designated at fair value through OCI when they meet the definition of equity under IAS 32 Financial Instruments: Presentation. The classification is determined on an instrument-by-instrument basis.

Gains and losses on these financial assets are never recycled to profit or loss. The Company transfers the gain / loss on investments disposed off to unappropriated profit within equity. Dividends are recognized as other income in the statement of profit or loss when the right of payment has been established, except when the Company benefits from such proceeds as a recovery of part of the cost of the financial asset, in which case, such gains are recorded in OCI. Equity instruments designated at fair value through OCI are not subject to impairment assessment.

Based on business model, the Company elected to classify its equity investments except for the investment in subsidiaries and associates as Investment at FVTOCI.

#### - Debt Instruments at FVTOCI

The Company measures financial assets at fair value through OCI if both of the following conditions are met and is not designated as at FVTPL:

- (i) The financial asset is held within a business model with the objective of both holding to collect contractual cash flows and selling, and
- (ii) The contractual terms of the financial asset give rise on specified dates to cash flows that are solely payments of principal and interest on the principal amount outstanding.

For debt instruments at fair value through OCI, interest income, foreign exchange revaluation and impairment losses or reversals are recognized in the statement of profit or loss and computed in the same manner as for financial assets measured at amortized cost. The remaining fair value changes are recognized in OCI. Upon derecognition, the cumulative fair value change recognized in OCI is recycled to profit or loss. However, the Company has no such instrument at the statement of financial position date.

#### - Debt Instruments at FVTPL

Financial assets at fair value through profit or loss include financial assets held for trading, financial assets designated upon initial recognition at fair value through profit or loss, or financial assets mandatorily required to be measured at fair value. Financial assets are classified as held for trading if they are acquired for the purpose of selling or repurchasing in the near term. Derivatives, including separated embedded derivatives, are also classified as held for trading unless they are designated as effective hedging instruments. Financial assets with cash flows that are not solely payments of principal and interest are classified and measured at fair value through profit or loss, irrespective of the business model. Notwithstanding the criteria for debt instruments to be classified at amortized cost or at fair value through OCI, as described above, debt instruments may be designated at fair value through profit or loss on initial recognition if doing so eliminates, or significantly reduces, an accounting mismatch.

Financial assets at fair value through profit or loss are carried in the statement of financial position at fair value with net changes in fair value recognized in the statement of profit or loss.

This category includes derivative instruments and listed equity investments for which the Company has not irrevocably elected to classify at fair value through OCI. Dividends on listed equity investments are also recognized as other income in the statement of profit or loss when the right of payment has been established.

A derivative embedded in a hybrid contract, with a financial liability or non-financial host, is separated from the host and accounted for as a separate derivative if: the economic characteristics and risks are not closely related to the host; a separate instrument with the same terms as the embedded derivative would meet the definition of a derivative; and the hybrid contract is not measured at fair value through profit or loss. Embedded derivatives are measured at fair value with changes in fair value recognized in profit or loss. Reassessment only occurs if there is either a change in the terms of the contract that significantly modifies the cash flows that would otherwise be required or a reclassification of a financial asset out of the fair value through profit or loss category.

A derivative embedded within a hybrid contract containing a financial asset host is not accounted for separately. The financial asset host together with the embedded derivative is required to be classified in its entirety as a financial asset at fair value through profit or loss.

#### Financial Assets measured at amortised cost

The Company measures financial assets at amortized cost if both of the following conditions are met:

- (i) The financial asset is held within a business model with the objective to hold financial assets in order to collect contractual cash flows, and
- (ii) The contractual terms of the financial asset give rise on specified dates to cash flows that are solely payments of principal and interest on the principal amount outstanding.

Financial assets at amortized cost are subsequently measured using the EIR method and are subject to impairment. Gains and losses are recognized in profit or loss when the asset is derecognized, modified or impaired.

The Company's financial assets at amortized cost includes long term deposits, trade debts, loan to employees, trade deposits and other receivables.

#### Derecognition

A financial asset (or, where applicable, a part of a financial asset or part of a group of similar financial assets) is primarily derecognized (i.e., removed from the Company's statement of financial position) when:

- The rights to receive cash flows from the asset have expired, or
- The Company has transferred its rights to receive cash flows from the asset or has assumed an obligation to pay the received cash flows in full without material delay to a third party under a 'pass-through' arrangement and either (a) the Company has transferred substantially all the risks and rewards of the asset, or (b) the Company has neither transferred nor retained substantially all the risks and rewards of the asset, but has transferred control of the asset.

When the Company has transferred its rights to receive cash flows from an asset or has entered into a pass-through arrangement, it evaluates if, and to what extent, it has retained the risks and rewards of ownership. When it has neither transferred nor retained substantially all of the risks and rewards of the asset, nor transferred control of the asset, the Company continues to recognize the transferred asset to the extent of its continuing involvement. In that case, the Company also recognizes an associated liability. The transferred asset and the associated liability are measured on a basis that reflects the rights and obligations that the Company has retained.

Continuing involvement that takes the form of a guarantee over the transferred asset is measured at the lower of the original carrying amount of the asset and the maximum amount of consideration that the Company could be required to repay.

#### Investments in Subsidiary and Associated Companies

Investments in subsidiaries and associates are recognized at cost less impairment loss, if any. Whenever indicators of impairment occurs, the recoverable amounts are estimated to determine the extent of impairment losses, if any, and carrying amounts of investments are adjusted accordingly. Impairment losses are recognized as expense. Where impairment losses subsequently reverse, the carrying amounts of the investments are increased to the revised recoverable amounts but limited to the extent of initial cost of investments. A reversal of impairment loss is recognized in the statement of profit or loss.

#### 4.5 Stores, spare and loose tools

Stores, spares and loose tools are valued at lower of weighted average cost and net realizable value, less provision for impairment, if any. Items in transit are valued at cost accumulated to reporting date. Provision for obsolete and slow moving stores, spares and loose tools is determined based on management estimate regarding their future usability.

# NOTES TO THE FINANCIAL STATEMENTS FOR THE YEAR ENDED 30 JUNE 2023

### 4.6 Stock-in-trade

Stock-in-trade is stated at the lower of cost and net realizable value, except waste which is valued at net realizable value. Stock-in-trade is valued on a weighted average basis. Cost of work-in-process and finished goods include cost of raw materials and appropriate portion of production overheads.

Net realizable value signifies the selling price in the ordinary course of business less cost of completion and cost necessary to be incurred to effect such sale.

#### 4.7 Trade debts and other receivables and related impairment

These are classified at amortized cost and are initially recognised and measured at fair value of consideration receivable. The Company uses simplified approach for measuring the expected credit losses for all trade and other receivables including contract assets based on lifetime expected credit losses. The Company has estimated the credit losses using a provision matrix where trade receivables are grouped based on different customer attributes along with historical, current and forward looking assumptions. Debts considered irrecoverable are written off.

#### 4.8 Cash and cash equivalents

Cash and cash equivalents are carried in the statement of financial position at cost. For the purpose of cash flow statement, cash and cash equivalents consist of cash-in-hand and balances with banks, net of temporary overdrawn bank balances.

#### 4.9 Impairment

#### (a) Financial assets

The Company recognizes an allowance for expected credit losses (ECLs) for all debt instruments not held at fair value through profit or loss. ECLs are based on the difference between the contractual cash flows due in accordance with the contract and all the cash flows that the Company expects to receive, discounted at an approximation of the original effective interest rate. The expected cash flows will include cash flows from the sale of collateral held or other credit enhancements that are integral to the contractual terms.

ECLs are recognized in two stages. For credit exposures for which there has not been a significant increase in credit risk since initial recognition, ECLs are provided for credit losses that result from default events that are possible within the next 12-months (a 12-month ECL). For those credit exposures for which there has been a significant increase in credit risk since initial recognition, a loss allowance is required for credit losses expected over the remaining life of the exposure, irrespective of the timing of the default (a lifetime ECL).

For trade receivables, the Company applies a simplified approach in calculating ECLs. Therefore, the Company does not track changes in credit risk, but instead recognizes a loss allowance based on lifetime ECLs at each reporting date. The Company has established a provision matrix that is based on its historical credit loss experience, adjusted for forward-looking factors specific to the debtors and the economic environment.

For debt instruments at fair value through OCI, the Company applies the low credit risk simplification. At each reporting date, the Company evaluates whether the debt instrument is considered to have low credit risk using all reasonable and supportable information that is available without undue cost or effort. In making that evaluation, the Company reassesses the internal credit rating of the debt instrument. In addition, the Company considers that there has been a significant increase in credit risk when contractual payments are more than 30 days past due.

The Company's debt instruments at fair value through OCI comprise solely of quoted bonds that are graded in the top investment category (Very Good and Good) by the Good Credit Rating Agency and, therefore, are considered to be low credit risk investments. It is the Company's policy to measure ECLs on such instruments on a 12-month basis. However, when there has been a significant increase in credit risk since origination, the allowance will be based on the lifetime ECL. The Company uses the ratings from the Good Credit Rating Agency both to determine whether the debt instrument has significantly increased in credit risk and to estimate ECLs.

The Company considers a financial asset in default when contractual payments are 30 days past due. However, in certain cases, the Company may also consider a financial asset to be in default when internal or external information indicates that the Company is unlikely to receive the outstanding contractual amounts in full before taking into account any credit enhancements held by the Company. A financial asset is written off when there is no reasonable expectation of recovering the contractual cash flows.

#### (b) Non-financial assets

The carrying amounts of the Company's non-financial assets are reviewed at each reporting date to identify circumstances indicating occurrence of impairment loss or reversal of provisions for impairment losses. If any indications exist, the recoverable amounts of such assets are estimated and impairment losses or reversals of impairment losses are recognized in the statement of profit or loss. Reversal of impairment loss is restricted to the original cost of the asset.

#### 4.10 Off-setting of financial assets and liabilities

Financial assets and liabilities are offset and the net amount is reported in the statement of financial position when there is a legally enforceable right to offset the recognized amounts and there is an intention to settle either on a net basis, or to realize the asset and settle the liability simultaneously.

#### 4.11 Financial liabilities

#### Initial recognition and measurement

Financial liabilities are recognized initially at amortized cost or fair value through profit or loss.

#### Subsequent measurement

The measurement of financial liabilities depends on their classification, as described below:

#### - Financial liabilities at fair value through profit or loss

Financial liabilities at fair value through profit or loss include financial liabilities held for trading and financial liabilities designated upon initial recognition as at fair value through profit or loss.

Financial liabilities are classified as held for trading if they are incurred for the purpose of repurchasing in the near term.

Gains or losses during the year are recognized in the statement of profit or loss. Financial liabilities designated upon initial recognition at fair value through profit or loss are designated at the initial date of recognition, and only if the criteria in IFRS 9 are satisfied. The Company has not designated any financial liability as at fair value through profit or loss.

#### - Financial liabilities at amortized cost

After initial recognition, trade and other payables, unclaimed dividend, bank overdrafts and interest-bearing loans and borrowings are subsequently measured at amortized cost using the Effective interest rate (EIR) method.

Gains and losses are recognized in statement of profit and loss when the liabilities are derecognized as well as through the EIR amortization process.

Amortized cost is calculated by taking into account any discount or premium on acquisition and fees or costs that are an integral part of the EIR. The EIR amortization is included as finance costs in the statement of profit or loss.

#### Derecognition

Financial liabilities are derecognized when the contractual obligations are discharged or cancelled or have expired or when the financial liability's cash flows have been substantially modified.

#### 4.12 Government grants

Government grants are recognized when there is reasonable assurance that the grant will be received and all attached conditions shall be complied with. When the grant relates to an expense item, it is recognized as income on systematic basis over the periods that the related costs, for which it is intended to compensate, are expensed.

#### FOR THE YEAR ENDED 30 JUNE 2023

#### 4.13 Borrowings

These are recognized initially at fair value, net of transaction costs and are subsequently measured at amortized cost using the effective interest method. Difference between proceeds (net of transaction costs) and the redemption value is recognized in the profit or loss over the period of the borrowings as interest expense.

#### 4.14 Employees' retirement benefits

#### (a) Defined contribution plan

The Company operates an approved contributory provident fund for its eligible permanent employees as per terms of employment for which contributions are charged to income for the year.

The Company and the employees make equal monthly contributions to the fund at the rate of 8.33% of basic salary. The assets of the fund are held separately under the control of trustees.

#### (b) Defined benefit plan

The Company operates an unfunded gratuity scheme for its eligible permanent employees as per terms of employment who have completed minimum qualifying period of service as defined under the scheme.

The cost of providing benefits is determined using the projected unit credit method, with actuarial valuation being carried out at each reporting date. The amount arising as a result of remeasurement are recognized in the statement of financial position immediately, with a charge or credit to other comprehensive income in the periods in which they occur.

The liability recognized in the statement of financial position in respect of defined benefit plan is the present value of defined benefit obligation at the end of reporting period.

The Company faces the following risks on account of calculation of provision for employees benefits:

#### - Salary increase / inflation risk:

The Gratuity Scheme is a defined benefit scheme with benefits based on last drawn salary. Therefore, the liabilities of the scheme are sensitive to the salary increases.

#### - Discount rate risk:

The risk of changes in discount rate may have an impact on the plan's liability.

#### - c) Mortality risk:

Actual mortality experience maybe different than that assumed in the calculation.

#### - d) Withdrawal risk:

Actual withdrawals experience may different from that assumed in the calculation.

#### 4.15 Taxation

#### Current

The charge for current taxation is based on taxable income at the current rate of taxation after taking into account applicable tax credits, rebates and exemptions available, if any. However, for income covered under final tax regime, taxation is based on applicable tax rates under such regime.

#### Deferred

Deferred tax is accounted for using the balance sheet liability method in respect of all temporary differences arising from differences between the carrying amount of assets and liabilities in the financial statements and the corresponding tax bases used in the computation of the taxable profit. Deferred tax liabilities are generally recognized for all taxable temporary differences and deferred tax assets are recognized to the extent that it is probable that taxable profits will be available against which the deductible temporary differences, unused tax losses and tax credits can be utilized.

The carrying amount of all deferred tax assets is reviewed at each reporting date and reduced to the extent that it is no longer probable that sufficient taxable profits will be available to allow all or part of the deferred tax assets to be utilized. Deferred tax is calculated at the rates that are expected to apply for the year when the differences reverse based on tax rates that have been enacted or substantively enacted by the reporting date. Deferred tax is charged or credited in the statement of profit or loss, except in the case of items credited or charged to other comprehensive income or equity in which case it is included in other comprehensive income or equity.

The Company assesses at each reporting date whether its income is subject to tax under the Final Tax Regime or normal provision of the Income Tax Ordinance, 2001. It considers turnover trend of last three years as well as expected pattern of taxation of future years in order to recognize deferred tax. Deferred tax is not recognized by the Company as it is under the Final Tax Regime.

No deferred tax has been recognized in these financial statements as the income of the company is subject to Final Tax Regime (FTR).

#### 4.16 Lease liability

The Company assesses at contract inception whether a contract is, or contains, a lease. That is, if the contract conveys the right to control the use of an identified asset for a period of time in exchange for consideration.

#### Company as lessee

Company applies a single recognition and measurement approach for all leases, except for short-term leases and leases of low-value assets. The Company recognizes lease liabilities to make lease payments and right-of-use assets representing the right to use the underlying assets.

#### Right-of-use assets

The Company recognizes right-of-use assets at the commencement date of the lease (i.e. the date the underlying asset is available for use). Right-of-use assets are measured at cost, less any accumulated depreciation and impairment losses, and adjusted for any remeasurement of lease liabilities. The cost of right-of-use assets includes the amount of lease liabilities recognized, dismantling cost, initial direct costs incurred, adjusted by the amount of any prepaid or accrued lease payments relating to that lease recognized in the statement of financial position immediately before the date of initial application. Right-of-use assets are depreciated on a straight-line basis over the shorter of the lease term and the estimated useful lives of the assets.

If ownership of the leased asset transfers to the Company at the end of the lease term or the cost reflects the exercise of a purchase option, depreciation is calculated on lease term or useful life of the right of use asset whichever is shorter. The right-of-use assets are also subject to impairment.

#### Lease liabilities

At the commencement date of the lease, the Company recognizes lease liabilities measured at the present value of lease payments to be made over the lease term.

The lease payments include fixed payments (including in-substance fixed payments) less any lease incentives receivable, variable lease payments that depend on an index or a rate, and amounts expected to be paid under residual value guarantees. The lease payments also include the exercise price of a purchase option reasonably certain to be exercised by the Company and payments of penalties for terminating the lease, if the lease term reflects the Company exercising the option to terminate. Variable lease payments that do not depend on an index or a rate are recognized as expenses (unless they are incurred to produce inventories) in the period in which the event or condition that triggers the payment occurs.

In calculating the present value of lease payments, the Company uses implicit rates available in the lease agreements, however, in case the interest rate implicit in the lease is not readily determinable, the Company uses incremental borrowing rate at the lease commencement date.

After the commencement date, the amount of lease liabilities is increased to reflect the accretion of interest and reduced for the lease payments made. In addition, the carrying amount of lease liabilities is remeasured if there is a modification, a change in the lease term, a change in the lease payments (e.g. changes to future payments resulting from a change in an index or rate used to determine such lease payments) or a change in the assessment of an option to purchase the underlying asset.

FOR THE YEAR ENDED 30 JUNE 2023

#### Company as lessor

Leases in which the Company does not transfer substantially all the risks and rewards incidental to ownership of an asset are classified as operating leases. Rental income arising is accounted for on a straight-line basis over the lease terms and is included in revenue in the statement of profit or loss and other comprehensive income due to its operating nature. Initial direct costs incurred in negotiating and arranging an operating lease are added to the carrying amount of the leased asset and recognized over the lease term on the same basis as rental income. Contingent rents are recognized as revenue in the period in which they are earned.

#### Short-term leases and leases of low-value assets

The Company applies the short-term lease recognition exemption to its short-term leases of buildings (i.e., those leases that have a lease term of 12 months or less from the commencement date and do not contain a purchase option). Lease payments on short-term leases and leases of low-value assets are recognized as expense on a straight-line basis over the lease term. During the year, the Company has recognized an amount of rent expense, in the statement of profit or loss, representing charge for short-term leases.

#### 4.17 Trade and other payables

Trade and other payables are recognized initially at cost, which is the fair value of consideration to be paid in the future for goods and services, whether or not billed to the Company. Exchange gains and losses arising on translation in respect of liabilities in foreign currency are adjusted to the carrying amount of the respective liabilities.

#### 4.18 Provisions

Provisions are recognized when the Company has a legal or constructive obligation as a result of past events and it is probable that an outflow of resources embodying economic benefits will be required to settle the obligation and a reliable estimate can be made of the amount of the obligation. Provisions are reviewed at each reporting date and adjusted to reflect the prevailing best estimate.

#### 4.19 Foreign currency transactions and translation

Transactions in foreign currencies are translated into Pakistan Rupees using the exchange rates prevailing at the dates of the transactions. Monetary assets and liabilities denominated in foreign currencies are translated into Pakistan Rupees at the exchange rates prevailing at the reporting date. All arising exchange gains and losses are recognized in the statement of profit or loss.

#### 4.20 Impairment of non financial assets

The carrying amount of the Company's assets are reviewed at each reporting date to determine whether there is any indication of impairment. If such indications exist, the asset's recoverable amount is estimated in order to determine the extent of the impairment loss, if any. Impairment loss is recognized as expense in the statement of profit or loss.

#### 4.21 Derivative financial instruments

The Company designates derivative financial instruments as either cash flow hedge or fair value hedge.

#### a) Cash flow hedges

The effective portion of the gain or loss on the hedging instrument is recognized in OCI in the cash flow hedge reserve, while any ineffective portion is recognized immediately in the statement of profit or loss. The cash flow hedge reserve is adjusted to the lower of the cumulative gain or loss on the hedging instrument and the cumulative change in fair value of the hedged item.

The Company designates only the spot element of forward contracts as a hedging instrument. The forward element is recognized in OCI and accumulated in a separate component of equity under cost of capital reserve.

The amounts accumulated in OCI are accounted for, depending on the nature of the underlying hedged transaction. If the hedged transaction subsequently results in the recognition of a non-financial item, the amount accumulated in equity is removed from the separate component of equity and included in the initial cost or other carrying amount of the hedged asset or liability. This is not a reclassification adjustment and will not be recognized in OCI for the period. This also applies where the hedged forecast transaction of a non-financial liability subsequently becomes a firm commitment for which fair value hedge accounting is applied.

For any other cash flow hedges, the amount accumulated in OCI is reclassified to profit or loss as a reclassification adjustment in the same period or periods during which the hedged cash flows affect profit or loss.

#### b) Fair value hedges

The change in the fair value of a hedging instrument is recognized in the statement of profit or loss as other expense. The change in the fair value of the hedged item attributable to the risk hedged is recorded as part of the carrying value of the hedged item and is also recognized in the statement of profit or loss as other expense.

For fair value hedges relating to items carried at amortized cost, any adjustment to carrying value is amortized through profit or loss over the remaining term of the hedge using the EIR method. The EIR amortization may begin as soon as an adjustment exists and no later than when the hedged item ceases to be adjusted for changes in its fair value attributable to the risk being hedged.

If the hedged item is derecognized, the unamortized fair value is recognized immediately in profit or loss.

When an unrecognized firm commitment is designated as a hedged item, the subsequent cumulative change in the fair value of the firm commitment attributable to the hedged risk is recognized as an asset or liability with a corresponding gain or loss recognized in profit or loss.

#### 4.22 Revenue recognition

The Company's contracts with customers for the sale of goods generally include one performance obligation for both local and export sales i.e. provision of goods to the customers.

#### Sale of goods

#### Local Sales

The revenue from sale of goods is recognized at the point in time when control of the goods is transferred to the customer, generally on dispatch of products from the mill.

#### • Export Sales

The revenue from sale of goods is recognized at the point in time when control of the goods is transferred to the customer, dependent on the related inco-terms generally on date of bill of lading or delivery of the product to the port of destination.

#### Rendering of services

The Company provides garments stitching, yarn dyeing and fabric printing and processing services to local customers. These services are sold separately and the Company's contract with the customer for services constitute a single performance obligation.

Revenue from services is recognized at the point in time, generally on dispatch of the stitched / processed fabric / dyed yarn from the factory. There are no terms giving rise to variable consideration under the Company's contracts with its customers.

#### Other sources of revenue

- Return on bank balances is accrued on a time proportion basis by reference to the principal outstanding and the applicable rate of return.
- Dividend income and entitlement of bonus shares are recognized when right to receive such dividend and bonus shares is established.
- Revenue against scrap sales is recognized when control is transferred to customer. Consideration is always received at the time of delivery.
- All other income items are recognized on accrual basis.

#### 4.23 Borrowing costs

Borrowing costs are recognized as an expense in the period in which these are incurred except to the extent of borrowing costs that are directly attributable to the acquisition, construction or production of a qualifying asset. Such borrowing costs are capitalized as part of the cost of that asset up to the date of its commencing.

#### 4.24 Dividend and appropriation to reserves

Dividend and other appropriations to reserves are recognized in the period in which they are approved.

#### 4.25 Earnings per share - basic and diluted

The Company presents basic and diluted earnings per share (EPS) for its ordinary shares. Basic EPS is calculated by dividing the profit or loss attributable to ordinary shareholders of the Company by the weighted average number of ordinary shares outstanding during the year. Diluted EPS is determined by adjusting the profit or loss attributable to ordinary shareholders of the Company and the weighted average number of ordinary shares outstanding for the effects of all dilutive potential ordinary shares.

#### 4.26 Related party transactions

All transactions with related parties are carried out by the Company on agreed terms. Nature of the related party relationship as well as information about the transactions and outstanding balances are disclosed in the relevant notes to the financial statements.

|          |                               | Note | 2023<br>Rupees | 2022<br>Rupees |
|----------|-------------------------------|------|----------------|----------------|
| 5.       | PROPERTY, PLANT AND EQUIPMENT |      |                |                |
| <u>.</u> | Operating fixed assets        | 5.1  | 20,469,781,334 | 16,354,989,270 |
|          | Right-of-use asset            | 5.2  | 49,594,095     | 66,125,459     |
|          | Capital work-in-progress      | 5.3  | 3,126,122,751  | 3,500,222,129  |
| <u>.</u> |                               |      | 23,645,498,180 | 19,921,336,858 |

|                                                            | Land                                    | Buildin             | Buildings on free - hold land         | land               | Building           | Buildings on lease - hold land                  | d land                          |                              |                               |                                    |                                         |                                                        |                                    |                                  |
|------------------------------------------------------------|-----------------------------------------|---------------------|---------------------------------------|--------------------|--------------------|-------------------------------------------------|---------------------------------|------------------------------|-------------------------------|------------------------------------|-----------------------------------------|--------------------------------------------------------|------------------------------------|----------------------------------|
|                                                            | Free - hold Lease - hold                | Factory<br>building | Labour, staff<br>colony and<br>others | Office<br>building | Factory Libuilding | Labour, staff Lea<br>colony and im<br>others im | Leased building<br>improvements | Plant and<br>machinery i     | Electric Fi<br>installation e | Fire fighting Electric equipment   | ic Computer<br>ient                     | Office Mills<br>equipment equipment                    | Furniture and Vehicles<br>fixtures | Total                            |
| At July 1, 2021                                            |                                         |                     |                                       |                    |                    |                                                 |                                 | Rupees                       |                               |                                    |                                         |                                                        |                                    |                                  |
| Cost                                                       | 631,913,479 137,013,177                 | ,329,444,916        | 607,541,686 420,773,248               | 420,773,248        | 331,628,906        | 97,496,346                                      | 50,064,636                      | 17,317,492,465               | 580,597,050                   | 29,909,840 158,681,179 89,636,765  | ,179 89,636,765                         | 38,918,608 120,992,504                                 | 114,902,587 226,382,796            | 3 24,283,390,188                 |
| Accumulated depreciation                                   |                                         | 1,555,381,568       | 208,902,054 108,200,615               | 108,200,615        | 237,386,248        | 38,668,974                                      | 46,424,833                      | 7,969,170,054                | 310,683,169                   | 11,094,754 57,198,806              | 3,806 58,053,577                        | 29,071,126 60,405,381                                  | 36,762,461 123,578,610             | 0 10,850,982,230                 |
| Net book value                                             | 631,913,479 137,013,177                 | 1,774,063,348       | 398,639,632                           | 312,572,633        | 94,242,658         | 58,827,372                                      | 3,639,803                       | 9,348,322,411                | 269,913,881                   | 18,815,086 101,482,373             | 2,373 31,583,188                        | 9,847,482 60,587,123                                   | 78,140,126 102,804,186             | 3 13,432,407,958                 |
| Year ended June 30, 2022                                   |                                         |                     |                                       |                    |                    |                                                 |                                 |                              |                               |                                    |                                         |                                                        |                                    |                                  |
| Opening net book value                                     | 631,913,479 137,013,177 1,774,063,348   | 1,774,063,348       | 398,639,632 312,572,633               | 312,572,633        | 94,242,658         | 58,827,372                                      | 3,639,803                       | 9,348,322,411                | 269,913,881                   | 18,815,086 101,482,373             | 2,373 31,583,188                        | 9,847,482 60,587,123                                   | 78,140,126 102,804,186             | 3 13,432,407,958                 |
| Additions                                                  | 304,364,104 -                           | 246,263,812         | 133,741,937                           | ,                  | 8,950,000          |                                                 | ,                               | 3,451,252,054                | 78,621,256                    | - 5,928                            | 5,928,333 29,761,853                    | 11,601,652 29,716,368                                  | 11,464,739 176,272,232             | 2 4,487,938,340                  |
| Disposals:                                                 |                                         |                     |                                       |                    |                    |                                                 |                                 |                              |                               |                                    |                                         |                                                        |                                    |                                  |
| <ul> <li>cost</li> <li>accumulated depreciation</li> </ul> |                                         | 1 1                 |                                       |                    |                    |                                                 |                                 | 336,759,726<br>(254,535,843) | 575,000<br>(326,870)          | - 12,157,131<br>- (8,730,890)      | 7,131 3,545,537<br>890) (2,584,105)     | 75,000<br>(35,732)                                     | 13,969,500<br>(10,682,547)         | ) 367,081,894<br>) (276,895,987) |
|                                                            | ,                                       |                     |                                       |                    |                    |                                                 |                                 | 82,223,883                   | 248,130                       | - 3,426,241                        |                                         |                                                        | - 3,286,953                        |                                  |
| Depreciation charge                                        |                                         | 185,377,970         | 22,967,737                            | 15,628,632         | 10,319,266         | 2,941,369                                       | 727,961                         | 1,125,977,186                | 30,444,475                    | 1,881,508 10,029,508               | 9,508 14,089,238                        | 1,473,209 7,321,868                                    | 8,568,646 37,422,548               | 3 1,475,171,121                  |
| Closing net book value                                     | 936,277,583 137,013,177                 | 1,834,949,190       | 509,413,832                           | 296,944,001        | 92,873,392         | 55,886,003                                      | 2,911,842                       | 11,591,373,396               | 317,842,532                   | 16,933,578 93,954,957              | 1,957 46,294,371                        | 19,936,657 82,981,623                                  | 81,036,219 238,366,917             | 16,354,989,270                   |
| At June 30, 2022                                           |                                         |                     |                                       |                    |                    |                                                 |                                 |                              |                               |                                    |                                         |                                                        |                                    |                                  |
| Cost                                                       | 936,277,583 137,013,177                 | ,575,708,728        | 741,283,623 420,773,248               |                    | 340,578,906        | 97,496,346                                      | 50,064,636                      | 20,431,984,793               | 658,643,306                   | 29,909,840 152,452,381 115,853,081 | 381 115,853,081                         | 50,445,260 150,708,872                                 | 126,367,326 388,685,528            | 3 28,404,246,634                 |
| Accumulated depreciation                                   |                                         | 1,740,759,538       | 231,869,791 123,829,247               | 123,829,247        | 247,705,514        | 41,610,343                                      | 47,152,794                      | 8,840,611,397                | 340,800,774                   | 12,976,262 58,497,424              | ,424 69,558,710                         | 30,508,603 67,727,249                                  | 45,331,107 150,318,611             | 12,049,257,364                   |
| Net book value                                             | 936,277,583 137,013,177                 | 1,834,949,190       | 509,413,832                           | 296,944,001        | 92,873,392         | 55,886,003                                      | 2,911,842                       | 11,591,373,396               | 317,842,532                   | 16,933,578 93,954,957              | 1,957 46,294,371                        | 19,936,657 82,981,623                                  | 81,036,219 238,366,917             | 16,354,989,270                   |
| Year ended June 30, 2023                                   |                                         |                     |                                       |                    |                    |                                                 |                                 |                              |                               |                                    |                                         |                                                        |                                    |                                  |
| Opening net book value                                     | 936,277,583 137,013,177 1,834,949,190   | 1,834,949,190       | 509,413,832 296,944,001               | 296,944,001        | 92,873,392         | 55,886,003                                      | 2,911,842                       | 11,591,373,396               | 317,842,532                   | 16,933,578 93,954,957              |                                         | 46,294,371 19,936,657 82,981,623                       | 81,036,219 238,366,917             | 7 16,354,989,270                 |
| Additions                                                  | - 108,181,602                           | 484,792,544         | 201,235,722                           | 1                  | 26,855,991         | 39,367,285                                      |                                 | 4,996,283,513                | 32,775,976                    | 836,100 8,849,570                  | 9,570 23,153,133                        | - 25,066,713                                           | 14,288,657 37,982,288              | 5,999,669,094                    |
| Disposals:                                                 |                                         |                     |                                       |                    |                    |                                                 |                                 |                              |                               |                                    |                                         |                                                        |                                    |                                  |
| <ul> <li>cost</li> <li>accumulated depreciation</li> </ul> |                                         |                     | 1 1                                   |                    |                    |                                                 |                                 | 415,253,427<br>(356,137,825) |                               | - 264<br>- (146,                   | β, α                                    | 179,000 (<br>(148,286) (3                              |                                    | (3. 4                            |
| Doministics observe                                        |                                         |                     |                                       | - 14 847 200       | -                  | - 103 101 1                                     | - 036 603                       | 59,115,602<br>1 117 363 078  |                               | - 118<br>- 1705 160 0.057          | 118,074 986,959<br>0.057.046 16 780 419 | 30,714 35,310                                          | - 10,062,761                       | 70,349,420                       |
| represention sharpe                                        |                                         | 201,032,003         | 04,010,021                            |                    | a,ar 0,420         | 4,404,004                                       | 202,200                         |                              | 00,044,010                    |                                    |                                         | 1,304,117                                              | 0,102,133                          |                                  |
| Closing net book value                                     | 1,044,459,185 137,013,177               | 2,118,649,145       | 676,075,927                           | 282,096,801        | 109,758,960        | 90,818,684                                      | 2,329,474                       | 15,111,178,279               | 317,075,695                   | 16,034,516 92,728,507              | 3,507 51,671,127                        | 17,921,826 98,327,699                                  | 86,542,743 217,099,589             | 9 20,469,781,334                 |
| At June 30, 2023                                           |                                         |                     |                                       |                    |                    |                                                 |                                 |                              |                               |                                    |                                         |                                                        |                                    |                                  |
| Cost                                                       | 1,044,459,185 137,013,177 4,060,501,272 | 4,060,501,272       |                                       |                    |                    | 136,863,631                                     |                                 |                              | 691,419,282                   |                                    | ,691 135,185,307                        | 50,266,260                                             | -                                  |                                  |
| Accumulated depreciation                                   |                                         | 1,941,852,127       |                                       |                    | 257,675,937        | 46,044,947                                      |                                 | 9,901,836,600                | 374,343,587                   | 14,711,424 68,309,184              | 9,184 83,514,180                        | 32,344,434 77,093,103                                  |                                    | 3 13,487,030,433                 |
| Net book value                                             | 1,044,459,185 137,013,177               | 2,118,649,145       | 676,075,927 282,096,801               |                    | 109,758,960        | 90,818,684                                      | 2,329,474                       | 15,111,178,279 317,075,695   | 317,075,695                   | 16,034,516 92,72                   | 3,507 51,671,127                        | 16,034,516 92,728,507 51,671,127 17,921,826 98,327,699 | 86,542,743 217,099,589             | 9 20,469,781,334                 |
|                                                            |                                         |                     |                                       |                    |                    |                                                 |                                 |                              |                               |                                    |                                         |                                                        |                                    |                                  |

5.1.2 Freehold lands of the Company are located at Sheikhupura, Kasur and Lahore with an area of 1,433,189 (2022: 1,367,637) square yards and leasehold lands of the Company are located at Kotri, Nooriabad and Karachi with an area of 440,804 (2022: 440,804) square yards.

#### 5.1.3 The details of operating fixed assets disposed-off is as follows:

| Particulars of                                            | Cost        | Accumu-<br>lated | Net<br>book | Sale        | Gain /      | Mode of disposal | Sold to:                              |
|-----------------------------------------------------------|-------------|------------------|-------------|-------------|-------------|------------------|---------------------------------------|
| assets                                                    | 0031        | depreciation     | value       | proceeds    | (loss)      |                  | 001010.                               |
|                                                           |             |                  | Rupees      |             |             |                  |                                       |
| Assets having net book value<br>exceeding Rs.500,000 each |             |                  |             |             |             |                  |                                       |
| Plant and machinery                                       |             |                  |             |             |             |                  |                                       |
| Air Jet Shuttelless Looms                                 | 182,356,178 | 155,285,823      | 27,070,355  | 41,400,000  | 14,329,645  | Negotiation      | Al-Karam Processing Mills (Pvt.) Ltd. |
| vir Compressors                                           | 51,388,132  | 44,372,440       | 7,015,692   | 7,500,000   | 484,308     | do               | Yousaf Weaving Mills Limited          |
| hir Humidification Ac Carel<br>ystem                      | 21,854,426  | 15,012,304       | 6,842,122   | 7,000,000   | 157,878     | do               | Ideal Trading Corporation             |
| Blowing & Dust Removal System                             | 32,958,677  | 28,235,535       | 4,723,142   | 3,600,000   | (1,123,142) | do               | Al Mushtaq Corporation                |
| Vaste Collection / Removal<br>System                      | 14,678,604  | 11,961,962       | 2,716,642   | 1,400,000   | (1,316,642) | do               | Al Mushtaq Corporation                |
| Blow Room Parts                                           | 10,916,147  | 8,597,093        | 2,319,054   | 1,794,872   | (524,182)   | do               | Buy Sell Company                      |
| Ring Frames                                               | 35,703,799  | 33,928,880       | 1,774,919   | 8,960,000   | 7,185,081   | do               | Three Stars Hosiery Mills (Pvt) Ltd.  |
| Electric Panels & Electric Items                          | 5,566,000   | 4,757,454        | 808,546     | 315,701     | (492,845)   | do               | Al Mushtaq Corporation                |
| Draw Frame                                                | 4,962,200   | 4,161,272        | 800,928     | 834,299     | 33,371      | do               | Al Mushtaq Corporation                |
| Complete Drawing Sb-2 Rieter                              | 3,916,537   | 3,274,210        | 642,327     | 650,000     | 7,673       | do               | Ideal Trading Corporation             |
| Drawing Finisher                                          | 4,737,745   | 4,204,946        | 532,799     | 2,051,282   | 1,518,483   | do               | KM Textile Industries                 |
| Ring Frame                                                | 3,282,534   | 2,771,330        | 511,204     | 550,000     | 38,796      | do               | Al Mushtaq Corporation                |
|                                                           | 372,320,979 | 316,563,249      | 55,757,730  | 76,056,154  | 20,298,424  |                  |                                       |
| 'ehicles                                                  |             |                  |             |             |             |                  |                                       |
| oyota Land Cruiser                                        | 7,570,681   | 4,721,682        | 2,848,999   | 9,000,000   | 6,151,001   | do               | Mr. Awais Kamal                       |
| londa Civic                                               | 2,353,000   | 1,710,474        | 642,526     | 853,086     | 210,560     | do               | Mr. Khursheed Ahmad                   |
| ōyota Yaris                                               | 2,958,000   | 291,692          | 2,666,308   | 2,666,308   | -           | Company policy   | Abdul Sattar Butt                     |
| oyota Corolla                                             | 2,787,000   | 1,621,662        | 1,165,338   | 1,165,338   | -           | do               | Mr. Saqib Fazal                       |
| Suzuki Cultus                                             | 1,975,000   | 970,120          | 1,004,880   | 1,023,840   | 18,960      | do               | Muhammad Shoaib                       |
| łonda Civic                                               | 3,144,504   | 2,279,834        | 864,670     | 864,670     | -           | do               | Mr. Talal Ahmad                       |
| arious assets having                                      | 20,788,185  | 11,595,464       | 9,192,721   | 15,573,242  | 6,380,521   |                  |                                       |
| let book value upto                                       |             |                  |             |             |             |                  |                                       |
| Rs.500,000 each                                           | 53,994,797  | 48,595,828       | 5,398,969   | 14,613,439  | 9,214,470   | Negotiation      | Various parties                       |
| une 30, 2023                                              | 447,103,961 | 376,754,541      | 70,349,420  | 106,242,835 | 35,893,415  |                  |                                       |
| June 30, 2022                                             | 367,081,894 | 276,895,987      | 90,185,907  | 101,536,468 | 11,350,561  |                  |                                       |

|     |                                      |       | 2023         | 2022         |
|-----|--------------------------------------|-------|--------------|--------------|
|     |                                      | Note  | Rupees       | Rupees       |
| 5.2 | Right-of-use assets                  |       |              |              |
|     | Balance at beginning of the year     |       | 66,125,459   | -            |
| -   | Additions during the year            |       | -            | 82,656,824   |
|     | Depreciation charged during the year | 5.2.1 | (16,531,364) | (16,531,365) |
|     | Balance at end of the year           |       | 49,594,095   | 66,125,459   |

5.2.1 This relates to offices obtained on rent in Tricon Corporate Centre situated at 73-E Main Jail Road, Gulberg-II, Lahore. Lease term is for 5 years. Depreciation expense amounting to Rs.16.531 million (2022: Rs.16.531 million) has been charged to administrative expenses.

|        |                                                                          | Note  | 2023<br>Rupees | 2022<br>Rupees |
|--------|--------------------------------------------------------------------------|-------|----------------|----------------|
| 5.3    | Capital work-in-progress                                                 |       |                |                |
|        | Civil works and buildings                                                |       | 1,117,697,511  | 1,126,629,471  |
|        | Plant and machinery including<br>in transit amounting Rs. 31.990 million | 5.3.1 | 1,861,270,707  | 2,326,866,270  |
| •••••  | Electric installation                                                    |       | 86,196,249     | 21,376,195     |
| •••••  | Mills equipment                                                          |       | 54,000,153     | 25,350,193     |
| •••••• | Furniture and fixture                                                    |       | 6,958,131      | -              |
|        |                                                                          |       | 3,126,122,751  | 3,500,222,129  |

5.3.1 Additions to capital work-in-progress include borrowing cost capitalized aggregating Rs.115.099 million (2022: Rs.16.389 million) at the borrowing rate of 2.85% to 23.08% (2022:1.75% to 10.88%) per annum.

#### 5.3.2 Movement in the capital work-in-progress

|        | Capital work-in-progress  | July 1, 2022  | Additions during the year | Transferred to operating fixed assets       | June 30, 2023 |
|--------|---------------------------|---------------|---------------------------|---------------------------------------------|---------------|
|        | Particulars               |               | Rupe                      | ees                                         |               |
|        | Civil works and buildings | 1,126,629,471 | 722,287,395               | (731,219,355)                               | 1,117,697,511 |
| •••••• | Plant and machinery       | 2,326,866,270 | 4,472,044,299             | (4,937,639,862)                             | 1,861,270,707 |
| •••••  | Electric installation     | 21,376,195    | 64,820,054                | -                                           | 86,196,249    |
|        | Mills equipment           | 25,350,193    | 32,090,144                | (3,440,184)                                 | 54,000,153    |
| •••••• | Furniture and fixture     | -             | 7,683,431                 | (725,300)                                   | 6,958,131     |
| •••••• |                           | 3,500,222,129 | 5,298,925,323             | (5,673,024,701)                             | 3,126,122,751 |
|        |                           |               |                           |                                             |               |
|        |                           | July 1, 2021  | Additions during the year | Transferred to<br>operating fixed<br>assets | June 30, 2022 |
|        |                           |               | Rupe                      | ees                                         |               |
|        | Civil works and buildings | 296,416,131   | 1,219,164,630             | (388,951,290)                               | 1,126,629,471 |
| •••••• | Plant and machinery       | 978,153,620   | 4,726,794,995             | (3,378,082,345)                             | 2,326,866,270 |
| •••••  | Electric installation     | 3,032,075     | 53,431,079                | (35,086,959)                                | 21,376,195    |
|        | Mills equipment           | 4,155,000     | 46,623,003                | (25,427,810)                                | 25,350,193    |
|        |                           | 1,281,756,826 | 6,046,013,707             | (3,827,548,404)                             | 3,500,222,129 |
|        |                           |               |                           |                                             |               |

FOR THE YEAR ENDED 30 JUNE 2023

|     |                                                    | 2023<br>Rupees | 2022<br>Rupees |
|-----|----------------------------------------------------|----------------|----------------|
| 5.4 | Depreciation charge has been allocated as follows: |                |                |
|     | Cost of goods manufactured                         | 1,760,706,832  | 1,425,300,135  |
|     | Distribution cost                                  | 983,737        | 400,939        |
|     | Administrative expenses                            | 52,837,041     | 49,470,047     |
|     |                                                    | 1,814,527,610  | 1,475,171,121  |

#### 6. INVESTMENT PROPERTY

6.1 This represents free-hold land situated at Raiwind Road, Lahore having an area of 5,000 square yards.

- 6.1.1 Fair value of the investment property was carried out on June 30, 2023. As per the valuation report the fair value of the investment property as at June 30, 2023 was Rs.286 million (2022: Rs.75 million).
- 6.1.2 There is no rental income derived from investment property as at June 30, 2023 and June 30, 2022

|          |                                    | 2023<br>Rupees | 2022<br>Rupees |
|----------|------------------------------------|----------------|----------------|
| 7.       | INTANGIBLE ASSETS                  |                |                |
|          | These represent computer software. |                |                |
|          | Net carrying value as at July 1,   |                |                |
|          | Opening net book value             | 8,333          | 108,333        |
|          | Amortization for the year          | (8,333)        | (100,000)      |
|          | Net book value as at,              |                | 8,333          |
|          | Gross carrying value as at,        |                |                |
|          | Cost                               | 24,992,360     | 24,992,360     |
|          | Accumulated amortization           | (24,992,360)   | (24,984,027)   |
|          | Net book value                     | -              | 8,333          |
| <u>.</u> | Amortization rate (% per annum)    | 20             | 20             |

7.1 This represents fully amortised computer software that is still in use of the Company at the reporting date.

7.2 Amortisation expense on computer software for the year has been charged to other operating expenses.

|    |                                | Note | 2023<br>Rupees | 2022<br>Rupees |
|----|--------------------------------|------|----------------|----------------|
| 8. | LONG TERM INVESTMENTS          |      |                |                |
|    | Subsidiary Companies - at cost | 8.1  | 11,327,423,070 | 9,672,423,070  |
|    | Associated Companies - at cost | 8.2  | 475,976,276    | 475,976,276    |
|    | Others - equity instruments    | 8.3  | 2,626,899,683  | 3,355,855,120  |
|    |                                |      | 14,430,299,029 | 13,504,254,466 |

|          |                                                                                      | Note  | 2023<br>Rupees | 2022<br>Rupees |
|----------|--------------------------------------------------------------------------------------|-------|----------------|----------------|
| 8.1      | Subsidiary Company - unquoted                                                        |       |                |                |
|          | Sapphire Wind Power<br>Company Limited (SWPCL)                                       |       |                |                |
|          | 228,228,737 ordinary shares of Rs.10 each<br>Equity held : 70%                       | 8.1.1 | 2,282,287,370  | 2,282,287,370  |
|          | Sapphire Retail Limited                                                              |       |                |                |
|          | 200,000,000 ordinary shares of Rs.10 each<br>Equity held : 100%                      |       | 2,000,000,000  | 2,000,000,000  |
|          | Tricon Boston Consulting<br>Corporation (Pvt.) Limited (TBCL)                        |       |                |                |
| <u>.</u> | 475,051,500 ordinary shares of Rs.10 each<br>Equity held : 57.125%                   | 8.1.1 | 5,224,375,700  | 5,224,375,700  |
|          | Sapphire International ApS                                                           |       |                |                |
| <u>.</u> | 673,780 ordinary shares of DKK 1 each<br>Equity held : 100%                          | 8.1.2 | 15,760,000     | 15,760,000     |
|          | Sapphire Real Estate (Private) Limited                                               |       |                |                |
|          | 117,500,000 (2022:15,000,000)<br>ordinary shares of Rs.10 each<br>Equity held : 100% |       | 1,175,000,000  | 150,000,000    |
|          | Sapphire Chemicals (Private) Limited                                                 |       |                |                |
|          | 60,000,000 ordinary shares of Rs.10 each<br>Equity held : 100%                       |       | 600,000,000    | -              |
|          | Sapphire Green Energy (Private) Limited                                              |       |                |                |
|          | 3,000,000 ordinary shares of Rs.10 each<br>Equity held : 100%                        |       | 30,000,000     | -              |
|          |                                                                                      |       | 11,327,423,070 | 9,672,423,070  |

- 8.1.1 The shares of SWPCL and TBCL held by the company are under pledge as a security for debt finance arrangment for the wind energy project of SWPCL and TBCL, respectively.
- **8.1.2** Sapphire International ApS is a wholly owned Subsidiary Company incorporated as a limited liability company in Denmark and is formed to strengthen exports of the Holding Company and is engaged in selling textile products.

|     | THE YEAR ENDED 30 JUNE 2023                                                                                      | Note          | 2023<br>Rupees     | 2022<br>Rupees  |
|-----|------------------------------------------------------------------------------------------------------------------|---------------|--------------------|-----------------|
| 8.2 | Associated Companies - Quoted<br>Reliance Cotton Spinning Mills Limited<br>313,295 ordinary shares of Rs.10 each |               |                    |                 |
|     | Equity held: 3.04%                                                                                               |               | 8,461,851          | 8,461,851       |
|     | Associated Companies - unquoted                                                                                  |               |                    |                 |
|     | Sapphire Power Generation Limited<br>4,234,500 ordinary shares of Rs.10 each<br>Equity held: 26.43%              |               | 113,705,500        | 113,705,500     |
|     | Sapphire Electric Company Limited<br>6,000,000 ordinary shares of Rs.10 each<br>Equity held: 1.42%               |               | 60,000,000         | 60,000,000      |
|     | Sapphire Holding Limited<br>10,000 ordinary shares of Rs.10 each<br>Equity held: 0.05%                           |               | 100,000            | 100,000         |
|     | Sapphire Dairies (Private) Limited<br>23,500,000 ordinary shares of Rs.10 each<br>Equity held: 12.95%            |               | 235,000,000        | 235,000,000     |
|     | Foreign Company - Creadore A/S Denmark<br>3,675 ordinary shares of DKK 1,000<br>Equity held: 49.00%              |               | 58,708,925         | 58,708,925      |
|     |                                                                                                                  |               | 475,976,276        | 475,976,276     |
| 8.3 | Equity Instruments - at FVTOCI                                                                                   |               |                    |                 |
|     | Quoted                                                                                                           |               |                    |                 |
|     | MCB Bank Limited<br>4,120,740 (2022: 4,061,840) ordinary<br>shares of Rs.10 each - cost                          |               | 224,625,605        | 217,880,150     |
|     | Adjustment arising from<br>re-measurement to fair value                                                          |               | 247,075,502        | 281,644,933     |
|     | Habib Bank Limited                                                                                               |               | 471,701,107        | 499,525,083     |
|     | 29,423,714 (2022: 29,623,714) ordinary shares of Rs.10 each - cost                                               |               | 5,886,143,798      | 5,926,153,798   |
|     | Adjustment arising from re-measurement<br>to fair value                                                          |               | (3,731,445,222)    | (3,220,323,761) |
|     |                                                                                                                  |               | 2,154,698,576      | 2,705,830,037   |
|     | Unquoted<br>Jomo Technologies (Private) Limited<br>25,000,000 (2022: 25,000,000)                                 |               |                    | _               |
|     | ordinary shares of Rs.10 each                                                                                    | 0.0.1         | 150,000,000        | 150,000,000     |
|     | Less: provision for impairment                                                                                   | 8.3.1         | (150,000,000)<br>- | - 150,000,000   |
|     | TCC Management Services (Private) Limited<br>50,000 (2022: 50,000)<br>ordinany shares of Ps 10 each              |               | 500.000            |                 |
|     | ordinary shares of Rs.10 each                                                                                    |               | 500,000            | 500,000         |
|     |                                                                                                                  | 8.3.2 & 8.3.3 | 2,626,899,683      | 3,355,855,12    |

- 8.3.1 The management of the Company carried out a thorough review of financial statements and concluded that value of investment is no more recoverable. Based on its evaluation, decided to charge impairment against its investment.
- **8.3.2** The Company has pledged 3.951 million (2022: 3.332 million) shares of MCB Bank Limited, 23.979 million (2022: 27.177 million) shares of Habib Bank Limited with various financial institutions for arrangement of finance facilities.
- 8.3.3 The Company has pledged 0.111 million (2022: 0.111 million) shares of MCB Bank Limited and 0.645 million (2022: 0.645 million) shares of Habib Bank Limited with Standard Chartered Bank as security for issuance of standby letter of credit amounting to Nil in favour of a financial institution for Debt Service Reserve support for Tricon Boston Consulting Corporation (Private) Limited (2022: US \$ 0.291 million). These pledged shares released subsequent to the year-end

|          |                                                                    | Note  | 2023<br>Rupees | 2022<br>Rupees |
|----------|--------------------------------------------------------------------|-------|----------------|----------------|
| 9.       | LONG TERM LOANS AND ADVANCES                                       |       |                |                |
| <u>.</u> | Loan to employees                                                  | 9.1   | 43,292,703     | 60,750,119     |
|          | Advance for purchase of land                                       | 9.2   | 204,543,864    | 225,499,428    |
|          | Advance for vehicles                                               |       |                | 6,449,000      |
|          |                                                                    |       | 247,836,567    | 292,698,547    |
| 9.1      | Loan to employees - unsecured (considered good)                    |       |                |                |
|          | Loans to employees                                                 | 9.1.1 | 88,549,021     | 84,224,012     |
|          | Less: recoverable within one year and grouped under current assets |       | 45,256,318     | 23,473,893     |
|          |                                                                    |       | 43,292,703     | 60,750,119     |

9.1.1 These represent interest free loans provided to executives and permanent employees for various purposes in accordance with the terms of employment. These include loans which are secured against retirement benefits payable to the executives / employees on resignation / retirement. These are recoverable in equal monthly instalments. The present value adjustment in accordance with the requirements of IFRS 9 'Financial Instruments' arising in respect of long term loans is not considered material and hence not recognized.

9.2 This represents the advance paid for purchase of land for construction and expansion of existing factory at Sheikhupura.

|          |                                       | Note | 2023<br>Rupees | 2022<br>Rupees |
|----------|---------------------------------------|------|----------------|----------------|
| 10.      | LONG TERM DEPOSITS                    |      |                |                |
|          | Security deposits held with:          |      |                |                |
| <u>.</u> | Water and Power Development Authority |      | 85,830,588     | 85,830,588     |
| <u>.</u> | Sui Northern Gas Pipelines Limited    |      | 1,373,600      | 1,344,000      |
|          | Others                                | 10.1 | 3,756,504      | 756,504        |
| <u>.</u> |                                       |      | 90,960,692     | 87,931,092     |

10.1 It includes an amount of Rs.36,000 (2022: Rs.36,000) deposit with Yousuf Agencies (Private) Limited - a related party.

FOR THE YEAR ENDED 30 JUNE 2023

|       |                                          | Note | 2023<br>Rupees | 2022<br>Rupees |
|-------|------------------------------------------|------|----------------|----------------|
| 11.   | STORES, SPARES AND LOOSE TOOLS           |      |                |                |
|       | Stores                                   |      | 297,025,929    | 296,242,458    |
|       | Spare parts                              |      | 252,732,437    | 191,064,666    |
| ••••• | Loose tools                              |      | 606,773        | 195,585        |
|       | Items in transit                         |      | 100,663,152    | 59,272,295     |
|       |                                          |      | 651,028,291    | 546,775,004    |
|       | Less: Provision for slow moving items    | 11.1 | 44,601,999     | 39,283,153     |
|       |                                          |      | 606,426,292    | 507,491,851    |
| 11.1  | Provision for slow moving items          |      |                |                |
|       | Balance at beginning of the year         |      | 39,283,153     | 68,286,041     |
|       | Provision made during the year           |      | 5,318,846      | -              |
| ••••• | Less: provision reversed during the year |      | -              | 29,002,888     |
|       | Balance at end of the year               |      | 44,601,999     | 39,283,153     |
| 12.   | STOCK IN TRADE                           |      |                |                |
|       | Raw materials:                           |      |                |                |
|       | - at mills                               |      | 14,689,903,498 | 15,944,366,166 |
| ••••• | - in transit                             |      | 1,674,171,675  | 1,193,299,304  |
|       |                                          |      | 16,364,075,173 | 17,137,665,470 |
|       | Work-in-process                          |      | 1,332,041,251  | 1,253,998,582  |
| ••••• | Finished goods - at mills                |      | 5,250,072,568  | 4,700,837,444  |
|       | Waste                                    |      | 87,647,145     | 52,627,181     |
|       |                                          |      | 23,033,836,137 | 23,145,128,677 |

12.1 Stock in trade include items costing Rs.10,747.314 million (2022: Rs.6,477.690 million) stated at their net realizable value aggregated Rs.9,369.665 million (2022: Rs.6,028.706 million). The amount charged to cost of sales in respect of stocks written down to their net realizable value was Rs.1,377.649 million (2022: Rs.448.984 million).

|                                          |                                                                                                 | 2023                                                                                                                                                                                                                     | 2022                                                                                                                                                                                                                                                                                                                                |
|------------------------------------------|-------------------------------------------------------------------------------------------------|--------------------------------------------------------------------------------------------------------------------------------------------------------------------------------------------------------------------------|-------------------------------------------------------------------------------------------------------------------------------------------------------------------------------------------------------------------------------------------------------------------------------------------------------------------------------------|
|                                          | Note                                                                                            | Rupees                                                                                                                                                                                                                   | Rupees                                                                                                                                                                                                                                                                                                                              |
| TRADE DEBTS                              |                                                                                                 |                                                                                                                                                                                                                          |                                                                                                                                                                                                                                                                                                                                     |
| Considered good                          |                                                                                                 |                                                                                                                                                                                                                          |                                                                                                                                                                                                                                                                                                                                     |
| Local debts                              | 13.1 & 13.2                                                                                     | 5,512,304,414                                                                                                                                                                                                            | 4,864,250,391                                                                                                                                                                                                                                                                                                                       |
| Waste                                    |                                                                                                 | 46,145,020                                                                                                                                                                                                               | 39,963,209                                                                                                                                                                                                                                                                                                                          |
| Others                                   |                                                                                                 | 15,764,378                                                                                                                                                                                                               | 18,802,234                                                                                                                                                                                                                                                                                                                          |
|                                          |                                                                                                 | 5,574,213,812                                                                                                                                                                                                            | 4,923,015,834                                                                                                                                                                                                                                                                                                                       |
| Considered good - secured                |                                                                                                 |                                                                                                                                                                                                                          |                                                                                                                                                                                                                                                                                                                                     |
| Foreign debts                            | 13.5                                                                                            | 1,083,724,158                                                                                                                                                                                                            | 775,496,299                                                                                                                                                                                                                                                                                                                         |
|                                          |                                                                                                 | 6,657,937,970                                                                                                                                                                                                            | 5,698,512,133                                                                                                                                                                                                                                                                                                                       |
| Less: provision for expected credit loss | 13.6                                                                                            | 44,329,846                                                                                                                                                                                                               | 42,349,160                                                                                                                                                                                                                                                                                                                          |
|                                          |                                                                                                 | 6,613,608,124                                                                                                                                                                                                            | 5,656,162,973                                                                                                                                                                                                                                                                                                                       |
|                                          | Considered good<br>Local debts<br>Waste<br>Others<br>Considered good - secured<br>Foreign debts | Considered good       13.1 & 13.2         Local debts       13.1 & 13.2         Waste       0         Others       1         Considered good - secured       1         Foreign debts       1         13.1 & 13.2       1 | NoteRupeesTRADE DEBTSImage: Considered good<br>Local debts13.1 & 13.2Considered good<br>Local debts13.1 & 13.2Others15,512,304,414Waste46,145,020Others15,764,378State5,574,213,812Considered good - secured<br>Foreign debts13.5Foreign debts13.51,083,724,158Ge,657,937,970Less: provision for expected credit loss13.644,329,846 |

13.1 Local debts includes an amount of Rs.1,954.671 million (2022: Rs.1,371.646 million) receivable against indirect export sales.

|      |                                                               | 2023          | 2022          |
|------|---------------------------------------------------------------|---------------|---------------|
|      | Note                                                          | Rupees        | Rupees        |
| 13.2 | These include the following amounts due from related parties: |               |               |
|      | Diamond Fabrics Limited                                       | 55,006,728    | 204,655,350   |
|      | Sapphire Fibres Limited                                       | -             | 182,754       |
|      | Reliance Cotton Spinning Mills Limited                        | -             | 349,030       |
|      | Sapphire Finishing Mills Limited                              | 289,937,182   | 648,462,014   |
|      | Sapphire Retail Limited                                       | 45,737,369    | 73,237,518    |
|      | Designtex (SMC) Private Limited                               | 1,390,325,441 | 958,485,879   |
|      |                                                               | 1,781,006,720 | 1,885,372,545 |

**13.3** The aging of trade debts receivable from related parties as at reporting date is as follows:

|      | Total amount receivable | Neither past due nor impaired | Past due but not impaired |            |            |             |
|------|-------------------------|-------------------------------|---------------------------|------------|------------|-------------|
|      |                         |                               | 0-30 days<br>Rupees       | 31-60 days | 61-90 days | 91-180 days |
| 2023 | 1,781,006,720           | 1,781,006,720                 | -                         | -          | -          | -           |
| 2022 | 1,885,372,545           | 1,421,687,374                 | 251,815,867               | 10,822,650 | 8,839,200  | 192,207,454 |

**13.4** The aggregate maximum outstanding balance due from the related parties at the end of any month during the year was Rs.2,928.754 million (2022: Rs.1,885.373 million).

**<sup>13.5</sup>** Foreign debts includes an amount of Rs.121.093 million (2022: Rs.36.118 million) from Sapphire International Aps, (a related party), against export sales.

|      |                                                 | Note | 2023<br>Rupees | 2022<br>Rupees |
|------|-------------------------------------------------|------|----------------|----------------|
| 13.6 | Provision for expected credit loss              |      |                |                |
|      | Balance at the beginning of the year            |      | 42,349,160     | 37,098,930     |
|      | Charged during the year                         |      | 1,980,686      | 5,250,230      |
|      | Balance at the end of the year                  |      | 44,329,846     | 42,349,160     |
| 14.  | LOANS AND ADVANCES                              |      |                |                |
|      | Unsecured - Considered good                     |      |                |                |
|      | Current portion of long term loans to employees | 9.1  | 45,256,318     | 23,473,893     |
|      | Advances to suppliers                           |      | 85,086,661     | 105,054,045    |
|      | Short term loans to employees                   |      | 8,414,719      | 6,792,224      |
|      |                                                 |      | 138,757,698    | 135,320,162    |
| 15.  | TRADE DEPOSITS AND SHORT TERM PREPAYMENTS       |      |                |                |
|      | Security deposits                               |      | 18,014,999     | 31,325,000     |
|      | Prepayments                                     |      | -              | 5,553,751      |
|      |                                                 |      | 18,014,999     | 36,878,751     |

FOR THE YEAR ENDED 30 JUNE 2023

|       |                                                                                       | Note | 2023<br>Rupees | 2022<br>Rupees |
|-------|---------------------------------------------------------------------------------------|------|----------------|----------------|
| 16.   | OTHER RECEIVABLES                                                                     |      |                |                |
|       | Claims receivable                                                                     |      | -              | 3,775,750      |
| ••••• | Margin deposits                                                                       |      | 7,168,259      | 7,168,259      |
| ••••• | Deposits with High Court                                                              |      | 19,430,291     | 19,430,291     |
| ••••• | Export rebate receivable                                                              |      | 66,487,737     | 38,157,830     |
| ••••• | Receivable against sale of fixed assets                                               |      | -              | 246,170        |
|       | Receivable from Triconboston Consulting<br>Corporation (Private) Limited (subsidiary) | 16.1 | 1,116,420,000  | 1,008,500,000  |
| ••••• | Receivable against shared expenses                                                    |      | -              | 28,746,662     |
| ••••• | Rent receivable                                                                       |      | 629,224        | 515,640        |
|       |                                                                                       |      | 1,210,135,511  | 1,106,540,602  |

16.1 It includes an amount of Rs.1,086.420 million (2022: Rs.978.500 million) receivable against technical services and Rs.30 million (2022: Rs.30 million) representing receivable balance transferred to the Company from the subsidiary's previous sponsor at the time of its acquisition. The maximum aggregate amount during the year was Rs.1,116.420 million (2022: Rs.1,008.500 million). The amount is expected to be received during the year June 30, 2024, therefore the present value adjustment in accordance with the requirements of IFRS 9 'Financial Instruments' is not considered material and hence not recognized.

|     |                        | Note | 2023<br>Rupees | 2022<br>Rupees |
|-----|------------------------|------|----------------|----------------|
| 17. | SHORT TERM INVESTMENTS |      |                |                |
|     | Equity instruments     | 17.1 | 1,364,735,401  | 2,988,280,554  |

### 17.1 Equity Instruments - at FVTOCI (Investment in quoted securities)

| · · ·                         |                 |                                         |                      |               |               |               |
|-------------------------------|-----------------|-----------------------------------------|----------------------|---------------|---------------|---------------|
| 2023<br>No. of sl<br>certific |                 | Name of the investee company            | Market value<br>2023 | 2022          | Cost<br>2023  | 2022          |
|                               |                 |                                         |                      | Rup           | e e s         |               |
| 26,985,346                    | 26,985,346      | Bank AL-Habib Limited                   | 1,166,306,654        | 1,566,769,189 | 1,105,332,382 | 1,105,332,382 |
| 65,321                        | 4,574,007       | Engro Corporation (Pakistan) Limited    | 16,976,275           | 1,175,931,460 | 18,468,972    | 1,293,345,025 |
| -                             | 597,500         | Engro Fertilizer Limited                | -                    | 52,962,400    | -             | 38,557,257    |
| 197,000                       | 197,000         | Oil and Gas Development Company Limited | 15,366,000           | 15,497,990    | 20,490,173    | 20,490,173    |
| 288,000                       | 288,000         | Fauji Fertilizer Company Limited        | 28,350,720           | 31,743,360    | 31,509,886    | 31,509,886    |
| 1,124,332                     | 1,022,120       | Meezan Bank Limited                     | 97,108,555           | 115,479,118   | 70,864,861    | 70,864,861    |
| 58,500                        | 58,500          | Lucky Cement Limited                    | 30,542,265           | 26,853,840    | 41,274,019    | 41,274,019    |
| 85,800                        | 26,900          | United Bank Limited                     | 10,084,932           | 3,043,197     | 10,829,113    | 4,093,970     |
|                               |                 |                                         |                      |               | 1,298,769,406 | 2,605,467,573 |
| 972,295                       | 972,295         | Gulshan Spinning Mills Limited          | -                    | -             | 17,441,370    | 17,441,370    |
|                               |                 |                                         | 1,364,735,401        | 2,988,280,554 | 1,316,210,776 | 2,622,908,943 |
| Add: Adjustme                 | nt arising from | n re-measurement to fair value          |                      |               | 48,524,625    | 365,371,61    |
| Market value                  |                 |                                         |                      |               | 1,364,735,401 | 2,988,280,554 |

17.1.1 The Company has pledged Nil (2022: 0.837 million) shares of Engro Corporation (Pakistan) Limited, 15.880 million (2022: 6.880 million) shares of Bank AL-Habib Limited with various financial institutions for arrangement of finance facilities.

17.1.2 The Company has pledged 0.065 million (2022: 0.065 million) shares of Engro Corporation Limited and 0.253 million (2022: 0.253 million) shares of Bank AL-Habib Limited with Standard Chartered Bank as security for issuance of standby letter of credit amounting to Nil in favour of a financial institution for Debt Service Reserve support for Tricon Boston Consulting Corporation (Private) Limited (2022: US \$ 0.291 million). These pledged shares released subsequent to the year-end

|        |                                                    | Note   | 2023<br>Rupees  | 2022<br>Rupees  |
|--------|----------------------------------------------------|--------|-----------------|-----------------|
| 18.    | TAX REFUNDS DUE FROM GOVERNMENT                    |        |                 |                 |
| 10.    |                                                    |        |                 |                 |
| •••••  | Income tax - net                                   | 18.1   | 379,850,364     | 551,861,507     |
| •••••  | Sales tax receivable                               |        | 4,068,043,564   | 3,086,926,211   |
|        | Less: provision against doubtful sales tax refunds | 18.2   | 577,228,043     | 508,576,045     |
|        |                                                    |        | 3,490,815,521   | 2,578,350,166   |
|        |                                                    |        | 3,870,665,885   | 3,130,211,673   |
| 18.1   | Income tax - net                                   |        |                 |                 |
|        | Advance income tax / refundable                    |        | 1,788,767,223   | 2,002,294,003   |
|        | Provision for taxation                             | 18.1.1 | (1,408,916,859) | (1,450,432,496) |
|        |                                                    |        | 379,850,364     | 551,861,507     |
| 18.1.1 | Provision for taxation                             |        |                 |                 |
|        | Balance at the beginning of the year               |        | 1,450,432,496   | 496,841,931     |
| •••••  | Provision for the year                             |        | 1,410,160,179   | 1,442,103,829   |
|        |                                                    |        | 2,860,592,675   | 1,938,945,760   |
|        | Less: Advance tax adjusted during the              |        |                 | ······          |
|        | year against completed assessments                 |        | (1,451,675,816) | (488,513,264)   |
|        |                                                    |        | 1,408,916,859   | 1,450,432,496   |
| 18.2   | Provision against doubtful sales tax refunds       |        |                 |                 |
|        | Balance at beginning of the year                   |        | 508,576,045     | 372,570,600     |
|        | Add: provision for the year                        |        | 68,651,998      | 136,005,445     |
|        | Balance at end of the year                         |        | 577,228,043     | 508,576,045     |
| 19.    | CASH AND BANK BALANCES                             |        |                 |                 |
|        | Cash-in-hand                                       |        | 702,580         | 1,835,402       |
|        | Balances with banks on:                            |        |                 |                 |
|        | current accounts                                   |        |                 |                 |
|        | - local currency                                   | 40 ·   | 35,578,234      | 37,104,873      |
|        | - foreign currency                                 | 19.1   | 374,402,561     | 57,850,390      |
|        |                                                    | - ^ -  | 409,980,795     | 94,955,263      |
|        | saving accounts                                    | 19.2   | 2,404,710       | 1,839,380       |
|        |                                                    |        | 413,088,085     | 98,630,045      |

**19.1** These include foreign currency accounts amounting to US.\$ 1,292,060 (2022: US.\$ 269,886) and EURO 16,017 (2022: EURO 11,098).

**19.2** Effective rates of profit on saving account, during the year, ranged at 12.74% to 20.16% (2022: 5.50% to 12.25%) per annum.

#### 20. ISSUED, SUBSCRIBED AND PAID-UP CAPITAL

| 2023       | 2022       |                                        | 2023        | 2022        |
|------------|------------|----------------------------------------|-------------|-------------|
| Num        | bers       |                                        | Rup         | ees         |
|            |            | Ordinary shares of Rs.10               |             |             |
| 7,813,391  | 7,813,391  | each fully paid in cash                | 78,133,910  | 78,133,910  |
|            |            | Ordinary shares of Rs.10               |             |             |
| 13,876,400 | 13,876,400 | each issued as fully paid bonus shares | 138,764,000 | 138,764,000 |
| 21,689,791 | 21,689,791 |                                        | 216,897,910 | 216,897,910 |

20.1 The Company has only one class of shares which carry no right to fixed income.

20.2 Voting rights, board selection, right of first refusal and block voting are in proportion to their shareholding.

20.3 As at the reporting date 6,722,155 (2022: 6,722,155) shares of the Company are held by associated companies.

|      |                                                | Note   | 2023<br>Rupees  | 2022<br>Rupees  |
|------|------------------------------------------------|--------|-----------------|-----------------|
| 21.  | RESERVES                                       |        |                 |                 |
|      | Capital reserves                               | 21.1   | (2,720,607,629) | (1,708,069,751) |
|      | Revenue reserves                               | 21.2   | 30,742,164,103  | 27,600,844,674  |
|      |                                                |        | 28,021,556,474  | 25,892,774,923  |
| 21.1 | Composition of capital reserves is as follows: |        |                 |                 |
|      | Share Premium                                  | 21.1.1 | 782,796,090     | 782,796,090     |
|      | Fixed Assets Replacement Reserve               | 21.1.2 | 65,000,000      | 65,000,000      |
|      | Fair value reserve of financial asset          |        |                 |                 |
|      | at fair value through OCI                      | 21.1.3 | (3,568,403,719) | (2,555,865,841) |
|      |                                                |        | (2,720,607,629) | (1,708,069,751) |

**21.1.1** This represents excess of consideration received on issue of ordinary shares over face value on ordinary shares issued. This reserve can only be utilised for purposes specified in section 81 of the Companies Act, 2017.

**21.1.2** This reserve represents funds set aside for the purchase of fixed assets in the future.

21.1.3 This represents unrealized loss on re-measurement of investments at fair value through OCI.

|      |                                                | Note   | 2023<br>Rupees | 2022<br>Rupees |
|------|------------------------------------------------|--------|----------------|----------------|
| 21.2 | Composition of revenue reserves is as follows: |        |                |                |
|      | General reserves                               | 21.2.1 | 1,330,000,000  | 1,330,000,000  |
|      | Unappropriated profits                         | 21.2.2 | 29,412,164,103 | 26,337,252,635 |
|      | Cash flow hedge reserve                        | 21.2.3 | -              | (66,407,961)   |
|      |                                                |        | 30,742,164,103 | 27,600,844,674 |

**21.2.1** This represents appropriation of profit in past years to meet future contingencies.

21.2.2 This represents the level of unrestricted funds available for general use and distribution among the shareholders.

|          |                                                                                              | Note    | 2023<br>Rupees  | 2022<br>Rupees             |
|----------|----------------------------------------------------------------------------------------------|---------|-----------------|----------------------------|
| 21.2.3   | Losses on cash flow hedge:                                                                   |         |                 |                            |
|          | Loss arising during the year<br>Less: reclassification for losses included in profit or loss |         | -<br>66,407,961 | (66,407,961)<br>18,518,642 |
| <u>.</u> |                                                                                              |         | 66,407,961      | (47,889,319)               |
| 22.      | LONG-TERM LOANS AND OTHER PAYABLES                                                           |         |                 |                            |
|          | Long term loans                                                                              | 22.1    | 19,760,581,758  | 17,208,026,894             |
|          | Gas infrastructure development cess payable                                                  | 22.2    | 981,695,536     | 950,772,005                |
|          |                                                                                              |         | 20,742,277,294  | 18,158,798,899             |
|          | Less: current portion grouped under current liabilities                                      |         |                 |                            |
| <b>.</b> | - long term loans                                                                            |         | (2,555,806,343) | (2,392,971,153)            |
|          | - gas infrastructure development cess payable                                                |         | (953,505,147)   | (704,921,200)              |
| <u>.</u> |                                                                                              |         | 17,232,965,804  | 15,060,906,546             |
| 22.1     | Long term loans - secured                                                                    |         |                 |                            |
|          | Loans from banking companies                                                                 |         |                 |                            |
|          | - Allied Bank Limited                                                                        | 22.1.1  | 4,563,200,451   | 3,927,425,975              |
|          | - Bank Alfalah Limited                                                                       |         |                 |                            |
| <b>.</b> | (a related party)                                                                            | 22.1.2  | 876,712,229     | 998,931,832                |
|          | - Bank AL - Habib Limited                                                                    | 22.1.3  | 2,376,630,566   | 2,023,738,339              |
|          | - The Bank of Punjab                                                                         | 22.1.4  | 1,058,434,940   | 367,448,833                |
| <b>.</b> | - Faysal Bank Limited                                                                        | 22.1.5  | 9,672,000       | 31,250,000                 |
| <u>.</u> | - Habib Bank Limited                                                                         | 22.1.6  | 5,686,665,520   | 6,491,977,992              |
|          | - MCB Bank Limited                                                                           | 22.1.7  | 831,626,032     | 797,109,901                |
|          | - Meezan Bank Limited                                                                        | 22.1.8  | 1,898,141,813   | 1,056,258,813              |
|          | - United Bank Limited                                                                        | 22.1.9  | 823,425,807     | 984,473,059                |
|          |                                                                                              |         | 18,124,509,358  | 16,678,614,744             |
|          | Loans from other institutions                                                                |         |                 |                            |
| <u>.</u> | Pakistan Kuwait Investment<br>Company (Private) Limited                                      | 22.1.10 | 1,473,402,400   | 366,742,150                |
|          | Pakistan China Investment<br>Company (Private) Limited                                       | 22.1.11 | 162,670,000     | 162,670,000                |
|          |                                                                                              |         | 1,636,072,400   | 529,412,150                |
|          |                                                                                              |         | 19,760,581,758  | 17,208,026,894             |

- 22.1.1 These loans carry mark-up ranging from 1.00% to 22.20% (2022: 1.00% to 11.57%) obtained in different tranches and are repayable in 32 quarterly instalments. These loans are secured against exclusive hypothecation charge of Rs.5,435 million (2022: Rs.5,185 million) over specific plant & machinery and pledge of shares of blue chip companies held by the Company having market value Rs.627 million (2022: Rs.783 million) as on reporting date.
- 22.1.2 These loans carry mark-up of 1.75% to 2.75% (2022: 1.75% to 2.75%) obtained in different tranches and are repayable in 32 quarterly instalments. These loans are secured against exclusive hypothecation charge of Rs.1,353 million (2022: Rs.1,353 million) over specific plant & machinery.

- 22.1.3 These loans carry mark-up ranging from 2.50% to 22.58% (2022: 2.50% to 15.02%) obtained in different tranches and are repayable in 32 quarterly instalments. These loans are secured against exclusive hypothecation charge of Rs.2,347 million (2022: Rs.2,347 million) over specific plant & machinery and pledge of shares of blue chip companies held by the Company having market value Rs.1,356 million (2022: Rs.1,829 million) as on reporting date.
- 22.1.4 These loans includes an interest free loan amounting to Rs.1,020 million measured at the present value of all future cash payments discounted using the prevailing market rate of interest. It is repayable in quarterly instalments over a period of 12 years including a 2 years grace period. These include another loan of Rs.653.129 million that carry mark-up of 16.54 % to 23.08% (2022: Nil) obtained in different tranches and are repayable in 10 years with a grace period of 2 years. These loans secured against exclusive mortgagee charge of amounting to Rs.521 million (2022: Rs 521 million) over lands and charge of Rs.1,855 million (2022: Rs 1,855 million) over plant and machinery owned by the Company.
- 22.1.5 These loans carry mark-up ranging from 2.50% to 6.50% (2022: 2.50% to 6.50%) obtained in different tranches and are repayable in 24 quarterly instalments. These loans are secured against exclusive hypothecation charge of Rs.228 million (2022: Rs.228 million) over specific plant & machinery.
- 22.1.6 These loans carry mark-up ranging from 0.60% to 23.03% (2022: 0.60% to 15.28%) obtained in different tranches and are repayable in quarterly instalments ranging from 26 to 32. These loans are secured against exclusive hypothecation charge of Rs.11,550 million (2022: Rs.10,650 million) over specific plant & machinery.
- 22.1.7 These loans carry mark-up ranging from 1.50% to 2.50% (2022: 1.50% to 2.50%) obtained in different tranches and are repayable in 32 quarterly instalments. These loans are secured against exclusive hypothecation charge of Rs.1,291 million (2022: Rs.2,582 million) over specific plant & machinery.
- 22.1.8 These loans carry mark-up ranging from 3.00% to 22.20% (2022: 3.00% to 3.50%) obtained in different tranches and are repayable in 32 to 40 quarterly instalments. These loans are secured against exclusive hypothecation charge of Rs.2,248 million (2022: Rs.1,734 million) over specific plant & machinery.
- 22.1.9 These loans carry mark-up at the rate of 2.50% (2022: 2.50%) obtained in different tranches and are repayable in 32 quarterly instalments. These loans are secured against exclusive hypothecation charge of Rs.1,463 million (2022: Rs.1,463 million) over specific plant & machinery.
- 22.1.10 These loans carry mark-up ranging from 5.00% to 23.09% (2022: 5.00%) obtained in different tranches and are repayable in 32 quarterly installments. These loans are secured against exclusive hypothecation charge of Rs.2,356 million (2022: Rs.1,176 million) over specific plant and machinery.
- 22.1.11 These loans carry mark-up at rate of 5.00% (2022: at the rate of 5.00%) obtained in different tranches and are repayable in 32 quarterly installments. These loans are secured against exclusive hypothecation charge of Rs.191 million (2022: Rs.191 million) over specific plant and machinery.

|          |                                                            | Note   | 2023<br>Rupees | 2022<br>Rupees |
|----------|------------------------------------------------------------|--------|----------------|----------------|
| 22.2     | Movement in Gas Infrastructure Development<br>Cess payable |        |                |                |
|          | Balance of provision for GIDC                              | 22.2.1 | 950,772,005    | 902,772,683    |
| <u>.</u> | Unwinding of interest                                      |        | 30,923,531     | 47,999,322     |
|          |                                                            |        | 981,695,536    | 950,772,005    |

22.2.1 The Honorable Supreme Court of Pakistan (SCP) vide its judgement dated August 13, 2020 decided the appeal against the Company and declared the GIDC Act, 2015 to be constitutional and recoverable from the gas consumer. A review petition was filed against the judgement which was also dismissed. However, partial relief was granted and recovery period was extended to 48 months from 24 months. SCP in its detailed judgement stated that the cess under GIDC Act, 2015 is applicable only to those consumers of natural gas who on account of their industrial or commercial dealings had passed on GIDC burden to their end customers.

The Company has filed a civil suit before the Honorable Sindh High Court (SHC) on the grounds that Company has not passed on the impact of GIDC to end customers. SHC has granted stay order in the said suit and has restrained SNGPL & SSGCL from taking any coercive action against the Company.

The Company has recorded a liability for GIDC at its present value, by discounting future estimated cash flows using risk free rate of return.

|        |                                                         |      | 2023         | 2022         |
|--------|---------------------------------------------------------|------|--------------|--------------|
|        |                                                         | Note | Rupees       | Rupees       |
| 23.    | LEASE LIABILITIES                                       |      |              |              |
|        | Lease liabilities                                       |      | 56,576,868   | 70,061,192   |
|        | Less: current portion grouped under current liabilities |      | 14,498,345   | 13,484,324   |
|        |                                                         |      | 42,078,523   | 56,576,868   |
| 23.1   | Movement of lease liabilities                           |      |              |              |
|        | Opening balance as at July 01,                          |      | 70,061,192   | -            |
|        | Addition during the year                                |      | -            | 78,122,818   |
| •••••  | Interest charge for the year                            |      | 4,651,696    | 5,540,389    |
| •••••• | Payment made during the year                            |      | (18,136,020) | (13,602,015) |
|        | Closing balance as at June 30,                          |      | 56,576,868   | 70,061,192   |

23.2 The lease commenced on July 15, 2021, the effective interest rate used as the discount factor (i.e. incremental borrowing rate) of 3 month KIBOR + 0.12% per annum at the time of inception of lease agreement. Lease payments and their present values are as follows:

|      |                                                |                  | 2023                   |            |                  | 202            | 22      |             |
|------|------------------------------------------------|------------------|------------------------|------------|------------------|----------------|---------|-------------|
|      | Particulars                                    | Upto one<br>year | From one to five years | Total      | Upto one<br>year | From of five y |         | Total       |
|      |                                                |                  |                        | Rup        | 0ees             |                |         |             |
|      | Minimum lease payments                         | 18,136,020       | 45,340,050             | 63,476,070 | 18,136,020       | 63,4           | 476,070 | 81,612,090  |
|      | Less: finance cost allocated                   |                  |                        |            |                  |                |         |             |
|      | to future periods                              | 3,637,675        | 3,261,527              | 6,899,202  | 4,651,696        | 6,8            | 399,202 | 11,550,898  |
|      | Present value of minimum                       |                  |                        |            |                  |                |         |             |
|      | lease payments                                 | 14,498,345       | 42,078,523             | 56,576,868 | 13,484,324       | 56,5           | 576,868 | 70,061,192  |
|      |                                                |                  |                        |            | 2023             |                |         | 2022        |
|      |                                                |                  |                        | Note       | Rupees           |                |         | lupees      |
| 24.  | DEFERRED INCOME - GO                           | VERNMENT         | GRANT                  |            |                  |                |         |             |
|      | Government grant SBP TE                        | RF scheme        |                        | 24.1       | 396,417          | ,220           | 4       | 87,802,190  |
|      | Less: current portion group                    | ed under curr    | ent liabilities        |            | 94,722           | ,103           | 1       | 11,204,596  |
|      |                                                |                  |                        |            | 301,695          | ,117           | 3       | 76,597,594  |
| 24.1 | Movement in account of E<br>- Government Grant | eferred Incon    | ne                     |            |                  |                |         |             |
|      | Opening balance                                |                  |                        |            | 487,802          | ,190           |         | -           |
|      | Amount recognized as grar                      | nt during the y  | ear                    |            |                  | -              | 6       | 29,406,057  |
|      | Amortisation of grant                          |                  |                        |            | (91,384,         | 970)           | (14     | 41,603,867) |
|      | Closing balance                                |                  |                        |            | 396,417          | ,220           | 4       | 87,802,190  |

24.1.1 As disclosed in Note 22 of the financial statements, the Company has obtained loan from various banks during the preceding year under Temporary Economic Refinance Facility (TERF) Scheme for retirement of import documents of plant and machinery under LC facility. These carry mark-up at the rates ranges from 1.5% to 1.75% (SBP rate+bank spread) per annum and repayable in 32 equal quarterly instalments with a grace period of 24 months. These loans are carried at amortized cost with effective rate of 3 months KIBOR plus spread at the time of initial recognition of grant. The difference between cash received and present value of cash outflow upon initial recognition has been recognized as deferred grant in accordance with IAS 20 and is being amortised over the term of the loan.

#### 25. STAFF RETIREMENT BENEFIT - Gratuity

The Company's obligation as per the latest actuarial valuation in respect of defined benefit gratuity plan is as follows:

|       |                                                                         |      | 2023          | 2022         |
|-------|-------------------------------------------------------------------------|------|---------------|--------------|
|       |                                                                         | Note | Rupees        | Rupees       |
| 25.1  | Amount recognized in the statement of financial position                |      |               |              |
|       | Net liability at the beginning of the year                              |      | 367,267,451   | 332,958,530  |
| ••••• | Charge to statement of profit or loss                                   |      | 196,507,934   | 145,388,533  |
| ••••• | Remeasurement recognized in                                             |      |               |              |
|       | statement of other comprehensive income                                 |      | 40,258,587    | (16,792,885) |
|       | Payments made during the year                                           |      | (133,240,108) | (94,286,727) |
|       | Net liability at the end of the year                                    |      | 470,793,864   | 367,267,451  |
| 25.2  | Movement in the present value of defined benefit obligation             |      |               |              |
|       | Balance at beginning of the year                                        |      | 367,267,451   | 332,958,530  |
| ••••• | Current service cost                                                    |      | 156,672,154   | 116,807,016  |
| ••••• | Interest cost                                                           |      | 39,835,780    | 28,581,517   |
| ••••• | Benefits paid                                                           |      | (133,240,108) | (94,286,727) |
|       | Remeasurements on obligation                                            |      | 40,258,587    | (16,792,885) |
|       | Balance at end of the year                                              |      | 470,793,864   | 367,267,451  |
| 25.3  | Expense recognized in statement of profit or loss                       |      |               |              |
|       | Current service cost                                                    |      | 156,672,154   | 116,807,016  |
| ••••• | Interest cost                                                           |      | 39,835,780    | 28,581,517   |
| ••••• |                                                                         |      | 196,507,934   | 145,388,533  |
| 25.4  | Remeasurements recognized in statement of other<br>comprehensive income |      |               |              |
|       | Experience adjustment                                                   |      | 38,876,436    | (14,773,338) |
|       | Actuarial loss / (gain)                                                 |      | 1,382,151     | (2,019,547)  |
| ••••• |                                                                         |      | 40,258,587    | (16,792,885) |
| 25.5  | Actuarial assumptions used                                              |      | 2023          | 2022         |
|       | Discount rate used for year-end obligation                              |      | 16.25%        | 13.25%       |
| ••••• | Expected rate of increase in future salaries                            |      | 15.25%        | 12.25%       |
|       | Mortality rates (for death in service)                                  |      | SLIC          | SLIC         |
|       |                                                                         |      | (2001-05)     | (2001-05)    |

#### 25.6 Sensitivity analysis for actuarial assumptions

The sensitivity of the defined benefit obligation to changes in principal assumptions is:

|                             | Change in<br>assump-<br>tions | Increase in<br>assumption<br>Rup | Decrease in<br>assumption<br>ees |
|-----------------------------|-------------------------------|----------------------------------|----------------------------------|
| Discount rate               | 1.00%                         | (430,470,865)                    | 514,905,374                      |
| Increase in future salaries | 1.00%                         | 514,893,988                      | (430,465,577)                    |

The sensitivity analysis are based on a change in an assumption while holding all other assumptions constants. In practice, this is unlikely to occur, and change in some of the assumptions may be correlated. When calculating the sensitivity of the defined benefit obligation to significant actuarial assumptions the same method (present value of defined benefit obligation calculated with the projected unit credit method at the end of reporting period) has been applied as when calculating the gratuity liability recognized within the statement of financial position.

The methods and types of assumptions used in preparing the sensitivity analysis did not change compared to the previous period.

- 25.7 Based on actuary's advice, the expected charge for the year ending June 30, 2024 amounts to Rs.258.635 million.
- 25.8 The weighted average duration of defined benefit obligation is 9 years.

#### 25.9 Historical information:

|                                                      | 2023         | 2022        | 2021         | 2020        | 2019        |
|------------------------------------------------------|--------------|-------------|--------------|-------------|-------------|
|                                                      |              |             | Rupees       |             |             |
| Present value of defined<br>benefit obligation       | 470,793,864  | 367,267,451 | 332,958,530  | 297,609,788 | 272,908,701 |
| Experience adjustment<br>on obligation/acturial loss | (40,258,587) | 16,792,885  | (26,354,752) | 5,412,524   | (8,535,640) |

|       |                                                                           | Note | 2023<br>Rupees | 2022<br>Rupees |
|-------|---------------------------------------------------------------------------|------|----------------|----------------|
| 26.   | TRADE AND OTHER PAYABLES                                                  |      |                |                |
|       | Creditors                                                                 | 26.1 | 2,059,090,344  | 2,283,663,102  |
| ••••• | Accrued liabilities                                                       |      | 2,329,773,010  | 2,462,806,460  |
| ••••• | Foreign bills payable against import                                      |      | 778,631,431    | -              |
| ••••• | Workers' profit participation fund                                        | 26.2 | 99,949,036     | 274,030,249    |
| ••••• | Workers' welfare fund                                                     |      | 705,887,455    | 609,941,887    |
| ••••• | Infrastructure Development Cess                                           |      | 919,385,644    | 581,641,429    |
| ••••• | Current portion of government grant                                       |      | -              | 4,532,617      |
| ••••• | Payable to provident fund                                                 |      | -              | 3,505,586      |
| ••••• | Tax deducted at source                                                    |      | 33,178         | 127,585        |
|       | Foreign exchange forward contracts -<br>designated as hedging instruments | 26.3 | -              | 62,632,054     |
|       | Others                                                                    |      | 1,300,000      | 246,765        |
|       |                                                                           |      | 6,894,050,098  | 6,283,127,734  |

FOR THE YEAR ENDED 30 JUNE 2023

|       |                                                                      | 2023<br>Rupees | 2022<br>Rupees |
|-------|----------------------------------------------------------------------|----------------|----------------|
| 26.1  | These balances include the following amounts due to related parties: |                |                |
|       | Reliance Cotton Spinning Mills Ltd.                                  | 476,130        | 7,233,905      |
| ••••• | Sapphire Fibres Limited                                              | 21,760,274     | 17,752,696     |
|       | Sapphire Finishing Mills Limited                                     | 3,206,777      | -              |
|       |                                                                      | 25,443,181     | 24,986,601     |
| 26.2  | Workers' profit participation fund                                   |                |                |
|       | Balance at beginning of the year                                     | 274,030,249    | 171,733,423    |
|       | Add: interest on funds utilized by the Company                       | 4,984,316      | 1,142,499      |
|       |                                                                      | 279,014,565    | 172,875,922    |
|       | Less: payments made during the year                                  | 279,014,565    | 172,875,922    |
|       |                                                                      | -              | -              |
|       | Add: allocation for the year                                         | 99,949,036     | 274,030,249    |
| ••••• | Balance at end of the year                                           | 99,949,036     | 274,030,249    |

26.3 Preceding year figure represent negative change in fair value of foreign exchange forward contracts, designated as cash flow hedges to hedge foreign currency trade debts and highly probable forecast sales in US dollars and euros.

#### 27. CONTRACT LIABILITIES

- 27.1 It includes advances received from Creadore A/S Denmark-related party amounting Rs.92.605 million (2022: Rs.64.444 million).
- 27.2 The balance of contract liability as at June 30, 2023, is expected to be recognized as revenue within one year.

|        |                                            | Note | 2023<br>Rupees | 2022<br>Rupees |
|--------|--------------------------------------------|------|----------------|----------------|
| 28.    | ACCRUED MARK-UP                            |      |                |                |
|        | Accrued mark-up on secured:                |      |                |                |
|        | - long term loans                          |      | 432,609,913    | 325,738,640    |
| •••••• | - short term borrowings                    |      | 768,450,749    | 331,485,309    |
|        |                                            |      | 1,201,060,662  | 657,223,949    |
| 29.    | SHORT TERM BORROWINGS                      |      |                |                |
|        | Running finance under mark-up arrangements | 29.1 | 6,845,409,407  | 7,745,949,555  |
| •••••• | Short term loans                           | 29.1 | 9,144,347,200  | 9,197,281,640  |
|        |                                            |      | 15,989,756,607 | 16,943,231,195 |

29.1 Short term finance facilities available from various commercial / Islamic banks under mark-up arrangements aggregate to Rs.30,740 million (2022: Rs.26,185 million). These finance facilities, during the year, carried mark-up at the rates ranged from 2.75% to 22.59% (2022: 2.25% to 15.31%) on both local and foreign currency loans per annum payable monthly / quarterly. The aggregate short term finance facilities are secured against hypothecation charge of Rs.48,855 million (2022: Rs.41,428 million) on stock in trade, book debts, export bills under collection and pledge of shares. These facilities are renewable on various expiry dates. Short term borrowing includes amounting Rs.1,052 million (2022: Rs.1,695 million) due to Bank Alfalah Limited (a related party).

Facilities available for opening letters of credit and guarantees aggregate to Rs.31,649 million (2022: Rs.25,705 million) out of which the amount remained unutilized at the year-end was Rs.19,404 million (2022: Rs.12,097 million). These facilities are secured against lien on shipping documents, hypothecation charge on current assets of the Company, cash margins and pledge of shares.

Abovementioned facilities are expiring on various dates upto June 30, 2024.

|       |                                          | 2023<br>Rupees | 2022<br>Rupees |
|-------|------------------------------------------|----------------|----------------|
| 30.   | CURRENT PORTION OF LONG-TERM LIABILITIES |                |                |
|       | Current portion of:                      |                |                |
|       | - long-term loans                        | 2,555,806,343  | 2,392,971,153  |
| ••••• | - Gas infrastructure development cess    | 953,505,147    | 704,921,200    |
| ••••• | - lease liabilities                      | 14,498,345     | 13,484,324     |
| ••••• | - deferred grant SBP TERF scheme         | 94,722,103     | 111,204,596    |
|       |                                          | 3,618,531,938  | 3,222,581,273  |

#### 31. CONTINGENCIES AND COMMITMENTS

#### 31.1 Contingencies

**31.1.1** There are no contingencies to be reported as at year ended June 30, 2023 and June 30, 2022.

#### 31.2 Commitments

- 31.2.1 Guarantees aggregating Rs.1,833.682 million (2022: Rs.1,283.100 million) have been issued by banks of the Company.
- **31.2.2** Post dated Cheques have been issued to Collector of Customs as an indemnity to adequately discharge the liabilities for taxes and duties leviable on imports. As at June 30, 2023 the value of these cheques amounted to Rs.7,252.893 million (2022: Rs.5,643.272 million).
- 31.2.3 A commercial bank has issued a guarantee amounting Rs.45 million in favour of excise and taxation department of Government of Sindh on behalf of Sapphire Wind Power Company Limited (subsidiary company) against charge of Rs.60 million on fixed assets of the Company.
- **31.2.4** A commercial bank has issued a guarantee amounting USD125,000 in favour of Directorate of Alternative Energy, Energy department Government of Sindh on behalf of Sapphire Green Energy (Pvt.) Limited (subsidiary company).
- 31.2.5 Refer to content of note 8.3.2, 8.3.3, 17.1.1 and 17.1.2 in relation to shares held as pledge / collateral.

|                                                                                                                 | 2023<br>Rupees | 2022<br>Rupees |
|-----------------------------------------------------------------------------------------------------------------|----------------|----------------|
| 31.2.6 Commitments in respect of:                                                                               |                |                |
| - letters of credit for capital expenditure                                                                     | 354,047,451    | 2,478,648,338  |
| <ul> <li>letters of credit for purchase of raw materials<br/>and stores, spare parts &amp; chemicals</li> </ul> | 3,316,729,423  | 662,738,192    |
| - capital expenditure other than letters of credit                                                              | 240,074,687    | 274,821,374    |
| - forward foreign currency contracts                                                                            | -              | 674,285,322    |

#### 32. NET TURNOVER

Revenue from contracts with respect to type of goods and services and geographical market is presented below:

|                             |       | Export         | Sales          | Local Sales    |                | Total          |                |
|-----------------------------|-------|----------------|----------------|----------------|----------------|----------------|----------------|
|                             | Note  | 2023           | 2022           | 2023           | 2022           | 2023           | 2022           |
|                             |       |                |                | R u p          | oees           |                |                |
| Yarn                        | 32.2  | 27,132,889,833 | 22,084,883,842 | 7,243,274,712  | 9,355,647,145  | 34,376,164,545 | 31,440,530,987 |
| Fabric                      | 32.3  | 25,941,394,876 | 20,169,324,632 | 2,197,562,351  | 1,728,262,233  | 28,138,957,227 | 21,897,586,865 |
| Home textile products       |       | 11,472,566,321 | 10,411,303,371 | 294,733,014    | 281,259,358    | 11,767,299,335 | 10,692,562,729 |
| Raw materials               |       | -              | -              | 382,822,955    | 223,053,192    | 382,822,955    | 223,053,192    |
| Waste                       |       | 438,360,140    | 248,471,309    | 903,906,115    | 707,506,410    | 1,342,266,255  | 955,977,719    |
| Processing income           |       | -              | -              | 2,831,500,643  | 1,126,592,045  | 2,831,500,643  | 1,126,592,045  |
|                             |       | 64,985,211,170 | 52,913,983,154 | 13,853,799,790 | 13,422,320,383 | 78,839,010,960 | 66,336,303,537 |
| Export rebate and duty drav | wback |                |                |                |                | 97,895,233     | 101,823,707    |
| Less: sales tax             |       |                |                |                |                | 6,099,636,710  | 5,064,743,466  |
|                             |       |                |                |                |                | 72,837,269,483 | 61,373,383,778 |

32.1 Revenue is recognised at point in time as per the terms and conditions of underlying contracts with customers.

|          |                       | 2023<br>Rupees | 2022<br>Rupees   |
|----------|-----------------------|----------------|------------------|
| 32.2     | Export sales - Yarn   |                |                  |
|          | Direct export         | 6,374,426,623  | 6,394,771,882    |
|          | In-direct export      | 20,758,463,210 | 15,690,111,960 3 |
| <u>.</u> |                       | 27,132,889,833 | 22,084,883,842   |
| 32.3     | Export sales - Fabric |                |                  |
|          | Direct export         | 18,589,629,566 | 14,423,930,712   |
|          | In-direct export      | 7,351,765,310  | 5,745,393,920    |
|          |                       | 25,941,394,876 | 20,169,324,632   |

**32.4** Exchange gain due to currency rate fluctuations relating to export sales amounting to Rs.83.908 million (2022: Exchange loss of Rs.282.896 million) has been net-off in export sales.

32.5 Contract liabilities represents short term advances received from customers against delivery of goods in future. The contract liabilities outstanding at June 30, 2022 amounting to Rs. 1,563.209 million have been recognized as revenue during the year (2022: Rs. 1,012.000 million).

|          |                                         | Note | 2023<br>Rupees  | 2022<br>Rupees  |
|----------|-----------------------------------------|------|-----------------|-----------------|
| 33.      | COST OF SALES                           |      |                 |                 |
|          | Finished goods at beginning of the year |      | 4,753,464,625   | 2,224,766,537   |
|          | Cost of goods manufactured              | 33.1 | 62,733,253,910  | 51,883,711,470  |
|          | Cost of raw materials sold              | 33.5 | 318,586,743     | 159,302,283     |
| <b>.</b> |                                         |      | 63,051,840,653  | 52,043,013,753  |
| <u>.</u> |                                         |      | 67,805,305,278  | 54,267,780,290  |
| <u>.</u> | Finished goods at end of the year       |      | (5,337,719,713) | (4,753,464,625) |
|          |                                         |      | 62,467,585,565  | 49,514,315,665  |

|        |                                          |      | 2023             | 2022             |
|--------|------------------------------------------|------|------------------|------------------|
|        |                                          | Note | Rupees           | Rupees           |
| 33.1   | Cost of goods manufactured               |      |                  |                  |
|        | Work-in-process at beginning of the year |      | 1,253,998,582    | 872,742,200      |
|        | Raw materials consumed                   | 33.2 | 46,766,951,698   | 38,425,056,600   |
| •••••  | Salaries, wages and benefits             | 33.3 | 5,112,728,880    | 4,555,783,333    |
| •••••  | Packing material consumed                |      | 813,257,347      | 806,656,177      |
| •••••  | Stores and spares consumed               |      | 1,583,397,038    | 1,777,003,277    |
| •••••  | Depreciation                             | 5.4  | 1,760,706,832    | 1,425,300,135    |
| •••••  | Fuel, power and water                    |      | 5,849,709,263    | 3,877,511,719    |
| •••••  | Repair and maintenance                   |      | 228,498,639      | 141,118,040      |
| •••••  | Insurance expenses                       |      | 112,016,533      | 83,924,737       |
| •••••  | Vehicle running expenses                 |      | 100,916,256      | 66,060,131       |
| •••••  | Travelling and conveyance                |      | 59,466,541       | 37,217,664       |
| •••••  | Printing and stationery                  |      | 2,791,582        | 3,641,876        |
| •••••  | Legal and professional charges           |      | 7,320,007        | 5,122,007        |
| •••••  | Fees and subscription                    |      | 45,271,923       | 53,386,496       |
| •••••  | Communication expenses                   |      | 14,757,657       | 11,140,378       |
| •••••  | Other manufacturing expenses             | 33.4 | 339,125,506      | 971,610,331      |
| •••••  | Rent, rates and taxes                    |      | 10,693,434       | 20,936,695       |
| •••••• | Miscellaneous expenses                   |      | 3,687,443        | 3,498,256        |
|        |                                          |      | 64,065,295,161   | 53,137,710,052   |
| •••••  | Work-in-process at end of the year       |      | (1,332,041,251)  | (1,253,998,582)  |
| •••••  |                                          |      | 62,733,253,910   | 51,883,711,470   |
| 33.2   | Raw materials consumed                   |      |                  | ·····            |
|        | Stocks at beginning of the year          |      | 15,944,366,166   | 9,247,728,191    |
| •••••  | Purchases                                |      | 45,512,489,030   | 45,121,694,575   |
| •••••  |                                          |      | 61,456,855,196   | 54,369,422,766   |
| •••••  | Stocks at end of the year                |      | (14,689,903,498) | (15,944,366,166) |
| •••••  |                                          |      | 46,766,951,698   | 38,425,056,600   |

**33.3** Salaries, wages and benefits include Rs.196.508 million (2022: Rs.145.389 million) in respect of staff retirement benefit - gratuity and Rs.46.261 million (2022: Rs.38.040 million) contribution in respect of staff provident fund.

|        |                                                           | 2023<br>Rupees | 2022<br>Rupees |
|--------|-----------------------------------------------------------|----------------|----------------|
| 33.4   | Other manufacturing expenses                              |                |                |
|        | Cotton dyeing, bleaching and bale pressing charges        | 117,219,476    | 79,302,042     |
| •••••• | Yarn dyeing and bleaching charges                         | 10,186,761     | 14,938,212     |
| •••••• | Fabric dyeing, bleaching, knitting and processing charges | 140,375,739    | 466,982,491    |
| •••••• | Weaving and yarn doubling charges                         | 44,777,376     | 342,051,855    |
| ·····  | Stitching, spinning, embroidery and other charges         | 26,566,154     | 68,335,731     |
| •••••• |                                                           | 339,125,506    | 971,610,331    |

33.5 It includes salaries, wages and benefits amounting to Rs.1.178 million (2022: Rs.1.362 million), insurance amounting to Rs.2.356 million (2022: Rs.2.723 million) and finance cost amounting to Rs.17.498 million (2022: Rs.19.062 million).

FOR THE YEAR ENDED 30 JUNE 2023

|     |                                          | Note | 2023<br>Rupees | 2022<br>Rupees |
|-----|------------------------------------------|------|----------------|----------------|
| 34. | DISTRIBUTION COST                        |      |                |                |
|     | Export development surcharge             |      | 91,219,166     | 76,440,810     |
|     | Insurance                                |      | 8,474,058      | 6,545,610      |
|     | Commission                               |      | 571,151,933    | 565,371,729    |
|     | Freight and forwarding                   |      | 1,052,675,899  | 1,238,862,874  |
|     | Salaries and benefits                    | 34.1 | 352,846,166    | 309,120,561    |
|     | Rent and utilities                       |      | 16,701,600     | 10,127,179     |
|     | Communication                            |      | 31,124,061     | 22,426,862     |
|     | Travelling, conveyance and entertainment |      | 188,071,089    | 93,888,386     |
|     | Repair and maintenance                   |      | 20,924,811     | 11,468,349     |
|     | Fees and subscription                    |      | 22,884,783     | 22,915,452     |
|     | Samples and advertising                  |      | 1,191,779      | 7,133,889      |
|     | Exhibition expenses                      |      | 24,106,640     | 5,010,507      |
|     | Printing and stationery                  |      | 943,419        | 1,416,782      |
|     | Depreciation                             | 5.4  | 983,737        | 400,939        |
|     |                                          |      | 2,383,299,141  | 2,371,129,929  |

34.1 Salaries and benefits include Rs.13.235 million (2022: Rs.11.644 million) in respect of contribution to staff provident fund.

|        |                                          | Note | 2023<br>Rupees | 2022<br>Rupees |
|--------|------------------------------------------|------|----------------|----------------|
| 35.    | ADMINISTRATIVE EXPENSES                  |      |                |                |
|        | Directors' remuneration                  |      | 74,400,000     | 70,200,000     |
|        | Directors' meeting fee                   |      | 1,600,000      | 1,000,000      |
|        | Salaries and benefits                    | 35.1 | 380,745,600    | 334,025,025    |
|        | Rent, rates and utilities                |      | 29,732,111     | 20,665,646     |
|        | Communication                            |      | 9,027,515      | 8,096,053      |
|        | Printing and stationery                  |      | 7,065,144      | 5,696,014      |
|        | Travelling, conveyance and entertainment |      | 47,711,601     | 33,286,260     |
|        | Motor vehicle expenses                   |      | 49,770,754     | 29,043,673     |
|        | Repair and maintenance                   |      | 33,191,518     | 63,363,164     |
|        | Insurance expense                        |      | 1,487,734      | 1,372,590      |
|        | Legal and professional charges           |      | 26,623,991     | 36,908,659     |
|        | Fees and subscription                    |      | 14,331,541     | 13,022,448     |
| •••••• | Computer expenses                        |      | 9,259,032      | 11,978,577     |
|        | Advertisement                            |      | 899,210        | 158,930        |
|        | Depreciation on right of use asset       | 5.2  | 16,531,364     | 16,531,365     |
|        | Depreciation-owned assets                | 5.4  | 52,837,041     | 49,470,047     |
|        | Others                                   |      | 93,300         | 282,500        |
|        |                                          |      | 755,307,456    | 695,100,951    |

35.1 Salaries and other benefits include Rs.13.162 million (2022: Rs.11.198 million) in respect of contribution to staff provident fund.

|        |                                                                              | Note | 2023<br>Rupees | 2022<br>Rupees |
|--------|------------------------------------------------------------------------------|------|----------------|----------------|
| 36.    | OTHER OPERATING EXPENSES                                                     |      |                |                |
|        | Workers' profit participation fund                                           | 26.2 | 99,949,036     | 274,030,249    |
|        | Workers' welfare fund                                                        |      | 95,945,568     | 172,605,220    |
|        | Auditors' remuneration                                                       | 36.1 | 3,009,900      | 4,403,900      |
|        | Donations                                                                    |      | 25,279,687     | 72,542,770     |
| •••••• | Amortization of intangible assets                                            | 7.2  | 8,333          | 100,000        |
| •••••• | Provision for stores, spares and loose tools                                 | 11.1 | 5,318,846      | -              |
| •••••  | Provision for doubtful sales tax refunds                                     |      | 68,651,998     | 136,005,445    |
|        | Loss on settlement of forward currency<br>contracts - designated as FV hedge |      | -              | 18,768,360     |
| •••••  | Allowance for expected credit loss                                           |      | 1,980,686      | 5,250,230      |
|        |                                                                              |      | 300,144,054    | 683,706,174    |
| 36.1   | Auditors' remuneration                                                       |      |                |                |
|        | - Annual Audit fee                                                           |      | 1,698,900      | 1,698,900      |
| •••••• | - Half yearly review fee                                                     |      | 444,150        | 444,150        |
| •••••  | - Special audit fee                                                          |      | 406,000        | 1,800,000      |
| •••••  | - Code of corporate governance review fee                                    |      | 85,850         | 85,850         |
| •••••  | - Other certification / services                                             |      | 375,000        | 375,000        |
| •••••• |                                                                              |      | 3,009,900      | 4,403,900      |

#### 36.2 Donations exceeding 10% of the total donations of the Company

Donations to following organisation are greater than 10% of total donations i.e. Rs.2,527,969 (2022: Rs.7,254,277) of the Company.

|                                       | Note   | 2023<br>Rupees | 2022<br>Rupees |
|---------------------------------------|--------|----------------|----------------|
| Abdullah Foundation                   | 36.2.1 | 5,000,000      | 65,000,000     |
| Sina Health Education & Welfare Trust |        | 3,327,000      | -              |
|                                       |        | 8,327,000      | 65,000,000     |

36.2.1 The Directors of the Company who have interest in Abdullah Foundation (donee) are following:

|          | Name of Director      | Interest in donee | Name and address of donee                 |
|----------|-----------------------|-------------------|-------------------------------------------|
| <u>.</u> | Mr. Mohammad Abdullah | Director          |                                           |
| <u>.</u> | Mr. Shahid Abdullah   | Director          |                                           |
| <u>.</u> | Mr. Nadeem Abdullah   | Director          | Abdullah Foundation, 312, Cotton Exchange |
| <u>.</u> | Mr. Amer Abdullah     | Director          | Building,I.I. Chandrigar Road, Karachi.   |
|          | Mr. Yousuf Abdullah   | Director          |                                           |

FOR THE YEAR ENDED 30 JUNE 2023

|          |                                                           | Note  | 2023<br>Rupees | 2022<br>Rupees |
|----------|-----------------------------------------------------------|-------|----------------|----------------|
|          |                                                           | Note  | nupees         | nupees         |
| 37.      | OTHER INCOME                                              |       |                |                |
|          | Income from financial assets                              |       |                |                |
|          | Dividend income:                                          |       |                |                |
|          | - from subsidiary and associated companies                |       | 1,286,495,393  | 1,914,886,406  |
|          | - from other companies                                    |       | 598,037,966    | 642,362,409    |
|          |                                                           |       | 1,884,533,359  | 2,557,248,815  |
| •••••    | Interest income on saving accounts                        |       | 2,523,094      | 2,956,481      |
| •••••    |                                                           |       | 1,887,056,453  | 2,560,205,296  |
|          | Income from assets other than financial assets            |       |                |                |
|          | Gain on disposal of operating fixed assets                | 5.1.3 | 35,893,415     | 11,350,561     |
| •••••    | Exchange gain on translation of receivable                |       | 319,675,000    | 226,575,000    |
|          | Reversal of provision for stores, spares and loose tools  | 11.1  | -              | 29,002,888     |
|          | Rental income                                             |       | 80,229,940     | 69,441,660     |
|          | Exchange gain on translation of foreign currency accounts |       | 13,245,347     | 7,382,283      |
|          | Scrap sales [Net of sales tax aggregating                 |       |                |                |
| •••••    | Rs.23.450 million (2022: Rs.20.358 million)]              |       | 117,860,683    | 103,623,484    |
|          |                                                           |       | 566,904,385    | 447,375,876    |
|          |                                                           |       | 2,453,960,838  | 3,007,581,172  |
| 38.      | FINANCE COST                                              |       |                |                |
|          | Interest / mark-up on :                                   |       |                |                |
|          | - short term finances                                     |       | 2,872,200,769  | 1,496,170,481  |
|          | - long term loans                                         |       | 1,680,065,443  | 991,023,743    |
| <u>.</u> | - lease liabilities                                       |       | 4,651,696      | 5,540,389      |
|          | - Workers' Profit Participation Fund                      | 26.2  | 4,984,316      | 1,142,499      |
|          | Exchange loss on foreign currency loans                   |       | 32,995,449     | 50,468,779     |
|          | Bank charges, commission and others charges               |       | 88,663,580     | 114,710,551    |
|          |                                                           |       | 4,683,561,253  | 2,659,056,442  |
| 39.      | TAXATION                                                  |       |                |                |
|          | Current                                                   |       |                |                |
|          | Current tax on profit for the year                        | 39.1  | 1,408,916,859  | 1,450,432,496  |
|          | Adjustments in respect of prior years                     |       | 1,243,320      | (8,328,667)    |
|          |                                                           |       | 1,410,160,179  | 1,442,103,829  |

39.1 The Company falls under the ambit of presumptive tax regime under section 169 of the Income Tax Ordinance, 2001 (the Ordinance) and current year's provision is made accordingly. Further current year's provision includes super tax and tax against income from other sources under the relevant provisions of the Income Tax Ordinance, 2001.

**39.2** Numeric tax rate reconciliation is not presented as the Company's income is chargeable to tax under presumptive tax regime.

|          |                                           | 2023<br>Rupees | 2022<br>Rupees |
|----------|-------------------------------------------|----------------|----------------|
| 40.      | EARNINGS PER SHARE                        |                |                |
| 40.1     | Basic earnings per share                  |                |                |
| <u>.</u> | Net profit for the year                   | 3,291,172,673  | 7,015,551,960  |
|          |                                           | Numbe          | er of shares   |
|          | Weighted average ordinary shares in issue | 21,689,791     | 21,689,791     |
|          |                                           | F              | lupees         |
| <u>.</u> | Earnings per share                        | 151.74         | 323.45         |

#### 40.2 Diluted earnings per share

A diluted earnings per share has not been presented as the Company does not have any convertible instruments in issue as at June 30, 2023 and June 30, 2022 which would have any effect on the earnings per share if the option to convert is exercised.

|        |                                                                           |      | 2023            | 2022             |
|--------|---------------------------------------------------------------------------|------|-----------------|------------------|
|        |                                                                           | Note | Rupees          | Rupees           |
| 41.    | CASH GENERATED FROM OPERATIONS                                            |      |                 |                  |
|        | Profit before taxation                                                    |      | 4,701,332,852   | 8,457,655,789    |
|        | Adjustments for non-cash charges and other items:                         |      |                 |                  |
|        | Depreciation on right-of-use asset                                        | 5.2  | 16,531,364      | 16,531,365       |
|        | Depreciation on operating fixed assets                                    | 5.4  | 1,814,527,610   | 1,475,171,121    |
|        | Amortization                                                              | 7    | 8,333           | 100,000          |
| •      | Interest income                                                           | 37   | (2,523,094)     | (2,956,481)      |
|        | Gain on disposal of operating fixed assets                                | 37   | (35,893,415)    | (11,350,561)     |
|        | Dividend income<br>- subsidiaries and associates                          | 37   | (1,286,495,393) | (1,914,886,406)  |
| •••••  | - others companies                                                        | 37   | (598,037,966)   | (642,362,409)    |
| •••••• | Staff retirement benefit - gratuity                                       | 25.3 | 196,507,934     | 145,388,533      |
| •      | Provision for expected credit loss                                        | 13.6 | 1,980,686       | 5,250,230        |
|        | Net foreign exchange difference                                           | 37   | (332,920,347)   | (233,787,025)    |
|        | Provision / (reversal of provision) for stores,<br>spares and loose tools | 11.1 | 5,318,846       | (29,002,888)     |
|        | Provision against doubtful sales tax refundable                           | 18.2 | 68,651,998      | 136,005,445      |
|        | Unwinding of liability related to GIDC                                    | 22.2 | 30,923,531      | 47,999,322       |
|        | Unwinding of Government grant                                             |      | (95,917,587)    | (180,865,338)    |
|        | Unwinding of lease liability                                              |      | 4,651,696       | 5,540,389        |
|        | Finance cost                                                              |      | 4,710,908,164   | 2,735,913,290    |
|        | Rental income                                                             | 37   | (80,229,940)    | (69,441,660)     |
|        | Working capital changes                                                   | 41.1 | 122,330,913     | (10,372,305,907) |
|        |                                                                           |      | 9,241,656,185   | (431,403,191)    |
|        |                                                                           |      |                 |                  |

FOR THE YEAR ENDED 30 JUNE 2023

|          |                                           | 2023<br>Rupees | 2022<br>Rupees   |
|----------|-------------------------------------------|----------------|------------------|
| 41.1     | Working capital changes                   |                |                  |
|          | (Increase) / decrease in current assets:  |                |                  |
|          | Stores, spare and loose tools             | (104,253,287)  | (40,300,285)     |
|          | Stock-in-trade                            | 111,292,540    | (10,260,017,114) |
|          | Trade debts                               | (955,649,930)  | (3,032,620,032)  |
|          | Loans and advances                        | (3,437,536)    | (76,525,341)     |
|          | Trade deposits and short term prepayments | 18,863,752     | 70,846,280       |
| <u>.</u> | Other receivables                         | 216,193,675    | 50,149,227       |
|          |                                           | (716,990,786)  | (13,288,467,265) |
|          | Increase in current liabilities:          |                |                  |
|          | Trade and other payables                  | 678,087,035    | 2,364,952,816    |
|          | Contract liabilities                      | 161,234,664    | 551,208,542      |
|          |                                           | 839,321,699    | 2,916,161,358    |
|          |                                           | 122,330,913    | (10,372,305,907) |

#### 42. REMUNERATION OF CHIEF EXECUTIVE, EXECUTIVES AND DIRECTORS

|                                | Chief Exe  | ecutive    | Execu       | tives       | Direct     | tors       |
|--------------------------------|------------|------------|-------------|-------------|------------|------------|
| Particulars                    | 2023       | 2022       | 2023        | 2022        | 2023       | 2022       |
|                                |            |            | R u p       | e e s       |            |            |
| Remuneration                   | 36,000,000 | 36,000,000 | 583,068,009 | 466,018,865 | 38,400,000 | 34,200,000 |
| Bonus                          | -          | -          | 83,686,292  | 52,568,822  | -          | -          |
| Medical                        | -          | -          | 7,813,108   | 2,700,546   | -          | -          |
| Contribution to provident fund | -          | -          | 30,546,126  | 22,695,422  | -          | -          |
| Other benefits                 | -          | -          | 27,579,208  | 20,536,520  | -          | -          |
|                                | 36,000,000 | 36,000,000 | 732,692,744 | 564,520,175 | 38,400,000 | 34,200,000 |
| Number of persons              | 1          | 1          | 154         | 124         | 2          | 2          |

42.1 Certain executives are provided with Company maintained vehicles.

42.2 Meeting fee of Rs.1.600 million (2022: Rs.1.000 million) has been paid to the independent non-executive directors. No other remuneration has been paid to the non-executive directors of the Company.

42.3 The Chief Executive and Executive Directors were also provided with the telephones at residence.

#### 43. TRANSACTIONS WITH RELATED PARTIES

Related parties comprise of the Subsidiary Companies, Associated Companies, directors, major shareholders, key management personnel and entities over which the directors are able to exercise significant influence on financial and operating policy decisions and employees' retirement funds. The Company in the normal course of business carries out transactions with various related parties. Detail of related parties (with whom the Company has transacted) along with relationship and transactions with related parties, other than those which have been disclosed elsewhere in these financial statements, are as follows:

| Name of the related party                           | Basis of relationship                      | Percentage c<br>shareholding |
|-----------------------------------------------------|--------------------------------------------|------------------------------|
| Sapphire Wind Power Co. Ltd.                        | Subsidiary Company                         | 70.00%                       |
| Tricon Boston Consulting<br>Corporation (Pvt.) Ltd. | Subsidiary Company                         | 57.125%                      |
| Sapphire Retail Ltd.                                | Subsidiary Company                         | 100.00%                      |
| Sapphire International ApS                          | Subsidiary Company                         | 100.00%                      |
| Sapphire Real Estate (Pvt.) Ltd.                    | Subsidiary Company                         | 100.00%                      |
| Sapphire Chemicals (Pvt.) Ltd.                      | Subsidiary Company                         | 100.00%                      |
| Sapphire Green Energy (Pvt.) Ltd.                   | Subsidiary Company                         | 100.00%                      |
| Designtex (SMC-Private) Ltd.                        | Subsidiary of a subsidiary<br>Company      | 100.00%                      |
| Creadore A/S                                        | Associated Company                         | 49.00%                       |
| Sapphire Power Generation Ltd.                      | Associated Company                         | 26.43%                       |
| Sapphire Dairies (Private) Ltd.                     | Common directorship                        | 12.95%                       |
| Reliance Cotton Spinning Mills Ltd.                 | Common directorship                        | 3.04%                        |
| Sapphire Electric Company Ltd.                      | Common directorship                        | 1.42%                        |
| Sapphire Holding Ltd.                               | Common directorship                        | 0.05%                        |
| Jomo Technologies (Private) Ltd.                    | Common directorship                        | 8.83%                        |
| Sapphire Fibres Limited                             | Common directorship                        | -                            |
| Yousuf Agencies (Pvt.) Ltd.                         | Common directorship                        | -                            |
| Sapphire Finishing Mills Ltd.                       | Common directorship                        | -                            |
| Amer Cotton Mills (Pvt.) Ltd.                       | Common directorship                        | -                            |
| Diamond Fabrics Limited                             | Common directorship                        | -                            |
| Bank Alfalah Limited                                | Investor in a subsidiary of the<br>Company | -                            |
| Abdullah Foundation                                 | Common directorship                        | _                            |

FOR THE YEAR ENDED 30 JUNE 2023

|                                                   | 2023<br>Rupees | 2022<br>Rupees |
|---------------------------------------------------|----------------|----------------|
| Significant transactions with the related parties |                |                |
| i) Subsidiary Companies                           |                |                |
| Sales / processing                                | 7,532,202,077  | 4,774,898,869  |
| Purchases                                         | 957,254        | 4,860,006      |
| Investment made                                   | 1,655,000,000  | 150,000,000    |
| Expenses charged to                               | 24,345,002     | 525,261        |
| Rental income                                     | 68,873,500     | 63,400,000     |
| Dividend received                                 | 975,307,163    | 1,904,305,034  |
| ii) Associated Companies                          |                |                |
| Sales / processing                                | 5,590,521,715  | 4,878,767,154  |
| Purchases                                         | 277,515,428    | 367,659,688    |
| Expenses charged to                               | 80,981,450     | 51,530,765     |
| Expenses charged by                               | 6,685,917      | -              |
| Mark-up charged by                                | 141,528,807    | 86,833,191     |
| Dividend received                                 | 311,188,231    | 10,581,373     |
| Dividend paid                                     | 67,221,550     | 100,785,765    |
| Loans (repaid) / obtained - net                   | (776,499,270)  | 678,971,740    |
| iii) Key management personnel                     |                |                |
| Salary and other employment benefits              | 102,732,717    | 92,615,015     |
| iv) Retirement Fund                               |                |                |
| Contribution towards provident fund               | 72,659,052     | 60,882,274     |
| iv) Others                                        |                |                |
| Donation                                          | 5,000,000      | 65,000,000     |
| Dividend paid                                     | 71,659,040     | 131,281,215    |

#### 44. FINANCIAL RISK MANAGEMENT

#### 44.1 Financial risk factors

The Company has exposures to the following risks from its use of financial instruments:

- credit risk;
- liquidity risk; and
- market risk (including currency risk, interest rate risk and other price risk).

This note presents information about the Company's exposure to each of the above risks, the Company's objectives, policies and processes for measuring and managing risk, and the Company's management of capital.

The Company's Board of Directors has overall responsibility for the establishment and oversight of the Company's risk management framework. The Board is also responsible for developing and monitoring the Company's risk management policies.

The Company's overall risk management program focuses on having cost effective funding as well as to manage financial risk to minimizes earnings volatility and provide maximum return to shareholders.

#### (a) Credit risk

Credit risk represents the accounting loss that would be recognized at the reporting date if counter parties failed completely to perform as contracted. Credit risk mainly arises from investments, loans and advances, deposits, trade debts, other receivables and balances with banks.

The carrying amount of financial assets represents the maximum credit exposure. Out of total financial assets as mentioned in note.44.4, the financial assets exposed to credit risk aggregated to Rs.12,659.382 million as at June 30, 2023 (2022: Rs.13,710.796 million). Out of the total financial assets credit risk is concentrated mainly in investments in securities, trade debts and deposits with banks as they constitute 84% (2022: 88%) of the total financial assets. The maximum exposure to credit risk at the end of the reporting period is as follows:

|                              | 2023<br>Rupees | 2022<br>Rupees |
|------------------------------|----------------|----------------|
|                              |                |                |
| Long term investments        | 2,626,899,683  | 3,355,855,120  |
| Long-term loans and advances | 247,836,567    | 292,698,547    |
| Long term deposits           | 90,960,692     | 87,931,092     |
| Trade debts                  | 6,657,937,970  | 5,698,512,133  |
| Loans and advances           | 96,963,740     | 91,016,236     |
| Trade deposits               | 18,014,999     | 31,325,000     |
| Short term investments       | 1,364,735,401  | 2,988,280,554  |
| Other receivables            | 1,143,647,774  | 1,068,382,772  |
| Bank balances                | 412,385,505    | 96,794,643     |
|                              | 12,659,382,331 | 13,710,796,097 |

To manage exposure to credit risk in respect of trade debts, management performs credit reviews taking into account the customer's financial position, past experience and other factors. An impairment analysis is performed at each reporting date using a provision matrix to measure expected credit losses. The provision rates are based on days past due for the Company various customer segments with similar loss patterns (i.e., by geographical region, product type and customer type). The calculation reflects the probability-weighted outcome, the time value of money and reasonable and supportable information that is available at the reporting date about past events, current conditions and forecasts of future economic conditions. Export sales made to major customers are secured through letters of credit.

The maximum exposure to credit risk for trade debts at the reporting date by geographic region is as follows:

|          | 2023<br>Rupees | 2022<br>Rupees |
|----------|----------------|----------------|
| Domestic | 5,574,213,812  | 4,923,015,834  |
| Export   | 1,083,724,158  | 775,496,299    |
|          | 6,657,937,970  | 5,698,512,133  |

The majority of export debts of the Company are situated in Asia, Europe and North America.

Aging analysis of trade debtors is as follows:

|                | 2023          | 2022          |
|----------------|---------------|---------------|
|                | Rupees        | Rupees        |
|                |               |               |
| Not due        | 5,476,561,239 | 4,131,697,541 |
| 1 - 30 days    | 976,299,359   | 984,323,182   |
| 31 - 60 days   | 124,190,438   | 180,838,059   |
| 61 - 90 days   | 35,104,170    | 149,886,440   |
| 91 - 180 days  | 27,272,945    | 234,185,205   |
| 181 - 360 days | 18,509,819    | 17,581,706    |
|                | 6,657,937,970 | 5,698,512,133 |

Set out below is the information about the credit risk exposure on the Company's local trade receivables assets using a provision matrix:

|                                                                           | Not due       | <u>1-30 days</u> | <u>31-60 days</u> | 61-90 days<br>Rupees - | 91-180 days | <u>181-360 days</u> | 361 days or more |
|---------------------------------------------------------------------------|---------------|------------------|-------------------|------------------------|-------------|---------------------|------------------|
| As at 30 June 2023<br>Estimated total gross<br>carrying amount at default | 4,392,837,109 | 976,299,359      | 124,190,438       | 35,104,170             | 27,272,945  | 1,507,120           | 17,002,671       |
| Expected credit loss                                                      | 14,255,472    | 1,170,369        | 953,020           | 1,198,808              | 8,314,823   | 1,434,683           | 17,002,671       |
| Expected credit loss rate                                                 | 0.32%         | 0.12%            | 0.77%             | 3.42%                  | 30%         | 95%                 | 100%             |
| As at 30 June 2022<br>Estimated total gross carrying<br>amount at default | 3,356,201,242 | 984,323,182      | 180,838,059       | 149,886,440            | 234,185,205 | 8,238,410           | 9,343,296        |
| Expected credit loss                                                      | 11,086,224    | 1,728,026        | 123,979           | 75,398                 | 11,807,581  | 8,184,656           | 9,343,296        |
| Expected credit loss rate                                                 | 0.33%         | 0.18%            | 0.07%             | 0.05%                  | 5%          | 99%                 | 100%             |

Customer credit risk is managed by each business unit subject to the Company's established policy, procedures and control relating to customer credit risk management. Credit quality of a customer is assessed based on an extensive credit rating scorecard and individual credit limits are defined in accordance with this assessment. Outstanding customer receivables are regularly monitored and all exports are covered by letters of credit or other forms of credit insurance obtained from reputable banks.

The credit quality of the Company's bank balances can be assessed with reference to the external credit ratings as follows:

|                                 | Rating     |           |         |  |
|---------------------------------|------------|-----------|---------|--|
| Name of Bank                    | short term | long term | agency  |  |
| MCB Bank Limited                | A1+        | AAA       | PACRA   |  |
| National Bank of Pakistan       | A1+        | AAA       | PACRA   |  |
| United Bank Limited             | A-1+       | AAA       | JCR-VIS |  |
| Habib Bank Limited              | A-1+       | AAA       | JCR-VIS |  |
| The Bank of Punjab              | A1+        | AA+       | PACRA   |  |
| Faysal Bank Limited             | A1+        | AA        | PACRA   |  |
| Habib Metropolitan Bank Limited | A1+        | AA+       | PACRA   |  |
| Bank Al-Habib Limited           | A1+        | AAA       | PACRA   |  |
| Dubai Islamic Bank              |            |           |         |  |
| Pakistan Limited                | A-1+       | AA        | JCR-VIS |  |
| Allied Bank Limited             | A1+        | AAA       | PACRA   |  |
| Standard Chartered Bank         |            |           |         |  |
| (Pakistan) Limited              | A1+        | AAA       | PACRA   |  |
| Industrial and Commercial       |            |           |         |  |
| Bank of China                   | P-1        | A1        | Moody's |  |
| Soneri Bank Limited             | A1+        | AA-       | PACRA   |  |
| Meezan Bank Limited             | A-1+       | AAA       | JCR-VIS |  |
| Askari Bank Limited             | A1+        | AA+       | PACRA   |  |
| Pak Kuwait Investment           |            |           |         |  |
| Company Private Limited         | A1+        | AAA       | PACRA   |  |
| Pak China Investment            |            |           |         |  |
| Company Private Limited         | A1+        | AAA       | JCR-VIS |  |

The credit risk in respect of investments is also limited as such investee companies enjoy reasonably high credit rating.

#### (b) Liquidity risk

Liquidity risk is the risk that the Company will encounter difficulty in meeting the obligations associated with its financial liabilities that are settled by delivering cash or another financial asset. The Company's approach to managing liquidity is to ensure, as far as possible, that it will always have sufficient liquidity to meet its liabilities when due, under both normal and stressed conditions, without incurring unacceptable losses or risking damage to the Company's reputation.

The table below analysis the Company's financial liabilities into relevant maturity groupings based on the remaining period at the reporting date to contractual maturity dates. The amounts disclosed in the table are the contractual undiscounted cash flows:

| -                          | Carrying<br>amount | Contractual cash flows | Less than<br>1 year | Between<br>1 to 5 years | More than<br>5 years |
|----------------------------|--------------------|------------------------|---------------------|-------------------------|----------------------|
| -                          |                    |                        | Rupees              |                         | - J years            |
| June 30, 2023              |                    |                        |                     |                         |                      |
| Long term loans            | 19,760,581,758     | 30,587,920,382         | 4,990,743,721       | 19,798,693,404          | 5,798,483,257        |
| Trade and other payables   | 5,168,827,963      | 5,168,827,963          | 5,168,827,963       | -                       | -                    |
| Accrued mark-up / interest | 1,201,060,662      | 1,201,060,662          | 1,201,060,662       | -                       | -                    |
| Short term borrowings      | 15,989,756,607     | 17,874,049,134         | 17,874,049,134      | -                       | -                    |
| Unclaimed dividend         | 1,782,350          | 1,782,350              | 1,782,350           | -                       | -                    |
| GIDC payable               | 981,695,536        | 995,182,870            | 995,182,870         | -                       | -                    |
|                            | 43,103,704,876     | 55,828,823,361         | 30,231,646,700      | 19,798,693,404          | 5,798,483,257        |
| -                          | Carrying<br>amount | Contractual cash flows | Less than<br>1 year | Between<br>1 to 5 years | More than<br>5 years |
| -                          |                    |                        | Rupees              |                         |                      |
| June 30, 2022              |                    |                        |                     |                         |                      |
| Long term loans            | 17,208,026,894     | 21,620,866,530         | 3,531,529,229       | 14,518,294,621          | 3,571,042,680        |
| Trade and other payables   | 4,817,514,169      | 4,817,514,169          | 4,817,514,169       | -                       | -                    |
| Accrued mark-up / interest | 657,223,949        | 657,223,949            | 657,223,949         | -                       | -                    |
| Short term borrowings      | 16,943,231,195     | 16,943,231,195         | 16,943,231,195      | -                       | -                    |
| Unclaimed dividend         | 2,230,552          | 2,230,552              | 2,230,552           | -                       | -                    |
| GIDC payable               | 950,772,005        | 995,182,870            | 725,654,176         | 269,528,694             | -                    |
|                            | 40,578,998,764     | 45,036,249,265         | 26,677,383,270      | 14,787,823,315          | 3,571,042,680        |

The contractual cash flows relating to the above financial liabilities have been determined on the basis of mark-up / interest rates effective at the respective year-ends. The rates of mark-up / interest have been disclosed in the respective notes to these financial statements.

#### (c) Market risk

Market risk is the risk that changes in market price, such as foreign exchange rates, interest rates and equity prices will affect the Company's income or the value of its holdings of financial instruments. The objective of market risk management is to manage and control market risk exposures within acceptable parameters, while optimizing the return.

#### (i) Currency risk

Currency risk represents the risk that the fair values or future cash flows of financial instruments will fluctuate because of changes in foreign exchange rates.

The Company is exposed to currency risk on import of raw materials, stores & spare parts, plant & machinery, export of goods and foreign currency bank accounts mainly denominated in U.S. Dollar, Euro, Japanese Yen and Swiss Frank. The Company's exposure to foreign currency risk for U.S. Dollar, Euro, Japanese Yen (JPY), and Swiss Frank (CHF) is as follows:

| For the year ended June 30, 2023                                                                                                | Rupees                                                   | U.S.\$                                            | Euro                               | JPY                                   | CHF              |
|---------------------------------------------------------------------------------------------------------------------------------|----------------------------------------------------------|---------------------------------------------------|------------------------------------|---------------------------------------|------------------|
| Trade debts                                                                                                                     | (1,083,724,158)                                          | (3,095,776)                                       | (443,644)                          | -                                     | -                |
| Bank balances                                                                                                                   | (374,402,561)                                            | (1,292,060)                                       | (16,017)                           | -                                     | -                |
| Foreign bills payable against import                                                                                            | 778,631,431                                              | 2,536,677                                         | 166,604                            |                                       |                  |
| Net balance sheet exposure                                                                                                      | (679,495,288)                                            | (1,851,159)                                       | (293,057)                          | -                                     | -                |
| Outstanding letters of credit                                                                                                   | 3,670,776,873                                            | 11,977,671                                        | 675,189                            | 924,200                               | 85,498           |
|                                                                                                                                 | 2,991,281,585                                            | 10,126,512                                        | 382,132                            | 924,200                               | 85,498           |
|                                                                                                                                 | _,,                                                      | ,                                                 | ,                                  | ,                                     | -                |
|                                                                                                                                 |                                                          | ,                                                 |                                    | · · · · · · · · · · · · · · · · · · · |                  |
| For the year ended June 30, 2022                                                                                                | Rupees                                                   | U.S.\$                                            | Euro                               | JPY                                   | CHF              |
|                                                                                                                                 |                                                          |                                                   | Euro<br>(167,180)                  | JPY<br>-                              | CHF              |
| Trade debts                                                                                                                     | Rupees                                                   | U.S.\$                                            |                                    | JPY -                                 | CHF              |
| Trade debts<br>Bank balances                                                                                                    | Rupees<br>(775,496,299)                                  | U.S.\$<br>(3,572,975)                             | (167,180)                          | JPY<br>-<br>-                         | CHF              |
| For the year ended June 30, 2022<br>Trade debts<br>Bank balances<br>Net balance sheet exposure<br>Outstanding letters of credit | Rupees<br>(775,496,299)<br>(57,850,390)                  | U.S.\$<br>(3,572,975)<br>(269,886)                | (167,180)<br>(11,098)              | JPY<br>-<br>-<br>-<br>395,000,000     | CHF<br>1,578,644 |
| Trade debts<br>Bank balances<br>Net balance sheet exposure                                                                      | Rupees<br>(775,496,299)<br>(57,850,390)<br>(833,346,689) | U.S.\$<br>(3,572,975)<br>(269,886)<br>(3,842,861) | (167,180)<br>(11,098)<br>(178,278) | -                                     |                  |

The following significant exchange rates have been applied:

|                       | Average rate at reporting date |           | Report          | ing date rate   |
|-----------------------|--------------------------------|-----------|-----------------|-----------------|
|                       | 2023                           | 2023 2022 |                 | 2022            |
| U.S. Dollar to Rupee  | 286.15                         | 205.75    | 286.40 / 285.90 | 206.00 / 205.50 |
| Euro to Rupee         | 312.61                         | 215.49    | 312.88 / 312.33 | 215.75 / 215.23 |
| Japanese Yen to Rupee | 1.9785                         | 1.5065    | 1.9802 / 1.9767 | 1.5083 / 1.5047 |
| Swiss Frank to Rupee  | 319.19                         | 215.70    | 319.47 / 318.91 | 215.96 / 215.43 |

At June 30, 2023, if Rupee had strengthened by 10% against US Dollar, Euro and CHF with all other variables held constant, profit for the year would have been higher / (lower) by the amount shown below mainly as a result of net foreign exchange gain / (loss) on translation of financial assets and liabilities.

|                                | 2023<br>Rupees | 2022<br>Rupees |
|--------------------------------|----------------|----------------|
| Effect on profit for the year: |                |                |
| U.S. Dollar to Rupee           | (52,924,636)   | (78,970,794)   |
| Euro to Rupee                  | (9,153,049)    | (3,837,077)    |
|                                | (62,077,685)   | (82,807,871)   |

The sensitivity analysis is not necessarily indicative of the effects on profit for the year and assets / liabilities of the Company.

#### (ii) Interest rate risk

Interest rate risk represents the risk that the fair values or future cash flows of financial instruments will fluctuate because of change in market interest rates.

Majority of the interest rate risk of the Company arises from long & short term borrowings from banks and deposits with banks. At the reporting date the profile of the Company's interest bearing financial instruments is as follows:

|                           | 2023             | 2022             | 2023           | 2022           |
|---------------------------|------------------|------------------|----------------|----------------|
|                           |                  | /e rate          | Carrying ar    | -              |
|                           | %                | %                | Rupe           | es             |
| Fixed rate instruments    |                  |                  |                |                |
| Financial assets          |                  |                  |                |                |
| Saving accounts           | 12.74% to 20.16% | 5.50% to 12.25%  | 2,404,710      | 1,839,380      |
| Financial liabilities     |                  |                  |                |                |
| Long term finances        | 1.50% to 6.00%   | 0.6% to 6.5%     | 10,173,241,202 | 11,233,084,252 |
| Short term borrowings     | 2.75% to 18.00%  | 2.25% to 7.50%   | 3,047,970,662  | 5,240,617,814  |
| Variable rate instruments |                  |                  |                |                |
| Financial liabilities     |                  |                  |                |                |
| Long term finances        | 15.03% to 23.09% | 7.50% to 15.28%  | 9,587,340,556  | 5,974,942,642  |
| Short term borrowings     | 14.31% to 22.59% | 12.14% to 15.31% | 12,941,785,945 | 11,702,613,381 |

At June 30, 2023, if the interest rate on the Company's variable rate borrowings had been higher / (lower) by 1% with all other variables held constant, profit before tax for the year would have been (lower) / higher by Rs.225.291 million (2022: Rs.176.776 million) mainly as a result of higher / (lower) interest expense.

The sensitivity analysis is not necessarily indicative of the effects on profit for the year and liabilities of the Company.

#### (iii) Other price risk

Other price risk represents the risk that the fair values or future cash flows of financial instruments will fluctuate because of changes in market prices (other than those arising from currency risk or interest rate risk), whether those changes are caused by factors specific to the individual financial instrument or its issuer, or factors effecting all similar financial instruments traded in the market.

The Company's investments in ordinary shares and certificates of listed companies aggregating to Rs.3,982.156 million (2022: Rs.6,184.656 million) are exposed to price risk due to changes in market price. At June 30, 2023, if market value had been 10% higher / lower with all other variables held constant other

comprehensive income for the period / year would have higher / (lower) by Rs.398.216 million (2022: Rs.618.466 million).

The sensitivity analysis is not necessarily indicative of the effects on equity / investments of the Company.

#### 44.2 Fair value measurement of financial instruments

Fair value is the price that would be received upon sale of an asset or paid upon transfer of a liability in an orderly transaction between market participants at the measurement date. Underlying the definition of fair value is the presumption that the Company is a going concern and there is no intention or requirement to curtail materially the scale of its operation or to undertake a transaction on adverse terms.

The table below analyses financial instruments carried at fair value, by valuation method. The different levels have been defined as follows:

- Quoted prices (unadjusted) in active markets for identical assets or liabilities [Level 1].

- Inputs other than quoted prices included within level 1 that are observable for the asset or liability, either directly (that is, as prices) or indirectly (that is, derived from prices) [Level 2].
- Inputs for the asset or liability that are not based on observable market data (that is, unobservable inputs) [Level 3].

The Company's financial assets measured at fair value consists of level 1 financial assets amounting to Rs.3,982.156 million (2022: Rs.6,184.656 million). The carrying values of other financial assets and liabilities reflected in the financial statements approximate their fair values.

#### Valuation techniques used to determine fair values

Level 1: The fair value of financial instruments traded in active markets is based on quoted market prices at the reporting date. A market is regarded as active if quoted prices are readily and regularly available from an exchange, dealer, broker, industry group, pricing service, or regulatory agency, and those prices represent actual and regularly occurring market transactions on an arm's length basis. These instruments are included in Level 1.

Level 2: The fair value of financial instruments that are not traded in an active market is determined by using valuation techniques. These valuation techniques maximize the use of observable market data where it is available and rely as little as possible on entity-specific estimates. If all significant inputs required to measure the fair value of an instrument are observable, the instrument is included in Level 2.

Level 3: If one or more of the significant inputs is not based on observable market data, the instrument is included in Level 3.

#### 44.3 Capital risk management

The Company's objective when managing capital are to ensure the Company's ability not only to continue as a going concern but also to meet its requirements for expansion and enhancement of its business, maximize return of shareholders and optimize benefits for other stakeholders to maintain an optimal capital structure and to reduce the cost of capital.

In order to achieve the above objectives, the Company may adjust the amount of dividends paid to shareholders, issue new shares through bonus or right issue or sell assets to reduce debts or raise debts, if required.

Consistent with others in the industry, the Company monitors capital on the basis of the gearing ratio. It is calculated as net debt divided by total capital. Net debt is calculated as total borrowings (long term finances and short term borrowings as shown in the statement of financial position) less cash and bank balances. Total equity includes all capital and reserves of the Company that are managed as capital. Total capital is calculated as equity as shown in the statement of financial position.

|                                  | 2023<br>Rupees | 2022<br>Rupees |
|----------------------------------|----------------|----------------|
| Total borrowings                 | 37,142,949,466 | 35,603,316,608 |
| Less: cash and bank balances     | 413,088,085    | 98,630,045     |
| Net debt                         | 36,729,861,381 | 35,504,686,563 |
| Total equity                     | 28,238,454,384 | 26,109,672,833 |
| Total capital including net debt | 64,968,315,765 | 61,614,359,396 |
| Gearing ratio                    | 57%            |                |

### 44.4 Financial instruments by category

|                                 |                | A     | s at June 30, 2023   |                |
|---------------------------------|----------------|-------|----------------------|----------------|
|                                 | Amortised cost | At fa | ir value through OCI | Total          |
|                                 |                |       | Rupees               |                |
| Financial assets as per         |                |       |                      |                |
| statement of financial position |                |       |                      |                |
| Long-term investments           |                | -     | 2,626,899,683        | 2,626,899,683  |
| Long-term loans and advances    | 247,836,       | 567   | -                    | 247,836,567    |
| Long-term deposits              | 90,960,        | 692   | -                    | 90,960,692     |
| Trade debts                     | 6,657,937,     | 970   | -                    | 6,657,937,970  |
| Loans to employees              | 96,963,        | 740   | -                    | 96,963,740     |
| Trade deposits                  | 18,014,        | 999   | -                    | 18,014,999     |
| Other receivables               | 1,210,135,     | 511   | -                    | 1,210,135,511  |
| Short-term investments          |                | -     | 1,364,735,401        | 1,364,735,401  |
| Cash and bank balances          | 413,088,       | 085   | -                    | 413,088,085    |
|                                 | 8,734,937,     | 564   | 3,991,635,084        | 12,726,572,648 |
|                                 |                |       | s at June 30, 2022   |                |
|                                 | Amortised cost |       | ir value through OCI | Total          |
|                                 |                |       |                      |                |
|                                 |                |       | R u p e e s          |                |
| Financial assets as per         |                |       |                      |                |
| statement of financial position |                |       |                      | 0.055.055.100  |
| Long-term investments           | 000 000        | -     | 3,355,855,120        | 3,355,855,120  |
| Long-term loans and advances    | 292,698,       |       | -                    | 292,698,547    |
| Long-term deposits              | 87,931,        | ••••• | -                    | 87,931,092     |
| Trade debts                     | 5,698,512,     |       | -                    | 5,698,512,133  |
| Loans to employees              | 91,016,        |       | -                    | 91,016,236     |
| Trade deposits                  | 31,325,        |       | -                    | 31,325,000     |
| Other receivables               | 1,106,540,     | 602   | -                    | 1,106,540,602  |
| Short-term investments          |                | -     | 2,988,280,554        | 2,988,280,554  |
| Cash and bank balances          | 98,630,        | 045   | -                    | 98,630,045     |
|                                 | 7,406,653,     | 655   | 6,344,135,674        | 13,750,789,329 |
|                                 |                |       |                      |                |

|                                                                 | Financial liabilities amortised |                |
|-----------------------------------------------------------------|---------------------------------|----------------|
| Financial liabilities as per<br>statement of financial position | 2023<br>Rupee                   | 2022<br>9 s    |
| Long-term loans and other payables                              | 17,232,965,804                  | 15,060,906,546 |
| Deferred income - Government grant                              | 301,695,117                     | 376,597,594    |
| Trade and other payables                                        | 5,168,827,963                   | 4,817,514,173  |
| Current portion of long-term liabilities                        | 3,618,531,938                   | 3,222,581,273  |
| Unclaimed dividend                                              | 1,782,350                       | 2,230,552      |
| Short term borrowings                                           | 15,989,756,607                  | 16,943,231,195 |
| Accrued mark-up                                                 | 1,201,060,662                   | 657,223,949    |
|                                                                 | 43,514,620,441                  | 41,080,285,282 |

#### 45. RECOCILIATION OF MOVEMENT OF LIABILITES TO CASH FLOWS ARISING FROM FINANCIAL ACTIVITIES

|                                         |                   | Lia                | abilities             |              |  |
|-----------------------------------------|-------------------|--------------------|-----------------------|--------------|--|
|                                         | Lease liabilities | Long term<br>loans | Short term borrowings | Dividend     |  |
|                                         | Rupees            |                    |                       |              |  |
| Balance as at July 01, 2022             | 70,061,192        | 17,208,026,894     | 16,943,231,195        | 2,230,552    |  |
| Changes from financing activities       |                   |                    |                       |              |  |
| Finances obtained                       | -                 | 4,722,506,582      | -                     | -            |  |
| Finances repaid                         | -                 | (2,169,951,718)    | (953,474,588)         | -            |  |
| Repayment of lease liabilities          | (18,136,020)      | -                  | -                     | •            |  |
| Dividends paid                          | -                 | -                  | -                     | (217,346,112 |  |
| Dividend declared                       | -                 | -                  | -                     | 216,897,910  |  |
| Total changes from financing cash flows | 51,925,172        | 19,760,581,758     | 15,989,756,607        | 1,782,350    |  |
| Finance cost                            | 4,651,696         | -                  | -                     |              |  |
| Balance as at June 30, 2023             | 56,576,868        | 19,760,581,758     | 15,989,756,607        | 1,782,350    |  |

|                                                | Liabilities       |                    |                          |              |  |
|------------------------------------------------|-------------------|--------------------|--------------------------|--------------|--|
|                                                | Lease liabilities | Long term<br>loans | Short term<br>borrowings | Dividend     |  |
|                                                |                   | R u                | p e e s                  |              |  |
| Balance as at July 01, 2021                    | -                 | 16,702,412,599     | 7,678,998,536            | 1,629,75     |  |
| Changes from financing activities              |                   |                    |                          |              |  |
| Finances obtained                              | -                 | 3,856,917,082      | 9,264,232,659            |              |  |
| Finances repaid                                |                   | (2,721,896,730)    | -                        |              |  |
| Additions to lease liabilities during the year | 78,122,818        | -                  | -                        |              |  |
| Repayment of lease liabilities                 | (13,602,015)      | -                  | -                        |              |  |
| Dividends paid                                 | -                 | -                  | -                        | (324,746,068 |  |
| Dividend declared                              | -                 | -                  | -                        | 325,346,86   |  |
| Total changes from financing cash flows        | 64,520,803        | 17,837,432,951     | 16,943,231,195           | 2,230,55     |  |
| Other changes / adjustments                    |                   |                    |                          |              |  |
| Deferred grant                                 | -                 | (629,406,057)      | -                        |              |  |
| Finance cost                                   | 5,540,389         | -                  | -                        |              |  |
| Balance as at June 30, 2022                    | 70,061,192        | 17,208,026,894     | 16,943,231,195           | 2,230,55     |  |

| 46.  | CAPACITY AND PRODUCTION                             | UOM  | 2023        | 2022        |
|------|-----------------------------------------------------|------|-------------|-------------|
| 46.1 | Spinning                                            |      |             |             |
|      | Number of spindles installed                        |      | 164,072     | 157,464     |
|      | Number of spindles worked                           |      | 161,600     | 147,310     |
|      | Total number of rotors installed                    |      | 440         | -           |
|      | Average number of rotors worked                     |      | 418         | -           |
|      | Number of shifts worked per day                     |      | 3           | 3           |
|      | Total number of days worked                         |      | 365         | 365         |
|      | Installed capacity after conversion into 20's count | Lbs. | 128,675,806 | 115,438,750 |
|      | Actual production after conversion into 20's count  | Lbs. | 118,897,563 | 103,694,834 |

Sapphire Textile Mills Limited

| 46.2     | Weaving                                       | UOM          | 2023        | 2022        |
|----------|-----------------------------------------------|--------------|-------------|-------------|
| <u>.</u> | Total number of looms installed               |              | 435         | 430         |
| <u>.</u> | Average number of looms worked                |              | 435         | 430         |
| <u>.</u> | Number of shifts worked per day               |              | 3           | 3           |
|          | Total days worked                             |              | 365         | 365         |
| <b>.</b> | Installed capacity at 50 picks/inch of fabric | Square mtrs. | 216,792,631 | 205,968,640 |
|          | Actual production at 50 picks/inch of fabric  | Square mtrs. | 169,115,859 | 171,587,125 |
| 46.3     | Finishing and Printing                        |              |             |             |
| <u>.</u> | Production capacity - average during the year | Mtrs.        | 54,200,000  | 45,600,000  |
| <b>.</b> | Actual production                             | Mtrs.        | 48,098,788  | 36,742,272  |
| 46.4     | Yarn dyeing                                   |              |             |             |
|          | Production capacity                           | KGs          | 2,880,000   | 2,880,000   |
|          | Actual production                             | KGs          | 2,176,527   | 2,311,545   |

#### 46.5 Home Textile Product

The capacity of this unit is undeterminable due to multi products, involving varying processes of manufacturing and run length of order lots.

#### 46.6 Reason for low production

Under utilization of available capacity is mainly due to normal maintenance / temporarily shut down and changes in production pattern.

| 47.      | NUMBER OF EMPLOYEES                        | 2023  | 2022  |
|----------|--------------------------------------------|-------|-------|
| <u>.</u> | Number of employees as at June 30,         | 9,094 | 9,059 |
|          | Average number of employees as at June 30, | 8,936 | 8,648 |

#### 48. PROVIDENT FUND RELATED DISCLOSURE

Sapphire Textile Mills Limited Employees' Provident Fund Trust holds the investments which are in accordance with the provisions of section 218 of the Companies Act 2017 and the Rules formulated for this purpose.

#### 49. CORRESPONDING FIGURES

Corresponding figures have been reclassified wherever necessary to reflect more appropriate presentation of events and transactions for the purpose of comparison in accordance with the accounting and reporting standards as applicable in Pakistan. However, no significant reclassification has been made in these financial statements.

# NOTES TO THE FINANCIAL STATEMENTS

FOR THE YEAR ENDED 30 JUNE 2023

#### 50. GENERAL

#### 50.1 Non adjusting events subsequent to the reporting date

The Board of Directors, in their meeting held on September 26, 2023, has proposed a final cash dividend of 100% (i.e. Rs.10 per share) amounting to Rs.216.898 million for the year ended June 30, 2023, for approval of the members at the Annual General Meeting to be held on October 26, 2023.

#### 50.2 Date of authorisation for issue

These financial statements were authorized for issue on September 26, 2023 by the Board of Directors of the Company.

Nu luce

Chief Executive Officer

00000 10000

Director

Chief Financial Officer



# **CONSOLIDATED** FINANCIAL STATEMENTS FOR THE YEAR ENDED 30 JUNE 2023

| Directors' Report                              | 116 |
|------------------------------------------------|-----|
| Independent Auditors' Report to the Members    | 118 |
| Consolidated Statement of Financial Position   | 123 |
| Consolidated Statement of Profit or Loss       | 124 |
| Consolidated Statement of Comprehensive Income | 125 |
| Consolidated Statement of Changes in Equity    | 126 |
| Consolidated Statement of Cash Flows           | 127 |
| Notes to the Consolidated Financial Statements | 128 |

## Directors' Report to the Shareholders To the Members of Sapphire Textile Mills Limited

**Report on the Audit of the Consolidated Financial Statements** 

On behalf of Board of Directors of Holding Company of Sapphire Wind Power Company Limited, Sapphire Retail Limited, Triconboston Consulting Corporation (Private) Limited, Sapphire International APS, Designtex (SMC-Private) Limited, Sapphire Real Estate (Private) Limited, Sapphire Chemicals (Private) Limited, Sapphire Green Energy (Private) Limited and Creek Properties (Private) Limited, it is our pleasure to present Directors' Report with Audited Consolidated Financial Statements for the year ended June 30, 2023.

#### Sapphire Wind Power Company Limited

The Company is 70% owned by Sapphire Textile Mills Ltd and 30% by Bank Alfalah Limited. The Company has set up a wind farm with capacity of 52.80 MW at Jhimpir which started Commercial operations in November 2015 – the project is operating following best industry practices and is yielding satisfactory results.

#### Sapphire Retail Limited

Sapphire Retail Limited (SRL) is a wholly owned subsidiary of Sapphire Textile Mills Limited. The principal business of SRL is to operate "Sapphire" brand retail outlets for the sale of textile and other products. SRL is principally engaged in carrying out a business of trading of textile products and to buy, sell, import, export and processing through outside manufacturing facilities of textile goods and other allied products. SRL operates through retail outlets in Pakistan and e-stores. SRL operates 45 retail outlets throughout the country.

#### Tricon Boston Consulting Corporation (Private) Limited

Tricon Boston Consulting Corporation (Private) Limited is 57.125% owned by Sapphire Textile Mills Limited. The company was incorporated under the laws of Pakistan and operating 3 projects having capacity of 50 MW each in Jhimpir. All the three projects have successfully commenced commercial operation in September, 2018.

#### Sapphire International APS

Sapphire International APS is wholly owned subsidiary of Sapphire Textile Mills Limited and a limited liability Company incorporated in Denmark formed to strengthen exports.

#### Designtex SMC-Private Limited

Designtex SMC-Private Limited (the company) was incorporated as SMC Private Company limited by shares under Companies Act, 2017. It is wholly owned subsidiary of Sapphire Retail Limited which is wholly owned subsidiary of Sapphire Textile Mills Limited. The principal business of the company is manufacturing of textile and ancillary products.

#### Sapphire Real Estate (Private) Limited

Sapphire Real Estate (Private) Limited is a wholly owned subsidiary of Sapphire Textile Mills Limited and formed for the purpose of investment in real estate projects.

#### Sapphire Chemicals (Private) Limited

Sapphire Chemicals (Private) Limited is a wholly owned subsidiary and formed for the purpose of manufacture and sale of chemical products.

#### Sapphire Green Energy (Private) Limited

Sapphire Green Energy (Private) Limited a wholly owned subsidiary has been incorporated during the current year with the purpose to make investment in Renewable Energy Projects.

### **Directors' Report to the Shareholders** To the Members of Sapphire Textile Mills Limited

Report on the Audit of the Consolidated Financial Statements

#### Creek Properties (Private) Limited

Creek Properties (Private) Limited (the company) was incorporated in April 2022 as a private Company limited under Companies Act, 2017. During the current year, Sapphire Real Estate (Private) Limited has made further investment in the company and currently holds 65% shareholding of the company. Sapphire Real Estate (Private) Limited is wholly owned subsidiary of Sapphire Textile Mills Limited. The principal business of the company ny is marketing and development of real estate projects.

On behalf of the Board

Nu beau

NADEEM ABDULLAH CHIEF EXECUTIVE

DODD Lago

NABEEL ABDULLAH DIRECTOR

Lahore Dated: September 26, 2023

# INDEPENDENT AUDITOR'S REPORT To the Members of Sapphire Textile Mills Limited

**Report on the Audit of the Financial Statements** 

#### Opinion

We have audited the annexed consolidated financial statements of Sapphire Textile Mills Limited and its subsidiaries (the Group), which comprise the consolidated statement of financial position as at June 30, 2023, and the consolidated statement of profit or loss, the consolidated statement of other comprehensive income, the consolidated statement of changes in equity, the consolidated statement of cash flows for the year then ended, and notes to the consolidated financial statements, including a summary of significant accounting policies and other explanatory information.

In our opinion, consolidated financial statements give a true and fair view of the consolidated financial position of the Group as at June 30, 2023, and of its consolidated financial performance and its consolidated cash flows for the year then ended in accordance with the accounting and reporting standards as applicable in Pakistan.

#### **Basis for Opinion**

We conducted our audit in accordance with International Standards on Auditing (ISAs) as applicable in Pakistan. Our responsibilities under those standards are further described in the Auditor's Responsibilities for the Audit of the Consolidated Financial Statements section of our report. We are independent of the Group in accordance with the International Ethics Standards Board for Accountants' Code of Ethics for Professional Accountants as adopted by the Institute of Chartered Accountants of Pakistan (the Code), and we have fulfilled our other ethical responsibilities in accordance with the Code. We believe that the audit evidence we have obtained is sufficient and appropriate to provide a basis for our opinion.

#### Key Audit Matter

Key audit matters are those matters that, in our professional judgment, were of most significance in our audit of the consolidated financial statements of the current period. These matters were addressed in the context of our audit of the consolidated financial statements as a whole, and in forming our opinion thereon, and we do not provide a separate opinion on these matters. Following are the key audit matters:

| Sr.<br>No. | Key audit matter                                                                                                                                                                                                                                                                                                                                                                                                                                                                                                                                                                                                                                                                                                                                                                                                                                                                      | How the matter was addressed in our audit                                                                                                                                                                                                                                                                                                                                                                                                                                                                                                                                                                                                                                                                                                                                                                                                                                                                                                                                                                                                                                                                                                                                                                                                                                                                                                                                                                              |
|------------|---------------------------------------------------------------------------------------------------------------------------------------------------------------------------------------------------------------------------------------------------------------------------------------------------------------------------------------------------------------------------------------------------------------------------------------------------------------------------------------------------------------------------------------------------------------------------------------------------------------------------------------------------------------------------------------------------------------------------------------------------------------------------------------------------------------------------------------------------------------------------------------|------------------------------------------------------------------------------------------------------------------------------------------------------------------------------------------------------------------------------------------------------------------------------------------------------------------------------------------------------------------------------------------------------------------------------------------------------------------------------------------------------------------------------------------------------------------------------------------------------------------------------------------------------------------------------------------------------------------------------------------------------------------------------------------------------------------------------------------------------------------------------------------------------------------------------------------------------------------------------------------------------------------------------------------------------------------------------------------------------------------------------------------------------------------------------------------------------------------------------------------------------------------------------------------------------------------------------------------------------------------------------------------------------------------------|
| 1          | Capital expenditures<br>Refer note 6 to the financial statements.<br>The Group continued to invest in capital<br>projects with significant capital expenditure<br>incurred during the year ended June 30,<br>2023. The significant level of capital<br>expenditure requires consideration of the<br>nature of the costs incurred to ensure that<br>their capitalization in property, plant and<br>equipment meets the specific recognition<br>criteria as per the Group's accounting<br>policy.<br>Further, determining which costs meet the<br>criteria for capitalisation, capitalisation of<br>borrowing costs and related expenses and<br>the estimation of economic useful lives and<br>residual values assigned to property, plant<br>and equipment are the areas where<br>management judgement is involved.<br>For these reasons we considered it to be a<br>key audit matter. | <ul> <li>Our audit procedures included the following:</li> <li>Obtained an understanding of the design and implementation of management controls over capitalisation and performed tests of controls over authorization of capital expenditure and accuracy of its recording in the system.</li> <li>Assessed, on a sample basis, costs capitalized during the year by comparing the costs capitalised with the relevant underlying documentation, which included purchase agreements and invoices.</li> <li>Assessed whether the costs capitalized met the relevant criteria for capitalization as per the applicable financial reporting framework.</li> <li>Visited the mills where significant capital projects are ongoing to understand the nature of the projects.</li> <li>Checked the date of transferring capital work-in-progress to operating fixed assets by examining the completion certificates, on a sample basis.</li> <li>Reviewed the minutes of the meetings of the Board of Directors and Audit Committees to evaluate the completeness of management's consideration of any events that warranted changes to the useful economic lives.</li> <li>The adequacy of the disclosures presented in the consolidated financial statements regarding property, plant and equipment was also assessed, based on the applicable accounting standards and requirements of Companies Act, 2017.</li> </ul> |

| Sr.<br>No. | Description                                                                                                                                                                                                                                                                                                                                                                                                                                                                                                                                                                                                                                                                                                                                                                                                                                                                                                                                                                                | How the matter was addressed in our audit                                                                                                                                                                                                                                                                                                                                                                                                                                                                                                                                                                                                                                                                                                                                                                                                                                                                                                                                                                                                                                                                                                                                                                                                                        |
|------------|--------------------------------------------------------------------------------------------------------------------------------------------------------------------------------------------------------------------------------------------------------------------------------------------------------------------------------------------------------------------------------------------------------------------------------------------------------------------------------------------------------------------------------------------------------------------------------------------------------------------------------------------------------------------------------------------------------------------------------------------------------------------------------------------------------------------------------------------------------------------------------------------------------------------------------------------------------------------------------------------|------------------------------------------------------------------------------------------------------------------------------------------------------------------------------------------------------------------------------------------------------------------------------------------------------------------------------------------------------------------------------------------------------------------------------------------------------------------------------------------------------------------------------------------------------------------------------------------------------------------------------------------------------------------------------------------------------------------------------------------------------------------------------------------------------------------------------------------------------------------------------------------------------------------------------------------------------------------------------------------------------------------------------------------------------------------------------------------------------------------------------------------------------------------------------------------------------------------------------------------------------------------|
| 2          | Valuation of stock-in-trade<br>The total value of stock in trade as at the<br>reporting date amounted to Rs.30.544 billion.<br>Stock in trade as at reporting date included<br>raw material and finished goods. Refer note<br>15 to the consolidated financial statements.<br>The valuation of finished goods at cost has<br>different components, which includes judgment<br>and assumptions in relation to the allocation<br>of labour and other various overheads which<br>are incurred in bringing the inventories to its<br>present location and conditions. Judgement<br>has also been exercised by the management<br>in determining the net realisable value (NRV)<br>of raw material and finished goods and in<br>determining the appropriate value of slow<br>moving and obsolete stocks.<br>We identified this matter as key in our audit<br>due to the judgement and assumption applied<br>by the Company in determining the cost and<br>NRV of stock in trade at the year-end. | <ul> <li>We assessed the appropriateness of management assumptions applied in calculating the value of stock in trade and validated the valuation by taking following steps:</li> <li>Assessed whether the Group's accounting policy for inventory valuation is in line with the applicable financial reporting standards.</li> <li>Attended the inventory count at the yearend and reconciled the physical inventory with the inventory lists provided to ensure the completeness of the data.</li> <li>Assessed the historical costs recorded in the inventory valuation by checking purchase invoices on sample basis.</li> <li>Tested the reasonability of assumptions applied by the management in the allocation of labour and other various overhead costs to the inventories.</li> <li>Assessed the management determination of NRV of raw material thereon by performing tests on the subsequent purchase price.</li> <li>Tested the cost of inventories for finished goods and performed NRV test to asses whether the cost of inventories exceeds their NRV, calculated by detailed review of subsequent sales invoices.</li> <li>We reviewed the Group's disclosure in the consolidated financial statement in respect of stock in trade.</li> </ul> |
| 3          | Revenue recognition<br>The principal activity of the Group is to<br>manufacture and sale of yarn, fabrics,<br>clothing, home textile products and electricity.<br>Revenue from sale of goods is recognised as<br>or when performance obligations are satisfied<br>by transferring control of promised goods to<br>customer, and control is transferred at a point<br>in time. Revenue is measured at fair value of<br>the consideration received or receivable and<br>the payment is typically due on the satisfaction<br>of performance obligation.<br>We considered revenue recognition as a key<br>audit matter due to revenue being one of the<br>key performance indicators of the Group and<br>due to the reason that revenue increased<br>significantly as compared to last year. In<br>addition, revenue was also considered as an<br>area of significant audit risk as part of the audit<br>process.                                                                              | <ul> <li>Our audit procedures included the following:</li> <li>Assessed the design, implementation and operating effectiveness of the key internal controls involved in revenue recognition.</li> <li>Performed testing of revenue transactions on a sample basis with underlying documentation including dispatch documents and sales invoices.</li> <li>Tested on a sample basis, specific revenue transactions recorded before and after the reporting date with underlying documentation to assess whether revenue was recognised in the correct period.</li> <li>Performed audit procedures to analyse variation in the price and quantity sold during the year.</li> <li>Performed recalculations of discounts as per the Group's policy on test basis.</li> <li>Understood and evaluated the accounting policy with respect to revenue recognition.</li> </ul>                                                                                                                                                                                                                                                                                                                                                                                            |

#### Information Other than the Financial Statements and Auditors' Report thereon

Management is responsible for the other information. The other information comprises the information included in the Annual Report, but does not include the consolidated financial statements and our auditors' report thereon.

Our opinion on the consolidated financial statements does not cover the other information and we do not express any form of assurance conclusion thereon.

In connection with our audit of the consolidated financial statements, our responsibility is to read the other information and, in doing so, consider whether the other information is materially inconsistent with the consolidated financial statements or our knowledge obtained in the audit or otherwise appears to be materially misstated. If, based on the work we have performed, we conclude that there is a material misstatement of this other information, we are required to report that fact. We have nothing to report in this regard.

#### Responsibilities of Management and Board of Directors for the Financial Statements

Management is responsible for the preparation and fair presentation of the consolidated financial statements in accordance with the accounting and reporting standards as applicable in Pakistan and Companies Act, 2017 and for such internal control as management determines is necessary to enable the preparation of consolidated financial statements that are free from material misstatement, whether due to fraud or error.

In preparing the consolidated financial statements, management is responsible for assessing the Group's ability to continue as a going concern, disclosing, as applicable, matters related to going concern and using the going concern basis of accounting unless management either intends to liquidate the Group or to cease operations, or has no realistic alternative but to do so.

The Board of directors is responsible for overseeing the Group's financial reporting process.

#### Auditors' Responsibilities for the Audit of the Financial Statements

Our objectives are to obtain reasonable assurance about whether the consolidated financial statements as a whole are free from material misstatement, whether due to fraud or error, and to issue an auditors' report that includes our opinion. Reasonable assurance is a high level of assurance, but is not a guarantee that an audit conducted in accordance with ISAs as applicable in Pakistan will always detect a material misstatement when it exists. Misstatements can arise from fraud or error and are considered material if, individually or in the aggregate, they could reasonably be expected to influence the economic decisions of users taken on the basis of these consolidated financial statements.

As part of an audit in accordance with ISAs as applicable in Pakistan, we exercise professional judgment and maintain professional skepticism throughout the audit. We also:

- Identify and assess the risks of material misstatement of the consolidated financial statements, whether
  due to fraud or error, design and perform audit procedures responsive to those risks, and obtain audit
  evidence that is sufficient and appropriate to provide a basis for our opinion. The risk of not detecting a
  material misstatement resulting from fraud is higher than for one resulting from error, as fraud may involve
  collusion, forgery, intentional omissions, misrepresentations, or the override of internal control.
- Obtain an understanding of internal control relevant to the audit in order to design audit procedures that are appropriate in the circumstances, but not for the purpose of expressing an opinion on the effectiveness of the Group's internal control.
- Evaluate the appropriateness of accounting policies used and the reasonableness of accounting estimates and related disclosures made by management.
- Conclude on the appropriateness of management's use of the going concern basis of accounting and, based on the audit evidence obtained, whether a material uncertainty exists related to events or conditions that may cast significant doubt on the Group's ability to continue as a going concern.

If we conclude that a material uncertainty exists, we are required to draw attention in our auditors' report to the related disclosures in the consolidated financial statements or, if such disclosures are inadequate, to modify our opinion. Our conclusions are based on the audit evidence obtained upto the date of our auditors' report. However, future events or conditions may cause the Group to cease to continue as a going concern.

- Evaluate the overall presentation, structure and content of the consolidated financial statements, including the disclosures, and whether the consolidated financial statements represent the underlying transactions and events in a manner that achieves fair presentation.
- Obtain sufficient appropriate audit evidence regarding the financial information of the entities or business activities within the Group to express an opinion on the consolidated financial statements. We are responsible for the direction, supervision and performance of the group audit. We remain solely responsible for our audit opinion.

We communicate with the board of directors regarding, among other matters, the planned scope and timing of the audit and significant audit findings, including any significant deficiencies in internal control that we identify during our audit.

We also provide the board of directors with a statement that we have complied with relevant ethical requirements regarding independence, and to communicate with them all relationships and other matters that may reasonably be thought to bear on our independence, and where applicable, related safeguards.

From the matters communicated with the Board of Directors, we determine those matters that were of most significance in the audit of the consolidated financial statements of the current period and are therefore the key audit matters. We describe these matters in our auditors' report unless law or regulation precludes public disclosure about the matter or when, in extremely rare circumstances, we determine that a matter should not be communicated in our report because the adverse consequences of doing so would reasonably be expected to outweigh the public interest benefits of such communication.

#### Other Matter

The consolidated financial statements for the Group for the year ended June 30, 2022 were audited by another firm of chartered accountants who expressed unmodified opinion on those financial statements on October 03, 2022.

The Engagement partner on the audit resulting in this independent auditors' report is Osman Hameed Chaudhri.

Shinewing Homed Chandlin's co-

SHINEWING HAMEED CHAUDHRI & CO. CHARTERED ACCOUNTANTS

Lahore: 03 October 2023 UDIN: AR2023101042PJI6u0pk

# CONSOLIDATED STATEMENT OF FINANCIAL POSITION AS AT 30 JUNE 2023

|                                                                                                                                                                                                                                                                                                                                                                                                                                                                                                                                                                                                                                                                                                                                                                                                                                                                                                                                                                                                                                                                                                                                                                                                                                                                                                                                                                                                                                                                                                                                                                                                                                                                                                                                                                                                                                                                                    |        | 0000                              | (Restated)                       |
|------------------------------------------------------------------------------------------------------------------------------------------------------------------------------------------------------------------------------------------------------------------------------------------------------------------------------------------------------------------------------------------------------------------------------------------------------------------------------------------------------------------------------------------------------------------------------------------------------------------------------------------------------------------------------------------------------------------------------------------------------------------------------------------------------------------------------------------------------------------------------------------------------------------------------------------------------------------------------------------------------------------------------------------------------------------------------------------------------------------------------------------------------------------------------------------------------------------------------------------------------------------------------------------------------------------------------------------------------------------------------------------------------------------------------------------------------------------------------------------------------------------------------------------------------------------------------------------------------------------------------------------------------------------------------------------------------------------------------------------------------------------------------------------------------------------------------------------------------------------------------------|--------|-----------------------------------|----------------------------------|
|                                                                                                                                                                                                                                                                                                                                                                                                                                                                                                                                                                                                                                                                                                                                                                                                                                                                                                                                                                                                                                                                                                                                                                                                                                                                                                                                                                                                                                                                                                                                                                                                                                                                                                                                                                                                                                                                                    | Note   | 2023<br>Rupees                    | 2022<br>Rupees                   |
|                                                                                                                                                                                                                                                                                                                                                                                                                                                                                                                                                                                                                                                                                                                                                                                                                                                                                                                                                                                                                                                                                                                                                                                                                                                                                                                                                                                                                                                                                                                                                                                                                                                                                                                                                                                                                                                                                    | Note   | Tupees                            | Паресо                           |
| ASSETS                                                                                                                                                                                                                                                                                                                                                                                                                                                                                                                                                                                                                                                                                                                                                                                                                                                                                                                                                                                                                                                                                                                                                                                                                                                                                                                                                                                                                                                                                                                                                                                                                                                                                                                                                                                                                                                                             |        |                                   |                                  |
| Non current assets                                                                                                                                                                                                                                                                                                                                                                                                                                                                                                                                                                                                                                                                                                                                                                                                                                                                                                                                                                                                                                                                                                                                                                                                                                                                                                                                                                                                                                                                                                                                                                                                                                                                                                                                                                                                                                                                 |        |                                   | 77 400 400 000                   |
| Property, plant and equipment                                                                                                                                                                                                                                                                                                                                                                                                                                                                                                                                                                                                                                                                                                                                                                                                                                                                                                                                                                                                                                                                                                                                                                                                                                                                                                                                                                                                                                                                                                                                                                                                                                                                                                                                                                                                                                                      | 6      | 90,519,780,639                    | 77,166,190,090                   |
| Investment property                                                                                                                                                                                                                                                                                                                                                                                                                                                                                                                                                                                                                                                                                                                                                                                                                                                                                                                                                                                                                                                                                                                                                                                                                                                                                                                                                                                                                                                                                                                                                                                                                                                                                                                                                                                                                                                                |        | 1,653,687,487                     | 31,750,000                       |
| Intangible assets                                                                                                                                                                                                                                                                                                                                                                                                                                                                                                                                                                                                                                                                                                                                                                                                                                                                                                                                                                                                                                                                                                                                                                                                                                                                                                                                                                                                                                                                                                                                                                                                                                                                                                                                                                                                                                                                  | 8<br>9 | 490,399,716                       | 469,998,745                      |
| Exploration and evaluation assets                                                                                                                                                                                                                                                                                                                                                                                                                                                                                                                                                                                                                                                                                                                                                                                                                                                                                                                                                                                                                                                                                                                                                                                                                                                                                                                                                                                                                                                                                                                                                                                                                                                                                                                                                                                                                                                  |        | 112,928,274                       | -                                |
| Long-term investments                                                                                                                                                                                                                                                                                                                                                                                                                                                                                                                                                                                                                                                                                                                                                                                                                                                                                                                                                                                                                                                                                                                                                                                                                                                                                                                                                                                                                                                                                                                                                                                                                                                                                                                                                                                                                                                              | 10     | 4,592,122,800                     | 5,258,293,418                    |
| Long-term loans and advances                                                                                                                                                                                                                                                                                                                                                                                                                                                                                                                                                                                                                                                                                                                                                                                                                                                                                                                                                                                                                                                                                                                                                                                                                                                                                                                                                                                                                                                                                                                                                                                                                                                                                                                                                                                                                                                       | 11     | 247,836,567                       | 292,698,547                      |
| Long-term deposits                                                                                                                                                                                                                                                                                                                                                                                                                                                                                                                                                                                                                                                                                                                                                                                                                                                                                                                                                                                                                                                                                                                                                                                                                                                                                                                                                                                                                                                                                                                                                                                                                                                                                                                                                                                                                                                                 | 12     | 150,223,917                       | 114,109,512                      |
| Deferred tax asset                                                                                                                                                                                                                                                                                                                                                                                                                                                                                                                                                                                                                                                                                                                                                                                                                                                                                                                                                                                                                                                                                                                                                                                                                                                                                                                                                                                                                                                                                                                                                                                                                                                                                                                                                                                                                                                                 | 13     | 102,668,565<br>97,869,647,965     | 92,821,774<br>83,425,862,086     |
| Ourseast and a feature of the second se |        | 97,009,047,905                    | 03,423,002,000                   |
| Current assets<br>Stores, spares and loose tools                                                                                                                                                                                                                                                                                                                                                                                                                                                                                                                                                                                                                                                                                                                                                                                                                                                                                                                                                                                                                                                                                                                                                                                                                                                                                                                                                                                                                                                                                                                                                                                                                                                                                                                                                                                                                                   | 14     | 902,029,694                       | 804,637,645                      |
| Stock in trade                                                                                                                                                                                                                                                                                                                                                                                                                                                                                                                                                                                                                                                                                                                                                                                                                                                                                                                                                                                                                                                                                                                                                                                                                                                                                                                                                                                                                                                                                                                                                                                                                                                                                                                                                                                                                                                                     | 15     | 30,544,789,090                    | 29,176,060,624                   |
| Trade debts                                                                                                                                                                                                                                                                                                                                                                                                                                                                                                                                                                                                                                                                                                                                                                                                                                                                                                                                                                                                                                                                                                                                                                                                                                                                                                                                                                                                                                                                                                                                                                                                                                                                                                                                                                                                                                                                        | 16     | 18,871,242,909                    | 19,669,449,405                   |
| Loans and advances                                                                                                                                                                                                                                                                                                                                                                                                                                                                                                                                                                                                                                                                                                                                                                                                                                                                                                                                                                                                                                                                                                                                                                                                                                                                                                                                                                                                                                                                                                                                                                                                                                                                                                                                                                                                                                                                 | 10     | 387,542,942                       | 200,574,305                      |
| Trade deposits and short term prepayments                                                                                                                                                                                                                                                                                                                                                                                                                                                                                                                                                                                                                                                                                                                                                                                                                                                                                                                                                                                                                                                                                                                                                                                                                                                                                                                                                                                                                                                                                                                                                                                                                                                                                                                                                                                                                                          | 18     | 166,555,404                       | 143.866.467                      |
| Other receivables                                                                                                                                                                                                                                                                                                                                                                                                                                                                                                                                                                                                                                                                                                                                                                                                                                                                                                                                                                                                                                                                                                                                                                                                                                                                                                                                                                                                                                                                                                                                                                                                                                                                                                                                                                                                                                                                  | 19     | 1,592,848,230                     | 1,298,723,203                    |
| Short-term investments                                                                                                                                                                                                                                                                                                                                                                                                                                                                                                                                                                                                                                                                                                                                                                                                                                                                                                                                                                                                                                                                                                                                                                                                                                                                                                                                                                                                                                                                                                                                                                                                                                                                                                                                                                                                                                                             | 20     | 1,555,735,401                     | 2,988,280,554                    |
| Tax refunds due from Government                                                                                                                                                                                                                                                                                                                                                                                                                                                                                                                                                                                                                                                                                                                                                                                                                                                                                                                                                                                                                                                                                                                                                                                                                                                                                                                                                                                                                                                                                                                                                                                                                                                                                                                                                                                                                                                    | 20     | 5,076,764,070                     | 4,022,097,531                    |
| Cash and bank balances                                                                                                                                                                                                                                                                                                                                                                                                                                                                                                                                                                                                                                                                                                                                                                                                                                                                                                                                                                                                                                                                                                                                                                                                                                                                                                                                                                                                                                                                                                                                                                                                                                                                                                                                                                                                                                                             | 22     | 14,542,732,395                    | 7,896,636,821                    |
| Odsh and Dank Dalances                                                                                                                                                                                                                                                                                                                                                                                                                                                                                                                                                                                                                                                                                                                                                                                                                                                                                                                                                                                                                                                                                                                                                                                                                                                                                                                                                                                                                                                                                                                                                                                                                                                                                                                                                                                                                                                             |        | 73,640,240,135                    | 66,200,326,555                   |
|                                                                                                                                                                                                                                                                                                                                                                                                                                                                                                                                                                                                                                                                                                                                                                                                                                                                                                                                                                                                                                                                                                                                                                                                                                                                                                                                                                                                                                                                                                                                                                                                                                                                                                                                                                                                                                                                                    |        | 10,040,240,100                    | 00,200,020,000                   |
| TOTAL ASSETS                                                                                                                                                                                                                                                                                                                                                                                                                                                                                                                                                                                                                                                                                                                                                                                                                                                                                                                                                                                                                                                                                                                                                                                                                                                                                                                                                                                                                                                                                                                                                                                                                                                                                                                                                                                                                                                                       |        | 171,509,888,100                   | 149,626,188,641                  |
|                                                                                                                                                                                                                                                                                                                                                                                                                                                                                                                                                                                                                                                                                                                                                                                                                                                                                                                                                                                                                                                                                                                                                                                                                                                                                                                                                                                                                                                                                                                                                                                                                                                                                                                                                                                                                                                                                    |        |                                   |                                  |
| EQUITY AND LIABILITIES                                                                                                                                                                                                                                                                                                                                                                                                                                                                                                                                                                                                                                                                                                                                                                                                                                                                                                                                                                                                                                                                                                                                                                                                                                                                                                                                                                                                                                                                                                                                                                                                                                                                                                                                                                                                                                                             |        |                                   |                                  |
| Share capital and reserves<br>Authorised share capital                                                                                                                                                                                                                                                                                                                                                                                                                                                                                                                                                                                                                                                                                                                                                                                                                                                                                                                                                                                                                                                                                                                                                                                                                                                                                                                                                                                                                                                                                                                                                                                                                                                                                                                                                                                                                             |        |                                   |                                  |
| 35,000,000 ordinary shares of Rs.10 each                                                                                                                                                                                                                                                                                                                                                                                                                                                                                                                                                                                                                                                                                                                                                                                                                                                                                                                                                                                                                                                                                                                                                                                                                                                                                                                                                                                                                                                                                                                                                                                                                                                                                                                                                                                                                                           |        | 350,000,000                       | 350,000,000                      |
|                                                                                                                                                                                                                                                                                                                                                                                                                                                                                                                                                                                                                                                                                                                                                                                                                                                                                                                                                                                                                                                                                                                                                                                                                                                                                                                                                                                                                                                                                                                                                                                                                                                                                                                                                                                                                                                                                    |        |                                   |                                  |
| Issued, subscribed and paid-up capital                                                                                                                                                                                                                                                                                                                                                                                                                                                                                                                                                                                                                                                                                                                                                                                                                                                                                                                                                                                                                                                                                                                                                                                                                                                                                                                                                                                                                                                                                                                                                                                                                                                                                                                                                                                                                                             | 23     | 216,897,910                       | 216,897,910                      |
| Reserves                                                                                                                                                                                                                                                                                                                                                                                                                                                                                                                                                                                                                                                                                                                                                                                                                                                                                                                                                                                                                                                                                                                                                                                                                                                                                                                                                                                                                                                                                                                                                                                                                                                                                                                                                                                                                                                                           | 24     | 46,501,399,410                    | 40,006,510,729                   |
| Equity attributable to equity holders of the parent                                                                                                                                                                                                                                                                                                                                                                                                                                                                                                                                                                                                                                                                                                                                                                                                                                                                                                                                                                                                                                                                                                                                                                                                                                                                                                                                                                                                                                                                                                                                                                                                                                                                                                                                                                                                                                |        | 46,718,297,320                    | 40,223,408,639                   |
| Non-controlling interests                                                                                                                                                                                                                                                                                                                                                                                                                                                                                                                                                                                                                                                                                                                                                                                                                                                                                                                                                                                                                                                                                                                                                                                                                                                                                                                                                                                                                                                                                                                                                                                                                                                                                                                                                                                                                                                          |        | 16,209,725,347                    | 12,893,807,201                   |
| TOTAL EQUITY                                                                                                                                                                                                                                                                                                                                                                                                                                                                                                                                                                                                                                                                                                                                                                                                                                                                                                                                                                                                                                                                                                                                                                                                                                                                                                                                                                                                                                                                                                                                                                                                                                                                                                                                                                                                                                                                       |        | 62,928,022,667                    | 53,117,215,840                   |
| Non current liabilities                                                                                                                                                                                                                                                                                                                                                                                                                                                                                                                                                                                                                                                                                                                                                                                                                                                                                                                                                                                                                                                                                                                                                                                                                                                                                                                                                                                                                                                                                                                                                                                                                                                                                                                                                                                                                                                            |        |                                   |                                  |
| Long-term loans and other payables                                                                                                                                                                                                                                                                                                                                                                                                                                                                                                                                                                                                                                                                                                                                                                                                                                                                                                                                                                                                                                                                                                                                                                                                                                                                                                                                                                                                                                                                                                                                                                                                                                                                                                                                                                                                                                                 | 25     | 57,392,418,645                    | 50,713,253,403                   |
| Lease liabilities                                                                                                                                                                                                                                                                                                                                                                                                                                                                                                                                                                                                                                                                                                                                                                                                                                                                                                                                                                                                                                                                                                                                                                                                                                                                                                                                                                                                                                                                                                                                                                                                                                                                                                                                                                                                                                                                  | 26     | 2,434,828,151                     | 2,762,262,751                    |
| Deferred income - Government grant                                                                                                                                                                                                                                                                                                                                                                                                                                                                                                                                                                                                                                                                                                                                                                                                                                                                                                                                                                                                                                                                                                                                                                                                                                                                                                                                                                                                                                                                                                                                                                                                                                                                                                                                                                                                                                                 | 27     | 301,695,117                       | 376,597,594                      |
| Staff retirement benefit - gratuity                                                                                                                                                                                                                                                                                                                                                                                                                                                                                                                                                                                                                                                                                                                                                                                                                                                                                                                                                                                                                                                                                                                                                                                                                                                                                                                                                                                                                                                                                                                                                                                                                                                                                                                                                                                                                                                | 28     | 499,560,048                       | 383,178,025                      |
|                                                                                                                                                                                                                                                                                                                                                                                                                                                                                                                                                                                                                                                                                                                                                                                                                                                                                                                                                                                                                                                                                                                                                                                                                                                                                                                                                                                                                                                                                                                                                                                                                                                                                                                                                                                                                                                                                    |        | 60,628,501,961                    | 54,235,291,773                   |
| Current liabilities                                                                                                                                                                                                                                                                                                                                                                                                                                                                                                                                                                                                                                                                                                                                                                                                                                                                                                                                                                                                                                                                                                                                                                                                                                                                                                                                                                                                                                                                                                                                                                                                                                                                                                                                                                                                                                                                | 20     | 10 500 600 001                    | 11 070 071 000                   |
| Trade and other payables                                                                                                                                                                                                                                                                                                                                                                                                                                                                                                                                                                                                                                                                                                                                                                                                                                                                                                                                                                                                                                                                                                                                                                                                                                                                                                                                                                                                                                                                                                                                                                                                                                                                                                                                                                                                                                                           | 29     | 13,520,682,821                    | 11,378,271,923                   |
| Contract liabilities                                                                                                                                                                                                                                                                                                                                                                                                                                                                                                                                                                                                                                                                                                                                                                                                                                                                                                                                                                                                                                                                                                                                                                                                                                                                                                                                                                                                                                                                                                                                                                                                                                                                                                                                                                                                                                                               | 30     | 1,728,781,102                     | 1,563,552,959                    |
| Accrued mark-up                                                                                                                                                                                                                                                                                                                                                                                                                                                                                                                                                                                                                                                                                                                                                                                                                                                                                                                                                                                                                                                                                                                                                                                                                                                                                                                                                                                                                                                                                                                                                                                                                                                                                                                                                                                                                                                                    | 31     | 1,541,612,059                     | 808,727,767                      |
| Short-term borrowings                                                                                                                                                                                                                                                                                                                                                                                                                                                                                                                                                                                                                                                                                                                                                                                                                                                                                                                                                                                                                                                                                                                                                                                                                                                                                                                                                                                                                                                                                                                                                                                                                                                                                                                                                                                                                                                              | 32     | 17,363,805,610                    | 18,212,581,522                   |
| Current portion of long-term liabilities<br>Unclaimed dividend                                                                                                                                                                                                                                                                                                                                                                                                                                                                                                                                                                                                                                                                                                                                                                                                                                                                                                                                                                                                                                                                                                                                                                                                                                                                                                                                                                                                                                                                                                                                                                                                                                                                                                                                                                                                                     | 33     | 13,796,699,529                    | 10,308,316,306                   |
|                                                                                                                                                                                                                                                                                                                                                                                                                                                                                                                                                                                                                                                                                                                                                                                                                                                                                                                                                                                                                                                                                                                                                                                                                                                                                                                                                                                                                                                                                                                                                                                                                                                                                                                                                                                                                                                                                    |        | 1,782,351                         | 2,230,551                        |
|                                                                                                                                                                                                                                                                                                                                                                                                                                                                                                                                                                                                                                                                                                                                                                                                                                                                                                                                                                                                                                                                                                                                                                                                                                                                                                                                                                                                                                                                                                                                                                                                                                                                                                                                                                                                                                                                                    |        | 47,953,363,472<br>108,581,865,433 | 42,273,681,028<br>96,508,972,801 |
|                                                                                                                                                                                                                                                                                                                                                                                                                                                                                                                                                                                                                                                                                                                                                                                                                                                                                                                                                                                                                                                                                                                                                                                                                                                                                                                                                                                                                                                                                                                                                                                                                                                                                                                                                                                                                                                                                    | 34     | 100,001,000,403                   | 30,000,972,001                   |
| CONTINGENCIES AND COMMITMENTS                                                                                                                                                                                                                                                                                                                                                                                                                                                                                                                                                                                                                                                                                                                                                                                                                                                                                                                                                                                                                                                                                                                                                                                                                                                                                                                                                                                                                                                                                                                                                                                                                                                                                                                                                                                                                                                      | 34     | 171,509,888,100                   | 149,626,188,641                  |
| TOTAL EQUITY AND LIABILITIES                                                                                                                                                                                                                                                                                                                                                                                                                                                                                                                                                                                                                                                                                                                                                                                                                                                                                                                                                                                                                                                                                                                                                                                                                                                                                                                                                                                                                                                                                                                                                                                                                                                                                                                                                                                                                                                       |        | 111,000,000,100                   | 143,020,100,041                  |

Nu luce

Chief Executive Officer

60000 6000

Director

Chief Financial Officer

# CONSOLIDATED STATEMENT OF PROFIT OR LOSS FOR THE YEAR ENDED 30 JUNE 2023

|                                         | Note | 2023<br>Rupees   | (Restated)<br>2022<br>Rupees |
|-----------------------------------------|------|------------------|------------------------------|
| Net turnover                            | 35   | 109,496,981,039  | 90,646,435,432               |
| Cost of sales                           | 36   | (80,143,163,963) | (63,081,135,141)             |
| Gross profit                            |      | 29,353,817,076   | 27,565,300,291               |
| Distribution cost                       | 37   | (5,762,271,006)  | (5,003,021,452)              |
| Administrative expenses                 | 38   | (1,569,098,345)  | (1,308,751,217)              |
| Other operating expenses                | 39   | (934,514,088)    | (753,632,945)                |
| Other income                            | 40   | 1,300,305,858    | 1,090,364,022                |
| Profit from operations                  |      | 22,388,239,495   | 21,590,258,699               |
| Finance cost                            | 41   | (9,889,372,076)  | (5,256,565,939)              |
| Share of profit of associated companies |      | 326,936,588      | 419,882,348                  |
| Profit before taxation                  |      | 12,825,804,007   | 16,753,575,108               |
| Taxation                                | 42   | (2,102,646,545)  | (1,760,421,500)              |
| Profit after taxation                   |      | 10,723,157,462   | 14,993,153,608               |
| Attributable to:                        |      |                  |                              |
| Equity holders of the parent            |      | 7,450,195,757    | 11,561,996,054               |
| Non-controlling interests               |      | 3,272,961,705    | 3,431,157,554                |
|                                         |      | 10,723,157,462   | 14,993,153,608               |
| Earnings per share - basic and diluted  | 43   | 343.49           | 533.06                       |

Nuc hear

Chief Executive Officer

60000 load Director

Chief Financial Officer

# **CONSOLIDATED STATEMENT OF OTHER COMPREHENSIVE INCOME**

FOR THE YEAR ENDED 30 JUNE 2023

|                                                                                                          | 2023<br>Rupees                 | (Restated)<br>2022<br>Rupees      |
|----------------------------------------------------------------------------------------------------------|--------------------------------|-----------------------------------|
| Profit after taxation                                                                                    | 10,723,157,462                 | 14,993,153,608                    |
| Other comprehensive income                                                                               |                                |                                   |
| Items that may be reclassified to statement of<br>profit or loss subsequently                            |                                |                                   |
| Net - gain / (loss) on remeasurement of<br>forward foreign currency contracts                            | 66,407,961                     | (47,889,319)                      |
| Net - gain on remeasurement of<br>forward foreign currency contracts - associates                        | 1,067,571                      | 13,089                            |
|                                                                                                          | 67,475,532                     | (47,876,230)                      |
| Exchange difference on translation of -<br>foreign operations                                            | 203,964,831                    | 51,213,354                        |
| Items that will not be reclassified to statement of profit or loss subsequently                          |                                |                                   |
| Unrealised loss on equity instruments at fair value<br>through other comprehensive income<br>- long term | (654,795,600)                  | (1,068,902,649)                   |
| - short term                                                                                             | (316,846,986)                  | (499,118,969)                     |
| Unrealised loss on equity instruments at fair value through other comprehensive income - associates      | (971,642,586)<br>(8,326,013)   | (1,568,021,618)<br>(17,192,914)   |
| Realised gain on sale of investment at fair value through other comprehensive income                     | 40,895,292                     | _                                 |
| Actuarial (loss) / gain on re-measurement of<br>staff retirement benefit obligation - net of tax         | (40,642,376)                   | 17,037,942                        |
| Actuarial loss on re-measurement of<br>staff retirement benefit obligation - associates                  | (856,158)                      | (519,586)                         |
|                                                                                                          | (41,498,534)                   | 16,518,356                        |
| Total comprehensive income for the year<br>Attributable to:                                              | (979,715,683)<br>9,809,849,740 | (1,568,176,590)<br>13,377,087,699 |
| Equity holders of the parent                                                                             | 6,536,888,035                  | 9,945,930,145                     |
| Non-controlling interests                                                                                | 3,272,961,705<br>9,809,849,740 | 3,431,157,554<br>13,377,087,699   |

Nu lean

Chief Executive Officer

0000 10000 d Director

Chief Financial Officer

# CONSOLIDATED STATEMENT OF CASH FLOWS FOR THE YEAR ENDED 30 JUNE 2023

|                                                                        | Note | 2023<br>Rupees   | (Restated)<br>2022<br>Rupees |
|------------------------------------------------------------------------|------|------------------|------------------------------|
|                                                                        |      |                  |                              |
| CASH FLOWS FROM OPERATING ACTIVITIES<br>Cash generated from operations | 44   | 29,098,531,940   | 8,217,136,272                |
| Change in long term loans, advances and deposits                       |      | 8,747,575        | (215,798,299)                |
| Finance cost paid                                                      |      | (8,834,607,400)  | (4,388,112,363)              |
| Taxes paid                                                             |      | (3,388,363,461)  | (3,754,737,228)              |
| Staff retirement benefit paid                                          |      | (140,896,404)    | (94,850,843)                 |
| Net cash generated from / (used in) operating activities               |      | 16,743,412,250   | (236,362,461)                |
| CASH FLOWS FROM INVESTING ACTIVITIES                                   |      |                  |                              |
| Fixed capital expenditure                                              |      | (6,630,163,387)  | (7,152,728,639)              |
| Purchase of intangibles                                                |      | (35,122,794)     | (17,213,981)                 |
| Purchase of investment property                                        |      | (1,621,937,487)  | -                            |
| Exploration and evaluation expenditure                                 |      | (112,928,274)    | -                            |
| Proceeds from disposal of operating fixed assets                       |      | 113,390,761      | 164,789,203                  |
| Proceeds from disposal of capital work in process                      |      | -                | 500,000,000                  |
| Proceeds from disposal of right-of-use assets                          |      | -                | 329,979,484                  |
| Acquisition of subsidiary                                              |      | (846,044,544)    | -                            |
| Investments in shares and certificates                                 |      | 1,237,006,684    | (290,091,075)                |
| Proceeds from sale of equity instrument                                |      | 1,452,851,320    | -                            |
| Rental income received                                                 |      | 11,721,643       | 5,526,020                    |
| Dividend income received - others                                      |      | 598,039,413      | 697,251,942                  |
| Dividend income received - associates                                  |      | 311,186,781      | 10,579,924                   |
| Interest income received                                               |      | 495,773,486      | 167,399,835                  |
| Net cash used in investing activities                                  |      | (5,026,226,398)  | (5,584,507,287)              |
| CASH FLOWS FROM FINANCING ACTIVITIES                                   |      |                  |                              |
| Long term finances - obtained                                          |      | 5,034,219,107    | 4,576,917,082                |
| - repaid                                                               |      | (10,581,927,931) | (8,731,186,921)              |
| Exchange gain on translation of foreign subsidiary                     |      | 20,341,748       | 7,100,744                    |
| Dividend paid                                                          |      | (805,114,946)    | (1,673,121,063)              |
| Short term borrowings - net                                            |      | (848,775,912)    | 10,304,817,289               |
| Lease liabilities                                                      |      | (732,007,678)    | (650,200,076)                |
| Right shares issued by SRESL (Subsidary Company) to NCI                |      | 87,500,000       | -                            |
| Net cash (used in) / generated from financing activities               |      | (7,825,765,612)  | 3,834,327,055                |
| Net increase / (decrease) in cash and cash equivalents                 |      | 3,891,420,240    | (1,986,542,693)              |
| Net foreign exchange difference                                        |      | 2,754,675,334    | 1,113,647,057                |
| Cash and cash equivalents - at beginning of the year                   |      | 7,896,636,821    | 8,769,532,457                |
| Cash and cash equivalents - at end of the year                         |      | 14,542,732,395   | 7,896,636,821                |

Nue beau

Chief Executive Officer

60000 land Director

Chief Financial Officer

# CONSOLIDATED STATEMENT OF CHANGES IN EQUITY FOR THE YEAR ENDED 30 JUNE 2023

|                                                                                                                                                                                                                                                                                                                                                                                                                                                                                                                                                                                                                                                                                                                                                                                                                                                                                                                                                                                                                                                                                                                                                                                                                                                                                                                                                                                                                                                                                                                                                                                                                                                                                                                                                                                                                                                                                                                                                                                                                                                                                                                                |                                              |                  | Capital                     |                                                                             | Res                                                                    | Reserves                          | Revenue            |                                                |                                                    |                                            |                                                     |
|--------------------------------------------------------------------------------------------------------------------------------------------------------------------------------------------------------------------------------------------------------------------------------------------------------------------------------------------------------------------------------------------------------------------------------------------------------------------------------------------------------------------------------------------------------------------------------------------------------------------------------------------------------------------------------------------------------------------------------------------------------------------------------------------------------------------------------------------------------------------------------------------------------------------------------------------------------------------------------------------------------------------------------------------------------------------------------------------------------------------------------------------------------------------------------------------------------------------------------------------------------------------------------------------------------------------------------------------------------------------------------------------------------------------------------------------------------------------------------------------------------------------------------------------------------------------------------------------------------------------------------------------------------------------------------------------------------------------------------------------------------------------------------------------------------------------------------------------------------------------------------------------------------------------------------------------------------------------------------------------------------------------------------------------------------------------------------------------------------------------------------|----------------------------------------------|------------------|-----------------------------|-----------------------------------------------------------------------------|------------------------------------------------------------------------|-----------------------------------|--------------------|------------------------------------------------|----------------------------------------------------|--------------------------------------------|-----------------------------------------------------|
|                                                                                                                                                                                                                                                                                                                                                                                                                                                                                                                                                                                                                                                                                                                                                                                                                                                                                                                                                                                                                                                                                                                                                                                                                                                                                                                                                                                                                                                                                                                                                                                                                                                                                                                                                                                                                                                                                                                                                                                                                                                                                                                                | Issued,<br>subscribed and<br>paid-up capital | Share<br>premium | Fixed Assets<br>Replacement | Fair value<br>reserve of<br>financial asset<br>at fair value<br>through OCI | Unrealized<br>gain/(loss) on<br>translation<br>of foreign<br>operation | Cash flow<br>hedge<br>reserve     | General            | Unappropriated<br>profit                       | Sub-<br>total                                      | Non-Controlling<br>Interests               | Total                                               |
| Balance as at July 01, 2021                                                                                                                                                                                                                                                                                                                                                                                                                                                                                                                                                                                                                                                                                                                                                                                                                                                                                                                                                                                                                                                                                                                                                                                                                                                                                                                                                                                                                                                                                                                                                                                                                                                                                                                                                                                                                                                                                                                                                                                                                                                                                                    | 216,897,910                                  | 782,796,090      | 65,000,000                  | (1,002,685,997)                                                             | 88,330,770                                                             | R u p e e s -<br>(18,250,046)     | 1,330,000,000      | 29,090,007,957                                 | 30,335,198,774                                     | 10,811,024,647                             | 41,363,121,331                                      |
| Iransaction with owners of the Company<br>Final dividend related to the year ended<br>June 30, 2021 at the rate of Rs.15 per share                                                                                                                                                                                                                                                                                                                                                                                                                                                                                                                                                                                                                                                                                                                                                                                                                                                                                                                                                                                                                                                                                                                                                                                                                                                                                                                                                                                                                                                                                                                                                                                                                                                                                                                                                                                                                                                                                                                                                                                             | ı                                            |                  |                             | ı                                                                           |                                                                        |                                   |                    | (325,346,860)                                  | (325,346,860)                                      | I                                          | (325,346,860)                                       |
| First Interim dividend for the year ended -<br>June 30, 2022 @ Rs.0.61 per share-SWPCL                                                                                                                                                                                                                                                                                                                                                                                                                                                                                                                                                                                                                                                                                                                                                                                                                                                                                                                                                                                                                                                                                                                                                                                                                                                                                                                                                                                                                                                                                                                                                                                                                                                                                                                                                                                                                                                                                                                                                                                                                                         | I                                            | ı                | I                           | ı                                                                           | I                                                                      | ı                                 | ı                  | I                                              | ı                                                  | (60,000,000)                               | (60,000,000)                                        |
| Lirst Interim dividend for the year ended -<br>June 30, 2022 @ Rs.3.49 per share-TBCL                                                                                                                                                                                                                                                                                                                                                                                                                                                                                                                                                                                                                                                                                                                                                                                                                                                                                                                                                                                                                                                                                                                                                                                                                                                                                                                                                                                                                                                                                                                                                                                                                                                                                                                                                                                                                                                                                                                                                                                                                                          |                                              | I                | ı                           |                                                                             | 1                                                                      | ,                                 | I                  |                                                | ,                                                  | (1,243,375,000)                            | (1,243,375,000)                                     |
| second interim dividend for the year ended<br>June 30, 2022 @ Rs.0.46 per share-SWPCL<br>Total comprehensive income for the                                                                                                                                                                                                                                                                                                                                                                                                                                                                                                                                                                                                                                                                                                                                                                                                                                                                                                                                                                                                                                                                                                                                                                                                                                                                                                                                                                                                                                                                                                                                                                                                                                                                                                                                                                                                                                                                                                                                                                                                    | ı                                            |                  | ı                           | ı                                                                           | ı                                                                      | I                                 |                    |                                                | I                                                  | (45,000,000)                               | (45,000,000)                                        |
| year ended June 30, 2022<br>Profit for the year<br>Other comprehensive (loss) / income                                                                                                                                                                                                                                                                                                                                                                                                                                                                                                                                                                                                                                                                                                                                                                                                                                                                                                                                                                                                                                                                                                                                                                                                                                                                                                                                                                                                                                                                                                                                                                                                                                                                                                                                                                                                                                                                                                                                                                                                                                         |                                              |                  |                             | -<br>(1,585,214,532)<br>(1,585,214,532)                                     | -<br>51,213,354<br>51 213,354                                          | -<br>(47,876,230)<br>(47,876,230) |                    | 11,561,996,054<br>16,518,356<br>11 578 514 410 | 11,561,996,054<br>(1,565,359,052)<br>9 006,637,002 | 3,431,157,554<br>-<br>3 431 157 554        | 14,993,153,608<br>(1,565,359,052)<br>13 427 704 556 |
| Share of increase in reserves of associated companies under equity method                                                                                                                                                                                                                                                                                                                                                                                                                                                                                                                                                                                                                                                                                                                                                                                                                                                                                                                                                                                                                                                                                                                                                                                                                                                                                                                                                                                                                                                                                                                                                                                                                                                                                                                                                                                                                                                                                                                                                                                                                                                      | 1                                            |                  |                             |                                                                             |                                                                        | (0003/010/14)                     |                    | 21,813                                         | 21,813                                             |                                            | 21,813                                              |
| Balance as at June 30, 2022 - restated                                                                                                                                                                                                                                                                                                                                                                                                                                                                                                                                                                                                                                                                                                                                                                                                                                                                                                                                                                                                                                                                                                                                                                                                                                                                                                                                                                                                                                                                                                                                                                                                                                                                                                                                                                                                                                                                                                                                                                                                                                                                                         | 216,897,910                                  | 782,796,090      | 65,000,000                  | (2,587,900,529)                                                             | 139,544,124                                                            | (66,126,276)                      | 1,330,000,000      | 40,343,197,320                                 | 40,006,510,729                                     | 12,893,807,201                             | 53,117,215,840                                      |
| Transaction with owners of the Company<br>Final dividend related to the year ended<br>June 30, 2022 at the rate of Rs.10 per share<br>First 8 Second Interim dividend June 30 2023                                                                                                                                                                                                                                                                                                                                                                                                                                                                                                                                                                                                                                                                                                                                                                                                                                                                                                                                                                                                                                                                                                                                                                                                                                                                                                                                                                                                                                                                                                                                                                                                                                                                                                                                                                                                                                                                                                                                             |                                              | 1                | 1                           |                                                                             | 1                                                                      |                                   | 1                  | (216,897,910)                                  | (216,897,910)                                      | 1                                          | (216,897,910)                                       |
| RESULT A DECORT IN TRANSPORT OF A DECORT AND A DECORT A DECORTA A DECOR |                                              | I                | I                           | I                                                                           | 1                                                                      |                                   | I                  |                                                | 1                                                  | (132,000,000)                              | (132,000,000)                                       |
| @ Rs.0.6134 per share-SWPCL<br>Eret Interim children Linno 20, 2023                                                                                                                                                                                                                                                                                                                                                                                                                                                                                                                                                                                                                                                                                                                                                                                                                                                                                                                                                                                                                                                                                                                                                                                                                                                                                                                                                                                                                                                                                                                                                                                                                                                                                                                                                                                                                                                                                                                                                                                                                                                            | 1                                            | I                | 1                           | 1                                                                           | ł                                                                      | 1                                 | I                  | 1                                              | ł                                                  | (60,000,000)                               | (60,000,000)                                        |
| Rest. 11 per share-TBCL<br>Right shares state-TBCL<br>Right shares state-TBCL<br>Share of NCI arise at acquisition<br>Total comprehensive income for the                                                                                                                                                                                                                                                                                                                                                                                                                                                                                                                                                                                                                                                                                                                                                                                                                                                                                                                                                                                                                                                                                                                                                                                                                                                                                                                                                                                                                                                                                                                                                                                                                                                                                                                                                                                                                                                                                                                                                                       | 1 1 1                                        |                  |                             | 1 1 1                                                                       |                                                                        |                                   |                    | 1 1 1                                          | 1 1 1                                              | (395,768,836)<br>87,500,000<br>543,225,277 | (395,768,836)<br>87,500,000<br>543,225,277          |
| year ended June 30, 2023<br>Profit for the year<br>Other comprehensive (loss) / income                                                                                                                                                                                                                                                                                                                                                                                                                                                                                                                                                                                                                                                                                                                                                                                                                                                                                                                                                                                                                                                                                                                                                                                                                                                                                                                                                                                                                                                                                                                                                                                                                                                                                                                                                                                                                                                                                                                                                                                                                                         | · · ·                                        | · · ·            |                             | -<br>(979,968,599)                                                          | 203,964,831                                                            | 67,475,532                        |                    | 7,450,195,757<br>(41,498,534)                  | 7,450,195,757<br>(750,026,770)                     | 3,272,961,705<br>-                         | 10,723,157,462<br>(750,026,770)                     |
| Reclassification adjustment of realised<br>gain on sale of equity instrument at fair value<br>through other comprehensive income                                                                                                                                                                                                                                                                                                                                                                                                                                                                                                                                                                                                                                                                                                                                                                                                                                                                                                                                                                                                                                                                                                                                                                                                                                                                                                                                                                                                                                                                                                                                                                                                                                                                                                                                                                                                                                                                                                                                                                                               |                                              | 1 1              |                             | (979,968,599)<br>(40,895,292)                                               | 203,964,831                                                            | 67,475,532<br>-                   | 1 1                | 7,408,697,223<br>40,895,292                    | 6,700,168,987                                      | 3,272,961,705<br>-                         | 9,973,130,692<br>-                                  |
| Share of increase in reserves of associated<br>companies under equity method<br>Balance as at June 30, 2023                                                                                                                                                                                                                                                                                                                                                                                                                                                                                                                                                                                                                                                                                                                                                                                                                                                                                                                                                                                                                                                                                                                                                                                                                                                                                                                                                                                                                                                                                                                                                                                                                                                                                                                                                                                                                                                                                                                                                                                                                    | -<br>216,897,910                             | -<br>782,796,090 | -<br>65,000,000             | -<br>(3,608,764,420)                                                        | -<br>343,508,955                                                       | -<br>1,349,256                    | -<br>1,330,000,000 | 11,617,604<br>47,587,509,529                   | 11,617,604<br>46,501,399,410                       | -<br>16,209,725,347                        | 11,617,604<br>62,928,022,667                        |
| The amexed notes form an integral part of these consolidated financial statements.                                                                                                                                                                                                                                                                                                                                                                                                                                                                                                                                                                                                                                                                                                                                                                                                                                                                                                                                                                                                                                                                                                                                                                                                                                                                                                                                                                                                                                                                                                                                                                                                                                                                                                                                                                                                                                                                                                                                                                                                                                             | consolidated financia                        | al statements.   |                             |                                                                             |                                                                        |                                   |                    |                                                |                                                    |                                            |                                                     |
|                                                                                                                                                                                                                                                                                                                                                                                                                                                                                                                                                                                                                                                                                                                                                                                                                                                                                                                                                                                                                                                                                                                                                                                                                                                                                                                                                                                                                                                                                                                                                                                                                                                                                                                                                                                                                                                                                                                                                                                                                                                                                                                                |                                              |                  |                             |                                                                             |                                                                        |                                   |                    |                                                |                                                    |                                            |                                                     |
| ace here                                                                                                                                                                                                                                                                                                                                                                                                                                                                                                                                                                                                                                                                                                                                                                                                                                                                                                                                                                                                                                                                                                                                                                                                                                                                                                                                                                                                                                                                                                                                                                                                                                                                                                                                                                                                                                                                                                                                                                                                                                                                                                                       | ۲                                            |                  |                             | 00                                                                          | LOUGH Land                                                             |                                   |                    |                                                | X                                                  | Gunza                                      |                                                     |
| Chiaf Evenutive Officer                                                                                                                                                                                                                                                                                                                                                                                                                                                                                                                                                                                                                                                                                                                                                                                                                                                                                                                                                                                                                                                                                                                                                                                                                                                                                                                                                                                                                                                                                                                                                                                                                                                                                                                                                                                                                                                                                                                                                                                                                                                                                                        |                                              |                  |                             |                                                                             | Director                                                               |                                   |                    |                                                | Chief Fin                                          | Chief Einancial Officer                    |                                                     |

Chief Executive Officer

Chief Financial Officer

Director

#### 1. LEGAL STATUS AND OPERATIONS

Sapphire Textile Mills Limited (the Holding Company) was incorporated in Pakistan on 11 March 1969 as a public limited Company under the Companies Act, 1913 (now the Companies Act, 2017). The shares of the Company are listed on Pakistan Stock Exchange.

The Holding Company is principally engaged in manufacturing and sale of yarn, fabrics, home textile products, finishing, stitching and printing of fabrics. Following are the business units of the Holding Company along with their respective locations:

| Business unit                                                  | Location                                                                    |
|----------------------------------------------------------------|-----------------------------------------------------------------------------|
| Registered Office                                              |                                                                             |
| Karachi                                                        | 212, Cotton Exchange Building, I. I. Chundrigar Road, Karachi               |
| Lahore office                                                  | 4th Floor Tricon Corporate Center, 73-E Main Jail Road, Gulberg II, Lahore. |
| Production Plants                                              |                                                                             |
| Spinning                                                       | A-17, Site, Kotri                                                           |
| Spinning                                                       | A-84,Site Area, Nooriabad                                                   |
| Spinning                                                       | 63/64-KM, Multan Road, Jumber Khurd, Chunian, District Kasur.               |
| Spinning                                                       | 1.5-KM, Warburton Road, Feroze Wattoan, Sheikhupura                         |
| Weaving, Yarn Dyeing, Printing,<br>Processing and Home Textile | 2-KM, Warburton Road, Feroze Wattoan, Sheikhupura                           |
| Stitching                                                      | 1.5-KM, Off Defence Road, Bhubtian Chowk, Raiwind Road, Lahore.             |

#### 1.1 The Group consists of:

Sapphire Textile Mills Limited (the Holding Company)

| Subsidiary Companies                                                  | <b>2023</b><br>% of st | 2022<br> |
|-----------------------------------------------------------------------|------------------------|----------|
|                                                                       |                        | U        |
| (i) Sapphire Retail Limited - (SRL)                                   | 100%                   | 100%     |
| (ii) Sapphire Wind Power Company Limited - (SWPCL)                    | 70%                    | 70%      |
| (iii) Tricon Boston Consulting Corporation - (Private) Limited (TBCL) | 57.125%                | 57.125%  |
| (iv) Sapphire International ApS                                       | 100%                   | 100%     |
| (v) Sapphire Real Estate (Private) Limited - (SRESL)                  | 100%                   | 100%     |
| (vi) Sapphire Chemicals (Private) Limited - (SCPL)                    | 100%                   | 100%     |
| (vii) Sapphire Green Energy (Private) Limited - (SGEL)                | 100%                   | 100%     |
| (viii) Creek Properties (Private) Limited - (Subsidary of SRESL) CRPL | 65%                    | -        |
| (ix) DesignTex (SMC-Pvt.) Limited - (Subsidiary of SRL) DTL           | 100%                   | 100%     |

- (i) Sapphire Retail Limited (SRL) was incorporated in Pakistan as an unlisted public Company limited by shares under the Companies Ordinance, 1984 (now the Companies Act, 2017) on 11 June 2014. Its registered office is situated at 7 A/K Main Boulevard, Gulberg-II, Lahore. The principal business of SRL is to operate "Sapphire" brand retail outlets for the sale of textile and other products. SRL is principally engaged in carrying out a business of trading of textile products and to buy, sell, import, export and processing through outside manufacturing facilities of textile goods and other allied products. SRL operates through retail outlets in Pakistan and e-stores. SRL operates 45 retail outlets throughout the country.
- (ii) Sapphire Wind Power Company Limited (SWPCL) was incorporated in Pakistan as a public Company limited by shares under the Companies Ordinance, 1984 (now the Companies Act, 2017) on 27 December 2006. Its registered office is located at 212, Cotton Exchange Building, I.I. Chundrigar Road, Karachi and the its wind power plant has been set up at Jhimpir, District Thatta, Sindh on land that is leased to the Company by Alternative Energy Development Board ('AEDB'), Government of Pakistan.

SWPCL's principal objective is to carry on the business of supplying general electric power and to setup and operate wind power generation projects to generate, accumulate, distribute and supply electricity.

During the year on September 26, 2022 a fire incident has occured on one of the wind turbine generator (WTG-04) which has reduced the gross capicity to 51.20 MW from 52.80 MW. The Company has achieved Commercial Operations Date ('COD') on November 22, 2015. It has an Energy Purchase Agreement ('EPA') with its sole customer, Central Power Purchasing Agency Guarantee Limited ('CPPAGL') for twenty years which commenced from the COD.

(iii) Triconboston Consulting Corporation (Private) Limited (TBCL) was incorporated in Pakistan as a private Company limited by shares under the Companies Ordinance, 1984 (now the Companies Act, 2017) on 13 August 2012. Its principle objective is to carry on the business of supplying general electric power and to setup and operate wind power generation projects to generate, accumulate, distribute and supply electricity. Its registered office is located at 212, Cotton Exchange Building, I. I. Chundrigar Road, Karachi.

TBCL has set up three wind power station of each 49.735 MW gross capacity at Deh, Kohistan 7/1 Tapo Jhimpir, Taluka and District Thatta in the province of Sindh measuring 3,852 acres. It has achieved Commercial Operations Date ('COD') on 16 August 2018, 14 December 2018 and 11 December 2018 by Project A, B and C respectively (collectively defined as 'Projects'). It has also signed three Energy Purchase Agreement ('EPA') with its sole customer for its Projects, Central Power Purchaser Agency (Guarantee) Limited ('CPPA-G') for twenty years which commenced from the COD.

- (iv) Sapphire International APS a limited liability Company incorporated in Denmark is formed to strengthen exports of the Holding Company and is engaged in selling textiles. The Company was incorporated on 27 August 2019.
- (v) Sapphire Real Estate (Private) Limited is 100% owned subsidiary incorporated under the Companies Act, 2017 on October 12, 2021 with the purpose of investment in real estate projects. The registered office of the Company is situated at 7-A/K, Main Boulevard, Gulberg II, Lahore.
- (vi) Sapphire Chemicals (Private) Limited is a wholly owned subsidiary incorporated on 04 June, 2022 under the Companies Act, 2017. The principal line of business of the Company is to manufacture and sale of chemical products.
- (vii) Sapphire Green Energy (Private) Limited a wholly owned subsidiary has been incorporated during the current year with the purpose to make investment in Renewable Energy Projects.
- (viii) Creek Properties (Private) Limited (the Company) was incorporated in April 2022 as a private Company limited under Companies Act, 2017. During the current year, Sapphire Real Estate (Private) Limited has made further investment in the Company and currently holds 65% shareholding of the Company. Sapphire Real Estate (Private) Limited is wholly owned subsidiary of Sapphire Textile Mills Limited. The principal business of the Company is marketing and development of real estate projects.
- (ix) Designtex (SMC-Private) Limited was incorporated in Pakistan on 6 February 2020 as a single member Private Company and is wholly owned subsidiary of Sapphire Retail Limited. The Company is principally engaged in manufacturing of textile and ancillary products. The head office of the Company is located at 1.5KM, Defence Road, Bhobtian Chowk, Off Raiwind Road, Lahore.

#### 2. BASIS OF PREPARATION

#### 2.1 Statement of compliance

These consolidated financial statements have been prepared in accordance with the accounting and reporting standards as applicable in Pakistan. The accounting and reporting standards applicable in Pakistan comprise of:

- International Financial Reporting Standards (IFRS Standards) issued by the International Accounting Standards Board (IASB) as notified under the Companies Act, 2017 (the Act);
- Provisions of and directives issued under the Act.

Where provisions of and directives issued under the Act differ from the IFRS Standards, the provisions of and directives issued under the Act have been followed.

#### 2.2 Basis of measurement

These consolidated financial statements have been prepared under the historical cost convention, except for investment valued at fair value, derivative financial instruments which have been marked to market and staff retirement benefit - gratuity which is stated at present value of defined benefit obligation.

# NOTES TO THE CONSOLIDATED FINANCIAL STATEMENTS

#### FOR THE YEAR ENDED 30 JUNE 2023

#### 2.3 Functional and presentation currency

These consolidated financial statements are presented in Pakistani Rupees, which is the Group's functional currency. All financial information presented in Pakistani Rupees has been rounded to the nearest rupees unless otherwise specified.

#### 2.4 Initial application of standards, amendments or interpretations to existing standards

# 2.4.1 Standards, amendments and interpretations to accounting and reporting standards that became effective during the year

The accounting policies adopted in the preparation of these consolidated financial statements are consistent with those of the previous financial year, except for change resulted due to adoption of amendments to accounting standards. The below mentioned amendments to approved accounting standards are effective for the financial year beginning on July 01, 2022 and have been adopted by the Group:

#### (a) IAS 37 Provisions, Contingent Liabilities and Contingent Assets

Under IAS 37, a contract is 'onerous' when the unavoidable costs of meeting the contractual obligations – i.e. the lower of the costs of fulfilling the contract and the costs of terminating it – outweigh the economic benefits. The amendments clarify that the 'costs of fulfilling a contract' comprise both the incremental costs – e.g. direct labour and materials and an allocation of other direct costs – e.g. an allocation of the depreciation charge for an item of property, plant and equipment used in fulfilling the contract.

#### (b) IAS 16 Property, Plant and Equipment

Amendment to IAS 16 (regarding proceeds before an asset's intended use) prohibit a Group from deducting from the cost of property, plant and equipment amounts received from selling items produced while the Group is preparing the asset for its intended use. Instead, a Group will recognise such sales proceeds and related cost in profit or loss. The amendments apply retrospectively, but only to items of PPE made available for use on or after the beginning of the earliest period presented in the financial statements in which the Group first applies the amendments.

The adoption of the above amendments to accounting standards did not have any material effect on the financial statements of the Group.

# 2.4.2 Standards, amendments to approved accounting standards and interpretations that are not yet effective and have not been early adopted by the Group

The following new standards and amendments to approved accounting standards are not effective for the financial year beginning on July 1, 2022 and have not been early adopted by the Group:

#### (a) IAS 1 Presentation of Financial Statements

#### Effective: January 01, 2024

The amendments clarify how to classify a debt and other liabilities as current or non-current. The IASB issued amendments to IAS 1 to specify the requirements for classifying liabilities as current or non-current. The amendments clarify the following:

- what is meant by a right to defer settlement;
- that a right to defer must exist at the end of the reporting year;
- that classification is unaffected by the likelihood that an entity will exercise its deferral right; and
- only covenants with which an entity is required to comply on or before the reporting date affect the classification of a liability as current or non-current. In addition, an entity has to disclose information in the notes that enables users of financial statements to understand the risk that non-current liabilities with covenants could become repayable within twelve months.

#### (b) IAS 8 Accounting Policies, Changes in Accounting Estimates and Errors Effective: January 01, 2023

The amendments clarify the distinction between changes in accounting estimates and changes in accounting policies and the correction of errors. The amendments introduce a new definition for accounting estimates clarifying that they are monetary amounts in the financial statements that are subject to measurement

uncertainty. The amendments also clarify the relationship between accounting policies and accounting estimates by specifying that a Group develops an accounting estimate to achieve the objective set out by an accounting policy. The amendments will apply prospectively to changes in accounting estimates and changes in accounting policies occurring on or after the beginning of the first annual reporting period in which the Group applies the amendments.

#### (c) IAS 1 Presentation of Financial Statements

#### Effective: January 01, 2023

Amendments to IAS 1, 'Presentation of Financial Statements' includes requiring companies to disclose their material accounting policies rather than their significant accounting policies, clarifying that accounting policies related to immaterial transactions, other events or conditions are themselves immaterial and as such need not be disclosed and also clarifying that not all accounting policies that relate to material transactions, other events or conditions are themselves material transactions, other events or conditions are themselves material transactions, other events or conditions are themselves material to a Group's financial statements.

The Group has assessed that the impact of above amendments is not expected to be significant.

There are number of other standards, amendments and interpretations to the approved accounting standards that are not yet effective and are also not relevant to the Group and therefore, have not been presented here.

#### 2.5 Exemption from applicability of certain interpretations to standards for Power Sector Companies

(a) SECP through SRO 986(I)/2019 dated 02 December 2019 has granted exemption from the requirements of IFRS 16 'Leases' to all companies that have executed their power purchase agreements before 01 January, 2019. Under IFRS 16, the consideration required to be made by the lessee for the right to use the asset is to be accounted for as a lease under IFRS 16, 'Leases'. Consequently, TBCL and SWPL (Subsidiary Companies) wind power plants' control due to purchase of total output by CPPA-G appears to fall under the scope of IFRS 16. Consequently, if the Group were to follow IFRS 16, the effect on the financial statements would be as follows:

|                                                                          | 2023             | 2022             |
|--------------------------------------------------------------------------|------------------|------------------|
|                                                                          | Rupees           | Rupees           |
| De-recognition of property, plant and equipment                          | (38,215,668,661) | (39,185,861,303) |
| De-recognition of trade debts                                            | (2,158,804,075)  | (2,716,570,929)  |
| Recognition of lease debtor                                              | 40,214,648,739   | 42,695,751,310   |
|                                                                          | (159,823,997)    | 793,319,078      |
| Decrease in un-appropriated profit at the - beginning of the year        | 793,319,078      | 659,348,460      |
| (Increase) / decrease in profit for the year                             | (953,143,075)    | 133,970,618      |
| (Increase) / decrease in un-appropriated - profit at the end of the year | (159,823,997)    | 793,319,078      |

(b) In respect of companies holding financial assets due from the Government of Pakistan, SECP through SRO 985(I)/2019 dated 02 December 2019 has notified that the requirements contained in IFRS 9 with respect to application of Expected Credit Losses method shall not be applicable till 30 June 2023 and that such companies shall follow relevant requirements of IAS 39 in respect of above referred financial assets during the exemption period. Accordingly, the TBCL and SWPCL (Subsidiaries companies) have not followed the requirements of IFRS 9 with respect to application of Expected Credit Losses in respect of trade debts and other receivables due from CPPA-G.

#### 3. CRITICAL ACCOUNTING ESTIMATES AND JUDGEMENTS

The preparation of consolidated financial statements in conformity with approved accounting standards requires management to make judgments, estimates and assumptions that affect the application of policies and the reported amount of assets, liabilities, income and expenses. Estimates and judgments are continually evaluated and are based on historical experience and other factors, including expectations of future events that are believed to be reasonable under the circumstances.

The Group makes estimates and assumptions concerning the future. The resulting accounting estimates will, by definition, seldom equal the related actual results. Judgments, estimates and assumptions made by the management that may have a significant risk of material adjustments to the financial statements in the subsequent years are as follows:

#### (a) Property, plant and equipment

The Group reviews appropriateness of the rates of depreciation, useful lives and residual values for calculation of depreciation on an on-going basis. Further, where applicable, an estimate of recoverable amount of asset is made if indicators of impairment are identified.

#### (b) Stores & spares and stock-in-trade

The Group estimates the net realizable value of stores & spares and stock-in-trade to assess any diminution in the respective carrying values. Net realizable value is determined with reference to estimated selling price less estimated expenditure to make sale.

#### (c) Provision for impairment of trade debts

Impairment losses related to trade and other receivables, are calculated using simplified approach of expected credit loss model. Management used actual credit loss experience over past years for the calculation of expected credit loss. Trade and other receivables are written off when there is no reasonable expectation of recovery.

#### (d) Staff retirement benefits - gratuity

The present value of this obligation depends on a number of factors that is determined on actuarial basis using a number of assumptions. Any change in these assumptions will impact carrying amount of this obligation. The present value of the obligation and underlying assumptions are stated in note 28.

#### (e) Income taxes

In making the estimates for income taxes, the Group takes into account the current income tax laws and decisions taken by appellate authorities on certain issues in the past. There may be various matters where the Group's view differs with the view taken by the income tax department at the assessment stage and where the Group considers that its view on items of a material nature is in accordance with the law. The difference between the potential and actual tax charge, if any, is disclosed as a contingent liability.

#### 4. BASIS OF CONSOLIDATION

The consolidated financial statements comprise the financial statements of the Holding Company and its subsidiaries as at 30 June 2023. Control is achieved when the Group is exposed, or has rights, to variable returns from its involvement with the investee and has the ability to affect those returns through its power over the investee. Specifically, the Group controls an investee if, and only if, the Group has:

- Power over the investee (i.e., existing rights that give it the current ability to direct the relevant activities of the investee)
- Exposure, or rights, to variable returns from its involvement with the investee
- The ability to use its power over the investee to affect its returns

Generally, there is a presumption that a majority of voting rights results in control. To support this presumption and when the Group has less than a majority of the voting or similar rights of an investee, the Group considers all relevant facts and circumstances in assessing whether it has power over an investee, including:

- The contractual arrangement(s) with the other vote holders of the investee
- Rights arising from other contractual arrangements
- The Group's voting rights and potential voting rights

The Group re-assesses whether or not it controls an investee if facts and circumstances indicate that there are changes to one or more of the three elements of control. Consolidation of a subsidiary begins when the Group obtains control over the subsidiary and ceases when the Group loses control of the subsidiary. Assets, liabilities, income and expenses of a subsidiary acquired or disposed of during the year are included in the consolidated financial statements from the date the Group gains control until the date the Group ceases to control the subsidiary.

Profit or loss and each component of OCI are attributed to the equity holders of the parent of the Group and to the non-controlling interests, even if this results in the non-controlling interests having a deficit balance. When necessary, adjustments are made to the financial statements of subsidiaries to bring their accounting policies in line

with the Group's accounting policies. All intra-group assets and liabilities, equity, income, expenses and cash flows relating to transactions between members of the Group are eliminated in full on consolidation.

A change in the ownership interest of a subsidiary, without a loss of control, is accounted for as an equity transaction.

If the Group loses control over a subsidiary, it derecognizes the related assets (including goodwill), liabilities, noncontrolling interest and other components of equity, while any resultant gain or loss is recognized in profit or loss. Any investment retained is recognized at fair value.

#### 5. SIGNIFICANT ACCOUNTING POLICIES

The significant accounting policies applied in the preparation of these consolidated financial statements are set out below. These polices have been consistently applied to all the years presented.

#### 5.1 Business combinations and goodwill

Business combinations are accounted for using the acquisition method. The cost of an acquisition is measured as the aggregate of the consideration transferred, which is measured at acquisition date fair value, and the amount of any non-controlling interests in the acquiree. For each business combination, the Group elects to measure the non-controlling (NCI) interests in the acquiree at the proportionate share of the acquiree's identifiable net assets. Acquisition-related costs are expensed as incurred and included in administrative expenses.

When the Group acquires a business, it assesses the financial assets and liabilities assumed for appropriate classification and designation in accordance with the contractual terms, economic circumstances and pertinent conditions as at the acquisition date. This includes the December 31, aration of embedded derivatives in host contracts by the acquiree.

Any contingent consideration to be transferred by the acquirer is recognized at fair value at the acquisition date. Contingent consideration classified as equity is not remeasured and its subsequent settlement is accounted for within equity. Contingent consideration classified as an asset or liability that is a financial instrument and within the scope of IFRS 9 Financial Instruments, is measured at fair value with the changes in fair value recognized in the statement of profit or loss in accordance with IFRS 9. Other contingent consideration that is not within the scope of IFRS 9 is measured at fair value at each reporting date with changes in fair value recognized in profit or loss.

Goodwill is initially measured at cost (being the excess of the aggregate of the consideration transferred and the amount recognized for non-controlling interests and any previous interest held over the net identifiable assets acquired and liabilities assumed). If the fair value of the net assets acquired is in excess of the aggregate consideration transferred, the Group re-assesses whether it has correctly identified all of the assets acquired and all of the liabilities assumed and reviews the procedures used to measure the amounts to be recognized at the acquisition date. If the reassessment still results in an excess of the fair value of net assets acquired over the aggregate consideration transferred, then the gain is recognized in profit or loss.

After initial recognition, goodwill is measured at cost less any accumulated impairment losses. For the purpose of impairment testing, goodwill acquired in a business combination is, from the acquisition date, allocated to each of the Group's cash-generating units that are expected to benefit from the combination, irrespective of whether other assets or liabilities of the acquiree are assigned to those units.

Where goodwill has been allocated to a cash-generating unit (CGU) and part of the operation within that unit is disposed of, the goodwill associated with the disposed operation is included in the carrying amount of the operation when determining the gain or loss on disposal. Goodwill disposed in these circumstances is measured based on the relative values of the disposed operation and the portion of the cash-generating unit retained.

#### 5.2 Property, plant and equipment

#### 5.2.1 Owned assets

Property, plant and equipment except for freehold land, leasehold land and capital work in progress are stated at cost less accumulated depreciation and impairment losses, if any. Freehold land, leasehold land and capital work in progress are stated at cost. Cost of property, plant and equipment consists of historical cost, borrowing cost pertaining to erection / construction period of qualifying assets and other directly attributable cost of bringing the asset to working condition.

#### Subsequent costs

Subsequent costs are included in the asset's carrying amounts or recognized as a separate asset, as appropriate, only when it is probable that future benefits associated with the item will flow to the Group and the cost of the item can be measured reliably. Normal repairs and maintenance are charged to expenses as and when incurred.

#### Depreciation

Depreciation is charged to income on the reducing balance method except to the effect that straight line method is used for assets of SWPCL and TBCL at rates stated in note 6.1. Depreciation on additions is charged from the month the assets are available for use while no depreciation is charged in the month in which asset is disposed-off.

The depreciation method and useful lives of items of operating fixed assets are reviewed periodically and altered if circumstances or expectations have changed significantly. Any change is accounted for as a change in accounting estimate by changing depreciation charge for the current and future periods.

Residual values and useful lives are reviewed, at each reporting date, and adjusted if impact on depreciation is significant.

#### Disposal

Gains or losses on disposal or retirement of fixed assets are determined as the difference between the sale proceeds and the carrying amount of assets and are included in the statement of profit or loss.

#### Impairment

The Group assesses at each reporting date whether there is any indication that operating fixed assets may be impaired. If such indication exists, the carrying amounts of such assets are reviewed to assess whether they are recorded in excess of their recoverable amount. Where carrying values exceed the respective recoverable amount, assets are written down to their recoverable amounts and the resulting impairment charge is recognized in income currently.

#### Un-allocated capital expenditure

All costs or expenditures attributable to work in progress are capitalized and apportioned to the respective items of property, plant and equipment on completion.

#### 5.2.2 Capital work-in-progress

Capital work-in-progress is stated at cost accumulated up to the statement of financial position date less accumulated impairment losses, if any. Capital work-in-progress is recognized as an operating fixed asset when it is made available for intended use.

#### 5.2.3 Right-of-use assets

Right-of-use assets are initially measured based on the initial amount of the lease liabilities adjusted for any lease payments made at or before the commencement date, plus any initial direct costs incurred and an estimate of costs to dismantle and remove the underlying asset or to restore the underlying asset or the site on which it is located, less any lease incentive received.

#### Depreciation of right-of-use asset

The right-of-use assets are depreciated over the lease term on the expected pattern of consumption of future economic benefits. The carrying amount of the right-of-use asset is reduced by impairment losses, if any. At transition, the Group recognised right of use assets equal to the present value of lease payments.

#### 5.2.4 Major spare parts and stand-by equipment

Major spare parts and stand-by equipment qualify as property, plant and equipment when an entity expects to use them during more than one year. Transfers are made to relevant operating assets category as and when such items are available for use.

#### 5.3 Investment property

Property held for capital appreciation and rental yield, which is not in the use of the Group is classified as investment property. Investment property comprises of land. The Group has adopted cost model for its investment property using the same basis as disclosed for measurement of the Group's owned assets.

#### 5.4 Intangible assets

Intangible assets (including computer software) acquired by the Group are stated at cost less accumulated amortization and impairment losses, if any.

#### Subsequent expenditure

Subsequent expenditure on capitalized intangible assets is capitalized only when it increases the future economic benefits embodied in the specific assets to which it relates. All other expenditures are expensed as incurred.

#### Amortization

Amortization is charged to statement of profit or loss on straight line basis over a period of five years. Amortization on addition is charged from the date the asset is put to use while no amortization is charged from the date the asset is disposed off.

#### 5.5 Financial assets

#### Initial measurement

Financial assets are classified, at initial recognition, as subsequently measured at amortized cost or fair value through other comprehensive income (FVTOCI), or fair value through profit or loss.

The classification of financial assets at initial recognition depends on the financial asset's contractual cash flow characteristics and the Group's business model for managing them. With the exception of trade receivables that do not contain a significant financing component or for which the Group has applied the practical expedient, the Group initially measures a financial asset at its fair value plus, in the case of a financial asset not at fair value through profit or loss, transaction costs. Trade receivables that do not contain a significant financing component or for which the Group has applied the practical expedient or for which the Group has applied the practical expedient are measured at the transaction price determined under IFRS 15, Revenue from Contracts with Customers.

In order for a financial asset to be classified and measured at amortized cost or fair value through OCI, it needs to give rise to cash flows that are 'solely payments of principal and interest (SPPI)' on the principal amount outstanding. This assessment is referred to as the SPPI test and is performed at an instrument level.

The Group's business model for managing financial assets refers to how it manages its financial assets in order to generate cash flows. The business model determines whether cash flows will result from collecting contractual cash flows, selling the financial assets, or both.

Purchases or sales of financial assets that require delivery of assets within a time frame established by regulation or convention in the market place (regular way trades) are recognized on the trade date, i.e., the date that the Group commits to purchase or sell the asset.

#### Subsequent Measurement

#### - Equity Instruments at FVTOCI

Upon initial recognition, the Group can elect to classify irrevocably its equity investments as equity instruments designated at fair value through OCI when they meet the definition of equity under IAS 32 Financial Instruments: Presentation. The classification is determined on an instrument-by-instrument basis.

Gains and losses on these financial assets are never recycled to profit or loss. The Group transfers the gain/ loss on investments disposed off to unappropriated profit within equity. Dividends are recognized as other income in the statement of profit or loss when the right of payment has been established, except when the Group benefits from such proceeds as a recovery of part of the cost of the financial asset, in which case, such gains are recorded in OCI. Equity instruments designated at fair value through OCI are not subject to impairment assessment.

Based on business model, the Group elected to classify its equity investments except for the investment in subsidiaries and associates as Investment at FVTOCI.

#### - Debt Instruments at FVTOCI

The Group measures financial assets at fair value through OCI if both of the following conditions are met and is not designated as at FVTPL:

- (i) The financial asset is held within a business model with the objective of both holding to collect contractual cash flows and selling, and
- (ii) The contractual terms of the financial asset give rise on specified dates to cash flows that are solely payments of principal and interest on the principal amount outstanding.

For debt instruments at fair value through OCI, interest income, foreign exchange revaluation and impairment losses or reversals are recognized in the statement of profit or loss and computed in the same manner as for financial assets measured at amortized cost. The remaining fair value changes are recognized in OCI. Upon derecognition, the cumulative fair value change recognized in OCI is recycled to profit or loss. However, the Group has no such instrument at the statement of financial position date.

#### - Debt Instruments at FVTPL

Financial assets at fair value through profit or loss include financial assets held for trading, financial assets designated upon initial recognition at fair value through profit or loss, or financial assets mandatorily required to be measured at fair value. Financial assets are classified as held for trading if they are acquired for the purpose of selling or repurchasing in the near term. Derivatives, including separated embedded derivatives, are also classified as held for trading unless they are designated as effective hedging instruments. Financial assets with cash flows that are not solely payments of principal and interest are classified and measured at fair value through profit or loss, irrespective of the business model. Notwithstanding the criteria for debt instruments to be classified at amortized cost or at fair value through OCI, as described above, debt instruments may be designated at fair value through profit or loss on initial recognition if doing so eliminates, or significantly reduces, an accounting mismatch.

Financial assets at fair value through profit or loss are carried in the statement of financial position at fair value with net changes in fair value recognized in the statement of profit or loss.

This category includes derivative instruments and listed equity investments for which the Group has not irrevocably elected to classify at fair value through OCI. Dividends on listed equity investments are also recognized as other income in the statement of profit or loss when the right of payment has been established.

A derivative embedded in a hybrid contract, with a financial liability or non-financial host, is separated from the host and accounted for as a separate derivative if: the economic characteristics and risks are not closely related to the host; a separate instrument with the same terms as the embedded derivative would meet the definition of a derivative; and the hybrid contract is not measured at fair value through profit or loss. Embedded derivatives are measured at fair value with changes in fair value recognized in profit or loss. Reassessment only occurs if there is either a change in the terms of the contract that significantly modifies the cash flows that would otherwise be required or a reclassification of a financial asset out of the fair value through profit or loss category.

A derivative embedded within a hybrid contract containing a financial asset host is not accounted for separately. The financial asset host together with the embedded derivative is required to be classified in its entirety as a financial asset at fair value through profit or loss.

#### - Financial Assets measured at amortised cost

The Group measures financial assets at amortized cost if both of the following conditions are met:

- (i) The financial asset is held within a business model with the objective to hold financial assets in order to collect contractual cash flows, and
- (ii) The contractual terms of the financial asset give rise on specified dates to cash flows that are solely payments of principal and interest on the principal amount outstanding.

Financial assets at amortized cost are subsequently measured using the EIR method and are subject to impairment. Gains and losses are recognized in profit or loss when the asset is derecognized, modified or impaired.

The Group's financial assets at amortized cost includes long term deposits, trade debts, loan to employees, trade deposits and other receivables.

#### Derecognition

A financial asset (or, where applicable, a part of a financial asset or part of a company of similar financial assets) is primarily derecognized (i.e., removed from the Group's statement of financial position) when:

- The rights to receive cash flows from the asset have expired, or
- The Group has transferred its rights to receive cash flows from the asset or has assumed an obligation to pay the received cash flows in full without material delay to a third party under a 'pass-through' arrangement; and either (a) the Group has transferred substantially all the risks and rewards of the asset, or (b) the Group has neither transferred nor retained substantially all the risks and rewards of the asset, but has transferred control of the asset.

When the Group has transferred its rights to receive cash flows from an asset or has entered into a pass-through arrangement, it evaluates if, and to what extent, it has retained the risks and rewards of ownership. When it has neither transferred nor retained substantially all of the risks and rewards of the asset, nor transferred control of the asset, the Group continues to recognize the transferred asset to the extent of its continuing involvement. In that case, the Group also recognizes an associated liability. The transferred asset and the associated liability are measured on a basis that reflects the rights and obligations that the Group has retained.

Continuing involvement that takes the form of a guarantee over the transferred asset is measured at the lower of the original carrying amount of the asset and the maximum amount of consideration that the Group could be required to repay.

#### 5.6 Investment in associates

An associate is an entity over which the Group has significant influence. Significant influence is the power to participate in the financial and operating policy decisions of the investee, but is not control or joint control over those policies.

The Group's investments in its associate are accounted for using the equity method.

Under the equity method, the investment in an associate is initially recognized at cost. The carrying amount of the investment is adjusted to recognize changes in the Group's share of net assets of the associate since the acquisition date.

The statement of profit or loss reflects the Group's share of the results of operations of the associate. Any change in OCI of those investees is presented as part of the Group's OCI. In addition, when there has been a change recognized directly in the equity of the associate, the Group recognizes its share of any changes, when applicable, in the statement of changes in equity. Unrealized gains and losses resulting from transactions between the Group and the associate are eliminated to the extent of the interest in the associate.

The aggregate of the Group's share of profit or loss of an associate is shown on the face of the statement of profit or loss outside operating profit and represents profit or loss after tax and non-controlling interests in the subsidiaries of the associate.

The financial statements of the associate are prepared for the same reporting period as the Group except for Creadore A/S. When necessary, adjustments are made to bring the accounting policies in line with those of the Group.

After application of the equity method, the Group determines whether it is necessary to recognize an impairment loss on its investment in its associate. At each reporting date, the Group determines whether there is objective evidence that the investment in the associate is impaired. If there is such evidence, the Group calculates the amount of impairment as the difference between the recoverable amount of the associate and its carrying value,

and then recognizes the loss within 'Share of profit of an associate' in the statement of profit or loss.

Upon loss of significant influence over the associate, the Group measures and recognizes any retained investment at its fair value. Any difference between the carrying amount of the associate upon loss of significant influence or joint control and the fair value of the retained investment and proceeds from disposal is recognized in profit or loss.

The financial statements of foreign associate of which the functional currency is different from that used in preparing the Group's consolidated financial statements are translated in functional currency of the Group. Statement of financial position items are translated at the exchange rate at the reporting date and the statement of profit or loss items are converted at the average rate for the period. Any resulting translation differences are recognized under exchange difference on translating foreign operation in consolidated reserves.

#### 5.7 Stores, spare and loose tools

Stores, spares and loose tools are valued at lower of weighted average cost and net realizable value, less provision for impairment, if any. Items in transit are valued at cost accumulated to reporting date. Provision for obsolete and slow moving stores, spares and loose tools is determined based on management estimate regarding their future usability.

#### 5.8 Stock-in-trade

Stock-in-trade is stated at the lower of cost and net realizable value, except waste which is valued at net realizable value. Stock-in-trade is valued on a weighted average basis. Cost of work-in-process and finished goods include cost of raw materials and appropriate portion of production overheads.

Net realizable value signifies the selling price in the ordinary course of business less cost of completion and cost necessary to be incurred to effect such sale.

#### 5.9 Trade debts and other receivables and related impairment

These are classified at amortized cost and are initially recognised and measured at fair value of consideration receivable. The Group uses simplified approach for measuring the expected credit losses for all trade and other receivables including contract assets based on lifetime expected credit losses. The Group has estimated the credit losses using a provision matrix where trade receivables are grouped based on different customer attributes along with historical, current and forward looking assumptions. Debts considered irrecoverable are written off.

#### 5.10 Cash and cash equivalents

Cash and cash equivalents are carried in the statement of financial position at cost. For the purpose of cash flow statement, cash and cash equivalents consist of cash-in-hand and balances with banks, net of temporary overdrawn bank balances.

#### 5.11 Impairment

#### (a) Financial assets

The Group recognizes an allowance for expected credit losses (ECLs) for all debt instruments not held at fair value through profit or loss. ECLs are based on the difference between the contractual cash flows due in accordance with the contract and all the cash flows that the Group expects to receive, discounted at an approximation of the original effective interest rate. The expected cash flows will include cash flows from the sale of collateral held or other credit enhancements that are integral to the contractual terms.

ECLs are recognized in two stages. For credit exposures for which there has not been a significant increase in credit risk since initial recognition, ECLs are provided for credit losses that result from default events that are possible within the next 12-months (a 12-month ECL). For those credit exposures for which there has been a significant increase in credit risk since initial recognition, a loss allowance is required for credit losses expected over the remaining life of the exposure, irrespective of the timing of the default (a lifetime ECL).

For trade receivables , the Group applies a simplified approach in calculating ECLs. Therefore, the Group does not track changes in credit risk, but instead recognizes a loss allowance based on lifetime ECLs at

each reporting date. The Group has established a provision matrix that is based on its historical credit loss experience, adjusted for forward-looking factors specific to the debtors and the economic environment.

For debt instruments at fair value through OCI, the Group applies the low credit risk simplification. At each reporting date, the Group evaluates whether the debt instrument is considered to have low credit risk using all reasonable and supportable information that is available without undue cost or effort. In making that evaluation, the Group reassesses the internal credit rating of the debt instrument. In addition, the Group considers that there has been a significant increase in credit risk when contractual payments are more than 30 days past due.

The Group's debt instruments at fair value through OCI comprise solely of quoted bonds that are graded in the top investment category (Very Good and Good) by the Good Credit Rating Agency and, therefore, are considered to be low credit risk investments. It is the Group's policy to measure ECLs on such instruments on a 12-month basis. However, when there has been a significant increase in credit risk since origination, the allowance will be based on the lifetime ECL. The Group uses the ratings from the Good Credit Rating Agency both to determine whether the debt instrument has significantly increased in credit risk and to estimate ECLs.

The Group considers a financial asset in default when contractual payments are 30 days past due. However, in certain cases, the Group may also consider a financial asset to be in default when internal or external information indicates that the Group is unlikely to receive the outstanding contractual amounts in full before taking into account any credit enhancements held by the Group. A financial asset is written off when there is no reasonable expectation of recovering the contractual cash flows.

#### (b) Non-financial assets

The carrying amounts of the Group's non-financial assets are reviewed at each reporting date to identify circumstances indicating occurrence of impairment loss or reversal of provisions for impairment losses. If any indications exist, the recoverable amounts of such assets are estimated and impairment losses or reversals of impairment losses are recognized in the statement of profit or loss. Reversal of impairment loss is restricted to the original cost of the asset.

#### 5.12 Off-setting of financial assets and liabilities

Financial assets and liabilities are offset and the net amount is reported in the statement of financial position when there is a legally enforceable right to offset the recognized amounts and there is an intention to settle either on a net basis, or to realize the asset and settle the liability simultaneously.

#### 5.13 Financial liabilities

#### Initial recognition and measurement

Financial liabilities are recognized initially at amortized cost or fair value through profit or loss.

#### Subsequent measurement

The measurement of financial liabilities depends on their classification, as described below:

#### - Financial liabilities at fair value through profit or loss

Financial liabilities at fair value through profit or loss include financial liabilities held for trading and financial liabilities designated upon initial recognition as at fair value through profit or loss.

Financial liabilities are classified as held for trading if they are incurred for the purpose of repurchasing in the near term.

Gains or losses during the year are recognized in the statement of profit or loss. Financial liabilities designated upon initial recognition at fair value through profit or loss are designated at the initial date of recognition, and only if the criteria in IFRS 9 are satisfied. The Group has not designated any financial liability as at fair value through profit or loss.

#### - Financial liabilities at amortized cost

After initial recognition, trade and other payables, unclaimed dividend, bank overdrafts and interest-bearing loans and borrowings are subsequently measured at amortized cost using the Effective interest rate (EIR) method.

Gains and losses are recognized in statement of profit and loss when the liabilities are derecognized as well as through the EIR amortization process.

Amortized cost is calculated by taking into account any discount or premium on acquisition and fees or costs that are an integral part of the EIR. The EIR amortization is included as finance costs in the statement of profit or loss.

#### Derecognition

Financial liabilities are derecognized when the contractual obligations are discharged or cancelled or have expired or when the financial liability's cash flows have been substantially modified.

#### 5.14 Government grants

Government grants are recognized when there is reasonable assurance that the grant will be received and all attached conditions shall be complied with. When the grant relates to an expense item, it is recognized as income on systematic basis over the periods that the related costs, for which it is intended to compensate, are expensed.

#### 5.15 Borrowings

These are recognized initially at fair value, net of transaction costs and are subsequently measured at amortized cost using the effective interest method. Difference between proceeds (net of transaction costs) and the redemption value is recognized in the profit or loss over the period of the borrowings as interest expense.

#### 5.16 Employees' benefits

#### (a) Compensated absences

The Group accounts for all accumulated compensated absences in the period in which absences accrue.

#### (b) Defined contribution plan

The Group operates an approved contributory provident fund for its eligible permanent employees as per terms of employment for which contributions are charged to income for the year.

The Group and the employees make equal monthly contributions to the fund at the rate of 8.33% of basic salary. The assets of the fund are held separately under the control of trustees.

#### (c) Defined benefit plan

The Group operates an unfunded gratuity scheme for its eligible permanent employees as per terms of employment who have completed minimum qualifying period of service as defined under the scheme.

The cost of providing benefits is determined using the projected unit credit method, with actuarial valuation being carried out at each reporting date. The amount arising as a result of remeasurement are recognized in the statement of financial position immediately, with a charge or credit to other comprehensive income in the periods in which they occur.

The liability recognized in the statement of financial position in respect of defined benefit plan is the present value of defined benefit obligation at the end of reporting period.

The Group faces the following risks on account of calculation of provision for employees benefits:

#### a) Salary increase / inflation risk:

The Gratuity Scheme is a defined benefit scheme with benefits based on last drawn salary. Therefore, the liabilities of the scheme are sensitive to the salary increases.

#### - b) Discount rate risk:

The risk of changes in discount rate may have an impact on the plan's liability.

#### - c) Mortality risk:

Actual mortality experience maybe different than that assumed in the calculation.

#### - d) Withdrawal risk:

Actual withdrawals experience may different from that assumed in the calculation.

#### 5.17 Taxation

#### Current

The charge for current taxation is based on taxable income at the current rate of taxation after taking into account applicable tax credits, rebates and exemptions available, if any. However, for income covered under final tax regime, taxation is based on applicable tax rates under such regime.

The profits and gains of the Subsidiary companies - Sapphire Wind Power Group Limited (SWPCL) and Tricon Boston Consulting Corporation (Private) Limited derived from electric power generation are exempt from tax in terms of Clause (132) of Part I of the Second Schedule to the Income Tax Ordinance, 2001, subject to the conditions and limitations provided therein.

Under clause (11A) of Part IV of the Second Schedule to the Income Tax Ordinance, 2001, the subsidiary companies (SWPCL & TBCL)) are also exempt from levy of minimum tax on 'turnover' under section 113 of the Income Tax Ordinance, 2001. However, full provision is made in the statement of profit or loss on income from sources not covered under the above clauses at current rates of taxation after taking into account, tax credits and rebates available, if any.

#### Deferred

Deferred tax is accounted for using the balance sheet liability method in respect of all temporary differences arising from differences between the carrying amount of assets and liabilities in the financial statements and the corresponding tax bases used in the computation of the taxable profit. Deferred tax liabilities are generally recognized for all taxable temporary differences and deferred tax assets are recognized to the extent that it is probable that taxable profits will be available against which the deductible temporary differences, unused tax losses and tax credits can be utilized.

The carrying amount of all deferred tax assets is reviewed at each reporting date and reduced to the extent that it is no longer probable that sufficient taxable profits will be available to allow all or part of the deferred tax assets to be utilized. Deferred tax is calculated at the rates that are expected to apply for the year when the differences reverse based on tax rates that have been enacted or substantively enacted by the reporting date. Deferred tax is charged or credited in the statement of profit or loss, except in the case of items credited or charged to other comprehensive income or equity in which case it is included in other comprehensive income or equity.

The Holding Company assesses at each reporting date whether its income is subject to tax under the Final Tax Regime or normal provision of the Income Tax Ordinance, 2001. It considers turnover trend of last three years as well as expected pattern of taxation of future years in order to recognize deferred tax.

No deferred tax has been recognized in these financial statements as the income of the Holding Company is subject to Final Tax Regime (FTR).

#### 5.18 Leases

The Group assesses at contract inception whether a contract is, or contains, a lease. That is, if the contract conveys the right to control the use of an identified asset for a period of time in exchange for consideration.

#### Group as lessee

Group applies a single recognition and measurement approach for all leases, except for short-term leases and leases of low-value assets. The Group recognizes lease liabilities to make lease payments and right-of-use assets representing the right to use the underlying assets.

#### Right-of-use assets

The Group recognizes right-of-use assets at the commencement date of the lease (i.e. the date the underlying asset is available for use). Right-of-use assets are measured at cost, less any accumulated depreciation and impairment losses, and adjusted for any remeasurement of lease liabilities. The cost of right-of-use assets includes the amount of lease liabilities recognized, dismantling cost, initial direct costs incurred, adjusted by the amount of any prepaid or accrued lease payments relating to that lease recognized in the statement of financial position immediately before the date of initial application. Right-of-use assets are depreciated on a straight-line basis over the shorter of the lease term and the estimated useful lives of the assets.

If ownership of the leased asset transfers to the Group at the end of the lease term or the cost reflects the exercise of a purchase option, depreciation is calculated on lease term or useful life of the right of use asset whichever is shorter. The right-of-use assets are also subject to impairment.

#### Lease liabilities

At the commencement date of the lease, the Group recognizes lease liabilities measured at the present value of lease payments to be made over the lease term.

The lease payments include fixed payments (including in-substance fixed payments) less any lease incentives receivable, variable lease payments that depend on an index or a rate, and amounts expected to be paid under residual value guarantees. The lease payments also include the exercise price of a purchase option reasonably certain to be exercised by the Group and payments of penalties for terminating the lease, if the lease term reflects the Group exercising the option to terminate. Variable lease payments that do not depend on an index or a rate are recognized as expenses (unless they are incurred to produce inventories) in the period in which the event or condition that triggers the payment occurs.

In calculating the present value of lease payments, the Group uses implicit rates available in the lease agreements, however, in case the interest rate implicit in the lease is not readily determinable, the Group uses incremental borrowing rate at the lease commencement date.

After the commencement date, the amount of lease liabilities is increased to reflect the accretion of interest and reduced for the lease payments made. In addition, the carrying amount of lease liabilities is remeasured if there is a modification, a change in the lease term, a change in the lease payments (e.g. changes to future payments resulting from a change in an index or rate used to determine such lease payments) or a change in the assessment of an option to purchase the underlying asset.

#### Group as lessor

Leases in which the Group does not transfer substantially all the risks and rewards incidental to ownership of an asset are classified as operating leases. Rental income arising is accounted for on a straight-line basis over the lease terms and is included in revenue in the statement of profit or loss and other comprehensive income due to its operating nature. Initial direct costs incurred in negotiating and arranging an operating lease are added to the carrying amount of the leased asset and recognized over the lease term on the same basis as rental income. Contingent rents are recognized as revenue in the period in which they are earned.

#### Short-term leases and leases of low-value assets

The Group applies the short-term lease recognition exemption to its short-term leases of buildings (i.e., those leases that have a lease term of 12 months or less from the commencement date and do not contain a purchase option). Lease payments on short-term leases and leases of low-value assets are recognized as expense on a straight-line basis over the lease term. During the year, the Group has recognized an amount of rent expense, in the statement of profit or loss, representing charge for short-term leases.

### 5.19 Trade and other payables

Trade and other payables are recognized initially at cost, which is the fair value of consideration to be paid in the future for goods and services, whether or not billed to the Group. Exchange gains and losses arising on translation in respect of liabilities in foreign currency are adjusted to the carrying amount of the respective liabilities.

### 5.20 Provisions

Provisions are recognized when the Group has a legal or constructive obligation as a result of past events and it is probable that an outflow of resources embodying economic benefits will be required to settle the obligation and a reliable estimate can be made of the amount of the obligation. Provisions are reviewed at each reporting date and adjusted to reflect the prevailing best estimate.

### 5.21 Foreign currency transactions and translation

Transactions in foreign currencies are translated into Pakistani Rupees using the exchange rates prevailing at the dates of the transactions. Monetary assets and liabilities denominated in foreign currencies are translated into Pakistani Rupees at the exchange rates prevailing at the reporting date. All arising exchange gains and losses are recognized in the statement of profit or loss.

For the Group's companies in power sector, foreign exchange gains and losses resulting from the settlement and translation at year-end exchange rates of monetary assets and liabilities denominated in foreign currencies are capitalized in property, plant and equipment in accordance with SRO 986(I)/2019 dated 02 December 2019 (previously SRO 24(I)/2012) of the SECP. Accordingly, the exchange differences of the Group's Power Sector subsidiaries have been capitalized.

#### 5.22 Impairment of non financial assets

The carrying amount of the Group's assets are reviewed at each reporting date to determine whether there is any indication of impairment. If such indications exist, the asset's recoverable amount is estimated in order to determine the extent of the impairment loss, if any. Impairment loss is recognized as expense in the statement of profit or loss.

### 5.23 Derivative financial instruments

The Group designates derivative financial instruments as either cash flow hedge or fair value hedge.

#### a) Cash flow hedges

The effective portion of the gain or loss on the hedging instrument is recognized in OCI in the cash flow hedge reserve, while any ineffective portion is recognized immediately in the statement of profit or loss. The cash flow hedge reserve is adjusted to the lower of the cumulative gain or loss on the hedging instrument and the cumulative change in fair value of the hedged item.

The Group designates only the spot element of forward contracts as a hedging instrument. The forward element is recognized in OCI and accumulated in a separate component of equity under cost of capital reserve.

The amounts accumulated in OCI are accounted for, depending on the nature of the underlying hedged transaction. If the hedged transaction subsequently results in the recognition of a non-financial item, the amount accumulated in equity is removed from the separate component of equity and included in the initial cost or other carrying amount of the hedged asset or liability. This is not a reclassification adjustment and will not be recognized in OCI for the period. This also applies where the hedged forecast transaction of a non-financial liability subsequently becomes a firm commitment for which fair value hedge accounting is applied.

For any other cash flow hedges, the amount accumulated in OCI is reclassified to profit or loss as a reclassification adjustment in the same period or periods during which the hedged cash flows affect profit or loss.

### b) Fair value hedges

The change in the fair value of a hedging instrument is recognized in the statement of profit or loss as other expense. The change in the fair value of the hedged item attributable to the risk hedged is recorded as part of the carrying value of the hedged item and is also recognized in the statement of profit or loss as other expense.

For fair value hedges relating to items carried at amortized cost, any adjustment to carrying value is amortized through profit or loss over the remaining term of the hedge using the EIR method. The EIR amortization may begin as soon as an adjustment exists and no later than when the hedged item ceases to be adjusted for changes in its fair value attributable to the risk being hedged.

If the hedged item is derecognized, the unamortized fair value is recognized immediately in profit or loss.

When an unrecognized firm commitment is designated as a hedged item, the subsequent cumulative change in the fair value of the firm commitment attributable to the hedged risk is recognized as an asset or liability with a corresponding gain or loss recognized in profit or loss.

### 5.24 Revenue recognition

The Group's contracts with customers for the sale of goods generally include one performance obligation for both local and export sales i.e. provision of goods to the customers.

### Sale of goods

Local Sales

The revenue from sale of goods is recognized at the point in time when control of the goods is transferred to the customer, generally on dispatch of products from the mill.

Export Sales

The revenue from sale of goods is recognized at the point in time when control of the goods is transferred to the customer, dependent on the related inco-terms generally on date of bill of lading or delivery of the product to the port of destination.

• Sale of electricity

Revenue on account of energy is recognised on electricity output delivered to CPPA-G whereas on account of Non-Project Missed Volume is recognised when the event has occurred in terms of the EPA and underlying data is available. Both are recognised at the rates specified under the EPA. Delayed payment markup on amounts due under the EPA is accrued on a time proportion basis by reference to the amount outstanding and the applicable rate of return under the EPA. Invoices are generally raised on a monthly basis and are due after 30 days from acknowledgement by CPPA-G.

#### Rendering of services

The Group provides garments stitching, yarn dying and fabric processing services to local customers. These services are sold separately and the Group's contract with the customer for services constitute a single performance obligation.

Revenue from services is recognized at the point in time, generally on dispatch of the stitched/processed fabric / dyed yarn from the factory. There are no terms giving rise to variable consideration under the Group's contracts with its customers.

#### Other sources of revenue

- Return on bank balances is accrued on a time proportion basis by reference to the principal outstanding and the applicable rate of return.
- Dividend income and entitlement of bonus shares are recognized when right to receive such dividend and bonus shares is established.
- Revenue against scrap sales is recognized when control is transferred to customer. Consideration is always received at the time of delivery.
- All other income items are recognized on accrual basis.

### 5.25 Borrowing costs

Borrowing costs are recognized as an expense in the period in which these are incurred except to the extent of borrowing costs that are directly attributable to the acquisition, construction or production of a qualifying asset. Such borrowing costs are capitalized as part of the cost of that asset up to the date of its commencing.

### 5.26 Dividend and appropriation to reserves

Dividend and other appropriations to reserves are recognized in the period in which they are approved.

### 5.27 Earnings per share - basic and diluted

The Group presents basic and diluted earnings per share (EPS) for its ordinary shares. Basic EPS is calculated by dividing the profit or loss attributable to ordinary shareholders of the Group by the weighted average number of ordinary shares outstanding during the year. Diluted EPS is determined by adjusting the profit or loss attributable to ordinary shareholders of the Group and the weighted average number of ordinary shares outstanding for the effects of all dilutive potential ordinary shares.

### 5.28 Segment reporting

Segment reporting is based on the operating business segments of the Group. An operating segment is a component of the Group that engages in business activities from which it may earn revenues and incur expenses, including revenues and expenses that relates to transactions with any of the Group's other component. An operating segment's operating results are reviewed by the CEO to make decisions about resources to be allocated to the segment and assess its performance for which discrete financial information is available.

Segment results that are reported to the CEO includes items directly attributable to a segment as well as those that can be allocated on a reasonable basis. Unallocated items comprise mainly corporate assets, income tax assets, liabilities and related income and expenditure. Segment assets consist primarily of property, plant and equipment, inventories, trade debts, loans and advances and cash and bank balances. Segment liabilities comprise of operating liabilities and exclude items such as taxation and corporate payables.

The business segments are engaged in providing products and services which are subject to risks and rewards which differ from the risk and reward of other segment, segments reported are Spinning, Weaving, Processing, Printing, Home textile products, Textile retail and Power generation which also reflects the management structure of Group.

### 5.29 Related party transactions

All transactions with related parties are carried out by the Group on agreed terms. Nature of the related party relationship as well as information about the transactions and outstanding balances are disclosed in the relevant notes to the financial statements.

|          |                                          |      | 2023           | (Restated)<br>2022 |
|----------|------------------------------------------|------|----------------|--------------------|
|          |                                          | Note | Rupees         | Rupees             |
| 6.       | PROPERTY, PLANT AND EQUIPMENT            |      |                |                    |
|          | Operating fixed assets                   | 6.1  | 84,780,345,305 | 70,591,084,199     |
| <u>.</u> | Right-of-use asset                       | 6.2  | 2,533,107,980  | 2,833,092,663      |
|          | Capital work-in-progress                 | 6.3  | 3,137,111,098  | 3,672,796,973      |
| <u>.</u> | Major spare parts and stand-by equipment | 6.4  | 69,216,255     | 69,216,255         |
|          |                                          |      | 90,519,780,639 | 77,166,190,090     |

6.1 Operating fixed assets

| Bits on a line with                          | Piri Ernin - Mil-                                                                                                                                                                                                                 |                                                                                                          |
|----------------------------------------------------------------------------------------------------------------------------------------------------------------------------------------------------------------------------------------------------------------------------------------------------------------------------------------------------------------------------------------------------------------------------------------------------------------------------------------------------------------------------------------------------------------------------------------------------------------------------------------------------------------------------------------------------------------------------------------------------------------------------------------------------------------------------------------------------------------------------------------------------------------------------------------------------------------------------------------------------------------------------------------------------------------------------------------------------------------------------------------------------------------------------------------------------------------------------------------------------------------------------------------------------------------------------------------------------------------------------------------------------------------------------------------------------------------------------------------------------------------------------------------------------------------------------------------------------------------------------------------------------------------------------------------------------------------------------------------------------------------------------------------------------------------------------------------------------------------------------------------------------------------------------------------------------------------------------------------------------------------------------------------------------------------------------------------------------------------------------------|-----------------------------------------------------------------------------------------------------------------------------------------------------------------------------------------------------------------------------------|----------------------------------------------------------------------------------------------------------|
| Alternation         Constrained         Constrained <thconstrained< th=""> <thconstrained< th=""></thconstrained<></thconstrained<>                                                                                                                                                                                                                                                                                                                                                                                                                                                                                                                                                                                                                                          | Fire highting Electric Computer Office Mills Furniture and<br>equipment equipment fixtures                                                                                                                                        | Vehicles Total                                                                                           |
| 3.780,168,066         700,166,760         200,175,68,060         200,175,68,060         200,175,68,00         200,175,88,00         200,175,89,00         200,175,89,00         200,175,89,00         200,175,89,00         200,175,89,00         200,175,89,00         200,175,89,00         200,175,89,00         200,175,89,00         200,175,89,00         200,175,89,00         200,175,89,00         200,175,89,00         200,175,89,00         200,175,89,00         200,175,89,00         200,175,89,00         200,175,89,00         200,175,89,00         200,175,89,00         200,175,89,00         200,175,89,00         200,175,89,00         200,175,89,00         200,175,89,00         200,175,89,00         200,175,89,00         200,175,89,00         200,175,89,00         200,175,89,00         200,175,89,00         200,175,89,00         200,175,89,00         200,175,89,00         200,175,89,00         200,175,89,00         200,175,89,00         200,175,89,00         200,175,89,00         200,175,89,00         200,175,89,00         200,175,89,00         200,175,89,00         200,175,89,00         200,175,89,00         200,175,89,00         200,175,89,00         200,175,89,00         200,175,89,00         200,175,89,00         200,175,89,00         200,175,89,00         200,175,89,00         200,175,89,00         200,175,89,00         200,175,89,00         200,175,89,00         200,175,89,10         200,175,89,10         200,175,                                                                                                                                                                                                                                                                                                                                                                                                                                                                                                                                                                                                                                   |                                                                                                                                                                                                                                   | Rupees                                                                                                   |
| Accommunication         Contribution         Contrit         Contribution         Contribution <td>29,909,840 565,074,142 359,915,885 65,174,850 150,708,872 608,480,226<br/>(12,603,699) (216,517,532) (207,720,856) (42,774,285) (68,099,501) (188,360,200)<br/>(12,003,444 1,125,524,125,125,125,125,125,125,125,125,125,125</td> <td>545,184,258 95,970,949,347<br/>(211,905,340) (25,379,865,148)</td>                                                                                                                                                                                                                                                                                                                                           | 29,909,840 565,074,142 359,915,885 65,174,850 150,708,872 608,480,226<br>(12,603,699) (216,517,532) (207,720,856) (42,774,285) (68,099,501) (188,360,200)<br>(12,003,444 1,125,524,125,125,125,125,125,125,125,125,125,125        | 545,184,258 95,970,949,347<br>(211,905,340) (25,379,865,148)                                             |
| 49.1782.544         01.256.722         26.665.991         39.967.285         39.964.468         5.001.768.846         39.475.385           1         1         1         1         1         1         1         1         1         1         1         1         1         1         1         1         1         1         1         1         1         1         1         1         1         1         1         1         1         1         1         1         1         1         1         1         1         1         1         1         1         1         1         1         1         1         1         1         1         1         1         1         1         1         1         1         1         1         1         1         1         1         1         1         1         1         1         1         1         1         1         1         1         1         1         1         1         1         1         1         1         1         1         1         1         1         1         1         1         1         1         1         1         1         1 <td< td=""><td></td><td></td></td<>                                                                                                                                                                                                                                                                                                                                                                                                                                                                                                                                                                                                                                                                                                                                                                                                                                                                                                                                                                     |                                                                                                                                                                                                                                   |                                                                                                          |
| Image: constraint of the second sec                          | 836,100 144,433,674 102,639,361 550,901 25,066,713 96,924,998                                                                                                                                                                     | 102,478,582 7,165,846,262<br>- 13,042,194,039                                                            |
| Control         Control <t< td=""><td>15,910,078         1,877,501         354,783         176,084,042           (12,476,948)         (1,133,776)         (319,473)         (75,724,376)         (1</td><td>- *</td></t<>                                                                                                                                                                                                                                                                                                                                                                                                                                                                                                                                                                                        | 15,910,078         1,877,501         354,783         176,084,042           (12,476,948)         (1,133,776)         (319,473)         (75,724,376)         (1                                                                     | - *                                                                                                      |
| 2.289.206.882         689.556.013         282.096.601         1,445,151.378         97.339,586         217,703.037         75.004.005,161         427.657.640           1         4,273,982.266         802.153.282,096.6801         1,445,151.378         87.339,586         817,703.037         75.004.005,161         427.657.640           2         22.289.206.882         690.276,501         282,096.801         1,445,151.88         97.339,586         217,703.037         75.004.005,161         427.637.640           2         2         5         5         5         5         5         31         30.03.04         75.004.005,161         427.637.640           10         5         5         5         5         5         5         31         30.04         75.04.055,191         10.1           11,567,873.028         690.166         1,166,141         680         1247,732,891         31.34,691,571         683.122,773         3065.33,356           1,565,173.33         333,044,862         591,145,565         10,116         20.022         44.61,247         686.144         690.665,511         10.1         67.233         696.362,536         10.1         10.1         10.1         10.1         10.1         10.1         10.1         10.1         10.1                                                                                                                                                                                                                                                                                                                                                                                                                                                                                                                                                                                                                                                                                                                                                                                                                                     | - 51,071,504 3,433,130 743,725 35,310 100,359,866<br>- (8,831,959) (182,034) (29,075,985)<br>(1,735,162) (43,009,503) (58,119,503) (3,146,649) (9,685,327) (46,992,006)                                                           |                                                                                                          |
| 4.77368,226         9327.3224         4.2073248         5.832.299.566         14.7259,752         615.332.11         100.312,842.088         606.228,900         7           2.289,206.682         669.566,013         282.096,001         165,1,573         67.303,580         7.5004,025,191         287.561         10         10           2.289,206.682         669.565,013         282.096,001         146,151,373         67.303,586         217.703,001         75.004,025,191         427.637,640           10         5         5         5         5         5         20         5,8,10         10           10         5         5         5         5         5         5         10         10         5         10         10         5         10         10         5         10         10         5         10         10         5         10         10         5         10         10         5         10         10         5         10         10         5         10         10         5         10         10         10         10         10         10         10         10         10         10         10         10         10         10         10         10                                                                                                                                                                                                                                                                                                                                                                                                                                                                                                                                                                                                                                                                                                                                                                                                                                                                                                                          | 16,407,079 388,077,318 192,099,723 19,061,092 97,955,447 340,617,367                                                                                                                                                              | 339,895,094 84,780,345,305                                                                               |
| ·         10         5         5         5         5         5         5         5         5         6         10         10           1         -         -         -         -         -         -         -         -         -         -         -         -         -         -         -         -         -         -         -         -         -         -         -         -         -         -         -         -         -         -         -         -         -         -         -         -         -         -         -         -         -         -         -         -         -         -         -         -         -         -         -         -         -         -         -         -         -         -         -         -         -         -         -         -         -         -         -         -         -         -         -         -         -         -         -         -         -         -         -         -         -         -         -         -         -         -         -         -         -         -         -         -                                                                                                                                                                                                                                                                                                                                                                                                                                                                                                                                                                                                                                                                                                                                                                                                                                                                                                                                                                                                                                 | 30,745,940 621,375,706 446,645,168 63,848,250 175,420,902 529,321,182 (14,338,861) [233,298,389] [254,545,445] (44,787,159] (17,465,355) [188,703,815] 16,407,079 388,077,318 192,099,723 19,061,092 97,955,447 340,617,567       | 609,870,494 115,071,787,399<br>(269,975,400) (30,291,442,095)<br>339,895,094 84,780,345,305              |
| JUNE 30 2022           JUNE 30 2022           137/013/17         On free -hold         On free -hold         Plant and         Fit           137/013/17         2333/04/86         260/04/3616         Contease-hold         Plant and         Electric         Fit           137/013/17         2333/04/86         260/04/3616         Factory building         Contease-hold         Plant and         Fit         Fit <td></td> <td>20</td>                                                                                                                                                                                                                                                                                                                                                                                                                                                                                                                                                                                                                                                                                                                                                                                                                                                                                                                       |                                                                                                                                                                                                                                   | 20                                                                                                       |
| $ \begin{array}{ c c c c c c c c c c c c c c c c c c c$                                                                                                                                                                                                                                                                                                                                                                                                                                                                                                                                                                                                                                                                                                                                                                                                                                                                                                                                                                                                                                                                                                                                                                                                                                                                                                                                                                                                                                                                                                                                                                                                                                                                                                                                                                                                                                                                                                                                                                                                                                                                          |                                                                                                                                                                                                                                   |                                                                                                          |
| Lesser         Labour, staff         Labour, staff         Lessed building         Paint and<br>poines         Transmission<br>(17,247,472208)         Election<br>(17,247,472208)         Flexition<br>(17,247,472208)         Flexition<br>(17,247,472208)         Flexition<br>(17,247,472208)         Flexition<br>(17,247,472208)         Flexition<br>(17,247,472208)         Flexition<br>(17,247,472208)         Flexition<br>(17,247,472208)         Flexition<br>(17,247,472208)         Flexition<br>(17,247,472208)         Flexition<br>(12,247,472208)         Flexition<br>(17,247,472208)         Flexition<br>(12,247,472208)         Flexition<br>(17,247,472208)         Flexition<br>(12,248,786)         Flexition<br>(17,247,47228)         Flexition<br>(17,247,47228)         Flexition<br>(12,248,786)         Flexition<br>(17,247,47228)         Flexition<br>(17,247,47228)         Flexition<br>(17,247,47228)         Flexition<br>(17,247,47228)         Flexition<br>(12,248,786)         Flexition<br>(17,247,4728)         Flexition<br>(17,247,4728)         Flexition<br>(17,247,4728)         Flexition<br>(17,247,4728)         Flexition<br>(17,247,4738)         Flexition<br>(17,248,4738)         Flexition<br>(17,244,448)         Flexition<br>(17,244,44,48)                                                                                                                                                                                                                                                                                                                                                 |                                                                                                                                                                                                                                   |                                                                                                          |
| 137.013.177     3.333,044,862     597.145,565     420.773,248     18.71.391.266     107.132,57633     137.137.244.181)     (45.544.181)     (45.544.181)     (45.574.5023)     (93.122.373     986.122.373     986.122.373     986.122.373     986.122.373     986.122.373     986.122.373     986.122.373     986.122.373     986.122.374     (17.247.473.2050)     (17.247.473.2050)     (17.247.473.2050)     (17.247.473.2050)     (17.247.473.2050)     (17.247.473.2050)     (17.247.473.2050)     (17.247.473.2050)     (17.247.473.2050)     (17.247.473.2050)     (17.247.473.2050)     (17.247.473.2050)     (17.247.473.2050)     (17.247.473.2050)     (17.247.473.2050)     (17.247.473.2050)     (17.247.473.2050)     (17.247.473.2050)     (17.247.473.2050)     (17.247.473.2050)     (17.247.473.2050)     (17.247.473.2050)     (17.247.473.2050)     (17.247.473.2050)     (17.247.473.2050)     (17.247.473.2050)     (17.247.473.2050)     (17.247.473.2050)     (17.247.473.2050)     (17.247.473.2050)     (17.247.473.2050)     (17.247.473.2050)     (17.247.473.2050)     (17.247.473.2050)     (17.247.473.2050)     (17.247.473.2050)     (17.247.473.2050)     (17.247.473.2050)     (17.247.473.2050)     (17.247.473.2050)     (17.247.474.2050)     (17.247.474.2050)     (17.247.474.2050)     (17.247.474.2050)     (17.247.474.2050)     (17.247.446.2050)     (17.247.446.2050)     (17.247.446.2050)     (17.247.446.200)                                                                                                                                                                                                                                                                                                                                                                                                                                                                                                                                                                                                                                                                  | Fire fighting Electric Computer Office Mills Furniture and<br>equipment equipment fixtures                                                                                                                                        | Vehicles Total                                                                                           |
| -       456,144,820       133,741,857       -       8,960,000       -       96,399,324       3,233,707,428       84,491,247       -       -         -       -       -       255,439,618       -       -       80,396,735       -       -       -       -       -       -       -       -       -       -       -       -       -       -       -       -       -       -       -       -       -       -       -       -       -       -       -       -       -       -       -       -       -       -       -       -       -       -       -       -       -       -       -       -       -       -       -       -       -       -       -       -       -       -       -       -       -       -       -       -       -       -       -       -       -       -       -       -       -       -       -       -       -       -       -       -       -       -       -       -       -       -       -       -       -       -       -       -       -       -       -       -       -       -       - <t< td=""><td>29,909,840 500,160,229 275,219,790 52,182,158 120,982,504 514,176,770 (10.722,191) (180,686,153) (170,020,484) (40,382,111) (60,777,653) (149,141,108) (19,187,649 319,444,076 105,193,306 11,820,047 60,214,871 365,035,684</td><td>307,194,704 81,669,758,883<br/>(172,224,042) (21,105,986,610)<br/>134,970,662 60,563,772,273</td></t<>                                                                                                                                                                                                                                                                                                                                                                                                                                                                                                                                                                                                                                                                                                                                                       | 29,909,840 500,160,229 275,219,790 52,182,158 120,982,504 514,176,770 (10.722,191) (180,686,153) (170,020,484) (40,382,111) (60,777,653) (149,141,108) (19,187,649 319,444,076 105,193,306 11,820,047 60,214,871 365,035,684      | 307,194,704 81,669,758,883<br>(172,224,042) (21,105,986,610)<br>134,970,662 60,563,772,273               |
| -         105.877.020         820.116         860.116         860.116         -         -           -         -         -         -         -         -         -         105.875.843         860.116         -         -         -           -         -         -         -         -         -         -         -         -         -         -         -         -         -         -         -         -         -         -         -         -         -         -         -         -         -         -         -         -         -         -         -         -         -         -         -         -         -         -         -         -         -         -         -         -         -         -         -         -         -         -         -         -         -         -         -         -         -         -         -         -         -         -         -         -         -         -         -         -         -         -         -         -         -         -         -         -         -         -         -         -         -         -         - </td <td>44.491.247 - 76.688.714 97.706.798 13.417,692 29.716.368 101,687.971 261,568.544<br/></td> <td>261,568,544 5,519,373,139<br/>- 9,240,307,534<br/>- (38,746)</td>                                                                                                                                                                                                                                                                                                                                                                                                                                                                                                                                                                                                                                                                                                                                                                                                                                          | 44.491.247 - 76.688.714 97.706.798 13.417,692 29.716.368 101,687.971 261,568.544<br>                                                                                                                                              | 261,568,544 5,519,373,139<br>- 9,240,307,534<br>- (38,746)                                               |
| -         (195,872,020)         (22.967,737)         (15,628,632)         (89,475,141)         (2.941,369)         (65.233,601)         (3.945,565,892)         (3075,131)         (1.801,560)           137,013,177         2,025,444,633         502,892,911         2.86,944,001         1.565,508,339         62.406,917         314,645,163         62.345,962,280         422,734,326         17,306,141           137,013,177         2,025,444,633         502,892,911         2.86,544,633         2.134,645,163         62,345,962,280         422,734,326         17,306,141           137,013,177         3,789,189,082         502,892,911         2.86,199,9990         (45,455,550)         388,460,799         2043,962,290         422,734,326         17,306,944           137,013,177         2,025,444,633         502,892,944,601         1,565,560         384,460,799         2044,202,427,326         17,306,494           137,013,177         2,025,444,633         502,892,944,601         1,565,560         394,605,917         314,645,163         62,343,962,290         422,734,326         17,306,494           137,013,177         2,025,444,633         502,892,944,601         1,565,560         394,605,917         314,645,163         62,343,962,290         427,734,326         17,306,494           137,013,177         2,025,444,633                                                                                                                                                                                                                                                                                                                                                                                                                                                                                                                                                                                                                                                                                                                                                     | 13,774,801         13,010,703         425,000         -         7,384,515           -         13,406,528         (10,736,099)         (385,698)         -         7,304,109)                                                      |                                                                                                          |
| 137.013,177 3.789,189,682 730,887,502 420,773,248 2.134,648,319 107,892,467 713,105,962 83,291,171,637 766,753,505 29,909,840<br>- (1,783,745,049) (227,994,584) (123,829,242) [581,139,990] (45,485,550) (389,460,799) (20,947,290,377) (344,0179) (12,605,369) (45,465,655) (41,645,163) (42,401,179) (12,605,369) (41,730,179) (41,730,179) (41,730,179) (41,730,179) (41,730,179) (41,730,179) (41,730,179) (41,730,179) (41,730,179) (41,730,179) (41,730,179) (41,730,179) (41,730,179) (41,730,179) (41,730,179) (41,730,179) (41,730,179) (41,730,179) (41,730,179) (41,730,179) (41,730,179) (41,730,179) (41,730,179) (41,730,179) (41,730,179) (41,730,179) (41,730,179) (41,730,179) (41,730,179) (41,730,179) (41,730,179) (41,730,179) (41,730,179) (41,730,179) (41,730,179) (41,730,179) (41,730,179) (41,730,179) (41,730,179) (41,730,179) (41,730,179) (41,730,179) (41,730,179) (41,730,179) (41,730,179) (41,730,179) (41,730,179) (41,730,179) (41,730,179) (41,730,179) (41,730,179) (41,730,179) (41,730,179) (41,730,179) (41,730,179) (41,730,179) (41,730,179) (41,730,179) (41,730,179) (41,730,179) (41,730,179) (41,730,179) (41,730,179) (41,730,179) (41,730,179) (41,730,179) (41,730,179) (41,730,179) (41,730,179) (41,730,179) (41,730,179) (41,730,179) (41,730,179) (41,730,179) (41,730,179) (41,730,179) (41,730,179) (41,730,179) (41,730,179) (41,730,179) (41,730,179) (41,730,179) (41,730,179) (41,730,179) (41,730,179) (41,730,179) (41,730,179) (41,730,179) (41,730,179) (41,730,179) (41,730,179) (41,730,179) (41,730,179) (41,730,179) (41,730,179) (41,730,179) (41,730,179) (41,730,179) (41,730,179) (41,730,179) (41,730,179) (41,730,179) (41,730,179) (41,730,179) (41,730,179) (41,730,179) (41,730,179) (41,730,179) (41,730,179) (41,730,179) (41,730,179) (41,730,179) (41,730,179) (41,730,179) (41,730,179) (41,730,179) (41,730,179) (41,730,179) (41,730,179) (41,730,179) (41,730,179) (41,730,179) (41,730,179) (41,730,179) (41,730,179) (41,730,179) (41,730,179) (41,730,179) (41,730,179) (41,730,179) (41,730,179) (41,730,179) (41,730,179) (41,730,17 | - 4,366,176 2,274,604 39,302 - 4,680,406<br>(1,891,508) (45,280,004) (48,438,471) (2,797,872) (7,321,688) (41,923,203)<br>17,306,141 346,556,610 152,195,029 22,400,565 82,609,371 420,120,026                                    | 7,147,114 112,586,978<br>(56,113,174) (4,581,013,623)<br>333,278,918 70,591,084,199                      |
| - 10 5 5 5 5 8,10 5 20 5,8,10 10                                                                                                                                                                                                                                                                                                                                                                                                                                                                                                                                                                                                                                                                                                                                                                                                                                                                                                                                                                                                                                                                                                                                                                                                                                                                                                                                                                                                                                                                                                                                                                                                                                                                                                                                                                                                                                                                                                                                                                                                                                                                                                 | 29,999,840 665,074,142 359,915,885 65,174,850 150,708,872 608,480,226<br>(12,603,699) (216,517,532) (207,720,856) (42,774,285) (88,099,501) (188,560,200) (17,305,141 346,5556 (10 152,195,029 22,400,565 82,609,377 4,201,20,226 | 545, 184,258 95, 970, 949, 347<br>(211, 905, 340) (25, 379, 865, 149)<br>333, 278, 918 70, 591, 084, 199 |
|                                                                                                                                                                                                                                                                                                                                                                                                                                                                                                                                                                                                                                                                                                                                                                                                                                                                                                                                                                                                                                                                                                                                                                                                                                                                                                                                                                                                                                                                                                                                                                                                                                                                                                                                                                                                                                                                                                                                                                                                                                                                                                                                  | 10 10 8,333 30 10,8,33,31 10 10,8,15                                                                                                                                                                                              |                                                                                                          |
|                                                                                                                                                                                                                                                                                                                                                                                                                                                                                                                                                                                                                                                                                                                                                                                                                                                                                                                                                                                                                                                                                                                                                                                                                                                                                                                                                                                                                                                                                                                                                                                                                                                                                                                                                                                                                                                                                                                                                                                                                                                                                                                                  |                                                                                                                                                                                                                                   | 02                                                                                                       |

- 6.1.1 Freehold lands of the Holding Company are located at Sheikhupura, Kasur and Lahore with an area of 1,433,189 (2022: 1,367,637) square yards and leasehold lands of the Holding Company are located at Kotri, Nooriabad and Karachi with an area of 440,804 (2022: 440,804) square yards.
- 6.1.2 This represents exchange difference capitalised in accordance with SRO 24(I)/2012 dated January 16, 2012 of the SECP (as fully explained in note 5.21 to these financial statements). Had the subsidiary companies followed IAS 21 "The Effects of Changes in Foreign Exchange Rates", the effect on the consolidated financial statements would have been as follows:

|         |                                                                                                            | 2023<br>Rupees   | 2022<br>Rupees   |
|---------|------------------------------------------------------------------------------------------------------------|------------------|------------------|
|         | Statement of Financial Position                                                                            |                  |                  |
| <u></u> | Decrease in the carrying amount of property, plant and equipment and un-appropriated profit as at June 30. | (31,534,940,419) | (19,496,090,262) |
|         | Statement of profit or loss                                                                                |                  |                  |
|         | Increase / (decrease) in cost of sales                                                                     | 1,003,343,882    | 659,164,946      |
| ••••••  | Increase in other income                                                                                   | -                | -                |
|         | Increase in other expenses                                                                                 | (13,042,194,039) | (9,240,307,534)  |
|         | (Decrease) / increase in profit for the year                                                               | (12,038,850,157) | (8,581,142,588)  |
| 6.1.3   | Depreciation charge has been allocated as follows:                                                         |                  |                  |
|         | Cost of goods manufactured                                                                                 | 5,246,194,317    | 4,344,421,645    |
| •••••   | Distribution cost                                                                                          | 148,544,034      | 147,539,325      |
| •••••   | Administrative expenses                                                                                    | 115,120,673      | 89,052,653       |
|         |                                                                                                            | 5,509,859,024    | 4,581,013,623    |

### 6.1.4 The details of operating fixed assets disposed-off is as follows:

|                                                           | Cost         | Accumu-<br>lated<br>depreciation        | Net<br>book<br>value                    | Sale<br>proceeds | Gain /<br>(loss) | Mode of disposal               | Sold to:                              |
|-----------------------------------------------------------|--------------|-----------------------------------------|-----------------------------------------|------------------|------------------|--------------------------------|---------------------------------------|
| Assets having net book value<br>exceeding Rs.500,000 each |              |                                         |                                         |                  | - Rupees         |                                | -                                     |
| Assets abandoned on vacating retail outlets               | 388,927,334  | 198,137,396                             | 190,789,938                             | -                | (190,789,938)    | Written off during<br>the year |                                       |
| Plant and machinery                                       |              |                                         |                                         |                  |                  |                                |                                       |
| Air Jet Shuttelless Looms                                 | 182,356,178  | 155,285,823                             | 27,070,355                              | 41,400,000       | 14,329,645       | Negotiation                    | Al-Karam Processing Mills (Pvt.) Ltd. |
| Air Compressors                                           | 51,388,132   | 44,372,440                              | 7,015,692                               | 7,500,000        | 484,308          | do                             | Yousaf Weaving Mills Limited          |
| Air Humidification Ac Carel System                        | 21,854,426   | 15,012,304                              | 6,842,122                               | 7,000,000        | 157,878          | do                             | Ideal Trading Corporation             |
| Blowing & Dust Removal System                             | 32,958,677   | 28,235,535                              | 4,723,142                               | 3,600,000        | (1,123,142)      | do                             | Al Mushtaq Corporation                |
| Waste Collection / Removal System                         | 14,678,604   | 11,961,962                              | 2,716,642                               | 1,400,000        | (1,316,642)      | do                             | Al Mushtaq Corporation                |
| Blow Room Parts                                           | 10,916,147   | 8,597,093                               | 2,319,054                               | 1,794,872        | (524,182)        | do                             | Buy Sell Company                      |
| Ring Frames                                               | 35,703,799   | 33,928,880                              | 1,774,919                               | 8,960,000        | 7,185,081        | do                             | Three Stars Hosiery Mills (Pvt) Ltd.  |
| Electric Panels & Electric Items                          | 5,566,000    | 4,757,454                               | 808,546                                 | 315,701          | (492,845)        | do                             | Al Mushtaq Corporation                |
| Draw Frame                                                | 4,962,200    | 4,161,272                               | 800,928                                 | 834,299          | 33,371           | do                             | Al Mushtaq Corporation                |
| Complete Drawing Sb-2 Rieter                              | 3,916,537    | 3,274,210                               | 642,327                                 | 650,000          | 7,673            | do                             | Ideal Trading Corporation             |
| Drawing Finisher                                          | 4,737,745    | 4,204,946                               | 532,799                                 | 2,051,282        | 1,518,483        | do                             | KM Textile Industries                 |
| Ring Frame                                                | 3,282,534    | 2,771,330                               | 511,204                                 | 550,000          | 38,796           | do                             | Al Mushtag Corporation                |
|                                                           | 372,320,979  | 316,563,249                             | 55,757,730                              | 76,056,154       | 20,298,424       |                                |                                       |
|                                                           |              | 310,303,249                             |                                         |                  |                  | J                              |                                       |
| Toyota Land Cruiser                                       | 7,570,681    | 4,721,682                               | 2,848,999                               | 9,000,000        | 6,151,001        | do                             | Mr. Awais Kamal                       |
| Honda Civic                                               | 2,353,000    | 1,710,474                               | 642,526                                 | 853,086          | 210,560          | do                             | Mr. Khursheed Ahmad                   |
| Toyota Yaris                                              | 2,958,000    | 291,692                                 | 2,666,308                               | 2,666,308        | -                | Company policy                 | Abdul Sattar Butt                     |
| Toyota Corolla                                            | 2,787,000    | 1,621,662                               | 1,165,338                               | 1,165,338        |                  | do                             | Mr. Saqib Fazal                       |
| Suzuki Cultus                                             | 1,975,000    | 970,120                                 | 1,004,880                               | 1,023,840        | 18,960           | do                             | Muhammad Shoaib                       |
| Honda Civic                                               | 3,144,504    | 2,279,834                               | 864,670                                 | 864,670          | -                | do                             | Mr. Talal Ahmad                       |
| Honda Civic                                               | 3,088,540    | 2,264,929                               | 823,611                                 | 823,611          | ······           | do                             | Mr. M. Umer Farooq                    |
|                                                           | 0,000,040    | 2,204,020                               | 020,011                                 | 020,011          |                  | 40                             |                                       |
|                                                           | 23,876,725   | 13,860,393                              | 10,016,332                              | 16,396,853       | 6,380,521        |                                |                                       |
| Various assets having                                     | ••••         | ••••••••••••••••••••••••••••••••••••••• | ••••••••••••••••••••••••••••••••••••••• | •••••            | ••••••           |                                |                                       |
| net book value upto<br>Rs.500,000 each                    | 322,080,211  | 143,198,724                             | 178,881,487                             | 20 937 754       | (157,943,733)    | Negotiation                    | Various parties                       |
| ns.500,000 each                                           |              | 143,190,724                             | 170,001,407                             | 20,937,734       | (107,940,700)    | Negotiation                    |                                       |
| June 30, 2023 1,                                          | ,107,205,249 | 671,759,762                             | 435,445,487                             | 113,390,761      | (322,054,726)    |                                |                                       |
| June 30, 2022                                             | 419,722,062  | 307,135,084                             | 112,586,978                             | 106,300,695      | (6,286,283)      |                                |                                       |
|                                                           |              |                                         |                                         |                  |                  |                                | (Restated)                            |
|                                                           |              |                                         |                                         |                  |                  | 2023                           | 2022                                  |
|                                                           |              |                                         |                                         |                  | Note             | Rupees                         | Rupees                                |
|                                                           |              |                                         |                                         |                  |                  |                                |                                       |
| 6.2 Right-of-use assets                                   | 5            |                                         |                                         |                  |                  |                                |                                       |
| Balance at beginning                                      | g of the ve  | ear                                     |                                         |                  |                  | 2,833,092,6                    | <b>2</b> ,525,760,356                 |
| Additions                                                 |              |                                         |                                         |                  |                  | 455,382,8                      |                                       |
| Modifications                                             |              |                                         |                                         |                  |                  | 100,002,0                      | - 2,845,102                           |
|                                                           |              |                                         |                                         |                  |                  |                                |                                       |
|                                                           | ase termin   | ated                                    |                                         |                  |                  |                                | - 2,415,975                           |
| Depreceiation on lea                                      |              |                                         |                                         |                  |                  | (157 060 0                     | 07) (040 017 700)                     |
|                                                           |              |                                         |                                         |                  |                  | (157,060,3                     | 97) (340,817,700)                     |
| Depreceiation on lea                                      |              |                                         |                                         |                  |                  | (157,060,3                     |                                       |
| Depreceiation on lea<br>Disposals                         | ed           |                                         |                                         |                  | 6.2.3            | (598,307,1                     | - (1,297,000)                         |

### 6.2.1 Movement in the Right-of-use assets:

|                                   | Land        | Rented premises | Vehicles     | Total         |
|-----------------------------------|-------------|-----------------|--------------|---------------|
|                                   | Rupees      | Rupees          | Rupees       | Rupees        |
| As at July 01, 2022               | 78,901,653  | 2,728,471,648   | 25,719,362   | 2,833,092,663 |
| Additions during the year         | -           | 276,881,574     | 178,501,284  | 455,382,858   |
| Depreciation expense              | (5,116,347) | (569,148,170)   | (24,042,627) | (598,307,144) |
| Disposals / Terminations          | -           | (145,553,598)   | (11,506,799) | (157,060,397) |
| As at June 30, 2023               | 73,785,306  | 2,290,651,454   | 168,671,220  | 2,533,107,980 |
|                                   |             | (Restated)      |              |               |
| As at July 01, 2021               | 84,061,908  | 2,435,799,768   | 5,898,680    | 2,525,760,356 |
| Additions during the year         | -           | 1,119,160,846   | 26,650,800   | 1,145,811,646 |
| Modifications during the year     | -           | 2,845,102       | -            | 2,845,102     |
| Depreceiation on lease terminated | -           | 2,415,975       | -            | 2,415,975     |
| Depreciation expense              | (5,160,255) | (491,434,944)   | (5,030,517)  | (501,625,716  |
| Disposals                         | -           | (340,315,099)   | (502,601)    | (340,817,700  |
| Transfers during the year         | -           | -               | (1,297,000)  | (1,297,000    |
| As at June 30, 2022               | 78,901,653  | 2,728,471,648   | 25,719,362   | 2,833,092,663 |

6.2.2 This represents right of use asset relating to land obtained from Government of Sindh, Land Utilization Department, through Deputy Commissioner Thatta for a lease of 1,284 acres for each of the three projects of TBCL (subsidiary) and land acquired from AEDB, situated in Jhimpir, District Thatta for a lease of 1,372 acres on which the wind power plant of SWPCL (subsidiary) is installed for a period of thirty years.

SRL (subsidiary) has lease contracts for rented premises (retail outlets). Leases of rented premises generally have lease terms between 2 and 12 years.

This includes lease relates to offices obtained on rent in Tricon Corporate Centre situated at 73-E Main Jail Road, Gulberg II, Lahore by the Holding Company. Lease term is for 5 years. Depreciation expense amounting to Rs.16.531 million (2022: Rs.16.531 million) has been charged to administrative expenses.

SRL (subsidiary) has lease contracts for vehicles. Leases of vehicles have lease terms between 4 and 5 years.

|          |                                                    | 2023<br>Rupees | 2022<br>Rupees |
|----------|----------------------------------------------------|----------------|----------------|
| 6.2.3    | Depreciation charge has been allocated as follows: |                |                |
|          | Cost of goods manufactured                         | 89,253,866     | 6,222,822      |
|          | Distribution cost                                  | 478,359,157    | 476,692,562    |
|          | Administrative expenses                            | 30,694,107     | 18,710,332     |
| <u>.</u> |                                                    | 598,307,144    | 501,625,716    |

### 6.2.4 Prior year error

On July 1, 2021, Sapphire Retail Limited - SRL (Subsidiary Company) entered into a new lease agreement with its existing lessor, simultaneously terminating the previous contract. However, unintentionally, the entity failed to terminate the old lease liability and right-of-use asset and did not record the lease in accordance with the terms of the new agreement. It came to the attention of the SRL's management during the current year that these omissions had occurred. Consequently, the SRL's management made the decision to rectify this by restating the relevant figures and making adjustments in the prior year financial statements. As a result, in the current year, adjustments were made to restate the old lease liability and right-of-use asset and properly record the new lease according to the revised agreement as per the requirements of IFRS 16.

The effects of restatement are as follows:

|                                                        | June 30, 2022  | Increase/<br>(decrease)<br>due to restatement | June 30, 2022<br>(Restated) |
|--------------------------------------------------------|----------------|-----------------------------------------------|-----------------------------|
|                                                        |                | Rupees                                        |                             |
| Consolidated Statement Of Financial Position - Extract |                |                                               |                             |
| Reserves                                               | 40,021,037,566 | 14,526,838)                                   | 40,006,510,729              |
| Right of use asset                                     | 2,745,690,434  | 87,402,230                                    | 2,833,092,663               |
| Lease liabilites                                       | 2,660,333,684  | 101,929,068                                   | 2,762,262,751               |
| Consolidated Statement Of Profit and Loss - Extract    |                |                                               |                             |
| Distribution cost                                      | 5,005,437,427  | (2,415,975)                                   | 5,003,021,452               |
| Other Income                                           | 1,090,407,658  | (43,636)                                      | 1,090,634,022               |
| Finance Cost                                           | 5,239,666,762  | 16,899,177                                    | 5,256,565,939               |
| Profit after taxation                                  | 15,007,680,445 | (14,526,838)                                  | 14,993,153,608              |

The aforementioned restatement has no significant impact on taxation, as the lease payments are in accordance with the provisions of the Income Tax Ordinance 2001.

|        |                                                                       | Note  | 2023<br>Rupees | 2022<br>Rupees |
|--------|-----------------------------------------------------------------------|-------|----------------|----------------|
| 6.3    | Capital work-in-progress                                              |       |                |                |
|        | Civil works and buildings                                             |       | 1,117,697,511  | 1,299,204,315  |
|        | Plant and machinery including in transit amounting Rs. 31.990 million | 6.3.1 | 1,872,259,053  | 2,326,866,270  |
| •••••• | Electric installation                                                 |       | 86,196,250     | 21,376,195     |
|        | Mills equipment                                                       |       | 54,000,153     | 25,350,193     |
|        | Furniture and fixture                                                 |       | 6,958,131      | -              |
|        |                                                                       |       | 3,137,111,098  | 3,672,796,973  |

6.3.1 Additions to capital work-in-progress include borrowing cost capitalized aggregating Rs.115.099 million (2022: Rs.16.389 million) at the borrowing rate of 2.85% to 23.08% (2022:1.75% to 10.88%) per annum pertaining to the Holding Company.

#### 6.3.2 Movement in the capital work-in-progress

| July 1, 2022  | Additions during the year                                      | Transferred to operating fixed assets                                                                                                                                                                                                                                                                                                                                                                                                       | June 30, 2023                                                                                                                                                                                                                                                                                                                                                                                                                                                                                                                                                                                                                                                                                                      |
|---------------|----------------------------------------------------------------|---------------------------------------------------------------------------------------------------------------------------------------------------------------------------------------------------------------------------------------------------------------------------------------------------------------------------------------------------------------------------------------------------------------------------------------------|--------------------------------------------------------------------------------------------------------------------------------------------------------------------------------------------------------------------------------------------------------------------------------------------------------------------------------------------------------------------------------------------------------------------------------------------------------------------------------------------------------------------------------------------------------------------------------------------------------------------------------------------------------------------------------------------------------------------|
|               | Rup                                                            | ees                                                                                                                                                                                                                                                                                                                                                                                                                                         |                                                                                                                                                                                                                                                                                                                                                                                                                                                                                                                                                                                                                                                                                                                    |
|               |                                                                |                                                                                                                                                                                                                                                                                                                                                                                                                                             |                                                                                                                                                                                                                                                                                                                                                                                                                                                                                                                                                                                                                                                                                                                    |
| 1,299,204,315 | 722,287,395                                                    | (903,794,199)                                                                                                                                                                                                                                                                                                                                                                                                                               | 1,117,697,511                                                                                                                                                                                                                                                                                                                                                                                                                                                                                                                                                                                                                                                                                                      |
| 2,326,866,270 | 4,494,020,993                                                  | (4,948,628,210)                                                                                                                                                                                                                                                                                                                                                                                                                             | 1,872,259,053                                                                                                                                                                                                                                                                                                                                                                                                                                                                                                                                                                                                                                                                                                      |
| 21,376,195    | 64,820,055                                                     | -                                                                                                                                                                                                                                                                                                                                                                                                                                           | 86,196,250                                                                                                                                                                                                                                                                                                                                                                                                                                                                                                                                                                                                                                                                                                         |
| 25,350,193    | 32,090,144                                                     | (3,440,184)                                                                                                                                                                                                                                                                                                                                                                                                                                 | 54,000,153                                                                                                                                                                                                                                                                                                                                                                                                                                                                                                                                                                                                                                                                                                         |
| -             | 7,683,431                                                      | (725,300)                                                                                                                                                                                                                                                                                                                                                                                                                                   | 6,958,131                                                                                                                                                                                                                                                                                                                                                                                                                                                                                                                                                                                                                                                                                                          |
| 3,672,796,973 | 5,320,902,018                                                  | (5,856,587,893)                                                                                                                                                                                                                                                                                                                                                                                                                             | 3,137,111,098                                                                                                                                                                                                                                                                                                                                                                                                                                                                                                                                                                                                                                                                                                      |
| July 1, 2021  | Additions during the year                                      | Transferred to operating fixed assets                                                                                                                                                                                                                                                                                                                                                                                                       | June 30, 2022                                                                                                                                                                                                                                                                                                                                                                                                                                                                                                                                                                                                                                                                                                      |
|               | Rup                                                            | ees                                                                                                                                                                                                                                                                                                                                                                                                                                         |                                                                                                                                                                                                                                                                                                                                                                                                                                                                                                                                                                                                                                                                                                                    |
|               |                                                                |                                                                                                                                                                                                                                                                                                                                                                                                                                             |                                                                                                                                                                                                                                                                                                                                                                                                                                                                                                                                                                                                                                                                                                                    |
| 443,373,511   | -                                                              | (443,373,511)                                                                                                                                                                                                                                                                                                                                                                                                                               | -                                                                                                                                                                                                                                                                                                                                                                                                                                                                                                                                                                                                                                                                                                                  |
| 296,416,131   | 1,402,399,474                                                  | (399,611,290)                                                                                                                                                                                                                                                                                                                                                                                                                               | 1,299,204,315                                                                                                                                                                                                                                                                                                                                                                                                                                                                                                                                                                                                                                                                                                      |
| 978,153,620   | 4,726,794,995                                                  | (3,378,082,345)                                                                                                                                                                                                                                                                                                                                                                                                                             | 2,326,866,270                                                                                                                                                                                                                                                                                                                                                                                                                                                                                                                                                                                                                                                                                                      |
| 3,032,075     | 53,431,079                                                     | (35,086,959)                                                                                                                                                                                                                                                                                                                                                                                                                                | 21,376,195                                                                                                                                                                                                                                                                                                                                                                                                                                                                                                                                                                                                                                                                                                         |
|               |                                                                |                                                                                                                                                                                                                                                                                                                                                                                                                                             |                                                                                                                                                                                                                                                                                                                                                                                                                                                                                                                                                                                                                                                                                                                    |
| 4,155,000     | 46,623,003                                                     | (25,427,810)                                                                                                                                                                                                                                                                                                                                                                                                                                | 25,350,193                                                                                                                                                                                                                                                                                                                                                                                                                                                                                                                                                                                                                                                                                                         |
|               | 1,299,204,315<br>2,326,866,270<br>21,376,195<br>25,350,193<br> | year           1,299,204,315         722,287,395           2,326,866,270         4,494,020,993           21,376,195         64,820,055           25,350,193         32,090,144           -         7,683,431           3,672,796,973         5,320,902,018           July 1, 2021         Additions during the year           443,373,511         -           296,416,131         1,402,399,474           978,153,620         4,726,794,995 | year         operating fixed assets           1,299,204,315         722,287,395         (903,794,199)           2,326,866,270         4,494,020,993         (4,948,628,210)           21,376,195         64,820,055         -           25,350,193         32,090,144         (3,440,184)           -         7,683,431         (725,300)           3,672,796,973         5,320,902,018         (5,856,587,893)           July 1, 2021         Additions during the year         Transferred to operating fixed assets           443,373,511         -         (443,373,511)           296,416,131         1,402,399,474         (399,611,290)           978,153,620         4,726,794,995         (3,378,082,345) |

6.4 These spare parts and stand-by equipment are in the possession and control of SWPCL's (subsidiary Company) O&M contractor, General Electric, for smooth and uninterrupted operation and maintenance of the Company's plant as per the terms of the O&M Agreement dated October 31, 2011 and as amended by Novation Agreement dated June 29, 2018. As per the terms of the above mentioned O & M Agreement, O & M contractor will replenish and hand over these items to the Subsidiary Company on the expiry of the O&M Agreement.

### 7. INVESTMENT PROPERTY

- 7.1 For the Holding Company this includes free-hold land situated at Raiwind Road, Lahore having an area of 5,000 square yards. Fair value of the investment property was carried out on June 30, 2023. As per the valuation report the fair value of the investment property as at June 30, 2023 was Rs.286 million (2022: Rs.75 million).
- 7.1.1 This also includes lease-hold land situated at Korangi, Karachi for the Creek Properties (Private) Limited (Subsidary of Subsidary Company SRESL) having area of 24,926 square yards. As at June 30, 2023 fair value of the investment property was equals to its cost.
- 7.1.2 There is no rental income derived from investment property as at June 30, 2023 and June 30, 2022.

|        |                                   | Note | 2023<br>Rupees                         | 2022<br>Rupees |
|--------|-----------------------------------|------|----------------------------------------|----------------|
| 8.     | INTANGIBLE ASSETS                 |      |                                        |                |
|        | Computer software                 | 8.1  | 34,859,406                             | 14,458,435     |
|        | Goodwill                          | 8.3  | 455,540,310                            | 455,540,310    |
|        |                                   |      | 490,399,716                            | 469,998,745    |
| 8.1    | Computer software                 |      | ······································ |                |
|        | Net carrying value as at July 1,  |      |                                        |                |
|        | Opening net book value            |      | 14,458,435                             | 2,850,809      |
| •••••• | Addition during the period / year |      | 35,122,794                             | 17,213,981     |
|        | Write-off                         |      | -                                      | (938,644)      |
|        | Amortization for the year         |      | (14,721,823)                           | (4,667,711)    |
|        | Net book value as at,             |      | 34,859,406                             | 14,458,435     |
| •••••• | Gross carrying value as at,       |      | ·······                                |                |
|        | Cost                              |      | 91,840,064                             | 56,717,270     |
|        | Accumulated amortization          |      | (56,980,658)                           | (42,258,835)   |
|        | Net book value                    |      | 34,859,406                             | 14,458,435     |
|        | Amortization rate (% per annum)   |      | 20 & 33.33                             | 20 & 33.33     |

**8.1.1** This represents inventory, point of sale (POS) software and Econnect license which are being amortized over 3 years on straight line basis of SRL (Subsidiary Company).

8.2 Amortisation expense on computer software for the year has been charged to other operating expenses.

8.3 Goodwill represents excess of the amount paid by the Holding Company over fair value of net assets of TBCL (Subsidiary Company) for the purchase of the Subsidiary Company in 2014. TBCL is considered a separate cash generating unit of the Group and there is no indicator of its impairment.

|    |                                    | 2023<br>Rupees | 2022<br>Rupees |
|----|------------------------------------|----------------|----------------|
| 9. | EXPLORATION AND EVALUATION ASSET   |                |                |
|    | Rock salt exploration expenditures | 112,928,274    |                |

9.1 This represents the exploration and evaluation cost incurred by the Sapphire Chemical (Private) Limited - (Subsidiary Company) on obtaining the exploration licenses and exploration of mines.

|     |                                                        | Note | 2023<br>Rupees | 2022<br>Rupees |
|-----|--------------------------------------------------------|------|----------------|----------------|
| 10. | LONG TERM INVESTMENTS                                  |      |                |                |
|     | Associated Companies -<br>at equity method             | 10.1 | 1,965,223,117  | 1,902,438,298  |
|     | Others - Fair value through other comprehensive income | 10.2 | 2,626,899,683  | 3,355,855,120  |
|     |                                                        |      | 4,592,122,800  | 5,258,293,418  |

|      |                                                                                                       | 2023<br>Rupees | 2022<br>Rupees |
|------|-------------------------------------------------------------------------------------------------------|----------------|----------------|
| 10.1 | Associated Companies - Quoted                                                                         |                |                |
|      | Reliance Cotton Spinning Mills Limited<br>313,295 ordinary shares of Rs.10 each<br>Equity held: 3.04% | 266,252,993    | 224,601,284    |
|      | The breakup of equity investment is as follows:                                                       |                |                |
|      | Cost                                                                                                  | 8,461,851      | 8,461,851      |
|      | Dividend received                                                                                     | (2,369,723)    | (1,579,924)    |
|      | Accumulated profit                                                                                    | 260,160,865    | 217,719,357    |
|      |                                                                                                       | 266,252,993    | 224,601,284    |

Investment in RCSM represents 313,295 fully paid ordinary shares of Rs.10 each representing 3.04% (2022: 3.04%) of RCSM's issued, subscribed and paid-up capital as at 30 June 2023. RCSM was incorporated on 13 June 1990 as a public limited Company and its shares are quoted on Pakistan Stock Exchange. The principal activity of RCSM is manufacturing and sale of yarn. RCSM is an associate of the Group due to common directorship.

|                                                                                                             | 2023<br>Rupees | 2022<br>Rupees |
|-------------------------------------------------------------------------------------------------------------|----------------|----------------|
| Associated Companies - unquoted                                                                             |                |                |
| Sapphire Power Generation Limited (SPGL)<br>4,234,500 ordinary shares of Rs.10 each<br>Equity held: 26.43%  | 470,854,712    | 422,664,414    |
| Sapphire Electric Company Limited (SECL)<br>6,000,000 ordinary shares of Rs.10 each<br>Equity held: 1.42%   | 308,626,671    | 281,266,848    |
| Sapphire Holding Limited (SHL)<br>10,000 ordinary shares of Rs.10 each<br>Equity held: 0.05%                | 9,156,538      | 6,574,812      |
| Sapphire Dairies (Private) Limited (SDL)<br>23,500,000 ordinary shares of Rs.10 each<br>Equity held: 12.95% | 485,499,923    | 447,519,763    |
| Foreign Company - Creadore A/S Denmark<br>3,675 ordinary shares of DKK 1,000<br>Equity held: 49.00%         | 424,832,280    | 379,807,590    |
| Creek Properties (Private) Limited (CRPL)                                                                   | -              | 140,003,587    |
|                                                                                                             | 1,698,970,124  | 1,677,837,014  |

|                    | SPGL        | SECL         | SHL       | SDL         | CRPL        | Creadore A/S  |
|--------------------|-------------|--------------|-----------|-------------|-------------|---------------|
| June 30, 2023      |             |              | ( Rup     | oees )      |             |               |
| Cost               | 113,705,500 | 60,000,000   | 100,000   | 235,000,000 | -           | 58,708,925    |
| Dividend received  | -           | (18,000,000) | -         | -           | -           | (290,817,058) |
| Accumulated profit | 357,149,212 | 266,626,671  | 9,056,538 | 250,499,923 | -           | 656,940,413   |
|                    | 470,854,712 | 308,626,671  | 9,156,538 | 485,499,923 | -           | 424,832,280   |
| Note Ref           | 10.1.2      | 10.1.3       | 10.1.4    | 10.1.5      | 10.1.6      | 10.1.7        |
| June 30, 2022      |             |              |           |             |             | 30 April 2022 |
| Cost               | 113,705,500 | 60,000,000   | 100,000   | 235,000,000 | 140,091,075 | 58,708,925    |
| Dividend received  | -           | (9,000,000)  | -         | -           | -           | -             |
| Accumulated profit | 308,958,914 | 230,266,848  | 6,474,812 | 212,519,763 | (87,488)    | 321,098,665   |
| <u>.</u>           | 422,664,414 | 281,266,848  | 6,574,812 | 447,519,763 | 140,003,587 | 379,807,590   |

### **10.1.1** The movement in the value of equity investments is as follows:

- 10.1.2 Investment in SPGL represents 4,234,500 fully paid ordinary shares of Rs.10 each representing 26.43% (2022: 26.43%) of SPGL's issued, subscribed and paid-up capital as at 30 June 2023. SPGL was incorporated in Pakistan as a public limited Company and is principally engaged in the business of electric power generation and distribution.
- 10.1.3 Investment in SECL represents 6,000,000 fully paid ordinary shares of Rs.10 each representing 1.42% (2022: 1.42%) of SECL's issued, subscribed and paid-up capital as at 30 June 2023. SECL was incorporated in Pakistan as a public limited Company and the principal activity of the Company is to build, own, operate and maintain a combined cycle power station having a net capacity of 212 MW at Muridke, Sheikhupura. SECL is an associate of the Group due to common directorship.
- 10.1.4 Investment in SHL represents 10,000 fully paid ordinary shares of Rs.10 each representing 0.05% (2022: 0.05%) of SHL's issued, subscribed and paid-up capital as at 30 June 2023. SHL was incorporated in Pakistan as a public limited Company and the main business of the Company is to invest in the shares of associated companies and other business. SHL is an associate of the Group due to common directorship.
- 10.1.5 Investment in SDL represents 23,500,000 fully paid ordinary shares of Rs.10 each representing 12.95% (2022: 12.95%) of SDL's issued, subscribed and paid-up capital as at 30 June 2023. SDL was incorporated as a private limited Company and is principally engaged in production of milk and milk products. During the previous year, SDL has issued right shares. However, Holding Company has not subscribed its portion.
- 10.1.6 Creek Properties (Private) Limited (the Company) was incorporated in April 2022 as a private company limited under Companies Act, 2017. During the current year, Sapphire Real Estate (Private) Limited (Subsidary of STML) has made further investment in the company and currently holds 65% shareholding of the company (20.98% share holding as at June 30, 2022). The principal business of the Company is marketing and development of real estate projects.
- 10.1.7 Investment in Creadore represents 3,675 fully paid ordinary shares of DKK1000 each representing 49% (2022: 49%) of Creadore's share capital as at 30 June 2023. Creadore is principally engaged in product development and marketing of textiles for the global hotel industry.

### The summary of financial statements / reconciliation of the associates is as follows:

|                                                                                                                                                                                                                                                                                                                                                                                                                                                                | RCSML                                                                                                                                                                                            | SPGL                                                                                                                                                                                      | SECL                                                                                                                                                                                                               | SHL                                                                                                                                                                                                               | SDL                                                                                                                                                                                              | CRPL                                                                                                                                                                   | Creadore A/S                                                                                                                                                       |
|----------------------------------------------------------------------------------------------------------------------------------------------------------------------------------------------------------------------------------------------------------------------------------------------------------------------------------------------------------------------------------------------------------------------------------------------------------------|--------------------------------------------------------------------------------------------------------------------------------------------------------------------------------------------------|-------------------------------------------------------------------------------------------------------------------------------------------------------------------------------------------|--------------------------------------------------------------------------------------------------------------------------------------------------------------------------------------------------------------------|-------------------------------------------------------------------------------------------------------------------------------------------------------------------------------------------------------------------|--------------------------------------------------------------------------------------------------------------------------------------------------------------------------------------------------|------------------------------------------------------------------------------------------------------------------------------------------------------------------------|--------------------------------------------------------------------------------------------------------------------------------------------------------------------|
|                                                                                                                                                                                                                                                                                                                                                                                                                                                                |                                                                                                                                                                                                  |                                                                                                                                                                                           |                                                                                                                                                                                                                    | Rupees                                                                                                                                                                                                            |                                                                                                                                                                                                  |                                                                                                                                                                        |                                                                                                                                                                    |
| Summarized Statement of Financial Position                                                                                                                                                                                                                                                                                                                                                                                                                     |                                                                                                                                                                                                  |                                                                                                                                                                                           |                                                                                                                                                                                                                    |                                                                                                                                                                                                                   |                                                                                                                                                                                                  |                                                                                                                                                                        |                                                                                                                                                                    |
| Non-current assets                                                                                                                                                                                                                                                                                                                                                                                                                                             | 6,046,985,575                                                                                                                                                                                    | 1,902,119,456                                                                                                                                                                             | 10,327,005,585                                                                                                                                                                                                     | 19,405,608,180                                                                                                                                                                                                    | 5,101,731,290                                                                                                                                                                                    | -                                                                                                                                                                      |                                                                                                                                                                    |
| Current assets                                                                                                                                                                                                                                                                                                                                                                                                                                                 | 9,268,167,752                                                                                                                                                                                    | 136,829,212                                                                                                                                                                               | 16,780,036,083                                                                                                                                                                                                     | 186,285,374                                                                                                                                                                                                       | 1,375,109,451                                                                                                                                                                                    |                                                                                                                                                                        | 1,392,967,88                                                                                                                                                       |
|                                                                                                                                                                                                                                                                                                                                                                                                                                                                | 15,315,153,327                                                                                                                                                                                   | 2,038,948,668                                                                                                                                                                             | 27,107,041,668                                                                                                                                                                                                     | 19,591,893,554                                                                                                                                                                                                    | 6,476,840,741                                                                                                                                                                                    | -                                                                                                                                                                      | 1,392,967,88                                                                                                                                                       |
| Non-current and current liabilities                                                                                                                                                                                                                                                                                                                                                                                                                            | 6,568,522,187                                                                                                                                                                                    | 257,135,364                                                                                                                                                                               | 5,296,325,047                                                                                                                                                                                                      | 1,193,533,800                                                                                                                                                                                                     | 2,726,612,083                                                                                                                                                                                    | <u> </u>                                                                                                                                                               | 525,963,22                                                                                                                                                         |
| Net assets                                                                                                                                                                                                                                                                                                                                                                                                                                                     | 8,746,631,140                                                                                                                                                                                    | 1,781,813,304                                                                                                                                                                             | 21,810,716,621                                                                                                                                                                                                     | 18,398,359,754                                                                                                                                                                                                    | 3,750,228,658                                                                                                                                                                                    |                                                                                                                                                                        | 867,004,65                                                                                                                                                         |
| Reconciliation to carrying amount                                                                                                                                                                                                                                                                                                                                                                                                                              |                                                                                                                                                                                                  |                                                                                                                                                                                           |                                                                                                                                                                                                                    |                                                                                                                                                                                                                   |                                                                                                                                                                                                  |                                                                                                                                                                        |                                                                                                                                                                    |
| Opening net assets                                                                                                                                                                                                                                                                                                                                                                                                                                             | 7,378,338,046                                                                                                                                                                                    | 1,599,451,079                                                                                                                                                                             | 19,877,191,730                                                                                                                                                                                                     | 13,210,860,935                                                                                                                                                                                                    | 3,456,852,126                                                                                                                                                                                    | -                                                                                                                                                                      | 775,117,52                                                                                                                                                         |
| Right shares issued                                                                                                                                                                                                                                                                                                                                                                                                                                            | -                                                                                                                                                                                                | -                                                                                                                                                                                         | -                                                                                                                                                                                                                  | -                                                                                                                                                                                                                 | -                                                                                                                                                                                                | -                                                                                                                                                                      |                                                                                                                                                                    |
| Profit for the year                                                                                                                                                                                                                                                                                                                                                                                                                                            | 1,196,950,454                                                                                                                                                                                    | 199,513,745                                                                                                                                                                               | 3,205,588,932                                                                                                                                                                                                      | 3,972,206,787                                                                                                                                                                                                     | 294,573,338                                                                                                                                                                                      | -                                                                                                                                                                      | 310,650,33                                                                                                                                                         |
| Other comprehensive loss                                                                                                                                                                                                                                                                                                                                                                                                                                       | (46,048,065)                                                                                                                                                                                     | (24,454,167)                                                                                                                                                                              | -                                                                                                                                                                                                                  | (192,438,634)                                                                                                                                                                                                     | (1,196,806)                                                                                                                                                                                      | -                                                                                                                                                                      |                                                                                                                                                                    |
| Other adjustments                                                                                                                                                                                                                                                                                                                                                                                                                                              | 294,580,705                                                                                                                                                                                      | 7,302,647                                                                                                                                                                                 | -                                                                                                                                                                                                                  | 1,407,730,666                                                                                                                                                                                                     | -                                                                                                                                                                                                | -                                                                                                                                                                      | 374,740,98                                                                                                                                                         |
| Dividend paid during the year                                                                                                                                                                                                                                                                                                                                                                                                                                  | (77,190,000)                                                                                                                                                                                     |                                                                                                                                                                                           | (1,272,064,041)                                                                                                                                                                                                    |                                                                                                                                                                                                                   |                                                                                                                                                                                                  |                                                                                                                                                                        | (593,504,200                                                                                                                                                       |
| Closing net assets                                                                                                                                                                                                                                                                                                                                                                                                                                             | 8,746,631,140                                                                                                                                                                                    | 1,781,813,304                                                                                                                                                                             | 21,810,716,621                                                                                                                                                                                                     | 18,398,359,754                                                                                                                                                                                                    | 3,750,228,658                                                                                                                                                                                    |                                                                                                                                                                        | 867,004,65                                                                                                                                                         |
| Group's share (%)                                                                                                                                                                                                                                                                                                                                                                                                                                              | 3.04%                                                                                                                                                                                            | 26.43%                                                                                                                                                                                    | 1.42%                                                                                                                                                                                                              | 0.05%                                                                                                                                                                                                             | 12.95%                                                                                                                                                                                           | -                                                                                                                                                                      | 49.00%                                                                                                                                                             |
| Group's share                                                                                                                                                                                                                                                                                                                                                                                                                                                  | 266,252,993                                                                                                                                                                                      | 470,854,712                                                                                                                                                                               | 308,626,671                                                                                                                                                                                                        | 9,156,538                                                                                                                                                                                                         | 485,499,923                                                                                                                                                                                      | -                                                                                                                                                                      | 424,832,28                                                                                                                                                         |
| Carrying amount of investment                                                                                                                                                                                                                                                                                                                                                                                                                                  | 266,252,993                                                                                                                                                                                      | 470,854,712                                                                                                                                                                               | 308,626,671                                                                                                                                                                                                        | 9,156,538                                                                                                                                                                                                         | 485,499,923                                                                                                                                                                                      |                                                                                                                                                                        | 424,832,28                                                                                                                                                         |
| Summarized Statement of Profit or Loss                                                                                                                                                                                                                                                                                                                                                                                                                         |                                                                                                                                                                                                  |                                                                                                                                                                                           |                                                                                                                                                                                                                    |                                                                                                                                                                                                                   |                                                                                                                                                                                                  |                                                                                                                                                                        |                                                                                                                                                                    |
| Revenue                                                                                                                                                                                                                                                                                                                                                                                                                                                        | 11,048,839,608                                                                                                                                                                                   | -                                                                                                                                                                                         | 18,968,182,302                                                                                                                                                                                                     | 19,166,116                                                                                                                                                                                                        | 3,400,928,456                                                                                                                                                                                    | -                                                                                                                                                                      | 2,873,152,55                                                                                                                                                       |
| Profit before tax                                                                                                                                                                                                                                                                                                                                                                                                                                              | 1,275,251,834                                                                                                                                                                                    | 231,347,096                                                                                                                                                                               | 3,206,566,586                                                                                                                                                                                                      | 4,097,703,348                                                                                                                                                                                                     | 297,188,899                                                                                                                                                                                      | -                                                                                                                                                                      | 471,529,94                                                                                                                                                         |
| Profit after tax                                                                                                                                                                                                                                                                                                                                                                                                                                               | 1,196,950,454                                                                                                                                                                                    | 199,513,745                                                                                                                                                                               | 3,205,588,932                                                                                                                                                                                                      | 3,972,206,787                                                                                                                                                                                                     | 294,573,338                                                                                                                                                                                      |                                                                                                                                                                        | 367,774,46                                                                                                                                                         |
|                                                                                                                                                                                                                                                                                                                                                                                                                                                                |                                                                                                                                                                                                  | ······································                                                                                                                                                    | June :                                                                                                                                                                                                             |                                                                                                                                                                                                                   |                                                                                                                                                                                                  |                                                                                                                                                                        | 30 April 2022                                                                                                                                                      |
|                                                                                                                                                                                                                                                                                                                                                                                                                                                                |                                                                                                                                                                                                  | ······································                                                                                                                                                    |                                                                                                                                                                                                                    |                                                                                                                                                                                                                   | SDL                                                                                                                                                                                              | CRPL                                                                                                                                                                   | 30 April 2022<br>Creadore A/S                                                                                                                                      |
|                                                                                                                                                                                                                                                                                                                                                                                                                                                                |                                                                                                                                                                                                  |                                                                                                                                                                                           | June                                                                                                                                                                                                               | 30, 2022                                                                                                                                                                                                          |                                                                                                                                                                                                  |                                                                                                                                                                        |                                                                                                                                                                    |
| Summarized Statement of Financial Position                                                                                                                                                                                                                                                                                                                                                                                                                     | RCSML                                                                                                                                                                                            | SPGL                                                                                                                                                                                      | SECL                                                                                                                                                                                                               | 30, 2022<br>SHL<br>Rupees                                                                                                                                                                                         | SDL                                                                                                                                                                                              | CRPL                                                                                                                                                                   |                                                                                                                                                                    |
| Summarized Statement of Financial Position<br>Non current assets                                                                                                                                                                                                                                                                                                                                                                                               | RCSML<br>4,570,088,296                                                                                                                                                                           | SPGL<br>1,682,947,163                                                                                                                                                                     | SECL<br>10,893,209,354                                                                                                                                                                                             | 30, 2022<br>SHL<br>Rupees<br>14,139,118,496                                                                                                                                                                       | SDL<br>4,912,617,846                                                                                                                                                                             | CRPL<br>30,812,500                                                                                                                                                     | Creadore A/S                                                                                                                                                       |
|                                                                                                                                                                                                                                                                                                                                                                                                                                                                | RCSML<br>4,570,088,296<br>7,607,409,593                                                                                                                                                          | SPGL<br>1,682,947,163<br>138,095,131                                                                                                                                                      | SECL<br>10,893,209,354<br>15,716,622,028                                                                                                                                                                           | 30, 2022<br>SHL<br>Rupees<br>14,139,118,496<br>148,970,497                                                                                                                                                        | SDL<br>4,912,617,846<br>927,704,293                                                                                                                                                              | CRPL<br>30,812,500<br>119,029,040                                                                                                                                      | Creadore A/S                                                                                                                                                       |
| Summarized Statement of Financial Position<br>Non current assets<br>Current assets                                                                                                                                                                                                                                                                                                                                                                             | RCSML<br>4,570,088,296<br>7,607,409,593<br>12,177,497,889                                                                                                                                        | SPGL<br>1,682,947,163<br>138,095,131<br>1,821,042,294                                                                                                                                     | SECL<br>10,893,209,354<br>15,716,622,028<br>26,609,831,382                                                                                                                                                         | 30, 2022<br>SHL<br>Rupees<br>14,139,118,496<br>148,970,497<br>14,288,088,993                                                                                                                                      | SDL<br>4,912,617,846<br>927,704,293<br>5,840,322,139                                                                                                                                             | CRPL<br>30,812,500<br>119,029,040<br>149,841,540                                                                                                                       | Creadore A/S                                                                                                                                                       |
| Summarized Statement of Financial Position<br>Non current assets                                                                                                                                                                                                                                                                                                                                                                                               | RCSML<br>4,570,088,296<br>7,607,409,593                                                                                                                                                          | SPGL<br>1,682,947,163<br>138,095,131                                                                                                                                                      | SECL<br>10,893,209,354<br>15,716,622,028                                                                                                                                                                           | 30, 2022<br>SHL<br>Rupees<br>14,139,118,496<br>148,970,497                                                                                                                                                        | SDL<br>4,912,617,846<br>927,704,293<br>5,840,322,139<br>2,383,470,013                                                                                                                            | CRPL<br>30,812,500<br>119,029,040                                                                                                                                      | Creadore A/S                                                                                                                                                       |
| Summarized Statement of Financial Position<br>Non current assets<br>Current assets<br>Non-current and current liabilities<br>Net assets                                                                                                                                                                                                                                                                                                                        | RCSML<br>4,570,088,296<br>7,607,409,593<br>12,177,497,889<br>4,799,159,843                                                                                                                       | SPGL<br>1,682,947,163<br>138,095,131<br>1,821,042,294<br>221,591,215                                                                                                                      | SECL<br>10,893,209,354<br>15,716,622,028<br>26,609,831,382<br>6,732,639,652                                                                                                                                        | 30, 2022<br>SHL<br>Rupees<br>14,139,118,496<br>148,970,497<br>14,288,088,993<br>1,077,228,058                                                                                                                     | SDL<br>4,912,617,846<br>927,704,293<br>5,840,322,139<br>2,383,470,013                                                                                                                            | CRPL<br>30,812,500<br>119,029,040<br>149,841,540<br>167,475                                                                                                            | Creadore A/S<br>990,823,02<br>990,823,02<br>215,705,49                                                                                                             |
| Summarized Statement of Financial Position<br>Non current assets<br>Current assets<br>Non-current and current liabilities<br>Net assets<br>Reconciliation to carrying amount                                                                                                                                                                                                                                                                                   | RCSML<br>4,570,088,296<br>7,607,409,593<br>12,177,497,889<br>4,799,159,843<br>7,378,338,046                                                                                                      | SPGL<br>1,682,947,163<br>138,095,131<br>1,821,042,294<br>221,591,215<br>1,599,451,079                                                                                                     | June<br>SECL<br>10,893,209,354<br>15,716,622,028<br>26,609,831,382<br>6,732,639,652<br>19,877,191,730                                                                                                              | 30, 2022<br>SHL<br>Rupees<br>14,139,118,496<br>148,970,497<br>14,288,088,993<br>1,077,228,058<br>13,210,860,935                                                                                                   | SDL<br>4,912,617,846<br>927,704,293<br>5,840,322,139<br>2,383,470,013<br>3,456,852,126                                                                                                           | CRPL<br>30,812,500<br>119,029,040<br>149,841,540<br>167,475                                                                                                            | Creadore A/S<br>990,823,02<br>990,823,02<br>215,705,49<br>775,117,52                                                                                               |
| Summarized Statement of Financial Position<br>Non current assets<br>Current assets<br>Non-current and current liabilities<br>Net assets<br>Reconciliation to carrying amount<br>Opening net assets                                                                                                                                                                                                                                                             | RCSML<br>4,570,088,296<br>7,607,409,593<br>12,177,497,889<br>4,799,159,843                                                                                                                       | SPGL<br>1,682,947,163<br>138,095,131<br>1,821,042,294<br>221,591,215                                                                                                                      | SECL<br>10,893,209,354<br>15,716,622,028<br>26,609,831,382<br>6,732,639,652                                                                                                                                        | 30, 2022<br>SHL<br>Rupees<br>14,139,118,496<br>148,970,497<br>14,288,088,993<br>1,077,228,058                                                                                                                     | SDL<br>4,912,617,846<br>927,704,293<br>5,840,322,139<br>2,383,470,013                                                                                                                            | CRPL<br>30,812,500<br>119,029,040<br>149,841,540<br>167,475<br>149,674,065                                                                                             | Creadore A/S<br>990,823,02<br>990,823,02<br>215,705,49<br>775,117,52                                                                                               |
| Summarized Statement of Financial Position<br>Non current assets<br>Current assets<br>Non-current and current liabilities<br>Net assets<br>Reconciliation to carrying amount<br>Opening net assets<br>Right shares issued                                                                                                                                                                                                                                      | RCSML<br>4,570,088,296<br>7,607,409,593<br>12,177,497,889<br>4,799,159,843<br>7,378,338,046<br>4,435,010,786                                                                                     | SPGL<br>1,682,947,163<br>138,095,131<br>1,821,042,294<br>221,591,215<br>1,599,451,079<br>1,388,626,486                                                                                    |                                                                                                                                                                                                                    | 30, 2022<br>SHL<br>Rupees<br>14,139,118,496<br>148,970,497<br>14,288,088,993<br>1,077,228,058<br>13,210,860,935<br>10,229,964,000                                                                                 | SDL<br>4,912,617,846<br>927,704,293<br>5,840,322,139<br>2,383,470,013<br>3,456,852,126<br>2,140,182,912                                                                                          | CRPL<br>30,812,500<br>119,029,040<br>149,841,540<br>167,475<br>149,674,065                                                                                             | Creadore A/S<br>990,823,02<br>990,823,02<br>215,705,49<br>775,117,52<br>575,230,99                                                                                 |
| Summarized Statement of Financial Position<br>Non current assets<br>Current assets<br>Non-current and current liabilities<br>Net assets<br>Reconciliation to carrying amount<br>Opening net assets<br>Right shares issued<br>Profit / (loss) for the year                                                                                                                                                                                                      | RCSML<br>4,570,088,296<br>7,607,409,593<br>12,177,497,889<br>4,799,159,843<br>7,378,338,046<br>4,435,010,786<br>3,046,062,035                                                                    | SPGL<br>1,682,947,163<br>138,095,131<br>1,821,042,294<br>221,591,215<br>1,599,451,079<br>1,388,626,486<br>269,422,331                                                                     | June<br>SECL<br>10,893,209,354<br>15,716,622,028<br>26,609,831,382<br>6,732,639,652<br>19,877,191,730                                                                                                              | 30, 2022<br>SHL<br>Rupees<br>14,139,118,496<br>148,970,497<br>14,288,088,993<br>1,077,228,068<br>13,210,860,935<br>10,229,964,000<br>                                                                             | SDL<br>4,912,617,846<br>927,704,293<br>5,840,322,139<br>2,383,470,013<br>3,456,852,126<br>2,140,182,912<br>                                                                                      | CRPL<br>30,812,500<br>119,029,040<br>149,841,540<br>167,475<br>149,674,065                                                                                             | Creadore A/S<br>990,823,02<br>215,705,49<br>775,117,52<br>575,230,99                                                                                               |
| Summarized Statement of Financial Position<br>Non current assets<br>Current assets<br>Non-current and current liabilities<br>Net assets<br>Reconciliation to carrying amount<br>Opening net assets<br>Right shares issued<br>Profit / (loss) for the year<br>Other comprehensive loss                                                                                                                                                                          | RCSML<br>4,570,088,296<br>7,607,409,593<br>12,177,497,889<br>4,799,159,843<br>7,378,338,046<br>4,435,010,786<br>3,046,062,035<br>(51,342,891)                                                    | SPGL<br>1,682,947,163<br>138,095,131<br>1,821,042,294<br>221,591,215<br>1,599,451,079<br>1,388,626,486<br>269,422,331<br>(58,625,889)                                                     |                                                                                                                                                                                                                    | 30, 2022<br>SHL<br>Rupees<br>14,139,118,496<br>148,970,497<br>14,288,088,993<br>1,077,228,068<br>13,210,860,935<br>10,229,964,000<br>                                                                             | SDL<br>4,912,617,846<br>927,704,293<br>5,840,322,139<br>2,383,470,013<br>3,456,852,126<br>2,140,182,912                                                                                          | CRPL<br>30,812,500<br>119,029,040<br>149,841,540<br>167,475<br>149,674,065                                                                                             | Creadore A/S<br>990,823,02<br>990,823,02<br>215,705,49<br>775,117,52<br>575,230,99<br>109,860,80                                                                   |
| Summarized Statement of Financial Position<br>Non current assets<br>Current assets<br>Non-current and current liabilities<br>Net assets<br>Reconciliation to carrying amount<br>Opening net assets<br>Right shares issued<br>Profit / (loss) for the year<br>Other comprehensive loss<br>Other adjustments                                                                                                                                                     | RCSML<br>4,570,088,296<br>7,607,409,593<br>12,177,497,889<br>4,799,159,843<br>7,378,338,046<br>4,435,010,786<br>3,046,062,035                                                                    | SPGL<br>1,682,947,163<br>138,095,131<br>1,821,042,294<br>221,591,215<br>1,599,451,079<br>1,388,626,486<br>269,422,331                                                                     |                                                                                                                                                                                                                    | 30, 2022<br>SHL<br>Rupees<br>14,139,118,496<br>148,970,497<br>14,288,088,993<br>1,077,228,068<br>13,210,860,935<br>10,229,964,000<br>                                                                             | SDL<br>4,912,617,846<br>927,704,293<br>5,840,322,139<br>2,383,470,013<br>3,456,852,126<br>2,140,182,912<br>                                                                                      | CRPL<br>30,812,500<br>119,029,040<br>149,841,540<br>167,475<br>149,674,065                                                                                             | Creadore A/S<br>990,823,02<br>990,823,02<br>215,705,49<br>775,117,52<br>575,230,99<br>109,860,80                                                                   |
| Summarized Statement of Financial Position<br>Non current assets<br>Current assets<br>Non-current and current liabilities<br>Net assets<br>Reconciliation to carrying amount<br>Opening net assets<br>Right shares issued<br>Profit / (loss) for the year<br>Other comprehensive loss                                                                                                                                                                          | RCSML<br>4,570,088,296<br>7,607,409,593<br>12,177,497,889<br>4,799,159,843<br>7,378,338,046<br>4,435,010,786<br>3,046,062,035<br>(51,342,891)<br>25,582                                          | SPGL<br>1,682,947,163<br>138,095,131<br>1,821,042,294<br>221,591,215<br>1,599,451,079<br>1,388,626,486<br>269,422,331<br>(58,625,889)                                                     |                                                                                                                                                                                                                    | 30, 2022<br>SHL<br>Rupees<br>14,139,118,496<br>148,970,497<br>14,288,088,993<br>1,077,228,068<br>13,210,860,935<br>10,229,964,000<br>                                                                             | SDL<br>4,912,617,846<br>927,704,293<br>5,840,322,139<br>2,383,470,013<br>3,456,852,126<br>2,140,182,912<br>-<br>1,320,142,390                                                                    | CRPL<br>30,812,500<br>119,029,040<br>149,841,540<br>167,475<br>149,674,065<br>                                                                                         | Creadore A/S<br>990,823,02<br>990,823,02<br>215,705,49<br>775,117,52<br>575,230,99<br>109,860,80<br>90,025,73                                                      |
| Summarized Statement of Financial Position<br>Non current assets<br>Current assets<br>Non-current and current liabilities<br>Net assets<br>Reconciliation to carrying amount<br>Opening net assets<br>Right shares issued<br>Profit / (loss) for the year<br>Other comprehensive loss<br>Other adjustments<br>Dividend paid during the year<br>Closing net assets                                                                                              | RCSML<br>4,570,088,296<br>7,607,409,593<br>12,177,497,889<br>4,799,159,843<br>7,378,338,046<br>4,435,010,786<br>3,046,062,035<br>(51,342,891)<br>25,582<br>7,429,755,512                         | SPGL<br>1,682,947,163<br>138,095,131<br>1,821,042,294<br>221,591,215<br>1,599,451,079<br>1,388,626,486<br>-<br>269,422,331<br>(58,625,889)<br>28,153<br>-<br>1,599,451,081                | June<br>SECL<br>10,893,209,354<br>15,716,622,028<br>26,609,831,382<br>6,732,639,652<br>19,877,191,730<br>18,418,969,129<br>                                                                                        | 30, 2022<br>SHL<br>Rupees<br>14,139,118,496<br>148,970,497<br>14,288,088,993<br>1,077,228,058<br>13,210,860,935<br>10,229,964,000<br>                                                                             | SDL<br>4,912,617,846<br>927,704,293<br>5,840,322,139<br>2,383,470,013<br>3,456,852,126<br>2,140,182,912<br>                                                                                      | CRPL<br>30,812,500<br>119,029,040<br>149,841,540<br>167,475<br>149,674,065<br>(417,010)<br>-<br>-<br>149,674,065                                                       | Creadore A/S<br>990,823,02<br>215,705,49<br>775,117,52<br>575,230,99<br>109,860,80<br>90,025,73<br>775,117,52                                                      |
| Summarized Statement of Financial Position<br>Non current assets<br>Current assets<br>Non-current and current liabilities<br>Net assets<br>Reconciliation to carrying amount<br>Opening net assets<br>Right shares issued<br>Profit / (loss) for the year<br>Other comprehensive loss<br>Other adjustments<br>Dividend paid during the year<br>Closing net assets<br>Group's share - %                                                                         | RCSML<br>4,570,088,296<br>7,607,409,593<br>12,177,497,889<br>4,799,159,843<br>7,378,338,046<br>4,435,010,786<br>3,046,062,035<br>(51,342,891)<br>25,582<br>7,429,755,512<br>3,04%                | SPGL<br>1,682,947,163<br>138,095,131<br>1,821,042,294<br>221,591,215<br>1,599,451,079<br>1,388,626,486<br>269,422,331<br>(58,625,889)<br>28,153<br><br>1,599,451,081<br>26,43%            | June<br>SECL<br>10,893,209,354<br>15,716,622,028<br>26,609,831,382<br>6,732,639,652<br>19,877,191,730<br>18,418,969,129<br>                                                                                        | 30, 2022<br>SHL<br>Rupees<br>14,139,118,496<br>148,970,497<br>14,288,088,993<br>1,077,228,058<br>13,210,860,935<br>10,229,964,000<br><br>3,374,375,792<br>(393,671,291)<br>192,434<br><br>13,210,860,935<br>0.05% | SDL<br>4,912,617,846<br>927,704,293<br>5,840,322,139<br>2,383,470,013<br>3,456,852,126<br>2,140,182,912<br>1,320,142,390<br>(3,473,176)<br>-<br>3,456,852,126<br>12.95%                          | CRPL<br>30,812,500<br>119,029,040<br>149,841,540<br>167,475<br>149,674,065<br>150,091,075<br>(417,010)<br>-<br>-<br>149,674,065<br>20.98%                              | Creadore A/S<br>990,823,02<br>990,823,02<br>215,705,49<br>775,117,52<br>575,230,99<br>109,860,80<br>90,025,73<br>775,117,52<br>49,009                              |
| Summarized Statement of Financial Position<br>Non current assets<br>Current assets<br>Non-current and current liabilities<br>Net assets<br>Reconciliation to carrying amount<br>Opening net assets<br>Right shares issued<br>Profit / (loss) for the year<br>Other comprehensive loss<br>Other adjustments<br>Dividend paid during the year<br>Closing net assets                                                                                              | RCSML<br>4,570,088,296<br>7,607,409,593<br>12,177,497,889<br>4,799,159,843<br>7,378,338,046<br>4,435,010,786<br>3,046,062,035<br>(51,342,891)<br>25,582<br>7,429,755,512                         | SPGL<br>1,682,947,163<br>138,095,131<br>1,821,042,294<br>221,591,215<br>1,599,451,079<br>1,388,626,486<br>-<br>269,422,331<br>(58,625,889)<br>28,153<br>-<br>1,599,451,081                | June<br>SECL<br>10,893,209,354<br>15,716,622,028<br>26,609,831,382<br>6,732,639,652<br>19,877,191,730<br>18,418,969,129<br>                                                                                        | 30, 2022<br>SHL<br>Rupees<br>14,139,118,496<br>148,970,497<br>14,288,088,993<br>1,077,228,058<br>13,210,860,935<br>10,229,964,000<br>                                                                             | SDL<br>4,912,617,846<br>927,704,293<br>5,840,322,139<br>2,383,470,013<br>3,456,852,126<br>2,140,182,912<br>                                                                                      | CRPL<br>30,812,500<br>119,029,040<br>149,841,540<br>167,475<br>149,674,065<br>(417,010)<br>-<br>-<br>149,674,065                                                       | Creadore A/S<br>990,823,02<br>215,705,49<br>775,117,52<br>575,230,99<br>109,860,80<br>90,025,73<br>775,117,52<br>49,005                                            |
| Summarized Statement of Financial Position<br>Non current assets<br>Current assets<br>Non-current and current liabilities<br>Net assets<br>Reconciliation to carrying amount<br>Opening net assets<br>Right shares issued<br>Profit / (loss) for the year<br>Other comprehensive loss<br>Other adjustments<br>Dividend paid during the year<br>Closing net assets<br>Group's share - %<br>Group's Share                                                        | RCSML<br>4,570,088,296<br>7,607,409,593<br>12,177,497,889<br>4,799,159,843<br>7,378,338,046<br>4,435,010,786<br>3,046,062,035<br>(51,342,891)<br>25,582<br>7,429,755,512<br>3,04%                | SPGL<br>1,682,947,163<br>138,095,131<br>1,821,042,294<br>221,591,215<br>1,599,451,079<br>1,388,626,486<br>269,422,331<br>(58,625,889)<br>28,153<br><br>1,599,451,081<br>26,43%            | June<br>SECL<br>10,893,209,354<br>15,716,622,028<br>26,609,831,382<br>6,732,639,652<br>19,877,191,730<br>18,418,969,129<br>                                                                                        | 30, 2022<br>SHL<br>Rupees<br>14,139,118,496<br>148,970,497<br>14,288,088,993<br>1,077,228,058<br>13,210,860,935<br>10,229,964,000<br><br>3,374,375,792<br>(393,671,291)<br>192,434<br><br>13,210,860,935<br>0.05% | SDL<br>4,912,617,846<br>927,704,293<br>5,840,322,139<br>2,383,470,013<br>3,456,852,126<br>2,140,182,912<br>1,320,142,390<br>(3,473,176)<br>-<br>3,456,852,126<br>12.95%                          | CRPL<br>30,812,500<br>119,029,040<br>149,841,540<br>167,475<br>149,674,065<br>150,091,075<br>(417,010)<br>149,674,065<br>20,98%<br>31,401,394                          | Creadore A/S<br>990,823,02<br>990,823,02<br>215,705,49<br>775,117,52<br>575,230,99<br>109,860,80<br>90,025,73<br>775,117,52<br>49,000<br>379,807,59                |
| Summarized Statement of Financial Position<br>Non current assets<br>Current assets<br>Non-current and current liabilities<br>Net assets<br>Reconciliation to carrying amount<br>Opening net assets<br>Right shares issued<br>Profit / (loss) for the year<br>Other comprehensive loss<br>Other adjustments<br>Dividend paid during the year<br>Closing net assets<br>Group's share - %<br>Group's Share                                                        | RCSML<br>4,570,088,296<br>7,607,409,593<br>12,177,497,889<br>4,799,159,843<br>7,378,338,046<br>4,435,010,786<br>3,046,062,035<br>(51,342,891)<br>25,582<br>7,429,755,512<br>3,04%<br>224,601,284 | SPGL<br>1,682,947,163<br>138,095,131<br>1,821,042,294<br>221,591,215<br>1,599,451,079<br>1,388,626,486<br>269,422,331<br>(58,625,889)<br>28,153<br>1,599,451,081<br>26,43%<br>422,664,414 | June<br>SECL<br>10,893,209,354<br>15,716,622,028<br>26,609,831,382<br>6,732,639,652<br>19,877,191,730<br>18,418,969,129<br>2,094,254,622<br>-<br>(636,032,021)<br>19,877,191,730<br>1,42%<br>281,266,848<br>-      | 30, 2022<br>SHL<br>Rupees<br>14,139,118,496<br>148,970,497<br>14,288,088,993<br>1,077,228,058<br>13,210,860,935<br>10,229,964,000<br>                                                                             | SDL<br>4,912,617,846<br>927,704,293<br>5,840,322,139<br>2,383,470,013<br>3,456,852,126<br>2,140,182,912<br>1,320,142,390<br>(3,473,176)<br>-<br>3,456,852,126<br>12,95%<br>447,519,763<br>-      | CRPL<br>30,812,500<br>119,029,040<br>149,841,540<br>167,475<br>149,674,065<br>150,091,075<br>(417,010)<br>-<br>-<br>149,674,065<br>20,98%<br>31,401,394<br>108,602,193 | Creadore A/S<br>990,823,02<br>990,823,02<br>215,705,49<br>775,117,52<br>575,230,99<br>109,860,80<br>90,025,73<br>775,117,52<br>49,000<br>379,807,59                |
| Summarized Statement of Financial Position<br>Non current assets<br>Current assets<br>Non-current and current liabilities<br>Net assets<br>Reconciliation to carrying amount<br>Opening net assets<br>Right shares issued<br>Profit / (loss) for the year<br>Other comprehensive loss<br>Other adjustments<br>Dividend paid during the year<br>Closing net assets<br>Group's share - %<br>Group's Share<br>Good will                                           | RCSML<br>4,570,088,296<br>7,607,409,593<br>12,177,497,889<br>4,799,159,843<br>7,378,338,046<br>4,435,010,786<br>3,046,062,035<br>(51,342,891)<br>25,582<br>7,429,755,512<br>3,04%<br>224,601,284 | SPGL<br>1,682,947,163<br>138,095,131<br>1,821,042,294<br>221,591,215<br>1,599,451,079<br>1,388,626,486<br>269,422,331<br>(58,625,889)<br>28,153<br>1,599,451,081<br>26,43%<br>422,664,414 | June<br>SECL<br>10,893,209,354<br>15,716,622,028<br>26,609,831,382<br>6,732,639,652<br>19,877,191,730<br>18,418,969,129<br>2,094,254,622<br>-<br>(636,032,021)<br>19,877,191,730<br>1,42%<br>281,266,848<br>-      | 30, 2022<br>SHL<br>Rupees<br>14,139,118,496<br>148,970,497<br>14,288,088,993<br>1,077,228,058<br>13,210,860,935<br>10,229,964,000<br>                                                                             | SDL<br>4,912,617,846<br>927,704,293<br>5,840,322,139<br>2,383,470,013<br>3,456,852,126<br>2,140,182,912<br>1,320,142,390<br>(3,473,176)<br>-<br>3,456,852,126<br>12,95%<br>447,519,763<br>-      | CRPL<br>30,812,500<br>119,029,040<br>149,841,540<br>167,475<br>149,674,065<br>150,091,075<br>(417,010)<br>-<br>-<br>149,674,065<br>20,98%<br>31,401,394<br>108,602,193 | Creadore A/S<br>990,823,02<br>990,823,02<br>215,705,49<br>7775,117,52<br>575,230,99<br>109,860,80<br>90,025,73<br>775,117,52<br>49,009<br>379,807,59<br>379,807,59 |
| Summarized Statement of Financial Position<br>Non current assets<br>Current assets<br>Non-current and current liabilities<br>Net assets<br>Reconciliation to carrying amount<br>Opening net assets<br>Right shares issued<br>Profit / (loss) for the year<br>Other comprehensive loss<br>Other adjustments<br>Dividend paid during the year<br>Closing net assets<br>Group's share - %<br>Group's Share<br>Good will<br>Summarized Statement of Profit or Loss | RCSML<br>4,570,088,296<br>7,607,409,593<br>12,177,497,889<br>4,799,159,843<br>7,378,338,046<br>4,435,010,786<br>3,046,062,035<br>(51,342,891)<br>25,582<br>7,429,755,512<br>3,04%<br>224,601,284 | SPGL<br>1,682,947,163<br>138,095,131<br>1,821,042,294<br>221,591,215<br>1,599,451,079<br>1,388,626,486<br>269,422,331<br>(58,625,889)<br>28,153<br>1,599,451,081<br>26,43%<br>422,664,414 | June<br>SECL<br>10,893,209,354<br>15,716,622,028<br>26,609,831,382<br>6,732,639,652<br>19,877,191,730<br>18,418,969,129<br>2,094,254,622<br>(636,032,021)<br>19,877,191,730<br>1,42%<br>281,266,848<br>281,266,848 | 30, 2022<br>SHL<br>Rupees<br>14,139,118,496<br>148,970,497<br>14,288,088,993<br>1,077,228,058<br>13,210,860,935<br>10,229,964,000<br>3,374,375,792<br>(393,671,291)<br>192,434<br>                                | SDL<br>4,912,617,846<br>927,704,293<br>5,840,322,139<br>2,383,470,013<br>3,456,852,126<br>2,140,182,912<br>1,320,142,390<br>(3,473,176)<br>-<br>-<br>3,456,852,126<br>12.95%<br>447,519,763<br>- | CRPL<br>30,812,500<br>119,029,040<br>149,841,540<br>167,475<br>149,674,065<br>150,091,075<br>(417,010)<br>-<br>-<br>149,674,065<br>20,98%<br>31,401,394<br>108,602,193 | Creadore A/S<br>990,823,02<br>990,823,02<br>215,705,49                                                                                                             |

|          |                                                                      | Note   | 2023<br>Rupees  | 2022<br>Rupees  |
|----------|----------------------------------------------------------------------|--------|-----------------|-----------------|
| 10.2     | Equity Instruments - at FVTOCI                                       |        |                 |                 |
|          | Quoted                                                               |        |                 |                 |
|          | MCB Bank Limited<br>4,120,740 (2022: 4,061,840) ordinary             |        |                 |                 |
|          | shares of Rs.10 each - cost                                          |        | 224,625,605     | 217,880,150     |
| <u>.</u> | Adjustment arising from<br>re-measurement to fair value              |        | 247,075,502     | 281,644,933     |
|          | Habib Bank Limited                                                   |        | 471,701,107     | 499,525,083     |
|          | 29,423,714 (2022: 29,623,714) ordinary shares of Rs.10 each - cost   |        | 5,886,143,798   | 5,926,153,798   |
|          | Adjustment arising from re-measurement to fair value                 |        | (3,731,445,222) | (3,220,323,761) |
|          | Unquoted                                                             |        | 2,154,698,576   | 2,705,830,037   |
|          | Jomo Technologies (Private) Limited<br>25,000,000 (2022: 25,000,000) |        |                 |                 |
|          | ordinary shares of Rs.10 each                                        |        | 150,000,000     | 150,000,000     |
|          | Less: provision for impairment                                       | 10.2.1 | (150,000,000)   | -               |
|          |                                                                      |        | -               | 150,000,000     |
|          | TCC Management Services (Private) Limited 50,000 (2022: 50,000)      |        |                 |                 |
|          | ordinary shares of Rs.10 each                                        |        | 500,000         | 500,000         |
|          |                                                                      |        | 2,626,899,683   | 3,355,855,120   |

10.2.1 The management of the Holding Company carried out a thorough review of financial statements and concluded that value of investment is no more recoverable. Based on its evaluation, decided to charge impairment against its investment.

10.2.2 The Holding Company has pledged 3.951 million (2022: 3.332 million) shares of MCB Bank Limited, 23.979 million (2022: 27.177 million) shares of Habib Bank Limited with various financial institutions for arrangement of finance facilities.

10.2.3 The Holding Company has pledged 0.111 million (2022: 0.111 million) shares of MCB Bank Limited and 0.645 million (2022: 0.645 million) shares of Habib Bank Limited with Standard Chartered Bank as security for issuance of standby letter of credit amounting to Nil in favour of a financial institution for Debt Service Reserve support for Tricon Boston Consulting Corporation (Private) Limited (2022: US \$ 0.291 million). These pledged shares released subsequent to the year-end.

|        |                                                 |        | 2023         | 2022         |
|--------|-------------------------------------------------|--------|--------------|--------------|
|        |                                                 | Note   | Rupees       | Rupees       |
| 11.    | LONG TERM LOANS AND ADVANCES                    |        |              |              |
|        | Loan to employees                               | 11.1   | 43,292,703   | 60,750,119   |
|        | Advance for purchase of land                    | 11.2   | 204,543,864  | 225,499,428  |
| •••••  | Advance for vehicles                            |        | -            | 6,449,000    |
|        |                                                 |        | 247,836,567  | 292,698,547  |
| 11.1   | Loan to employees - unsecured (considered good) |        |              |              |
|        | Loans to employees                              | 11.1.1 | 88,549,021   | 84,224,012   |
| •••••  | Less: recoverable within one year and           |        |              |              |
|        | grouped under current assets                    |        | (45,256,318) | (23,473,893) |
|        |                                                 |        | 43,292,703   | 60,750,119   |
| •••••• |                                                 |        |              |              |

- 11.1.1 These represent interest free loans provided to executives and permanent employees for various purposes in accordance with the terms of employment. These include loans which are secured against retirement benefits payable to the executives / employees on resignation / retirement. These are recoverable in equal monthly instalments. The present value adjustment in accordance with the requirements of IFRS 9 'Financial Instruments' arising in respect of long term loans is not considered material and hence not recognized.
- 11.2 This represents the advance paid for purchase of land for construction and expansion of existing factory at Sheikhupura.

|     |                                       | Note | 2023<br>Rupees | 2022<br>Rupees |
|-----|---------------------------------------|------|----------------|----------------|
| 12. | LONG TERM DEPOSITS                    |      |                |                |
|     | Security deposits held with:          |      |                |                |
|     | Water and Power Development Authority |      | 85,830,588     | 85,830,588     |
|     | Sui Northern Gas Pipelines Limited    |      | 1,373,600      | 1,344,000      |
|     | Others                                | 12.1 | 63,019,729     | 26,934,924     |
|     |                                       |      | 150,223,917    | 114,109,512    |

12.1 It includes an amount of Rs.36,000 (2022: Rs.36,000) deposit with Yousuf Agencies (Private) Limited - a related party.

### 13. DEFERRED TAX ASSET

Deferred tax (liability) / asset as at year end comprises of temporary differences relating to:

|                                                       | Note | 2023<br>Rupees | 2022<br>Rupees |
|-------------------------------------------------------|------|----------------|----------------|
|                                                       | NOLE | nupees         | nupees         |
| Accelerated tax depreciation - property and equipment |      | (18,782,318)   | (51,065,902)   |
| Investment in associates                              | 13.1 | (38,668,671)   | (32,420,915)   |
| Leases - net                                          |      | 175,560,659    | 91,979,848     |
| Provision for net realizable value                    |      | -              | 27,455,980     |
| Staff retirements benefits - gratuity                 |      | (2,679,633)    | 5,150,395      |
| Provision for leave encashment                        |      | 13,651,984     | 8,783,235      |
| Alternative corporate tax                             |      | -              | 23,481,649     |
| Unrealized (gain) / loss on inventory                 |      | (26,413,456)   | 19,457,484     |
|                                                       |      | 102,668,565    | 92,821,774     |

- 13.1 The temporary differences associated with investments in the Group's associates, for which a deferred tax liability has not been recognised in the periods presented, aggregate to Rs.289.217 million (2022: Rs.143.940 million). The Group has determined that the undistributed profits of its associates will not be distributed in the foreseeable future. Furthermore, the Group has also no intention to sell the investments in its associate in the foreseeable future. Hence, there are no income tax consequences attached to the payment of dividends in either 2023 or 2022 by the Group to its shareholders.
- 13.2 In view of applicability of presumptive tax regime on taxable income for the current and previous tax year and expected pattern of chargeability of Holding Company's income to tax in the same manner, deferred tax liability has been reversed in the financial statements.
- **13.3** The income of power generation companies of the Group is exempt from taxation. Therefore, there is no deferred tax liability in respect of these companies.
- **13.4** There are no taxable or deductible temporary differences in case of Sapphire International APS assets or liabilities.

# NOTES TO THE CONSOLIDATED FINANCIAL STATEMENTS

FOR THE YEAR ENDED 30 JUNE 2023

|          |                                          | Note        | 2023<br>Rupees | 2022<br>Rupees |
|----------|------------------------------------------|-------------|----------------|----------------|
| 14.      | STORES, SPARES AND LOOSE TOOLS           |             |                |                |
|          | Stores                                   | 14.2 & 14.3 | 592,629,333    | 593,383,336    |
|          | Spare parts                              |             | 252,732,437    | 191,069,582    |
| <u>.</u> | Loose tools                              |             | 606,773        | 195,585        |
|          | Items in transit                         |             | 100,663,152    | 59,272,295     |
|          |                                          |             | 946,631,695    | 843,920,798    |
|          | Less: provision for slow moving items    | 14.1        | (44,602,001)   | (39,283,153)   |
|          |                                          |             | 902,029,694    | 804,637,645    |
| 14.1     | Provision for slow moving items          |             |                |                |
|          | Balance at beginning of the year         |             | 39,283,153     | 68,286,040     |
|          | Provision made during the year           |             | 5,318,848      | -              |
|          | Less: provision reversed during the year |             | -              | (29,002,887)   |
|          | Balance at end of the year               |             | 44,602,001     | 39,283,153     |

14.2 This includes stores and spares amounting to Rs.111.051 million (2022: Rs.111.051 million) of SWPCL (Subsidiary Company) which are in the possession and control of the SWPCL, O & M contractor, General Electric, for smooth and uninterrupted operation and maintenance of the subsidiary Company's plant as per the terms of the O & M Agreement dated 13 October 2011 and as amended by Novation Agreement dated 29 June 2018. As per the terms of the above mentioned O & M Agreement, General Electric will replenish and hand over these items to the subsidiary Group on the expiry of the O & M Agreement i.e eight years from the Taking-Over Date.

14.3 This also includes spare parts and stand-by equipment of Rs.122.975 million (2022: 122.975 million) of TBCL (Subsidiary Company) which are in the possession and control of TBCL's (subsidiary Company) O & M contractor, Hydro China, for smooth and uninterrupted operation and maintenance of the Company's plant as per the terms of the O & M Agreement dated 26 December 2016 amended through supplement Agreement dated 06 May 2017 for a period of two years from the taking over date. Furthermore, TBCL has also signed LTOMA dated 26 December 2016 as amended through supplements dated 19 April 2017 for a term of eight years starting from the end of the above mentioned Hydro China's WP O&M Agreement, and these items will be handed over to the GE on expiry of Hydro China's WP O&M Agreements. As per the terms of the WP O&M Agreements, Hydro China and subsequently GE will replenish and hand over these items to the subsidiary Company on the expiry of their respective Agreement i.e eight years from the commencement date i.e December 24,2020.

|       |                                          | 2023<br>Rupees | 2022<br>Rupees |
|-------|------------------------------------------|----------------|----------------|
| 15.   | STOCK IN TRADE                           |                |                |
|       | Raw materials:                           |                |                |
|       | - at mills                               | 15,296,894,971 | 16,533,577,569 |
|       | - in transit                             | 1,674,171,675  | 1,193,299,304  |
|       |                                          | 16,971,066,646 | 17,726,876,873 |
|       | Work-in-process                          | 3,584,457,740  | 3,328,083,871  |
| ••••• | Finished goods - manufactured - at mills | 5,205,776,958  | 4,837,104,448  |
|       | Finished goods - purchased - at mills    | 4,695,840,601  | 3,231,368,252  |
| ••••• | Waste                                    | 87,647,145     | 52,627,180     |
|       |                                          | 30,544,789,090 | 29,176,060,624 |

15.1 Stock in trade include items costing Rs.15,812.164 million (2022: Rs.6,477.690 million) stated at their net realizable value aggregated Rs.14,057.678 million (2022: Rs.6,028.706 million). The amount charged to cost of sales in respect of stocks written down to their net realizable value was Rs.1,754.486 million (2022: Rs.536.563 million).

|     |                                            | Note        | 2023<br>Rupees | 2022<br>Rupees |
|-----|--------------------------------------------|-------------|----------------|----------------|
| 16. | TRADE DEBTS                                |             |                |                |
|     | Considered good                            |             |                |                |
|     | Other domestic debts                       | 16.1 & 16.2 | 4,173,823,641  | 3,956,258,481  |
|     | CPPA-G                                     | 16.3        | 13,279,384,813 | 14,573,157,218 |
|     | Waste                                      |             | 46,145,020     | 39,963,209     |
|     | Others                                     |             | 15,764,378     | 25,440,799     |
|     |                                            |             | 17,515,117,852 | 18,594,819,707 |
|     | Considered good - secured<br>Foreign debts |             | 1,400,454,903  | 1,116,978,858  |
|     |                                            |             | 18,915,572,755 | 19,711,798,565 |
|     | Less: provision for expected credit loss   | 16.6        | 44,329,846     | 42,349,160     |
|     |                                            |             | 18,871,242,909 | 19,669,449,405 |

16.1 Local debts includes an amount of Rs.1,954.671 million (2022: Rs.1,371.646 million) receivable against indirect export sales.

|      |                                                               | 2023<br>Rupees | 2022<br>Rupees |
|------|---------------------------------------------------------------|----------------|----------------|
| 16.2 | These include the following amounts due from related parties: |                |                |
|      | Diamond Fabrics Limited                                       | 55,006,728     | 204,655,350    |
|      | Sapphire Fibres Limited                                       | -              | 182,754        |
|      | Reliance Cotton Spinning Mills Limited                        | -              | 349,030        |
|      | Sapphire Finishing Mills Limited                              | 289,937,182    | 648,462,014    |
|      |                                                               | 344,943,910    | 853,649,148    |

16.3 These include amount of Rs.2,586.292 million (2022: Rs.3,484.069 million) receivable from CPPA-G by SWPCL (Subsidiary Company) and are considered good. These are secured by a guarantee from the Government of Pakistan under the Implementation Agreement and are in the normal course of business and interest free, however, a delayed payment markup at the rate of three months Karachi Inter-Bank Offered Rate ('KIBOR') plus 4.5% is charged in case the amounts are not paid within due dates. The rate of delayed payment markup charged during the year on outstanding amounts ranges from 14.90% to 26.58% (2022: 11.89% to 19.52%) per annum. These include unbilled receivables aggregating to Rs.830.860 million (2022: Rs.759.106 million).

These also include amount of Rs 10,693.092 million (2022: 11,089.088 million) receivable from CPPA-G by TBCL (Subsidiary Company) and are considered good. These are secured by a guarantee from the Government of Pakistan under the Implementation Agreement and are in the normal course of business and interest free, however, a delayed payment markup at the rate of three months Karachi Inter-Bank Offered Rate ('KIBOR') plus 2% is charged in case the amounts are not paid within due dates. The rate of delayed payment markup charged during the year on outstanding amounts ranges from 9.79% to 24.05% (2022: 9.39% to 12.75%) per annum. These include unbilled receivables aggregating to Rs.223.94 million (2022: Rs.306.17 million).

| -    | Total amount receivable | Neither past due nor impaired | Past due but not impaired |            |            |             |
|------|-------------------------|-------------------------------|---------------------------|------------|------------|-------------|
|      |                         |                               | 0-30 days                 | 31-60 days | 61-90 days | 91-180 days |
| 2023 | 344,943,910             | 344,943,910                   | -                         | -          | -          | -           |
| 2022 | 853,649,148             | 598,153,131                   | 252,870,342               | 1,797,377  | 781,988    | 46,310      |

16.4 The aging of trade debts receivable from related parties as at reporting date is as follows:

16.5 The aggregate maximum outstanding balance due from the related parties at the end of any month during the year was Rs.1,085.187 million (2022: Rs.1,008.483 million).

|       |                                                 | Note | 2023<br>Rupees | 2022<br>Rupees |
|-------|-------------------------------------------------|------|----------------|----------------|
| 16.6  | Provision for expected credit loss              |      |                |                |
|       |                                                 |      | 40.040.400     | 07.000.000     |
|       | Balance at the beginning of the year            |      | 42,349,160     | 37,098,930     |
|       | Charged during the year                         |      | 1,980,686      | 5,250,230      |
|       | Balance at the end of the year                  |      | 44,329,846     | 42,349,160     |
| 17.   | LOANS AND ADVANCES                              |      |                |                |
|       | Unsecured - Considered good                     |      |                |                |
|       | Current portion of long term loans to employees | 11.1 | 45,256,318     | 23,473,893     |
| ••••• | Advances to suppliers                           |      | 289,607,735    | 148,628,288    |
| ••••• | Short term loans to employees                   |      | 52,678,889     | 28,472,124     |
|       |                                                 |      | 387,542,942    | 200,574,305    |
| 18.   | TRADE DEPOSITS AND SHORT TERM PREPAYMEN         | NTS  |                |                |
|       | Security deposits                               |      | 63,217,948     | 90,509,502     |
| ••••• | Prepayments                                     |      | 103,337,456    | 53,356,965     |
|       |                                                 |      | 166,555,404    | 143,866,467    |
| 19.   | OTHER RECEIVABLES                               |      |                |                |
|       | Claims receivable                               |      | -              | 3,775,750      |
|       | Marain dan acita                                |      | 7 100 050      | 7 100 050      |

| Claims receivable                                                               | -             | 3,775,750     |
|---------------------------------------------------------------------------------|---------------|---------------|
| Margin deposits                                                                 | 7,168,259     | 7,168,259     |
| Deposits with High Court                                                        | 19,430,291    | 19,430,291    |
| Export rebate receivable                                                        | 66,487,737    | 38,157,830    |
| Receivable against sale of fixed assets<br>Claims recoverable from NTDC against | -             | 246,170       |
| WPPF for pass-through items 19.1                                                | 985,492,272   | 931,630,497   |
| Receivables from CPPA-G by TBCL 19.2                                            | 441,856,380   | 296,351,598   |
| Rent receivable                                                                 | -             | 515,640       |
| Other receivables - considered good                                             | 72,413,291    | 1,447,168     |
|                                                                                 | 1,592,848,230 | 1,298,723,203 |

19.1 Under section 9.2(a) of the EPA, payments to Workers' Profit Participation Fund (WPPF) by SWPCL and TBCL (Subsidiary Companies) are recoverable from CPPA-G as a pass-through item amounting to Rs.178.897 million (2022: Rs.163.027 million) and Rs.806.895 million (2022: Rs.768.603 million). Movement of WPPF is as follows:

|                          | Note | 2023<br>Rupees | 2022<br>Rupees |
|--------------------------|------|----------------|----------------|
| Opening balance          |      | 931,630,497    | 758,210,305    |
| Accrued for the year     | 29.2 | 390,597,272    | 323,318,542    |
| Received during the year |      | (336,735,497)  | (149,898,350)  |
| Closing balance          |      | 985,492,272    | 931,630,497    |

**19.2** Under section 9.2(a) of the EPA with CPPA-G, Insurance payments are recoverable from CPPA-G as a pass-through item.

|     |                        | Note | 2023<br>Rupees | 2022<br>Rupees |
|-----|------------------------|------|----------------|----------------|
| 20. | SHORT TERM INVESTMENTS |      |                |                |
|     | Equity instruments     | 20.1 | 1,364,735,401  | 2,988,280,554  |
|     | Others                 | 20.2 | 191,000,000    | -              |
|     |                        |      | 1,555,735,401  | 2,988,280,554  |

### 20.1 Equity Instruments - at FVTOCI

(Investment in quoted securities)

| 2023<br>No. of s<br>certifi |                  | Name of the investee company            | Market value<br>2023 2022 |               | Co<br>2023    | ot<br>2022    |
|-----------------------------|------------------|-----------------------------------------|---------------------------|---------------|---------------|---------------|
|                             |                  |                                         |                           | Rup           | e e s         |               |
| 26,985,346                  | 26,985,346       | Bank AL-Habib Limited                   | 1,166,306,654             | 1,566,769,189 | 1,105,332,382 | 1,105,332,382 |
| 65,321                      | 4,574,007        | Engro Corporation (Pakistan) Limited    | 16,976,275                | 1,175,931,460 | 18,468,972    | 1,293,345,025 |
| -                           | 597,500          | Engro Fertilizer Limited                | -                         | 52,962,400    | -             | 38,557,257    |
| 197,000                     | 197,000          | Oil and Gas Development Company Limited | 15,366,000                | 15,497,990    | 20,490,173    | 20,490,173    |
| 288,000                     | 288,000          | Fauji Fertilizer Company Limited        | 28,350,720                | 31,743,360    | 31,509,886    | 31,509,886    |
| 1,124,332                   | 1,022,120        | Meezan Bank Limited                     | 97,108,555                | 115,479,118   | 70,864,855    | 70,864,855    |
| 58,500                      | 58,500           | Lucky Cement Limited                    | 30,542,265                | 26,853,840    | 41,274,019    | 41,274,019    |
| 85,800                      | 26,900           | United Bank Limited                     | 10,084,932                | 3,043,197     | 10,829,113    | 4,093,970     |
|                             |                  |                                         |                           |               | 1,298,769,400 | 2,605,467,567 |
| 972,295                     | 972,295          | Gulshan Spinning Mills Limited          | -                         | -             | 17,441,370    | 17,441,370    |
|                             |                  |                                         | 1,364,735,401             | 2,988,280,554 | 1,316,210,770 | 2,622,908,937 |
| dd: Adjustme                | ent arising from | n re-measurement to fair value          |                           |               | 48,524,631    | 365,371,617   |
| Market value                |                  |                                         |                           |               | 1,364,735,401 | 2,988,280,554 |

20.1.1 The Holding Company has pledged Nil (2022: 0.837 million) shares of Engro Corporation (Pakistan) Limited, 15.880 million (2022: 6.880 million) shares of Bank AL-Habib Limited with various financial institutions for arrangement of finance facilities.

20.1.2 The Holding Company has pledged 0.065 million (2022: 0.065 million) shares of Engro Corporation Limited and 0.253 million (2022: 0.253 million) shares of Bank AL-Habib Limited with Standard Chartered Bank as security for issuance of standby letter of credit amounting to Nil in favour of a financial institution for Debt Service Reserve support for Tricon Boston Consulting Corporation (Private) Limited (Subsidary Company) (2022: US \$ 0.291 million). These pledged shares released subsequent to the year-end.

20.2 This represent investment made by Creek Properties (Private) Limited - (Subsidary of Subsidary Company) in Special Sharika Certificate of Islamic Investment issued by Meezan Bank Limited.

|          |                                                                          | Note        | 2023<br>Rupees             | 2022<br>Rupees             |
|----------|--------------------------------------------------------------------------|-------------|----------------------------|----------------------------|
| 21.      | TAX REFUNDS DUE FROM GOVERNMENT                                          |             |                            |                            |
|          | Income tax - net                                                         | 21.1        | 136,923,823                | 484,503,481                |
| •••••    | Sales tax receivable                                                     |             | 5,526,175,420              | 4,046,170,095              |
|          | Less: provision against doubtful sales tax refunds                       | 21.2        | 586,335,173                | 508,576,045                |
|          |                                                                          |             | 4,939,840,247              | 3,537,594,050              |
|          |                                                                          |             | 5,076,764,070              | 4,022,097,531              |
| 21.1     | Income tax - net                                                         |             |                            |                            |
|          | Advance income tax / refundable                                          |             | 1,826,470,712              | 2,025,143,075              |
|          | Provision for taxation                                                   | 21.1.1      | (1,689,546,889)            | (1,540,639,594)            |
|          |                                                                          |             | 136,923,823                | 484,503,481                |
| 21.1.1   | Provision for taxation                                                   |             |                            |                            |
|          | Balance at the beginning of the year                                     |             | 1,540,639,594              | 575,345,639                |
|          | Provision for the year                                                   |             | 2,112,493,342              | 1,752,046,198              |
|          |                                                                          |             | 3,653,132,936              | 2,327,391,837              |
| ·····    | Less: Advance tax adjusted during the year against completed assessments |             | (1,963,586,047)            | (786,752,243)              |
|          |                                                                          |             | 1,689,546,889              | 1,540,639,594              |
| 21.2     | Provision against doubtful sales tax refunds                             |             |                            |                            |
|          | Balance at beginning of the year                                         |             | 508,576,045                | 372,570,600                |
|          | Add: provision for the year                                              |             | 77,759,128                 | 136,005,445                |
|          | Balance at end of the year                                               |             | 586,335,173                | 508,576,045                |
| 22.      | CASH AND BANK BALANCES                                                   |             |                            |                            |
|          | Cash-in-hand<br>Balances with banks on:                                  |             | 86,221,965                 | 101,526,152                |
|          | current accounts                                                         |             | C00 100 004                | 740.007.077                |
| •••••    | - local currency<br>- foreign currency                                   | 22.1        | 623,122,084<br>564,848,169 | 748,297,977<br>102,365,340 |
| •••••    |                                                                          |             | 1,187,970,253              | 850,663,317                |
|          | saving accounts                                                          |             |                            |                            |
| <u>.</u> | - local currency                                                         | 22.2        | 315,980,281                | 6,310,499                  |
| <u>.</u> | - foreign currency                                                       | 22.3 & 22.4 | 11,138,559,896             | 6,938,136,853              |
| <u>.</u> |                                                                          |             | 11,454,540,177             | 6,944,447,352              |
|          | Term deposit receipts                                                    | 22.5        | 1,814,000,000              |                            |
|          |                                                                          |             | 14,542,732,395             | 7,896,636,821              |

22.1 These include foreign currency accounts amounting to US.\$ 1,292,060 (2022: US.\$ 269,886) and EURO 16,017 (2022: EURO 11,098) relating to the Holding Company and amount of US.\$ 609,645 (2022: US.\$216,354) pertaining to the Sapphire International Aps (Subsidary Company).

- 22.2 Effective rates of profit on saving account, during the year, ranged at 12.74% to 20.16% (2022: 5.50% to 12.25%) per annum.
- 22.3 This includes balances as at June 30, 2023 held in various accounts, established and maintained by the Triconboston Consulting Corporation (Private) Limited (Subsidary Company) pursuant to the Common Terms Agreement dated April 21, 2017 entered into by the Company with Citibank, N.A. An amount of USD 28.42 million equivalent to Rs. 8,146.54 million (2022: USD 23.63 million equivalent to Rs. 4,855.63 million) is maintained in Debt Service Reserve Account for repayment of long term finance and payment of interest accrued and other related costs thereon to lenders. These deposits in savings accounts carry profits at the rates ranges from LIBID 0.81% to 4.29% (2022 : 0.04% to 0.35%) per annum.
- 22.4 This includes the balances as at 30 June 2023 held in various accounts established and maintained by the Sapphire Wind Power Company (Private) Limited (Subsidiary Company) in pursuance to the Finance Agreement dated 31 March 2014 entered into by the Company with OPIC and the Accounts Agreement dated 07 May 2014 entered into by the Subsidiary Company with OPIC and various branches of CitiBank, N.A. An amount of USD \$ 9.751 million equivalent to Rs.2,794.568 million (2022: USD \$ 9.465 million equivalent to Rs 1,945.083 million) in Debt Service Reserve account for repayment of long term finance and payment of interest accrued and other related costs thereon to IDFC and USD \$ 0.660 million equivalent to Rs.189.014 million (2022: USD \$ 0.640 million equivalent to Rs 131.558 million) in Dollar Maintenance Reserve account for payments against O & M Agreements. These deposits saving accounts carry profits ranging from 0.81% to 4.36% (2022: 0.35%) per annum.
- 22.5 Effective rates of profit on term deposit receipts, during the year, ranged at 4.00% to 14.20% (2022: Nil) per annum.

### 23. ISSUED, SUBSCRIBED AND PAID-UP CAPITAL

| 2023           | 2022       |                                        | 2023        | 2022        |
|----------------|------------|----------------------------------------|-------------|-------------|
| Numb           | bers       |                                        | Rupe        | es          |
|                |            | Ordinary shares of Rs.10               |             |             |
| <br>7,813,391  | 7,813,391  | each fully paid in cash                | 78,133,910  | 78,133,910  |
|                |            | Ordinary shares of Rs.10               |             |             |
| <br>13,876,400 | 13,876,400 | each issued as fully paid bonus shares | 138,764,000 | 138,764,000 |
| <br>21.689.791 | 21.689.791 |                                        | 216,897,910 | 216,897,910 |

- 23.1 The Holding Company has only one class of shares which carry no right to fixed income.
- 23.2 Voting rights, board selection, right of first refusal and block voting are in proportion to their shareholding.
- 23.3 As at the reporting date 6,722,155 (2022: 6,722,155) shares of the Holding Company are held by associated companies.

|      |                                                                                                                      | Note                       | 2023<br>Rupees                                                  | 2022<br>Rupees                                                  |
|------|----------------------------------------------------------------------------------------------------------------------|----------------------------|-----------------------------------------------------------------|-----------------------------------------------------------------|
| 24.  | RESERVES                                                                                                             |                            |                                                                 |                                                                 |
|      | Capital reserves<br>Revenue reserves                                                                                 | 24.1<br>24.2               | (2,760,968,330)<br>49,262,367,740                               | (1,740,104,439)<br>41,746,615,168                               |
|      |                                                                                                                      | 27.2                       | 46,501,399,410                                                  | 40,006,510,729                                                  |
| 24.1 | Composition of capital reserves is as follows:                                                                       |                            |                                                                 |                                                                 |
|      | Share premium<br>Fixed assets replacement reserve<br>Fair value reserve of financial asset at fair value through OCI | 24.1.1<br>24.1.2<br>24.1.3 | 782,796,090<br>65,000,000<br>(3,608,764,420)<br>(2,760,968,330) | 782,796,090<br>65,000,000<br>(2,587,900,529)<br>(1,740,104,439) |

- 24.1.1 This represents excess of consideration received on issue of ordinary shares over face value on ordinary shares issued. This reserve can only be utilised for purposes specified in section 81 of the Companies Act, 2017.
- 24.1.2 This reserve represents funds set aside for the purchase of fixed assets in the future.
- 24.1.3 This represents unrealized loss on re-measurement of investments at fair value through OCI.

|       |                                                          | Note   | 2023<br>Rupees | 2022<br>Rupees |
|-------|----------------------------------------------------------|--------|----------------|----------------|
| 24.2  | Composition of revenue reserves is as follows:           |        |                |                |
|       | General reserves                                         | 24.2.1 | 1,330,000,000  | 1,330,000,000  |
| ····· | Unappropriated profits                                   | 24.2.2 | 47,587,509,529 | 40,343,197,320 |
| ••••• | Unrealized gain on translation of -<br>foreign operation |        | 343,508,955    | 139,544,124    |
|       | Cash flow hedge reserve                                  | 24.2.3 | 1,349,256      | (66,126,276)   |
|       |                                                          |        | 49,262,367,740 | 41,746,615,168 |

24.2.1 This represents appropriation of profit in past years to meet future contingencies.

24.2.2 This represents the level of unrestricted funds available for general use and distribution among the shareholders.

|          |                                                                                                 | Note   | 2023<br>Rupees   | 2022<br>Rupees  |
|----------|-------------------------------------------------------------------------------------------------|--------|------------------|-----------------|
| 24.2.3   | 3 Losses on cash flow hedge:                                                                    |        |                  |                 |
|          | Gain / (loss) arising during the year                                                           |        | 1,349,256        | (66,126,276)    |
|          | Less: reclassification for losses included<br>in profit or loss                                 |        | 66,126,276       | 18,250,046      |
|          |                                                                                                 |        | 67,475,532       | (47,876,230)    |
| 25.      | LONG-TERM LOANS AND OTHER PAYABLES                                                              |        |                  |                 |
|          | Long term loans                                                                                 | 25.1   | 57,364,228,256   | 50,467,402,598  |
|          | Gas infrastructure development cess payable                                                     | 25.2   | 28,190,389       | 245,850,805     |
| 25.1     | Long-term loans                                                                                 |        | 57,392,418,645   | 50,713,253,403  |
|          | Loans from banking companies -<br>secured                                                       | 25.1.1 | 20,814,865,800   | 18,069,599,855  |
|          | Loans from International Development<br>Finance Corporation                                     | 25.1.2 | 7,286,804,292    | 7,245,061,342   |
|          | Loans from International Finance<br>Corporation, Asian Development<br>Bank, Islamic Development |        |                  |                 |
|          | Bank and DEG                                                                                    | 25.1.3 | 41,520,329,551   | 34,293,306,665  |
|          | Less: current portion grouped under<br>current liabilities                                      |        | 69,621,999,643   | 59,607,967,862  |
|          | Loans from banking companies -                                                                  |        | (2,699,234,738)  | (2,542,077,264) |
|          | Loans from International Development<br>Finance Corporation<br>Loans from International Finance |        | (2,839,817,091)  | (2,031,229,816) |
| <u>.</u> | Corporation, Asian Development Bank,<br>Islamic Development Bank and DEG                        |        | (6,718,719,558)  | (4,567,258,184) |
|          |                                                                                                 |        | (12,257,771,387) | (9,140,565,264) |
|          |                                                                                                 |        | 57,364,228,256   | 50,467,402,598  |

|                                                    | Note      | 2023<br>Rupees | 2022<br>Rupees |
|----------------------------------------------------|-----------|----------------|----------------|
| 25.1.1 Long term loans - secured                   |           |                |                |
| Loans from banking companies                       | ſ         |                |                |
| - Allied Bank Limited                              | 25.1.1.1  | 4,563,200,451  | 3,927,425,975  |
| - Bank Alfalah Limited (a related party)           | 25.1.1.2  | 876,712,229    | 998,931,832    |
| - Bank AL-Habib Limited                            | 25.1.1.3  | 2,376,630,566  | 2,023,738,339  |
| - The Bank of Punjab                               | 25.1.1.4  | 1,412,718,982  | 367,448,833    |
| - Faysal Bank Limited                              | 25.1.1.5  | 9,672,000      | 31,250,000     |
| - Habib Bank Limited                               | 25.1.1.6  | 5,686,665,520  | 6,491,977,992  |
| - MCB Bank Limited                                 | 25.1.1.7  | 831,626,032    | 797,109,901    |
| - Meezan Bank Limited                              | 25.1.1.8  | 1,898,141,813  | 1,056,258,813  |
| - United Bank Limited                              | 25.1.1.9  | 1,523,425,807  | 984,473,059    |
| Loans from other institutions                      |           | 19,178,793,400 | 16,678,614,744 |
| Pakistan Kuwait Investment Group (Private) Limited | 25.1.1.10 | 1,473,402,400  | 366,742,150    |
| Pakistan China Investment Group (Private) Limited  | 25.1.1.11 | 162,670,000    | 162,670,000    |
|                                                    |           | 1,636,072,400  | 529,412,150    |
|                                                    | -         | 20,814,865,800 | 17,208,026,894 |

- 25.1.1.1 These loans carry mark-up ranging from 1.00% to 22.20% (2022: 1.00% to 11.57%) obtained in different tranches and are repayable in 32 quarterly instalments. These loans are secured against exclusive hypothecation charge of Rs.5,435 million (2022: Rs.5,185 million) over specific plant & machinery and pledge of shares of blue chip companies held by the Company having market value Rs.627 million (2022: Rs.783 million) as on reporting date.
- 25.1.1.2 These loans carry mark-up of 1.75% to 2.75% (2022: 1.75% to 2.75%) obtained in different tranches and are repayable in 32 quarterly instalments. These loans are secured against exclusive hypothecation charge of Rs.1,353 million (2022: Rs.1,353 million) over specific plant & machinery.
- 25.1.1.3 These loans carry mark-up ranging from 2.50% to 22.58% (2022: 2.50% to 15.02%) obtained in different tranches and are repayable in 32 quarterly instalments. These loans are secured against exclusive hypothecation charge of Rs.2,347 million (2022: Rs.2,347 million) over specific plant & machinery and pledge of shares of blue chip companies held by the Group having market value Rs.1,356 million (2022: Rs.1,829 million) as on reporting date.
- 25.1.1.4 For the Holding Comapny, these loans includes an interest free loan amounting to Rs.1,020 million measured at the present value of all future cash payments discounted using the prevailing market rate of interest. It is repayable in quarterly instalments over a period of 12 years including a 2 years grace period. These include another loan of Rs.653.129 million that carry mark-up of 16.54 % to 23.08% (2022: Nil) obtained in different tranches and are repayable in 10 years with a grace period of 2 years. These loans secured against exclusive mortgagee charge of amounting to Rs.521 million (2022: Rs 521 million) over lands and charge of Rs.1,855 million (2022: Rs 1,855 million) over plant and machinery owned by the Company.

It includes Rs.42.857 million (2022: Rs.85.714 million) obtained by Sapphire Retail Limited - SRL (Subsidary Comapny). SRL obtained long term Ioan in June 2020 to meet its long term capital requirements. The term of the Ioan was 4 years including 6 month grace period and the principal is repayable in equal quarterly installments. The mark-up is payable quarterly at a rate of 3 month KIBOR + 1.25% per annum. The facility was secured against first pari passu charge of Rs. 130 million inclusive of 25% margin over present and future movable fixed assets of the customer duly registered with SECP. The mark up rate charged during the period on the outstanding balance ranged from 16.13% to 23.34% per annum.

It also includes Rs.306.00 million (2022: Rs.Nil) obtained by Sapphire Retail Limited - SRL (Subsidary Comapny). SRL obtained term finance facility-2 amounting to Rs 606 million made available to the company in order to finance the the acquisition of Property for construction of Corporate office located at 36 - 37N Industrial Area, Gulberg II, Lahore out of which only Rs 306 million was availed. The mark-up is payable quarterly at a rate of 3 month KIBOR + 0.65% per annum. The term of the loan is 10 years including 2 years grace period and the principal is repayable in equal quarterly installments. The 1st Tranche of Rs. 306 million was secured against Ranking Charge over present and future fixed assets amounting PKR 408 million of the customer registered with 25% margin which will be upgraded to JPP charge within 180 days from the date of 1st drawdown dated 29 July 2022, EM and exclusive charge of PKR 306 million with 15% margin over property 36-37N Industrial Area, Gulberg II, Lahore. The security will be perfected within 180 days from the date of 1st drawdown i.e 29 July 2022. Mortgage formalities and upgradation of security charge through obtaining NOC from existing lenders holding charge over fixed assets of the company. For 2nd Tranche of PKR 300 million, PP Charge over fixed assets of the company with 25% margin. The mark up rate charged during the period on the outstanding balance ranged from 16.34% to 22.70% per annum.

It also includes Rs.5.427 million (2022: Rs.Nil) obtained by Sapphire Retail Limited - SRL (Subsidary Comapny). SRL obtained term finance facility-3 amounting to Rs. 100 million to finance installation of Solar Power Equipment at 20 Retail Chain Stores of company out of which Rs. 5,712,521 is availed. The mark-up is payable quarterly at a rate of 3 month KIBOR + 1%. The facility was secured against Specific charge over solar machinery/equipment financed from BOP amounting Rs. 100 million with nil margin. Initially ranking charge will be registered on specific equipment/ machinery and same will be converted to specific charge within 180 days from the date of 1st drawdown. Total tenure is 10 years with nil grace period. The mark up rate charged during the period on the outstanding balance ranged from 16.76% to 23.05% per annum.

- 25.1.1.5 These loans carry mark-up ranging from 2.50% to 6.50% (2022: 2.50% to 6.50%) obtained in different tranches and are repayable in 24 quarterly instalments. These loans are secured against exclusive hypothecation charge of Rs.228 million (2022: Rs.228 million) over specific plant & machinery.
- 25.1.1.6 These loans carry mark-up ranging from 0.60% to 23.03% (2022: 0.60% to 15.28%) obtained in different tranches and are repayable in quarterly instalments ranging from 26 to 32. These loans are secured against exclusive hypothecation charge of Rs.11,550 million (2022: Rs.10,650 million) over specific plant & machinery.
- 25.1.1.7 These loans carry mark-up ranging from 1.50% to 2.50% (2022: 1.50% to 2.50%) obtained in different tranches and are repayable in 32 quarterly instalments. These loans are secured against exclusive hypothecation charge of Rs.1,291 million (2022: Rs.2,582 million) over specific plant & machinery.
- 25.1.1.8 These loans carry mark-up ranging from 3.00% to 22.20% (2022: 3.00% to 3.50%) obtained in different tranches and are repayable in 32 to 40 quarterly instalments. These loans are secured against exclusive hypothecation charge of Rs.2,248 million (2022: Rs.1,734 million) over specific plant & machinery.
- 25.1.1.9 For the Holding Company these loans carry mark-up at the rate of 2.50% (2022: 2.50%) obtained in different tranches and are repayable in 32 quarterly instalments. These loans are secured against exclusive hypothecation charge of Rs.1,463 million (2022: Rs.1,463 million) over specific plant & machinery.

It includes Rs.700.00 million (2022: Rs.720.00 million) obtained by Sapphire Retail Limited - SRL (Subsidary Comapny). SRL has obtained the long term loan from United Bank Limited the last year for the purchase of company's flagship store measuring 27,600 Square feet, located at 9-C Block K College Road Gulberg II, Lahore. The facility is for 10 years tenure including 1 year grace period after which principal is repayable in quarterly instalments. The markup rate is 3 month KIBOR + 0.75% per annum. The loan is secured against exclusive equitable mortgage over specific land and building of Gulberg store of Rs.960,000,000. The mark up rate charged during the period on the outstanding balance ranged from 15.91% to 22.73% per annum.

- 25.1.1.10 These loans carry mark-up ranging from 5.00% to 23.09% (2022: 5.00%) obtained in different tranches and are repayable in 32 quarterly installments. These loans are secured against exclusive hypothecation charge of Rs.2,356 million (2022: Rs.1,176 million) over specific plant and machinery.
- 25.1.1.11 These loans carry mark-up at rate of 5.00% (2022: at the rate of 5.00%) obtained in different tranches and are repayable in 32 quarterly installments. These loans are secured against exclusive hypothecation charge of Rs.191 million (2022: Rs.191 million) over specific plant and machinery.

|                                                                           | 2023<br>Rupees  | 2022<br>Rupees  |
|---------------------------------------------------------------------------|-----------------|-----------------|
| 25.1.2 Loans from International Development<br>Finance Corporation (IDFC) |                 |                 |
| Opening balance                                                           | 7,245,061,342   | 7,105,883,919   |
| Exchange loss                                                             | 2,519,596,175   | 1,880,402,687   |
| Amortization of transaction cost                                          | 22,641,684      | 22,641,684      |
|                                                                           | 9,787,299,201   | 9,008,928,290   |
| Repaid during the year                                                    | (2,500,494,909) | (1,763,866,948) |
|                                                                           | 7,286,804,292   | 7,245,061,342   |
| Less: Current portion shown under<br>current liabilities                  | (2,839,817,091) | (2,031,229,816) |
|                                                                           | 4,446,987,201   | 5,213,831,526   |

25.1.2.1 This represents long term finance facility of USD 95 million obtained from IDFC for the construction of the wind power project at Jhimpir in accordance with the Finance Agreement dated 31 March 2014. The security for the loan includes all the current and future assets of the SWPCL (Subsidiary Company). It carries markup, payable quarterly, at the rate of three months London Inter-Bank Offered Rate ('LIBOR') plus 3.7% guarantee fee per annum. The mark up rate charged during the year on the outstanding balance ranged from 4.48% to 8.90% (2022: 3.90% to 4.84%). As of 30 June 2022, the principal amount of USD 25.560 million is repayable in five unequal semi annual instalments ending on 10 October 2025 in accordance with the amortization schedule provided by IDFC.

|                                                                                                                     | 2023<br>Rupees  | 2022<br>Rupees  |
|---------------------------------------------------------------------------------------------------------------------|-----------------|-----------------|
| 25.1.3 Loans from International Finance<br>Corporation, Asian Development Bank,<br>Islamic Development Bank and DEG |                 |                 |
| Opening balance                                                                                                     | 34,293,306,665  | 29,617,713,365  |
| Receipt during the year                                                                                             | -               | -               |
| Amortization of transaction cost                                                                                    | 38,914,836      | 38,914,836      |
| Exchange loss                                                                                                       | 12,980,587,910  | 8,439,559,128   |
|                                                                                                                     | 47,312,809,411  | 38,096,187,329  |
| Repaid during the year                                                                                              | (5,792,479,860) | (3,802,880,664) |
|                                                                                                                     | 41,520,329,551  | 34,293,306,665  |
| Less: Current portion shown under<br>current liabilities                                                            | (6,718,719,558) | (4,567,258,184) |
|                                                                                                                     | 34,801,609,993  | 29,726,048,481  |

25.1.3.1 This represents long term finance facility of USD 237.60 million obtained from International Finance Corporation (IFC), Asian Development Bank (ADB), Islamic Development Bank (IsDB) and Deutsche Investitions-und Entwicklungsgesellschaft (DEG) for the construction of the projects at Jhimpir in accordance with the Facility Agreements. The security for the loan includes all the current and future assets of the Company. Security package also includes assignment of project agreements, pledge on all shares, assignment on insurance, and direct agreements with counterparties. It carries markup payable quarterly, at the rate of 3 months London Inter-Bank Offered Rate (LIBOR) plus 4.5% per annum. The principal amount is repayable in 11 unequal semi annual installments ending on September 2028.

|      |                                                            | Note   | 2023<br>Rupees | 2022<br>Rupees |
|------|------------------------------------------------------------|--------|----------------|----------------|
| 25.2 | Movement in Gas Infrastructure<br>Development Cess payable |        |                |                |
|      | Balance of provision for GIDC                              | 25.2.1 | 950,772,005    | 902,772,683    |
|      | Unwinding of interest                                      |        | 30,923,531     | 47,999,322     |
|      |                                                            |        | 981,695,536    | 950,772,005    |
|      | Less: Current portion shown under<br>current liabilities   |        | (953,505,147)  | (704,921,200)  |
|      |                                                            |        | 28,190,389     | 245,850,805    |

25.2.1 The Honorable Supreme Court of Pakistan (SCP) vide its judgement dated August 13, 2020 decided the appeal against the Holding Company and declared the GIDC Act, 2015 to be constitutional and recoverable from the gas consumer. A review petition was filed against the judgement which was also dismissed. However, partial relief was granted and recovery period was extended to 48 months from 24 months. SCP in its detailed judgement stated that the cess under GIDC Act, 2015 is applicable only to those consumers of natural gas who on account of their industrial or commercial dealings had passed on GIDC burden to their end customers.

The Holding Company has filed a civil suit before the Honorable Sindh High Court (SHC) on the grounds that Holding Company has not passed on the impact of GIDC to end customers. SHC has granted stay order in the said suit and has restrained SNGPL & SSGCL from taking any coercive action against the Group.

The Company has recorded a liability for GIDC at its present value, by discounting future estimated cash flows using risk free rate of return.

|        |                                                       | Note | 2023<br>Rupees | (Restated)<br>2022<br>Rupees |
|--------|-------------------------------------------------------|------|----------------|------------------------------|
| 26.    | LEASE LIABILITIES                                     |      |                |                              |
|        | Lease liabilities in respect of:                      |      |                |                              |
|        | Land                                                  | 26.1 | 50,342,127     | 47,837,772                   |
|        | Rented premises                                       | 26.2 | 2,740,951,228  | 3,049,067,751                |
|        | Vehicles                                              | 26.2 | 134,235,688    | 16,982,473                   |
|        | Less: Current portion shown under current liabilities |      | 2,925,529,043  | 3,113,887,996                |
|        | Land                                                  |      | (2,744,000)    | (2,744,000)                  |
|        | Rented premises                                       |      | (454,842,157)  | (342,126,299)                |
| •••••• | Vehicles                                              |      | (33,114,735)   | (6,754,946)                  |
| •••••• |                                                       |      | (490,700,892)  | (351,625,245)                |
| •••••• |                                                       |      | 2,434,828,151  | 2,762,262,751                |

### 26.1 Movement of the lease liabilities recognized in respect of land during the year:

|                                                          |             | 2023       |             |             | 2022         |              |
|----------------------------------------------------------|-------------|------------|-------------|-------------|--------------|--------------|
|                                                          | SWPCL       | TBCL       | Total       | SWPCL       | TBCL         | Total        |
|                                                          |             |            | Rup         | ees         |              |              |
| Balance as on July 01,                                   | 25,470,744  | 22,367,028 | 47,837,772  | 24,632,627  | 57,570,072   | 82,202,699   |
| Additions during the year                                | -           | -          | -           | -           | -            | -            |
| Payments made during the year                            | (2,744,000) | -          | (2,744,000) | (2,744,000) | (38,520,000) | (41,264,000) |
| Unwinding of lease liability                             | 3,709,932   | 1,538,423  | 5,248,355   | 3,582,117   | 3,316,956    | 6,899,073    |
|                                                          | 26,436,676  | 23,905,451 | 50,342,127  | 25,470,744  | 22,367,028   | 47,837,772   |
| Less: Current portion shown<br>under current liabilities | (2,744,000) | -          | (2,744,000) | (2,744,000) | -            | (2,744,000)  |
| Balance as at June 30,                                   | 23,692,676  | 23,905,451 | 47,598,127  | 22,726,744  | 22,367,028   | 45,093,772   |
| Note reference                                           | 26.1.1      | 26.1.2     |             |             |              |              |

- 26.1.1 This represents liability in respect of a 20 years lease of 1,372 acres of land, acquired from AEDB, situated in Jhimpir, District Thatta, Sindh on which the wind power plant of SWPL (subsidiary Company) is installed. The aforementioned land has been allocated to the subsidiary Company by AEDB out of the total land leased for a period of thirty years from Government of Pakistan ('GoP') for Wind Power Generation Projects under the Master Lease Deed dated 13 February 2008. The subsidiary Company, in order to gain access to the land for conducting feasibility/other associated studies, had signed an Agreement to Lease with AEDB dated 21 December 2008. However, the formal site sub-lease agreement was signed on 11 March 2014. The term of site sub-lease has commenced from this date and will end with the term of the EPA.
- 26.1.2 This represents liability in respect of 1,284 acres of land each for Project A, Project B and Project C, acquired from Government of Sindh, Land Utilization department, through Deputy Commissioner Thatta, on which the wind power plants of TBCL are installed. The aforementioned land has been allocated to the subsidiary Company by Government of Sindh for a period of thirty years for Wind Power Generation Projects under the land lease agreement. The term of land lease agreement has commenced from November 2011 and will end with the term of the EPA.

|                                              | 2023<br>Rupees | 2022<br>Rupees |
|----------------------------------------------|----------------|----------------|
| Maturity analysis is as follows:             |                |                |
| Not latter than 1 year                       | 2,744,000      | 2,744,000      |
| Later than 1 year but not later than 5 years | 15,092,000     | 10,976,000     |
| Later than 5 years                           | 98,980,814     | 75,912,617     |
|                                              | 116,816,814    | 89,632,617     |
| Future finance charge                        | (66,474,687)   | (41,794,845)   |
|                                              | 50,342,127     | 47,837,772     |
| Present value of finance lease liabilities   | (2,744,000)    | (2,744,000)    |
|                                              | 47,598,127     | 45,093,772     |

### 26.2 Movement of the lease liabilities recognized in respect of rented premises and vehicles during the year:

|                                                       |                 | 2023         |               |                 | 2022         |               |
|-------------------------------------------------------|-----------------|--------------|---------------|-----------------|--------------|---------------|
|                                                       |                 |              | Rup           | <br>Dees        |              |               |
|                                                       | Rented premises | Vehicles     | Total         | Rented premises | Vehicles     | Tota          |
|                                                       |                 |              |               | (Restated)      |              |               |
| Balance as on July 01,                                | 3,049,067,751   | 16,982,473   | 3,066,050,224 | 2,597,387,259   | 4,001,293    | 2,601,388,552 |
| Additions during the year                             | 264,190,272     | 142,797,299  | 406,987,571   | 1,055,589,241   | 22,653,180   | 1,078,242,42  |
| Modification                                          | -               | -            | -             | 6,444,386       | -            | 6,444,38      |
| Accretion of interest                                 | 311,582,010     | 9,566,747    | 321,148,757   | 298,393,418     | 2,038,753    | 300,432,17    |
| Disposals / terminations                              | (179,108,890)   | (10,627,068) | (189,735,958) | (368,719,689)   | (1,151,067)  | (369,870,756  |
| Rental waivers                                        | -               | -            | -             | (9,219,699)     | -            | (9,219,699    |
| Payments made during the year                         | (704,779,915)   | (24,483,763) | (729,263,678) | (530,807,165)   | (10,559,686) | (541,366,851  |
| As at June 30,                                        | 2,740,951,228   | 134,235,688  | 2,875,186,916 | 3,049,067,751   | 16,982,473   | 3,066,050,22  |
| Less: Current portion shown under current liabilities | (454,842,157)   | (33,114,735) | (487,956,892) | (342,126,299)   | (6,754,946)  | (348,881,24   |
| Balance as at June 30,                                | 2,286,109,071   | 101,120,953  | 2,387,230,024 | 2,706,941,452   | 10,227,527   | 2,717,168,97  |

|       |                                                            | Note | 2023<br>Rupees | 2022<br>Rupees |
|-------|------------------------------------------------------------|------|----------------|----------------|
|       | Maturity analysis is as follows:                           |      |                |                |
|       | Not latter than 1 year                                     |      | 757,048,889    | 353,532,941    |
|       | Later than 1 year but not later than 5 years               |      | 2,206,306,094  | 1,490,200,564  |
|       | Later than 5 years                                         |      | 885,643,008    | 1,233,867,616  |
|       |                                                            |      | 3,848,997,991  | 3,077,601,121  |
|       | Future finance charge                                      |      | (973,811,075)  | (11,550,897)   |
|       |                                                            |      | 2,875,186,916  | 3,066,050,224  |
|       | Present value of finance lease liabilities                 |      | (487,956,892)  | (348,881,245)  |
| ····· |                                                            |      | 2,387,230,024  | 2,717,168,979  |
| 27.   | DEFERRED INCOME -<br>GOVERNMENT GRANT                      |      |                |                |
|       | Government grant SBP TERF scheme                           | 27.1 | 396,417,220    | 487,802,190    |
|       | Less: current portion grouped under<br>current liabilities |      | (94,722,103)   | (111,204,596)  |
|       |                                                            |      | 301,695,117    | 376,597,594    |

|      |                                                              | 2023         | 2022          |
|------|--------------------------------------------------------------|--------------|---------------|
|      |                                                              | Rupees       | Rupees        |
| 27.1 | Movement in account of Deferred Income<br>- Government Grant |              |               |
|      | Opening balance                                              | 487,802,190  | -             |
|      | Amount recognized as grant during the year                   | -            | 629,406,057   |
|      | Amortisation of grant                                        | (91,384,970) | (141,603,867) |
|      | Closing balance                                              | 396,417,220  | 487,802,190   |

27.1.1 As disclosed in Note 25 of the financial statements, the Holding Company has obtained loan from various banks during the preceding year under Temporary Economic Refinance Facility (TERF) Scheme for retirement of import documents of plant and machinery under LC facility. These carry mark-up at the rates ranges from 1.5% to 1.75% (SBP rate+bank spread) per annum and repayable in 32 equal quarterly instalments with a grace period of 24 months. These loans are carried at amortized cost with effective rate of 3 months KIBOR plus spread at the time of initial recognition of grant. The difference between cash received and present value of cash outflow upon initial recognition has been recognized as deferred grant in accordance with IAS 20 and is being amortised over the term of the loan.

### 28. STAFF RETIREMENT BENEFIT - Gratuity

The Group obligation as per the latest actuarial valuation in respect of defined benefit gratuity plan is as follows:

|      |                                                                        | 2023<br>Rupees | 2022<br>Rupees |
|------|------------------------------------------------------------------------|----------------|----------------|
| 28.1 | Amount recognized in the statement of financial position               |                |                |
|      | Net liability at the beginning of the year                             | 383,178,025    | 337,535,758    |
|      | Charge to statement of profit or loss                                  | 216,636,051    | 156,940,840    |
|      | Remeasurement recognized in<br>statement of other comprehensive income | 40,642,376     | (16,447,730)   |
|      | Payments made during the year                                          | (140,896,404)  | (94,850,843)   |
|      | Net liability at the end of the year                                   | 499,560,048    | 383,178,025    |
| 28.2 | Movement in the present value of defined benefit obligation            |                |                |
|      | Balance at beginning of the year                                       | 383,178,025    | 337,535,758    |
|      | Current service cost                                                   | 175,199,350    | 127,929,806    |
|      | Interest cost                                                          | 41,436,701     | 29,011,034     |
|      | Benefits paid                                                          | (140,896,404)  | (94,850,843)   |
|      | Remeasurements on obligation                                           | 40,642,376     | (16,447,730)   |
|      | Balance at end of the year                                             | 499,560,048    | 383,178,025    |
| 28.3 | Expense recognized in statement of profit or loss                      |                |                |
|      | Current service cost                                                   | 175,199,350    | 127,929,806    |
|      | Interest cost                                                          | 41,436,701     | 29,011,034     |
|      |                                                                        | 216,636,051    | 156,940,840    |

|        |                                                                         | 2023<br>Rupees | 2022<br>Rupees |
|--------|-------------------------------------------------------------------------|----------------|----------------|
| 28.4   | Remeasurements recognized in statement<br>of other comprehensive income |                |                |
|        | Experience adjustment                                                   | 38,876,436     | (14,773,338)   |
|        | Actuarial loss / (gain)                                                 | 1,765,940      | (1,674,392)    |
|        |                                                                         | 40,642,376     | (16,447,730)   |
| 28.5   | Actuarial assumptions used                                              |                |                |
|        | Discount rate used for year-end obligation                              | 16.25%         | 13.25%         |
|        | Expected rate of increase in future salaries                            | 15.25%         | 12.25%         |
|        | Mortality rates (for death in service)                                  | SLIC           | SLIC           |
| •••••• |                                                                         | (2001-05)      | (2001-05)      |

### 28.6 Sensitivity analysis for actuarial assumptions

The sensitivity of the defined benefit obligation to changes in principal assumptions is:

|                             | Change in assumptions | Increase in<br>assumption<br>Rupees | Decrease in<br>assumption<br>Rupees |
|-----------------------------|-----------------------|-------------------------------------|-------------------------------------|
| Discount rate               | 1.00%                 | (430,470,865)                       | 514,905,374                         |
| Increase in future salaries | 1.00%                 | 514,893,988                         | (430,465,577)                       |

The sensitivity analysis are based on a change in an assumption while holding all other assumptions constants. In practice, this is unlikely to occur, and change in some of the assumptions may be correlated. When calculating the sensitivity of the defined benefit obligation to significant actuarial assumptions the same method (present value of defined benefit obligation calculated with the projected unit credit method at the end of reporting period) has been applied as when calculating the gratuity liability recognized within the statement of financial position.

The methods and types of assumptions used in preparing the sensitivity analysis did not change compared to the previous period.

- 28.7 Based on actuary's advice, the expected charge for the year ending June 30, 2024 amounts to Rs.258.635 million.
- 28.8 The weighted average duration of defined benefit obligation is 9 years.

### 28.9 Historical information:

|                                                         | 2023         | 2022        | 2021         | 2020        | 2019        |
|---------------------------------------------------------|--------------|-------------|--------------|-------------|-------------|
|                                                         |              |             | Rupees       |             |             |
| Present value of defined benefit obligation             | 499,560,048  | 383,766,355 | 337,535,758  | 297,609,788 | 272,908,701 |
| Experience adjustment<br>on obligation / actuarial loss | (40,642,376) | 17,138,040  | (26,354,732) | 51,412,524  | (8,535,640) |

|       |                                                                      | Note | 2023<br>Rupees | 2022<br>Rupees |
|-------|----------------------------------------------------------------------|------|----------------|----------------|
| 29.   | TRADE AND OTHER PAYABLES                                             |      |                |                |
|       | Creditors                                                            | 29.1 | 8,001,338,479  | 5,998,214,145  |
| ••••• | Accrued liabilities                                                  |      | 1,814,962,267  | 2,934,979,296  |
| ••••• | Foreign bills payable against import                                 |      | 778,631,431    | -              |
| ••••• | Workers' profit participation fund                                   | 29.2 | 544,865,497    | 707,560,884    |
|       | Workers' welfare fund                                                |      | 720,478,046    | 609,941,887    |
|       | Infrastructure Development Cess                                      |      | 966,043,287    | 628,299,072    |
|       | Current portion of government grant                                  |      | -              | 5,611,812      |
| ••••• | Lender fees and charges payable                                      |      | 12,307,703     | 10,234,636     |
|       | Provision against accumulating -                                     |      |                |                |
|       | compensated absences                                                 |      | 36,267,184     | 28,016,697     |
|       | Payable to provident fund                                            |      | 46,697,161     | 20,068,939     |
|       | Tax deducted at source                                               |      | 529,766,386    | 368,759,376    |
|       | Foreign exchange forward contracts -                                 |      |                |                |
|       | designated as hedging instruments                                    | 29.3 | -              | 62,632,054     |
|       | Others                                                               |      | 69,325,380     | 3,953,125      |
|       |                                                                      |      | 13,520,682,821 | 11,378,271,923 |
| 29.1  | These balances include the following amounts due to related parties: |      |                |                |
|       | Reliance Cotton Spinning Mills Ltd.                                  |      | 476,130        | 7,233,905      |
|       | Sapphire Fibres Limited                                              |      | 21,760,274     | 17,752,696     |
|       | Sapphire Finishing Mills Limited                                     |      | 3,206,777      | -              |
| ••••• |                                                                      |      | 25,443,181     | 24,986,601     |
| 29.2  | Workers' profit participation fund                                   |      |                |                |
|       | Balance at beginning of the year                                     |      | 707,560,884    | 440,911,244    |
| ••••• | Add: interest on funds utilized by the                               |      |                |                |
|       | Group Companies                                                      |      | 7,532,010      | 1,949,318      |
|       | Add: receivable from CPPA-G                                          |      | 390,597,272    | 424,410,181    |
|       |                                                                      |      | 1,105,690,166  | 867,270,743    |
| ••••• | Less: payments made during the year                                  |      | (712,545,204)  | (442,053,743)  |
| ••••• |                                                                      |      | 393,144,962    | 425,217,000    |
|       | Add: allocation for the year                                         |      | 151,720,535    | 282,343,884    |
|       | Balance at end of the year                                           |      | 544,865,497    | 707,560,884    |

29.3 Preceding year figure represent negative change in fair value of foreign exchange forward contracts, designated as cash flow hedges to hedge foreign currency trade debts and highly probable forecast sales in US dollars and euros.

### 30. CONTRACT LIABILITIES

- 30.1 It includes advances received from Creadore A/S Denmark-related party amounting Rs.92.605 million (2022: Rs.64.444 million).
- **30.2** The balance of contract liability as at June 30, 2023, is expected to be recognized as revenue within one year.

|        |                                               | Note | 2023<br>Rupees | 2022<br>Rupees |
|--------|-----------------------------------------------|------|----------------|----------------|
| 31.    | ACCRUED MARK-UP                               |      |                |                |
|        | Accrued mark-up on secured:                   |      |                |                |
|        | - long term loans                             |      | 690,068,302    | 438,915,656    |
|        | - short term borrowings                       |      | 851,543,757    | 369,812,111    |
| ······ |                                               |      | 1,541,612,059  | 808,727,767    |
| 32.    | SHORT TERM BORROWINGS                         |      |                |                |
|        | Running finance under<br>mark-up arrangements | 32.1 | 7,695,940,501  | 8,724,383,959  |
|        | Short term loans                              | 32.1 | 9,144,347,200  | 9,197,281,640  |
|        | Running Musharakah facility                   | 32.2 | 523,517,909    | 290,915,923    |
|        |                                               |      | 17,363,805,610 | 18,212,581,522 |

32.1 Short term finance facilities available from various commercial / Islamic banks under mark-up arrangements aggregate to Rs.33,390 million (2022: Rs.28,335 million). These finance facilities, during the year, carried mark-up at the rates ranged from 2.75% to 22.59% (2022: 2.25% to 15.31%) on both local and foreign currency loans per annum payable monthly / quarterly. The aggregate short term finance facilities are secured against hypothecation charge of Rs.48,855 million (2022: Rs.41,428 million) on stock in trade, book debts, export bills under collection and pledge of shares. These facilities are renewable on various expiry dates. Short term borrowing includes amounting Rs.1,052 million (2022: Rs.1,695 million) due to Bank Alfalah Limited (a related party).

Facilities available for opening letters of credit and guarantees aggregate to Rs.32,299 million (2022: Rs.26,155 million) out of which the amount remained unutilized at the year-end was Rs.20,026 million (2022: Rs.12,493 million). These facilities are secured against lien on shipping documents, hypothecation charge on current assets of the Group, cash margins and pledge of shares.

32.2 Running Musharakah facility available from Meezan Bank Limited and Dubai Islamic Bank aggregates to Rs. 1,300,000,000 (2022: Rs. 300,000,000) at profit rate of 1 month KIBOR plus 0.20% to 0.5% (2022: 1 month KIBOR plus 0.30%) per annum. The amount utilized as at 30 June 2023, for Musharakah was Rs. 619,446,514 (2022: Rs. 290,915,923). The facilities are secured against First Joint Pari Passu Charge on the current assets of the Company with 10% risk margin. The mark-up rate charged during the year on the outstanding balance ranges from 14.30% to 21.70% (2022: 7.81% to 14.61%) per annum.

Abovementioned facilities are expiring on various dates upto June 30, 2024.

|       |                                          | 2023<br>Rupees | 2022<br>Rupees |
|-------|------------------------------------------|----------------|----------------|
| 33.   | CURRENT PORTION OF LONG-TERM LIABILITIES |                |                |
|       | Current portion of:                      |                |                |
|       | - long-term loans                        | 12,257,771,387 | 9,140,565,264  |
| ••••• | - Gas infrastructure development cess    | 953,505,147    | 704,921,200    |
| ••••• | - lease liabilities                      | 490,700,892    | 351,625,246    |
|       | - deferred grant SBP TERF scheme         | 94,722,103     | 111,204,596    |
|       |                                          | 13,796,699,529 | 10,308,316,306 |

### 34. CONTINGENCIES AND COMMITMENTS

### 34.1 Contingencies

34.1.1 There are no contingencies to be reported as at year ended June 30, 2023 and June 30, 2022.

### 34.2 Commitments

- 34.2.1 Guarantees aggregating Rs.1,833.682 million (2022: Rs.1,283.100 million) have been issued by banks of the Group.
- 34.2.2 Post dated Cheques have been issued to Collector of Customs as an indemnity to adequately discharge the liabilities for taxes and duties leviable on imports. As at June 30, 2023 the value of these cheques amounted to Rs.7,252.893 million (2022: Rs.5,643.272 million).
- 34.2.3 A commercial bank has issued a guarantee amounting Rs.45 million in favour of excise and taxation department of Government of Sindh on behalf of Sapphire Wind Power company Limited (subsidiary company) against charge of Rs.60 million on fixed assets of the company.
- 34.2.4 A commercial bank has issued a guarantee amounting USD125,000 in favour of Directorate of Alternative Energy, Energy department Government of Sindh on behalf of Sapphire Green Energy (Pvt.) Limited (subsidiary company).
- 34.2.5 Refer to content of note 10.2.2, 10.2.3, 20.1.1 and 20.1.2 in relation to shares held as pledge / collateral.

|                                                                                                                 | 2023<br>Rupees | 2022<br>Rupees |
|-----------------------------------------------------------------------------------------------------------------|----------------|----------------|
| 34.2.6 Commitments in respect of:                                                                               |                |                |
| - letters of credit for capital expenditure                                                                     | 354,047,451    | 2,478,648,338  |
| <ul> <li>letters of credit for purchase of raw materials<br/>and stores, spare parts &amp; chemicals</li> </ul> | 5,746,967,423  | 717,148,579    |
| - capital expenditure other than letters of credit                                                              | 240,074,687    | 274,821,374    |
| - forward foreign currency contracts                                                                            | -              | 674,285,322    |
| - Commitments in respect of short term lease                                                                    | 63,540,906     | 76,557,714     |

### 35. NET TURNOVER

Segment wise disaggregation of revenue from contracts with respect to type of goods and services and geographical market is presented below:

|                              | Note   | Expor          | t Sales        | Local            | Sales            | Total            |                  |
|------------------------------|--------|----------------|----------------|------------------|------------------|------------------|------------------|
|                              |        | 2023           | 2022           | 2023             | 2022             | 2023             | 2022             |
|                              |        |                |                | R u              | p e e s          |                  |                  |
| Yarn                         | 35.2   | 27,132,889,833 | 22,084,879,989 | 7,243,274,712    | 9,355,647,145    | 34,376,164,545   | 31,440,527,134   |
| Fabric                       | 35.3   | 26,191,890,525 | 20,265,150,227 | 919,407,375      | 1,317,261,661    | 27,111,297,900   | 21,582,411,888   |
| Clothing items               |        | 1,088,755,714  | 901,992,613    | 29,848,132,003   | 20,248,491,826   | 30,936,887,717   | 21,150,484,439   |
| Home textile pro             | oducts | 11,472,566,321 | 10,411,303,371 | 766,777,409      | 741,404,551      | 12,239,343,730   | 11,152,707,922   |
| Raw materials                |        | -              | -              | 382,822,955      | 223,053,192      | 382,822,955      | 223,053,192      |
| Accessories                  |        |                |                | 1,109,750,284    | 729,393,920      | 1,109,750,284    | 729,393,920      |
| Waste                        |        | 438,360,140    | 248,471,309    | 903,858,434      | 707,506,410      | 1,342,218,574    | 955,977,719      |
| Processing inco              | ome    | -              | -              | 542,080,508      | 365,893,229      | 542,080,508      | 365,893,229      |
| Power Generati               | on     | -              | -              | 18,647,775,374   | 18,075,631,936   | 18,647,775,374   | 18,075,631,936   |
|                              |        | 66,324,462,533 | 53,911,797,509 | 60,363,879,054   | 51,764,283,870   | 126,688,341,587  | 105,676,081,379  |
| Add: Export rebate           |        | 97,895,233     | 101,823,707    | -                | -                | 97,895,233       | 101,823,707      |
| Less: sales tax              |        | -              | -              | (11,250,560,141) | (10,769,675,302) | (11,250,560,141) | (10,769,675,302) |
| Less: Discounts to customers |        | -              | -              | (6,038,695,640)  | (4,361,794,352)  | (6,038,695,640)  | (4,361,794,352)  |
|                              |        | 66,422,357,766 | 54,013,621,216 | 43,074,623,273   | 36,632,814,216   | 109,496,981,039  | 90,646,435,432   |

35.1 Revenue is recognised at point in time as per the terms and conditions of underlying contracts with customers.

|                            | 2023           | 2022           |
|----------------------------|----------------|----------------|
| 35.2 Export sales - Yarn   | R u p          | e e s          |
| Direct export              | 6,374,426,623  |                |
| In-direct export           | 20,758,463,210 | 15,690,111,960 |
|                            | 27,132,889,833 | 22,084,879,989 |
| 35.3 Export sales - Fabric |                |                |
| Direct export              | 18,840,125,215 | 14,519,756,307 |
| In-direct export           | 7,351,765,310  | 5,745,393,920  |

20,265,150,227

26,191,890,525

- 35.4 Exchange gain due to currency rate fluctuations relating to export sales amounting to Rs.83.908 million (2022: Exchange loss of Rs.282.896 million) has been net-off in export sales.
- 35.5 Contract liabilities represents advances received from customers against delivery of goods in future. The contract liabilities outstanding at June 30, 2022 amounting to Rs. 1,563.553 million have been recognized as revenue during the year.

|       |                                          | Note  | 2023<br>Rupees  | 2022<br>Rupees  |
|-------|------------------------------------------|-------|-----------------|-----------------|
| 36.   | COST OF SALES                            |       |                 |                 |
|       | Finished goods at beginning of the year  |       | 4,889,731,628   | 3,245,851,202   |
| ••••• | Cost of goods manufactured               | 36.1  | 65,748,950,262  | 52,861,554,714  |
| ••••• | Cost of raw materials sold               | 36.5  | 318,586,743     | 159,302,283     |
| ••••• | Cost of sales - purchased for resale     |       | 14,479,319,433  | 11,704,158,570  |
| ••••• |                                          |       | 80,546,856,438  | 64,725,015,567  |
| ••••• |                                          |       | 85,436,588,066  | 67,970,866,769  |
| ••••• | Finished goods at end of the year        |       | (5,293,424,103) | (4,889,731,628) |
|       |                                          |       | 80,143,163,963  | 63,081,135,141  |
| 36.1  | Cost of goods manufactured               |       |                 |                 |
|       | Work-in-process at beginning of the year |       | 3,328,083,871   | 2,198,860,677   |
| ••••• | Raw materials consumed                   | 36.2  | 35,952,542,239  | 30,058,589,108  |
|       | Salaries, wages and benefits             | 36.3  | 7,340,559,155   | 6,306,769,764   |
|       | Packing material consumed                |       | 964,772,883     | 931,606,377     |
|       | Stores and spares consumed               |       | 2,109,392,390   | 2,135,044,132   |
| ••••• | Depreciation-right-of-use asset          | 6.2.3 | 89,253,866      | 6,222,822       |
|       | Depreciation-owned assets                | 6.1.3 | 5,246,194,317   | 4,344,421,645   |
|       | Fuel, power and water                    |       | 6,022,267,647   | 3,989,882,120   |
|       | Repair and maintenance                   |       | 2,384,528,375   | 1,608,323,195   |
|       | Insurance expenses                       |       | 231,049,524     | 149,197,905     |
|       | Vehicle running expenses                 |       | 134,308,328     | 85,921,937      |
|       | Site management expenses                 |       | 127,067,407     | 93,352,994      |
|       | Travelling and conveyance                |       | 267,332,198     | 178,595,028     |
|       | Printing and stationery                  |       | 9,435,296       | 1,165,487,248   |
|       | Legal and professional charges           |       | 67,546,543      | 7,924,573       |
|       | Fees and subscription                    |       | 51,337,882      | 60,296,670      |
|       | Communication expenses                   |       | 30,813,174      | 21,948,658      |
|       | Other manufacturing expenses             | 36.4  | 4,837,646,476   | 2,703,694,953   |
|       | Rent, rates and taxes                    |       | 33,781,876      | 65,552,225      |
|       | Security                                 |       | 52,488,026      | 45,797,895      |
|       | Miscellaneous expenses                   |       | 53,006,529      | 32,148,659      |
|       |                                          |       | 69,333,408,002  | 56,189,638,585  |
|       | Work-in-process at end of the year       |       | (3,584,457,740) | (3,328,083,871) |
|       |                                          |       | 65,748,950,262  | 52,861,554,714  |

|      |                                 | 2023<br>Rupees   | 2022<br>Rupees   |
|------|---------------------------------|------------------|------------------|
| 36.2 | Raw materials consumed          |                  |                  |
|      | Stocks at beginning of the year | 16,533,577,569   | 9,657,609,904    |
|      | Purchases                       | 34,715,859,641   | 36,934,556,773   |
|      |                                 | 51,249,437,210   | 46,592,166,677   |
|      | Stocks at end of the year       | (15,296,894,971) | (16,533,577,569) |
|      |                                 | 35,952,542,239   | 30,058,589,108   |

**36.3** Salaries, wages and benefits include Rs.216.636 million (2022: Rs.156.941 million) in respect of staff retirement benefit - gratuity and Rs.96.348 million (2022: Rs.59.528 million) contribution in respect of staff provident fund.

|        |                                                           | 2023<br>Rupees | 2022<br>Rupees |
|--------|-----------------------------------------------------------|----------------|----------------|
| 36.4   | Other manufacturing expenses                              |                |                |
|        | Cotton dyeing, bleaching and bale pressing charges        | 117,219,476    | 79,302,042     |
| •••••  | Yarn dyeing and bleaching charges                         | 10,186,761     | 14,938,212     |
|        | Fabric dyeing, bleaching, knitting and processing charges | 3,157,189,737  | 1,102,696,961  |
| •••••• | Weaving and yarn doubling charges                         | 44,777,376     | 342,051,855    |
| •••••  | Stitching, spinning, embroidery and other charges         | 38,230,181     | 90,127,300     |
| •••••• | Embroidery charges                                        | 1,470,042,945  | 1,074,578,583  |
|        |                                                           | 4,837,646,476  | 2,703,694,953  |

36.5 It includes salaries, wages and benefits amounting to Rs.1.178 million (2022: Rs.1.362 million), insurance amounting to Rs.2.356 million (2022: Rs.2.723 million) and finance cost amounting to Rs.17.498 million (2022: Rs.19.017million).

|        |                                          |       | 2023          | 2022          |
|--------|------------------------------------------|-------|---------------|---------------|
|        |                                          | Note  | Rupees        | Rupees        |
| 37.    | DISTRIBUTION COST                        |       |               |               |
|        | Export development surcharge             |       | 91,219,166    | 76,440,810    |
|        | Insurance                                |       | 26,073,207    | 12,177,467    |
|        | Commission                               |       | 571,151,933   | 565,371,729   |
|        | Freight and forwarding                   |       | 1,305,988,592 | 1,527,988,743 |
|        | Salaries and benefits                    | 37.1  | 1,115,853,423 | 790,916,678   |
| •••••  | Rent and utilities                       |       | 178,245,125   | 93,963,021    |
|        | Communication                            |       | 43,635,586    | 33,985,555    |
|        | Travelling, conveyance and entertainment |       | 213,823,075   | 127,560,970   |
| •••••  | Fuel, power and water                    |       | 276,986,742   | 163,349,902   |
| •••••  | Repair and maintenance                   |       | 93,607,147    | 265,583,649   |
|        | Fees and subscription                    |       | 22,884,783    | 16,513,017    |
| •••••  | Legal and professional charges           |       | 21,910,493    | -             |
| •••••  | Samples and advertising                  |       | 702,697,864   | 518,093,455   |
| •••••• | Packing material                         |       | 87,636,475    | 74,590,755    |
| •••••• | Exhibition expenses                      |       | 24,106,640    | 11,412,942    |
|        | Retail outlet expenses                   |       | 275,966,425   | 70,618,568    |
| •••••  | Printing and stationery                  |       | 83,581,139    | 31,000,813    |
|        | Depreciation-right-of-use asset          | 6.2.3 | 478,359,157   | 145,123,350   |
|        | Depreciation-owned assets                | 6.1.3 | 148,544,034   | 476,692,562   |
|        | Others                                   |       | -             | 1,637,466     |
|        |                                          |       | 5,762,271,006 | 5,003,021,452 |

37.1 Salaries and benefits include Rs.33.537 million (2022: Rs.26.675 million) in respect of contribution to staff provident fund.

|       |                                          | Note  | 2023<br>Rupees | 2022<br>Rupees |
|-------|------------------------------------------|-------|----------------|----------------|
| 38.   | ADMINISTRATIVE EXPENSES                  |       |                |                |
|       | Directors' remuneration                  |       | 98,400,000     | 94,200,000     |
|       | Directors' meeting fee                   |       | 3,400,000      | 2,650,000      |
|       | Salaries and benefits                    | 38.1  | 688,908,754    | 556,867,824    |
|       | Rent, rates and utilities                |       | 68,623,063     | 57,040,360     |
| ••••• | Communication                            |       | 15,828,223     | 17,653,292     |
| ••••• | Printing and stationery                  |       | 8,984,903      | 10,239,759     |
|       | Travelling, conveyance and entertainment |       | 98,979,148     | 77,059,782     |
|       | Motor vehicle expenses                   |       | 63,657,109     | 39,358,120     |
|       | Repair and maintenance                   |       | 75,244,547     | 81,387,321     |
| ••••• | Insurance expense                        |       | 15,072,497     | 5,413,876      |
| ••••• | Legal and professional charges           |       | 145,166,322    | 157,418,378    |
| ••••• | Fees and subscription                    |       | 49,025,560     | 40,006,909     |
|       | Computer expenses                        |       | 60,594,787     | 32,637,688     |
|       | Advertisement                            |       | 899,210        | 158,930        |
| ••••• | Depreciation-right-of-use asset          | 6.2.3 | 30,694,108     | 18,710,332     |
| ••••• | Depreciation-owned assets                | 6.1.3 | 115,120,674    | 89,052,653     |
| ••••• | Monitoring charges                       |       | 4,618,576      | 2,402,762      |
| ••••• | Others                                   |       | 25,880,864     | 26,493,231     |
|       |                                          |       | 1,569,098,345  | 1,308,751,217  |

38.1 Salaries and other benefits include Rs.21.760 million (2022: Rs.18.273 million) in respect of contribution to staff provident fund.

|       |                                              | Note | 2023<br>Rupees | 2022<br>Rupees |
|-------|----------------------------------------------|------|----------------|----------------|
| 39.   | OTHER OPERATING EXPENSES                     |      |                |                |
|       | Workers' profit participation fund           | 29.2 | 151,720,535    | 282,343,884    |
|       | Workers' welfare fund                        |      | 110,536,160    | 172,605,220    |
|       | Auditors' remuneration                       | 39.1 | 19,974,793     | 12,704,363     |
|       | Donations                                    |      | 45,646,512     | 91,092,774     |
| ••••• | Amortization of intangible assets            | 8.2  | 14,721,823     | 4,667,711      |
|       | Provision for stores, spares and loose tools | 14.1 | 5,318,848      | -              |
| ••••• | Provision for doubtful sales tax refunds     | 21.2 | 77,759,128     | 136,005,445    |
| ••••• | Balance written off during the year          |      | 107,654,879    | 12,813,107     |
| ••••• | Loss on sale of fixed assets                 |      | 322,054,726    | 6,286,283      |
| ••••• | Loss on written off of intangible assets     |      | -              | 938,644        |
| ••••• | Loss on settlement of forward currency       |      |                |                |
|       | contracts - designated as FV hedge           |      | -              | 18,768,360     |
|       | Allowance for expected credit loss           |      | 1,980,686      | 5,250,230      |
| ••••• | Impairment of fixed assets                   |      | 77,145,998     | -              |
|       | Others                                       |      | -              | 10,156,924     |
| ••••• |                                              |      | 934,514,088    | 753,632,945    |

|              |                                                      | 2023<br>Rupees | 2022<br>Rupees |
|--------------|------------------------------------------------------|----------------|----------------|
| ).1 <i>A</i> | Auditors' remuneration                               |                |                |
|              | - Annual Audit fee                                   | 8,398,400      | 8,269,363      |
|              | - Half yearly review fee                             | 444,150        | 444,150        |
|              | - Special audit fee                                  | 406,000        | 1,800,000      |
|              | - Code of corporate governance review fee            | 85,850         | 85,850         |
|              | - Group reporting                                    | 181,500        |                |
|              | - Other certification / services                     | 1,048,300      | 1.792.500      |
|              | - Taxation services                                  | 8,801,050      | 1,702,000      |
|              | - Out of pocket expenses                             | 609,543        | 312,500        |
|              |                                                      |                |                |
|              |                                                      | 19,974,793     | 12,704,363     |
| 5            | Shinewing Hameed Chaudhri & Co Chartered Accountants |                |                |
|              | - Annual Audit fee                                   | 2,088,900      | 50,000         |
|              | - Half yearly review fee                             | 444,150        |                |
|              | - Code of corporate governance review fee            | 85,850         |                |
|              | - Other certification / services                     | 568,300        |                |
|              |                                                      | 3,187,200      | 50,000         |
| ļ            | A.F Ferguson & Company                               | 0,101,200      | 00,000         |
|              | - Audit fee                                          | 4,349,300      | 2,386,963      |
|              | - Group reporting                                    | 181,500        |                |
|              | - Other assurance services                           | 480,000        |                |
|              | - Taxation services                                  | 8,801,050      |                |
|              | - Out of pocket expenses                             | 413,523        |                |
|              |                                                      | 14,225,373     | 2,386,963      |
| E            | EY Ford Rhodes                                       |                |                |
|              | - Audit fee                                          | -              | 4,198,900      |
|              | - Half yearly review fee                             | -              | 444,150        |
|              | - Special Audit fee                                  | 406,000        | 1,800,000      |
|              | - Code of corporate governance review                | -              | 85,850         |
|              | - Other certification                                | -              | 375,000        |
|              | - Out of pocket expenses                             | -              | 145,000        |
|              |                                                      | 406,000        | 7,048,900      |
| ١            | Yousuf Adil - Chartered Accountants                  |                |                |
|              | - Annual Audit fee                                   | 1,960,200      | 1,633,500      |
|              | - Other certification / services                     | -              | 1,417,500      |
|              | - Out of pocket expenses                             | 196,020        | 167,500        |
|              |                                                      | 2,156,220      | 3,218,500      |

#### 39.2 Donations exceeding 10% of the total donations of the Group

Donations to following organisation are greater than 10% of total donations i.e. Rs.4,564,651 (2022: Rs.9,109,277) of the Group.

|                     |        | 2023      | 2022       |
|---------------------|--------|-----------|------------|
|                     | Note   | Rupees    | Rupees     |
| Abdullah Foundation | 39.2.1 | 5,000,000 | 65,000,000 |

| 39.2.1 | The Directors of the | Group who have | interest in Abdullah    | Foundation (don   | ee) are following: |
|--------|----------------------|----------------|-------------------------|-------------------|--------------------|
| 00.2.1 |                      |                | intoi oot in 7 toadilan | 1 ounduition (don | ooj alo ioliowing. |

|                                           | Interest in donee                                                                                                                                                                                                                                                                                                                                                                                                                                                                                                                                                                                                                                                       |                                                                                                                                                                                                                                                                                                                                                                                                                                                                                                                                                                                                                                                                        | Name and add                                                                                                                                                                                                                                                                                                                                                                                                                                                                                                                                                                                                                                                                                                                                                                                                                                                                                                                                                                       | ress of donee                                                                                                                                                                                                                                                                                                                                                                                                                                                                                                                                                                                                                                                                                                                                                                                                                                                                                                                                                                                                                                                                                                                                                                                                                                                                     |  |  |
|-------------------------------------------|-------------------------------------------------------------------------------------------------------------------------------------------------------------------------------------------------------------------------------------------------------------------------------------------------------------------------------------------------------------------------------------------------------------------------------------------------------------------------------------------------------------------------------------------------------------------------------------------------------------------------------------------------------------------------|------------------------------------------------------------------------------------------------------------------------------------------------------------------------------------------------------------------------------------------------------------------------------------------------------------------------------------------------------------------------------------------------------------------------------------------------------------------------------------------------------------------------------------------------------------------------------------------------------------------------------------------------------------------------|------------------------------------------------------------------------------------------------------------------------------------------------------------------------------------------------------------------------------------------------------------------------------------------------------------------------------------------------------------------------------------------------------------------------------------------------------------------------------------------------------------------------------------------------------------------------------------------------------------------------------------------------------------------------------------------------------------------------------------------------------------------------------------------------------------------------------------------------------------------------------------------------------------------------------------------------------------------------------------|-----------------------------------------------------------------------------------------------------------------------------------------------------------------------------------------------------------------------------------------------------------------------------------------------------------------------------------------------------------------------------------------------------------------------------------------------------------------------------------------------------------------------------------------------------------------------------------------------------------------------------------------------------------------------------------------------------------------------------------------------------------------------------------------------------------------------------------------------------------------------------------------------------------------------------------------------------------------------------------------------------------------------------------------------------------------------------------------------------------------------------------------------------------------------------------------------------------------------------------------------------------------------------------|--|--|
|                                           | Director                                                                                                                                                                                                                                                                                                                                                                                                                                                                                                                                                                                                                                                                |                                                                                                                                                                                                                                                                                                                                                                                                                                                                                                                                                                                                                                                                        |                                                                                                                                                                                                                                                                                                                                                                                                                                                                                                                                                                                                                                                                                                                                                                                                                                                                                                                                                                                    |                                                                                                                                                                                                                                                                                                                                                                                                                                                                                                                                                                                                                                                                                                                                                                                                                                                                                                                                                                                                                                                                                                                                                                                                                                                                                   |  |  |
|                                           | Mr. Mohammad Abdullah Director                                                                                                                                                                                                                                                                                                                                                                                                                                                                                                                                                                                                                                          |                                                                                                                                                                                                                                                                                                                                                                                                                                                                                                                                                                                                                                                                        |                                                                                                                                                                                                                                                                                                                                                                                                                                                                                                                                                                                                                                                                                                                                                                                                                                                                                                                                                                                    |                                                                                                                                                                                                                                                                                                                                                                                                                                                                                                                                                                                                                                                                                                                                                                                                                                                                                                                                                                                                                                                                                                                                                                                                                                                                                   |  |  |
| Shahid Abdullah                           | Director                                                                                                                                                                                                                                                                                                                                                                                                                                                                                                                                                                                                                                                                |                                                                                                                                                                                                                                                                                                                                                                                                                                                                                                                                                                                                                                                                        | Abdullah Foundat                                                                                                                                                                                                                                                                                                                                                                                                                                                                                                                                                                                                                                                                                                                                                                                                                                                                                                                                                                   | ation, 312, Cotton                                                                                                                                                                                                                                                                                                                                                                                                                                                                                                                                                                                                                                                                                                                                                                                                                                                                                                                                                                                                                                                                                                                                                                                                                                                                |  |  |
| Nadeem Abdullah                           | Director                                                                                                                                                                                                                                                                                                                                                                                                                                                                                                                                                                                                                                                                |                                                                                                                                                                                                                                                                                                                                                                                                                                                                                                                                                                                                                                                                        | Exchange Building,I.I<br>Kara                                                                                                                                                                                                                                                                                                                                                                                                                                                                                                                                                                                                                                                                                                                                                                                                                                                                                                                                                      |                                                                                                                                                                                                                                                                                                                                                                                                                                                                                                                                                                                                                                                                                                                                                                                                                                                                                                                                                                                                                                                                                                                                                                                                                                                                                   |  |  |
|                                           |                                                                                                                                                                                                                                                                                                                                                                                                                                                                                                                                                                                                                                                                         |                                                                                                                                                                                                                                                                                                                                                                                                                                                                                                                                                                                                                                                                        |                                                                                                                                                                                                                                                                                                                                                                                                                                                                                                                                                                                                                                                                                                                                                                                                                                                                                                                                                                                    |                                                                                                                                                                                                                                                                                                                                                                                                                                                                                                                                                                                                                                                                                                                                                                                                                                                                                                                                                                                                                                                                                                                                                                                                                                                                                   |  |  |
| Amer Abdullah                             | Director                                                                                                                                                                                                                                                                                                                                                                                                                                                                                                                                                                                                                                                                |                                                                                                                                                                                                                                                                                                                                                                                                                                                                                                                                                                                                                                                                        |                                                                                                                                                                                                                                                                                                                                                                                                                                                                                                                                                                                                                                                                                                                                                                                                                                                                                                                                                                                    |                                                                                                                                                                                                                                                                                                                                                                                                                                                                                                                                                                                                                                                                                                                                                                                                                                                                                                                                                                                                                                                                                                                                                                                                                                                                                   |  |  |
| Yousuf Abdullah                           | Director                                                                                                                                                                                                                                                                                                                                                                                                                                                                                                                                                                                                                                                                |                                                                                                                                                                                                                                                                                                                                                                                                                                                                                                                                                                                                                                                                        |                                                                                                                                                                                                                                                                                                                                                                                                                                                                                                                                                                                                                                                                                                                                                                                                                                                                                                                                                                                    |                                                                                                                                                                                                                                                                                                                                                                                                                                                                                                                                                                                                                                                                                                                                                                                                                                                                                                                                                                                                                                                                                                                                                                                                                                                                                   |  |  |
|                                           |                                                                                                                                                                                                                                                                                                                                                                                                                                                                                                                                                                                                                                                                         |                                                                                                                                                                                                                                                                                                                                                                                                                                                                                                                                                                                                                                                                        | 2023                                                                                                                                                                                                                                                                                                                                                                                                                                                                                                                                                                                                                                                                                                                                                                                                                                                                                                                                                                               | 2022                                                                                                                                                                                                                                                                                                                                                                                                                                                                                                                                                                                                                                                                                                                                                                                                                                                                                                                                                                                                                                                                                                                                                                                                                                                                              |  |  |
|                                           |                                                                                                                                                                                                                                                                                                                                                                                                                                                                                                                                                                                                                                                                         | Note                                                                                                                                                                                                                                                                                                                                                                                                                                                                                                                                                                                                                                                                   | Rupees                                                                                                                                                                                                                                                                                                                                                                                                                                                                                                                                                                                                                                                                                                                                                                                                                                                                                                                                                                             | Rupees                                                                                                                                                                                                                                                                                                                                                                                                                                                                                                                                                                                                                                                                                                                                                                                                                                                                                                                                                                                                                                                                                                                                                                                                                                                                            |  |  |
| HER INCOME                                |                                                                                                                                                                                                                                                                                                                                                                                                                                                                                                                                                                                                                                                                         |                                                                                                                                                                                                                                                                                                                                                                                                                                                                                                                                                                                                                                                                        |                                                                                                                                                                                                                                                                                                                                                                                                                                                                                                                                                                                                                                                                                                                                                                                                                                                                                                                                                                                    |                                                                                                                                                                                                                                                                                                                                                                                                                                                                                                                                                                                                                                                                                                                                                                                                                                                                                                                                                                                                                                                                                                                                                                                                                                                                                   |  |  |
| ome from financial assets                 |                                                                                                                                                                                                                                                                                                                                                                                                                                                                                                                                                                                                                                                                         |                                                                                                                                                                                                                                                                                                                                                                                                                                                                                                                                                                                                                                                                        |                                                                                                                                                                                                                                                                                                                                                                                                                                                                                                                                                                                                                                                                                                                                                                                                                                                                                                                                                                                    |                                                                                                                                                                                                                                                                                                                                                                                                                                                                                                                                                                                                                                                                                                                                                                                                                                                                                                                                                                                                                                                                                                                                                                                                                                                                                   |  |  |
| idend income                              |                                                                                                                                                                                                                                                                                                                                                                                                                                                                                                                                                                                                                                                                         |                                                                                                                                                                                                                                                                                                                                                                                                                                                                                                                                                                                                                                                                        | 598,039,413                                                                                                                                                                                                                                                                                                                                                                                                                                                                                                                                                                                                                                                                                                                                                                                                                                                                                                                                                                        | 642,363,858                                                                                                                                                                                                                                                                                                                                                                                                                                                                                                                                                                                                                                                                                                                                                                                                                                                                                                                                                                                                                                                                                                                                                                                                                                                                       |  |  |
|                                           | ints                                                                                                                                                                                                                                                                                                                                                                                                                                                                                                                                                                                                                                                                    |                                                                                                                                                                                                                                                                                                                                                                                                                                                                                                                                                                                                                                                                        |                                                                                                                                                                                                                                                                                                                                                                                                                                                                                                                                                                                                                                                                                                                                                                                                                                                                                                                                                                                    |                                                                                                                                                                                                                                                                                                                                                                                                                                                                                                                                                                                                                                                                                                                                                                                                                                                                                                                                                                                                                                                                                                                                                                                                                                                                                   |  |  |
| ind term deposit certificates             |                                                                                                                                                                                                                                                                                                                                                                                                                                                                                                                                                                                                                                                                         |                                                                                                                                                                                                                                                                                                                                                                                                                                                                                                                                                                                                                                                                        | 495,773,486                                                                                                                                                                                                                                                                                                                                                                                                                                                                                                                                                                                                                                                                                                                                                                                                                                                                                                                                                                        | 167,399,83                                                                                                                                                                                                                                                                                                                                                                                                                                                                                                                                                                                                                                                                                                                                                                                                                                                                                                                                                                                                                                                                                                                                                                                                                                                                        |  |  |
| ome from assets other than                | financial assets                                                                                                                                                                                                                                                                                                                                                                                                                                                                                                                                                                                                                                                        |                                                                                                                                                                                                                                                                                                                                                                                                                                                                                                                                                                                                                                                                        | 1,093,812,899                                                                                                                                                                                                                                                                                                                                                                                                                                                                                                                                                                                                                                                                                                                                                                                                                                                                                                                                                                      | 809,763,69                                                                                                                                                                                                                                                                                                                                                                                                                                                                                                                                                                                                                                                                                                                                                                                                                                                                                                                                                                                                                                                                                                                                                                                                                                                                        |  |  |
|                                           |                                                                                                                                                                                                                                                                                                                                                                                                                                                                                                                                                                                                                                                                         |                                                                                                                                                                                                                                                                                                                                                                                                                                                                                                                                                                                                                                                                        | _                                                                                                                                                                                                                                                                                                                                                                                                                                                                                                                                                                                                                                                                                                                                                                                                                                                                                                                                                                                  | 56,785,45                                                                                                                                                                                                                                                                                                                                                                                                                                                                                                                                                                                                                                                                                                                                                                                                                                                                                                                                                                                                                                                                                                                                                                                                                                                                         |  |  |
|                                           |                                                                                                                                                                                                                                                                                                                                                                                                                                                                                                                                                                                                                                                                         |                                                                                                                                                                                                                                                                                                                                                                                                                                                                                                                                                                                                                                                                        | _                                                                                                                                                                                                                                                                                                                                                                                                                                                                                                                                                                                                                                                                                                                                                                                                                                                                                                                                                                                  | 29,002,88                                                                                                                                                                                                                                                                                                                                                                                                                                                                                                                                                                                                                                                                                                                                                                                                                                                                                                                                                                                                                                                                                                                                                                                                                                                                         |  |  |
| Rental income                             |                                                                                                                                                                                                                                                                                                                                                                                                                                                                                                                                                                                                                                                                         |                                                                                                                                                                                                                                                                                                                                                                                                                                                                                                                                                                                                                                                                        | 11,206,003                                                                                                                                                                                                                                                                                                                                                                                                                                                                                                                                                                                                                                                                                                                                                                                                                                                                                                                                                                         | 6,041,66                                                                                                                                                                                                                                                                                                                                                                                                                                                                                                                                                                                                                                                                                                                                                                                                                                                                                                                                                                                                                                                                                                                                                                                                                                                                          |  |  |
|                                           |                                                                                                                                                                                                                                                                                                                                                                                                                                                                                                                                                                                                                                                                         |                                                                                                                                                                                                                                                                                                                                                                                                                                                                                                                                                                                                                                                                        | •••••••••••••••••••••••••••••••••••••••                                                                                                                                                                                                                                                                                                                                                                                                                                                                                                                                                                                                                                                                                                                                                                                                                                                                                                                                            | 17,635,06                                                                                                                                                                                                                                                                                                                                                                                                                                                                                                                                                                                                                                                                                                                                                                                                                                                                                                                                                                                                                                                                                                                                                                                                                                                                         |  |  |
|                                           |                                                                                                                                                                                                                                                                                                                                                                                                                                                                                                                                                                                                                                                                         |                                                                                                                                                                                                                                                                                                                                                                                                                                                                                                                                                                                                                                                                        | •••                                                                                                                                                                                                                                                                                                                                                                                                                                                                                                                                                                                                                                                                                                                                                                                                                                                                                                                                                                                | 42,113,61                                                                                                                                                                                                                                                                                                                                                                                                                                                                                                                                                                                                                                                                                                                                                                                                                                                                                                                                                                                                                                                                                                                                                                                                                                                                         |  |  |
| Gain on modification of lease liabilities |                                                                                                                                                                                                                                                                                                                                                                                                                                                                                                                                                                                                                                                                         |                                                                                                                                                                                                                                                                                                                                                                                                                                                                                                                                                                                                                                                                        | -                                                                                                                                                                                                                                                                                                                                                                                                                                                                                                                                                                                                                                                                                                                                                                                                                                                                                                                                                                                  | 3,200,71                                                                                                                                                                                                                                                                                                                                                                                                                                                                                                                                                                                                                                                                                                                                                                                                                                                                                                                                                                                                                                                                                                                                                                                                                                                                          |  |  |
| dit balance written back                  |                                                                                                                                                                                                                                                                                                                                                                                                                                                                                                                                                                                                                                                                         |                                                                                                                                                                                                                                                                                                                                                                                                                                                                                                                                                                                                                                                                        | 92,014                                                                                                                                                                                                                                                                                                                                                                                                                                                                                                                                                                                                                                                                                                                                                                                                                                                                                                                                                                             | 1,916,94                                                                                                                                                                                                                                                                                                                                                                                                                                                                                                                                                                                                                                                                                                                                                                                                                                                                                                                                                                                                                                                                                                                                                                                                                                                                          |  |  |
| gain on disposal of associat              | e                                                                                                                                                                                                                                                                                                                                                                                                                                                                                                                                                                                                                                                                       |                                                                                                                                                                                                                                                                                                                                                                                                                                                                                                                                                                                                                                                                        | 7,846,832                                                                                                                                                                                                                                                                                                                                                                                                                                                                                                                                                                                                                                                                                                                                                                                                                                                                                                                                                                          |                                                                                                                                                                                                                                                                                                                                                                                                                                                                                                                                                                                                                                                                                                                                                                                                                                                                                                                                                                                                                                                                                                                                                                                                                                                                                   |  |  |
| Scrap sales                               |                                                                                                                                                                                                                                                                                                                                                                                                                                                                                                                                                                                                                                                                         |                                                                                                                                                                                                                                                                                                                                                                                                                                                                                                                                                                                                                                                                        | 138,159,479                                                                                                                                                                                                                                                                                                                                                                                                                                                                                                                                                                                                                                                                                                                                                                                                                                                                                                                                                                        | 114,684,29                                                                                                                                                                                                                                                                                                                                                                                                                                                                                                                                                                                                                                                                                                                                                                                                                                                                                                                                                                                                                                                                                                                                                                                                                                                                        |  |  |
| Waiver on lease payments                  |                                                                                                                                                                                                                                                                                                                                                                                                                                                                                                                                                                                                                                                                         |                                                                                                                                                                                                                                                                                                                                                                                                                                                                                                                                                                                                                                                                        | -                                                                                                                                                                                                                                                                                                                                                                                                                                                                                                                                                                                                                                                                                                                                                                                                                                                                                                                                                                                  | 9,219,69                                                                                                                                                                                                                                                                                                                                                                                                                                                                                                                                                                                                                                                                                                                                                                                                                                                                                                                                                                                                                                                                                                                                                                                                                                                                          |  |  |
|                                           |                                                                                                                                                                                                                                                                                                                                                                                                                                                                                                                                                                                                                                                                         |                                                                                                                                                                                                                                                                                                                                                                                                                                                                                                                                                                                                                                                                        | 206,492,959                                                                                                                                                                                                                                                                                                                                                                                                                                                                                                                                                                                                                                                                                                                                                                                                                                                                                                                                                                        | 280,600,329                                                                                                                                                                                                                                                                                                                                                                                                                                                                                                                                                                                                                                                                                                                                                                                                                                                                                                                                                                                                                                                                                                                                                                                                                                                                       |  |  |
|                                           |                                                                                                                                                                                                                                                                                                                                                                                                                                                                                                                                                                                                                                                                         |                                                                                                                                                                                                                                                                                                                                                                                                                                                                                                                                                                                                                                                                        | 1,300,305,858                                                                                                                                                                                                                                                                                                                                                                                                                                                                                                                                                                                                                                                                                                                                                                                                                                                                                                                                                                      | 1,090,364,022                                                                                                                                                                                                                                                                                                                                                                                                                                                                                                                                                                                                                                                                                                                                                                                                                                                                                                                                                                                                                                                                                                                                                                                                                                                                     |  |  |
| IANCE COST                                |                                                                                                                                                                                                                                                                                                                                                                                                                                                                                                                                                                                                                                                                         |                                                                                                                                                                                                                                                                                                                                                                                                                                                                                                                                                                                                                                                                        |                                                                                                                                                                                                                                                                                                                                                                                                                                                                                                                                                                                                                                                                                                                                                                                                                                                                                                                                                                                    |                                                                                                                                                                                                                                                                                                                                                                                                                                                                                                                                                                                                                                                                                                                                                                                                                                                                                                                                                                                                                                                                                                                                                                                                                                                                                   |  |  |
| erest / mark-up on:                       |                                                                                                                                                                                                                                                                                                                                                                                                                                                                                                                                                                                                                                                                         |                                                                                                                                                                                                                                                                                                                                                                                                                                                                                                                                                                                                                                                                        |                                                                                                                                                                                                                                                                                                                                                                                                                                                                                                                                                                                                                                                                                                                                                                                                                                                                                                                                                                                    |                                                                                                                                                                                                                                                                                                                                                                                                                                                                                                                                                                                                                                                                                                                                                                                                                                                                                                                                                                                                                                                                                                                                                                                                                                                                                   |  |  |
| nort term finances                        |                                                                                                                                                                                                                                                                                                                                                                                                                                                                                                                                                                                                                                                                         |                                                                                                                                                                                                                                                                                                                                                                                                                                                                                                                                                                                                                                                                        | 3,226,376,169                                                                                                                                                                                                                                                                                                                                                                                                                                                                                                                                                                                                                                                                                                                                                                                                                                                                                                                                                                      | 1,596,652,74                                                                                                                                                                                                                                                                                                                                                                                                                                                                                                                                                                                                                                                                                                                                                                                                                                                                                                                                                                                                                                                                                                                                                                                                                                                                      |  |  |
| ng term loans                             |                                                                                                                                                                                                                                                                                                                                                                                                                                                                                                                                                                                                                                                                         |                                                                                                                                                                                                                                                                                                                                                                                                                                                                                                                                                                                                                                                                        | 5,888,685,698                                                                                                                                                                                                                                                                                                                                                                                                                                                                                                                                                                                                                                                                                                                                                                                                                                                                                                                                                                      | 2,946,136,94                                                                                                                                                                                                                                                                                                                                                                                                                                                                                                                                                                                                                                                                                                                                                                                                                                                                                                                                                                                                                                                                                                                                                                                                                                                                      |  |  |
|                                           |                                                                                                                                                                                                                                                                                                                                                                                                                                                                                                                                                                                                                                                                         |                                                                                                                                                                                                                                                                                                                                                                                                                                                                                                                                                                                                                                                                        | •••••••••••••••••••••••••••••••••••••••                                                                                                                                                                                                                                                                                                                                                                                                                                                                                                                                                                                                                                                                                                                                                                                                                                                                                                                                            | 307,331,24                                                                                                                                                                                                                                                                                                                                                                                                                                                                                                                                                                                                                                                                                                                                                                                                                                                                                                                                                                                                                                                                                                                                                                                                                                                                        |  |  |
|                                           |                                                                                                                                                                                                                                                                                                                                                                                                                                                                                                                                                                                                                                                                         | 29.2                                                                                                                                                                                                                                                                                                                                                                                                                                                                                                                                                                                                                                                                   | •••••••••••••••••••••••••••••••••••••••                                                                                                                                                                                                                                                                                                                                                                                                                                                                                                                                                                                                                                                                                                                                                                                                                                                                                                                                            | 1,949,31                                                                                                                                                                                                                                                                                                                                                                                                                                                                                                                                                                                                                                                                                                                                                                                                                                                                                                                                                                                                                                                                                                                                                                                                                                                                          |  |  |
|                                           |                                                                                                                                                                                                                                                                                                                                                                                                                                                                                                                                                                                                                                                                         |                                                                                                                                                                                                                                                                                                                                                                                                                                                                                                                                                                                                                                                                        | •••••••••••••••••••••••••••••••••••••••                                                                                                                                                                                                                                                                                                                                                                                                                                                                                                                                                                                                                                                                                                                                                                                                                                                                                                                                            | 50,468,77                                                                                                                                                                                                                                                                                                                                                                                                                                                                                                                                                                                                                                                                                                                                                                                                                                                                                                                                                                                                                                                                                                                                                                                                                                                                         |  |  |
|                                           | COST                                                                                                                                                                                                                                                                                                                                                                                                                                                                                                                                                                                                                                                                    |                                                                                                                                                                                                                                                                                                                                                                                                                                                                                                                                                                                                                                                                        | •••••••••••••••••••••••••••••••••••••••                                                                                                                                                                                                                                                                                                                                                                                                                                                                                                                                                                                                                                                                                                                                                                                                                                                                                                                                            | 61,556,52                                                                                                                                                                                                                                                                                                                                                                                                                                                                                                                                                                                                                                                                                                                                                                                                                                                                                                                                                                                                                                                                                                                                                                                                                                                                         |  |  |
| · · · · · · · · ·                         | atlaava alaava                                                                                                                                                                                                                                                                                                                                                                                                                                                                                                                                                                                                                                                          |                                                                                                                                                                                                                                                                                                                                                                                                                                                                                                                                                                                                                                                                        | •••••••••••••••••••••••••••••••••••••••                                                                                                                                                                                                                                                                                                                                                                                                                                                                                                                                                                                                                                                                                                                                                                                                                                                                                                                                            | 48,877,01<br>243,593,37                                                                                                                                                                                                                                                                                                                                                                                                                                                                                                                                                                                                                                                                                                                                                                                                                                                                                                                                                                                                                                                                                                                                                                                                                                                           |  |  |
|                                           | HER INCOME<br>ome from financial assets<br>dend income<br>rest income on saving accound term deposit certificates<br>ome from assets other than<br>n on disposal of capital work<br>versal of provision for stores,<br>ital income<br>thange gain on translation of<br>n on termination of lease liab<br>n on modification of lease liab<br>dit balance written back<br>gain on disposal of associat<br>ap sales<br>ver on lease payments<br>ANCE COST<br>rest / mark-up on:<br>nort term finances<br>ing term loans<br>ase liabilities<br>orkers' Profit Participation Fu-<br>hange loss on foreign curren<br>ortization of loan transaction<br>der's fees and charges | Yousuf Abdullah Director  HER INCOME  Deme from financial assets  dend income  rest income on saving accounts nd term deposit certificates  Deme from assets other than financial assets  n on disposal of capital work - in process restal of provision for stores, spares and loose tools ntal income  hange gain on translation of foreign currency accounts n on termination of lease liabilities n on modification of lease liabilities ap sales ver on lease payments  ANCE COST  rest / mark-up on: bott term finances ng term loans ase liabilities orkers' Profit Participation Fund hange loss on foreign currency loans ortization of loan transaction cost | Yousuf Abdullah       Director         Note         HER INCOME         ome from financial assets         dend income         rest income on saving accounts         nd term deposit certificates         ome from assets other than financial assets         n on disposal of capital work - in process         rersal of provision for stores, spares and loose tools       14.1         tatal income         hange gain on translation of foreign currency accounts         n on modification of lease liabilities         n on disposal of associate         ap sales         ver on lease payments         ANCE COST         rest / mark-up on:         sort term finances         rg term loans         ase liabilities         orkers' Profit Participation Fund         Ange loss on foreign currency loans         orkers' Profit Participation Fund         Ange loss on foreign currency loans         ortization of loan transaction cost         ders fees and charges | Yousuf Abdullah       Director       2023<br>Rupees         HER INCOME       598,039,413         ome from financial assets       495,773,486         dend income       598,039,413         rest income on saving accounts<br>nd term deposit certificates       495,773,486         ome from assets other than financial assets       1,093,812,899         ome from assets other than financial assets       1         n on disposal of capital work - in process       -         tal income       11,206,003         hange gain on translation of foreign currency accounts       16,513,069         n on modification of lease liabilities       32,675,562         n on modification of lease liabilities       32,675,562         n on modification of lease liabilities       -         gain on disposal of associate       7,846,832         ap sales       138,159,479         ver on lease payments       -         ver on lease payments       -         paster transk-up on:<br>ont term finances       3,226,376,169         mage time loans       5,888,685,698         ase liabilities       32,639,115         orkers' Profit Participation Fund       29.2       7,532,010         hange loss on foreign currency loans       32,995,449         ortterm finances |  |  |

5,256,565,939

9,889,372,076

|        |                                         | Note | 2023<br>Rupees | 2022<br>Rupees |
|--------|-----------------------------------------|------|----------------|----------------|
| 42.    | TAXATION                                |      |                |                |
|        | Current                                 |      |                |                |
|        | - for the year                          | 42.1 | 2,184,215,566  | 1,776,628,612  |
| •••••• | - Adjustments in respect of prior years |      | (71,722,228)   | (24,582,414)   |
| •••••• | Deffered tax                            |      | (9,846,793)    | 8,375,302      |
|        |                                         |      | 2,102,646,545  | 1,760,421,500  |

<sup>42.1</sup> The Holding Company falls under the ambit of presumptive tax regime under section 169 of the Income Tax Ordinance, 2001 (the Ordinance) and current year's provision is made accordingly. Further current year's provision includes super tax and tax against income from other sources under the relevant provisions of the Income Tax Ordinance, 2001.

DTL's and SRL's (subsidiary Companies) represents provision for taxation under the relevant provisions of the Income Tax Ordinance, 2001 and for the subsidiary companies (TBCL and SWPCL), income taxes are exempt as explained in Note 5.17.

42.2 Numeric tax rate reconciliation is not presented as the Group's major income is chargeable to tax under presumptive tax regime.

|      | 5                                         | 2023<br>Rupees | 2022<br>Rupees |
|------|-------------------------------------------|----------------|----------------|
| 43.  | EARNINGS PER SHARE                        |                |                |
| 43.1 | Basic earnings per share                  |                |                |
|      | Net profit for the year                   | 7,450,195,757  | 11,561,996,054 |
|      |                                           | Numbe          | er of shares   |
|      | Weighted average ordinary shares in issue | 21,689,791     | 21,689,791     |
|      |                                           | R              | upees          |
|      | Earnings per share                        | 343.49         | 533.06         |

#### 43.2 Diluted earnings per share

A diluted earnings per share has not been presented as the Holding Company does not have any convertible instruments in issue as at June 30, 2023 and June 30, 2022 which would have any effect on the earnings per share if the option to convert is exercised.

|          |                                                                         | Note            | 2023<br>Rupees  | 2022<br>Rupees   |
|----------|-------------------------------------------------------------------------|-----------------|-----------------|------------------|
| 44.      | CASH GENERATED FROM OPERATIONS                                          |                 |                 |                  |
|          | Drafit before toyation and above of profit                              |                 |                 |                  |
| <u>.</u> | Profit before taxation and share of profit -<br>of associated companies |                 | 12,498,867,419  | 16,333,692,760   |
| •••••    | Adjustments for non-cash charges and other items                        | S:              |                 |                  |
|          | Depreciation on right-of-use asset                                      | 6.2             | 598,307,144     | 499,209,741      |
| •••••    | Depreciation on operating fixed assets                                  | 6.4             | 5,509,859,024   | 4,581,013,623    |
|          | Amortization                                                            | 8               | 14,721,823      | 4,667,711        |
|          | Interest income                                                         | 40              | (495,773,486)   | (167,399,835)    |
| ••••••   | Loss / (gain) on disposal of operating fixed assets                     | 40              | 322,054,726     | (50,499,170)     |
| •••••    | Loss on written off of intangible assets                                | 39              | -               | 938,644          |
| •••••    | Gain on termination of right of use asset                               | 40              | (32,675,562)    | (42,113,614)     |
| •••••    | Dividend income                                                         | 40              | (598,039,413)   | (642,363,858)    |
| •••••    | Staff retirement benefit - gratuity                                     | 28.3            | 216,636,051     | 158,219,480      |
| •••••    | Balance written off during the year                                     | 39              | 107,654,879     | 12,813,107       |
| •••••    | Provision for expected credit loss                                      | 16.6            | 1,980,686       | 5,250,230        |
| •••••    | Amortization of transaction cost                                        | 25.1.2 & 25.1.3 | 61,556,520      | 61,556,520       |
| •••••    | Net gain on disposal of associate                                       | 40              | -               | -                |
| ••••••   | Impairment of fixed assets                                              | 39              | 77,145,998      | -                |
| •••••    | Net foreign exchange difference                                         | 40              | (16,513,069)    | (1,096,011,996)  |
| •••••    | Provision / (reversal of provision) for                                 |                 |                 |                  |
| •••••    | stores, spares and loose tools                                          | 14.1            | 5,318,848       | (29,002,887)     |
| •••••    | Provision against doubtful sales tax refundable                         | 21.2            | 77,759,128      | 136,005,445      |
| •••••    | Unwinding of liability related to GIDC                                  | 25.2            | 30,923,531      | 47,999,322       |
| •••••    | Unwinding of Government grant                                           |                 | (96,996,782)    | (184,414,615)    |
| •••••    | Credit balance written-back                                             |                 | (92,014)        | (1,916,948)      |
| •••••    | Waiver on lease payments                                                |                 | -               | (9,219,698)      |
| •••••    | Unwinding of lease liability                                            |                 | 326,397,115     | 324,230,420      |
|          | Finance cost                                                            |                 | 9,567,491,692   | 4,821,901,981    |
|          | Rental income                                                           | 40              | (11,206,003)    | (6,041,660)      |
|          | Working capital changes                                                 | 44.1            | 933,153,685     | (16,541,378,431) |
|          | Working capital changes                                                 |                 | 29.098.531.940  | 8.217.136.272    |
| 44.1     | working capital changes                                                 |                 |                 |                  |
|          | (Increase) / decrease in current assets:                                | ſ               |                 |                  |
|          | Stores, spare and loose tools                                           |                 | (102,710,897)   | (27,358,705)     |
|          | Stock-in-trade                                                          |                 | (1,368,728,466) | (13,018,182,486) |
|          | Trade debts                                                             |                 | 688,570,931     | (7,697,439,416)  |
|          | Loans and advances                                                      |                 | (186,968,637)   | (100,707,361)    |
|          | Trade deposits and short term prepayments                               |                 | (22,688,937)    | 41,308,025       |
|          | Other receivables                                                       |                 | (294,640,667)   | (131,597,801)    |
| <u>.</u> |                                                                         |                 | (1,287,166,673) | (20,933,977,744) |
|          | Increase in current liabilities:                                        | Г               |                 |                  |
|          | Trade and other payables                                                |                 | 2,055,092,215   | 3,843,473,417    |
|          | Contract liabilities                                                    |                 | 165,228,143     | 549,125,896      |
|          |                                                                         |                 | 2,220,320,358   | 4,392,599,313    |
|          |                                                                         |                 | 933,153,685     | (16,541,378,431) |

|                                     | Chief E    | xecutive   | Exec          | utives        | Dire       | ctors      |
|-------------------------------------|------------|------------|---------------|---------------|------------|------------|
|                                     | 2023       | 2022       | 2023          | 2022          | 2023       | 2022       |
|                                     |            |            | Rup           | oees          |            |            |
| Remuneration                        | 36,000,000 | 36,000,000 | 1,195,503,841 |               | 38,400,000 | 34,200,000 |
| Bonus                               | -          | -          | 218,214,185   | 102,270,104   | -          | -          |
| Medical                             | -          | -          | 15,325,217    | 7,893,211     | -          | -          |
| Contribution to provident fund      | -          | -          | 60,459,863    | 41,225,403    | -          |            |
| Leave encashment and other benefits | -          | -          | 60,563,686    | 44,419,091    | -          | -          |
|                                     | 36,000,000 | 36,000,000 | 1,550,066,792 | 1,030,402,278 | 38,400,000 | 34,200,000 |
| Number of persons                   | 1          | 1          | 352           | 219           | 2          | 2          |

#### 45. REMUNERATION OF CHIEF EXECUTIVE, EXECUTIVES AND DIRECTORS

45.1 Certain executives are provided with Group maintained vehicles.

- 45.2 Meeting fee of Rs.3.400 million (2022: Rs.2.650 million) has been paid to the independent non-executive directors. No other remuneration has been paid to the non-executive directors of the Group.
- 45.3 The Chief Executive and Executive Directors were also provided with the telephones at residence.

#### 46. TRANSACTIONS WITH RELATED PARTIES

Related parties comprise of the Associated Companies, directors, major shareholders, key management personnel and entities over which the directors are able to exercise significant influence on financial and operating policy decisions and employees' retirement funds. The Group in the normal course of business carries out transactions with various related parties. Detail of related parties (with whom the Group has transacted) along with relationship and transactions with related parties, other than those which have been disclosed elsewhere in these financial statements, are as follows:

| Name of the related party           | Basis of relationship                 | Percentage of shareholding |  |
|-------------------------------------|---------------------------------------|----------------------------|--|
| Creadore A/S                        | Associated Group                      | 49.00%                     |  |
| Sapphire Power Generation Ltd.      | Associated Group                      | 26.43%                     |  |
| Sapphire Dairies (Private) Ltd.     | Common directorship                   | 12.95%                     |  |
| Reliance Cotton Spinning Mills Ltd. | Common directorship                   | 3.04%                      |  |
| Sapphire Electric Group Ltd.        | Common directorship                   | 1.42%                      |  |
| Sapphire Holding Ltd.               | Common directorship                   | 0.05%                      |  |
| Jomo Technologies (Private) Ltd.    | Common directorship                   | 8.83%                      |  |
| Sapphire Fibres Limited             | Common directorship                   | -                          |  |
| Yousuf Agencies (Pvt.) Ltd.         | Common directorship                   | -                          |  |
| Sapphire Finishing Mills Ltd.       | Common directorship                   | -                          |  |
| Amer Cotton Mills (Pvt.) Ltd.       | Common directorship                   | -                          |  |
| Diamond Fabrics Limited             | Common directorship                   | -                          |  |
| Bank Alfalah Limited                | Investor in a subsidiary of the Group | -                          |  |
| Abdullah Foundation                 | Common directorship                   | -                          |  |

|      |                                                               | 2023<br>Rupees | 2022<br>Rupees |
|------|---------------------------------------------------------------|----------------|----------------|
| Sig  | nificant transactions with the related parties are following: |                |                |
| i)   | Associated Companies                                          |                |                |
|      | Sales / processing                                            | 5,590,521,715  | 4,878,767,154  |
|      | Purchases                                                     | 277,515,428    | 367,659,688    |
|      | Expenses charged to                                           | 80,981,450     | 51,530,765     |
|      | Expenses charged by                                           | 6,685,917      | -              |
|      | Mark-up charged by                                            | 141,528,807    | 86,833,191     |
|      | Dividend received                                             | 311,188,231    | 10,581,373     |
|      | Dividend paid                                                 | 541,913,575    | 1,449,160,765  |
|      | Loans (repaid) / obtained - net                               | (776,499,270)  | 678,971,740    |
| ii)  | Key management personnel                                      |                |                |
|      | Salary and other employment benefits                          | 102,732,717    | 92,615,015     |
| iii) | Retirement Fund                                               |                |                |
|      | Contribution to provident fund                                | 151,646,036    | 104,475,570    |
| iv)  | Others                                                        |                |                |
|      | Donation                                                      | 5,000,000      | 65,000,000     |
|      | Dividend paid                                                 | 263,659,040    | 131,281,215    |

#### 47. FINANCIAL RISK MANAGEMENT

#### 47.1 Financial risk factors

The Group has exposures to the following risks from its use of financial instruments:

- credit risk;
- liquidity risk; and
- market risk (including currency risk, interest rate risk and other price risk).

This note presents information about the Group's exposure to each of the above risks, the Group's objectives, policies and processes for measuring and managing risk, and the Group's management of capital.

The Group's Board of Directors has overall responsibility for the establishment and oversight of the Group's risk management framework. The Board is also responsible for developing and monitoring the Group's risk management policies.

The Group's overall risk management program focuses on having cost effective funding as well as to manage financial risk to minimizes earnings volatility and provide maximum return to shareholders.

#### (a) Credit risk

Credit risk represents the accounting loss that would be recognized at the reporting date if counter parties failed completely to perform as contracted. Credit risk mainly arises from investments, loans and advances, deposits, trade debts, other receivables and balances with banks.

The carrying amount of financial assets represents the maximum credit exposure. Out of total financial assets as mentioned in note.47.4, the financial assets exposed to credit risk aggregated to Rs.41,457.808 million as at June 30, 2023 (2022: Rs.37.624.062 million). Out of the total financial assets credit risk is concentrated mainly in investments in securities, trade debts and deposits with banks as they constitute 60% (2022: 74%) of the total financial assets. The maximum exposure to credit risk at the end of the reporting period is as follows:

|                              | 2023<br>Rupees | 2022<br>Rupees |
|------------------------------|----------------|----------------|
| Long term investments        | 4,592,122,800  | 5,258,293,418  |
| Long-term loans and advances | 247,836,567    | 292,698,547    |
| Long term deposits           | 150,223,917    | 114,109,512    |
| Trade debts                  | 18,915,572,755 | 19,711,798,565 |
| Loans and advances           | 141,227,910    | 112,696,136    |
| Trade deposits               | 63,217,948     | 90,509,502     |
| Short term investments       | 1,364,735,401  | 2,988,280,554  |
| Other receivables            | 1,526,360,493  | 1,260,565,373  |
| Bank balances                | 14,456,510,430 | 7,795,110,669  |
|                              | 41,457,808,221 | 37,624,062,276 |

To manage exposure to credit risk in respect of trade debts, management performs credit reviews taking into account the customer's financial position, past experience and other factors. An impairment analysis is performed at each reporting date using a provision matrix to measure expected credit losses. The provision rates are based on days past due for the Group various customer segments with similar loss patterns (i.e., by geographical region, product type and customer type). The calculation reflects the probability-weighted outcome, the time value of money and reasonable and supportable information that is available at the reporting date about past events, current conditions and forecasts of future economic conditions. Export sales made to major customers are secured through letters of credit.

The maximum exposure to credit risk for trade debts at the reporting date by geographic region is as follows:

|          | 2023<br>Rupees | 2022<br>Rupees |
|----------|----------------|----------------|
| Domestic | 17,515,117,852 | 18,594,819,707 |
| Export   | 1,400,454,903  | 1,116,978,858  |
|          | 18,915,572,755 | 19,711,798,565 |

The majority of export debts of the Group are situated in Asia, Europe and North America.

Aging analysis of trade debtors is as follows:

|                  | 2023<br>Rupees | 2022<br>Rupees |
|------------------|----------------|----------------|
|                  |                |                |
| Not due          | 14,643,558,608 | 9,303,940,702  |
| 1 - 30 days      | 3,410,404,518  | 2,699,282,726  |
| 31 - 60 days     | 32,592,664     | 180,838,059    |
| 61 - 90 days     | 117,675,214    | 1,997,047,429  |
| 91 - 180 days    | 152,287,689    | 2,668,773,203  |
| 181 - 360 days   | 456,015,581    | 1,515,319,230  |
| 361 days or more | 103,038,481    | 1,346,597,216  |
|                  | 18,915,572,755 | 19,711,798,565 |

Set out below is the information about the credit risk exposure on the Group's local trade receivables assets using a provision matrix:

|                                                     | Not due        | 1-30 days     | 31-60 days  | 61-90 days    | 91-180 days   | 181-360 days  | 361 days or more |
|-----------------------------------------------------|----------------|---------------|-------------|---------------|---------------|---------------|------------------|
|                                                     |                |               |             | Rupees        |               |               |                  |
| As at June 30, 2023                                 |                |               |             |               |               |               |                  |
| Estimated total gross carrying<br>amount at default | 13,243,103,705 | 3,410,404,518 | 32,592,664  | 117,675,214   | 152,287,689   | 456,015,581   | 103,038,48       |
| Expected credit loss                                | 14,255,472     | 1,170,369     | 953,020     | 1,198,808     | 8,314,823     | 1,434,683     | 17,002,67        |
| Expected credit loss rate                           | 0.11%          | 0.03%         | 2.92%       | 1.02%         | 5%            | 0.51%         | 17%              |
| As at June 30, 2022                                 |                |               |             |               |               |               |                  |
| Estimated total gross carrying<br>amount at default | 8,186,961,844  | 2,699,282,726 | 180,838,059 | 1,997,047,429 | 2,668,773,203 | 1,515,319,230 | 1,346,597,216    |
| Expected credit loss                                | 11,086,224     | 1,728,026     | 123,979     | 75,398        | 11,807,581    | 8,184,656     | 9,343,296        |
| Expected credit loss rate                           | 0 14%          | 0.06%         | 0.07%       | 0.00%         | 0.44%         | 0.54%         | 0.69%            |

Customer credit risk is managed by each business unit subject to the Group's established policy, procedures and control relating to customer credit risk management. Credit quality of a customer is assessed based on an extensive credit rating scorecard and individual credit limits are defined in accordance with this assessment. Outstanding customer receivables are regularly monitored and all exports are covered by letters of credit or other forms of credit insurance obtained from reputable banks.

The credit quality of the Group's bank balances can be assessed with reference to the external credit ratings as follows:

| Name of David                               | Rating     |           |         |  |
|---------------------------------------------|------------|-----------|---------|--|
| Name of Bank                                | short term | long term | agency  |  |
| MCB Bank Limited                            | A1+        | AAA       | PACRA   |  |
| National Bank of Pakistan                   | A1+        | AAA       | PACRA   |  |
| United Bank Limited                         | A-1+       | AAA       | JCR-VIS |  |
| Habib Bank Limited                          | A-1+       | AAA       | JCR-VIS |  |
| The Bank of Punjab                          | A1+        | AA+       | PACRA   |  |
| Faysal Bank Limited                         | A1+        | AA        | PACRA   |  |
| Habib Metropolitan Bank Limited             | A1+        | AA+       | PACRA   |  |
| Bank Al-Habib Limited                       | A1+        | AAA       | PACRA   |  |
| Dubai Islamic Bank Pakistan Limited         | A-1+       | AA        | JCR-VIS |  |
| Allied Bank Limited                         | A1+        | AAA       | PACRA   |  |
| Citibank N.A. Pakistan                      | P-1        | A1        | Moody's |  |
| Citibank N.A. London                        | P-1        | Aa3       | Moody's |  |
| Standard Chartered Bank (Pakistan) Limited  | A1+        | AAA       | PACRA   |  |
| Industrial and Commercial Bank of China     | P-1        | A1        | Moody's |  |
| Soneri Bank Limited                         | A1+        | AA-       | PACRA   |  |
| Meezan Bank Limited                         | A-1+       | AAA       | JCR-VIS |  |
| Askari Bank Limited                         | A1+        | AA+       | PACRA   |  |
| Pak Kuwait Investment Group Private Limited | A1+        | AAA       | PACRA   |  |
| Pak China Investment Group Private Limited  | A1+        | AAA       | JCR-VIS |  |

The credit risk in respect of investments is also limited as such investee companies enjoy reasonably high credit rating.

#### (b) Liquidity risk

Liquidity risk is the risk that the Group will encounter difficulty in meeting the obligations associated with its financial liabilities that are settled by delivering cash or another financial asset. The Group's approach to managing liquidity is to ensure, as far as possible, that it will always have sufficient liquidity to meet its liabilities when due, under both normal and stressed conditions, without incurring unacceptable losses or risking damage to the Group's reputation.

The table below analysis the Group's financial liabilities into relevant maturity groupings based on the remaining period at the reporting date to contractual maturity dates. The amounts disclosed in the table are the contractual undiscounted cash flows:

|                            | Carrying<br>amount | Contractual cash<br>flows | Less than 1 year | Between 1 to 5 years    | More than<br>5 years |
|----------------------------|--------------------|---------------------------|------------------|-------------------------|----------------------|
|                            |                    |                           | Rupees           |                         | -                    |
| June 30, 2023              |                    |                           |                  |                         |                      |
| Long term loans            | 69,621,999,643     | 84,759,673,819            | 17,973,989,207   | 57,831,630,718          | 8,954,053,894        |
| Lease liabilities          | 2,925,529,043      | -                         | -                | -                       | -                    |
| Trade and other payables   | 11,289,295,991     | 11,289,295,991            | 11,289,295,991   | -                       | -                    |
| Accrued mark-up / interest | 1,541,612,059      | 1,541,612,059             | 1,541,612,059    | -                       | -                    |
| Short term borrowings      | 17,363,805,610     | 19,248,098,137            | 19,248,098,137   | -                       | -                    |
| Unclaimed dividend         | 1,782,351          | 1,782,351                 | 1,782,351        | -                       | -                    |
| GIDC payable               | 981,695,536        | 995,182,870               | 995,182,870      | -                       | -                    |
|                            | 103,725,720,233    | 117,835,645,227           | 51,049,960,615   | 57,831,630,718          | 8,954,053,894        |
|                            | Carrying amount    | Contractual cash<br>flows | Less than 1 year | Between 1 to 5<br>years | More than<br>5 years |
| June 30, 2022              |                    |                           | Rupees           |                         | -                    |
| Long term loans            | 59,607,967,862     | 72,409,480,514            | 12,493,967,170   | 53,212,681,841          | 6,702,831,503        |
| Lease liabilities          | 3,113,887,996      | 4,167,283,609             | 519,255,959      | 2,231,571,369           | 1,416,456,281        |
| Trade and other payables   | 9,058,098,892      | 9,058,098,892             | 9,058,098,892    | -                       | -                    |
| Accrued mark-up / interest | 808,727,767        | 808,727,767               | 808,727,767      | -                       | -                    |
| Short term borrowings      | 18,212,581,522     | 18,212,581,522            | 18,212,581,522   | -                       | -                    |
| Unclaimed dividend         | 2,230,551          | 2,230,551                 | 2,230,551        | -                       | -                    |
| GIDC payable               | 902,772,683        | 995,182,870               | 725,654,176      | 269,528,694             | -                    |
|                            | 91,706,267,273     | 105,653,585,725           | 41,820,516,037   | 55,713,781,904          | 8,119,287,784        |
|                            | ·····              | ••••                      | ••••             |                         | • •                  |

The contractual cash flows relating to the above financial liabilities have been determined on the basis of mark-up / interest rates effective at the respective year-ends. The rates of mark-up / interest have been disclosed in the respective notes to these financial statements.

#### (c) Market risk

Market risk is the risk that changes in market price, such as foreign exchange rates, interest rates and equity prices will affect the Group's income or the value of its holdings of financial instruments. The objective of market risk management is to manage and control market risk exposures within acceptable parameters, while optimizing the return.

#### (i) Currency risk

Currency risk represents the risk that the fair values or future cash flows of financial instruments will fluctuate because of changes in foreign exchange rates.

The Group is exposed to currency risk on import of raw materials, stores & spare parts, plant & machinery, export of goods and foreign currency bank accounts mainly denominated in U.S. Dollar, Euro, Japanese Yen and Swiss Frank. The Group's exposure to foreign currency risk for U.S. Dollar, Euro, Japanese Yen (JPY), and Swiss Frank (CHF) is as follows:

| For the year ended June 30, 2023     | Rupees           | U.S.\$       | Euro      | JPY         | CHF      |
|--------------------------------------|------------------|--------------|-----------|-------------|----------|
| Trade debts                          | (1,400,454,903)  | (4,203,614)  | (443,644) | -           | -        |
| Bank balances                        | (11,703,408,065) | (39,463,060) | (16,017)  | -           | -        |
| Foreign bills payable against import | 778,631,431      | 2,536,677    | 166,604   |             |          |
| Long term loans - secured            | 48,807,133,843   | 170,714,004  | -         | -           | •        |
| Net balance sheet exposure           | 36,481,902,306   | 129,584,008  | (293,057) | -           |          |
| Outstanding letters of credit        | 3,670,776,874    | 11,977,671   | 675,189   | 924,200     | 85,498   |
|                                      | 40,152,679,180   | 141,561,679  | 382,132   | 924,200     | 85,498   |
| For the year ended June 30, 2022     | Rupees           | U.S.\$       | Euro      | JPY         | CHF      |
| Trade debts                          | (1,116,978,858)  | (5,232,672)  | (167,180) | -           |          |
| Bank balances                        | (7,040,502,193)  | (34,242,113) | (12,535)  | -           |          |
| Long term loans - secured            | 41,538,368,007   | 201,642,563  | -         | -           |          |
| Net balance sheet exposure           | 33,380,886,956   | 162,167,778  | (179,715) | -           |          |
| Outstanding letters of credit        | 3,195,796,917    | 5,300,931    | 5,159,924 | 395,000,000 | 1,578,64 |
| Foreign currency forward contracts   | 674,285,322      | 15,904,296   | 787,000   | -           |          |
|                                      | 37,250,969,195   | 183,373,005  | 5,767,209 | 395,000,000 | 1,578,64 |

The following significant exchange rates have been applied:

|                       | Average rate at reporting date |        | Reporting date rate |                 |  |
|-----------------------|--------------------------------|--------|---------------------|-----------------|--|
|                       | 2023                           | 2022   | 2023                | 2022            |  |
| U.S. Dollar to Rupee  | 286.15                         | 205.75 | 286.40 / 285.90     | 206.00 / 205.50 |  |
| Euro to Rupee         | 312.61                         | 215.49 | 312.88 / 312.33     | 215.75 / 215.23 |  |
| Japanese Yen to Rupee | 1.9785                         | 1.5065 | 1.9802 / 1.9767     | 1.5083 / 1.5047 |  |
| Swiss Frank to Rupee  | 319.19                         | 215.70 | 319.47 / 318.91     | 215.96 / 215.43 |  |

At June 30, 2023, if Rupee had strengthened by 10% against US Dollar, Euro and CHF with all other variables held constant, profit for the year would have been higher / (lower) by the amount shown below mainly as a result of net foreign exchange gain / (loss) on translation of financial assets and liabilities.

|                                | 2023<br>Rupees | 2022<br>Rupees |
|--------------------------------|----------------|----------------|
| Effect on profit for the year: |                |                |
| U.S. Dollar to Rupee           | 3,704,806,774  | 3,332,547,838  |
| Euro to Rupee                  | (9,153,049)    | (3,868,006)    |
|                                | 3,695,653,725  | 3,328,679,832  |

The sensitivity analysis is not necessarily indicative of the effects on profit for the year and assets / liabilities of the Group.

#### (ii) Interest rate risk

Interest rate risk represents the risk that the fair values or future cash flows of financial instruments will fluctuate because of change in market interest rates.

Majority of the interest rate risk of the Group arises from long & short term borrowings from banks and deposits with banks. At the reporting date the profile of the Group's interest bearing financial instruments is as follows:

|                           | 2023             | 2022             | 2023           | 2022           |
|---------------------------|------------------|------------------|----------------|----------------|
|                           | Effectiv         | ve rate          | Carrying a     | imount         |
|                           | %                | %                | R u p e        | es             |
| Fixed rate instruments    |                  |                  |                |                |
| Financial assets          |                  |                  |                |                |
| Saving accounts           | 12.74% to 20.16% | 5.50% to 12.25%  | 11,454,540,177 | 6,944,447,352  |
| Financial liabilities     |                  |                  |                |                |
| Long term finances        | 1.50% to 6.00%   | 0.60% to 6.50%   | 10,173,241,202 | 11,233,084,252 |
| Short term borrowings     | 2.50% to 18.00%  | 2.25% to 7.50%   | 3,047,970,662  | 5,240,617,814  |
| Variable rate instruments |                  |                  |                |                |
| Financial liabilities     |                  |                  |                |                |
| Long term finances        |                  |                  |                |                |
| - foreign currency loan   | 4.48% to 8.90%   | 3.90% to 4.84%   | 48,807,133,843 | 41,538,368,007 |
| - local currency loan     | 15.03% to 23.09% | 7.50% to 15.28%  | 10,641,624,598 | 6,836,515,603  |
| Short term borrowings     |                  |                  |                | ·····          |
| - local currency loan     | 14.31% to 22.59% | 12.14% to 15.31% | 14,315,834,948 | 12,971,963,708 |

At June 30, 2023, if the interest rate on the Group's variable rate borrowings had been higher / (lower) by 1% with all other variables held constant, profit before tax for the year would have been (lower) / higher by Rs.631.230 million (2022: Rs.613.468 million) mainly as a result of higher / (lower) interest expense.

The sensitivity analysis is not necessarily indicative of the effects on profit for the year and liabilities of the Group.

#### (iii) Other price risk

Other price risk represents the risk that the fair values or future cash flows of financial instruments will fluctuate because of changes in market prices (other than those arising from currency risk or interest rate risk), whether those changes are caused by factors specific to the individual financial instrument or its issuer, or factors effecting all similar financial instruments traded in the market.

The Group's investments in ordinary shares and certificates of listed companies aggregating to Rs.4,386.925 million (2022: Rs.6,400.796 million) are exposed to price risk due to changes in market price.

At June 30, 2023, if market value had been 10% higher / lower with all other variables held constant other comprehensive income for the period / year would have higher / (lower) by Rs.438.693 million (2022: Rs.640.080 million).

The sensitivity analysis is not necessarily indicative of the effects on equity / investments of the Group.

#### 47.2 Fair value measurement of financial instruments

Fair value is the price that would be received upon sale of an asset or paid upon transfer of a liability in an orderly transaction between market participants at the measurement date. Underlying the definition of fair value is the presumption that the Group is a going concern and there is no intention or requirement to curtail materially the scale of its operation or to undertake a transaction on adverse terms.

The table below analyses financial instruments carried at fair value, by valuation method. The different levels have been defined as follows:

- Quoted prices (unadjusted) in active markets for identical assets or liabilities [Level 1].
- Inputs other than quoted prices included within level 1 that are observable for the asset or liability, either directly (that is, as prices) or indirectly (that is, derived from prices) [Level 2].
- Inputs for the asset or liability that are not based on observable market data (that is, unobservable inputs) [Level 3].

The Group's financial assets measured at fair value consists of level 1 financial assets amounting to Rs.3,982.156 million (2022: Rs.6,184.656 million). The carrying values of other financial assets and liabilities reflected in the financial statements approximate their fair values.

#### Valuation techniques used to determine fair values

Level 1: The fair value of financial instruments traded in active markets is based on quoted market prices at the reporting date. A market is regarded as active if quoted prices are readily and regularly available from an exchange, dealer, broker, industry group, pricing service, or regulatory agency, and those prices represent actual and regularly occurring market transactions on an arm's length basis. These instruments are included in Level 1.

Level 2: The fair value of financial instruments that are not traded in an active market is determined by using valuation techniques. These valuation techniques maximize the use of observable market data where it is available and rely as little as possible on entity-specific estimates. If all significant inputs required to measure the fair value of an instrument are observable, the instrument is included in Level 2.

Level 3: If one or more of the significant inputs is not based on observable market data, the instrument is included in Level 3.

#### 47.3 Capital risk management

The Group's objective when managing capital are to ensure the Group's ability not only to continue as a going concern but also to meet its requirements for expansion and enhancement of its business, maximize return of shareholders and optimize benefits for other stakeholders to maintain an optimal capital structure and to reduce the cost of capital.

In order to achieve the above objectives, the Group may adjust the amount of dividends paid to shareholders, issue new shares through bonus or right issue or sell assets to reduce debts or raise debts, if required.

Consistent with others in the industry, the Group monitors capital on the basis of the gearing ratio. It is calculated as net debt divided by total capital. Net debt is calculated as total borrowings (long term finances and short term borrowings as shown in the statement of financial position) less cash and bank balances. Total equity includes all capital and reserves of the Group that are managed as capital. Total capital is calculated as equity as shown in the statement of financial position plus net debt.

|                                  | 2023<br>Rupees  | 2022<br>Rupees  |
|----------------------------------|-----------------|-----------------|
| Total borrowings                 | 86,985,805,253  | 77,820,549,384  |
| Less: cash and bank balances     | 14,542,732,395  | 7,896,636,821   |
| Net debt                         | 72,443,072,858  | 69,923,912,563  |
| Total equity                     | 46,718,297,320  | 40,223,408,639  |
| Total capital including net debt | 119,161,370,178 | 110,147,321,202 |
| Gearing ratio                    | 60.79%          | 63.48%          |

#### 47.4 Financial instruments by category

|                                                            |                | As at June 30, 2023       |                |  |  |
|------------------------------------------------------------|----------------|---------------------------|----------------|--|--|
|                                                            | Amortised cost | At fair value through OCI | Total          |  |  |
|                                                            |                | Rupees                    |                |  |  |
| Financial assets as per<br>statement of financial position |                |                           |                |  |  |
| Long-term loans and advances                               | 247,836,567    | -                         | 247,836,567    |  |  |
| Long-term deposits                                         | 150,223,917    | -                         | 150,223,917    |  |  |
| Trade debts                                                | 18,915,572,755 | -                         | 18,915,572,755 |  |  |
| Loans to employees                                         | 141,227,910    | -                         | 141,227,910    |  |  |
| Trade deposits                                             | 63,217,948     | -                         | 63,217,948     |  |  |
| Other receivables                                          | 1,592,848,230  | -                         | 1,592,848,230  |  |  |
| Short-term investments                                     | -              | 1,555,735,401             | 1,555,735,401  |  |  |
| Cash and bank balances                                     | 14,542,732,395 | -                         | 14,542,732,395 |  |  |
|                                                            | 35,653,659,722 | 1,555,735,401             | 37,209,395,123 |  |  |

|                                                            |                | As at June 30, 2022          |                |
|------------------------------------------------------------|----------------|------------------------------|----------------|
|                                                            | Amortised cost | At fair value<br>through OCI | Total          |
|                                                            |                | Rupees                       |                |
| Financial assets as per<br>statement of financial position |                |                              |                |
| Long-term loans and advances                               | 292,698,547    | -                            | 292,698,547    |
| Long-term deposits                                         | 114,109,512    | -                            | 114,109,512    |
| Trade debts                                                | 19,711,798,565 | -                            | 19,711,798,565 |
| Loans to employees                                         | 112,696,136    | -                            | 112,696,136    |
| Trade deposits                                             | 90,509,502     | -                            | 90,509,502     |
| Other receivables                                          | 1,298,723,203  | -                            | 1,298,723,203  |
| Short-term investments                                     | -              | 2,988,280,554                | 2,988,280,554  |
| Cash and bank balances                                     | 7,896,636,821  | -                            | 7,896,636,82   |
|                                                            | 29,517,172,286 | 2,988,280,554                | 32,505,452,840 |
|                                                            |                |                              |                |

|                                                                 |                 | ities measured at<br>ised cost |
|-----------------------------------------------------------------|-----------------|--------------------------------|
|                                                                 | 2023<br>R u     | 2022<br>pees                   |
| Financial liabilities as per<br>statement of financial position |                 |                                |
| Long-term loans and other payables                              | 57,392,418,645  | 50,713,253,403                 |
| Deferred income - Government grant                              | 301,695,117     | 376,597,594                    |
| Trade and other payables                                        | 11,289,295,991  | 9,432,470,084                  |
| Current portion of long-term liabilities                        | 13,796,699,529  | 10,308,316,306                 |
| Unclaimed dividend                                              | 1,782,351       | 2,230,551                      |
| Short term borrowings                                           | 17,363,805,610  | 18,212,581,522                 |
| Accrued mark-up                                                 | 1,541,612,059   | 808,727,767                    |
|                                                                 | 101,687,309,302 | 89,854,177,227                 |

#### 48. RECOCILIATION OF MOVEMENT OF LIABILITES TO CASH FLOWS ARISING FROM FINANCIAL ACTIVITIES

|                                             |                                                  | Liab             | ilities        |             |  |
|---------------------------------------------|--------------------------------------------------|------------------|----------------|-------------|--|
|                                             | Lease liabilities Long term Short term Dividence |                  |                |             |  |
|                                             |                                                  | R u j            | o e e s        |             |  |
| Balance as at July 01, 2022                 | 3,113,887,996                                    | 59,607,967,862   | 18,212,581,522 | 2,230,55    |  |
| Changes from financing activities           |                                                  |                  |                |             |  |
| Finances obtained                           | -                                                | 5,034,219,107    | -              |             |  |
| Finances repaid                             | -                                                | (10,581,927,931) | (848,775,912)  |             |  |
| Repayment of lease liabilities              | (732,007,678)                                    | -                | -              |             |  |
| Dividends paid                              | -                                                | -                | -              | (805,114,94 |  |
| Dividend declared                           | -                                                | -                | -              | 804,666,74  |  |
| Total changes from financing cash flows     | 2,381,880,318                                    | 54,060,259,038   | 17,363,805,610 | 1,782,3     |  |
| Other changes / adjustments                 |                                                  |                  |                |             |  |
| Amortization of transaction cost            | -                                                | 61,556,520       | -              |             |  |
| Exchange Gain / Loss                        | -                                                | 15,500,184,085   | -              |             |  |
| Additions / Disposals during the year - Net | 217,251,613                                      | -                | -              |             |  |
| Finance cost                                | 326,397,112                                      | -                | -              |             |  |
| Balance as at June 30, 2023                 | 2,925,529,043                                    | 69,621,999,643   | 17,363,805,610 | 1,782,35    |  |

|                                                |                   | Liab                     | ilities                  |               |
|------------------------------------------------|-------------------|--------------------------|--------------------------|---------------|
|                                                | Lease liabilities | Long term<br>liabilities | Short term<br>borrowings | Dividend      |
|                                                |                   | R u j                    | D e e s                  |               |
| Balance as at July 01, 2021                    | 2,683,591,250     | 54,010,125,423           | 7,907,954,986            | 1,629,75      |
| Changes from financing activities              |                   |                          |                          |               |
| Finances obtained                              | -                 | 4,576,917,082            | 10,304,817,290           |               |
| Finances repaid                                | -                 | (8,731,186,921)          | -                        |               |
| Repayment of lease liabilities                 | (650,200,076)     | -                        | -                        |               |
| Dividends paid                                 | -                 | -                        | -                        | (1,673,121,06 |
| Dividend declared                              |                   |                          | <del>_</del>             | 1,673,721,86  |
| Total changes from financing cash flows        | 2,033,391,174     | 49,855,855,584           | 18,212,772,276           | 2,230,55      |
| Other changes / adjustments                    |                   |                          |                          |               |
| Amortization of transaction cost               | -                 | 61,556,520               | -                        |               |
| Exchange Gain / Loss                           | -                 | 10 310 061 815           | -                        |               |
| Additions to lease liabilities during the year | 688,135,687       | -                        | -                        |               |
| Changing in running finance                    | -                 | -                        | (190,754)                |               |
| Deferred grant                                 | -                 | (629,406,057)            | -                        |               |
| Finance cost                                   | 392,361,135       | -                        | -                        |               |
| Balance as at June 30, 2022                    | 3,113,887,996     | 59,607,967,862           | 18,212,581,522           | 2,230,55      |

| 49.    | CAPACITY AND PRODUCTION                             | UOM          | 2023        | 2022        |
|--------|-----------------------------------------------------|--------------|-------------|-------------|
| 49.1   | Spinning                                            |              |             |             |
| 45.1   | Spinning                                            |              |             |             |
|        | Number of spindles installed                        |              | 164,072     | 157,464     |
|        | Number of spindles worked                           |              | 161,600     | 147,310     |
|        | Number of rotors instaled                           |              | 440         | -           |
|        | Average number of rotors worked                     |              | 418         | -           |
|        | Number of shifts worked per day                     |              | 3           | 3           |
|        | Total number of days worked                         |              | 365         | 365         |
|        | Installed capacity after conversion into 20's count | Lbs.         | 128,675,806 | 115,438,750 |
|        | Actual production after conversion into 20's count  | Lbs.         | 118,897,563 | 103,694,834 |
| 49.2   | Weaving                                             |              |             |             |
|        | Total number of looms installed                     |              | 435         | 430         |
|        | Average number of looms worked                      |              | 435         | 430         |
|        | Number of shifts worked per day                     |              | 3           | 3           |
|        | Total days worked                                   |              | 365         | 365         |
|        | Installed capacity<br>at 50 picks/inch of fabric    | Square mtrs. | 216,792,631 | 205,968,640 |
|        | Actual production<br>at 50 picks/inch of fabric     | Square mtrs. | 169,115,859 | 171,587,125 |
| 49.3   | Finishing and Printing                              |              |             |             |
|        | Production capacity - average during the year       | Mtrs.        | 54,200,000  | 45,600,000  |
| •••••• | Actual production                                   | Mtrs.        | 48,098,788  | 36,742,272  |
| 49.4   | Yarn dying                                          |              |             |             |
|        | Production capacity                                 | KGs          | 2,880,000   | 2,880,000   |
|        | Actual production                                   | KGs          | 2,176,527   | 2,311,545   |
| 10.5   | Homo Toytilo Product                                |              |             |             |

#### 49.5 Home Textile Product

The capacity of this unit is undeterminable due to multi products, involving varying processes of manufacturing and run length of order lots.

#### 49.6 Power Generation

| Installed capacity      | MWh | 597,537 | 600,847 |
|-------------------------|-----|---------|---------|
| Actual energy delivered | MWh | 449,312 | 667,792 |

#### 49.7 Reason for low production

Under utilization of available capacity is mainly due to normal maintenance / temporarily shut down and changes in production pattern.

Output produced by the plants of TBCL (power sector subsidiary companies) is dependent on the load demanded by CCPA-G and plant availability. Due to low wind speed during the year, Plants produced less energy than benchmark of 35% capacity factor of TBCL.

During the year on September 26, 2022 a fire incident has occurred on one of the wind turbine generator of SWPCL (WTG-04) which has reduced the gross capacity of plant (See note 1.1.(ii)].

### 50. SEGMENT ANALYSIS

### 50.1 SEGMENT RESULTS

|                                                            |                  |                  | Processing, printing,                      | Power           | Elimination of                | <b>T</b> ( )     |
|------------------------------------------------------------|------------------|------------------|--------------------------------------------|-----------------|-------------------------------|------------------|
|                                                            | Spinning         | Weaving          | Home Textile, Textile<br>Retail and Others | Generation      | inter segment<br>transactions | Total            |
|                                                            |                  |                  | Rupe                                       | es              |                               |                  |
| For the year ended June 30, 2023                           |                  |                  |                                            |                 |                               |                  |
| Net turnover                                               | 42,413,434,196   | 24,314,195,610   | 48,908,819,901                             | 18,647,775,374  | (24,787,244,043)              | 109,496,981,039  |
| Cost of sales                                              | (40,664,236,422) | (20,052,293,704) | (37,988,366,868)                           | (6,225,511,011) | 24,787,244,043                | (80,143,163,963) |
| Gross Profit                                               | 1,749,197,775    | 4,261,901,906    | 10,920,453,033                             | 12,422,264,363  |                               | 29,353,817,076   |
| Distribution cost                                          | (649,429,714)    | (789,571,994)    | (4,323,269,298)                            | -               | -                             | (5,762,271,006)  |
| Administrative expenses                                    | (528,814,864)    | (123,265,047)    | (644,464,214)                              | (272,554,220)   | -                             | (1,569,098,345)  |
|                                                            | (1,178,244,578)  | (912,837,041)    | (4,967,733,512)                            | (272,554,220)   |                               | (7,331,369,351)  |
| Profit before taxation and unallocated income and expenses | 570,953,197      | 3,349,064,865    | 5,952,719,521                              | 12,149,710,143  | -                             | 22,022,447,725   |
| Depreciation on operating fixed assets                     | 743,747,013      | 398,832,301      | 877,647,561                                | 3,489,632,149   |                               | 5,509,859,024    |
| Depreciation on right-to-use assets                        | -                |                  | 593,190,797                                | 5,116,347       | -<br>                         | 598,307,144      |
| For the year ended June 30, 2022                           |                  |                  |                                            |                 |                               |                  |
| Net turnover                                               | 36,533,607,624   | 24,192,144,817   | 35,433,359,191                             | 15,613,595,639  | (21,126,271,839)              | 90,646,435,432   |
| Cost of sales                                              | (28,667,328,453) | (21,008,953,298) | (29,747,087,749)                           | (4,784,037,480) | 21,126,271,839                | (63,081,135,141) |
| Gross Profit                                               | 7,866,279,171    | 3,183,191,519    | 5,686,271,442                              | 10,829,558,159  | -                             | 27,565,300,291   |
| Distribution cost                                          | (702,906,570)    | (826,764,433)    | (3,473,,350,449)                           | -               | -                             | (5,003,021,452)  |
| Administrative expenses                                    | (436,723,888)    | (154,007,655)    | (454,050,632)                              | (263,969,042)   | -                             | (1,308,751,217)  |
|                                                            | (1,139,630,458)  | (980,772,088)    | (3,927,401,081)                            | (263,969,042)   | -                             | (6,311,772,669)  |
| Profit before taxation and unallocated income and expenses | 6,726,648,713    | 2,202,419,431    | 1,758,870,361                              | 10,565,589,117  | -                             | 21,253,527,622   |
| Depreciation on operating fixed assets                     | 638,693,922      | 329,066,544      | 685,506,362                                | 2,927,746,795   | -                             | 4,581,013,623    |
| Depreciation on right-to-use assets                        |                  |                  | 496,465,461                                | 5.160.255       |                               | 501,625,716      |

### Reconciliation of operating results with - profit after tax is as follows:

|                                         | 2023<br>Rupees  | 2022<br>Rupees  |
|-----------------------------------------|-----------------|-----------------|
| Total results for reportable segments   | 22,022,447,725  | 21,253,527,622  |
| Other operating expenses                | (934,514,088)   | (753,632,945)   |
| Other income                            | 1,300,305,858   | 1,090,364,022   |
| Finance cost                            | (9,889,372,076) | (5,256,565,939) |
| Share of profit of associated companies | 326,936,588     | 419,882,348     |
| Profit before taxation                  | 12,825,804,007  | 16,768,101,945  |
| Taxation                                | (2,102,646,545) | (1,760,421,500) |
| Profit for the year                     | 10,723,157,462  | 14,993,153,608  |

#### 50.2 SEGMENT ASSETS AND LIABILITIES

|                                  | Spinning       | Weaving       | Processing,<br>printing, Home<br>Textile, Textile<br>Retail and<br>Others | Power<br>Generation | Total           |
|----------------------------------|----------------|---------------|---------------------------------------------------------------------------|---------------------|-----------------|
| For the year ended June 30, 2023 |                |               |                                                                           |                     |                 |
| As at June 30, 2023              |                |               |                                                                           |                     |                 |
| Segment assets                   | 26,822,361,516 | 9,606,922,400 | 31,057,690,982                                                            | 88,958,686,932      | 156,445,661,830 |
| Segment Liabilities              | 15,013,384,070 | 8,275,820,659 | 25,484,008,117                                                            | 51,594,030,113      | 100,367,242,960 |
| As at June 30, 2022              |                |               |                                                                           |                     |                 |
| Segment assets                   | 24,238,523,512 | 9,236,006,267 | 27,027,946,329                                                            | 74,874,345,081      | 135,376,821,189 |
| Segment Liabilities              | 16,942,629,921 | 6,843,364,624 | 20,453,804,894                                                            | 43,618,782,749      | 87,858,582,188  |

# Reconciliation of segment assets and liabilities with total assets and liabilities in the statement of financial position is as follows:

|          |                                                          | 2023<br>Rupees  | 2022<br>Rupees  |
|----------|----------------------------------------------------------|-----------------|-----------------|
|          | Total for reportable segments assets                     | 156,445,661,830 | 135,376,821,189 |
| ••••••   | Unallocated assets                                       | 15,064,226,270  | 14,249,367,452  |
| ••••••   | Total assets as per statement of financial position      | 171,509,888,100 | 149,626,188,641 |
|          | Total for reportable segments liabilities                | 100,367,242,960 | 87,858,582,188  |
|          | Unallocated liabilities                                  | 8,214,622,473   | 8,650,390,613   |
| <u>.</u> | Total liabilities as per statement of financial position | 108,581,865,433 | 96,508,972,801  |
| 50.      | NUMBER OF EMPLOYEES                                      | 2023            | 2022            |
|          | Number of employees as at June 30,                       | 15,183          | 14,545          |

#### .....

#### 51. PROVIDENT FUND RELATED DISCLOSURE

Average number of employees as at June 30,

The Group Employees' Provident Fund Trust holds the investments which are in accordance with the provisions of section 218 of the Companies Act 2017 and the Rules formulated for this purpose.

14,956

13,966

#### 52. CORRESPONDING FIGURES

Corresponding figures have been reclassified wherever necessary to reflect more appropriate presentation of events and transactions for the purpose of comparison in accordance with the accounting and reporting standards as applicable in Pakistan. However, no significant reclassification has been made in these financial statements.

#### 53. GENERAL

#### 53.1 Non adjusting events subsequent to the reporting date

The Board of Directors, in their meeting held on September 26, 2023, has proposed a final cash dividend of 100% (i.e. Rs.10 per share) amounting to Rs.216.898 million for the year ended June 30, 2023, for approval of the members at the Annual General Meeting to be held on October 26, 2023.

#### 53.2 Date of authorisation for issue

These financial statements were authorized for issue on September 26, 2023 by the Board of Directors of the Holding Company.

Nu la

Chief Executive Officer

0000 1000 Director

Chief Financial Officer

### **PATTERN OF HOLDINGS** OF THE SHARES HELD BY THE SHAREHOLDERS OF SAPPHIRE TEXTILE MILLS LIMITED AS AT JUNE 30, 2023

| NUMBER OF<br>SHAREHOLDERS | SHARE<br>FROM | HOLDING<br>TO | TOTAL NUMBER OF<br>SHARES HELD |
|---------------------------|---------------|---------------|--------------------------------|
| 264                       | 1             | 100           | 5,021                          |
| 46                        | 101           | 500           | 11,271                         |
| 22                        | 501           | 1,000         | 15,548                         |
| 21                        | 1,001         | 5,000         | 42,912                         |
| 7                         | 5,001         | 10,000        | 53,177                         |
| 2                         | 10,001        | 15,000        | 28,573                         |
| 2                         | 15,001        | 20,000        | 37,119                         |
| 2                         | 20,001        | 25,000        | 42,750                         |
| 2                         | 30,001        | 35,000        | 61,405                         |
| 4                         | 35,001        | 40,000        | 148,383                        |
| 2                         | 45,001        | 50,000        | 95,777                         |
| 1                         | 60,001        | 65,000        | 62,167                         |
| 1                         | 75,001        | 80,000        | 78,345                         |
| 1                         | 80,001        | 85,000        | 81,432                         |
| 1                         | 95,001        | 100,000       | 100,000                        |
| 1                         | 125,001       | 130,000       | 127,355                        |
| 2                         | 140,001       | 145,000       | 282,853                        |
| 1                         | 175,001       | 180,000       | 177,596                        |
| 2                         | 185,001       | 190,000       | 378,540                        |
| 2                         | 215,001       | 220,000       | 434,516                        |
| 1                         | 225,001       | 230,000       | 227,988                        |
| 4                         | 235,001       | 240,000       | 952,154                        |
| 1                         | 275,001       | 280,000       | 277,128                        |
| 1                         | 285,001       | 290,000       | 285,809                        |
| 1                         | 295,001       | 300,000       | 300,000                        |
| 1                         | 405,001       | 410,000       | 408,301                        |
| 1                         | 495,001       | 500,000       | 498,454                        |
| 1                         | 565,001       | 570,000       | 567,114                        |
| 1                         | 570,001       | 575,000       | 573,152                        |
| 1                         | 605,001       | 610,000       | 609,683                        |
| 1                         | 655,001       | 660,000       | 657,788                        |
| 3                         | 780,001       | 785,000       | 2,352,516                      |
| 1                         | 790,001       | 795,000       | 791,291                        |
| 2                         | 795,001       | 800,000       | 1,600,000                      |
| 1                         | 995,001       | 1,000,000     | 998,015                        |
| 2                         | 1,025,001     | 1,030,000     | 2,052,000                      |
| 4                         | 1,030,001     | 1,035,000     | 4,129,658                      |
| 2                         | 1,070,001     | 1,075,000     | 2,144,000                      |
| 415                       |               |               | 21,689,791                     |

\* Note: The slabs representing nil holding have been omitted.

## CATEGORIES OF SHAREHOLDERS AS AT JUNE 30, 2023

| Sr. # | Categories                                             | Shares Held | Percentage |
|-------|--------------------------------------------------------|-------------|------------|
| 1 [   | Director's, CEO, Their Spouse and Minor Children       | 7,165,896   | 33.04      |
| 2 A   | Associated Companies, Undertakings and Related Parties | 6,722,155   | 30.99      |
| з Г   | NIT & ICP                                              | 1,002,515   | 4.62       |
| 4 E   | Banks, Development Finance Institutions, Non-Banking   |             |            |
|       | Financial Institutions                                 | 129         | 0.00       |
| 5 (   | Other Companies                                        | 346,271     | 1.60       |
| 6 (   | General Public (Local)                                 | 6,452,825   | 29.75      |
|       |                                                        | 21,689,791  | 100.00     |

## PATTERN OF SHAREHOLDINGS AS AT JUNE 30, 2023

| ASSOCIATED COMPANIES, UNDERTAKINGS AND RELATED PARTIES                                                                                                                                                                                                                                                                                                                                                | Shares Held                                                                                                                 |
|-------------------------------------------------------------------------------------------------------------------------------------------------------------------------------------------------------------------------------------------------------------------------------------------------------------------------------------------------------------------------------------------------------|-----------------------------------------------------------------------------------------------------------------------------|
| ATMZ Company (Private) Limited<br>Channel Holdings (Private) Limited<br>Crystal Enterprises (Pvt) Limited<br>Reliance Cotton Spinning Mills Limited<br>Resource Corporation (Pvt) Limited<br>Salman Ismail (SMC-Private) Limited<br>Sapphire Holding Limited<br>Sapphire Power Generation Limited<br>SFL Corporation (Pvt) Limited<br>STM Corporation (Pvt) Limited<br>Synergy Holdings (Pvt) Limited | 1,270,455<br>1,270,455<br>3,104<br>100,223<br>1,270,455<br>639,923<br>285,809<br>306,333<br>177,596<br>127,355<br>1,270,447 |
| NIT & ICP                                                                                                                                                                                                                                                                                                                                                                                             |                                                                                                                             |
| CDC - Trustee National Investement (Unit) Trust<br>National Investment Trust Limited                                                                                                                                                                                                                                                                                                                  | 998,015<br>4,500                                                                                                            |
| DIRECTORS, CHIEF EXECUTIVE OFFICER, THEIR SPOUSE AND MINOR CHILDREN                                                                                                                                                                                                                                                                                                                                   |                                                                                                                             |
| DIRECTORS & THEIR SPOUSES                                                                                                                                                                                                                                                                                                                                                                             |                                                                                                                             |
| Mr. Mohammad Abdullah<br>Mr. Yousuf Abdullah<br>Mr. Amer Abdullah<br>Mr. Shahid Abdullah<br>Mr. Nabeel Abdullah<br>Mr. Umer Abdullah<br>Mr. Umer Abdullah<br>Mr. Mirza Saleem Baig<br>Mr. Shahid Shafiq<br>Mrs. Shamshad Begum<br>Mrs. Ambareen Amer<br>Mrs. Shireen Shahid<br>Ms. Mashmooma Zehra Majeed                                                                                             | 498,454<br>805,744<br>312,228<br>427,741<br>1,072,000<br>1,072,000<br>532<br>510<br>688,953<br>489,540<br>708,594<br>500    |
| CHIEF EXECUTIVE OFFICER & HIS SPOUSE                                                                                                                                                                                                                                                                                                                                                                  |                                                                                                                             |
| Mr. Nadeem Abdullah<br>Mrs. Noshaba Nadeem                                                                                                                                                                                                                                                                                                                                                            | 654,584<br>434,516                                                                                                          |
| BANKS, DEVELOPMENT FINANCIAL INSTITUTIONS, NON-BANKING<br>FINANCIAL INSTITUTIONS                                                                                                                                                                                                                                                                                                                      |                                                                                                                             |
| National Bank of Pakistan                                                                                                                                                                                                                                                                                                                                                                             | 129                                                                                                                         |
| SHAREHOLDERS HOLDING 05% OR MORE                                                                                                                                                                                                                                                                                                                                                                      |                                                                                                                             |
| ATMZ Company (Private) Limited<br>Channel Holdings (Private) Limited<br>Resource Corporation (Pvt) Limited<br>Synergy Holdings (Pvt) Limited                                                                                                                                                                                                                                                          | 1,270,455<br>1,270,455<br>1,270,455<br>1,270,447                                                                            |
| TRADING IN THE SHARES OF COMPANY DURING THE YEAR BY THE DIRECTORS<br>CHIEF EXCEUTIVE OFFICER, CHIEF FINANCIAL OFFICER, COMPANY SECRETARY<br>AND THEIR SPOUSES AND MINOR CHILDERN                                                                                                                                                                                                                      | Nil                                                                                                                         |

**دی**زائن ٹیکس ایس ایم **سی برا**ئیوٹ کیم ییڈ ڈیزائن ٹیکس ایس ایم سی پرائیوٹ لیمیٹڈ کو کمپنی ا**یک** 2017 کے تحت ایس ایم سی پرائیوٹ لیمیٹڈ کے طور میر قائم ہوئی۔ بیکمپنی سیفائر ریٹیل کمیٹڈ کی ملکیت کی مکمل سبسیڈیئیری ہےاوررسیفائرریٹیل لمیٹڈ سیفائر ٹیکسٹائل ملزلمیٹڈ کی کمل سبسیڈ ئیری ہے۔اس کمپنی کابنیادی مقصد ٹیکسٹائل اور ذیلی مصنوعات کی تیاری ہے۔

کر کی پراپر ٹیز (پرائیویٹ) کمیٹٹر کر کی پراپر ٹیز (پرائیویٹ) کمیٹٹر (عبنی) کواپریل 2022 میں کمپنیز ایک ، 2017 کے تحت ایک پرائیوئٹ کمپنی لمیٹڈ کے طور پر بنائی گئی تھی۔موجودہ سال کے دوران، سیفا ٹرریٹل اسٹیٹ (پرائیویٹ) کمیٹٹر نے کمپنی میں مزید سرما سیکاری کی ہے اوراس وقت اس کا 65% حصہ ہے۔ریٹل اسٹیٹ (پرائیویٹ) کمیٹٹر سیفا ٹر ٹیکسٹاکل ملزلمیٹڈ کی کمل ملکیت کی سبسیڈ ئیری ہے۔ کمپنی کا بنیادی کاروبار رئیل اسٹیٹ منصوبوں کی مارکیٹنگ اور ترقی ہے۔ بورڈ کی جانب سے

10000 load Nu la نبيل عبداللد ن**د**يم عبدالله لاہور۔ **ڈائر**یگڑ چف ایگزیکیٹو مورخه 26 ستمبر 2023ء

# ڈائر یکٹرزر پورٹ برائے صص یافتگان

سیفائر ونڈ پاور کمپنی لمیٹڈ سیفائر ریٹیل لمیٹڈ ٹرائیکون بوسٹن کنسلڈنگ کار پوریش (پرائیویٹ) لمیٹڈ، سیفائرا نٹرنیشنل اے پی ایس، ڈیذائن ٹیکس ایس ایم سی پرائیوٹ لیمیٹڈ، سیفائر رئیل اسٹیٹ (پرائیویٹ) لمیٹڈ، سیفائر کیمیلز (پرائیویٹ) لمیٹڈ، سیفائر کرین انرجی (پرائیویٹ) لمیٹڈ اور کریک پراپر ٹیز (پرائیویٹ) لمیٹڈ کی ہولڈنگ کمپنی کے بورڈ آف ڈائر کیٹر زنہایت مسرت کے ساتھ 30 جون 2023ء کوکمل ہونے والے سال کے لیے ڈائر کیٹرز رپورٹ معہ کروپ کے آڈٹ شدہ کنسالیڈ یٹڈ اسٹیٹنٹس اور آڈیٹرز رپورٹ پیش کررہے ہیں۔

سدیفا **ئرونڈ پاور کمپنی لمیٹڈ** کمپنی70 فیصد سیفائر ٹیکسٹاکل ملز لمیٹڈ کی ملکیت اور 30 فیصد بینک الفلاح لمیٹڈ کی ملکیت ہے۔کمپنی نے جھمپیر میں 52.80 میگاواٹ گنجائش کے ونڈ فارم لگائے ہیں جنہوں نے نومبر 2015ء سے تجارتی مرگر میاں شروع کردی ہیں۔ پروجیکٹ بہترین صنعتی عمل انجام دے رہا ہے اور اطمینان بخش متائج حاصل ہورہے ہیں۔

سیفا مرریٹیل لمیٹٹر (اس آ رایل) سیفا مرریٹیل لمیٹڈ سیفا مرٹیک ٹاک ملزلمیٹر کی تکمل ملکیت کی سبسیڈ ئیری ہے۔ اس سبیڈیئری کا اہم کاروبار ٹیکسٹاکل اور دیگر مصنوعات کی فروخت کیلیے ''سیفا مر برانڈ'' ریٹیل آ وُٹ لیٹس چلانا ہے۔ ایس آ رایل بنیادی طور پر ٹیکسٹاکل مصنوعات کی تجارت اور ٹیکسٹائل سامان اور دیگر مصنوعات کی فروخت کیلیے ''سیفا مر برانڈ'' ریٹیل پردسینگ کے کاروبار میں مصروف ہے۔ ایس آ رایل پاکستان میں ریٹیل آ وُٹ لیٹس اور ای اسٹورز کے زریعے کام کرتا ہے۔ ایس آ رایل پورے ملک میں (45) ریٹیل اسٹورز چلار ہاہے۔

**ٹرائکون بوسٹن کنسلٹنگ کار پوریشن (پر**ائیویٹ) کمیٹٹر ٹرائکون بوسٹن کنسلٹنگ کار پوریشن (پرائیویٹ) کمیٹٹر سیفائر ٹیکسٹائل ملزلمیٹٹری 37.125 ملکیت کی سیسیڈئیری ہے۔ سیمپنی جھمپیر سندھ میں پاکستانی قوا**نین** سے تحت تشکیل پائی ہےاور 300 X6 میگا داٹ دنڈ انر جی سے (3) پردہیکٹس چلارہی ہے۔ یتیوں پردہیکٹس کی تجارتی سرگرمیاں ستمبر 2018 سے کا میابی کے ساتھ شروع ہوگئی ہیں۔

سیف**ائرانٹرنیشنل اے پی ایس** سیفائرانٹرنیشنل اے پی ایس سیفائر ٹیکسٹائل ملزلمیٹڈ کی کمل ملکیت کی سبسیڈ ئیری ہےاور می لیکیٹی کمپنی ڈ**نما**رک میں وجود میں آئی ،جس کا مقصد کمپنی کی **برآ**مداد کو استحکام دینا ہے۔ بورڈ کی صحیص بورڈ آف ڈائر یکٹرز کے پاس پنی کارکردگی کاازخود شخیصی **بنیاد پرایک موثر نظام** موجود ہے- بورڈ باضا بططور پر قابل قدرر ہنمائی فراہم کرتا ہے اور موثر ادارتی **نظم** وضبط کو یقینی بنا تاہے-

اعتراف انتظامیہ بورڈ آف ڈائر یکٹرز، ٹکراںاداروں جصص یافتگان، گا کہوں، مالیاتی اداروں، سپلائرزاورعملہ وملاز مین کی انتقک محنت اورخلوص ستائش ریکارڈ پر لا ناحیا ہتی ہے۔

Nu been **ند**يم *ع*بداللد چف ایگزیکٹو

منجا**نب** بورڈ

60000 load نبيل عبداللد

بیل عبداللہ ڈائریکٹر

لاہور مورخہ 26 تتمبر 2023ء

- g) سسستمینی کی بی<sup>ر</sup>هتی ہوئی کا روباری صلاح**ت** کے تسلسل میں کوئی قابل ذکر شک وشبز ہیں ہے۔
  - h) ادارتی تعلم وضبط کے بہترین طورطریقوں ہے کوئی بزاانحراف نہیں ہوا
    - i) اہم کاروباری اور مالیاتی اعداد دشار کا اختصار یہ نسلک ہے۔
- j) کمپنی این اہل ملاز مین کے لئے ایم پلائز پرویڈنٹ فنڈ چلاتی ہے-30 جون 2023 کوفنڈ سے گاٹی سرمایہ کاری 577 ملین روپے ہے-
- k) دائر کیٹران، چیف ایگزیکٹوآ فیسر، چیف فناشنل آ فیسر، کمپنی سیکریٹری،ان کے شریک حیات اور چھوٹے بچوں نے سال کے دوران کمپنی کے صص میں کوئی خروفر وخت نہیں کی:

ضابطہاخلاق ضابطہاخلاق کمپنی کے ہرڈائر کیٹراورملازم کو بھیج دی**ا گیا**ہےاورانہوں نے وصول کرلیاہے-

متعلقہ پارٹیول کے سودے کمپنی اسٹاک ایکیچیخ آف پاکسان کے لسٹنگ ریگولیٹن کے ٹرانسفر پرائسنگ کے بہترین طور طریقوں پر کمل طور پر کمن پر این کے حصن اسما کی ساتھ سود ہے مومی طریقہ کار لیعن اسمال کے دوران کمپنی نے متعلقہ پارٹیوں کے ساتھ سود سے کئے – ان سودوں کی تفصیلات غیر مجموعی مالیاتی گوشواروں کے نوٹ 43 میں منکشف کی گئی ہے۔ متعلقہ پارٹیوں کے قابل ذکر سودوں کی تفصیلات آڈٹ کمیٹی کے روبر و پیش کی گئی اور ضالطوں کے تقاضوں کے تحت بورڈ کی آڈٹ کمیٹی کی سفارش پر بورڈ آف ڈائر کیٹرز کے جاتا ہوں کے ایک میں کہ کھی کی سفارش پر بورڈ آف ڈائر کیٹرز کے متعلقہ پارٹیوں کے قابل ذکر سودوں کی گئی ہے۔

ادارتی ساجی ذمہ داری کمپنی وسیح معنوں میں معاشر سے سیمتعلق پنی ذمہ داریوں پر مضبوطی سے یقین رکھتی ہے اور تعلیم ، صحت اور قدرتی ماحول کے شیسے میں کئی اقد امات کے ہیں۔ کمپنی یونا ئیٹر نیشنز طویل کمپیک پر وگرام میں متحرکا نہ طور پر شرکت کرتی ہے۔ ہم اقوام متحدہ کے نصب العین 2030 پر کام کرتے ہوئے پائیدار عالمی تر قیاتی اہداف (SDGs) پر عل کرر ہے ہیں۔ اقوام متحدہ کے پائدارتر تی کے اہداف (UNSDGs) میں حصہ ڈالنے کی ہماری ذمہ داری کے مطابق ، یون میں زیر اور ان کے حصول کے لئے ہماری گئی تک پھیل ہوا ہے۔ ان شراکت داریوں کے زریعے ، ہما پنی طاقتوں اور وسائل کوہم خیال نظیموں کے ساتھ کی کراچا ہے ہیں تا کہ ماحول اور پر شرکت کر قدر کی تعلیم پر نمٹا جا سے ، جس سے ہماری کمپنی اور عالمی برادری دونوں پر شبت اثر پڑے۔ سال کے دوران کمپنی نے صحت ہتا ہم اور ہی جبود کے پر وجکیٹس میں عطیات دیئے ہیں مالیاتی گوشواروں کے نوٹ نمبر 36 میں رپورٹ کیا گیا ہے جس

آڈیٹرز موجودہ آڈیٹرز میسر شائنونگ حمید چوہدری اینڈ کمپنی، چارٹرڈا کاؤنٹنٹس آنے والے اجلاس عام میں ریٹائر ہوجا **میں** گے- بورڈ آف ڈائریکٹرز نے آڈٹ کمپٹی کی سفارش پرمیسرز شائنونگ حمید چوہدری اینڈ کمپنی، چارٹرڈا کاؤنٹنٹس کی بطور کمپنی کے بیرونی آڈیٹر برائے سال30 جون 2024 کے لئے تقرری کی تجویز دی ہے-

> حصص داری کی ساخت 30 جون 2023 کو کمپنی کی صص داری کی ساخت منسلک ہے- ریہ گوشوار کمپینیزا **یکٹ 201**7 کی دفعہ (f)(2)227 کے مطابق تیار کیا **گیا** ہے-

## انساني وسائل ومعاوضه كميثي

| ¥                     |                           |
|-----------------------|---------------------------|
| حاضرا جلاسوں کی تعداد | זי                        |
| 1                     | جناب نديم كرامت           |
| 1                     | جناب <i>نديم عبد</i> الله |
| 1                     | جناب عمر عبداللد          |
| 1                     | مس ماشمومه زېره مجيد      |
| 1                     | جناب شاہرشفیق             |

سال کے دوران انسانی وسائل ومعاوضہ کمیٹی کے ایک(1) اجلاس ہوئے - ہرمبر کی حاضری درج ذیل رہی:

**ڈائر** کیٹران کامعادضہ

بورڈ کے ممبران کا معاوضہ بورڈ خود طے کرتا ہے-تاہم ادارتی نظم وضبط کے ضابطے کے تحت اس بات کوفینی بنایا جاتا ہے کہ کوئی بھی ڈائر یکٹر اپنے معاوضہ کے فیصلے میں شریک نہ ہو-کمپنی نان ایگزیکٹوڈ ائریکٹران کوکوئی معاوضہ ادائہیں کرتی اورآ زادڈ ائریکٹران کواجلاس میں حاضر ہونے کی فیس ادا کی جاتی ہے-چیف ایگزیکٹواور ایگزیکٹو ڈائریکٹران کے معاوضے کا پیکیج مالیاتی گوشواروں کے نوٹ نمبر 42 میں منکشف کیا گیا ہے-

ادارتی اور مالیاتی رپورٹنگ فریم ورک پر بیان بورڈ آف ڈائر کیٹرز وقفے وقفے سے کمپنی کی کلیدی سمت کا جائزہ لیتا ہے-کاروباری منصوبوں اور ہدف کا تعین چیف ایگز کیٹو کرتا ہے اور بورڈ ان کا جائزہ لیتا ہے- بورڈ ادارتی نظم وضبط کے اعلیٰ معیار کو برقر ارر کھنے کے لئے کوشاں ہے- بورڈ نے ادارتی نظم وضبط کے ضابطے کا جائزہ لیا اور تصدیق کرتا ہے کہ:

- a) مالیاتی گوشواروں کے ساتھ دیئے گئے نوٹس کو کمپنیز ا**یکٹ** 2017 کے ضابطوں کے مطابق تیار کیا گیا ہے۔ سیکمپنی کے معاملات ،اس کے کارباری متائج ،اس کے نقد ی کے بہاؤاورا یکویٹی میں تبدیلیوں کو شفافیت کے ساتھ پیش کرتے ہیں۔
  - b) کمپنی میں حسابات کی کتابیں مناسب انداز میں تیار کی گئی ہیں۔
  - c) 🔹 درست حساباتی پالیسیوں کوشکسل کے ساتھ مالیاتی گوشواروں کی تیاری کے دوران کلحوظ خاطر رکھا گیا ہےاور حساباتی تخمینوں کی بنیاد معقول اور مضبوط فیصلوں پر ہے۔
- d) س مالیاتی گوشواروں کی تیاری کے دوران عالمی مالیاتی رپورٹنگ معیارات، جو پاکستان میں لاگو ہیں، کولمحوظ خاطر رکھا گیا ہے۔اوران سے کسی قسم کی پہلوتہی کا مناسب انکشاف اورتشریح کی گئی ہے۔
- e) اندرونی گرفت کے نظام کی شکل مضبوط ہےاور موثر انداز میں نافذ العمل ہےاوراس کی نگرانی کی جاتی ہے۔اندرونی گرفت کی نگرانی کا ییمل اس مقصد سے ساتھ جاری رکھاجا تا ہے کہ گرفت کومزید مشخکم اور نظام کو بہتر بنایا جا سکے۔
- f) سٹیکسوں، ڈیوٹیوں اور چارجز کی مدمیں تمام واجبات کے لئے اختصاص رکھا گیا ہے اور در<mark>ست طریقے</mark> سے ادا کئے جا <mark>تیں گے یا</mark>جہاں دعویٰ کو بطور قرضہ تسلیم نہیں کیا گیا،انہیں اتفاقی واجبات کے طور پر مالیاتی گوشواروں کے نوٹس میں منکشف کیا گیا ہے-

9- کر کی پراپرشیز (پرائیویٹ) کمیٹڈ کر کی پراپر ٹیز (پرائیویٹ) لمیٹڈ ( سمبنی) کواپریل 2022 میں کمپنیز ایک، 2017 کے تحت ایک پرائیوئٹ سمبنی لمیٹڈ کے طور پر بنائی گئی تھی۔موجودہ سال کے دوران ، سیفائر ریئل اسٹیٹ (پرائیویٹ) لمیٹڈ نے کمپنی میں مزید سرمایہ کاری کی ہےاوراس وقت اس کا 65% حصہ ہے۔ریئل اسٹیٹ (پرائیویٹ) لمیٹڈ سیفائر ٹیکسٹائل ملزلمیٹڈ کی کمل ملکیت ک سبسیڈ ئیری ہے۔ کمپنی کا بنیادی کاروبار رئیل اسٹیٹ منصوبوں کی مارکیٹنگ اورتر قی ہے۔

بورد آف دائر يكرز

بورڈ آف ڈائر یکٹرزتین(3)ا گیزیکٹو ڈائر یکٹران، چار(4) نان اگیزیکٹو ڈائر یکٹران اورتین(3) آ زادڈائر یکٹران پرمشتل ہے۔ سال کے دوران بورڈ آف ڈائر یکٹرز کے چھ(6) اجلاس منعقد ہوئے – ہرڈائر یکٹر کے حاضر اجلاسوں کی تعداد درج ذیل ہے:

| حاضرا جلاسوں کی تعداد | فتم                            | نام                        |
|-----------------------|--------------------------------|----------------------------|
| 6                     | ا يكَّرْ يَكْتُودْ ازْ يَكْثُر | جناب <b>ند</b> یم عبداللّد |
| 6                     | ا كَيْرَ يَكْتُودْ ارْ يَكْتُر | جناب <i>نېيل ع</i> بدالله  |
| 6                     | ا يَكَزِيكِتُودْ ازْيكِتْر     | جناب <i>عر عبد</i> الله    |
| 6                     | نان الميكز يكثودا تريكثر       | جنا <b>ب محر</b> عبداللد   |
| 5                     | نان الميكز يكثودا تريكثر       | جناب شا <i>ہد عبدا</i> للہ |
| 6                     | نان الميكز يكثودا تريكثر       | جناب عامر عبداللد          |
| 5                     | نان الميكز يكثودا تريكثر       | جناب <i>يوسف عبد</i> الله  |
| 4                     | <i>آ</i> زادڈائریکٹر           | جناب نديم كرامت            |
| 6                     | <u> آ زاد ڈائر یکٹر</u>        | جناب شام <sup>یش</sup> فیق |
| 6                     | <u> </u>                       | مس ماشمومه زهره مجيد       |
| 1                     | <i>آ</i> زادڈائر یکٹر          | جناب مرزاسليم بيگ(*)       |

15 June 2023(\*) کونٹے آ زادڈائر یکٹر منتخب ہوئے۔

|                                                                            |                       | آ ڈٹ <sup>ی</sup> میٹی |  |
|----------------------------------------------------------------------------|-----------------------|------------------------|--|
| سال کے دوران آڈٹ کمیٹی کے چار (4) اجلاس ہوئے - ہرمبر کی حاضری درج ذیل رہی: |                       |                        |  |
|                                                                            | حاضرا جلاسوں کی تعداد | ئام                    |  |
|                                                                            | 4                     | جناب نديم كرامت        |  |
|                                                                            | 3                     | جناب عامر عبدالله      |  |
|                                                                            | 3                     | جناب يوسف عبدالله      |  |
|                                                                            | 4                     | جناب شام شفق           |  |

1- س**یفا ترونڈ پا**ور کمپنی کمیٹٹر <sup>کم</sup>پنی کی 70 فیصد ملکیت سیفائر ٹیکسٹائل ملز کے پاس ہےاور 30 فیصد ملکیت بینک الفلاح لمیٹڈ کے پاس ہے-کمپنی نے ا**یک** ونڈ فارم جھمپیر سندھ میں قائم کیا ہے جس کی گنجائش 52.8 میگاواٹ ہے جس نے تحبارتی آ پریشنز کا آ غازنومبر 2015 سے کیا-پروجیکٹ بہترین صنعتی طور طریقوں پڑمل کررہا ہےاور تسلی بخش متائج فراہم کررہا ہے-

2- سیفا مزریٹیل لمیٹڈ (اس آ رایل) سیفا نزریٹیل لمیٹڈ سیفا مزنکی ٹیل ملزلمیٹڈ کی کمل ملکیت کی سبسیڈ ئیری ہے۔اس سبسیڈ میزی کا اہم کاروبار ٹیک ٹائل اور دیگر مصنوعات کی فروخت کیلئے ''سیفا مزیراغڈ'' ریٹیل آ وُٹ لیٹس چلانا ہے۔ایس آ رایل بنیادی طور پر ٹیکسٹائل مصنوعات کی تجارت اور ٹیکسٹائل سامان اور دیگر متعلقہ مصنوعات کے زریع خریدہ فروخت ، درآ مد، برآ مداور پروسیسک کے کاروبار میں مصروف ہے۔ایس آ رایل پاکستان میں ریٹیل آ وُٹ لیٹس اورا کی اسٹورز کے زریعے کا مکرتا ہے۔ایس آ رایل پورے ملک میں (45) ریٹیل اسٹورز چلار ہا ہے۔

3- ٹرانگون بوسٹن کنسلٹنگ کارپور**یشن (پ**رائیویٹ) کمیٹڈ ٹرانگون بوسٹن کنسلٹنگ کارپور**یشن (پ**رائیویٹ) کمیٹڈ سیفائر ٹیکسٹائل ملزلمیٹڈ کی 37.125 ملکیت کی سبسیڈ ئیری ہے۔ کمپنی کی تفکیل پاکستانی قوا**نین** کے تحت ہوئی ہےاوراس وقت 50 میگاواٹ کے تین پروجیکٹس جھمپیر سندھ میں چلارہی ہے-ان تمام پروجیکٹس نے سمبر 2018 میں اپنی تجارتی آ پریشنز کا آغاز کردیا تھا-

4 - سیفا مرانٹر بیشل اے پی الیس سیفا ئرانٹر بیشل اے پی ایس سیفا ئر ٹیکسٹاکل ملزلمیٹڈ کی کمل ملکیت کی سبسیڈ ئیری ہےاور یہ لیٹیلیٹی کمپنی ڈ نمارک میں وجود میں آئی ،جس کا مقصد کمپنی کی برآ مدادکوا شخکام دینا ہے۔

5 - **ڈیزائن ٹیکس ایس ایم سی پرائیوٹ لیمیٹ**ر ڈیزائن ٹیکس ایس ایم سی پرائیوٹ لیمیٹڈ کو کمپنی ا**یکٹ** 2017 کے تحت ایس ایم سی پرائیوٹ لیمیٹڈ کے طور پر قائم کیا **گیا**۔ سیمپنی سیفائرریٹیل کمیٹر کی کمل ملکیت سبسیڈ ئیری ہےاور سیفائر ریٹیل لمیٹڈ سیفائر ٹیکسٹاکل ملزلمیٹڈ کی کمل سبسیڈ ئیری ہے۔اس کمپنی کابنیادی مقصد ٹیکسٹاکل اورذ **یلی** مصنوعات کی تیاری ہے۔

6- سیفا **مُرَسِّل**اسٹیٹ (**پرائیویٹ) لمیٹڈ** سیفا مُرَسِّل اسٹیٹ (پرائیویٹ) لمیٹڈسیفا مُرٹیکسٹاک ملزلمیٹڈ کی کمل ملکیت کی سبسیڈ ئیری ہے جورٹیل اسٹیٹ کے مصوبہ میں سرمایہ کاری کے مقصد کے لئے اس سال قائم کی گئی ہے-

7- سیفائر کیمیکز (مرائیویٹ) کمیٹڈ سیفائر کیمیز (مرائیویٹ) کمیٹڈ سیفائر ٹیکسٹائل ملز کمیٹر کی کمل ملکیت کی سبسیڈئیری ہے جو کہ کیمیائی مصنوعات کی تیاری اور فروخت کے مقصد کے لئے قائم کی گئی ہے-8- سیفا**ئر کرین انر**جی (مرائیویٹ) کمیٹڈ سیفائر کرین انرجی (مرائیویٹ) کمیٹڈکورواں سال سے دوران قابل تجدید توانائی کے منصوبوں میں سرما یہ کاری کرنے کے مقصد کے لئے ملکیتی ذیلی کے طور پر قائم کیا گیا ہے۔

| روپے ہزاروں میں |                                                                                |
|-----------------|--------------------------------------------------------------------------------|
| 4,701,333       | منافع قبل ازئیکس                                                               |
| (1,410,160)     | منها: شیکس                                                                     |
| 3,291,173       | منافع بعداز ثيكس                                                               |
| (40,259)        | ملاز مین کے ریٹائرمنٹ کےفوائد پرنقصان کی از سرنو پیائش                         |
| 40,895          | ا کمویٹی انویسٹمنٹ کی منصفانہ قیمت پرفروخت پر منافع                            |
| 26,337,253      | جع: غیر <i>مصر</i> ف شدہ منافع بیچھے سے لا <b>یا گیا</b>                       |
| 29,629,062      |                                                                                |
| (216,898)       | حتمی منافع منقسمہ برائے سال مختتمہ 30 جون 2022 (100 فیصد یعنی 10 روپے فی حصص ) |
| 29,412,164      | غیر <i>مصرف</i> شدہ منافع آ گے لے جا <b>یا گیا</b>                             |
|                 | بعدازان اثرات                                                                  |
| (216,898)       | حتمی منافع منقسمہ برائے سال مختتمہ 30 جون 2023 (100 فیصد یعنی 10 روپے فی حصص ) |

| (216,898)  | مسمی مناقع منقسمہ برائے سال طنتمہ 30 جون 2023 (100 فیصد یعنی10 روپے فی تصص) |
|------------|-----------------------------------------------------------------------------|
| 29,195,266 | <u>نحیر مصرف شدہ منافع آ گے ل</u> ے جاپا گیا                                |

منافع منقسمہ سمپنی کے بورڈ آف ڈائر یکٹرز نے سال مختتمہ 30 جون 2023 (30 جون 2022 میں :100 فیصد ) کے لئے نقد منافع منقسمہ 100 فیصد یعنی10 روپے فی حصص کے حساب سے سفارش کرتے ہوئے اظہار مسرت کیا ہے-

# مستقبل کے امکا**نات** عالمی ساد بازاری اور بلندافراط ذرکی وجہ سے ٹیکسٹاکل انڈسٹری دباؤ کا شکار ہے۔گھر ی<mark>لو</mark>ماحول سیاسی غیریقینی صورتحال کے ساتھ کر وبار کرنے کی زیادہ لا**گت** بشمول زیادہ مالیاتی لاگت اور توانائی کی بڑھتی ہوئی قیبتوں سے زبردست دباؤ پیدا ہور ہاہے۔ انتظامیہ جاری چیلنجوں **پرقابو پانے کے لئے کوشاں رہے گی اور معقول منافع کے حصول کے لئے پرامید ہے۔**

س**یائر** ٹیکسٹاکل ملزلمیٹڈ کی ذ**یلی ک**ینیاں سمپنی کی ملکیت میں نو ذیلی کمپنیاں میں جن میں سے چھرکی 100 فیصد ملکیت سیفائر ٹیکسٹاکل ملزلمیٹڈ کے پاس ہے- ہر ذیلی کینی کاانتصار بیدرج ذیل ہے:

# حصص یافتگان کے لئے ڈائر یکٹرزر پورٹ

آپ کی کمپنی کے ڈائر یکٹران اپنی رپورٹ کے ساتھ کمپنی کے آڈٹ شدہ مالیاتی گوشوارے برائے مختتمہ سال 30 جون 2023 پیش کرتے ہوئے اظہار مسرت کرتے ہیں-

> مالیاتی جائزہ درج ذیل میں اہم مالیاتی اعدادوشار پیش کئے گئے ہیں:

2022

2023

| ۔ ویے ہزاروں میں | میں | روں | ہزا | بے | رو_ |
|------------------|-----|-----|-----|----|-----|
|------------------|-----|-----|-----|----|-----|

| خالص فروخت       | 72,837,269  | 61,373,384  |
|------------------|-------------|-------------|
| خام منافع        | 10,369,684  | 11,859,068  |
| کاروباری منافع   | 9,384,894   | 11,116,712  |
| ديگرآ مدن        | 2,453,961   | 3,007,581   |
| مالياتى لاگت     | (4,683,561) | (2,659,056) |
| منافع قبل ازشيس  | 4,701,333   | 8,457,656   |
| منافع بعداز ثيكس | 3,291,173   | 7,015,552   |
|                  |             |             |

سمپنی کی خالص فروخت اضاف کے ساتھ 72.837 بلین روپے رہیں جو کہ گزشتہ سال 61.373 بلین روپتھیں-خالص فروخت میں اضافہ کی وجہ پاکستانی روپے کی قدر میں کی اورقجی نمو کی وجہ سے فروخت کی قیمتوں میں اضافے کی وجہ ہے ہوا-

سال کے دوران عالمی طلب میں کمی، درآمدی روئی کی بلند قیت اور بجلی کے نرخوں میں اضافے کی وجہ سے ٹیک ٹاکل مصنوعات کے مارجن دباؤ میں ہے۔سال کے آخر میں خام مال کی قیمتوں میں کمی کے نیتج میں کمپنی کے پاس رکھی گئی انوینٹری کی قیمت کو معقول بنانے کی وجہ سے ایٹر جسٹمنٹ کا مجموعی منافع متاثر ہوا۔ فروخت کے لحاظ سے خام منافع کی شرح 19.32 فیصد سے کم ہوکر 14.24 فیصد ہوگئی-


چېرمېن کې جائز در يور په

سمپنی کے ڈائر یکٹران اپنے فرائض قانون کے مطابق اور صص یافتگان کے بہترین مفادات میں ادا کررہے ہیں۔ سیفائر ٹیکسٹائل ملز لمیٹڈ کے بورڈ آف ڈائر یکٹرز کا سالا نہ جائزہ کوڈ آف کارپوریٹ کے تحت کیا جاتا ہے۔ اس جائزے کا مقصداس کویقینی بنانا ہے کہ بورڈ کی مجموعی کارکردگی اورافادیت کو کمپنی کے ختص کردہ مقاصد کے نناظر میں پر کھا جاسکے۔

مالی سال برائے ۲۰ جون ۲۰ ۲۰ء کے لیے بورڈ کی مجموعی کار کردگی اور افادیت اطمینان بخش قرار پائی ہے۔ مجموعی جائزے کا اطمینان بخش ہونا ضروری اجزاء کے انفرادی جائزے پر تحصر ہے جن میں دوراندیشی، نصب العین اور اقدار، حکمت عملی کے بنانے میں کردار، پالیسیز کی تشکیل، کمپنی میں جاری کاور باری سرگر میوں کی نگرانی ، مالیاتی وسائل کے انتظام کی نگرانی ، موثر مالی نگرانی ، بورڈ کے کاروبارکو پورا کرنے میں ملاز مین کے ساتھ منصفانہ سلوک اور بورڈ کی سرگر میوں کو انداز سے پورا کر ما شامل ہیں۔ میں بورڈ کی جانب سے ان کی مثبت شراکت اور مسلسل وابستگی کے لئے اپنے اعتر اف اور شکر گرزاری کوبھی بڑھانا چا ہتا ہوں۔

سیفائر ٹیکسٹائل ملز بورڈ کی تشکیل، طریفہ کاراور بورڈ اوراس کی کمیٹی کی میٹنگز سے سلسلے میں تمام قوانین کی پاس داری کرتا ہے۔ کمپنی کے بورڈ آف ڈائر یکٹرز اوراس کی کمیٹی کی ملاقا توں میں ایجنڈ امع دیگر ضروری دستاویزات قبل از وقت فراہم کئے گئے۔ بورڈ ضروری سرگرمیوں اور ذمہ داریوں کو موثر طریفے سے انجام دینے کے لئے با قاعدگی سے ملاقات کرتا ہے۔ بورڈ نے اپنے تمام اختیارات کا استمال قانونی اور ریگولیشن سے مطابق کیا ہے اورنان ایگز کیٹواورآ زادڈ ائر کیٹرز بھی اہم فیصلوں میں برابری کی بنیاد پر شامل ہوتے ہیں۔

بورڈ کی جانب سے



لاہور۔ 26 ستمبر <u>202</u>3ء

## Notes



## Notes





## Sapphire Textile Mills Limited

212, Cotton Exchange Building, I.I. Chundrigar Road, Karachi, Pakistan.

Phone: +92 21 111 000 100 +92 21 3241 0930 E-Mail: contact@sapphiretextiles.com.pk

4th Floor Tricon Corporate Centre Jail Road, Gulberg II, Lahore, Pakistan.

Phone: +92 42 111 000 100,111 000 091 +92 42 35758195

E-Mail: contact@sapphiretextiles.com.pk