ANNUAL REPORT 2023



ELLCOT SPINNING MILLS LIMITED

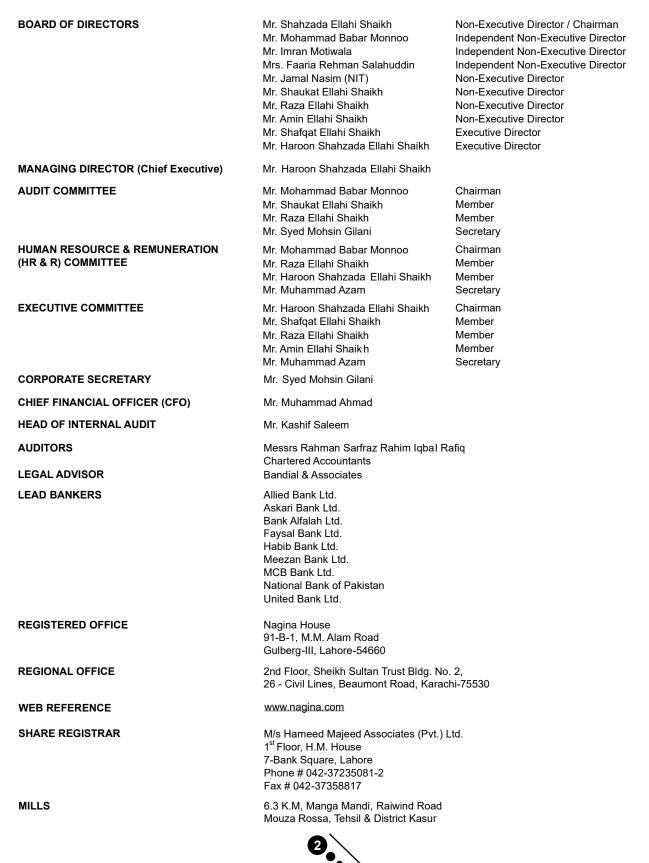
An ISO 9001:2015 Certified Company

CONTENTS

Company Information	02
Notice of Annual General Meeting	03
Vision and Mission Statement	10
Chairman Review Report	11
Directors' Report to the Members	13
Statement of Compliance with Listed Companies (Code of Corporate Governance) Regulations, 2019	23
Shareholders' Information	25
Pattern of Shareholding	28
Key Financial Information	30
Independent Auditor's Review Report on the Statement of Compliance contained in Listed Companies (Code of Corporate Governance) Regulations, 2019	31
Independent Auditor's Report	32
Statement of Financial Position	36
Statement of Profit or Loss	38
Statement of Comprehensive Income	39
Statement of Cash Flows	40
Otesta ment of Obergraphin Equity	44
Statement of Changes in Equity	41
Notes to the Financial Statements	41



COMPANY INFORMATION



NAGINA



NOTICE OF ANNUAL GENERAL MEETING

Notice is hereby given that the 35th Annual General Meeting of members of ELLCOT SPINNING MILLS LTD. will be held at the Registered Office of the Company situated at Nagina House, 91-B-1, M.M. Alam Road, Gulberg-III, Lahore on Friday, October 27, 2023 at 11:30 a.m and virtually through video conference facility to transact the following business:-

ORDINARY BUSINESS

- 1) To confirm minutes of the Extraordinary General Meeting held on June 20, 2023.
- 2) To receive, consider and adopt Audited Financial statement of the Company together with the Chairman's Review Report, Directors' and Auditors' reports thereon for the year ended June 30, 2023.
- 3) To approve and declare final cash dividend at Rs. 6/- per share i.e. 60% for the year ended June 30, 2023, as recommended by the Board of Directors.
- 4) To appoint Auditors and fix their remuneration for the year ending on June 30, 2024 and fix their remuneration.

SPECIAL BUSINESS

5) To consider and if deemed fit, pass with or without modification the following Special Resolution for transmission of Annual Audited Accounts of the company to members through QR enable code and weblink as allowed by Security and Exchange Commission of Pakistan vide its Notification S.R.O. 389(i)/2023 dated March 21, 2023 instead of CD/DVD/USB.

RESOLVED THAT the consent of the members be and is hereby accorded to circulate the Annual Audited Financial Statements including auditor's report, Directors' report, Chairman's review and other reports contained therein to the Members of Ellcot Spinning Mills Limited through QR enable code and weblink.

RESOLVED THAT the Annual Audited Financial Statements of Ellcot Spinning Mills Limited be circulated to members through email in case email has been provided by the members of the company, without receiving consents from the members.

- 6) To ratify and approve transactions conducted with Related Parties for the year ended June 30, 2023 and authorize the Board of Directors of the Company to approve transactions with related parties by passing the following special resolutions with or without modifications:
- a) **RESOLVED** that the transactions conducted with Related Parties as disclosed in Note 38 of the financial statements for the year ended June 30, 2023 be and are hereby ratified, approved and confirmed.
- b) **FURTHER RESOLVED** that the Board of Directors of the Company be and is hereby authorized to approve all related party transactions to be carried out during the financial year 2024. These transactions shall be deemed to have been approved by the shareholders and shall be placed before the shareholders in the nextAGM for their formal ratification/approval.

3_`

7) To transact any other ordinary business with the permission of the Chair.

Statements under Section 134 (3) of the Companies Act, 2017 pertaining to the special business and under the Companies (Investment in Associated Companies or Associated Undertakings) Regulations, 2017 are annexed.

By Order of the Board

Syed Mohsin Gilani Corporate Secretary

Lahore : September 25, 2023



Notes:

- 1. The Share Transfer Books of the Company will remain closed from October 21, 2023 to October 27, 2023 (both days inclusive). Transfers received in order by our Shares Registrar, M/s Hameed Majeed Associates (Pvt.) Limited, 1st Floor, H.M. House, 7-Bank Square, Lahore by the close of business on October 20, 2023 will be considered in time to entitle the transferees for payment of dividend and to attend the AGM.
- 2. A member of the Company entitled to attend and vote at the Extraordinary General Meeting may appoint another member as his/her proxy to attend and vote in place of him/her at the meeting. Proxies in order to be effective must be received at the Registered Office of the Company duly stamped and signed not less than 48 hours before the time of meeting. A proxy must be a member of the Company. Proxy Forms in Urdu and English languages are attached to the notice circulated to the shareholders.
- 3. Members who have deposited their shares into Central Depository Company of Pakistan Limited (CDC) will further have to follow the under mentioned guidelines as laid down by the Securities and Exchange Commission of Pakistan in Circular No 1 of 2000.

A. For Attending the Meeting

- a) In case of Individuals, the account holder and/or sub-account holder whose registration details are uploaded as per the CDC Regulations, shall authenticate his/her identity by showing his/her original CNIC or, original Passport at the time of attending the Meeting.
- b) In case of corporate entity, the Board's resolution power of attorney with specimen signature of the nominee shall be produced (unless it has been provided earlier) at the time of the Meeting.

B. For Appointing Proxies

- a) In case of individuals, the account holder and/or sub-account holder whose registration details are uploaded as per the CDC Regulations, shall submit the proxy form as per above requirements.
- b) The proxy form shall be witnessed by two persons, whose names, addresses and CNIC numbers shall be mentioned on the form.
- c) Attested copies of the CNIC or the passport of beneficial owners and the proxy shall be furnished with the proxy form.
- d) The proxy shall produce his original CNIC or original passport at the time of the Meeting.
- e) In case of corporate entity, the Board's resolution power of attorney with specimen signature shall be furnished (unless it has been provided earlier) along with proxy form to the Company.
- 4. The members can also participate in the General Meeting through video link facility

To attend the Annual General meeting through video link, members and their proxies are requested to register their following particulars by sending an e-mail at azam@nagina.com.

Folio/CDC Account No.	No. of Shares held	Name	CNIC No.	Cell No.	Email address

The video link and login credentials will be shared with the shareholders whose e-mails, containing all the requested particulars, are received at the given e-mail address by or before the close of business hours (5:00 p.m.) on October 26, 2023.





5. Voting Through Postal Ballot / E-voting

Pursuant to Companies (Postal Ballot) Regulations 2018 and read with Sections 143 and 144 of the Companies Act, 2017, members will be allowed to exercise their right to vote through voting by post or electronic voting facility for the special business agenda items # 5 and 6 in its forthcoming Annual General Meeting to be held on Friday October 27, 2023, at 11:30 a.m in accordance with the requirements and subject to the conditions contained in the aforesaid Regulations.

- a) E-Voting will start from October 23, 2023 and shall close on October 26, 2023 at 5:00 pm. Details of e-voting facility will be shared through e-mail with those members of the Company who have their valid CNIC numbers, Cell Numbers, and e-mail addresses available in the Register of Member by the close of business on October 20, 2023.
- b) Members of the Company who want to opt for voting through postal ballot are requested to ensure that duly filled and signed ballot paper along with clear copy of valid CNIC should reach at the address, The Chairman, ESML, Nagina House, 91-B-1, M.M. Alam Road, Gulberg-III, Lahore or email at azam@nagina.com one day before the Annual General Meeting, i.e., on October 26, 2023 before 5:00 p.m. during working hours. The signature on the ballot paper shall match with their signature on CNIC. The Ballot paper has also been placed on the Company's website https:// www.nagina.com to download. A postal ballot received after this time/date shall not be considered for voting.
- 6. In accordance with the provisions of Section 242 of the Companies Act, 2017 and Companies (Distribution of Dividends) Regulation 2017, it is mandatory for a listed company to pay cash dividend to its shareholders only through electronic mode directly into their bank account designated by the entitled shareholders instead of issuing physical dividend warrants. Therefore, shareholders are requested to provide the particulars relating to name, folio number, bank account number, IBAN Number, title of account and complete mailing address of the bank directly to the Company's Share Registrar in case of physical shareholders and directly to the relevant Participant / CDC Investor Account Service in case of maintaining shareholding under Central Depository System (CDS).

In case of non-receipt of above information, the dividend shall be withheld.

7. The rates of deduction of income tax from dividend payments under Section 150 of the Income Tax Ordinance, 2001 shall be as follows:

i)	Rate of Withholding Income Tax deduction for the persons whose names are appearing on ATL.	15%
ii)	Rate of Withholding Income Tax deduction for the persons whose names are not appearing on ATL.	30%

To enable the company to make tax deduction on the amount of cash dividend @ 15% instead of 30%, shareholders whose names are not appearing on Active Taxpayers' List (ATL) available on the website of FBR are advised to immediately make sure that their names are entered in ATL, otherwise tax on their cash dividend will be deducted @ 30% instead of 15%.

Further, according to clarification received from Federal Board of Revenue (FBR), withholding tax will be determined separately on "Filer/ Non-Filer" status of principal shareholder as well as joint-holders (s) based on their shareholding proportions, in case of joint accounts. In this regard all shareholders who hold shares jointly are requested to provide shareholding proportions of principal shareholder and joint-holder(s) in respect of shares held by them to our Share Registrar, in writing, within 10 days of this notice, otherwise it will be assumed that the shares are equally held by principal shareholder and joint-holder(s).

6,



- 8. The financial statements for the year ended June 30, 2023 shall be uploaded on the Company's website www.nagina.com twenty-one days prior to the date of holding of annual general meeting.
- 9. Members can exercise their right to demand a poll subject to meeting requirements of Section 143-145 of Companies Act, 2017 and applicable clauses of Companies (Postal Ballot) Regulations 2018.
- 10. If the Company receives consent from the members holding at least 10% shareholding residing in a city, to participate in the meeting through video-link at least 07 days prior to date of the meeting, the Company will arrange facility of video-link in that city subject to availability of such facility in that city.
- 11. As per Section 72 of the Companies Act, 2017, every existing listed company shall be required to replace its physical shares with book-entry form in a manner as may be specified and from the date notified by the Commission, within a period not exceeding four years from the commencement of this Act, i.e. May 30, 2017.

The shareholders having physical shareholding are encouraged to open CDC sub-account with any of the brokers or Investor Account directly with CDC to place their physical shares into scrip less form, this will facilitate them in many ways, including safe custody and sale of shares, any time they want, as the trading of physical shares is not permitted as per existing regulations of the Pakistan Stock Exchange Ltd.

- 12. Members are requested to promptly notify the Company of any change in their registered address.
- 13. For any query/ information, the investors may contact the Shares Registrar and / or the Company: Mr. Syed Mohsin Gilani, Phone No. 042-35756270 Ext. 337, email address: mohsin.gilani@nagina.com





STATEMENT U/S 134 (3) OF THE COMPANIES ACT, 2017

This statement sets out the material facts concerning the Special Business to be transacted at the Annual General Meeting of the Company to be held on October 27, 2023.

1. Circulation/Dissemination of Annual Audited Financial Statements through QR enabled code and weblink.

In view of technological advancements, and taking into account that old technology is becoming obsolete, SECP vide S.R.O. 389 (I)/2023 dated March 21, 2023, subject to the approval of the members of the Company, has allowed listed companies to circulate the Annual Report including audited financial statements, auditor's report and Directors report, etc to its members through QR enabled code and weblink and also permitted that the circulation of annual financial statements through CD/DVD/USB may be discontinued.

2. Agenda item No. 6 (a) - Ratification and Approval of Related Party Transactions

All the transactions carried out by the Company with related parties during the financial year ended June 30, 2023 given in the related party note 38 of the Annual Financial Statements of the Company for the year ended June 30, 2023.

The Company carried out transactions with Related Parties on arm's length basis as per the approved Related Party Transactions Policy in the normal course of business and periodically reviewed by the Board Audit Committee pursuant to Clause 15 of Listed Companies (Code of Corporate Governance) Regulations, 2019.

The transactions with related parties have been approved by the Board in the quarterly / annual financial statements during the fiscal year 2022-23, however, the Board decided to place above related party transaction concluded during the fiscal year 2022-23 before the shareholders in AGM for ratification and approval due to the interests/concerns of some of the directors due to common directorship.

3. Agenda item No. 6 (b) - Authorization for the Board of Directors to approve related party transactions during the financial year ending June 30, 2024.

The Company shall be conducting transactions with the related parities during the year ending June 30, 2024 in the ordinary course of business and at arm's length basis under the policy of the Company for related party transactions. All transactions entered into or to be entered into with related parties require the approval of the Audit Committee of the Board. Upon recommendation of the Audit Committee, such transactions shall be placed before the Board of Directors for approval. In order to promote transparent business practices, the shareholders are recommended to authorize the Board of Directors of the Company to approve transactions with the related parties for the year ending June 30, 2024, which transactions shall be deemed to be approved by the shareholders. These transactions shall be placed before the next AGM for their formal ratification/approval. The Directors are interested in the resolutions only to the extent of their common directorship in such related parties.

STATEMENT UNDER RULE 4(2) OF THE COMPANIES (INVESTMENT IN ASSOCIATED COMPANIES OR ASSOCIATED UNDERTAKINGS) REGULATIONS, 2017

a.	Total investment approved.	Rs.100,000,000/= (Rupees one hundred million only) to each of the following associated company: i) Prosperity Weaving Mills Ltd. (PWML) ii) Nagina Cotton Mills Ltd. (NCML)
b.	Amount of investment made to date:	Nil

0,



с.	Reasons for deviations from the approved timeline of investment, where investment decision was to be implemented in specified time; and	Due to better cash flows, the associated companies did not need funds envisaged u/s 199 of the Companies Act, 2017. Therefore, no investment transaction took place during the year 2022-23				
d.	Material change in financial statements of associated company or		Present F Position as 30, 2		Financial P the time of a on June 3	pproval as
	associated undertaking		PWML	NCML	PWML	NCML
	since date of the			Rupees i	n Millions	
	resolution passed for approval of investment.	Net sales	14,654.708	12,818.758	6,018.541	7,070.172
	approval of investment.	Gross profit	1,092,517	1,339.638	529.557	593.821
		Profit before tax	344.564	803.518	247.969	100.274
		Profit after tax	153.129	589.947	154.755	7.629

BALLOT PAPER FOR VOTING THROUGH POST

In person and virtual Annual General Meeting to be held on Friday, October 27, 2023 at 11:30 A.M, Nagina House, 91-B-1, M.M. Alam Road, Gulberg-III, Lahore-54660, Phone :042-35756270, Website: www.nagina.com

Designated email address of the Chairman at which the duly filled in ballot paper may be sent: chairman@nagina.com

Name of shareholder/joint shareholders	
Registered Address	
Number of Shares held (on close of October 21, 2023) and folio number	
CNIC No/Passport No (in case of foreigner) (Copy to be attached)	
Additional information and enclosures (in case of representative of body corporate, Corporation and Federal Government)	

I / we hereby exercise my/our vote in respect of the following resolution through postal ballot by conveying my/our assent or dissent to the following resolution by picking tick (v) mark in the appropriate box below:

1. Resolution for Agenda No: 05

RESOLVED THAT the consent of the members be and is hereby accorded to circulate the Annual Audited Financial Statements including auditor's report, Directors' report, Chairman's review and other reports contained therein to the Members of Ellcot Spinning Mills Limited through QR enable code and weblink.

RESOLVED THAT the Annual Audited Financial Statements of Ellcot Spinning Mills Limited be circulated to members through email in case email has been provided by the members of the company, without receiving consents from the members.





2. Resolution for Agenda No.06

RESOLVED that the transactions conducted with Related Parties as disclosed in Note 38 of the financial statements for the year ended June 30, 2023 be and are hereby ratified, approved and confirmed'

FURTHER RESOLVED that the Board of Directors of the Company be and is hereby authorized to approve all related party transactions to be carried out during the financial year 2024. These transactions shall be deemed to have been approved by the shareholders and shall be placed before the shareholders in the next AGM for their formal ratification/approval.

Resolution	I/We assent to the resolution (FOR)	I/We dissent to the resolution (AGAINST)
Resolution for Agenda No. 05		
Resolution for Agenda No.06		

Signature of shareholder(s):_____ Place:_____Date:_____

NOTES/PROCEDURE FOR SUBMISSION OF BALLOT PAPER:

- 1. Duly filled and signed original postal ballot should be sent to the Chairman, Ellcot Spinning Mills Ltd., at Nagina House, 91-B-1, M.M. Alam Road, Gulberg-III, Lahore-54660 or a scanned copy of the original postal ballot to be emailed at: chairman@nagina.com.
- 2. Copy of CNIC/Passport (in case of foreigner) should be enclosed with the postal ballot form.
- 3. Postal Ballot forms should reach chairman of the meeting on or before October 26, 2023 during working hours. Any Postal Ballot received after this date, will not be considered for voting.
- 4. Signature on Postal Ballot should match the signature on CNIC/Passport (in case of foreigner).
- 5. Incomplete, unsigned, in correct, defaced, tom, mutilated, over written ballet papers will be rejected.
- 6. In case of representative of body corporate and corporation, Postal Ballot must be accompanied with copy of CNIC of authorized person, along with a duly attested copy of Board resolution, Power of Attorney, or Authorization Letter in accordance with Section(s) 138 or 139 of the Companies Act 2017, as applicable, unless these have already been submitted along with Proxy Form. In case of foreign body corporate etc. all documents must be attested from the Pakistani Embassy having jurisdiction over the member.
- 7. Ballot paper has also been placed on the website of the Company www.nagina.com. Members may download the ballot paper form the website or use original/photocopy published in newspapers.



Vision:

NAGIN

To be a dynamic, profitable and growth oriented company.

Mission:

To be the leading producer of cotton and blended yarn for knitting and weaving for local and international customers manufacturing well-known textile brands.

To strive for excellence and sustain position as a preferred supplier for yarn with a customer focused strategy.

Continuous enhancement the quality objectives for customer satisfaction and operational efficiencies.

To achieve the comparative advantage by employing latest technologies for enhancing the efficiency and productivity.

To build enduring relationship with our suppliers by giving them fair return on their products and services.

To provide a professional, open and participative environment to our dedicated employees for developing their potential and team performance.

To give consistent financial returns to the shareholders on their investments.

To be responsible to the society, employees and communities in which we operate by initiating health care, education and social welfare activities.





REVIEW REPORT BY THE CHAIRMAN ON THE OVERALL PERFORMANCE OF BOARD AND EFFECTIVENESS OF THE ROLE PLAYED BY THE BOARD IN ACHIEVING THE COMPANY'S OBJECTIVES

The Board of Directors (the Board) of Ellcot Spinning Mills Limited (ESML) has performed their duties diligently in upholding the best interest of shareholders of the Company and has managed the affairs of the Company effectively and efficiently. The Board has exercised its powers and has performed its duties in compliance with Companies Act 2017 and Listed Companies (Code of Corporate Governance) Regulations, 2019 (the Code). During the financial year 2022-23 the Board achieved its objectives by performing the following functions:

- Actively participated in the strategic planning process, enterprise risk management system, policy development, and financial structure, monitoring and approval;
- All the significant issues throughout the year were presented before the Board or its committees to strengthen and
 formalize the corporate decision making process and particularly all the related party transactions executed by the
 Company were approved by the Board on the recommendation of the Audit Committee. In case the majority of the
 Directors either directly, or indirectly becomes interested in related party transactions due to Group's structure;
 accordingly, additional approval from shareholders in respect of transactions with a related party shall be obtained in
 the Annual General Meeting so that the Company can carry its business smoothly;
- Reviewed the effectiveness of internal control system through self-assessment mechanism and / or internal audit activities;
- Approved the director's report, quarterly and annual financial statements and ensured that the content of the directors' report are in accordance with the requirement of applicable laws and regulations;
- Ensured the hiring, evaluation and compensation of quality professionals with focus on creating a work environment with equal opportunity for all
- Ensured the timely dissemination of information among its members and that the Board members are kept abreast of developments between meetings;
- Exercised its powers in light of the power assigned to the Board as per the relevant laws and regulations applicable on the Company and the Board has always prioritized the Compliance with all the applicable laws and regulations in terms of their conduct as directors and exercising their powers and decision making; and
- Necessary Board agenda and related supporting documents were duly made available to the board in sufficient time before the Board and its Committee Meetings. The non-executive and independent directors are equally involved in important decisions of the board.

The annual evaluation of the Board's performance is assessed based on the key areas where the Board requires clarity to provide high level oversight, including the strategic process; key business drivers and performing milestones, the global economic environment and competitive context in which the Company operates; the risks faced by the Company's business; Board dynamics; capability and information flows. Based on the aforementioned, it can reasonably be stated that the Board of ESML has played a key role in ensuring that the Company objectives are not only achieved but also exceeded expectations through a joint effort with the management team and guidance and oversight by the Board and its members.

0

Shahzada Ellahi Shaikh Chairman

Lahore: September 25, 2023

ایلکو ٹ سپنٹک ملز کمیٹڈ بورڈ کی مجموعی کارکردگی ادر کمپنی کے مقاصد کے حصول میں بورڈ کے متوثر کردار پر چیئر مین کی جائز ہ ریورٹ

ايلكو ب يبنك ملزلميند (ESML) كربور في آف ڈائر كمرز (بور ڈ) نے تمينى كے حصد داروں كر بہترين مغادكو برقر ارر تحضين اپنى ذمد دارياں تندى سے انجام دينے ميں اور كمينى كے اموركومؤثر اور بروقت انداز سے منظم كيا ہے۔ بورڈ نے كمينيز ايك 2017 اور لسيركينيز (كو في آف كار پوريك كونس) ريكوليشنز، 2019 (كو فى كى تقيل ميں اپنى فرائض سرانجام دينے ميں - مالى سال 23-2022 كے دوران بور ڈ نے درج ذيل كام سرانجام دے كراپنے مقاصد حاصل كے:

- اسٹر پیجٹ منصوبہ بندی کے عمل،ادارے کولاحق خطرات کا انتظام، پالیسی ڈویلپہنٹ،اور مالیاتی ساخت کی تکرانی اور منظوری میں فعال طور پر حصہ لیا ہے۔
- سال جریٹ تمام اہم مسائل بورڈیا اس کی کمیٹیوں کے روبر دکار وباری فیصلہ سازی کے تل کو مضبوط بنانے کے لئے پیش کئے گئے اورخاص طور پر کمپنی کی طرف سے کئے گئے تمام متعلقہ پارٹی کے ساتھ لین دین کو آڈٹ کمیٹی کی سفارشات پر بورڈ نے منظوری دی۔اگر ڈائر کیٹرز کی اکثریت براہ راست یا بالوا سططور پرگروپ سے سٹر کچر کی وجہ ہے متعلقہ فریق کے لین دین میں دلچے پی رکھتی ہے،اس سے مطابق ،متعلقہ فریق کے ساتھ لین دین کو سے سے سکتر کی کی ساتھ لین دین کو اس سکتر کی کی ساتھ کی دینا ہی کی کی سفار میں دلی کی کی ساتھ میں دین کی ساتھ کی منطور پرگروپ کے سٹر کچر کی وجہ ہے متعلقہ فریق کے لین دین میں دلیے پی رکھتی ہے،اس سے مطابق ،متعلقہ فریق ک ساتھ لین دین سے سلسلے میں صف یا فتگان سے اضافی منظور کی سال کی جائے گی تا کہ کینی اپنے کار دوبارکوآ سانی سے چلا سکے۔
 - اس بات کویفینی بنایا ہے کداندرونی تنثرول کا مناسب نظام موجود ہے اور خود شیف طریقہ کاراور/ یا انٹرن آڈٹ سرگرمیوں کے ذریعے اس کی با قاعد گی ہے جائج پڑتال کی جاتی ہے۔
 - ثر ائر یکٹر کی رپورٹ، سہ ماہی اور سالا نہ مالیاتی گوشواروں کی منظوری دکی اور اس بات کویقینی بنایا کہ ڈائر یکٹرز کی رپورٹ کا مواد قابل اطلاق قواندین اور ضوابط کے نقاضوں کے مطابق ہے۔
 - سب کے لیے یکسال مواقع کے ساتھ کا ماحول بنانے پر توجہ کے ساتھ پیشہ ورافراد کی معیاری خدمات حاصل کرنے ، شخیص اور معاوضے کو یقینی بنایا۔
 - اپن اراکین کے درمیان بروقت طریقے سے تعلی بخش معلومات کے تباد لے کویفینی بنایا اور بورڈ کے مبران کو اجلاس کے درمیان ڈویلیپنٹ بارے میں لحہ برلحہ باخبررکھا گیا ہے۔
- سمینی پر قابل اطلاق متعلقہ قوانین اور تواعد دضواط کی روشن میں دئے گئے اختیارات کے مطابق اپنے اختیارات کا ستعال کیا ہے اور بورڈ نے ہمیشہ بحثیت ڈائر کیٹرز اپنے اختیارات کے استعال اور فیصلہ ساز می کرنے کے برتاؤ میں تمام قابل اطلاق قوانین اور تواعد دضواط کی تیل کوتر بیچے دی ہے اور
 - بورڈاوراس کی زیلی کمیٹنگ سے مناسب قبل از وقت، ضروری ایجنڈ ااوراس سے متعلق دستاہ یزات مہیا کیے گئے۔نان ایگزیکٹیواور آزادڈا ئیر یکٹرز بورڈ کے اہم فیصلوں میں برابر کے شریک ہیں۔

بورڈ کی سالا نہ کارکردگیا ہم شعبوں پرتنی ہے جہاں بورڈ کواعلی درجے کی گرانی مہیا کرنے بشول اسٹر یتجل عمل بکلیدی کاروباری امور، سنگ میلز کی بحیل، عالمی معاشی ماحول اور مسابقتی سیاق جس میں کمپنی کام کرتی ہے، کمپنی کے کاروبار کوکودر پیش خطرات، بورڈ کے محرکات، صلاحیت اور معلومات مہیا کرنے کے لئے وضاحت دینے کی ضرورت ہوتی ہے۔ نہ کورہ بالا کی بنیاد پر، بیدمنا سب طور پر کہا جا سکتا ہے کہ ISM بورڈ نے اس بات کو یتنی بنانے میں اہم کردارادا کیا ہے کہ کپنی کے مقاصد کو نہ صرف حاصل کیا جا سکتا ہے، بلکہ بورڈ اور اس کے ارکن کی را ہمانی اور گرم کی کی جب کی خطر وزی ہے۔ نہ کور میلا کی بنیاد پر، بیدمنا سب طور پر کہا جا سکتا ہے کہ ESML سے بھی آگے بڑھایا جا سکتا ہے۔

12

NAGINA

شنرادهالېی څخ چيئريين لاہور:25 ستمبر 2023



DIRECTORS' REPORT TO THE MEMBERS

The Directors have the honor to present 35th Annual Report of your Company together with Audited Financial Statements and Auditors' Report thereon for the year ended June 30, 2023. Figures for the previous year ended June 30, 2022 are included for comparison.

Company Performance

The year under review has been economically turbulent and volatile domestically as well as globally. Inflation, supply disruptions, liquidity shortages, slumping export and local demand characterized the year. Despite the challenging economic situation, your company has managed to remain profitable. The after tax profit for the year stood at Rs. 419,735,090 or 3.43% of sales compared to Rs. 1,231,300,289 or 11.32% of sales during same period of last year (SPLY). Earning per share (EPS) for the year is Rs. 38.33 compared to Rs. 112.45 during SPLY.

Sales revenue increased by 12.42% over the SPLY and stood at Rs. 12,224,217,632 compared to Rs. 10,873,425,199 during SPLY. The increase in sales revenue is mainly due to increase in yarn prices. Cost of sales rose from 80.24% of sales during SPLY to 91.48% of sales during the period under review. The rise in cost of sales was primarily due to increase in raw material costs, energy costs and labour costs, which led to lower gross profit. As a result, the company's gross profit margin decreased from 19.76% of sales during SPLY to 8.52% of sales during the period under review. Higher sales value impact was dampened by surging cost which resulted in lower profitability.

Operating expenses decreased from 3.79% of sales during SPLY to 3.16% of sales during the period under review. The decrease is mainly due to lower provisions for WPPF and WWF because of lower profitability in comparison to SPLY. The company has been able to generate stable cash flows and made timely discharge of its operating liabilities. During the year, interest rates rose to historically high levels. High interest rates have raised bank financing costs to unbearable levels. State Bank of Pakistan (SBP) is not allowing LTFF financing for purchase of machinery. Consequently, all the imported machinery retired in last one year or so is exposed to market based interest rates. All these factors in combination have resulted in rise in finance cost to 1.55% of sales during the period as compared to 1.50% of sales during SPLY.

According to the figures issued by the Pakistan Cotton Ginners Association, for the crop year 2023-24, Kapas, (seed cotton) arrivals up to September 15, 2023, at the Ginneries totaled 3.934 million bales compared to 2.187 million bales for the year 2022-23 showing increase in arrival of 79.91%. Further, because of increased sowing area and better climatic conditions, we hope by the grace of Allah, the crop size in this year will rise to around 10 million bales as compared to 5.4 million bales during last year. This is a significant improvement in crop size. We hope this improvement in crop size will reduce reliance on imported cotton as well as ease the burden on the foreign exchange of the country.

Capital Assets Investment

In line with strategic plans for enhancing spinning productivity, quality and efficiency, your Company has installed 16,800 spindles during the year under review. After the current BMR/Expansion plan, the total installed capacity now stands at 79,200 spindles. During the year under review, your company has invested Rs. 1.758 billion (2022: Rs. 1.817 billion) in BMR/Expansion.

Future Outlook

The company has been operating in a persistently challenging economic environment. Profit margins on its products have been squeezed. Demand for yarn is unsatisfactory. Our customers in the finished goods export sector report that international textile retailers are grappling with excessive inventory levels, which have hindered their ability to place new orders. The implementation of monetary tightening policies by central banks in major economies has raised concerns about the potential for a global recession. This unfavorable backdrop has led to a noticeable deceleration in global textile demand. Inspite of this unfavorable environment, we expect the government to further increase wages, electricity, fuel and financial costs leading to increases in costs of spares, administration, transport and the overall conversion cost.





The challenge facing the company is to remain profitable inspite of inflation and reduced demand. Your management is aware of the current situation and is consistently evaluating its approach to meet customer demands, enhance productivity through innovation, efficiency and effective cost management initiatives. The recent Standby Agreement (SBA) with the IMF for USD 3 billion has provided breathing space to the deteriorating economy. The IMF deal is likely to restore market confidence and hopefully will lead to a revival of economic activities within the Country. The expectation of a 10 million plus bales crop of cotton is another positive element.

It is hoped that the Government will bring in business friendly policies such as uninterrupted energy supplies in cost effective manner, refund of outstanding sales tax and income tax, controlling the inflation rate and reducing the financial costs and release of LTFF facility against the machinery against which LCs has already been retired. Government policies should encourage the completion of the value chain in the textile sector so that the country can export finished products.

Dividend

The Board of Directors has recommended final cash dividend @ 60% i.e. Rs. 6/- per ordinary share for the year ended June 30, 2023. The dividend will amount to Rs. 65,700,000.

Principal Activity

The principal activity of the Company is manufacturing and sale of yarn.

Principal Risks and Uncertainties

The Board of Directors are responsible to oversee the Company's operations and to devise an effective strategy to mitigate any potential adverse impact of risks.

The Company's principal financial liabilities, comprise long term finances, trade and other payables and short-term borrowings. The main purpose of these financial liabilities is to raise finance for the Company's operations. The Company's principal financial assets comprise of trade debts, advances, short-term deposits, other receivables and cash and bank balances that arise directly from its operations.

The Company's activities expose it to a variety of financial risks: market risk (including currency risk, interest rate risk and price risk), credit risk and liquidity risk.

The Company's overall risk management programme focuses on the unpredictability of financial markets and seeks to minimize potential adverse effects on the financial performance.

Material Changes and Commitments

No adverse material changes and commitments affecting the financial position of the Company have occurred between the end of the financial year to which this balance sheet relates and the date of the Director's Report.

ISO 9001: 2015 Certification

The Company continues to operate at high standards of quality and had obtained latest version of certification valid until July 10, 2024. The quality control certification helps to build up trust of new and old customers.

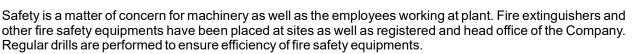
Corporate Social Responsibility

The Company strongly believes in the integration of Corporate Social Responsibility into its business, and consistently endeavors to uplift communities that are influenced directly or indirectly by our business.

Environment, Health and Safety

The Company maintains safe working conditions avoiding the risk to the health of employees and public at large. The management has maintained safe environment in all its operations throughout the year and is constantly upgrading their safety and living facilities.





NAGINA

Internal Financial Controls

A system of sound internal control is established and implemented at all levels of the Company by the Board of Directors. The system of internal control is sound in design for ensuring achievement of Company's objectives and operational effectiveness and efficiency, reliable financial reporting and compliance with laws, regulations and policies.

Related Parties

All related party transactions were on an arm's length basis which were in line with transfer pricing methods and the policy for related parties approved by the Board. All related party transactions were duly approved by the internal audit followed by the approval of the audit committee and placed before the Board for their consideration and approval. However, the Board of Directors in their meeting decided that the related party transactions approved by the Board shall also be placed before the general meeting of the company for member's approval.

Furthermore, the Board of Directors also decided to avail the approval of members in the general meeting of the company for the transactions to be carried out during the fiscal year ending June 30, 2024 and same shall be placed before the shareholders in the next general meeting for their formal ratification/approval.

Shareholding Pattern

The shareholding pattern as at June 30, 2023 for ordinary shares is annexed.

Appointment of Auditors

The present External Auditors Messrs Rahman Sarfraz Rahim Iqbal Rafiq, Chartered Accountants, Lahore are due to retire and being eligible, have offered themselves for re-appointment as Auditors for the financial year 2023-24. As proposed by the Audit Committee, the Board recommends their appointment as auditors of the Company for the year ending June 30, 2024.

Financial Statements Audit

Financial statements of the Company have been audited without any qualification by Messrs Rahman Sarfraz Rahim Iqbal Rafiq, Chartered Accountants, the statutory external auditors of the Company.

Corporate Governance & Financial Reporting Framework

Further, Directors are pleased to report that:

- a) The financial statements prepared by the management of the Company present fair state of Company's operations, cash flows and changes in equity.
- b) Proper books of account of the Company have been maintained.
- c) Appropriate accounting policies have been consistently applied in the preparation of financial statements and accounting estimates are based upon reasonable and prudent judgment.
- d) International Financial Reporting Standards (IFRS), as applicable in Pakistan, have been followed in the preparation of financial statements any departures therefrom have been adequately disclosed and explained.
- e) The system of internal control is sound in design and has been effectively implemented and monitored.
- f) There are no doubts upon the Company's ability to continue as a going concern.
- g) Key operating and financial data for the last six years is annexed.



h) There are no statutory payments on account of taxes, duties, levies and charges that are outstanding as on June 30, 2023 except for those disclosed in the financial statements.

NAGINA

NAGINA GROU

Composition of Board

The Board of Directors as at June 30, 2023 consist of:

Total number of Directors:

a)	Male:	9 (Nine)
b)	Female:	1 (One)

Composition:

(i) Independent Directors(ii) Other Non-executive Directors(iii) Executive Director	3 (Three) 5 (Five) 2 (Two)
Mr. Shahzada Ellahi Shaikh Mr. Mohammad Babar Monnoo Mr. Imran Motiwala Mrs. Faaria Rehman Salahuddin Mr. Jamal Nasim Mr. Shaukat Ellahi Shaikh Mr. Raza Ellahi Shaikh Mr. Amin Ellahi Shaikh Mr. Shafqat Ellahi Shaikh	Chairman
Mr. Haroon Shahzada Ellahi Shaikh	Director / Chief Executive Officer

Committees of the Board:

The Board has made following sub-committees:

Audit Committee

Sr. No.	Name of Directors	Designation
1.	Mr. Mohammad Babar Monnoo	Chairman
2.	Mr. Shaukat Ellahi Shaikh	Member
3.	Mr. Raza Ellahi Shaikh	Member

Human Resource and Remuneration (HR&R) Committee

Sr. No.	Name of Directors	Designation
1.	Mr. Mohammad Babar Monnoo	Chairman
2.	Mr. Raza Ellahi Shaikh	Member
3.	Mr. Haroon Shahzada Ellahi Shaikh	Member





Executive Committee

Sr. No.	Name of Directors	
1.	Mr. Haroon Shahzada Ellahi Shaikh	Chairman
2.	Mr. Shafqat Ellahi Shaikh	Member
3.	Mr. Raza Ellahi Shaikh	Member
4.	Mr. Amin Ellahi Shaikh	Member

Significant Features of Directors' Remuneration

The Board of Directors has approved a formal policy for remuneration of executive and non-executive directors depending upon their responsibility in affairs of the Company. The remuneration is commensurate with their level of responsibility and expertise needed to govern the Company successfully and to encourage value addition from them.

Non-executive directors including the independent director are entitled only for fee for attending the Board and its committees' meetings. Remuneration of executive and non-executive directors shall be approved by the Board, as recommended by the Human Resource and Remuneration Committee. For information on remuneration of Directors and CEO in 2022-23, please refer notes to the Financial Statements.

Acknowledgment

Lahore: September 25, 2023

Continued diligence and devotion of the staff and workers of the Company and good human relations at all levels deserve acknowledgement. The Directors also wish to place on record their thanks to the bankers and other stakeholders for their continued support to the Company.

On behalf of the Board

Haroon Shahzada Ellahi Shaikh Chief Executive Officer

Amin Ellahi Shaikh Director



ممبران کے لئے ڈائز یکٹرز کی ریورٹ

مجلن نظماء 30 جون 2023ء کو مختمد سال کے لئے کمپنی کی 35 ویں سالانہ رپورٹ معدنظر ثانی شدہ مالیاتی حسابات اوراس پڑمحاسب کی رپورٹ پیش کرتے ہوئے خوشی محسوس کررہی ہے۔30 جون 2022ء کو ختم ہونے والے گزشتہ سال سے اعداد وشارتھی مواز نہ کے لئے شامل کئے گئے ہیں۔

^{کمپن}ی کی کارکردگی

NAGIN

ز بر جائزہ سال ملکی اور عالمی سطح پر معاثی طور پرکشیدہ اورا تارچڑ ھاؤ کا شکار رہا۔ مہدگائی ،سپلائی میں خلل ، کیکو یڈیٹی کی قلت ، برآمدات اور مقامی طلب کی گراوٹ سال کی خصوصیت رہی ہے۔ کپنی نے مشکل معاشی حالات کے باوجود منافع کمایا ہے۔ کمپنی نے گذشتہ سال کی اس مدت کے دوران 1,231,300,289 روپ یا فروخت کا 11.32 فیصد کے مقابلے 419,735,090 روپ یا فروخت کا 3.433 منافع درج کیا ہے۔ نی شئیر آمدنی (EPS) (SPLY) کی تعامیل میں اس سال 38.33 روپ ہے۔ مقام ملکی میں خلل ، کیکو یڈیٹی کی قلت ، برآمدات اور مقامی طلب کی گراوٹ سال کی خصوصیت رہی ہے۔ کپنی نے مشکل محاف فیصد کا بعداز نیکس منافع درج کیا ہے۔ فی شئیر آمدنی (SPLY) (EPS) کی 11.245 روپ کے مقابلے میں اس سال 38.33 روپ ہے۔

فروخت آمدن میں گذشتہ سال کی ای مدت کے دوران سے 12.42 فیصد کا اضافہ ہوا اور گذشتہ سال کی ای مدت کے دوران 10,873,425,199 روپے کے مقابلے 12,224,217,632 روپے رہی۔ فروخت آمدن میں اضافہ بنیادی طور پریارن کی قیتوں میں اضافہ کی جہ سے ہوا۔ گذشتہ سال کی ای مدت کے دوران فروخت کی لاگت فروخت کی 20.24 فیصد سے بڑھ کرزیر جائزہ سال کے دوران فروخت کی 20.18 فیصد تک ہوئی۔ فروخت کی لاگت میں اضافہ کی جہ سے ہوا۔ گذشتہ سال کی ای مدت کے دوران فروخت کی لاگت فروخت کی کہ 20.24 فیصد سے بڑھ کرزیر جائزہ سال کے دوران فروخت کی 20.14 فیصد تک ہوئی۔ فروخت کی لاگت میں اضافہ کی جہ سے ہوا۔ گذشتہ سال کی آئی کی قیمتوں اور لیبر کی قیمتوں میں اضافہ ہے۔ جس نے مجموعی منافع کو کم کردیا۔ جس کے بتیج میں، فروخت کی 20.14 فیصد تک ہوئی۔ فروخت کی لاگت میں اضافہ کی بنیادی وجہ خام مال کی قیمتوں ، تو انائی کی قیمتوں اور لیبر کی قیمتوں میں اضافہ ہے۔ جس نے مجموعی منافع کو کم کردیا۔ جس کے بتیج میں، گر شتہ سال کی ای مدت کے دوران کمپنی کا مجموعی منافع مارجن (GP) فروخت کے 19.76 فیصد سے کم ہوکرزیر جائزہ سال کے دوران فروخت کی 20.28 فیصد ہوگیا۔ بڑھتی ہوئی لاگت سے زیادہ فروخت

آپریڈنگ اخراجات گذشتہ سال کی ای مدت کے دوران فروخت کے 3.79 فیصد سے کم ہوکرز پر جائزہ مدت کے دوران فروخت کے 3.16 فیصد ہو گئے ۔ یہ کی بنیادی طور پر WPPF اور WWF کی کم پرویژن کی وجہ سے ہوئی کیونکہ منافع کم ہے۔ کمپنی منتظکم نفذ بہاؤ پیدا کر نے میں کا میاب رہی ہے اور اس نے اپنی آپریڈنگ اور مالی ذمہ داریوں کو بروقت ادا کیا ہے۔ سال کے دوران ،شرح سودتاریخی بلند ترین سطح پریٹنی گئی۔ زیادہ شرح سود نے بینک کی مالیاتی لاگت کونا قابل برداشت سطح تک بڑھا دیا ہے۔ اسٹیٹ بینک آف پا کستان (SBP) مشینری کی خریداری کے لیے TFF فنانسک کی اجازت نہیں دے رہا سطح پریٹنی گئی۔ زیادہ شرح سود نے بینک کی مالیاتی لاگت کونا قابل برداشت سطح تک بڑھا دیا ہے۔ اسٹیٹ بینک آف پا کستان (SBP) مشینری کی خریداری کے لیے TFF فنانسک کی اجازت نہیں دے رہ ہے۔ نیچناً، گزشتہ ایک سال پا اس سے زائد عرصے میں ریٹائر ہونے والی تمام درآمدہ مشینری کومار کیٹ بینگ شرح سودکا سامنا ہے۔ ان تمام عوال کے امتزاج کے نیچ میں مالیاتی لاگ کے دوران فروخت کے 1.50 فیصد کے مقال بھی اس مدت کے دوران فروخت کے 1.55 فیصد تک زیادہ ہوگئی ہے۔

پاکستان کائن جززالیوی ایشن کی طرف فی ضل سال 24-2023 کے لیے جاری کردہ اعدادو ثار کے مطابق 15 متبر 2023 تک جزیز میں کپاس (بیچ کپاس) کی پنچ سال 23-2022 کی کل 2.187 ملین گانٹوں کے مقالبے میں 3.934 ملین گانٹیس ہوئی جو کہ 79.91 فیصد کا اضافہ ظاہر کررہی ہے۔مزید برآں ، بوائی کے رقبہ میں اضافے اور بہتر موسی حالات کی وجہ سے ،ہم اللہ کے فضل سے امید کرتے میں کہ گزشتہ سال 5.4 ملین گانٹوں کے مقالبے میں اس سال فصل کا تجم بڑھ کر تقریباً 10 ملین گانٹوں تک پنچ جائے گا۔ یوضل کے سائز میں نمایاں بہتری ہے۔ ہمیں امید ہے نمائند کے فضل سے امید کرتے سے درآ مدی کپاس پرانحصار کم اور ملک کے زرمباد لہ پر یو جی تھی کہ وگا۔

طويل مدتى اثاثوں كى سرمايەكارى

سپنگ کی پیدادار، کوالٹی اور صلاحیت کو بہتر بنانے کے لئے سڑی جنگ منصوبوں کے مطابق آپ کی کمپنی نے زیرِ جائزہ سال کے دوران 16,800 سپنڈلزنصب کر لئے ہیں۔موجودہ BMR /توسیع کے منصوب کے کمپنی نے زیرِ جائزہ سال کے دوران، آپ کی کمپنی نے 16,800 سپنڈلزنصب کر لئے ہیں۔موجودہ BMR /توسیع کے منصوب کے کمپنی کے مصوب کے کمپنی کے ایک کمپنی نے 10,800 سپنڈلز، مول کے دوران، آپ کی کمپنی نے BMR / توسیع میں 1.758 بلین روپ (2022: 1.817 بلین روپ) کی مرمایہ کاری کی ہے۔ 1.817 بلین روپ) کی سرمایہ کاری کی ہے۔

متنقبل کےامکانات

سمپنی مسلسل مشکل معاشی ماحول میں کا مرکز ہی ہے۔اس کی مصنوعات پر منافع کا مارجن کم ہوگیا ہے۔یارن کی طلب غیر تسلی بخش ہے۔تیار سامان کے برآمدی شعبہ میں ہمارے صارفین بیان کرتے ہیں کہ

18



مین الاقوامی ٹیکسٹائل ریٹیلرزانوینٹری کی ضرورت سے زیادہ سطح سے دوچار ہیں،جس کی وجہ سے ان کی بنے آرڈ ردینے کی صلاحت میں کمی ہے۔ بڑی معیشتوں میں مرکزی مینکوں کی طرف سے مالیاتی سخت پالیسیوں کے نفاذ نے عالمی کساد بازاری کے امکانات کے خدشات کوجنم دیا ہے۔ اس غیر موزوں پس منظر کی وجہ ہے ٹیکسٹائل کی عالمی طلب میں نمایاں کمی واقع ہوگئی ہے۔ اس ناساز گار ماحول کے باوجود، ہم توقع کرتے میں کہ کھومت اجرتوں بجلی،ایندھن اور مالیاتی اخراجات میں مزیدا ضافہ کرے گی جس کے منتیج میں اسپئیرز،ا نظامیہ ،ٹرانسپورٹ اورمجموعی طور پر تبادلوں کی لاگت میں اضافہ ہوجائے گا۔ زیادہ افراط زرادرکم طلب کمپنی کے منافع بخش رہنے کیلئے اہم چیلنج ہیں۔ آپ کی انتظامیہ موجودہ صورتحال ہے آگاہ اورصارفین کی طلب کو پورا کرنے، اختراع، کارکردگی اور مؤثر لاگت انتظامی اقدامات کے ذریعے پیداداری صلاحت کو بڑھانے کے لیےاپنے نقط نظر کامسلسل جائزہ لے رہی ہے۔ آئی ایم ایف کے ساتھ 3 بلین امریکی ڈالر کے حالیہ اسٹینڈ بائی ایگریمنٹ (SBA) نے کشیدہ معیشت کو کچھ سکون فراہم کیا ہے۔ آئی ایم ایف معاہدہ سے مارکیٹ کا اعتماد بحال ہونے کا امکان ہے اور امید کرتے ہیں کہ اس سے ملک کے اندر معاشی سرگرمیوں کی بحالی ہوگی۔ کیاس کی 10 ملین سے زائد گانٹوں کی فصل ک توقع بھی مثبت عضرے۔ یه امید کی جاتی ہے کہ حکومت کاروبار میں مؤثر لاگتی بلانعطل توانائی کی فراہمی ، بقایا سیزئیکس اورائکم ٹیکس کی والیسی جیسی دوستانہ پالیسیاں لائے گی تا کہ افراط زرکی شرح کوئنٹر ول اور مالی اخراجات کو کم اورمشینر ی جس کے مقابل ایل سیز پہلے ہی ریٹائر ہوچکی بیں کے لئے LTFF سہولت کا اجراء کیا جا سکے۔حکومتی پالیسیاں ٹیکسٹائل شعبہ میں ویلیوچین کی کمل حوصلہ افزاء ہونی چاہئیں تا کہ ملک تیار مصنوعات برآ مد كرسكے۔ منافع منقسمه بورڈ آف ڈائر کیٹرزنے 30 جون 2023 ، کوختم ہونے والے سال کے لئے حتمی نقد منافع منقسمہ بخشر ح60 فیصد یعنی -/6روپے فی عام شیئر کی منظوری دی ہے۔منافع منقسمہ کی رقم 65,700,00 روپے -4 اصل سرگرمی سمپنی کی اصل سرگرمی سوتر کی تیاری اورفروخت کرنا ہے۔ نمايان خطرات اورغير يقيني حالات بورڈ آف ڈائر میٹرز کمپنی کے آپریشنز کی نگرانی اور خطرات کے کسی مکانہ منفی اثر کا سد باب کرنے کے لئے مؤثر تحکمت عملی وضع کرنے کے ذمہ دار ہیں۔ سمپنی کی اصل مالی ادائیکیوں میں طویل مدتی قرضے، تجارتی اور دیگر قابل ادائیگیاں اور مختصر مدتی قرضے شامل ہیں۔ ان مالی ادائیکیوں کا اہم مقصد کمپنی کے آپریشنز کے لئے فنانس کا بند وبست کرنا ہے۔ کمپنی کاصل مالیاتی ا ثاثوں میں تجارتی قرضے، پیشگی ادائیگیاں مختصر مدتی ڈیپازٹس، دیگر وصولیاں اور نفذ کی اور بینک بیلنسز شامل ہیں جواس کے آپریشنز سے براہِ راست حاصل ہوتے ہیں۔ سمپنی کی سرگرمیوں کوکٹی قتم کے مالیاتی خطرات کا سامنا ہے جس میں مارکیٹ خطرہ (بشمول کرنسی خطرہ، شرح سود کا خطرہ اور قیمت کا خطرہ ()،ادھار کا خطرہ اورلیکویڈیٹی کا خطرہ شامل ہے۔ سمپنی کا مجموعی رسک مینجنٹ پروگرام مالیاتی مارکیٹوں کی غیرمتو قعات پرتوجہ مرکوزاور مالی کارکردگی پرمکنہ منفی اثرات کوکم کرنے کی کوشش کرتا ہے۔ اہم تبدیلیاں اور معاہدات اس بیلنس شیٹ سے متعلقہ مالی سال کے اختیام اور ڈائر کیلرزر پورٹ کی تاریخ کے درمیان ، کمپنی کی مالی حیثیت پراٹر انداز ہونے والی کوئی اہم منفی تبدیلیاں اور معاہدات رونمانہیں ہوئے۔ ISO 9001:2015 سرٹیفکیش سمپنی کواٹی کے اعلیٰ معیارات پرکام جاری رکھتی ہےاور 10 جولائی 2024ء تک کارآ مدسر ٹیفکیشن کا حالیہ ورژن حاصل کر چکی ہے۔ کواٹی کنٹر ول سرٹیفکیشن نٹے اور پرانے کسٹمرز کے اعتماد کوفروغ دینے میں مدد کرتی ہے۔ کاروپاری ساجی ذمه داری

سمینی اپنے کاروبار میں کاروباری ساجی ذمہداری کے انفعام پر پختہ یقتین رکھتی ہے،اور وہ کمیونٹیز جو ہمارے کاروبارے براہ راست یابالوا۔ططور پرمتاثر ہورہی ہیں ان کی ترقی کے لئے سلسل کوشاں ہیں۔





ماحول بصحت اور تحفظ

سمپنی این ماز مین اورعوام کی صحت کو درمیش خطرات سے بیچانے کے لیے محفوظ کام کے حالات کو برقر اررکھتی ہے۔ انتظامیہ نے سال بھرا پنے تمام انتظامات میں محفوظ ماحول کو برقر اررکھا ہے اور سلسل ان کی حفاظت اورزندگی کی سہولیات کو بہتر بنار ہی ہے۔ مشیزیا ادر ساتھ میں پلانٹ پر کام کرنے والے ملاز مین کا تحفظ ایک تشویش کی بات ہے۔ آگ بجھانے والے آلات اور آگ سے بیجاؤ کے دیگر آلات کمپنی کی سائٹس کے ساتھ ساتھ اس کے رجسٹر ڈاور مرکزی دفتر میں نصب کئے گئے ہیں۔ آگ ہے بچاؤ کے آلات کی کارکردگی کویتینی بنانے کے لئے باقاعدہ مشقیں کی جاتی ہیں۔ اندروني مالياتي كنثرول بورڈ آف ڈائر کیٹر کی طرف سے کمپنی کی تمام سطحوں پر مضبوط اندرونی کنٹرول کا ایک نظام قائم اور نافذ کیا گیا ہے۔اندرونی کنٹرول کا نظام کمپنی کے مقاصداد آریشنل مؤثر گی اور کارکردگی کے حصول، قابل اعتماد مالیاتی ریورٹنگ اورقوانین،قواعد دضوابط اور پالیسیوں کی تعمیل کویقینی بنانے کے لئے ڈیزائن میں متحکم ہے۔ متعلقه يارثيان تمام متعلقہ فریقوں کے ساتھ لین دین قابل رسائی کی بنیاد پینتقلی قیتوں کے تعین کے طریقوں اور بورڈ مے منظور شدہ متعلقہ فریقوں کی پالیسی کے مطابق سے یمام متعلقہ پارٹی لین دین کواندرونی آ ڈٹ کے ذ ریعے بإضابط طور پر منظور کیا گیا جس کی بعد میں آڈٹ کمیٹی نے منظوری دی اوران پرغور دخوض اور منظور کی لیے بورڈ کے رُوبر ورکھا گیا۔ تاہم ، بورڈ آف ڈائر کیٹرز نے اپنے اجلاس میں فیصلہ کیا کہ بورڈ کے منظور شدہ متعلقہ یار ٹی ٹرانز یکشنر کومبر کی بھی منظوری کے لیے کمپنی کے اجلاس عام کے زوبر ورکھاجائے گا۔ مزید برآل، بورڈ آف ڈائر کیٹرز نے بیچھی فیصلہ کیا کہ یمپنی کے اجلاس عام میں 30 جون 2024 ءکوختم ہونے والے مالی سال کے دوران کیے جانے والے لین دین کی ممبران کی منظوری حاصل کی جائے گ اورا سے الحکے اجلاس عام میں ان کی رسی تو ثیق/منظوری کے لیے شیئر ہولڈرز کے زبر ورکھا جائے گا۔ نمونه بحصص داري 30 جون 2023 نکے مطابق عام شیئر ز کے لئے نمونہ چھص داری منسلک کیا گیا ہے۔ آ ڈیٹرز کی تقرری ریٹائر ہونے والے میسرز رحمان سرفراز رحیم اقبال، حارثرڈا کاؤنٹنٹس، لاہورنے اہل ہونے کی بناء پر مالی سال 24-2023 کے لئے بحثیت آڈیٹرز دوبارہ تقرری کے لئے خودکو پیش کیا ہے۔ آڈٹ کمیٹی کی تجویز کے مطابق ، بورڈ نے موجودہ آڈیٹر زکوختم ہونے والے سال 30 جون 2024 ئمیں دوبار ہتقر ری کی منظوری دے دی ہے۔ مالياتي حسابات كاآ ڈٹ سمپنی کے مالی حسابات، کمپنی کے قانونی ایکسٹرنل ڈیٹرز ،میسر زرحہان سرفراز رحیما قبال ، حپارٹرڈا کا دِنٹنٹس کی طرف ہے کہ کاوالیفکیشن کے بغیر نظر ثانی شدہ ہیں۔ كاروبارى نظام اور مالياتى ريور ثنك كاطريقه كار مزیدڈائریکٹرز بخوشی بیان کرتے ہیں کہ: سمپنی کی انتظامیہ کی طرف سے تیار کردہ، مالیاتی حسابات میں کمپنی کے امور، نقدی بہا وّاور سرمائے میں تبدیلیوں کو منصفانہ طور یرخا ہر کرتے ہیں۔ _a سمپنی کے کھانہ جات بالکل صحیح طور سے بنائے گئے ہیں۔ _b مالى حسابات كى تيارى ميں مناسب اكا ؤنٹنگ پاليسيوں كوتسلسل كے ساتھ لا گوكيا گيا ہےاورا كا ؤنٹنگ تخ پيند جات مناسب اور دانشمندا نہ فيصلوں يبنى ميں۔ _c مالی حسابات کی تیاری میں یا کستان میں لا گوہین الاقوامی مالیاتی رپورٹنگ کے معیارات (IFRS) کی پیروی کی گئی ہے،ادرکسی بھی انحراف کا موز وں انکشاف اور وضاحت کی گئی ہے۔ _d اندرونی کنٹرول کے نظام کاڈیزائن متحکم ہےاوراسکی مؤٹر طریقے سے مملدرآ مداورنگرانی کی جاتی ہے۔ _e



NAGINA کمپنی کےرواں دواں ہونے کی صلاحیت برکوئی قابل ذکر شکوک دشبہبات نہیں ہیں۔ -f گزشتہ چھسال کا کلیدی آپریٹنگ اور مالیاتی ڈیٹا منسلک ہے۔ -g ئیس، ڈیوٹیز، لیویزاور چارجز کی مدمیں کوئی قانونی ادائیگی واجب الا دانہیں ہے جو 30 جون 2023 ءکو بقایا ہوں، سوائے ان کے جو مالی حسابات میں خاہر کردیئے گئے ہیں۔ -h بورڈ کی تر تیب بوردْ أفدائر يكترز 30 جون 2023ء پر شتمل: a)مرد (نو)9 b) خاتون (ایک)1 ترتيب: i_آ زاد ڈائر یکٹرز (تين)3 ii_دىگرنان اىگرىڭودائرىكىرز (پانچ)5 iii_ا یگزیکٹوڈائر یکٹرز 2(**) ڈائریکٹرز کےنام جناب شنراده الهى شيخ چيئرمين جناب محمد بابرمنو جناب عمران موتى والا محتر مهفار بيرحمان صلاح الدين جناب جمال نسيم جناب شوكت اللمى يشخ جناب رضاالهي يشخ جناب امين الهي شيخ جناب شفقت الهي شخ جناب مارون شنراده البي شيخ دائرَ يكثر / چيف ا يَكْرَ كَيْنُوا فيسر بورڈ کی کمیٹیاں بورد آف دائر يكثرز في مندرجه ذيل كميثيان تشكيل دى بين:

21

• آ ڈٹ کمیٹی جناب محمد بابرمنو چير مين جناب شوكت البي شيخ رکن جناب رضاالهي يشخ رکن • ہومن ریسورس اینڈ ریمنریشن (HR&R) کمیٹی چيئر مين جناب محمد بابرمنو جناب رضاالهي يشخ ركن جناب مإرون شنرادهالبي شخ ركن •ا يكّز يكثوكميثي جناب مارون شفراده اللمى شيخ چيئر مين جناب شفقت اللمى شيخ رکن جناب رضاالبي يشخ رکن جناب امين الإي يشخ ركن ڈائر یکٹرز کے معاوضے کی نمایاں خصوصات بورڈ آف ڈائر کیٹرز نے کمپنی کےامور میں ان کی ذمہ داری پر منحصرا گیزیکٹواور نان اگیزیکٹوڈائریٹرز کے معاوضے کے لئے رسی پالیسی کی منظوری دی ہے۔معاوضہ کامیابی سے کمپنی کومنظلم طریقہ سے چلانے کے لئے ان کی ذمہ داری اور ضروری مہارت اوران ہے ویلیوا پڑیشن حوصلہ افزائی کی سطح کے مطابق ہے۔ آ زاد ڈائر یکٹرسمیت نان ایگزیکٹو ڈائریکٹرز فقط یورڈ اور اس کی کمیٹیوں کے اجلاسوں میں شرکت کی فیس کے اہل ہیں۔ایگزیکٹواور نان ایگزیکٹو ڈائریکٹرز کا مشاہرہ ہومن رییورس اینڈ ریمزیش کمیٹی کی

سفارشات پر، بورڈ کی طرف سے منظور کیا گیا ہے۔23-2022 میں ڈائر نیٹرز اوری ای او کے معاو ضے کی معلومات کے لئے ، براہ مہر بانی مالی گوشواروں کے نوٹ ملاحظہ فرما ^تمیں۔ اظہارتشکر

سمپنی بے عملےاورکارکنوں کی سلسل محنت اورجذ بداورتما م طحول پرایتھ تعلقات کا اعتراف کرتے ہیں۔ ڈائر یکٹرز کمیٹن کی مسلسل حمایت پر بینکرز اور دیگر حصدداروں کا بھی شکر بیادا کرتے ہیں۔ **منجاب بورڈ**

NAGINA

مارون شنراده الإي شخ چيف ايگزيکٹوآ فيسر (سي اي او)



ڈائر یکٹر

لا ہور:25 ستمبر 2023ء





STATEMENT OF COMPLIANCE WITH LISTED COMPANIES (CODE OF CORPORATE GOVERNANCE) REGULATIONS, 2019

Name of Company: Ellcot Spinning Mills Limited

Year ended: June 30, 2023

The Company has complied with the requirements of the Regulations in the following manner:

1. The total number of directors are ten as per the following:

a)Male:	Nine
b)Female:	One

2. The composition of the Board of Directors is as follows:

Category	Names
i. Independent Director	Mr. Mohammad Babar Monnoo Mr. Imran Motiwala Mrs. Faaria Rehman Salahuddin
ii. Non-Executive Directors	Mr. Shahzada Ellahi Shaikh Mr. Jamal Nasim (NIT) Mr. Shaukat Ellahi Shaikh Mr. Raza Ellahi Shaikh Mr. Amin Ellahi Shaikh
iii. Executive Directors	Mr. Shafqat Ellahi Shaikh Mr. Haroon Shahzada Ellahi Shaikh
iv. Female Directors	Mrs. Faaria Rehman Salahuddin

- 3. The Directors have confirmed that none of them is serving as a director on more than seven listed companies, including this company.
- 4. The Company has prepared a Code of Conduct and has ensured that appropriate steps have been taken to disseminate it throughout the Company along with its supporting policies and procedures.
- 5. The Board has developed a vision/mission statement, overall corporate strategy and significant policies of the Company. The Board has ensured that complete record of particulars of the significant policies along with their date of approval or updating is maintained by the company.
- 6. All the powers of the board have been duly exercised and decisions on relevant matters have been taken by the Board / shareholders as empowered by the relevant provisions of the Companies Act, 2017 ("the Act") and Listed Companies (Code of Corporate Governance) Regulations, 2019 ("the Regulations").
- 7. The meetings of the Board were presided over by the Chairman and, in his absence, by a director elected by the Board for this purpose. The Board has complied with the requirements of the Act and the Regulations with respect to frequency, recording and circulating minutes of meeting of the Board.
- 8. The Board have a formal policy and transparent procedures for remuneration of directors in accordance with the Act and these Regulations.
- 9. The Board remained fully compliant with the provision with regards to their Directors' Training Program (DTP). Out of total ten directors, eight directors have obtained certification under DTP.
- 10. The Board has approved appointment of Chief Financial Officer, Company Secretary and Head of Internal Audit, including their remuneration and terms and conditions of employment and complied with relevant requirements of the Regulations.
- 11. Chief Financial Officer and Chief Executive Officer duly endorsed the financial statements before approval of the Board.



12. The Board has formed committees comprising of members given below:-

a. Audit Committee

Mr. Mohammad Babar Monnoo, Chairman Mr. Shaukat Ellahi Shaikh, Member Mr. Raza Ellahi Shaikh, Member

b. Human Resource and Remuneration (HR & R) Committee

Mr. Mohammad Babar Monnoo, Chairman Mr. Raza Ellahi Shaikh, Member Mr. Haroon Shahzada Ellahi Shaikh, Member

- 13. The terms of reference of the aforesaid committees have been formed, documented and advised to the committee for compliance.
- 14. The frequency of meetings of the aforesaid committees were as per following:
 - a) Audit Committee: Four quarterly meetings were held during the financial year ended June 30, 2023.
 - b) HR and Remuneration Committee: One meeting was held during the financial year ended June 30, 2023.
- 15. The Board has set up an effective internal audit function which is considered suitably qualified and experienced for the purpose and are conversant with the policies and procedures of the Company.
- 16. The statutory auditors of the Company have confirmed that they have been given a satisfactory rating under the Quality Control Review program of the Institute of Chartered Accountants of Pakistan and registered with Audit Oversight Board of Pakistan, that they and all their partners are in compliance with International Federation of Accountants (IFAC) guidelines on code of ethics as adopted by the Institute of Chartered Accountants of Pakistan and that they and the partners of the firm involved in the audit are not a close relative (spouse, parent, dependent and non-dependent children) of the Chief Executive Officer, Chief Financial Officer, Head of Internal Audit, Company Secretary or Director of the Company.
- 17. The statutory auditors or the persons associated with them have not been appointed to provide other services except in accordance with the Act, these Regulations or any other regulatory requirement and the auditors have confirmed that they have observed IFAC guidelines in this regard.
- 18. We confirm that all requirements of the regulations 3, 6, 7, 8, 27, 32, 33 and 36 of the Regulations have been complied with.

Explanation as required under the Regulations is mentioned below:

The Company has three independent directors out of ten directors. Fractional requirement for Independent directors have not been rounded up as all independent directors have requisite competencies, skills, knowledge and experience to discharge and execute their duties competently as per laws and regulations under which hereby fulfill the necessary requirements; therefore, not warrant the appointment of a fourth independent director.

On behalf of the Board

NAGINA

Shahzada Ellahi Shaikh Chairman

Lahore: September 25, 2023

Haroon Shahzada Ellahi Shaikh Chief Executive Officer





SHAREHOLDERS' INFORMATION

Annual General Meeting

The 35nd Annual General Meeting of members of ELLCOT SPINNING MILLS LTD. will be held at the Registered Office of the Company situated at Nagina House, 91-B-1, M.M. Alam Road, Gulberg-III, Lahore on **Friday, October 27, 2023** at 11:30 a.m and virtually through video conference facility.

Participation in AGM through video link facility

The Shareholders can also participate in the General Meeting through video link facility.

To attend the Annual General meeting through video link, members and their proxies are requested to register their following particulars by sending an e-mail at azam@nagina.com.

Folio/CDC Account No.	No. of Shares held	Name	CNIC No.	Cell No.	Email address
110.	noid				

The video link and login credentials will be shared with the shareholders whose e-mails, containing all the requested particulars, are received at the given e-mail address by or before the close of business hours (1:00 p.m.) on October 23, 2023.

Eligible shareholders are encouraged to participate and vote.

Ownership

On June 30, 2023, the Company has 493 Shareholders.

Web Reference

The Company maintains a functional website. Annual, half-yearly and quarterly reports are regularly posted at the Company's website: http://www.nagina.com.

Dividend

The Board of Directors in its meeting held on September 25, 2023 has recommended, payment of the final cash dividend at the rate of Rs.6/- per share i.e. 60% for the year ended June 30, 2023.

Closure of Share Transfer Books

The Share Transfer Books of the Company will remain closed from October 21, 2023 to October 27, 2023 (both days inclusive). Transfers received in order by our Shares Registrar, M/s Hameed Majeed Associates (Pvt.) Limited, 1st Floor, H.M. House, 7-Bank Square, Lahore by the close of business on October 20, 2023 will be considered in time for the purpose to attend and vote at the meeting and for payment of dividend to the transferee(s).

PAYMENT OF CASH DIVIDEND ELECTRONICALLY (E DIVIDEND MECHANISM)

As per the provisions of Section 242 of the Companies Act, 2017 and Companies (Distribution of Dividends) Regulation 2017, it is mandatory for a listed company to pay cash dividend to its shareholders only through electronic mode directly into their bank account designated by the entitled shareholders instead of issuing physical dividend warrants. Therefore, shareholders are requested to provide the following particulars directly to the Company's Share Registrar in case of physical shareholders and directly to the relevant Participant / CDC Investor Account Service in case of maintaining shareholding under Central Depository System (CDS):



Detail of Bank Mandate					
Name of Shareholder					
Folio No. / CDC Account No.					
Cell Number of Shareholder					
Landline Number of Shareholder					
E-mail address					
Title of Bank Account of shareholder					
International Bank Account Number (IBAN) " Mandatory "	PK (24 digits) (kindly provide your accurate IBAN after consulting with your respective bank branch, in case of any error or omission in given IBAN, the company will not be held responsible in any manner for any loss or delay in your cash dividend payment).				
Bank's Name					
Branch Name and Address					
Branch Code					
CNIC No. (copy attached)					
NTN (in case of Corporate Entity)					

NAGIN/

It is stated that the above-mentioned information is correct, that I will intimate the changes in the abovementioned information to the Company and the concerned Share Registrar as soon as these occur.

Signature of the Shareholder

In case of non-receipt of the above information, the dividend shall be withheld.

Requirement of CNIC Number / National Tax Number (NTN) Certificate

Individual Members who have not yet submitted a copy of their valid Computerized Identity Card (CNIC) to the Company are once again requested to send a copy of their valid CNIC at the earliest directly to the office of Share Registrar of the Company, M/s. Hameed Majeed Associates (Pvt) Ltd., 1st Floor, H.M. House, 7-Bank Square, Lahore. Corporate Members are requested to provide their National Tax Number (NTN) and folio number thereon while sending the copies to the Share Registrar of the Company. In case of non-receipt of the copy of a valid CNIC or NTN (as the case may be), the Company would be unable to comply with the requirements of the Companies Act, 2017 and SROs issued there under.

Deposit of Physical Shares into CDC Accounts

As per Section 72 of the Companies Act, 2017, every existing listed company shall be required to replace its physical shares with book-entry form in a manner as may be specified and from the date notified by the Commission, within a period not exceeding four years from the commencement of this Act, i.e. May 30, 2017.

The shareholders having physical shareholding are encouraged to open CDC sub-account with any of the brokers or Investor Account directly with CDC to place their physical shares into scrip less form, this will facilitate them in many ways, including safe custody and sale of shares, any time they want, as the trading of physical shares is not permitted as per existing regulations of the Pakistan Stock Exchange Ltd.





1. The rates of deduction of income tax from dividend payments under Section 150 of the Income Tax Ordinance, 2001 shall be as follows:

NAGINA

- i) Rate of Withholding Income Tax deduction for the persons whose names are appearing on ATL.
- ii) Rate of Withholding Income Tax deduction for the persons whose names are not appearing on ATL.

To enable the company to make tax deduction on the amount of cash dividend @ 15% instead of 30%, shareholders whose names are not appearing on Active Taxpayers' List (ATL) available on the website of FBR are advised to immediately make sure that their names are entered in ATL, otherwise tax on their cash dividend will be deducted @ 30% instead of 15%.

15%

30%

- 2. Withholding tax will be determined separately on 'persons names appearing on ATL/persons names not appearing on ATL' status of Principal Shareholder as well as Joint-holder(s) based on their shareholding proportions, in case of joint accounts. In this regard, all shareholders who hold shares jointly are requested to provide shareholding proportions of Principal Shareholder and Joint-holder(s) in respect of shares held by them to our Share Registrar, in writing within 10 days of this notice; otherwise it will be assumed that the shares are equally held by Principal Shareholder and Joint-holder(s).
- 3. As per FBR Circulars C.No.1(29)WHT/2006 dated 30 June 2010 and C.No. 1(43)DG(WHT)/2008-Vol.II-66417-R dated May 12, 2015, the valid exemption certificate is mandatory to claim exemption of withholding tax U/S 150 of the Income Tax Ordinance, 2001 (tax on dividend amount) where the statutory exemption under Clause 47B of Part-IV of Second Schedule is available. The shareholders who fall in the category mentioned in above clause and want to avail exemption U/S 150 of the Ordinance, must provide valid Tax Exemption Certificate to our Share Registrar before book closure otherwise tax will be deducted on dividend as per applicable rates.

Zakat Declaration (Form CZ-50)

The Shareholders claiming exemption from deduction of Zakat are advised to submit their Zakat Declaration Form CZ-50 under Zakat and Usher Ordinance, 1980 & Rule 4 of Zakat (Deduction & Refund Rules), 1981 to our Share Registrar, M/s Hameed Majeed Associates (Pvt.) Limited, 1st Floor, H.M. House, 7-Bank Square, Lahore. The Shareholders while sending the Zakat Declarations must quote the company name and their respective Folio Nos and /or CDCA/c Nos.

Transmission of Audited Financial Statements/Notices Through E-Mail (Optional)

In pursuance of the directions given by the Securities and Exchange Commission of Pakistan (SECP) vide SRO 787 (I) / 2014 dated September 8, 2014, members who wish to receive the Company's Annual Report and notices by email are requested to provide the standard request form available on Company's website www.nagina.com to the Company's Share Registrar.

Delivery of the Unclaimed / Undelivered Shares & Dividend

Shareholders, whose dividends still remain unclaimed and / or undelivered share certificates, are hereby once again requested to approach the Company's Share Registrar, M/s Hameed Majeed Associates (Pvt.) Limited, 1st Floor, H.M. House, 7-Bank Square, Lahore to claim their outstanding dividend amounts and/ or undelivered share certificates.

Consent For Video Conference Facility

Pursuant to Section 134(1)(b) of the Act, shareholders residing in a city holding aggregate 10% or more shareholding may demand to participate in the meeting through video conference. The request for video-link facility shall be shall be received by the Share Registrar at their address at least seven days prior to the date of the meeting on the Standard Form available on the website of the Company.

Investor Relations Contact

For any query / problem / information, the investors may contact Mr. Syed Mohsin Gilani, Corporate Secretary, email address:mohsin.gilani@nagina.com, Ph#(+92-42)35756270, Fax: (+92-42)35711856.





PATTERN OF SHAREHOLDING AS AT JUNE 30, 2023 CUIN (INCORPORATION NUMBER) 0018985

No. of	Shareholding Total					
Shareholders	From To		Shares Held			
Charonolaoio		10	onares riela			
223	1	100	7,294			
114	101	500	36,588			
55	501	1,000	42,615			
69	1,001	5,000	161,343			
11	5,001	10,000	73,411			
2	10,001	15,000	25,475			
1	15,001	20,000	17,000			
-	20,001	40,000	-			
1	40,001	45,000	41,345			
-	45,001	60,000	-			
1	60,001	65,000	64,626			
-	65,001	190,000	-			
1	190,001	195,000	191,878			
-	195,001	215,000	-			
1	215,001	220,000	219,359			
-	220,001	240,000	-			
1	240,001	245,000	242,735			
-	245,001	280,000	-			
1	280,001	285,000	284,335			
-	285,001	370,000	-			
1	370,001	375,000	371,743			
-	375,001	625,000	-			
1	625,001	630,000	628,400			
-	630,001	660,000	-			
3	660,001	665,000	1,993,716			
-	665,001	670,000	-			
1	670,001	675,000	673,038			
-	675,001	695,000	-			
2	695,001	700,000	1,400,000			
1	700,001	705,000	704,380			
-	705,001	900,000	-			
1	900,001	905,000	903,154			
-	905,001	1,395,000	-			
1	1,395,001	1,400,000	1,400,000			
1	1,400,001	1,405,000	1,400,500			
			67,065			
493	Total:-		10,950,000			
	L					



PATTERN OF SHAREHOLDING AS AT JUNE 30, 2023

Sr #	Categories of Shareholders	Shares Held	Percentage
1)	Directors, Chief Executive Officer, and their Spouse and Minor Children		
i)	MR. SHAHZADA ELLAHI SHAIKH	242,735	2.22
ii)	MR. SHAUKAT ELLAHI SHAIKH	371,743	3.40
iii)	MR. SHAFQAT ELLAHI SHAIKH	284,335	2.60
	MR. RAZA ELLAHI SHAIKH	1,400,000	12.79
v)	MR. AMIN ELLAHI SHAIKH	1,400,500	12.79
	MR. HAROON SHAHZADA ELLAHI SHAIKH	700,000	6.39
	MR. MOHAMMAD BABAR MONNOO	500	0.00
,		1,000 500	0.01 0.00
x)	MR. IMRAN MOTIWALA MRS. FAARIA REHMAN SALAHUDDIN	500	0.00
	MRS. HUMERA SHAHZADA ELLAHI SHEIKH	1,437	0.00
	MRS. MONA SHAUKAT SHAIKH	1,437	0.01
	MRS. SHAISTA SHAFQAT	1,437	0.01
		4,406,124	40.24
2)	Associated Companies, Undertakings and Related Parties		
.,			
i)	ELLAHI INTERNATIONAL (PVT) LIMITED	41,345	0.38
ii) iii)	HAROON OMER (PVT) LIMITED MONELL (PVT) LIMITED	664,572 664,572	6.07 6.07
,	ICARO (PVT) LIMITED	664,572	6.07
v)	ARH (PVT) LIMITED	628,400	5.74
• • •	·····	2,663,461	24.33
3)	NIT and ICP	Nil	Nil
4)	Banks, Development Finance Institutions, Non Banking Finance Institutions		
i)	ESCORTS INVESTMENT BANK LIMITED	4	0.00
ii)	NATIONAL BANK OF PAKISTAN	396	0.00
iii)	LSE FINANCIAL SERVICES LIMITED	1,125	0.01
,		1,525	0.01
5)	Insurance Companies	<u> </u>	1.75
6)	Modarabas and Mutual Funds		
i)	CDC - TRUSTEE AKD OPPORTUNITY FUND	673,038	6.15
ii)	CDC - TRUSTEE NATIONAL INVESTMENT (UNIT) TRUST	704,380	6.43
iii)	CDC - TRUSTEE GOLDEN ARROW STOCK FUND	903,154	8.25
		2,280,572	20.83
7)	Shareholders Holding 10% or more		
i)	MR. AMIN ELLAHI SHAIKH	1,400,500	12.79
ii)	MR. RAZA ELLAHI SHAIKH	1,400,000	12.79
8)	General Public		10 I =
i) ii)	a. Local b. Foreign	1,333,214	12.17 -
,	-	=	
9)	Others (Joint Stock Companies)	73,226	0.67

Note:-

M/s. Nagina Cotton Mils Ltd., had distributed 6,545,000 ordinary shares of M/s. Ellcot Spinning Mills Ltd., among its members, out of which 67,065 ordinary shares have yet to be transferred by the members of M/s. Nagina Cotton Mills Ltd., These shares have been shown under the head of "General Public".





KEY FINANCIAL INFORMATION

		YEAR ENDED 30TH JUNE					
		2023	2022	2021	2020	2019	2018
Sales	Rs.'000	12,224,218	10,873,425	7,715,509	6,152,929	6,346,642	5,563,119
Gross profit	Rs.'000	1,042,049	2,148,878	1,399,137	757,673	640,754	406,645
Operating profit	Rs.'000	760,971	1,791,880	1,131,853	550,716	452,055	247,172
Profit before tax	Rs.'000	572,059	1,629,169	1,016,226	361,369	167,489	132,008
Profit after tax	Rs.'000	419,735	1,231,300	813,597	225,879	204,769	130,515
Share capital - paid up	Rs.'000	109,500	109,500	109,500	109,500	109,500	109,500
Shareholders' equity	Rs.'000	4,020,588	3,738,930	2,552,071	1,755,131	1,634,434	1,549,270
Total assets	Rs.'000	10,600,747	9,379,474	6,189,405	5,377,420	5,593,261	6,253,850
Earning per share - pre tax	Rs.	52.24	148.78	92.81	33.00	15.30	12.06
Earnings per share - after tax	Rs.	38.33	112.45	74.30	20.63	18.70	11.92
Dividend per share	Rs.	6.00	10.00	10.00	-	6.00	6.00
Market value per share as on 30 June	Rs.	93.28	162.99	123.01	89.98	79.00	71.40
Gross profit to sales	%	8.52	19.76	18.13	12.31	10.10	7.31
Operating profit to sales	%	6.23	16.48	14.67	8.95	7.12	4.44
Profit before tax to sales	%	4.68	14.98	13.17	5.87	2.64	2.37
Profit after tax to sales	%	3.43	11.32	10.54	3.67	3.23	2.35
Current ratio		2.72:1	2.75:1	3.02:1	1.89:1	1.40:1	1.30:1
Total debt to total assets ratio	%	62.07	60.14	58.77	67.36	70.78	75.23
Debt equity ratio	%	54.15	50.48	50.87	53.45	53.96	55.10





Rahman Sarfaraz Rahim Iqbal Rafiq

Chartered Accountants

72-A, Faisal Town, Lahore - 54770, Pakistan.

T: +92 42 35160430 - 32 **F:** +92 42 35160433

- E: lahore@rsrir.com
- W: www.rsrir.com

INDEPENDENT AUDITOR'S REVIEW REPORT

To the members of ELLCOT SPINNING MILLS LIMITED

Review Report on the Statement of Compliance contained in Listed Companies (Code of Corporate Governance) Regulations, 2019

We have reviewed the enclosed Statement of Compliance with the Listed Companies (Code of Corporate Governance) Regulations, 2019 ['the Regulations'] prepared by the Board of Directors of **ELLCOT SPINNING MILLS LIMITED** ['the Company'] for the year ended **30 June 2023** in accordance with the requirements of regulation 36 of the Regulations.

The responsibility for compliance with the Regulations is that of the Board of Directors of the Company. Our responsibility is to review whether the Statement of Compliance reflects the status of the Company's compliance with the provisions of the Regulations and report if it does not and to highlight any non-compliance with the requirements of the Regulations. A review is limited primarily to inquiries of the Company's personnel and review of various documents prepared by the Company to comply with the Regulations.

As a part of our audit of the financial statements we are required to obtain an understanding of the accounting and internal control systems sufficient to plan the audit and develop an effective audit approach. We are not required to consider whether the Board of Directors' statement on internal control covers all risks and controls or to form an opinion on the effectiveness of such internal controls, the Company's corporate governance procedures and risks.

The Regulations require the Company to place before the Audit Committee, and upon recommendation of the Audit Committee, place before the Board of Directors for their review and approval, its related party. We are only required and have ensured compliance of this requirement to the extent of the approval of the related party transactions by the Board of Directors upon recommendation of the Audit Committee.

Based on our review, nothing has come to our attention which causes us to believe that the Statement of Compliance does not appropriately reflect the Company's compliance, in all material respects, with the requirements contained in the Regulations as applicable to the Company for the year ended **30 June 2023**.

UDIN: CR202310704nWQMvswRL

RAHMAN SARFARAZ RAHIM QBAL RAFIQ Chartered Accountants Lahore | 25 September 2023 HAL RAHIM IBBA

Member of Russell Bedford International - a global network of independent professional services firms





Rahman Sarfaraz Rahim Igbal Rafig

Chartered Accountants

72-A, Faisal Town, Lahore - 54770, Pakistan.

T: +92 42 35160430 - 32

F: +92 42 35160433 E: lahore@rsrir.com

W: www.rsrir.com

INDEPENDENT AUDITOR'S REPORT

To the members of ELLCOT SPINNING MILLS LIMITED **Report on the Audit of the Financial Statements**

Opinion

We have audited the annexed financial statements of ELLCOT SPINNING MILLS LIMITED ['the Company'], which comprise the statement of financial position as at 30 June 2023, the statement of profit or loss, the statement of comprehensive income, the statement of changes in equity, the statement of cash flows for the year then ended, and notes to the financial statements, including a summary of significant accounting policies and other explanatory information, and we state that we have obtained all the information and explanations which, to the best of our knowledge and belief, were necessary for the purposes of the audit.

In our opinion and to the best of our information and according to the explanations given to us, the statement of financial position, the statement of profit or loss, the statement of comprehensive income, the statement of changes in equity and the statement of cash flows together with the notes forming part thereof conform with the accounting and reporting standards as applicable in Pakistan and give the information required by the Companies Act, 2017 (XIX of 2017), in the manner so required and respectively give a true and fair view of the state of the Company's affairs as at 30 June 2023 and of the profit, other comprehensive income, the changes in equity and its cash flows for the year then ended.

Basis for Opinion

We conducted our audit in accordance with International Standards on Auditing ['ISAs'] as applicable in Pakistan. Our responsibilities under those standards are further described in the Auditor's Responsibilities for the Audit of the Financial Statements section of our report. We are independent of the Company in accordance with the International Ethics Standards Board for Accountants' Code of Ethics for Professional Accountants as adopted by the Institute of Chartered Accountants of Pakistan ['the Code'] and we have fulfilled our other ethical responsibilities in accordance with the Code. We believe that the audit evidence we have obtained is sufficient and appropriate to provide a basis for our opinion.

Key Audit Matters

Key audit matters are those matters that, in our professional judgment, were of most significance in our audit of the financial statements of the current period. These matters were addressed in the context of our audit of the financial statements as a whole, and in forming our opinion thereon, and we do not provide a separate opinion on these matters.

Key audit matter

How our audit addressed the matter

1. Valuation of stock in trade

reporting date. The valuation of stock in trade at cost has different components, which includes judgment in relation to the allocation of labour and overheads which are incurred in bringing the stock to its present location and condition. Judgment has also been applied by management in determining the Net Realizable Value ['NRV'] of stock in trade.

The estimates and judgments applied by management are influenced by the amount of direct costs incurred historically, expectations of repeat orders to utilize the stock in trade, sales contract in hand and historically realized sales prices.

Stock in trade amounts to Rs 3,027 million as at the To address the valuation of stock in trade, we assessed historical costs recorded in the stock in trade valuation; testing on a sample basis with purchase invoices. We tested the reasonability of assumptions applied by the management in allocating direct labour and direct overhead costs to stock in trade.

> We also assessed management's determination of the net realizable value of stock in trade by performing tests on the sales prices secured by the Company for similar or comparable items of stock in trade.

Member of Russell Bedford International - a global network of independent professional services firms





Key audit matter

The significance of the balance coupled with the judgment involved has resulted in the valuation of stock in trade being identified as a key audit matter.

The disclosures in relation to stock in trade are included in note 20 to the annexed financial statements.

2. Revenue recognition

Refer to notes 5.15 and 25 to the financial statements.

The amount of revenue is the most significant class of transaction on the statement of profit or loss. Net revenue has increased by 12 percent in comparison with the previous year. Revenue is recognized when control of the underlying products has been transferred to the customer. We identified revenue recognition as a key audit matter since it is a key performance measure for the Company and gives rise to the risk associated with the judgement in determining the transfer of control of products as well as creates an incentive for fraudulently overstating revenue by recognizing revenue before transfer of control.

How our audit addressed the matter

Our audit procedures in respect of recognition of revenue, amongst others, included the following:

- Assessing the appropriateness of the Company's revenue recognition accounting policies by comparing with applicable accounting standards;
- Obtaining an understanding of and testing the design and operating effectiveness of controls design to ensure that revenue is recognized in the appropriate accounting period:
- Comparing, on a sample basis, specific revenue transactions recorded before and after the reporting date with underlying documentation to assess whether revenue has been recognized in the appropriate accounting period;
- Critically assessing manual journals posted to revenue to identify unusual or irregular items; and
- Testing, on a sample basis, invoices and inspecting credit notes issued subsequent to year end for accuracy of revenue.

3. Tax contingencies

As disclosed in note 32 to the annexed financial statements, various tax matters are pending adjudication at various levels with the taxation authorities and other legal forums. Such contingencies require the management to make judgments and estimates in relation to the interpretation of tax laws and regulations and the recognition and measurement of any provisions that may be required against such contingencies. Due to inherent uncertainties and the time period such matters may take to resolve, the management's judgments and estimates in relation to significantly impact the financial statements. For such in the annexed financial statements. reasons we have considered tax contingencies as a key audit matter.

Our key audit procedures in this area included, amongst others, a review of the correspondence of the Company with the relevant tax authorities and tax advisors including judgments or orders passed by the competent authorities.

We also obtained and reviewed confirmations from the Company's external tax advisor for their views on the status of each case and an overall opinion on the open tax position of the Company.

We involved internal tax experts to assess and review the management's conclusions on contingent tax matters and such contingencies may be complex and can evaluated whether adequate disclosures have been made

Information other than the Financial Statements and Auditor's Report Thereon

Management is responsible for the other information. The other information comprises the information included in the annual report, but does not include the financial statements and our auditor's report thereon.

Our opinion on the financial statements does not cover the other information and we do not express any form of assurance conclusion thereon.

In connection with our audit of the financial statements, our responsibility is to read the other information and, in doing so, consider whether the other information is materially inconsistent with the financial statements or our knowledge obtained in the audit or otherwise appears to be materially misstated.





If, based on the work we have performed, we conclude that there is a material misstatement of this other information, we are required to report that fact. We have nothing to report in this regard.

Responsibilities of Management and Board of Directors for the Financial Statements

Management is responsible for the preparation and fair presentation of the financial statements in accordance with the accounting and reporting standards as applicable in Pakistan and the requirements of Companies Act, 2017(XIX of 2017) and for such internal control as management determines is necessary to enable the preparation of financial statements that are free from material misstatement, whether due to fraud or error.

In preparing the financial statements, management is responsible for assessing the Company's ability to continue as a going concern, disclosing, as applicable, matters related to going concern and using the going concern basis of accounting unless management either intends to liquidate the Company or to cease operations, or has no realistic alternative but to do so.

Board of directors is responsible for overseeing the Company's financial reporting process.

Auditor's Responsibilities for the Audit of the Financial Statements

Our objectives are to obtain reasonable assurance about whether the financial statements as a whole are free from material misstatement, whether due to fraud or error, and to issue an auditor's report that includes our opinion. Reasonable assurance is a high level of assurance, but is not a guarantee that an audit conducted in accordance with ISAs as applicable in Pakistan will always detect a material misstatement when it exists. Misstatements can arise from fraud or error and are considered material if, individually or in the aggregate, they could reasonably be expected to influence the economic decisions of user taken on the basis of these financial statements.

As part of an audit in accordance with ISAs as applicable in Pakistan, we exercise professional judgment and maintain professional skepticism throughout the audit. We also:

- Identify and assess the risks of material misstatement of the financial statements, whether due to fraud or error, design
 and perform audit procedures responsive to those risks, and obtain audit evidence that is sufficient and appropriate to
 provide a basis for our opinion. The risk of not detecting a material misstatement resulting from fraud is higher than for
 one resulting from error, as fraud may involve collusion, forgery, intentional omissions, misrepresentations, or the
 override of internal control.
- Obtain an understanding of internal control relevant to the audit in order to design audit procedures that are appropriate in the circumstances, but not for the purpose of expressing an opinion on the effectiveness of the Company's internal control.
- Evaluate the appropriateness of accounting policies used and the reasonableness of accounting estimates and related disclosures made by management.
- Conclude on the appropriateness of management's use of the going concern basis of accounting and, based on the audit evidence obtained, whether a material uncertainty exists related to events or conditions that may cast significant doubt on the Company's ability to continue as a going concern. If we conclude that a material uncertainty exists, we are required to draw attention in our auditor's report to the related disclosures in the financial statements or, if such disclosures are inadequate, to modify our opinion. Our conclusions are based on the audit evidence obtained up to the date of our auditor's report. However, future events or conditions may cause the Company to cease to continue as a going concern.
- Evaluate the overall presentation, structure and content of the financial statements, including the disclosures, and whether the financial statements represent the underlying transactions and events in a manner that achieves fair presentation.

We communicate with the board of directors regarding, among other matters, the planned scope and timing of the audit and significant audit findings, including any significant deficiencies in internal control that we identify during our audit.

We also provide the board of directors with a statement that we have complied with relevant ethical requirements regarding independence, and to communicate with them all relationships and other matters that may reasonably be thought to bear on our independence, and where applicable, related safeguards.

From the matters communicated with the board of directors, we determine those matters that were of most significance in the audit of the financial statements of the current period and are therefore the key audit matters. We describe these matters in our auditor's report unless law or regulation precludes public disclosure about the matter or when, in extremely rare circumstances, we determine that a matter should not be communicated in our report because the adverse consequences of doing so would reasonably be expected to outweigh the public interest benefits of such communication.

34



Report on Other Legal and Regulatory Requirements

Based on our audit, we further report that in our opinion:

- a) proper books of account have been kept by the Company as required by the Companies Act, 2017 (XIX of 2017);
- b) the statement of financial position, the statement of profit or loss, the statement of comprehensive income, the statement of changes in equity and the statement of cash flows together with the notes thereon have been drawn up in conformity with the Companies Act, 2017 (XIX of 2017) and are in agreement with the books of account and returns;
- c) investments made, expenditure incurred and guarantees extended during the year were for the purpose of the Company's business; and
- d) zakat deductible at source under the Zakat and Ushr Ordinance, 1980 (XVIII of 1980), was deducted by the Company and deposited in the Central Zakat Fund established under section 7 of that ordinance.

35

The engagement partner on the audit resulting in this independent auditor's report is ALI RAZA JAFFERY.

lem

RAHMAN SARFARAZ RAHIM QBAL RAFIQ Chartered Accountants Lahore | 25 September 2023 UDIN: AR202310704y7sQqEcti



STATEMENT OF FINANCIAL POSITION AS AT 30 JUNE 2023

	Note	30-Jun-23	30-Jun-22
		Rupees	Rupees
EQUITY AND LIABILITIES			
SHARE CAPITAL AND RESERVES			
Authorized share capital	6	400,000,000	200,000,000
Issued share capital	7	109,500,000	109,500,000
Capital reserve	8	(77,201,726)	(65,351,273)
Retained earnings		3,988,289,232	3,694,781,220
TOTAL EQUITY		4,020,587,506	3,738,929,947
LIABILITIES			
NON-CURRENT LIABILITIES			
Long term finances	9	3,983,206,232	2,992,399,279
Employees retirement benefits	10	171,603,423	143,398,138
Deferred taxation	11	199,113,489	199,058,208
Deferred grant	12	302,675,484	379,091,906
		4,656,598,628	3,713,947,531
CURRENT LIABILITIES			
Trade and other payables	13	931,993,658	876,784,639
Unclaimed dividend		7,688,093	6,929,263
Accrued interest/profit	14	110,490,652	44,213,963
Short term borrowings	15	402,824,470	490,018,154
Income tax payable	16	7,566,355	68,974,204
Current portion of non-current liabilities	17	462,997,611	439,676,628
		1,923,560,839	1,926,596,851
TOTAL LIABILITIES		6,580,159,467	5,640,544,382
CONTINGENCIES AND COMMITMENTS	18		
TOTAL EQUITY AND LIABILITIES		10,600,746,973	9,379,474,329

The annexed notes from 1 to 52 form an integral part of these financial statements.

Amin Ellahi Shaikh Director

Lahore: September 25, 2023

36

STATEMENT OF FINANCIAL POSITION AS AT 30 JUNE 2023

	Note	30-Jun-23	30-Jun-22
		Rupees	Rupees
ASSETS			
NON-CURRENT ASSETS			
Fixed assets Long term deposits	19 20	5,353,824,895 7,090,700 5,360,915,595	4,074,503,676 7,090,700 4,081,594,376
CURRENT ASSETS			
Stores and spares Stock in trade Trade receivables Advances and other receivables Other financial assets Bank balances	21 22 23 24 25	147,500,214 3,027,293,503 945,283,223 789,725,218 184,707,493 145,321,727	111,484,868 3,052,656,146 1,032,891,403 414,810,288 634,771,698 51,265,550
		5,239,831,378	5,297,879,953

TOTAL ASSETS

10,600,746,973 9,379,474,329

The annexed notes from 1 to 52 form an integral part of these financial statements.

Muhammad Ahmad Chief Financial Officer



prose

NAGINA

Haroon Shahzada Ellahi Shaikh Chief Executive Officer



	Note	30-Jun-23	30-Jun-22
		Rupees	Rupees
Revenue from contracts with customers - net	26	12,224,217,632	10,873,425,199
Cost of sales	27	(11,182,168,469)	(8,724,546,753)
Gross profit		1,042,049,163	2,148,878,446
Selling and distribution expenses	28	(125,913,766)	(127,069,854)
Administrative expenses	29	(216,715,668)	(175,324,926)
Other expenses	30	(43,597,485)	(109,853,673)
		(386,226,919)	(412,248,453)
Impairment reversals/(allowance) for expected credit losses	41.1.6	23,190,130	(23,353,604)
		679,012,374	1,713,276,389
Other income	31	81,959,108	78,603,707
Operating profit		760,971,482	1,791,880,096
Finance cost	32	(188,912,663)	(162,711,313)
Profit before taxation		572,058,819	1,629,168,783
Provision for taxation	33	(152,323,729)	(397,868,494)
Profit after taxation		419,735,090	1,231,300,289
Earnings per share - basic and diluted	34	38.33	112.45

The annexed notes from 1 to 52 form an integral part of these financial statements.



Chief Financial Officer

pose

Haroon Shahzada Ellahi Shaikh Chief Executive Officer

Lahore: September 25, 2023

Amin Ellahi Shaikh Director



STATEMENT OF COMPREHENSIVE INCOME FOR THE YEAR ENDED 30 JUNE 2023

	Note	30-Jun-23	30-Jun-22
		Rupees	Rupees
Items that will not be reclassified to profit or loss			
Remeasurements of defined benefit obligation Related taxation	10.1 11.3	(5,395,322) 848,773	(1,244,126) 197,747
		(4,546,549)	(1,046,379)
Financial assets at fair value through OCI Related taxation	11.3	(23,396,671) (634,311)	(22,391,327) 6,371,839
		(24,030,982)	(16,019,488)
		(28,577,531)	(17,065,867)
Items that may be reclassified subsequently to profit or loss		-	-
Other comprehensive (loss)		(28,577,531)	(17,065,867)
Profit after taxation		419,735,090	1,231,300,289
Total comprehensive income		391,157,559	1,214,234,422

The annexed notes from 1 to 52 form an integral part of these financial statements.



pose

Haroon Shahzada Ellahi Shaikh Chief Executive Officer

Lahore: September 25, 2023

Amin Ellahi Shaikh Director



ShaikhMuhammad AhmadrChief Financial Officer

NAGINA NAGINA GROUP

STATEMENT OF CASH FLOWS FOR THE YEAR ENDED 30 JUNE 2023

	Note	30-Jun-23	30-Jun-22
		Rupees	Rupees
CASH FLOW FROM OPERATING ACTIVITIES			
Cash generated from operations	35	911,903,679	241,585,405
Payments for:			
Employees retirement benefits		(24,312,192)	(17,523,599)
Finance cost		(275,787,697)	(140,877,621)
Income tax		(205,751,765)	(171,791,272)
Net cash generated from/(used in) operating activities		406,052,025	(88,607,087)
CASH FLOW FROM INVESTING ACTIVITIES			
Purchase of property, plant and equipment		(1,581,608,886)	(1,619,663,771)
Proceeds from disposal of property, plant and equipment		36,534,286	40,591,649
Purchase of short term investments		(4,478,278,723)	(1,921,083,301)
Proceeds from disposal of short term investments		4,919,487,706	1,984,687,969
Dividend received		43,690,398	30,841,937
Net cash used in investing activities		(1,060,175,219)	(1,484,625,517)
CASH FLOW FROM FINANCING ACTIVITIES			
Long term finances obtained		1,387,089,263	1,533,746,450
Repayment of long term finances		(449,377,749)	(364,708,153)
Net (decrease)/increase in short term borrowings		(87,193,684)	445,415,217
Dividend paid		(108,741,170)	(27,177,068)
Net cash generated from financing activities		741,776,660	1,587,276,446
NET INCREASE IN CASH AND CASH EQUIVALENTS		87,653,466	14,043,842
CASH AND CASH EQUIVALENTS AT BEGINNING OF THE YEAR		51,265,550	35,712,851
EFFECT OF EXCHANGE RATE CHANGES ON CASH AND CASH EQUIVA	LENTS	6,402,711	1,508,857
CASH AND CASH EQUIVALENTS AT THE END OF THE YEAR	36	145,321,727	51,265,550

The annexed notes from 1 to 52 form an integral part of these financial statements.



Chief Financial Officer

pose

Haroon Shahzada Ellahi Shaikh Chief Executive Officer

Lahore: September 25, 2023

Amin Ellahi Shaikh Director

NAGIÑ

N EQUITY	023
NGES IN	30 JUNE 20
OF CHA	KENDED 3
TEMENT	THE YEAF
STA	FOR

			Share capital	c	Capital reserves			
			fi Issued	Reserve for financial assets measured at	Reserve on		Retained	Total
		Note	share capital <i>Rup</i> ees	FVTOCI Rupees	merger Rupees	Total Rupees	earnings <i>Rupe</i> es	equity <i>Rupees</i>
Balance as at 01 July 2021			109,500,000	(40,531,696)	7,760,000	(32,771,696)	2,475,342,221	2,552,070,525
Comprehensive income								
Profit after taxation				- -	-	-	1,231,300,289	1,231,300,289
Other comprehensive loss			•	(16,019,488)		(16,019,488)	(1,046,379)	(17,065,867)
Total comprehensive (loss)/income				(16,019,488)		(16,019,488)	1,230,253,910	1,214,234,422
Other transactions								
Transfer from reserve for financial assets at FVTOCI on derecognition Related taxation	OCI on derecognition	24.1.3		(19,546,419) 2,986,330		(19,546,419) 2,986,330	19,546,419 (2,986,330)	
Transaction with owners			T	(16,560,089)	I	(16,560,089)	16,560,089	I
Final dividend @ 25% i.e. Rs. 2.5 per ordinary share	lare		ı	I	·	·	(27,375,000)	(27,375,000)
Balance as at 30 June 2022			109,500,000	(73,111,273)	7,760,000	(65,351,273)	3,694,781,220	3,738,929,947
Balance as at 01 July 2022			109,500,000	(73,111,273)	7,760,000	(65,351,273)	3,694,781,220	3,738,929,947
Comprehensive income								
Profit after taxation Other comprehensive loss				(24,030,982)		(24,030,982)	419,735,090 (4,546,549)	419,735,090 (28,577,531)
Total comprehensive (loss)/income			1	(24,030,982)	•	(24,030,982)	415,188,541	391,157,559
Other transactions								
Transfer from reserve for financial assets at FVTOCI on derecognition Related taxation	OCI on derecognition	24.1.3		15,209,639 (3,029,110)		15,209,639 (3,029,110)	(15,209,639) 3,029,110	
Transaction with owners			I	12,180,529	I	12,180,529	(12,180,529)	
Final dividend @ 100% i.e. Rs. 10 per ordinary share	hare		I	ı			(109,500,000)	(109,500,000)
Balance as at 30 June 2023			109,500,000	(84,961,726)	7,760,000	(77,201,726)	3,988,289,232	4,020,587,506
The annexed notes from 1 to 52 form an integral part of these financial statements.	al part of these financial statements.							
	V.		X	(Con M	Z
Lahore: September 25, 2023	Amin Ellahi Shaikh Director		Muhamm Chief Fina	Muhammad Ahmad Chief Financial Officer		Haroo O	Haroon Shahzada Ellahi Shaikh Chief Executive Officer	
								GINA G

4)

NAGINA

AGINA GROUI

ELLCOT SPINNING MILLS LTD. ----

NOTES TO THE FINANCIAL STATEMENTS FOR THE YEAR ENDED 30 JUNE 2023

1 LEGAL STATUS AND OPERATIONS

Ellcot Spinning Mills Limited ['the Company'] was incorporated in Pakistan as a Public Limited Company under the repealed Companies Ordinance, 1984 (now Companies Act, 2017) and is listed on Pakistan Stock Exchange Limited. The Company is a spinning unit engaged in the manufacture and sale of yarn. The registered office of the Company is situated at Nagina House, 91-B-1, M.M. Alam Road, Gulberg III, Lahore. The manufacturing facility is located at 6.3 K.M, Manga Mandi, Raiwind Road Mouza Rossa, Tehsil and District Kasur in the Province of Punjab.

NAGINA

2 BASIS OF PREPARATION

2.1 Statement of compliance

These financial statements have been prepared in accordance with the accounting and reporting standards as applicable in Pakistan. The accounting and reporting standards applicable in Pakistan comprise of:

- International Financial Reporting Standards ['IFRS'] issued by the International Accounting Standards Board ['IASB'] as notified under the Companies Act, 2017;
- Islamic Financial Accounting Standards ['IFAS'] issued by Institute of Chartered Accountants of Pakistan as notified under the Companies Act, 2017; and
- Provisions of and directives issued under the Companies Act, 2017.

Where provisions of and directives issued under the Companies Act, 2017 differ from the IFRS and IFAS, the provisions of and directives issued under the Companies Act, 2017 have been followed.

2.2 Basis of measurement

These financial statements have been prepared on the historical cost basis except for the following items, which are measured on an alternative basis as at the reporting date.

Items	Measurement basis
Financial liabilities	Amortized cost
Financial assets	Fair value/amortized cost
Employee retirement benefits	Present value

2.3 Critical accounting judgements and key sources of estimation uncertainty

The preparation of financial statements requires management to make judgments, estimates and assumptions that affect the application of accounting policies and the reported amounts of assets, liabilities, income and expenses. The estimates and associated assumptions and judgments are based on historical experience and various other factors that are believed to be reasonable under the circumstances, the result of which forms the basis of making judgments about carrying values of assets and liabilities that are not readily apparent from other sources. Subsequently, actual results may differ from these estimates. Estimates and underlying assumptions are reviewed on an ongoing basis. Revisions to accounting estimates are recognized in the period in which the estimate is revised and in any future periods affected.

2.3.1 Critical accounting judgements

Judgments made by management in the application of accounting and reporting standards that have significant effect on the financial statements and estimates with a risk of material adjustment in subsequent years are as follows:

(a) Business model assessment (see note 40.1)

The Company classifies its financial assets on the basis of the Company's business model for managing the financial assets and the contractual cash flow characteristics of the financial asset. The Company determines the business model at a level that reflects how financial assets are managed to achieve a particular business objective. This assessment includes judgement reflecting all relevant evidence including how the performance of the assets is evaluated and their performance measured, the risks that affect the performance of the assets and how these are managed. The Company monitors financial assets measured at amortized cost or fair value that are derecognized prior to their maturity to understand the reasons for their disposal and whether the reasons are consistent with the objective of the business model for which the asset was held. Monitoring is part of the Company's continuous assessment of whether the business model for which the remaining business model and so a prospective change to the classification of those assets. No such changes were required during the year.





(b) Significant increase in credit risk (see note 41.1.1)

As explained in note 41.1.1, expected credit losses ['ECL'] are measured, based on the Company's risk grading framework, as an allowance equal to 12-month/lifetime ECL for 'performing' assets, or lifetime ECL for assets categorized as 'doubtful' or 'in default'. An asset is categorized as 'doubtful' when its credit risk has increased significantly since initial recognition. IFRS 9 does not define what constitutes a significant increase in credit risk. In assessing whether the credit risk of an asset has significantly increased the Company takes into account qualitative and quantitative reasonable and supportable forward-looking information.

2.3.2 Key sources of estimation uncertainty

The key assumptions concerning the future, and other key sources of estimation uncertainty at the reporting date that may have a significant risk of causing a material adjustment to the carrying amounts of assets and liabilities within the next financial year, are as follows:

(a) Calculation of impairment allowance for expected credit losses on financial assets (see note 41.1.3)

The Company recognizes a loss allowance for expected credit losses on financial assets carried at amortized cost on date of initial recognition. The amount of expected credit losses is updated on each reporting date to reflect the changes in credit risk since initial recognition of the respective financial asset. Estimating expected credit losses and changes there in requires taking into account qualitative and quantitative forward looking information. When measuring expected credit losses on financial assets the Company uses reasonable and supportable forward looking information as well as historical data to calculate the difference between the contractual cash flows due and those that the Company would expect to receive, taking into account cash flows from collateral and integral credit enhancements, if any. Probability of default constitutes a key input in measuring expected credit losses. Probability of default is an estimate of the likelihood of default over a given time horizon, the calculation of which includes historical data, assumptions and expectations of future ocnditions. If the ECL rates on financial assets carried at amortized cost were higher (lower) by 10%, the loss allowance on those assets would have been higher (lower) by Rs. 115.007 million (30-Jun-22: Rs. 112.29 million). Further information on the Company's credit risk management practices and credit quality and impairment of financial assets is referred to in note 41.1.3.

(b) Present value of defined benefit obligation (see note 10)

The determination of the Company's defined benefit obligation depends on certain assumptions, which include selection of the discount rate, average rate of increase in salaries and mortality rates. The discount rate is set by reference to market yields at the end of the reporting period on government bonds as there is no deep market for high quality corporate bonds in Pakistan. Average rate of increase in salary are based on market expectations, inflation and historical trends. Mortality rates are based upon SLIC (2001-05) mortality table. These assumptions are considered to be a key source of estimation uncertainty as relatively small changes in the assumptions used may have a significant effect on the Company's financial statements within the next year.

Present value of the Company's defined benefit obligation has been determined by an independent actuary, Nauman Associates, and is stated in the statement of financial position at Rs. 171.603 million (30-Jun-22: Rs. 143.398 million). Further information on the carrying amounts of the Company's defined benefit obligation and the sensitivity of those amounts to changes in assumptions is referred to in note 10.

(c) Taxation provisions (see note 33)

The Company takes into account the current income tax law and decisions taken by appellate and other relevant legal forums while estimating its provisions for current tax and tax contingencies. The provision for current tax is estimated at Rs. 152.054 million (30-Jun-22: Rs. 327.337 million). The management believes that the provision for current tax made in the financial statements is sufficient to discharge related tax liability.

Provision for deferred tax of Rs. 0.27 million (30-Jun-22: Rs. 70.532 million) has been estimated after taking into account historical and future turnover and profit trends and their taxability under the current tax law.

Further information on the taxation provisions is referred to in note 33.

2.4 Functional currency

These financial statements have been prepared in Pak Rupees which is the Company's functional currency. The amounts reported in these financial statements have been rounded to the nearest Rupees unless specified otherwise.

2.5 Date of authorization for issue

These financial statements were authorized for issue on September 25, 2023 by the Board of Directors of the Company.

3 NEW AND REVISED STANDARDS, INTERPRETATIONS AND AMENDMENTS EFFECTIVE DURING THE YEAR.

The following new and revised standards, interpretations and amendments are effective in the current year but are either not relevant to the Company or their application does not have any material impact on the financial statements of the Company other than presentation and disclosures, except as stated otherwise.





Effoative date

3.1 Reference to the Conceptual Framework (Amendments to IFRS 3 - Business Combinations)

The amendments update an outdated reference to the Conceptual Framework in IFRS 3 without significantly changing the requirements in the standard.

3.2 Property, Plant and Equipment - Proceeds before Intended Use (Amendments to IAS 16 - Property, Plant and Equipment)

The amendments prohibit deducting from the cost of an item of property, plant and equipment any proceeds from selling items produced while bringing that asset to the location and condition necessary for it to be capable of operating in the manner intended by management. Instead, an entity recognises the proceeds from selling such items, and the cost of producing those items, in profit or loss.

3.3 Onerous Contracts - Cost of Fulfilling a Contract (Amendments to IAS 37 - Impairment of Assets)

The amendments specify that the 'cost of fulfilling' a contract comprises the 'costs that relate directly to the contract'. Costs that relate directly to a contract can either be incremental costs of fulfilling that contract (examples would be direct labour, materials) or an allocation of other costs that relate directly to fulfilling contracts (an example would be the allocation of the depreciation charge for an item of property, plant and equipment used in fulfilling the contract).

3.4 Annual Improvements to IFRS Standards 2018–2020

The annual improvements have made amendments to the following standards:

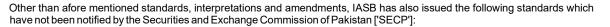
- IFRS 1 First Time Adoption of International Financial Reporting Standards The amendment permits a subsidiary that applies paragraph D16(a) of IFRS 1 to measure cumulative translation differences using the amounts reported by its parent, based on the parent's date of transition to IFRSs.
- IFRS 9 Financial Instruments The amendment clarifies which fees an entity includes when it applies the '10 per cent' test in paragraph B3.3.6 of IFRS 9 in assessing whether to derecognise a financial liability. An entity includes only fees paid or received between the entity (the borrower) and the lender, including fees paid or received by either the entity or the lender on the other's behalf.
- IFRS 16 Leases The amendment to Illustrative Example 13 accompanying IFRS 16 removes from the example the illustration of the reimbursement of leasehold improvements by the lessor in order to resolve any potential confusion regarding the treatment of lease incentives that might arise because of how lease incentives are illustrated in that example.
- **IAS 41 Agriculture** The amendment removes the requirement in paragraph 22 of IAS 41 for entities to exclude taxation cash flows when measuring the fair value of a biological asset using a present value technique.

4 NEW AND REVISED STANDARDS, INTERPRETATIONS AND AMENDMENTS NOT YET EFFECTIVE.

The following standards, interpretations and amendments are in issue which are not effective as at the reporting date and have not been early adopted by the Company.

	Effective date (annual periods beginning on or after)
Sale or contribution of assets between an Investor and its Associate or Joint Venture (Amendments to IFRS10 - Consolidated Financial Statements and IAS 28 - Investments in Associates and Joint Ventures).	Deferred Indefinitely
Disclosure of Accounting Policies (Amendments to IAS 1 - Presentation of Financial Statements and IFRS Practice Statement 2 - Making Materiality Judgements)	01 January 2023
Definition of Accounting Estimates (Amendments to IAS 8 - Accounting Policies, Changes in Accounting Estimates and Errors)	01 January 2023
Deferred Tax related to Assets and Liabilities arising from a Single Transaction (Amendments to IAS 12 - Income Taxes)	01 January 2023
International Tax Reform — Pillar Two Model Rules (Amendments to IAS 12 - Income	01 January 2023
Classification of Liabilities as Current or Non-Current (Amendments to IAS 1 - Presentation of Financial Statements).	01 January 2024
Lease Liability in a Sale and Leaseback (Amendments to IFRS 16 - Leases)	01 January 2024
Non-current Liabilities with Covenants (Amendments to IAS 1 - Presentation of Financial Statements)	01 January 2024
Supplier Finance Arrangements (Amendments to IAS 7 - Statement of Cash Flows and IFRS 7 - Financial Instruments : Disclosures)	01 January 2024





NAGIN

IFRS 1 - First Time Adoption of International Financial Reporting Standards IFRS 17 - Insurance contracts

The Company intends to adopt these new and revised standards, interpretations and amendments on their effective dates, subject to, where required, notification by Securities and Exchange Commission of Pakistan under section 225 of the Companies Act, 2017 regarding their adoption. The management anticipates that the adoption of the above standards, amendments and interpretations in future periods, will not have a material impact on the Company's financial statements other than in presentation/disclosures.

5 SIGNIFICANT ACCOUNTING POLICIES

The accounting policies set out below have been applied consistently to all periods presented in these financial statements.

5.1 Property, plant and equipment

Property, plant and equipment assets held for use in the production or supply of goods or services or for administrative purposes, are stated in the statement of financial position at their cost less accumulated depreciation and accumulated impairment losses, except for freehold land, which is not depreciated.

Assets in the course of construction for production, supply or administrative purposes, or for purposes not yet determined, are carried at cost, less any recognized impairment loss. Cost includes the cost of material, labour and appropriate overheads directly relating to the construction, erection and installation of the asset and, for qualifying assets, borrowing costs capitalized in accordance with the Company's accounting policy. Depreciation of these assets, determined on the same basis as other assets of the same class, commences when the assets are ready for their intended use.

Depreciation is recognized in profit or loss, using rates specified in note 19.1, so as to write off the cost of assets (other than freehold land and assets under construction) over their useful lives, using the reducing balance method. Depreciation commences from the month in which the item is ready for intended use and is discontinued from the month in which the asset is disposed or classified as held for disposal.

The estimated useful lives, residual values and depreciation method are reviewed at the end of each reporting period, with the effect of any changes in estimate accounted for on a prospective basis.

A property, plant and equipment asset is derecognized upon disposal or when no future economic benefits are expected to arise from its continued use. The gain or loss arising on the disposal or retirement of such assets is determined as the difference between the sales proceeds and the carrying amount of the asset and is recognized in profit or loss.

5.2 Intangible assets

Intangible assets with finite useful lives that are acquired separately or in a business combination are carried at cost less accumulated amortization and accumulated impairment losses. Amortization is recognized in profit or loss, using amortization methods specified in note 19.3, over their estimated useful lives. The estimated useful life and amortization method are reviewed at the end of each reporting period, with the effect of any changes in estimate being accounted for on a prospective basis. Intangible assets with indefinite useful lives that are acquired separately or in a business combination are carried at cost less accumulated impairment losses.

5.3 Stores and spares

These are generally held for internal use and are valued at cost. Cost is determined on the basis of moving average except for items in transit, which are valued at invoice price plus related cost incurred up to the reporting date. For items which are considered obsolete, the carrying amount is written down to nil. Spare parts held exclusively for capitalization are classified as property, plant and equipment.

5.4 Stock in trade

These are valued at lower of cost and net realizable value, with the exception of stock of waste which is valued at net realizable value. Cost is determined using the following basis:

Category	Basis of determination of cost	
Raw material	Moving average cost	
Work in process	Average manufacturing cost	
Finished goods	Average manufacturing cost	
Stock in transit	Invoice price plus related cost incurred up to the reporting date	





Average manufacturing cost in relation to work in process and finished goods consists of direct material, labour and an appropriate proportion of manufacturing overheads.

Net realizable value signifies the estimated selling price in the ordinary course of business less estimated costs of completion and estimated costs necessary to make the sale.

5.5 Employee benefits

5.5.1 Short-term employee benefits

The Company recognizes the undiscounted amount of short term employee benefits to be paid in exchange for services rendered by employees as a liability after deducting amount already paid and as an expense in profit or loss unless it is included in the cost of inventories or property, plant and equipment as permitted or required by the accounting and reporting standards as applicable in Pakistan. If the amount paid exceeds the undiscounted amount of benefits, the excess is recognized as an asset to the extent that the prepayment would lead to a reduction in future payments or cash refund.

5.5.2 Post-employment benefits

The Company operates an unfunded gratuity scheme (defined benefit plan) for all its employees who have completed the minimum qualifying service period. Liability is adjusted on each reporting date to cover the obligation and the adjustment is charged to profit or loss with the exception of remeasurements which are recognized in other comprehensive income. The amount recognized on statement of financial position represents the present value of defined benefit obligation.

5.6 Financial instruments

5.6.1 Recognition

A financial instrument is recognized when the Company becomes a party to the contractual provisions of the instrument.

5.6.2 Classification

The Company classifies its financial assets on the basis of the Company's business model for managing the financial assets and the contractual cash flow characteristics of the financial asset. Financial liabilities are classified in accordance with the substance of contractual provisions. The Company determines the classification of its financial instruments at initial recognition as follows:

(a) Financial assets at amortized cost

These are financial assets held within a business model whose objective is to hold financial assets in order to collect contractual cashflows and the contractual terms of the financial asset give rise on specified dates to cash flows that are solely payments of principal and interest on the principal amount outstanding.

(b) Financial assets at fair value through other comprehensive income ['fair value through OCI']

These are:

- (i) financial assets held within a business model whose objective is achieved by both collecting contractual cashflows and selling financial assets and the contractual terms of the financial asset give rise on specified dates to cash flows that are solely payments of principal and interest on the principal amount outstanding; and
- (ii) investments in equity instruments, that are not held for trading nor contingent consideration recognized by the Company as acquirer in a business combination, for which the Company makes an irrevocable election at initial recognition to present changes in fair value on subsequent measurement in other comprehensive income.

(c) Financial assets at fair value through profit or loss

These are financial assets which have not been classified as 'financial assets at amortized cost' or as 'financial assets at fair value through other comprehensive income', are mandatorily measured at fair value through profit or loss or for which the Company makes an irrevocable election at initial recognition to designate as 'financial asset at fair value through profit or loss' if doing so eliminates or significantly reduces a measurement or recognition inconsistency.

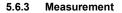
(d) Financial liabilities at amortized cost

These are financial liabilities which are not derivates, financial guarantee contracts, commitments to provide loans at below-market interest rate, contingent consideration payable to an acquirer in a business combination or financial liabilities that arise when transfer of a financial asset does not qualify for derecognition.

(e) Financial liabilities at fair value through profit or loss

These are financial liabilities which have not been classified as 'financial liabilities at amortized cost' or for which the Company makes an irrevocable election at initial recognition to designate as 'financial liabilities at fair value through profit or loss' if doing so eliminates or significantly reduces a measurement or recognition inconsistency.





The particular measurement methods adopted are disclosed in individual policy statements associated with each financial instrument.

NAGIN

5.6.4 Derecognition

A financial asset is derecognized when the Company's contractual rights to the cash flows from the financial assets expire or when the Company transfers the financial asset to another party without retaining control of substantially all risks and rewards of the financial asset. A financial liability is derecognized when the Company's obligations specified in the contract expire or a discharged or cancelled.

5.6.5 Off-setting

A financial asset and financial liability is offset and the net amount reported in the statement of financial position if the Company has legally enforceable right to set-off the recognized amounts and intends either to settle on a net basis or to realize the asset and settle the liability simultaneously.

5.6.6 Regular way purchases or sales of financial assets

Regular way purchases or sales are purchases or sales of financial assets that require delivery of assets within the time frame established by regulation or convention in the market place. Regular way purchases or sales of financial assets are recognized and derecognized on a trade date basis.

5.7 Ordinary share capital

Ordinary share capital is recognized as equity. Transaction costs directly attributable to the issue of ordinary shares are recognized as deduction from equity.

5.8 Loans and borrowings

Loans and borrowings are classified as 'financial liabilities at amortized cost'. On initial recognition, these are measured at cost, being fair value at the date the liability is incurred, less attributable transaction costs. Subsequent to initial recognition, these are measured at amortized cost with any difference between cost and value at maturity recognized in the profit or loss over the period of the borrowings on an effective interest basis.

5.9 Investments in mutual funds

Investments in mutual fund units are classified as 'financial assets at fair value through profit or loss [FVTPL]' unless the Company makes an irrevocable election at initial recognition, for a particular investment, to present subsequent changes in fair value in other comprehensive income in which case these are classified as 'financial assets at fair value through other comprehensive income [FVTOCI]'. On initial recognition, these are measured at fair value as on the date of acquisition. Subsequent to initial recognition, these are measured at fair value as on the date of acquisition. Subsequent to initial recognition, these are measured at fair value are recognized in profit or loss except where the Company has made an irrevocable election at initial recognized in other comprehensive income are transferred to income. Cumulative gains and losses from changes in fair value recognized in other comprehensive income are transferred to retained earnings on derecognition. Dividend income is recognized in profit or loss when right to receive payment is established.

5.10 Investments in listed equity securities

Investments in listed equity securities are classified as 'financial assets at fair value through other comprehensive income'. On initial recognition, these are measured at fair value on the date of acquisition. Subsequent to initial recognition, these are measured at fair value. Changes in fair value are recognized in other comprehensive income. Cumulative gains and losses from changes in fair value recognized in other comprehensive income are transferred to retained earnings on derecognition. Dividend income is recognized in profit or loss when right to receive payment is established.

5.11 Short-term leases

The Company applies the short-term lease recognition exemption to its short-term leases (i.e., those leases that have a lease term of twelve months or less from the commencement date and do not contain a purchase option). Lease payments on short-term leases are recognized as expense on a straight-line basis over the lease term.

5.12 Trade and other payables

5.12.1 Financial liabilities

These are classified as 'financial liabilities at amortized cost'. On initial recognition, these are measured at fair value at the date the liability is incurred, less attributable transaction costs. Subsequent to initial recognition, these are measured at amortized cost using the effective interest method, with interest recognized in profit or loss.



NAGINA NAGINA GROUP

5.12.2 Non-financial liabilities

These, both on initial recognition and subsequently, are measured at cost.

5.13 Provisions and contingencies

Provisions are recognized when the Company has a legal and constructive obligation as a result of past events and it is probable that outflow of resources embodying economic benefits will be required to settle the obligation and a reliable estimate can be made of the amount of obligation. The amount recognized as provision is the best estimate of the consideration required to settle the present obligation at the reporting date, taking into account the risk and uncertainties surrounding the obligation. Where a provision is measured using cash flows estimated to settle the present obligation, its carrying amount is the present value of those cash flows. Where outflow of resources embodying economic benefits is not probable, or where a reliable estimate of the amount of obligation cannot be made, a contingent liability is disclosed, unless the possibility of outflow is remote.

5.14 Trade and other receivables

5.14.1 Financial assets

These are classified as 'financial assets at amortized cost'. On initial recognition, these are measured at fair value at the date of transaction, plus attributable transaction costs, except for trade receivables that do not have a significant financing component, which are measured at undiscounted invoice price. Subsequent to initial recognition, these are measured at amortized cost using the effective interest method, with interest recognized in profit or loss.

5.14.2 Non-financial assets

These, both on initial recognition and subsequently, are measured at cost.

5.15 Contracts with Customers

5.15.1 Revenue

Revenue is measured based on the consideration specified in a contract with a customer. The Company recognizes revenue from a contract with customer when the Company satisfies an obligation specified in that contract. The following table provides information about the nature and timing of the satisfaction of performance obligations in contracts with customers, including significant payment terms, and the related revenue recognition policies.

Product/service	Nature and timing of satisfaction of performance obligations, including significant payment terms	Revenue recognition policies
Yarn, Raw cotton, Polyester, Waste	Performance obligations are satisfied when goods are dispatched to customers. Invoices are generated at that point in time and are usually payable within a period ranging from 30 days to 120 days. There are no customer loyalty programs or warranty provisions. However, some contracts allow for return of goods if those do not meet the requirements or specifications provided in the contract.	time when the goods are dispatched to customers.

5.15.2 Contract assets

Contract assets represent work performed upto the reporting date which has not been invoiced to customers because the related performance obligations remain partially unsatisfied as at the reporting date.

5.15.3 Contract liabilities

A contract liability is the obligation to transfer goods or services to a customer for which the Company has received consideration from the customer. A contract liability is recognized at earlier of when the payment is made or the payment is due if a customer pays consideration before the Company transfers goods or services to the customer.

5.16 Comprehensive income

Comprehensive income is the change in equity resulting from transactions and other events, other than changes resulting from transactions with shareholders in their capacity as shareholders. Total comprehensive income comprises all components of profit or loss and other comprehensive income ['OCI']. OCI comprises items of income and expense, including reclassification adjustments, that are not recognized in profit or loss as required or permitted by accounting and reporting standards as applicable in Pakistan, and is presented in 'statement of comprehensive income'.





5.17 Borrowing costs

Borrowing costs directly attributable to the acquisition, construction or production of qualifying assets, which are assets that necessarily take a substantial period of time to get ready for their intended use or sale, are added to the cost of those assets, until such time as the assets are substantially ready for their intended use or sale. Investment income earned on the temporary investment of specific borrowings pending their expenditure on qualifying asset is deducted from the borrowing costs eligible for capitalization. All other borrowing costs are recognized in profit or loss as incurred.

5.18 Government grants

Government grants are recognized in profit or loss on a systematic basis over the periods in which the Company recognizes as expenses the related costs for which the grants are intended to compensate. Specifically, government grants whose primary condition is that the Company should purchase, construct or otherwise acquire non-current assets (including property, plant and equipment) are recognized as deferred income in the statement of financial position and transferred to profit or loss on a systematic and rational basis over the useful lives of the related assets.

Government grants that are receivable as compensation for expenses or losses already incurred or for the purpose of giving immediate financial support to the Company with no future related costs are recognized in profit or loss in the period in which they become receivable.

The benefit of a government loan at a below-market rate of interest is treated as a government grant, measured as the difference between proceeds received and the fair value of the loan based on prevailing market interest rates. The amount of grant is recognized as deferred income in the statement of financial position and transferred to profit or loss on a systematic and rational basis over the tenure of loan.

5.19 Income tax

Income tax expense comprises current tax and deferred tax. Income tax expense is recognized in profit or loss except to the extent that it relates to items recognized directly in other comprehensive income, in which case it is recognized in other comprehensive income.

5.19.1 Current taxation

Current tax is the amount of tax payable on taxable income for the year and any adjustment to the tax payable in respect of previous years. Provision for current tax is based on current rates of taxation in Pakistan after taking into account tax credits, rebates and exemptions available, if any. The amount of unpaid income tax in respect of the current or prior periods is recognized as a liability. Any excess paid over what is due in respect of the current or prior periods is recognized as an asset.

5.19.2 Deferred taxation

Deferred tax is accounted for using the' balance sheet approach' providing for temporary differences between the carrying amounts of assets and liabilities for financial reporting purposes and the amounts used for tax purposes. In this regard, the effects on deferred taxation of the portion of income that is subject to final tax regime is also considered in accordance with the treatment prescribed by The Institute of Chartered Accountants of Pakistan. Deferred tax is measured at rates that are expected to be applied to the temporary differences when they reverse, based on laws that have been enacted or substantively enacted by the reporting date. A deferred tax liability is recognized for all taxable temporary differences. A deferred tax asset is recognized for deductible temporary differences to the extent that future taxable profits will be available against which temporary differences can be utilized. Deferred tax assets are reviewed at each reporting date and are reduced to the extent that it is no longer probable that the related tax benefit will be realized.

5.20 Earnings per share ['EPS']

Basic EPS is calculated by dividing the profit or loss attributable to ordinary shareholders of the Company by the weighted average number of ordinary shares outstanding during the year.

Diluted EPS is calculated by adjusting basic EPS by the weighted average number of ordinary shares that would be issued on conversion of all dilutive potential ordinary shares into ordinary shares and post-tax effect of changes in profit or loss attributable to ordinary shareholders of the Company that would result from conversion of all dilutive potential ordinary shares into ordinary shares.

5.21 Cash and cash equivalents

Cash and cash equivalents for the purpose of cash flow statement comprise cash in hand and cash at banks. Interest income on cash and cash equivalents is recognized using effective interest method.





5.22 Segment reporting

Segment reporting is based on the operating segments that are reported in the manner consistent with internal reporting of the Company. An operating segment is a component of the Company that engages in business activities from which it may earn revenues and incur expenses, including revenues and expenses that relate to transactions with any of the Company's other components. An operating segment's operating results are reviewed regularly by the Chief Executive Officer to make decisions about resources to be allocated to the segment and assess its performance and for which discrete financial information is available. The Company is a single operating segment based on internal reporting to the Chief Executive Officer of the Company.

5.23 Foreign currency transactions and balances

Transactions in foreign currency are translated to the functional currency of the Company using exchange rate prevailing at the date of transaction. Monetary assets and liabilities denominated in foreign currency are translated to the functional currency at exchange rate prevailing at the reporting date. Non-monetary assets and liabilities denominated in foreign currency that are measured at fair value are translated to the functional currency at exchange rate prevailing at the date the fair value is determined. Non-monetary assets and liabilities denominated in foreign currency that are measured at historical cost are translated to functional currency at exchange rate prevailing at the date the fair value is determined. Non-monetary assets and liabilities denominated in foreign currency that are measured at historical cost are translated to functional currency at exchange rate prevailing at the date of initial recognition. Any gain or loss arising on translation of foreign currency transactions and balances is recognized in profit or loss.

5.24 Impairment

5.24.1 Financial assets

The Company recognizes a loss allowance for expected credit losses on financial assets carried at amortized cost on date of initial recognition. The amount of expected credit losses is updated on each reporting date to reflect the changes in credit risk since initial recognition of the respective financial asset.

Impairment is recognized at an amount equal to lifetime expected credit losses for financial assets for which credit risk has increased significantly since initial recognition. For financial assets for which credit risk is low, impairment is recognized at an amount equal to twelve months' expected credit losses, with the exception of trade receivables, for which the Company recognizes lifetime expected credit losses estimated using internal credit risk grading based on the Company's historical credit loss experience, adjusted for factors that are specific to debtors, general economic conditions, and an assessment for both the current as well as the forecast direction of conditions at the reporting date, including time value of money where appropriate.

All impairment losses are recognized in profit or loss. An impairment loss is reversed if the reversal can be related objectively to an event occurring after the impairment loss was recognized. An impairment loss is reversed only to the extent that the financial asset's carrying amount after the reversal does not exceed the carrying amount that would have been determined, net of amortization, if no impairment loss had been recognized.

The Company writes off a financial asset when there is information indicating that the counter-party is in severe financial condition and there is no realistic prospect of recovery. Any recoveries made post write-off are recognized in profit or loss.

5.24.2 Non-financial assets

The carrying amount of the Company's non-financial assets, other than inventories and deferred tax assets are reviewed at each reporting date to determine whether there is any indication of impairment. If any such indication exists, then the asset's recoverable amount is estimated. The recoverable amount of an asset or cash generating unit is the greater of its value in use and its fair value less costs to sell. In assessing value in use, the estimated future cash flows are discounted to their present values using a pre-tax discount rate that reflects current market assessments of the time value of money and the risks specific to the asset or cash generating unit.

An impairment loss is recognized if the carrying amount of the asset or its cash generating unit exceeds its estimated recoverable amount. Impairment losses are recognized in profit or loss. Impairment losses recognized in respect of cash generating units are allocated to reduce the carrying amounts of the assets in a unit on a pro rata basis. Impairment losses recognized in prior periods are assessed at each reporting date for any indications that the loss has decreased or no longer exists. An impairment loss is reversed if there has been a change in the estimates used in determining the recoverable amount. An impairment loss is reversed only to that extent that the asset's carrying amount after the reversal does not exceed the carrying amount that would have been determined, net of depreciation and amortization, if no impairment loss had been recognized.

5.25 Dividend distribution to ordinary shareholders

Dividend to ordinary shareholders is recognized as a deduction from retained earnings in statement of changes in equity and as a liability, to the extent it is unclaimed/unpaid, in the Company's financial statements in the year in which the dividends are approved by the Company's shareholders.





5.26 Fair value measurements

'Fair value' is the price that would be received to sell an asset or paid to transfer a liability in an orderly transaction between market participants at the measurement date in the principal or, in its absence, the most advantageous market to which the Company has access at that date. The fair value of a liability reflects its non-performance risk.

Anumber of the Company's accounting policies and disclosures require the measurement of fair values.

The best evidence of the fair value of a financial instrument on initial recognition is normally the transaction price - i.e. the fair value of the consideration given or received. If the Company determines that the fair value on initial recognition differs from the transaction price and the fair value is evidenced neither by a quoted price in an active market for an identical asset or liability nor based on a valuation technique for which any unobservable inputs are judged to be insignificant in relation to the measurement, then the financial instrument is initially measured at fair value, adjusted to defer the difference between the fair value on initial recognition and the transaction price. Subsequently, that difference is recognised in profit or loss on an appropriate basis over the life of the instrument but no later than when the valuation is wholly supported by observable market data or the transaction is closed out.

When one is available, the Company measures the fair value of an instrument using the quoted price in an active market for that instrument. A market is regarded as 'active' if transactions for the asset or liability take place with sufficient frequency and volume to provide pricing information on an ongoing basis.

If there is no quoted price in an active market, then the Company uses valuation techniques that maximise the use of relevant observable inputs and minimise the use of unobservable inputs. The chosen valuation technique incorporates all of the factors that market participants would take into account in pricing a transaction.

If an asset or a liability measured at fair value has a bid price and an ask price, then the Company measures assets and long positions at a bid price and liabilities and short positions at an ask price.

Fair values are categorised into different levels in a fair value hierarchy based on the inputs used in the valuation techniques as follows.

- Level 1: quoted prices (unadjusted) in active markets for identical assets or liabilities.
- Level 2: inputs other than quoted prices included in Level 1 that are observable for the asset or liability, either directly (i.e. as prices) or indirectly (i.e. derived from prices).
- Level 3: inputs for the asset or liability that are not based on observable market data (unobservable inputs).

If the inputs used to measure the fair value of an asset or a liability fall into different levels of the fair value hierarchy, then the fair value measurement is categorised in its entirety in the same level of the fair value hierarchy as the lowest level input that is significant to the entire measurement.

The Company recognises transfers between levels of the fair value hierarchy at the end of the reporting period during which the change has occurred.

6 AUTHORIZED SHARE CAPITAL

30-Jun-23	30-Jun-22		30-Jun-23	30-Jun-22
No. of shares	No. of shares		Rupees	Rupees
40,000,000	20,000,000	Ordinary shares of Rs. 10 each	400,000,000	200,000,000
40,000,000	20,000,000		400,000,000	200,000,000

6.1 During the year, the company has increased its authorized share capital for ordinary shares from Rs. 200 million to Rs. 400 million.

7 ISSUED SHARE CAPITAL

30-Jun-23	30-Jun-22		30-Jun-23	30-Jun-22
No. of shares	No. of shares		Rupees	Rupees
		Ordinary shares of Rs. 10 each		
8,760,000	8,760,000	Issued for cash	87,600,000	87,600,000
2,190,000	2,190,000	Issued as fully paid bonus shares	21,900,000	21,900,000
10,950,000	10,950,000		109,500,000	109,500,000

	Note	30-Jun-23	30-Jun-22
		Rupees	Rupees
CAPITAL RESERVE			
Reserve for financial assets measured at FVTOCI		(84,961,726)	(73,111,273)
Reserve on merger	8.1	7,760,000	7,760,000
		(77,201,726)	(65,351,273)

NAGINA

AGINA GROU

8.1 On 30 September 2001, the net assets of Power Unit II of Ellahi Electric Company Limited were merged into the Company. The reserve represents the difference between the book value of shares held by the Company in Ellahi Electric Company Limited as on the date of merger and the value of net assets transferred to the Company.

Habib Bank Limited Term Finance 9.		<i>Rupees</i> 55,253,000 62,719,091 538,321,220	Rupees
These represent long term finances utilized under interest arrangements from banking companies and financial institutions United Bank Limited Term Finance 9. Habib Bank Limited Term Finance 9.	.2	62,719,091	74,665,58
arrangements from banking companies and financial institutions United Bank Limited Term Finance 9. Habib Bank Limited Term Finance 9.	.2	62,719,091	74,665,58
Term Finance9.Habib Bank Limited9.Term Finance9.	.2	62,719,091	74,665,58
Habib Bank Limited Term Finance 9.	.2	62,719,091	74,665,58
Term Finance 9.	.3		
	.3		
Long Term Financing Facility 9.		538,321,220	
			639,537,64
		601,040,311	714,203,22
National Bank of Pakistan			
Term Finance 9.	.4	57,500,000	-
Temporary Economic Refinancing Facility 9.	.5	208,364,722	192,834,11
		265,864,722	192,834,11
Pakistan Kuwait Investment Company (Private) Limited			
Term Finance 9.	.6	584,599,465	-
5 5 5	.7	242,871,000	260,877,00
Temporary Economic Refinancing Facility 9.	.8	32,567,225	34,853,39
		860,037,690	295,730,39
Askari Bank Limited			
Term Finance 9.	.9	598,289,038	-
Allied Bank Limited			
Term Finance 9.	10	-	65,067,25
5 5 7	11	17,145,000	17,145,00
1 5 5 5		373,547,244	352,107,55
Renewable Energy Scheme 9.	13	69,387,000	-

ELLCOT SPINNING MILLS LTD. -

	Note	30-Jun-23	30-Jun-22
		Rupees	Rupees
Bank Alfalah Limited			
Long Term Financing Facility	9.14	928,749,513	1,093,920,725
Temporary Economic Refinancing Facility	9.15	600,473,903	566,566,953
Refinance Scheme	9.16	-	43,016,855
		1,529,223,416	1,703,504,533
		4,369,787,421	3,358,773,885
Current maturity presented under current liabilities	17	(386,581,189)	(366,374,606)
		3,983,206,232	2,992,399,279

IAGI

- 9.1 These finances have been obtained from United Bank Limited to finance capital expenditure and are secured by charge over operating fixed assets of the Company. These finances carry interest at rates ranging from three months KIBOR plus 1.00% to 1.60% (30-Jun-22: three months KIBOR plus 1.00% to 1.25%) per annum, payable quarterly. These finances are repayable in twenty two to thirty two equal quarterly installments with final maturity due in October 2032.
- **9.2** These finances have been obtained from Habib Bank Limited to finance capital expenditure and are secured by charge over operating fixed assets of the Company. These finances carry interest at three months KIBOR plus 0.50% (30-Jun-22: three months KIBOR plus 0.50%) per annum, payable quarterly. These finances are repayable in thirty two equal quarterly installments with final maturity due in September 2028.
- **9.3** These finances have been obtained from Habib Bank Limited to finance capital expenditure and are secured by charge over operating fixed assets of the Company. These finances carry interest at 2.50% (30-Jun-22: 2.50%) per annum, payable quarterly. These finances are repayable in thirty two equal quarterly installments with final maturity due in July 2029.
- 9.4 These finances have been obtained from National Bank of Pakistan to finance capital expenditure and are secured by charge over operating fixed assets of the Company. These finances carry interest at three months KIBOR plus 1.50% (30-Jun-22: three months KIBOR plus 1.50%) per annum, payable quarterly. These finances are repayable in twenty equal quarterly installments with final maturity due in August 2028.

9.5 These finances have been obtained from National Bank of Pakistan to finance capital expenditure and are secured by charge over operating fixed assets of the Company. These finances carry interest at a below-market rate of 2.50% per annum, payable quarterly. These finances are repayable in thirty two equal quarterly installments with final maturity due in December 2031. The amortized cost of these finances has been determined using discount rates ranging from of 12.04% to 12.89% being the prevailing market rates of interest for similar instruments at the date of disbursement. The diferrence between the amortised cost and face value has been recognized as deferred grant (See note 12). The details are as follows:

	Note	30-Jun-23	30-Jun-22
		Rupees	Rupees
Face value of finance		292,168,000	292,168,000
Unamortized deferred grant	12	(83,803,278)	(99,333,890)
		208.364.722	192.834.110

- 9.6 These finances have been obtained from Pakistan Kuwait Investment Company (Private) Limited to finance capital expenditure and are secured by charge over operating fixed assets of the Company. These finances carry interest at three months KIBOR plus 1.50% per annum, payable quarterly. These finances are repayable in thirty two equal quarterly installments with final maturity due in December 2032.
- **9.7** These finances have been obtained from Pakistan Kuwait Investment Company (Private) Limited to finance capital expenditure and are secured by charge over operating fixed assets of the Company. These finances carry interest at 3.50% (30-Jun-22: 3.50%) per annum, payable quarterly. These finances are repayable in thirty two equal quarterly installments with final maturity due in December 2031.
- 9.8 These finances have been obtained from Pakistan Kuwait Investment Company (Private) Limited to finance capital expenditure and are secured by charge over operating fixed assets of the Company. These finances carry interest at a below-market rate of 3.00% per annum, payable quarterly. These finances are repayable in thirty two equal quarterly installments with final maturity due in August 2030. The amortized cost of these finances has been determined using discount rates ranging from of 9.30% being the prevailing market rates of interest for similar instruments at the date of disbursement. The difference between the amortised cost and face value has been recognized as deferred grant (See note 12). The details are as follows:



	Note	30-Jun-23	30-Jun-22
		Rupees	Rupees
Face value of finance		39,512,000	43,598,000
Unamortized deferred grant	12	<i>12</i> (6,944,775)	(8,744,610)
		32,567,225	34,853,390

IAGIN

- **9.9** These finances have been obtained from Askari Bank Limited to finance capital expenditure and are secured by charge over operating fixed assets of the Company. These finances carry interest at three months KIBOR plus 1.50% per annum, payable quarterly. These finances are repayable in thirty two equal quarterly installments with final maturity due in December 2032.
- 9.10 These finances were obtained from Allied Bank Limited to finance capital expenditure and were secured by charge over operating fixed assets of the Company. These finances carried interest at three months KIBOR plus 1.25% (30-Jun-22: three months KIBOR plus 1.25%) per annum, payable quarterly. These finances were fully repaid during the year.
- **9.11** These finances have been obtained from Allied Bank Limited to finance capital expenditure and are secured by charge over operating fixed assets of the Company. These finances carry interest at 3.25% (30-Jun-22: 3.25%) per annum, payable quarterly. These finances are repayable in thirty two equal quarterly installments with final maturity due in November 2031.
- 9.12 These finances have been obtained from Allied Bank Limited to finance capital expenditure and are secured by charge over operating fixed assets of the Company. These finances carry interest at a below-market rate of 2.25% per annum, payable quarterly. These finances are repayable in thirty two equal quarterly installments with final maturity due in October 2031. The amortized cost of these finances has been determined using discount rates ranging from of 8.70% to 14.89% being the prevailing market rates of interest for similar instruments at the date of disbursement. The diferrence between the amortised cost and face value has been recognized as deferred grant (See note 12). The details are as follows:

	Note	30-Jun-23	30-Jun-22
		Rupees	Rupees
Face value of finance		480,637,000	480,637,000
Unamortized deferred grant	12	(107,089,756)	(128,529,443)
		373,547,244	352,107,557

- **9.13** These finances have been obtained from Allied Bank Limited to finance the installation of 1 MW solar power project and are secured by charge over operating fixed assets of the Company. These finances carry interest at 3.25% per annum, payable quarterly. These finances are repayable in thirty two equal quarterly installments with final maturity due in October 2031.
- 9.14 These finances have been obtained from Bank Alfalah Limited to finance capital expenditure and are secured by charge over operating fixed assets of the Company. These finances carry interest at rates ranging from 2.50% to 3.50% (30-Jun-22: 2.50% to 3.50%) per annum, payable quarterly. These finances are repayable in thirty two equal quarterly installments with final maturity due in January 2030.
- **9.15** These finances have been obtained from Bank Alfalah Limited to finance capital expenditure and are secured by charge over operating fixed assets of the Company. These finances carry interest at a below-market rate of 2.75% per annum, payable quarterly. These finances are repayable in thirty two equal quarterly installments with final maturity due in January 2032. The amortized cost of these finances has been determined using discount rates ranging from of 9.14% to 12.02% being the prevailing market rates of interest for similar instruments at the date of disbursement. The diferrence between the amortised cost and face value has been recognized as deferred grant (See note 12). The details are as follows:

	Note	30-Jun-23	30-Jun-22
		Rupees	Rupees
Face value of finance		781,728,000	781,728,000
Unamortized deferred grant	12	(181,254,097)	(215,161,047)
		600,473,903	566,566,953

9.16 These finances were obtained from Bank Alfalah Limited to finance payment of wages and salaries of workers and employees for six months from April 2020 to September 2020 and were secured by charge over current assets of the Company. These finances carried interest at a below-market rate of 1.00% per annum, payable quarterly. These finances were repayable in eight equal quarterly installments with final maturity due in October 2022. The amortized cost of these finances was determined using a discount rate of 8.26% being the prevailing market rates of interest for similar instruments at the date of disbursement. The diferrence between the amortised cost and face value was recognized as deferred grant (See note 12). These finances were fully repaid during the year. The details are as follows:



	Note	30-Jun-23	30-Jun-22
		Rupees	Rupees
Face value of finance		-	43,641,793
Unamortized deferred grant	12	-	(624,938)
		-	43.016.855

NAGINA

AGINA GROUI

9.17 For mortgages and charges on assets as security for liabilities, refer to note to the financial statements.

10 EMPLOYEES RETIREMENT BENEFITS

The Company operates an unfunded gratuity scheme, a defined benefit plan, for all its employees who have completed the minimum qualifying service period. Under the scheme, the Company pays a lump-sum benefit equal to last drawn monthly gross salary for each year of service to scheme members whereas the members of the scheme are not required to make any contributions to the scheme. The scheme is administered by the management of the Company under the supervision and directions of the Board of Directors of the Company. The amount recognized on statement of financial position represents present value of defined benefit obligation.

		Note	30-Jun-23	30-Jun-22
			Rupees	Rupees
10.1	Movement in present value of defined benefit obligation			
	As at beginning of the year		143,398,138	124,015,239
	Charged to profit or loss for the year	10.2	47,122,155	35,662,372
	Benefits paid during the year		(24,312,192)	(17,523,599)
	Remeasurements recognized in other comprehensive income	10.4	5,395,322	1,244,126
	As at end of the year		171,603,423	143,398,138
10.2	Charge to profit or loss			
	Service cost		29,732,584	25,718,361
	Interest cost		17,389,571	9,944,011
			47,122,155	35,662,372
10.3	The charge to profit or loss has been allocated as follows			
	Cost of sales	27.2	18,860,837	22,834,271
	Administrative expenses	29.1	28,261,318	12,828,101
			47,122,155	35,662,372
10.4	Remeasurements recognized in other comprehensive income			
	Actuarial loss arising from:			
	Changes in financial assumptions		1,160,667	72,737
	Experience adjustments		4,234,655	1,171,389
			5,395,322	1,244,126



10.5 Principal actuarial assumptions

Present value of defined benefit obligation has been determined using projected unit credit method. The liability as at the reporting date is based on actuarial valuation carried out by independent actuaries, Nauman Associates. The principal assumptions used in determining present value of defined benefit obligation are:

	30-Jun-23	30-Jun-22
Discount rate	16.25%	13.25%
Expected rate of increase in salary	15.75%	12.75%

10.6 Average duration of the defined benefit obligation

The average duration of the defined benefit obligation is 6 years.

10.7 Expected charge to profit or loss for the next financial year

The expected charge to profit or loss for the year ending 30 June 2024 amounts to Rs. 61.498 million.

10.8 Sensitivity analysis

An analysis of sensitivity for discount rate and expected rate of increase in salary used to determine the present value of defined benefit obligation as at the reporting date showing how the defined benefit obligation would have been affected by changes in relevant actuarial assumption that were reasonably possible at that date is as follows:

	30-Jun-23		30-Jun-22	
	Change	Defined	Change	Defined
	in actuarial	benefit	in actuarial	benefit
	assumption	obligation	assumption	obligation
		Rupees		Rupees
Discount rate	+ 1%	161,578,927	+ 0.5%	135,653,959
	- 1%	182,986,442	- 0.5%	151,949,965
Expected rate of increase in salary	+ 1%	183,285,480	+ 0.5%	151,949,965
	- 1%	161,130,779	- 0.5%	135,588,319

The sensitivity analysis presented above may not be representative of the actual change in the defined benefit obligation as it is unlikely that the change in assumptions would occur in isolation of one another as some of the assumptions may be correlated. Furthermore, in presenting the above sensitivity analysis, the present value of defined benefit obligation as at the reporting date has been calculated using projected unit credit method, which is the same as that applied in calculating the defined benefit obligation to be recognized in these financial statements.

10.9 Risk factors

The defined benefit plan exposes the Company to the following actuarial risks:

Interest risk: The discount rate used in determination of present value of defined benefit obligation has been determined by reference to market yield at the reporting date on government bonds since there is no deep market in long term private sector bonds in Pakistan. An increase in market yield resulting in a higher discount rate will decrease the defined benefit liability.

Longevity risk: The present value of defined benefit obligation is calculated by reference to the best estimate of the expected remaining working lives of employees. An increase in the expected remaining working lives will increase the defined benefit obligation. However, the increase is not expected to be material.

Salary risk: The present value of defined benefit obligation is calculated by reference to future salaries of employees. An increase in salary of employees will increase the defined benefit obligation.

ELLCOT SPINNING MILLS LTD. -

		Note	30-Jun-23	30-Jun-22
		11010	Rupees	Rupees
11	DEFERRED TAXATION			
	Deferred tax liability on taxable temporary differences	11.1	321,739,574	241,897,230
	Deferred tax asset on deductible temporary differences	11.1	(122,626,085)	(42,839,022)
			199.113.489	199.058.208

NAGIN

11.1 Recognized deferred tax assets and liabilities

Deferred tax assets and liabilities are attributable to the following:

		30-Ju	า-23	
	As at	Recognized in	Recognized	As at
	01-Jul-22	profit or loss	in OCI	30-Jun-23
	Rupees	Rupees	Rupees	Rupees
Deferred tax liabilities				
Operating fixed assets	241,897,230	79,842,344	-	321,739,574
Deferred tax assets				
Employees retirement benefits	(22,792,342)	(3,354,927)	(848,773)	(26,996,042)
Investments	(15,035,773)	46,313	634,311	(14,355,149)
Impairment allowance for expected credit losses	(5,010,907)	3,699,514	-	(1,311,393)
Unused losses and credits	-	(79,963,501)	-	(79,963,501)
	(42,839,022)	(79,572,601)	(214,462)	(122,626,085)
	199,058,208	269,743	(214,462)	199,113,489
		30-Ju	า-22	
	As at	Recognized in	Recognized	As at
	01-Jul-21	profit or loss	in OCI	30-Jun-22
	Rupees	Rupees	Rupees	Rupees
Deferred tax liabilities				
Operating fixed assets	206,271,832	35,625,398	-	241,897,230
Deferred tax assets				
Employees retirement benefits	(22,160,990)	(433,605)	(197,747)	(22,792,342)
Investments	(6,129,633)	(2,534,301)	(6,371,839)	(15,035,773)
Impairment allowance for expected credit losses	(1,460,398)	(3,550,509)	-	(5,010,907)
Unused losses and credits	(41,424,608)	41,424,608	-	-
	(71,175,629)	34,906,193	(6,569,586)	(42,839,022)
	135,096,203	70,531,591	(6,569,586)	199,058,208

11.2

Deferred tax arising from timing differences pertaining to income from business is provided for only that portion of timing differences that represent income taxable under normal provisions of the Income Tax Ordinance, 2001 [the 'Ordinance'] as revenue from export sales of the Company is subject to taxation under the final tax regime, while the remaining portion of revenue attracts assessment under normal provisions of the Ordinance. These differences are calculated at that proportion of total timing differences that the local sales, other than the indirect exports taxable under section 154 (3) of the Ordinance, bear to the total sales revenue based on historical and future trends. Deferred tax has been calculated at 31% (30-Jun-22: 33%) of the timing differences so determined based on tax rates notified by the Government of Pakistan for future tax years.

Deferred tax arising from timing differences pertaining to income from investment in listed equity securities taxable as a separate block under the provisions of the Ordinance, has been calculated at 14.5% (30-Jun-22: 16.5%) of the timing differences based on tax rates notified by the Government of Pakistan for future tax years for such income.

Deferred tax arising from timing differences pertaining to income from investment in mutual funds taxable as a separate block under the provisions of the Ordinance, has been calculated, at 12% (30-Jun-22: 14%) for stock funds and at 28% (30-Jun-22: 29%) for other funds, of the timing differences based on tax rates notified by the Government of Pakistan for future tax years for such income.





11.3 Deferred tax on items of income and expenses recognized in other comprehensive income are attributable to:

		30-Jun-23	
	Origination and reversal of temporary differences	Changes in tax rates	Total
	Rupees	Rupees	Rupees
Remeasurements of defined benefit obligation	848,773	-	848,773
Financial assets at fair value through OCI	1,188,356	(1,822,667)	(634,311)
		30-Jun-22	
	Origination and		
	reversal of		
	reversal of temporary	Changes in	
		Changes in tax rates	Total
	temporary	•	Total Rupees
Remeasurements of defined benefit obligation	temporary differences	tax rates	

12 DEFERRED GRANT

13

The State Bank of Pakistan ['SBP'] through IH&SMEFD circular no. 1 of 2020 dated 17 March 2020, introduced a 'Temporary Economic Refinance Facility' ['TERF']. Further SBP through IH&SMEFD circular no. 6 of 2020 dated 10 April 2020, introduced a 'Refinance Scheme for Payment of Wages and Salaries to Workers and Employees of Business Concern' ['the Refinance Scheme']. The purpose of these schemes was to provide relief to dampen the effects of COVID - 19 by providing loans at interest rates that are below normal lending rates.

The Company obtained financing of Rs. 174.567 million under the Refinance Scheme (see note 9.16) and of Rs. 1,598.132 million under TERF (see notes 9.5, 9.8, 9.12 and 9.15). The benefit of below market interest rates, measured as the diferrence between the fair value of loan on the date of disbursement and its face value on that date has been recognised as deferred grant.

The movement during the year is as follows:

	Note	30-Jun-23	30-Jun-22
		Rupees	Rupees
As at beginning of the year		452,393,928	62,609,120
Recognized during the year		-	446,657,822
Amortized during the year		(73,302,022)	(56,873,014)
As at end of the year		379,091,906	452,393,928
Current maturity presented under current liabilities	17	(76,416,422)	(73,302,022)
		302,675,484	379,091,906
		75,478,579	66,439,799
Trade creditors		75,478,579	66,439,799
Accrued liabilities		360,917,755	348,744,134
Advances from customers		4,453,709	6,402,369
Gas infrastructure development cess	13.1	117,902,576	117,902,576
Infrastructure tax	13.2	281,510,869	189,969,514
Cotton cess	13.3	28,937,381	25,721,432
Workers' Profit Participation Fund			23,721,432
	13.4	30,722,815	86,951,123
Workers' Welfare Fund	13.4 13.5	30,722,815 29,839,401	, ,
•			86,951,123

ELLCOT SPINNING MILLS LTD. -



- **13.1** This represents cess levied, through the Gas Infrastructure Development Cess ['GIDC'] Act, 2011 later re-imposed by the Gas Infrastructure Development Cess Act, 2015, the recovery of which has been stayed by the High Court of Sindh. (see note 18.1.2).
- **13.2** This represents tax levied by the Sindh Government on movement of imported goods entering the Sindh Province from outside Pakistan.
- **13.3** This represents cess levied under the Cotton Cess Act, 1923, the recovery of which has been stayed by the High Court of Lahore. (see note 18.1.3).

		Note	30-Jun-23	30-Jun-22
			Rupees	Rupees
3.4	Workers' Profit Participation Fund			
	As at beginning of the year		86,951,123	54,624,344
	Interest on funds utilized by the Company	13.4.1	8,218,668	10,775,213
	Charged to profit or loss for the year	30	30,722,815	86,951,123
	Paid during the year		(95,169,791)	(65,399,557
	As at end of the year		30,722,815	86,951,123
3.4.1	Interest has been charged at 75% (30-Jun-22: 75%) per annum.			
3.5	Workers' Welfare Fund			
	As at beginning of the year		33,041,427	25,294,704
	Charged to profit or loss for the year	30.1	11,674,670	22,902,550
	Adjusted during the year		(14,876,696)	(15,155,827
			29,839,401	33,041,427
	As at end of the year		20,000,101	00,041,427
4	ACCRUED INTEREST/PROFIT			
4	ACCRUED INTEREST/PROFIT		82,018,942	29,313,725
4	ACCRUED INTEREST/PROFIT			29,313,725
4	ACCRUED INTEREST/PROFIT		82,018,942	29,313,725 14,900,238 44,213,963
4	ACCRUED INTEREST/PROFIT		82,018,942 28,471,710	29,313,725 14,900,238
	ACCRUED INTEREST/PROFIT Long term finances Short term borrowings		82,018,942 28,471,710	29,313,725 14,900,238
	ACCRUED INTEREST/PROFIT Long term finances Short term borrowings SHORT TERM BORROWINGS		82,018,942 28,471,710	29,313,725 14,900,238
	ACCRUED INTEREST/PROFIT Long term finances Short term borrowings SHORT TERM BORROWINGS Secured		82,018,942 28,471,710	29,313,725 14,900,238
	ACCRUED INTEREST/PROFIT Long term finances Short term borrowings SHORT TERM BORROWINGS Secured These represent short term finances utilized under	15.1	82,018,942 28,471,710	29,313,725 14,900,238 44,213,963
	ACCRUED INTEREST/PROFIT Long term finances Short term borrowings SHORT TERM BORROWINGS Secured These represent short term finances utilized under interest/profit arrangements from banking companies.	15.1 15.2	82,018,942 28,471,710 110,490,652	29,313,725 14,900,238 44,213,963 335,055,605
	ACCRUED INTEREST/PROFIT Long term finances Short term borrowings SHORT TERM BORROWINGS Secured These represent short term finances utilized under interest/profit arrangements from banking companies. Running finances		82,018,942 28,471,710 110,490,652 102,343,454	29,313,725 14,900,238 44,213,963 335,055,605 154,488,224
	ACCRUED INTEREST/PROFIT Long term finances Short term borrowings SHORT TERM BORROWINGS Secured These represent short term finances utilized under interest/profit arrangements from banking companies. Running finances		82,018,942 28,471,710 110,490,652 102,343,454 295,491,016	29,313,725 14,900,238 44,213,963 335,055,605 154,488,224
	ACCRUED INTEREST/PROFIT Long term finances Short term borrowings SHORT TERM BORROWINGS Secured These represent short term finances utilized under interest/profit arrangements from banking companies. Running finances Running musharakah		82,018,942 28,471,710 110,490,652 102,343,454 295,491,016	29,313,725 14,900,238



- **15.1** These facilities have been obtained from various banking companies for working capital requirements and are secured by charge over all present and future current assets of the Company and lien over export documents. These carry interest at rates ranging from one to three months KIBOR plus 0.2% to 1% per annum (30-Jun-22: one to three months KIBOR plus 0.2% to 1% per annum) payable quarterly.
- **15.2** These facilities have been obtained from various banking companies for working capital requirements and are secured by charge over all present and future current assets of the Company. These carry profit at one to three months KIBOR plus 0.12% to 1% per annum (30-Jun-22: one to three months KIBOR plus 0.12% to 1% per annum) payable quarterly.
- **15.3** These represent cheques issued by the Company in excess of balances at bank which have been presented for payments after the reporting period.
- **15.4** The aggregate available short term funded facilities amounts to Rs. 5,152 million (30-Jun-22: Rs. 4,652 million) out of which Rs. 4,754 million (30-Jun-22: Rs. 4,163 million) remained unavailed as at the reporting date.
- **15.5** For mortgages and charges on assets as security for liabilities, refer to note 44 to the financial statements.

		Note	30-Jun-23	30-Jun-22
16	INCOME TAX PAYABLE		Rupees	Rupees
	Provision for taxation		235,650,105	327,435,914
	Advance income tax/income tax refundable		(228,083,750)	(258,461,710)
			7,566,355	68,974,204
7	CURRENT PORTION OF NON-CURRENT LIABILITIES			
	Long term finances	9	386,581,189	366,374,606
	Deferred grant	12	76,416,422	73,302,022
			462,997,611	439,676,628

18 CONTINGENCIES AND COMMITMENTS

18.1 Contingencies

18.1.1 Various banking companies have issued guarantees on behalf of the Company and discounted receivables of the Company as detailed below:

	30-Jun-23	30-Jun-22
	Rupees	Rupees
Bank guarantees	493,512,294	297,139,844
Bills discounted	386,377,015	40,556,058

- **18.1.2** The Company vide petition 1085/2021 filed before the High Court of Sindh challenged the recovery of GIDC installments. The High Court of Sindh vide its order dated 03 May 2021 has suspended the recovery of GIDC installments. No further date is fixed for hearing. Further, the Company vide petition 1842/2021 dated 27 July 2021 filed before the High Court of Sindh challenged the levy of GIDC on the ground of the Government's failure to comply with the Supreme Court's judgment dated 13 August 2020 in relation to commencement of work on specified projects. No further date is fixed for hearing.
- 18.1.3 The Company vide petition ICA 164350 of 2018 and ICA 223501 of 2018 filed before the High Court of Lahore challenged the recovery of Imported Cotton Cess against the judgment passed in writ petition No. 9390 of 2017 and writ petition No. 10005 of 2017 dated 07 May 2018 respectively. Presently the recovery of cess has been stayed by the High Court of Lahore. No further date is fixed for hearing.

60

18.1.4 Contingencies related to tax matters are referred to in note 33 to the financial statements.

ELLCOT SPINNING MILLS LTD. -

	30-Jun-23	30-Jun-22
	Rupees	Rupees
18.2 Commitments		
18.2.1 Commitments under irrevocable letters of credit	or:	
- purchase of property, plant and equipment	-	1,177,399,814
- purchase of stores and spares	59,187,077	34,382,247
- purchase of raw material	754,317,731	548,974,273
	813,504,808	1,760,756,334

NAGINA

NAGINA GROUP

18.2.2 <u>Commitments for capital expenditure</u>

18.2.3 Commitments under short-term leases:

19

The Company has rented office premises from a related party under short-term lease arrangements. Lease agreement covers a period of one year and is renewable/extendable on mutual consent. Lease rentals are payable quarterly in advance. Commitments for payments in future periods under the lease agreement are as follows:

	Note	30-Jun-23	30-Jun-22
		Rupees	Rupees
- payments not later than one year		669,636	608,760
- payments later than one year		-	-
		669,636	608,760
FIXED ASSETS			
Property, plant and equipment			
Operating fixed assets	19.1	5,348,493,610	4,016,655,871
Capital work in progress	19.2	5,331,285	57,847,805
		5,353,824,895	4,074,503,676
Intangible assets	19.3	-	-
		5,353,824,895	4,074,503,676



19.1 Operating fixed assets

	Net book	As at value as at	nt 30-Jun-23 30-Jun-23	ses Rupees Rupees	- 27,975,668		- 250,762,721 334,888,684	- 43,183,543 25,657,593	- 293,946,264 360,546,277	984) 2,070,966,465 4,837,056,792	- 85,493,100 52,704,726	- 17,574,294 3,818,660	612) 19,920,634 11,779,835	- 7,804,484 5,814,419	- 568,009 63,504	<u>5</u> 87) 27,716,900 48,733,729
	DEPRECIATION		For the year Adjustment	Rupees Rupees			26,772,735	1,354,221	28,126,956	378,293,956 (57,674,984)	5,856,081	424,295	1,301,759 (81,612)	587,215	7,057	10,626,252 (13,423,587)
		As at	01-Jul-22 For t	Rupees			223,989,986	41,829,322	265,819,308 28	1,750,347,493 378	79,637,019 5	17,149,999	18,700,487	7,217,269	560,952	30,514,235 10
30-Jun-23			Rate	%	•		10	5		10	10	10	9	10	9	20
		As at	30-Jun-23	Rupees	27,975,668		585,651,405	68,841,136	654,492,541	6,908,023,257	138,197,826	21,392,954	31,700,469	13,618,903	631,513	76,450,629
			Transfers	Rupees			103,006,166	•	103,006,166	1,649,704,797	•			•	•	•
	COST		Disposals	Rupees	ı		•	•	•	(85,552,849)	•	·	(323,000)	•	•	(15,520,153)
			Additions	Rupees	20,802,100		•	•	ı	•	•		666,346	1,418,220	•	11,679,500
		As at	01-Jul-22	Rupees	7,173,568		482,645,239	68,841,136	551,486,375	5,343,871,309	juipment 138,197,826	21,392,954	31,357,123	12,200,683	631,513	80,291,282
					Freehold land	Buildings on freehold land	Mills	Other factory buildings		Plant and machinery	Electric installations and equipment 138,197,826	Factory equipment	Office equipment	Furniture and fixtures	Arms and ammunition	Vehicles

62

ANNUAL REPORT 2023 -

NAGINA

Transfers represent transfers from capital work in progress on related assets becoming available for use.

19.1.2

19.1.1 Free hold land of the Company is located at District Kasur with a total area of 236 Kanal 14 Marla (30-Jun-22: 228 Kanal 14 Marla).

-	01-Jul-21 Rupees	Additions <i>Rupees</i>	Disposals Rupees	Transfers Rupees	30-Jun-22 Rupees	Rate %	01-Jul-21 Rupees	For the year Rupees	Adjustment <i>Rupees</i>	30-Jun-22 Rupees	30-Jun-22 Rupees
Freehold land 7,	7,173,568		ı	ŗ	7,173,568		I	I	I	ı	7,173,568
Buildings on freehold land Mills 364,	364,585,211	-	-	118,060,028	482,645,239	10	201,260,927	22,729,059		223,989,986	258,655,253
Other factory buildings 68,	68,841,136	'		-	68,841,136	5	40,407,648	1,421,674	'	41,829,322	27,011,814
433,	433,426,347	I	İ	118,060,028	551,486,375		241,668,575	24,150,733	I	265,819,308	285,667,067
Plant and machinery 3,863,	3,863,357,824	ı	(135,428,444)	1,615,941,929	5,343,871,309	10	1,550,794,051	313,339,317	(113,785,875)	1,750,347,493	3,593,523,816
Electric installation and equipment 112,882,433	,882,433	ı	ı	25,315,393	138,197,826	10	74,300,328	5,336,691	ı	79,637,019	58,560,807
Factory equipment 21,	21,242,954	ı	ı	150,000	21,392,954	10	16,679,949	470,050	ı	17,149,999	4,242,955
Office equipment 29,	29,640,623	1,867,100	(150,600)	ı	31,357,123	10	17,401,812	1,335,855	(37,180)	18,700,487	12,656,636
Furniture and fixtures 11,	11,120,140	1,080,543	ı	ı	12,200,683	10	6,735,397	481,872	ı	7,217,269	4,983,414
Arms and ammunition	631,513	ı	ı	ı	631,513	10	553,112	7,840	ı	560,952	70,561
Vehicles 57,	57,017,882	34,891,300	(11,617,900)	ı	80,291,282	20	28,094,550	9,331,884	(6,912, <u>1</u> 99)	30,514,235	49,777,047
4,536,	4,536,493,284	37,838,943	(147,196,944)	1,759,467,350	6,186,602,633		1,936,227,774	354,454,242	(120,735,254)	2,169,946,762	4,016,655,871

63

ELLCOT SPINNING MILLS LTD.

Net book

DEPRECIATION

30-Jun-22

COST

19.1.3 Disposal of operating fixed assets

					30-Jun-23		
		Accumulated	Net	Disposal	Gain/(loss)	Mode of	
Particulars	Cost	depreciation	book value	proceeds	on disposal	disposal	Particulars of buyer
	Rupees	Rupees	Rupees	Rupees	Rupees		
Plant and machinery							
Savio Polar Machine	21,753,448	14,285,542	7,467,906	8,200,000	732,094	Negotiation	A.J. Textile Mills Limited, Peshawar.
Savio Polar Machine Savio Polar Machine	21,753,448 21,753,448	14,285,542 14,353,431	7,467,906 7,400,017	8,200,000 8,200,000	732,094 799,983	Negotiation Negotiation	A.A. Spinning Mills Limited, Faisalabad. Hanif Trading Corporation, Lahore.
Auto Coner Machine	17,691,892	12,415,442	5,276,450	5,800,000	523,550	Negotiation	Hanif Trading Corporation, Lahore.
Draw Fram	2,600,613	2,335,027	265,586	400,000	134,414	Negotiation	Al-Hussain Cotton Waste, Lahore.
	85,552,849	57,674,984	27,877,865	30,800,000	2,922,135		
Office Equipment							
Laptop	188,000	19,818	168,182	127,000	(41,182)	Negotiation	Waqar Hussain, Lahore.
Apple Mac Book Pro	135,000	61,794	73,206	40,000	(33,206)	Negotiation	Waqar Hussain, Lahore.
	323,000	81,612	241,388	167,000	(74,388)		
/ehicles							
BMW	9,719,253	9,538,529	180,724	1,500,000	1,319,276	Negotiation	Zahid Ehsan, Vehari.
Honda Civic	2,653,000	1,709,107	943,893	2,025,000	1,081,107	Negotiation	Moosa Sultan, Lahore.
Honda City Suzuki Cultus	1,668,000 1,410,000	1,258,831 859,737	409,169 550,263	1,005,000 1,000,786	595,831 450,523	Negotiation Negotiation	M. Asim Mumtaz, Lahore. Bilal Haider, Lahore.
Honda CD-70	1,410,000 69,900	859,737 57,383	12,517	36,500	450,523 23,983	Negotiation	Abdul Sattar Abbasi, Lahore.
	15,520,153	13,423,587	2,096,566	5,567,286	3,470,720		
	101,396,002	71,180,183	30,215,819	36,534,286	6,318,467		
					30-Jun-22		
	. .	Accumulated	Net	Disposal	Gain/(loss)	Mode of	
	Cost Rupees	depreciation Rupees	book value <i>Rupees</i>	proceeds Rupees	on disposal <i>Rupees</i>	disposal	Particulars of buyer
Particulars	Napees	napees	Rupees	Napees	Nupeeo		
Plant and machinery							
Ring Spinning Frames	33,129,938	28,405,944	4,723,994	6,393,606	1,669,612	Negotiation	Ideal Trading Company, Faisalabad.
Ring Spinning Frames	22,283,074	18,845,600	3,437,474	4,000,000	562,526	Negotiation	H. A. Haq Spinning Mills (Private) Limited, Faisalaba
Ring Spinning Frames	13,369,845	11,307,360	2,062,485	2,400,000	337,515	Negotiation	Khalis Fibre (Private) Limited, Lahore.
Ring Spinning Frames Simplex Frames	12,423,726 12,356,210	10,683,308 10,347,059	1,740,418 2,009,151	2,400,000 3,000,000	659,582 990,849	Negotiation Negotiation	Khalis Fibre (Private) Limited, Lahore. Abdul Hameed Trading Company, Faisalabad.
Ring Spinning Frames	8,282,485	7,111,845	1,170,640	1,600,000	429,360	Negotiation	Khalis Fibre (Private) Limited, Lahore.
Simplex Frames	8,237,473	6,990,002	1,247,471	3,000,000	1,752,529	Negotiation	Husnain Textile Mills (Private) Limited, Lahore.
Ring Spinning Frames	4,456,615	3,762,926	693,689	800,000	106,311	Negotiation	Khalis Fibre (Private) Limited, Lahore.
Ring Spinning Frames	4,456,615	3,769,120	687,495	800,000	112,505	Negotiation	Kohat Textile Mills Limited, Islamabad.
Ring Spinning Frames	4,456,615	3,775,314	681,301	800,000	118,699	Negotiation	Khalis Fibre (Private) Limited, Lahore.
Simplex Frames	4,118,737	3,460,467	658,270	1,000,000	341,730	Negotiation	Abdul Hameed Trading Company, Faisalabad.
Air Compressor	3,277,252	1,900,901	1,376,351	931,000	(445,351)		EFU General Insurance Limited, Lahore.
Cross Roll Cards Mk-5 Cross Roll Cards Mk-5	2,298,698 1,406,161	1,781,594 1,219,376	517,104 186,785	1,000,000 400,000	482,896 213,215	Negotiation Negotiation	Husnain Textile Mills (Private) Limited, Lahore. Husnain Textile Mills (Private) Limited, Lahore.
Parcopine Beater	790,000	357,915	432,085	400,000	17,915	Negotiation	Anas Iftakhar Toor, Faisalabad.
Parcopine Beater	85,000	67,144	17,856	29,043	11,187	Negotiation	Anas Iftakhar Toor, Faisalabad.
	135,428,444	113,785,875	21,642,569	29,003,649	7,361,080		
Office Equipment							
_aptop	85,600	17,986	67,614	30,000	(37,614)	Negotiation	Farzad Aslam, Lahore.
Laptop	65,000	19,194	45,806	50,000	4,194	Negotiation	Muhammad Ahmad, Lahore.
	150,600	37,180	113,420	80,000	(33,420)		
/ehicles							
	1,940,000	1,387,825	552,175	1,850,000	1,297,825	Negotiation	Noor Zaman, Sargodha.
loyota Hilux		614,627	1,130,373	1,710,000	579,627	Negotiation	Muhammad Talha, Kasur.
loyota Hilux Suzuki Cultus	1,745,000			1 500 000	914,961	Negotiation	Rehan Sabri, Lahore.
Foyota Hilux Suzuki Cultus Honda City	1,667,000	1,061,961	605,039	1,520,000			
Foyota Hilux Suzuki Cultus Honda City Honda City	1,667,000 1,653,000	1,061,961 1,214,410	438,590	1,457,000	1,018,410	Negotiation	Muhammad Irfan Ahmad, Lahore.
ōyota Hilux Suzuki Cultus Ionda City Ionda City Suzuki Swift	1,667,000 1,653,000 1,555,000	1,061,961 1,214,410 796,437	438,590 758,563	1,457,000 1,700,000	1,018,410 941,437	Negotiation	Muhammad Irfan Haider, Lahore.
ōyota Hilux Suzuki Cultus Ionda City Ionda City Suzuki Swift Suzuki Swift	1,667,000 1,653,000 1,555,000 1,555,000	1,061,961 1,214,410 796,437 796,437	438,590 758,563 758,563	1,457,000 1,700,000 1,670,000	1,018,410 941,437 911,437	Negotiation Negotiation	Muhammad Irfan Haider, Lahore. Muhammad Asim Mumtaz, Lahore.
Foyota Hilux Suzuki Cultus Honda City Honda City Suzuki Swift Suzuki Swift Honda CD-70	1,667,000 1,653,000 1,555,000	1,061,961 1,214,410 796,437	438,590 758,563	1,457,000 1,700,000	1,018,410 941,437	Negotiation	Muhammad Irfan Haider, Lahore.
oyota Hilux Suzuki Cultus Honda City Honda City Suzuki Swift Suzuki Swift Suzuki Swift	1,667,000 1,653,000 1,555,000 1,555,000 1,433,000	1,061,961 1,214,410 796,437 796,437 984,630	438,590 758,563 758,563 448,370	1,457,000 1,700,000 1,670,000 1,565,000	1,018,410 941,437 911,437 1,116,630	Negotiation Negotiation Negotiation	Muhammad Irfan Haider, Lahore. Muhammad Asim Mumtaz, Lahore. Rehan Sabri, Lahore.

NAGINA

AGINA GROU





		Note	30-Jun-23	30-Jun-22
			Rupees	Rupees
19.1.4	The depreciation charge for the year has been allo	cated as follows:		
	Cost of sales	27	412,701,288	343,296,791
	Administrative expenses	29	12,522,283	11,157,451
			425,223,571	354,454,242

19.2 Capital work in progress

		30-J	un-23																																	
	As at			As at																																
	01-Jul-22	Additions <i>Rup</i> ees 102,283,429	Transfers	30-Jun-23																																
	Rupees					Rupees Rupees Rupees				Rupees Rupees Rupees	Rupees Rupees Rupees	Rupees Rupe	Rupees Rupees Rupees	Rupees	Rupees	Rupees Rupees	Rupees Rupees	Rupees	Rupees																	
Building	6,054,022					(103,006,166)	(103,006,166)	5,331,285																												
Plant and machinery	51,793,783	1,597,911,014	(1,649,704,797)	-																																
Electric installations and equipment	-	-	-	-																																
Factory equipment	-	-	-	-																																
	57,847,805	1,700,194,443	(1,752,710,963)	5,331,285																																
		30-J	lun-22																																	
	As at			As at																																
	01-Jul-21	Additions	Transfers	30-Jun-22																																
	Rupees	Rupees	Rupees	Rupees																																
Building	82,209,494	41,904,556	(118,060,028)	6,054,022																																
Plant and machinery	153,280,833	1,514,454,879	(1,615,941,929)	51,793,783																																
Electric installations and equipment	-	25,315,393	(25,315,393)	-																																
Factory equipment	-	150,000	(150,000)	-																																
	235,490,327	1,581,824,828	(1,759,467,350)	57,847,805																																



		Cost			Accumu	Accumulated Amortization		Net book
	As at			As at	As at	For the	As at	value as at
	01-Jul-22	Additions	Transfers	30-Jun-23	01-Jul-22	period	30-Jun-23	30-Jun-23
	Rupees	Rupees	Rupees	Rupees	Rupees	Rupees	Rupees	Rupees
Software	6,199,985			6,199,985	6,199,985		6,199,985	
	6,199,985		8	6,199,985	6,199,985		6,199,985	•
				30-Jun-22				
		Cost				Accumulated Amortization		Net book
	As at			As at	As at	For the	As at	value as at
	01-Jul-21	Additions	Transfers	30-Jun-22	01-Jul-21	period	30-Jun-22	30-Jun-22
	Rupees	Rupees	Rupees	Rupees	Rupees	Rupees	Rupees	Rupees
Software	6,199,985	ı	ı	6,199,985	6,199,985	ı	6,199,985	I
	6,199,985	,	 	6,199,985	6,199,985	1	6,199,985	

66

ANNUAL REPORT 2023 -

19.3 Intangible assets

NAGINA NAGINA GROUI

ELLCOT SPINNING MILLS LTD. -

		30-Jun-23	30-Jun-22
20	LONG TERM DEPOSITS	Rupees	Rupees
	Regulatory authorities	25,000	25,000
	Utility companies	7,065,700	7,065,700
		7,090,700	7,090,700

20.1 These have been deposited with various utility companies and regulatory authorities. These are classified as 'financial assets at amortized cost' under IFRS 9 which are required to be carried at amortized cost. However, these, being held for an indefinite period with no fixed maturity date, are carried at cost as their amortized cost is impracticable to determine.

		Note	30-Jun-23	30-Jun-22
			Rupees	Rupees
21	STOCK IN TRADE			
	Raw material		2,604,076,570	2,693,649,123
	Work in process		118,238,905	79,611,941
	Finished goods	21.1	304,978,028	279,395,082
			3,027,293,503	3,052,656,146

21.1 Stock of finished goods includes stock of waste valued at Rs. 24,111,218 (30-Jun-22: Rs. 18,226,715). The entire stock of waste is valued at net realizable value.

		Note	30-Jun-23	30-Jun-22
			Rupees	Rupees
22	TRADE RECEIVABLES			
	Considered good			
	- local - unsecured		785,948,285	793,180,738
	- foreign - <i>secured</i>	22.1	167,670,956	271,236,813
			953,619,241	1,064,417,551
	Impairment allowance for expected credit losses	22.2	(8,336,018)	(31,526,148)
			945,283,223	1,032,891,403
22.1	These are secured through letters of credit.			
22.2	Impairment allowance for expected credit losses			
	As at beginning of the year		31,526,148	8,172,544
	Recognized during the year	41.1.6	321,018	23,353,604
	Reversed during the year	41.1.6	(23,511,148)	-
	As at end of the year		8,336,018	31,526,148





	Note	30-Jun-23	30-Jun-22
		Rupees	Rupees
ADVANCES AND OTHER RECEIVABLES			
Advances to suppliers		640,900,554	297,893,807
Advances to employees			
- against purchases and expenses		108,500	154,000
- against salaries and benefits		1,764,318	128,999
Security deposits		13,855,868	-
Prepayments		2,082,061	2,422,552
Letters of credit		11,170,764	4,845,840
Sales tax refundable		98,137,722	97,859,969
Other receivables		21,705,431	11,505,121
		789,725,218	414,810,288
OTHER FINANCIAL ASSETS			
Financial assets at fair value through other comprehensive income	24.1	153,108,716	634,771,698
Financial assets at fair value through profit or loss	24.2	3,178,054	-
Financial assets at amortized cost	24.3	28,420,723	-
		184,707,493	634,771,698

NAGINA

24.1 Financial assets at fair value through other comprehensive income

These represent investments in listed equity securities and mutual funds which have been designated as 'financial assets at fair value through other comprehensive income'. These investments are not held for trading. Instead, they are held for strategic purposes for an indefinite period. Accordingly, the Company has elected to designate these investments as at fair value through other comprehensive income as the management believes that recognizing short-term fluctuations in these investments' fair value in profit or loss would not be consistent with the Company's strategy of holding these investments and realizing their performance potential in the long run. The detail of costs of acquisition and fair values as at the reporting date for each individual investment are as follows:

	Note	30-Jun-23	30-Jun-22
		Rupees	Rupees
Investments in listed equity securities	24.1.1		
Cost of investment		252,429,123	274,398,738
Changes in fair value		(99,320,407)	(91,084,210)
		153,108,716	183,314,528
Investments in mutual funds	24.1.2		
Cost of investment		-	451,506,335
Changes in fair value		-	(49,165)
		-	451,457,170
		153,108,716	634,771,698

	30-Jun-23	30-Jun-22
	Rupees	Rupees
1 Investments in listed equity securities		
Habib Bank Limited		
357,000 (30-Jun-22: 412,000) ordinary shares of Rs. 10 each Market value: 73.23 (30-Jun-22: Rs. 91.34) per share		
Cost of investment	49,229,159	57,703,04
Changes in fair value	(23,086,049)	(20,070,966
Oil and Gas Development Company Limited	26,143,110	37,632,080
150,000 (30-Jun-22: 150,000)ordinary shares of Rs. 10 each Market value per share: Rs. 78.00 (30-Jun-22: Rs. 78.67)		
Cost of investment	20,360,637	20,360,63
Changes in fair value	(8,660,637)	(8,560,13
United Bank Limited	11,700,000	11,800,500
310,100 (30-Jun-22: 310,100)ordinary shares of Rs. 10 each		
Market value per share: Rs. 117.54 (30-Jun-22: Rs. 113.13)		
Cost of investment	54,437,627	54,437,62
Changes in fair value	(17,988,473)	(19,356,014
Estima Estilizar Company Limited	36,449,154	35,081,61
Fatima Fertilizer Company Limited		
370,000 (30-Jun-22: 370,000) ordinary shares of Rs. 10 each Market value per share: Rs. 29.81 (30-Jun-22: Rs. 37.80)		
Cost of investment	12,244,225	12,244,22
Changes in fair value	(1,214,525)	1,741,77
Bank Al-Habib Limited	11,029,700	13,986,00
483,000 (30-Jun-22: 483,000) ordinary shares of Rs. 10 each Market value per share: Rs. 43.22 (30-Jun-22: Rs. 58.06)		
Cost of investment	24,932,125	24,932,12
Changes in fair value	(4,056,865)	3,110,85
Fauji Cement Company Limited	20,875,260	28,042,98
1,309,500 (30-Jun-22: 1,164,000) ordinary shares of Rs. 10 each		
Market value per share: Rs. 11.76 (30-Jun-22: Rs. 14.17)		
Cost of investment	45,536,667	45,536,66
Changes in fair value	(30,136,947)	(29,042,78
Habib Metropolitan Bank Limited	15,399,720	16,493,88
447,500 (30-Jun-22: 447,500) ordinary shares of Rs. 10 each		
Market value per share: Rs. 30.22 (30-Jun-22: Rs. 39.05)		
Cost of investment	16,222,665	16,222,66
Changes in fair value	(2,699,215)	1,252,210
	13,523,450	17,474,87

NAGINA



NAGINA NAGINA GROUP

	30-Jun-23	30-Jun-2
	Rupees	Rupee
Agriauto Industries Limited		
Nil (30-Jun-22: 19,400) ordinary shares of Rs. 10 each Market value per share: Rs. nil (30-Jun-22: Rs. 134.00)		
Cost of investment Changes in fair value	-	8,633,3 (6,033,7
Loads Limited	-	2,599,6
Nil (30-Jun-22: 110,000) ordinary shares of Rs. 10 each Market value per share: Rs. nil (30-Jun-22: Rs. 9.71)		
Cost of investment Changes in fair value	-	4,862,3 (3,794,2
Bank Alfalah Limited	-	1,068,1
271,300 (30-Jun-22: 271,300) ordinary shares of Rs. 10 each Market value per share: Rs. 30.44 (30-Jun-22: Rs. 32.00)		
Cost of investment Changes in fair value	11,583,977 (3,325,605)	11,583,97 (2,902,37
	8,258,372	8,681,6
MCB Bank Limited		
85,000 (30-Jun-22: 85,000) ordinary shares of Rs. 10 each Market value per share: Rs. 114.47 (30-Jun-22: Rs. 122.98)		
Cost of investment	17,882,041	17,882,0
Changes in fair value	(8,152,091)	(7,428,7
	9,729,950	10,453,3
	153,108,716	183,314,5
Investments in mutual funds		
NBP Money Market Fund		
Nil (30-Jun-22: 45,313,366.91) units Market value per unit: Rs. nil (30-Jun-22: Rs 9.9311)		
Cost of investment		450,011,54
Changes in fair value	-	:
Alfalah GHP Stock Fund	-	450,011,5
Nil (30-Jun-22: 1951) units Market value per unit: nil (30-Jun-22: Rs. 90.5762)		
Cost of investment		225,9
		(49,2
Changes in fair value		176,7

⁄⁄⁄

	30-Jun-23	30-Jun-22
	Rupees	Rupees
Alfalah GHP Money Market Fund		
Nil (30-Jun-22: 1.4812) units Market value per unit: Rs. nil (30-Jun-22: Rs 98.3719)		
Cost of investment Changes in fair value	-	145 1
HBL Money Market Fund	-	146
Nil (30-Jun-22: 12,343) units Market value per unit: Rs. nil (30-Jun-22: Rs. 102.7869)		
Cost of investment Changes in fair value		1,268,699 -
	-	1,268,699
	-	451,457,170

24.1.3 Changes in fair value of investments at fair value through other comprehensive income

	Listed equity securities	Mutual funds	Total
	Rupees	Rupees	Rupees
As at beginning of the year	(91,084,210)	(49,165)	(91,133,375)
Fair value (loss)/gain arising during the year	(24,329,681)	933,010	(23,396,671)
Fair value gain/(loss) transferred to retained earnings on disposal	16,093,484	(883,845)	15,209,639
As at end of the year	(99,320,407)	-	(99,320,407)
Deferred taxation as at the reporting date	14,358,681	-	14,358,681
Reserve for financial assets measured at FVTOCI	(84,961,726)	-	(84,961,726)

24.2 Financial assets mandatorily classified at fair value through profit or loss

These represent investments in mutual funds. These, being held for trading, are required to be measured at fair value through profit or loss mandatorily. Accordingly, these have been classified as 'financial assets at fair value through profit or loss'. Particulars of investments are as follows:

	Note	30-Jun-23	30-Jun-22
		Rupees	Rupees
Investments in mutual funds	24.2.1		
Cost of investment		3,164,973	-
Changes in fair value		13,081	-
		3,178,054	-

Ø,



ANNUAL REPORT 2023 -

NAGINA NAGINA GROUP

		30-Jun-23	30-Jun-2
1 Inves	tments in mutual funds	Rupees	Rupee
NBP I	Money Market Fund		
	40.8849 (30-Jun-22: nil) units et value per unit: Rs. 9.9797 (30-Jun-22: Rs. nil)		
-	of investment ges in fair value	1,242,794 6,074	-
		1,248,868	-
Alfala	h GHP Money Market Fund		
	45 (30-Jun-22: nil) units et value per unit: Rs. 98.8365 (30-Jun-22: Rs nil)		
	of investment ges in fair value	1,733	-
·	-	1,741	-
ABL (Cash Fund	-,	
	782 (30-Jun-22: nil) units et value per unit: Rs. 10.2287 (30-Jun-22: Rs nil)		
Cost	of investment	4,376	-
Chang	ges in fair value	12	-
HBL	Money Market Fund	4,388	-
	3.7652 (30-Jun-22: nil) units et value per unit: 103.2028 (30-Jun-22: Rs. nil)		
Cost	of investment	1,916,070	-
Chang	ges in fair value	6,987	-
		1,923,057	-
		3,178,054	-

24.3 Financial assets classified at amortized cost

These represent investment in term deposits receipts placed with banking company for a period of six months and carry interest at 20.10% per annum.

		30-Jun-23	30-Jun-22
		Rupees	Rupees
25	BANK BALANCES		
	Current accounts - local currency	76,312,253	42,098,060
	Current accounts - foreign currency	69,009,474	9,167,490
		145,321,727	51,265,550

Ø,

26 REVENUE FROM CONTRACTS WITH CUSTOMERS - NET

	Note		30-Ju	า-23	
			Raw cotton,		
		Yarn	polyester etc.	Waste	Total
		Rupees	Rupees	Rupees	Rupees
Local sales		7,420,820,230	1,362,900	526,137,141	7,948,320,271
Export sales	26.1	5,671,036,441	-	265,041,613	5,936,078,054
Gross revenue		13,091,856,671	1,362,900	791,178,754	13,884,398,325
Sales tax		(1,581,618,871)	(207,900)	(78,353,922)	(1,660,180,693)
		11,510,237,800	1,155,000	712,824,832	12,224,217,632
	Note		30-Ju	n-22	
			Raw cotton,		
		Yarn	polyester etc.	Waste	Total
		Rupees	Rupees	Rupees	Rupees
Local sales		7,312,574,676	1,101,859	423,636,702	7,737,313,237
Export sales	26.1	4,717,072,742	-	84,621,683	4,801,694,425
Gross revenue		12,029,647,418	1,101,859	508,258,385	12,539,007,662
Sales tax		(1,596,856,079)	(160,099)	(68,566,285)	(1,665,582,463)
		10,432,791,339	941,760	439,692,100	10,873,425,199

NAGIN

26.1 Yarn export sales include indirect exports amounting to Rs. 4,407,284,375 (30-Jun-22: Rs. 3,817,786,957).

26.2 Yarn export for the year ended 30 June 2023 includes sale of USD5,090,311 generated from new machinery project 67 and project 69 which were financed through Long Term Financing Facilities.



ANNUAL REPORT 2023 -

	Note	30-Jun-23	30-Jun-22
		Rupees	Rupees
COST OF SALES			
Raw material consumed	27.1	8,228,923,734	6,876,279,162
Stores and spares consumed		154,863,016	218,940,089
Packing material consumed		141,107,395	121,969,03
Salaries, wages and benefits	27.2	482,853,277	431,289,63
Insurance		30,545,953	22,812,64
Power and fuel		1,322,820,795	830,078,15
Repair and maintenance		14,776,034	14,780,70
Depreciation	19.1.4	412,701,288	343,296,79
Others		49,896,249	64,881,69
Manufacturing cost		10,838,487,741	8,924,327,90
Work in process			
As at beginning of the year		79,611,941	50,048,11
As at end of the year	21	(118,238,905)	(79,611,94
		(38,626,964)	(29,563,82)
Cost of goods manufactured		10,799,860,777	8,894,764,07
Finished goods			
As at beginning of the year		279,395,082	51,892,77
Purchased during the year		406,803,230	56,302,104
As at end of the year	21	(304,978,028)	(279,395,082
		381,220,284	(171,200,199
Cost of raw material sold	27.1	1,087,408	982,87
		11,182,168,469	8,724,546,75
Raw material consumed			
As at beginning of the year		2,693,649,123	1,353,210,70
Purchased during the year		8,140,438,589	8,217,700,45
Sold during the year		(1,087,408)	(982,874
As at end of the year	21	(2,604,076,570)	(2,693,649,123
		8,228,923,734	6,876,279,16

NAGINA

27.2 These include charge in respect of employees retirement benefits amounting to Rs. 18,860,837 (30-Jun-22: Rs. 22,834,271)



	Note	30-Jun-23	30-Jun-2
		Rupees	Rupee
SELLING AND DISTRIBUTION EXPENSES			
Export			
Ocean freight and forwarding		65,882,174	81,426,0
Commission		18,372,351	20,456,1
Export development surcharge		4,157,510	2,390,2
		88,412,035	104,272,4
Local			
Inland transportation		22,480,972	12,923,9
Commission		13,957,759	9,093,0
Others		1,063,000	780,3
		37,501,731	22,797,4
-		125,913,766	127,069,8
Directors' remuneration	45	33,366,666	31,335,8
Directors' meeting fee	45	1,200,000	895,0
Salaries and benefits	29.1	102,860,671	90,388,1
Rent, rates and taxes		5,042,076	3,298,9
Printing and stationery		2,027,667	
			1,340,0
Printing and stationery		2,027,667	1,340,0 2,254,7
Printing and stationery Communication		2,027,667 2,894,510	1,340,0 2,254,7 5,243,0
Printing and stationery Communication Electricity		2,027,667 2,894,510 6,500,918	1,340,0 2,254,7 5,243,0 1,274,4
Printing and stationery Communication Electricity Repair and maintenance Vehicles running and maintenance Traveling and conveyance		2,027,667 2,894,510 6,500,918 1,419,097	1,340,0 2,254,7 5,243,0 1,274,4 8,045,8
Printing and stationery Communication Electricity Repair and maintenance Vehicles running and maintenance Traveling and conveyance Legal and professional		2,027,667 2,894,510 6,500,918 1,419,097 10,430,165	1,340,0 2,254,7 5,243,0 1,274,4 8,045,8 2,186,2
Printing and stationery Communication Electricity Repair and maintenance Vehicles running and maintenance Traveling and conveyance Legal and professional Auditor's remuneration	29.2	2,027,667 2,894,510 6,500,918 1,419,097 10,430,165 17,546,427 6,656,992 1,334,000	1,340,0 2,254,7 5,243,0 1,274,4 8,045,8 2,186,2 3,640,3 1,334,0
Printing and stationery Communication Electricity Repair and maintenance Vehicles running and maintenance Traveling and conveyance Legal and professional Auditor's remuneration Fee and subscription	29.2	2,027,667 2,894,510 6,500,918 1,419,097 10,430,165 17,546,427 6,656,992 1,334,000 6,617,459	1,340,0 2,254,7 5,243,0 1,274,4 8,045,8 2,186,2 3,640,3 1,334,0 6,931,1
Printing and stationery Communication Electricity Repair and maintenance Vehicles running and maintenance Traveling and conveyance Legal and professional Auditor's remuneration	29.2	2,027,667 2,894,510 6,500,918 1,419,097 10,430,165 17,546,427 6,656,992 1,334,000 6,617,459 558,143	1,340,0 2,254,7 5,243,0 1,274,4 8,045,8 2,186,2 3,640,3 1,334,0 6,931,1 341,0
Printing and stationery Communication Electricity Repair and maintenance Vehicles running and maintenance Traveling and conveyance Legal and professional Auditor's remuneration Fee and subscription Entertainment Insurance		2,027,667 2,894,510 6,500,918 1,419,097 10,430,165 17,546,427 6,656,992 1,334,000 6,617,459 558,143 5,358,618	1,340,0 2,254,7 5,243,0 1,274,4 8,045,8 2,186,2 3,640,3 1,334,0 6,931,1 341,0 5,169,6
Printing and stationery Communication Electricity Repair and maintenance Vehicles running and maintenance Traveling and conveyance Legal and professional Auditor's remuneration Fee and subscription Entertainment Insurance Depreciation	29.2 19.1.4	2,027,667 2,894,510 6,500,918 1,419,097 10,430,165 17,546,427 6,656,992 1,334,000 6,617,459 558,143 5,358,618 12,522,283	1,340,0 2,254,7 5,243,0 1,274,4 8,045,8 2,186,2 3,640,3 1,334,0 6,931,1 341,0 5,169,6 11,157,4
Printing and stationery Communication Electricity Repair and maintenance Vehicles running and maintenance Traveling and conveyance Legal and professional Auditor's remuneration Fee and subscription Entertainment Insurance		2,027,667 2,894,510 6,500,918 1,419,097 10,430,165 17,546,427 6,656,992 1,334,000 6,617,459 558,143 5,358,618	1,340,0 2,254,7 5,243,0 1,274,4 8,045,8 2,186,2 3,640,3 1,334,0 6,931,1 341,0 5,169,6 11,157,4 489,0

NAGINA

29.1

1 These include charge in respect of employees retirement benefits amounting to Rs. 28,261,318 (30-Jun-22: Rs. 12,828,101).

		30-Jun-23	30-Jun-22
		Rupees	Rupees
29.2	Auditor's remuneration		
	Annual statutory audit	945,000	945,000
	Limited scope review	136,500	136,500
	Review report on corporate governance	52,500	52,500
	Out of pocket expenses	200,000	200,000
		1,334,000	1,334,000

⁄₽___

ANNUAL REPORT 2023 -----

	Note	30-Jun-23	30-Jun-22
		Rupees	Rupees
OTHER EXPENSES			
Workers' Profit Participation Fund	13.4	30,722,815	86,951,123
Workers' Welfare Fund	30.1	11,674,670	22,902,550
Donations		1,200,000	-
		43,597,485	109,853,673
1 Workers' Welfare Fund			
Current year		11,674,670	33,041,427
Prior years		-	(10,138,877)
	13.5	11,674,670	22,902,550
OTHER INCOME			
Gain on financial instruments			
Foreign exchange gain		6,354,634	25,235,573
Gain on disposal of short term investments		14,107,645	-
Changes in fair value of financial assets classified as at FVTPL Return on bank deposits		13,081 420,723	- 76,712
Dividend income	31.1	51,400,468	36,183,930
Other income		72,296,551	61,496,215
Gain on disposal of property, plant and equipment	19.1.3	6,318,467	14,129,959
Miscellaneous	10.1.0	13,985	43,069
Scrap sale		3,330,105	2,934,464
		9,662,557	17,107,492
		81,959,108	78,603,707
1 Dividend income			
On investments derecognized during the year		29,120,750	16,495,435
On investments held at the end of the year		22,279,718	19,688,495
		51,400,468	36,183,930
FINANCE COST			
Interest/profit on borrowings:			
long term finances short term borrowings		120,626,892 51,442,313	117,168,744 28,173,714
		172,069,205	145,342,458
Interest on workers' profit participation fund	13.4	8,218,668	145,342,456
Bank charges and commission		8,624,790	6,593,642
		188,912,663	162,711,313

NAGINA



ELLCOT SPINNING MILLS LTD. -

				N.
		Note	30-Jun-23	30-Jun-22
33	PROVISION FOR TAXATION		Rupees	Rupees
	Current taxation			
	for current year	33.1	152,053,986	327,435,914
	for prior years		-	(99,011)
			152,053,986	327,336,903
	Deferred taxation			
	attributable to origination and reversal of temporary differences		13,245,136	45,338,426
	attributable to changes in tax rates		(12,975,393)	25,193,165
		11.1	269,743	70,531,591
			152,323,729	397,868,494

33.1 Provision for current tax has been made in accordance with section 4C, 113, 154 and 150 (30-Jun-22: section 4C, 18, 154 and 150) of the Income Tax Ordinance, 2001 ['the Ordinance']. There is no relationship between aggregate tax expense and accounting profit for year ended 30 June 2023. Accordingly no numerical reconciliation has been presented for year ended 30 June 2023. Reconciliation between average effective tax rate and applicable tax rate for the year ended 30 June 2022 is as follows:

	Unit	30-Jun-22
Profit before taxation	Rupees	1,629,168,783
Provision for taxation	Rupees	397,868,494
Average effective tax rate	%	24.42
Tax effects of:		
Adjustments for prior years	%	0.01
Income chargeable to tax at different rates	%	(3.28)
Admissible deductions, losses and tax credits	%	16.12
Super tax on high earning persons	%	6.06
Deferred taxation	%	(4.33)
Applicable tax rate	%	39.00

.. ..

33.2 The income tax assessments of the Company up to and including tax year 2022 have been completed by the concerned income tax authorities or are deemed to have been so completed under the provisions of section 120 of the Ordinance except as explained in note 33.3, 33.4 and 33.5.

- 33.3 The Company's case was selected for audit by the Additional Commissioner Inland Revenue ['ACIR'] for tax year 2003 in terms of section 177 of the Ordinance in May 2004. On conclusion of audit proceedings, ACIR through order passed under section 122(1) of the Ordinance in September 2008, raised a tax demand of Rs. 8,458,874. The Company filed an appeal before Commissioner Inland Revenue (Appeals) ['CIR (A)'] against this order in November 2008 and the CIR (A), through order dated 13 June 2009, dismissed certain disallowances / additions made by the ACIR and upheld some of them against which the Company filed an appeal before Appellate Tribunal Inland Revenue ['ATIR'] in August 2009. Moreover, ACIR also went into cross appeal against the CIR (A)'s order before the ATIR. The ATIR vide order dated 17 March 2022 has ruled in favour of the Company on both appeals.
- 33.4 In respect of tax year 2006, the ACIR finalized proceedings under section 122(5A) of the Ordinance through order dated 30 June 2012, wherein a demand of Rs. 4.855 million was raised against the Company on the grounds that minimum tax under section 113 of the Ordinance is to be levied in addition to tax under final tax regime. The Company appealed against the order before CIR(A) in September 2012 and applied for rectification on account of correction of charge of 'Workers' Welfare Fund' and 'brought forward losses' under section 221 of the Ordinance. The CIR(A), through order dated 22 February 2013, decided the above mentioned appeal by upholding the levy of minimum tax. The Company has filed an appeal with the ATIR in April 2013 which is yet to be fixed for hearing. The rectification application has, however, not yet been taken up for disposal.
- \33.5 In respect of tax year 2017, audit proceedings under section 177 were initiated against the Company, through order passed by Deputy Commission Inland Revenue (Audit) ['DCIR(A)'] dated 28 July 2018, under section 122(1)/122(5) of the Ordinance. The refund for the aforementioned year was reduced by Rs. 527,393 which majorly pertains to proportion of expenses. The Company appealed against the DCIR(A)'s order before CIR(A) vide application dated 27 May 2020. The CIR(A) vide appellate order dated 30 December 2021 annulled the impugned order with the direction to the Company to provide necessary details/documents. The Company appealed against the order of CIR(A) before ATIR vide application dated 11 March 2022. The proceedings are in progress at this stage.



NAGINA

	Unit	30-Jun-23	30-Jun-2
EARNINGS PER SHAREBASIC AND DILUTED			
Profit attributable to ordinary shareholders	Rupees	419,735,090	1,231,300,2
Weighted average number of ordinary shares outstanding during the year	r No. of shar	es 10,950,000	10,950,0
Earnings per share - basic and diluted	Rupees	38.33	112.4
There is no diluting effect on the basic earnings per share of the Compan	у.		
	Note	30-Jun-23	30-Jun-
CASH GENERATED FROM OPERATIONS		Rupees	Rupe
Profit before taxation Adjustments for non-cash and other items		572,058,819	1,629,168,7
Finance cost Gain on disposal of property, plant and equipment Foreign exchange gain Dividend income Impairment (reversals)/allowance for expected credit losses Gain on disposal of short term investments Changes in fair value of financial assets classified as at FVTPL Return on bank deposits Provision for employees retirement benefits Depreciation Changes in working capital Stores and spares Stock in trade Trade receivables Advances and other receivables Trade and other payables		188,912,663 (6,318,467) (6,354,634) (51,400,468) (23,190,130) (14,107,645) (13,081) (420,723) 47,122,155 425,223,571 559,453,241 1,131,512,060 (36,015,346) 25,362,643 110,750,233 (374,914,930) 55,209,019	162,711,3 (14,129,9 (25,235,5 (36,183,9 23,353,6 - - 35,662,3 354,454,2 500,632,0 2,129,800,8 (40,227,0 (1,597,504,5 (384,014,7 (71,257,0 204,787,9
Cash generated from operations		(219,608,381) 911,903,679	(1,888,215,4 241,585,4
CASH AND CASH EQUIVALENTS			
Bank balances	25	145,321,727	51,265,5
		145,321,727	51,265,5

NAGINA

INA GRO

37 CHANGES FROM FINANCING CASH FLOWS

		30-Jun-23	
	Long term	Short term	Unclaimed
	finances	borrowings	dividend
	Rupees	Rupees	Rupees
As at beginning of the year	3,358,773,885	490,018,154	6,929,263
Long term finances obtained	1,387,089,263	-	-
Repayment of long term finances	(449,377,749)	-	-
Deferred grant recognized	-	-	-
Long term finances accretion	73,302,022	-	-
Net decrease in short term borrowings	-	(87,193,684)	-
Foreign exchange gain	-	-	-
Dividend declared	-	-	109,500,000
Dividend paid	-	-	(108,741,170)
As at end of the year	4,369,787,421	402,824,470	7,688,093
		30-Jun-22	
	Long term	Short term	Unclaimed
	finances	borrowings	dividend
	Rupees	Rupees	Rupees
As at beginning of the year	2,579,520,396	34,985,389	6,731,331
Long term finances obtained	1,533,746,450	-	-
Repayment of long term finances	(364,708,153)	-	-
Deferred grant recognized	(446,657,822)	-	-
Long term finances accretion	56,873,014	-	-
Net increase in short term borrowings	-	445,415,217	-
Foreign exchange loss	-	9,617,548	-
Dividend declared	-	-	27,375,000
Dividend paid	-	-	(27,177,068)
As at end of the year	3,358,773,885	490,018,154	6,929,263

38 TRANSACTIONS AND BALANCES WITH RELATED PARTIES

Related parties from the Company's perspective comprise associated companies and key management personnel. Key management personnel are those persons having authority and responsibility for planning, directing and controlling the activities of the Company, directly or indirectly, and includes the Chief Executive and Directors of the Company. The details of Company's related parties, with whom the Company had transactions during the year or has balances outstanding as at the reporting date are as follows:

Name of related party	Nature of relationship	Basis of relationship	Aggregate %age of shareholding
Prosperity Weaving Mills Limited	Associated company	Common directorship	0.000%
Nagina Cotton Mills Limited	Associated company	Common directorship	0.000%
Haroon Shahzada Ellahi Shaikh	Key management personnel	Chief executive officer	6.393%
Shafqat Ellahi Shaikh	Key management personnel	Director	2.597%
Jamal Nasim	Key management personnel	Director	0.009%
Mohammad Babar Monnoo	Key management personnel	Director	0.005%
Faaria Rehman Salahuddin	Key management personnel	Director	0.005%
Imran Motiwala	Key management personnel	Director	0.005%

Transactions with key management personnel are limited to payment of short term employee benefits and dividend on ordinary shares. The Company in the normal course of business carries out various transactions with associated companies and continues to have a policy whereby all such transactions are carried out on commercial terms and conditions which are equivalent to those prevailing in an orderly transaction between market participants at the date of transaction.

There are no balances outstanding with related parties as at the reporting date. Detail of transactions with related parties is as follows:



NAGIN.



			30-Jun-23	30-Jun-22
38.1	Transactions with related part	lies	Rupees	Rupees
	Nature of relationship	Nature of transactions		
	Associated companies	Purchases	449,983,144	66,144,428
		Sales	4,892,924,076	3,648,594,023
		Rent paid	1,278,396	1,162,170
	Key management personnel	Short term employee benefits	34,566,666	32,230,829

NAGINA

39 CONTRACTS WITH CUSTOMERS

39.1 Contract balances

The information about receivables and contract liabilities from contracts with customers is as follows:

Nature of balance	Presented in financial statements as	Note	30-Jun-23	30-Jun-22
			Rupees	Rupees
Receivables	Trade receivables	22	945,283,223	1,032,891,403
Contract liabilities	Advances from customers	13	4,453,709	6,402,369
			949,736,932	1,039,293,772

39.2 Changes in contract liabilities

Significant changes in contract liabilities are as follows:

	Note	30-Jun-23	30-Jun-22
		Rupees	Rupees
As at beginning of the year		6,402,369	7,964,534
Revenue recognized against contract liability as at beginning of the	e year	(5,111,242)	(6,372,405)
Net increase due to cash received in excess of revenue recognized	Ŀ	3,162,582	4,810,240
As at end of the year	13	4,453,709	6,402,369

39.3 Impairment losses

The Company during the year has recognized Rs. 0.321 million (30-Jun-22: Rs. 23.354 million) as impairment allowance for expected credit losses on receivables (trade receivables) arising from the Company's contracts with customers. Further, impairment allowance amounting to Rs. 23.511 million (30-Jun-22: Rs. nil) was reversed during the year on actual recovery. See note 22.2.

40 FINANCIAL INSTRUMENTS

The carrying amounts of the Company's financial instruments by class and category are as follows:



ELLCOT SPINNING MILLS LTD. -

		Note	30-Jun-23	30-Jun-22
1	Financial assets		Rupees	Rupees
	Financial assets at amortized cost			
	Long term deposits	20	7,090,700	7,090,70
	Trade receivables	22	945,283,223	1,032,891,40
	Advances to employees	23	1,764,318	128,99
	Security deposits	23	13,855,868	-
	Term deposits and accrued profit thereon	24.3	28,420,723	-
	Bank balances	25	145,321,727	51,265,55
			1,141,736,559	1,091,376,65
	Financial assets designated as fair value through OCI			
	Investments in listed equity securities	24.1.1	153,108,716	183,314,52
	Investment in mutual funds	24.1.2	-	451,457,17
			153,108,716	634,771,69
	Financial assets mandatorily classified at fair value through profit or loss			
	Investment in mutual funds	24.2.1	3,178,054	-
			1,298,023,329	1,726,148,35
2	Financial liabilities			
	Financial liabilities at amortized cost			
	Long term finances	9	4,369,787,421	3,358,773,88
	Short term borrowings	15	402,824,470	490,018,15
	Accrued interest/profit	14	110,490,652	44,213,96
	Trade creditors	13	75,478,579	66,439,79
	Accrued liabilities	13	360,917,755	348,744,134
	Unclaimed dividend		7,688,093	6,929,26
			5,327,186,970	4,315,119,198

NAGIN

41 FINANCIAL RISK EXPOSURE AND MANAGEMENT

The Company's activities expose it to a variety of financial risks: credit risk, liquidity risk and market risk (including currency risk, interest rate risk and price risk). These risks affect revenues, expenses and assets and liabilities of the Company.

The Board of Directors has the overall responsibility for establishment and oversight of risk management framework. The Board of Directors has developed a risk policy that sets out fundamentals of risk management framework. The risk policy focuses on unpredictability of financial markets, the Company's exposure to risk of adverse effects thereof and objectives, policies and processes for measuring and managing such risks. The management team of the Company is responsible for administering and monitoring the financial and operational financial risk management throughout the Company in accordance with the risk management framework.

The Company's exposure to financial risks, the way these risks affect the financial position and performance, and forecast transactions of the Company and the manner in which such risks are managed is as follows:

41.1 Credit risk

Credit risk is the risk of financial loss to the Company, if the counterparty to a financial instrument fails to meet its obligations.



41.1.1 Credit risk management practices

In order to minimize credit risk, the Company has adopted a policy of only dealing with creditworthy counterparties and limiting significant exposure to any single counterparty. The Company only transacts with counterparties that have reasonably high external credit ratings. Where an external rating is not available, the Company uses an internal credit risk grading mechanism. Particularly for customers, a dedicated team responsible for the determination of credit limits uses a credit scoring system to assess the potential as well as existing customers' credit valuity and assigns or updates credit limits accordingly. The ageing profile of trade receivables and individually significant balances, along with collection activities are reviewed on a regular basis. High risk customers are identified and restrictions are placed on future trading, including suspending future shipments and administering dispatches on a prepayment basis or confirmed letters of credit.

The Company reviews the recoverable amount of each financial asset on an individual basis at each reporting date to ensure that adequate loss allowance is made in accordance with the assessment of credit risk for each financial asset.

The Company considers a financial asset to have low credit risk when the asset has reasonably high external credit rating or if an external rating is not available, the asset has an internal rating of 'performing'. Performing means that the counterparty has no past due amounts or otherwise there is no significant increase in credit risk if the amounts are past due in the normal course of business based on history with the counterparty.

In assessing whether the credit risk on a financial asset has increased significantly since initial recognition, the Company compares the risk of a default occurring on the financial asset at the reporting date with the risk of a default occurring on the financial asset at the reporting date with the risk of a default occurring on the financial asset at the company considers both quantitative and qualitative information that is reasonable and supportable, including historical experience and forward-looking information that is available without undue cost or effort. Irrespective of the outcome of the above assessment, the Company presumes that the credit risk on a financial asset has increased significantly since initial recognition when contractual payments are more than 30 days past due, unless the Company has reasonable and supportable information that demonstrates otherwise. This is usually the case with various customers of the Company where the Company has long standing business relationship with these customers and any amounts that are past due by more than 30 days in the normal course of business are considered 'performing' based on history with the customers. Therefore despite the foregoing, the Company considers some past due trade receivables to have low credit risk where the customer has a good history of meeting its contractual cash flow obligations and is expected to maintain the same in future.

The Company regularly monitors the effectiveness of the criteria used to identify whether there has been a significant increase in credit risk and revises them as appropriate to ensure that the criteria are capable of identifying significant increase in credit risk.

The Company considers 'default' to have occurred when the financial asset is credit-impaired. A financial asset is considered to be credit-impaired when one or more events that have a detrimental impact on the estimated future cash flows of that financial asset have occurred.

The Company writes off a financial asset when there is information indicating that the counter-party is in severe financial condition and there is no realistic prospect of recovery.

The Company's credit risk grading framework comprises the following categories:

Category	Description	Basis for recognizing ECL
Performing	The counterparty has low credit risk	Trade receivables: Lifetime ECL Other assets: 12-month ECL
Doubtful	Credit risk has increased significantly since initial recognition	Lifetime ECL
In default	There is evidence indicating the assets is credit-impaired	Lifetime ECL
Write-off	There is no realistic prospect of recovery	Amount is written-off





41.1.2 Exposure to credit risk

Credit risk principally arises from debt instruments held by the Companyas at the reporting date. The maximum exposure to credit risk as at the reporting date is as follows:

	Note	30-Jun-23	30-Jun-22
		Rupees	Rupees
Financial assets at amortized cost			
Long term deposits	20	7,090,700	7,090,700
Trade receivables	22	953,619,241	1,064,417,551
Advances to employees	23	1,764,318	128,999
Security deposits	23	13,855,868	-
Term deposits and accrued profit thereon	24.3	28,420,723	-
Bank balances	25	145,321,727	51,265,550
		1,150,072,577	1,122,902,800

41.1.3 Credit quality and impairment

Credit quality of financial assets is assessed by reference to external credit ratings, where available, or to internal credit risk grading. The credit quality of the Company's financial assets exposed to credit risk is as follows:

	Note	External rating	Internal credit risk grading	12-month or life-time ECL	Gross carrying amount	Loss allowance
					Rupees	Rupees
Long term deposits	20	N/A	Performing	12-month ECL	7,090,700	-
Trade receivables	22	N/A N/A	Performing Doubtful	Lifetime ECL Lifetime ECL	945,360,020 8,259,221	76,797 8,259,221
		N/A	Doubliui			, ,
					953,619,241	8,336,018
Advances to employees	23	N/A	Performing	12-month ECL	1,764,318	-
Security deposits	23	A1+	N/A	12-month ECL	13,855,868	-
Term deposits and accrued profit thereon	24	A1+	N/A	12-month ECL	28,420,723	-
Bank balances	25	A1 - A1+	N/A	12-month ECL	145,321,727	-
					1,150,072,577	8,336,018

(a) Long term deposits

Long term deposits comprise security deposits placed with various utility companies and regulatory authorities. These deposits are substantially perpetual in nature. Therefore, no credit risk has been associated with these financial assets and accordingly no loss allowance has been made.

(b) Trade receivables

For trade receivables, the Company has applied the simplified approach in IFRS 9 to measure the loss allowance at lifetime ECL. The Company determines the expected credit losses on trade receivables by using internal credit risk gradings. As at the reporting date, all trade receivables are considered 'performing' as there is no significant increase in credit risk in respect of these receivables since initial recognition except for trade receivables amounting to Rs. 8,259,221 which are considered doubtful. The ageing analysis of trade receivables as at the reporting date is as follows:

	30-Jun-23	30-Jun-22
	Rupees	Rupees
Neither past due nor impaired	560,146,133	444,763,683
Past due by up to 30 days	367,445,649	361,289,252
Past due by 31 days to 180 days	17,756,978	250,144,769
Past due by 181 days or more	8,270,481	8,219,847
	953,619,241	1,064,417,551



(c) Advances to employees

Advances to employees have been given against future salaries and post-employment benefits. Therefore, no credit risk has been associated with these financial assets and accordingly no loss allowance has been made.

(d) Security deposits

These are placed with financial institutions with reasonably high credit ratings and therefore no credit loss is expected. Therefore, no credit risk has been associated with these financial assets and accordingly no loss allowance has been made.

(e) Term deposits and accrued profit thereon

These are placed with financial institutions with reasonably high credit ratings and therefore no credit loss is expected. Therefore, no credit risk has been associated with these financial assets and accordingly no loss allowance has been made.

(f) Bank balances

The bankers of the Company have reasonably high credit ratings as determined by various independent credit rating agencies. Due to long standing business relationships with these counterparties and considering their strong financial standing, management does not expect any credit loss. Therefore, no credit risk has been associated with these financial assets and accordingly no loss allowance has been made.

41.1.4 Concentrations of credit risk

There are no significant concentrations of credit risk, except for trade receivables. The Company's one (30-Jun-22: one) significant customers account for Rs. 140.109 million (30-Jun-22: Rs. Rs. 251.087 million) of trade receivables as at the reporting date, apart from which, exposure to any single customer does not exceed 10% (30-Jun-22: 10%) of trade receivables as at the reporting date. These significant customers have long standing business relationships with the Company and have a good payment record and accordingly non-performance by these customers is not expected.

41.1.5 Collateral held

The Company does not hold any collateral to secure its financial assets with the exception of trade receivables amounting to Rs. 167.671 million (30-Jun-22: Rs. 271.237 million), which are partially secured through letters of credit and advances to employees which are secured against future salaries and post-employment benefits.

41.1.6 Changes in impairment allowance for expected credit losses

The changes in impairment allowance for expected credit losses are as follows:

	Note	30-Jun-23	30-Jun-22
		Rupees	Rupees
As at beginning of the year Impairment loss on trade receivables arising from contracts with customers		31,526,148	8,172,544
- recognized during the year	22.2	321,018	23,353,604
- reversed during the year	22.2	(23,511,148)	-
Net change in impairment allowance		(23,190,130)	23,353,604
As at end of the year		8,336,018	31,526,148

41.2 Liquidity risk

Liquidity risk is the risk that the Company will not be able to meet its financial obligations as they fall due.

41.2.1 Liquidity risk management

The Company's approach to managing liquidity risk is to ensure, as far as possible, that it will always have sufficient liquidity to meet its liabilities when due, under both normal and stressed conditions, without incurring unacceptable losses or risking damage to the Company's reputation. The Company monitors cash flow requirements and produces cash flow projections for the short and long term. Typically, the Company ensures that it has sufficient cash on demand to meet expected operational cash flows, including servicing of financial obligations. This includes maintenance of balance sheet liquidity ratios, debtors and creditors concentration both in terms of overall funding mix and avoidance of undue reliance on large individual customer. The Company also maintains various lines of credit with banking companies.





41.2.2 Exposure to liquidity risk

The following presents the Company's remaining contractual maturity for its non-derivative financial liabilities with agreed repayment periods. The analysis have been drawn up based on the undiscounted cash flows of financial liabilities based on the earliest date on which the Company can be required to pay and includes both interest/profit and principal cash flows. To the extent that interest/profit flows are floating rate, the undiscounted amount is derived from interest/profit rate curves at the reporting date.

	30-Jun-23				
	Carrying amount <i>Rup</i> ees	Contractual cash flows <i>Rup</i> ees	One year or less <i>Rupees</i>	One to three years <i>Rup</i> ees	More than three years <i>Rup</i> ees
Long term finances	4,369,787,421	6,781,003,521	869,075,169	2,015,275,470	3,896,652,882
Short term borrowings	402,824,470	402,824,470	402,824,470	-	-
Accrued interest/profit	110,490,652	110,490,652	110,490,652	-	-
Trade creditors	75,478,579	75,478,579	75,478,579	-	-
Accrued liabilities	360,917,755	360,917,755	360,917,755	-	-
Unclaimed dividend	7,688,093	7,688,093	7,688,093	-	-
	5,327,186,970	7,738,403,070	1,826,474,718	2,015,275,470	3,896,652,882

	30-Jun-22				
	Carrying amount <i>Rupees</i>	Contractual cash flows <i>Rupees</i>	One year or less <i>Rupees</i>	One to three years <i>Rupees</i>	More than three years <i>Rupees</i>
Long term finances	3,358,773,885	4,308,949,578	481,893,369	1,156,877,899	2,670,178,310
Short term borrowings	490,018,154	490,018,154	490,018,154	-	-
Accrued interest/profit	44,213,963	44,213,963	44,213,963	-	-
Trade creditors	66,439,799	66,439,799	66,439,799	-	-
Accrued liabilities	348,744,134	348,744,134	348,744,134	-	-
Unclaimed dividend	6,929,263	6,929,263	6,929,263	-	-
	4,315,119,198	5,265,294,891	1,438,238,682	1,156,877,899	2,670,178,310

41.3 Market risk

41.3.1 Currency risk

Currency risk is the risk that fair values or future cash flows of a financial instrument will fluctuate because of changes in foreign exchange rates. Currency risk arises from transactions and resulting balances that are denominated in a currency other than functional currency.

(a) Currency risk management

The Company manages its exposure to currency risk through continuous monitoring of expected/forecast committed and non-committed foreign currency payments and receipts. Reports on forecast foreign currency transactions, receipts and payments are prepared on monthly basis, exposure to currency risk is measured and appropriate steps are taken to ensure that such exposure is minimized while optimizing return. This includes matching of foreign currency liabilities/payments to assets/receipts and using source inputs in foreign currency.

85

(b) Exposure to currency risk

The Company's exposure to currency risk as at the reporting date is as follows:

NAGINA NAGINA GROUP

	30-Jun-23	30-Jun-22
	Rupees	Rupees
Financial assets		
Trade receivables		
USD	167,670,956	271,236,813
Bank balances		
USD	69,009,474	9,167,490
	236,680,430	280,404,303
Financial liabilities	-	-
Net balance sheet exposure	236,680,430	280,404,303
Foreign currency commitments		
CHF	(11,554,760)	(96,784,966)
EUR	(43,167,971)	(588,654,724)
JPY	(4,464,346)	(10,173,955)
USD	(754,317,731)	(1,045,122,096)
	(813,504,808)	(1,740,735,741)
Net exposure	(576,824,378)	(1,460,331,438)

(c) Exchange rates applied as at the reporting date

The following spot exchange rates were applied as at the reporting date.

	30-Jun-23	30-Jun-22
	Rupees	Rupees
CHF	319.7568	214.3869
JPY	1.9923	1.5046
Euro	312.9308	213.8087
USD	285.9905	204.8467

(d) Sensitivity analysis

A five percent appreciation in Pak Rupee against foreign currencies would have increased profit for the year and equity as at the reporting date by Rs. 11.834 million (30-Jun-22: Rs. 14.02 million). A five percent depreciation in Pak Rupee would have had an equal but opposite effect on profit for the year and equity. The analysis assumes that all other variables, in particular interest rates, remain constant and ignores the impact, if any, on provision for taxation for the year.

41.3.2 Interest/profit rate risk

interest rate risk is the risk that fair values or future cash flows of a financial instrument will fluctuate because of changes in interest rates.

(a) Interest/profit rate risk management

The Company manages interest/profit rate risk by analyzing its interest/profit rate exposure on a dynamic basis. Cash flow interest/profit rate risk is managed by simulating various scenarios taking into consideration refinancing, renewal of existing positions and alternative financing. Based on these scenarios, the Company calculates impact on profit after taxation and equity of defined interest/profit rate shift, mostly 100 basis points.

(b) Interest/profit bearing financial instruments

The effective interest/profit rates for interest/profit bearing financial instruments are mentioned in relevant notes to the financial statements. The Company's interest/profit bearing financial instruments as at the reporting date are as follows:

	30-Jun-23	30-Jun-22
	Rupees	Rupees
Fixed rate instruments		
Financial assets	-	-
Financial liabilities	3,011,426,827	3,200,859,234
Variable rate instruments		
Financial assets	-	-
Financial liabilities	1,756,195,064	647,458,480

(c) Fair value sensitivity analysis for fixed rate instruments

The Company does not account for its fixed rate instruments at fair value

(d) Cash flow sensitivity analysis for variable rate instruments

An increase of 100 basis points in interest/profit rates as at the reporting date would have decreased profit for the year and equity as at the reporting date by Rs. 17.562 million (30-Jun-22: 6.475 million). A decrease of 100 basis points would have had an equal but opposite effect on profit and equity. The analysis assumes that all other variables, in particular foreign exchange rates, remain constant and ignores the impact, if any, on provision for taxation for the year.

41.3.3 Other price risk

Other price risk represents the risk that the fair value or future cash flows of financial instrument will fluctuate because of changes in market prices, other than those arising from interest rate risk or currency risk, whether those changes are caused by factors specific to the individual financial instrument or its issuer, or factors affecting all similar financial instruments. The Company is exposed to price risk in respect of its investments.

(a) Equity price risk management

The Company manages equity price risk by investing a diversified portfolio of securities to reduce the risk of loss from volatility in equity price of an individual security.

(b) Sensitivity analysis

A one percent appreciation in prices of equity securities and mutual fund units as at reporting date would have increased equity as at the reporting date by Rs 1.56 million (30-Jun-22: 6.35 million). A one percent diminution in prices of equity securities and mutual fund units as at the reporting date would have had equal but opposite effect on equity and profit for the year. The analysis assumes that all other variables remain constant and ignores the impact, if any, on provision for taxation for the year.

42 CAPITAL MANAGEMENT

The Company's policy is to maintain a strong capital base so as to maintain investor, creditor and market confidence and to sustain future development of the business. The Board of Directors monitors the return on capital and level of dividends to ordinary shareholders. The Company seeks to keep a balance between the higher return that might be possible with higher level of borrowings and the advantages and security afforded by a sound capital position. The Company monitors capital using the gearing ratio which is debt divided by total capital employed. Debt comprises long term finances including current maturity. Total capital employed includes total equity as shown in the statement of financial position plus debt. The Company's strategy is to maintain an optimal capital structure in order to minimize cost of capital. Gearing ratio of the Company as at the reporting date is as follows:

	Unit	30-Jun-23	30-Jun-22
Total debt Total equity	Rupees Rupees	4,748,879,327 4,020,587,506	3,811,167,813 3,738,929,947
Total capital employed	- Copece	8,769,466,833	7,550,097,760
Gearing	% age	54.15	50.48



There were no changes in the Company's approach to capital management during the year. The Company is not subject to externally imposed capital requirements, except those related to maintenance of debt covenants, commonly imposed by the providers of debt finance.

43 FAIR VALUE MEASUREMENTS

The Company measures some of its assets at fair value. The fair value hierarchy of financial instruments measured at fair value and the information about how the fair values of these financial instruments are determined are as follows:

43.1 Financial instruments measured at fair value

43.1.1 Recurring fair value measurements

Nature of asset	Hierarchy	Valuation techniques/Key inputs	30-Jun-23	30-Jun-22
Investments			Rupees	Rupees
Investments in equity		Queted prices in an estive market	452 409 746	102 244 520
securities at FVTOCI Investments in mutual	Level 1	Quoted prices in an active market	153,108,716	183,314,528
funds at FVTOCI Investments in mutual	Level 1	Quoted prices in an active market	-	451,457,170
funds at FVTPL	Level 1	Quoted prices in an active market	3,178,054	-

43.1.2 Non-recurring fair value measurements

4

There are no non-recurring fair value measurements as at the reporting date.

43.2 Financial instruments not measured at fair value

The management considers the carrying amount of all financial instruments not measured at fair value to approximate their carrying values.

43.3 Assets and liabilities other than financial instruments

None of the assets and liabilities other than financial instruments are measured at fair value.

		30-Jun-23	30-Jun-22
44	RESTRICTION ON TITLE AND ASSETS PLEDGED/MORTGAGED AS SECURITY	Rupees Rupee	
	Mortgages and charges		
	Charge over current assets Charge over fixed assets	9,689,500,000 7,799,118,000	8,690,250,000 6,394,860,000

45 REMUNERATION OF CHIEF EXECUTIVE, DIRECTORS AND EXECUTIVES

The aggregate amount charged to profit or loss in respect of chief executive, directors and executives on account of managerial remuneration, allowances and perquisites, post employment benefits and the number of such directors and executives is as follows:



ELLCOT SPINNING MILLS LTD. -

NAGINA NAGINA GROUP

		30-Jun-23		
	Chief Executive	Directors	Executives	
	Rupees	Rupees	Rupees	
Managerial remuneration	15,600,000	15,600,000	40,260,616	
Allowances and perquisites	2,166,666	-	25,334,224	
Meeting fee	-	1,200,000	-	
Post employment benefits	-	-	14,050,048	
	17,766,666	16,800,000	79,644,888	
Number of persons	1	5	27	

		30-Jun-22		
	Chief Executive <i>Rupees</i>	Directors <i>Rupees</i>	Executives <i>Rupees</i>	
Managerial remuneration	15,375,000 -	13,500,000 2,460,829	33,593,129 21,468,921	
Allowances and perquisites				
Meeting fee	-	895,000	-	
Post employment benefits	-	-	2,852,737	
	15,375,000	16,855,829	57,914,787	
Number of persons	1	5	21	

45.1 Remuneration, allowances and meeting fee include Rs. 1,200,000 (30-Jun-22: Rs. 895,000) paid to non-executive directors of the Company.

45.2 Chief Executive, Directors and Executives are provided with free use of company maintained vehicles.

46 EVENTS AFTER THE REPORTING PERIOD

The Board of Directors in their meeting held on September 25, 2023 has proposed dividend on ordinary shares at Rs. 6 per ordinary share of Rs. 10 each. The proposed dividend is subject to approval of the Company's shareholders in the forthcoming annual general meeting and thus has not been included as a liability in the financial statements.

	30-Jun-23	30-Jun-22
	No of shares	No of shares
SHARES IN THE COMPANY HELD BY RELATED PARTIES		
Ordinary shares in the Company held by related parties are as follows:		
Haroon Omer (Private) Limited	664,572	664,572
Monell (Private) Limited	664,572	664,572
Icaro (Private) Limited	664,572	664,572
ARH (Private) Limited	628,400	628,400
Ellahi International (Private) Limited	41,345	41,345
	2,663,461	2,663,461

48 SEGMENT INFORMATION

- 48.1 The Company is a single operating segment.
- 48.2 All non-current assets of the Company are situated in Pakistan.
- 48.3 All sales of the Company have originated from Pakistan.
- **48.4** Sales include Rs. 4,893.02 million (30-Jun-22: Rs. 3,648.59 million) of revenue derived from sales to one (30-Jun-22: one) customer, Prosperity Weaving Mills Limited (30-Jun-22: Prosperity Weaving Mills Limited). There is no other single significant external customer to whom sales in excess of 10% of the Company's total sales were made during the year.



49 PLANT CAPACITY AND ACTUAL PRODUCTION

	Unit	30-Jun-23	30-Jun-22
Number of spindles installed	No.	79,200	62,400
Plant capacity on the basis of utilization converted into 30s count	Kgs	20,897,989	16,465,082
Actual production converted into 30s count	Kgs	16,478,669	14,640,445

It is difficult to precisely compare production capacity and the resultant production converted into base count in the textile industry since it fluctuates widely depending on various factors such as count of yarn spun, raw materials used, spindle speed and twist etc. It would also vary according to pattern of production adopted in a particular year.

50 NUMBER OF EMPLOYEES

	30-Jun-23	30-Jun-22
Total number of employees	957	881
Average number of employees	933	1,002

51 RECOVERABLE AMOUNTS AND IMPAIRMENT

As at the reporting date, recoverable amounts of all assets/cash generating units are equal to or exceed their carrying amounts, unless stated otherwise in these financial statements.

52 GENERAL

Comparative figures have been rearranged and reclassified, where necessary, for the purpose of comparison. However, there were no significant reclassifications during the year.



Chief Financial Officer

pose

Haroon Shahzada Ellahi Shaikh Chief Executive Officer

Lahore: September 25, 2023

Amin Ellahi Shaikh Director



NAGIN

www.jamapunji.pk



NAGINA

NAGINA GROU



Key features:

- Licensed Entities Verification
- m Scam meter*
- 🛤 Jamapunji games*
- Tax credit calculator*
- Company Verification
- Insurance & Investment Checklist
- ??? FAQs Answered



Jama Punji is an Investor Education Initiative of Securites and Exchange Commission of Pakistan

Be aware, Be alert, Be safe

Learn about investing at www.jamapunji.pk


- Stock trading simulator (based on live feed from KSE)
- Knowledge center
- Risk profiler*
- Financial calculator
- Subscription to Alerts (event notifications, corporate and regulatory actions)
- Jamapunji application for mobile device
- Online Quizzes



@jamapunji_pk

*Mobile apps are also available for download for android and ios devices





The Secretary.

Nagina House,

Gulberg-III, Lahore-54660.

NAGIN FORM OF PROXY **ELLCOT SPINNING MILLS LTD.** 91-B-1, M.M. Alam Road, I/We ______ of ______ being member(s) of ELLCOT SPINNING MILLS LTD., and holder of ______ Ordinary Shares as per Share Register Folio No. ______ (In case of Central Depository System Account Holder A/c No. _____ Participant I.D. No. _____) hereby appoint _____ of _____ who is member of the company as per Register Folio No. -(In case of Central Depository System Account Holder A/c No. _____ Participant I.D. No. _____) or failing him/her ______ of _____ who is member of the Company as per Register Folio No. ______ (In case of Central Depository System Account Holder A/c No. Participant I.D. No.) as my/our proxy to vote for me/us and on my/our behalf at the 35th Annual General Meeting of the Company to be held on October 27, 2023 and at any adjournment thereof. Signed at _____ this the _____ day of _____ 2023 Affix

1.	Signature	 2.	Signature	 Rs. 50/= Revenue Stamp	
	Name		Name		
	Address		Address	Signature shou agree with the Specimen	
	CNIC		CNIC	 signature registered with the Company)	

NOTES:

WITNESSES:

- 1 If a member is unable to attend the meeting, he/she may sign this form and send it to the Secretary so as to reach him not less than 48 hours before the time of holding the meeting.
- 2. Members through CDC appointing proxies must attach attested copy of their Computerized National Identity Card with the proxy form.
- 3. The Shareholders through CDC, who wish to attend the Annual General Meeting are requested to please bring, original Computerized National Identity Card with copy thereof duly attested by their Bankers, Account number and Participant I.D number for identification purpose.
- In case of corporate entity, certified copy of the Board of Directors resolution / power of attorney with 4. specimen signature shall be submitted (unless it has been provided earlier) along with proxy form of the Company.



ELLCOT SPINNING MILLS LTD. -NAGI پراسی فارم (مختارنامه) ایلکوٹ سیننگ ماز لمیٹڈ ىڭىينە ماۋس،B-1،91 يمايم عالم روڈ گلبرگالا،لاہور 54660 میں اہم _____ ساكن — بحيثيت ركن ايلكويه سينتك ملزلم يشرا ورحامل ______ عام صص برطايق شيئر رجيثر فوليونمبر _____ (بصورت ىنٹرل ڈیپازٹری سٹم اکا ذنٹ ، ہولڈرا کا ذنٹ نمبر ______ پارٹیس پنٹ (شرکت) آئی ڈی نمبر _____) بذريعه بذا محتر م/محتر مه _____ ساكن جومپنی کاممبر ہے برطایق شیئر رجٹر فولیونمبر _____ یااسکی غیر موجودگی میں محتر مہ _____ ساکن _____ ساکن _____ جو کمپنی کاممبر ہے بہ طابق شیئر رجسڑ فولیونمبر _____ (بصورت سنثرل ڈیپازٹری سٹم اکاؤنٹ ہولڈرا کاؤنٹ نمبر _____ پارٹیسینٹ (شرکت) آئی ڈی نمبر ______) کو مور ننہ 27 اکتوبر 2023ء کو منعقد ہونے والے کمپنی کے 35 ویں سالانہ اجلاس عام میں حق رائے دہی استعال کرنے، تقریر اور شرکت کرنے پاکسی بھی التواء کی صورت میں اپنا/ ہمارا بطور مختار (براکسی)مقررکرتاہوں/کرتے ہیں۔ 50 روپے کارسیدی ٹکٹ چسیاں کریں گواه: د پیخط کمپنی کے ہاں رجسٹر ڈنمونہ دستخطوں کے ا_ دستخط: ۲_ دستخط: مطابق ہونے جاہئیں نام: نام: يبتر: يبتر: شناختي كارد نمير: شاختي کارڈنمېر: _____ نەڭ: 1۔ اگرایک ممبراجلاس میں شرکت کے قابل نہیں ہے تو وہ اس فارم پر دینخط کر ےاور سیکرٹری کواس طورارسل کردے کہ اجلاس کے انعقاد کے دفت سے کم از کم 48 گھنٹے بل پینچ جانا جائے۔ 2۔ س ڈی سی کے ذریعے صص یافتگان پراکسیز تقرر کرتے ہوئے پراکسی فارم کے ہمراہ اپنے کمپیوٹرائز ڈقومی شاختی کارڈ کی مصدقہ کا لی منسلک کریں۔ 3۔ سی ڈی تی کے ذریعے صص یافتگان جوسالا نداجلاس میں شرکت کرنا جاہتے ہوں سے التماس ہے کہ شناخت کے مقصد کے لئے اصل کمپیوٹرائز ڈقومی شناختی کا رڈ بمعدا یے بینکرز سے اسکی مصدقہ کابی،اکاؤنٹ نمبراور مارٹیسپنٹ آئی ڈی نمبرہمراہ لائیں۔ 4۔ کارپوریٹ اینٹی کی صورت میں، بورڈ آف ڈائر یکٹر کی قرار داد کر مختار نامہ کی مصدقہ کا بی معہٰ موند د شخط (اگر پہلے فراہم نہ کئے گئے ہوں) پراکسی فارم (مختار نامہ) کے ہمراہ کمپنی میں جنح کرانا ہو _6 95

Ellcot Spinning Mills Limited

Nagina House, 91-B-1, M.M. Alam Road, Gulberg-III Lahore-54660 WWW.NAGINA.COM