











BRIEF PROFILE

New company for Real Estate development Nishat Chunian Properties (Private) Limited

Autocoro Open-end production lines in 1 spinning unit

New company in USA for E-Commerce retail of home textile products Sweave Inc.

Diversification into Retail Business The Linen Company (TLC)

Diversification into Cinema Business NC Entertainment Private Limited

46 MW Coal Based Power Plant

Established a subsidiary company in USA

2 Spinning Mills acquired & a new Spinning Mill started

IPP commercial operations

Diversification into Home Textiles

Acquisition of 2 Spinning Mills & 5th Spinning Mill started

2nd Spinning Mill started production

Diversification into Weaving

1st Spinning Mill Setup

CONTENTS

Company Information	04
Notice of Annual General Meeting	05
Chairman's Review Report	12
Director's Report	16
Financial Highlights	28
Statement of Compliance with the Code of Corporate Governance	30
Review Report to the Members on Statement of Compliance	
with Best Practices of Code of Corporate Governance	32
Independent Auditor's Report	33

Nishat (Chunian) Limited – Financial Statements

Statement of Financial Position 38 Statement of Profil or Loss 40 Statement of Comprehensive Income 41 Statement of Cash Flows 42 43 Statement of Changes in Equity Notes to the Financial Statements 44 Pattern of Shareholding 109 Categories of Shareholders 112

Consolidated Financial Statements

Independent Auditor's Report	114
Statement of Financial Position	120
Statement of Profit or Loss	122
Statement of Comprehensive Income	123
Statement of Cash Flows	124
Statement of Changes in Equity	125
Notes to the Consolidated Financial Statements	126
Forms	191

COMPANY INFORMATION

Board of Directors:

Mr. Shahzad Saleem *(Chief Executive)* Mr. Farrukh Ifzal *(Chairman)* Mrs. Ayesha Shahzad Mr. Zain Shahzad Mr. Muhammad Azam Siddiqi *(Independent)* Ms. Mahnoor Adil Mr. Ahmad Hasnain *(Independent)*

Audit Committee:

Mr. Muhammad Azam Siddiqi *(Chairman)* Mr. Farrukh Ifzal *(Member)* Ms. Mahnoor Adil *(Member)*

HR & Remuneration Committee:

Mr. Ahmad Hasnain *(Chairman)* Mr. Farrukh Ifzal *(Member)* Mr. Muhammad Azam Siddiqi *(Member)*

CFO: Mr. Mustaqeem Talish

Company Secretary: Mr. Danish Farooq

Head of Internal Audit:

Ms. Rubia Inam

Mills:

Spinning 1, 4, 5, 7 & 8 49th Kilometre, Multan Road, Bhai Pheru, Tehsil Pattoki, District Kasur.

Dyeing & Printing 4th Kilometre, Manga Road, Raiwind.

Spinning 2, 3, 6, Weaving & 46 MW Coal Fired Power Generation Project 49th Kilometre, Multan Road, Bhai Pheru, Tehsil Pattoki, District Kasur.

Bankers to the Company:

Allied Bank Limited Al Baraka Bank (Pakistan) Limited Askari Bank Limited Bank Alfalah Limited Bank Al Habib Limited Bank Islami Pakistan Limited Dubai Islamic Bank Pakistan Limited Faysal Bank Limited Habib Bank Limited Habib Metropolitan Bank Limited Industrial and Commercial Bank of China (ICBC) JS Bank Limited MCB Bank Limited Meezan Bank Limited National Bank of Pakistan Pak Kuwait Investment Company (Private) Limited Standard Chartered Bank Pakistan Limited SAMBA Bank Limited Soneri Bank Limited The Bank of Puniab United Bank Limited MCB Islamic Bank Limited

Auditors:

Riaz Ahmad & Company Chartered Accountants

Registered & Head Office:

31-Q, Gulberg-II, Lahore, Pakistan. Phone : 042-35761730-39 Fax : 042-35878696-97 Web : www.nishat.net

Share Registrar:

Hameed Majeed Associates (Pvt) Limited 1st Floor, H.M. House 7-Bank Square, Lahore Ph: 042-37235081-2 Fax: 042-37358817

NOTICE OF ANNUAL GENERAL MEETING

Notice is hereby given that the 35th Annual General Meeting of the Shareholders of Nishat (Chunian) Limited (the "Company") will be held on 27th October 2023 at 10:00 A.M. at Registered Office, 31-Q, Gulberg – II, Lahore to transact the following business:

ORDINARY BUSINESS:

- 1. To confirm the minutes of the last Annual General Meeting held on October 27, 2022.
- 2. To receive, consider and adopt Audited Separate and Consolidated Financial Statements of the Company for the year ended June 30, 2023 together with the Director's report, Auditors' report thereon, and Chairman's Review Report.
- 3. To appoint auditors and fix their remuneration. The members are hereby notified that the Audit Committee and the Board of Directors have recommended the name of retiring auditors M/s Riaz Ahmad & Company, Chartered Accountants, for reappointment as auditors of the Company.

SPECIAL BUSINESS:

4. To approve the circulation of the Annual Report (including the Audited Financial Statements, Auditor's Report, Director's Report, and Chairman's Review Report) to the Members of the Company through QR-enable code and weblink, following Section 223(6) of the Companies Act 2017 read with S.R.O. 389(I)2023 dated March 21, 2023, by passing the following special resolution with or without modification:

"RESOLVED THAT the approval be and is hereby given to allow the Company to circulate the annual audited financial statement to its members/shareholders through Quick Response (QR) enabled code and weblink instead of through CD/DVD/USB, subject to the requirements of Notification No. S.R.O. 389(I)/2023 of Securities and Exchange Commission of Pakistan dated March 21, 2023".

5. To ratify and approve transactions conducted with the Related parties for the year ended June 30, 2023, by passing the following special resolution with or without modification:

"**RESOLVED THAT** the transactions conducted with the Related Parties, as disclosed in note 38 to the unconsolidated financial statements for the year ended June 30, 2023, and specified in the Statement of Material Information under Section 134(3), be and are hereby ratified, approved and confirmed."

6. To authorize the Board of Directors of the Company to approve transactions with the related parties for the financial year ending on June 30, 2024 by passing the following special resolution with or without modification:

"RESOLVED THAT the Board of Directors of the Company be and is hereby authorized to approve the transactions to be conducted with the Related Parties on case to case basis for the financial year ending on June 30, 2024."

"RESOLVED FURTHER THAT these transactions by the Board shall be deemed to have been approved by the shareholders and shall be placed before the shareholders in the next Annual General Meeting for their formal ratification/approval."

By order of the Board

Lahore Dated: October 06, 2023 Danish Farooq Company Secretary

NOTES:

1. Closure of Share Transfer Books

For attending AGM:

The Share Transfer Books of the Company will remain closed from 20-10-2023 to 27-10-2023 (both days inclusive). Transfers Physical / CDS received at the share registrar of the Company M/s Hameed Majeed Associates (Pvt) Ltd., H.M. House, 7-Bank Square, Lahore up to close of office timings on 19-10-2023 will be treated in time for the purpose of attending the meeting.

2. Participation in the Annual General Meeting

A member entitled to attend and vote at this meeting may appoint any other member as his/her proxy to attend and vote on his/her behalf. The instrument appointing proxy must be received at the Registered Office of the Company duly stamped and signed not later than 48 hours before the meeting.

CDC Account Holders will further have to follow the under-mentioned guidelines as laid down by the Securities and Exchange Commission of Pakistan.

A. For Attending the Meeting:

- (i) In case of individuals, the account holder or sub-account holder and/or the person whose securities are in group account and their registration details are uploaded as per the Regulations, shall authenticate his/her identity by showing his/her original Computerized National Identity Card (CNIC) or original passport at the time of attending the meeting.
- (ii) In case of corporate entity, the Board of Directors' resolution / power of attorney with specimen signature of the nominee shall be produced (unless it has been provided earlier) at the time of the meeting.

B. For Appointing Proxies:

- (i) In case of individuals, the account holder or sub-account holder and/or the person whose securities are in group account and their registration details are uploaded as per the Regulations, shall submit the proxy form as per the above requirement.
- (ii) The proxy form shall be witnessed by two persons whose names, addresses and CNIC Numbers shall be mentioned on the form.
- (iii) Attested copies of CNIC or Passport of the beneficial owners and the proxy shall be furnished with the proxy form.
- (iv) The proxy shall produce his / her original CNIC or original Passport at the time of the meeting.
- (v) In case of corporate entity, the Board of Directors' resolution / power of attorney with specimen signature shall be submitted (unless it has been provided earlier) along with proxy form to the Company.

3. Circulation of Annual reports through Digital Storage

The shareholders of Nishat Chunian Limited in its 27th AGM of the Company had accorded their consent for the transmission of annual reports including audited annual accounts, notices of AGM and other information contained therein of the Company through a CD/DVD/USB instead of transmitting the same in hard copies. The shareholders who wish to receive hard copies of the aforesaid documents may send to the Company Secretary / Share registrar, the standard request form provided in the annual report and is also available on the Company's website and the Company will provide the aforesaid documents to the shareholders on demand, free of cost, within one week of such demand. The shareholders who also intend to receive the annual report including the notice of meetings via email are requested to provide their written consent on the standard request form provided in the annual report on the standard request form provide their written consent on the standard request form provided in the annual report on the standard request form provide their written consent on the standard request form provided in the annual report on the standard request form provide their written consent on the standard request form provided in the annual report and also available on the Company's website.

4. Video Conference Facility

Pursuant to the provisions of the Companies Act, 2017, the shareholders residing in a city other than Lahore, and collectively holding at least 10% of the total paid-up share capital may demand the Company to provide the facility of video-link for participating in the meeting. The demand for video-link facility shall be received by the Share Registrar at the address given hereinabove at least 7 days prior to the date of the meeting on the Standard Form provided in the annual report and also available on the company's website: www.nishat.net

In compliance with the guidelines issued by the Securities & Exchange Commission of Pakistan vide circulars No. 6 of 2021 issued on March 03, 2021, the company has arranged a video link facility for shareholders to participate in the meeting through their smartphones or computer devices from their homes or any convenient location after completing meeting attendance formalities. Shareholders interested in attending the meeting through the video link are requested to register by submitting their following particulars at the Company Secretary's email shahbazahsan@nishat.net not later than 48 hours before the time for holding the meeting. The link to participate in the meeting will be sent to the shareholders at the email address provided by them. Shareholders are requested to fill in the particulars as per the below table:

Name of Shareholder	CNIC No.	Folio No./CDC Account No.	No. of Shares held	Cell No.	Email Address

The login facility will be opened at 09:55 a.m. on October 27, 2023, enabling the participants to join the proceedings.

5. Change of Address

Members are requested to notify any change in their addresses immediately. Shareholders are requested to provide above mentioned information/documents to (i) respective Central Depository System (CDS) Participants and (ii) in case of physical securities to the Share Registrar of the Company.

6. Conversion of physical shares into CDS

In compliance with the requirements of Section 72 of the Companies Act, every existing listed company shall be required to replace his/her physical shares with book-entry form in a manner as may be specified and from the date notified by the SECP, within a period not exceeding four years from the commencement of the Companies Act, that is, May 30, 2017.

Members having physical share certificates are requested to convert their shares from physical form into book entry form as early as possible. It would facilitate the Members in many ways including safe custody of shares, no loss of shares, avoidance of formalities required for issuance of duplicate shares and readily available for sale and purchase in open market at better rates.

7. The Company has placed the audited Separate and Consolidated Financial Statements for the year ended June 30, 2023 along with the Auditor's and Directors' Reports thereon, Chairman's Review and notice of meeting on its website: www.nishat.net

8. Procedure for voting on Special Business Resolutions

The members are hereby notified that pursuant to Companies (Postal Ballot) Regulations, 2018 ("the Regulations") amended through Notification dated December 05, 2022, issued by the Securities and Exchange

Commission of Pakistan ("SECP"), SECP has directed all the listed companies to provide the right to vote through electronic voting facility and voting by post to the members on all businesses classified as special business.

Accordingly, members of Nishat (Chunian) Limited (the "Company") will be allowed to exercise their right to vote through the electronic voting facility or voting by post for the special business in its forthcoming Annual General Meeting to be held on 27-10-2023, at 10.00 A.M., in accordance with the requirements and subject to the conditions contained in the aforesaid Regulations.

A. Procedure for E-Voting:

I. Details of the e-voting facility will be shared through an e-mail with those members of the Company who have their valid CNIC numbers, cell numbers, and e-mail addresses available in the register of members of the Company by the close of business on 19-10-2023.

II. The web address, login details, and password, will be communicated to members via email. The security codes will be communicated to members through SMS from the web portal of CDC Share Registrar Services Limited (being the e-voting service provider).

III. Identity of the Members intending to cast vote through e-voting shall be authenticated through electronic signature or authentication for login.

IV. E-Voting lines will start from 24-10-2023 and shall close on 26-10-2023 at 5:00 p.m. Members can cast their votes at any time during this period. Once the vote on a resolution is cast by a Member, he/she shall not be allowed to change it subsequently.

B. Procedure for Voting Through Postal Ballot:

The members shall ensure that duly filled and signed ballot paper, along with a copy of the Computerized National Identity Card (CNIC), should reach the Chairman of the meeting through a post on the Company's registered address, Registered Office, 31-Q, Gulberg – II, Lahore or email at chairman@nishat.net, one day before the Annual General Meeting i.e. on October 26, 2023, up to 5 p.m.. The signature on the ballot paper shall match the signature on the CNIC. This postal Poll paper is also available for download from the website of the Company at www.nishat.net or use the same as attached to this Notice and published in

newspapers. Please note that in case of any dispute in voting including the casting of more than one vote, the Chairman shall be the deciding authority.

E-voting Service Provider:

M/s CDC Share Registrar Services Limited

STATEMENT OF MATERIAL FACTS AS REQUIRED UNDER SECTION 134(3) OF THE COMPANIES ACT, 2017 IN RESPECT OF SPECIAL BUSINESSES TO BE TRANSACTED AT THE FORTHCOMING ANNUAL GENERAL MEETING IS APPENDED BELOW:

Agenda Item No. 4 - Approval of circulation of the Annual Audited Accounts of the Company to its members/shareholders through Quick Response (QR) enabled code and web link.

Securities and Exchage Commission of Pakistan (SECP), through its Notification No. S.R.O. 389(1)/2023, dated March 21, 2023, has allowed the Companies to circulate the Annual Audited Financial Statements to its Members/Shareholders through Quick Code (QR) enabled code and weblink instead of through CD/DVD/USB. Considering the optimum use of advantages in technology and fulfilling the Company's corporate social responsibility to the environment and sustainability, members, approval is being sought for the circulation of the Annual Report (including Annual Audited Financial Statements and other reports contained therein) to the members of the company through QR enabled code and weblink following S.R.O 389(I)/2023 dated March 21, 2023.

The notice of the meeting shall be dispatched to members as per requirements of the Companies Act, 2017 (the Act), on their registered address, containing the QR code and the weblink address, to view and download the annual audited financial statements together with the reports and documents required to be annexed thereto under the Act. The Company shall circulate the annual Audited Financial Statements along with the Auditor's report, Director's report, Chairman's review report, etc., through email in case the email address has been provided by the member to the Company and the consent of the member to receive the copies through email is not required. The Company shall send the complete financial statements with relevant documents in hard copy to the shareholders, at their registered addresses, free of cost, within one week if the member requests on the Standard Request Form available on the Company's Website. The Directors, Sponsors, majority shareholders and their relatives are not interested, directly or indirectly, in the above businesses except to the extent of shares that are held by them in the Company.

Agenda Item No. 5 - Ratification and Approval of the Related Party Transactions.

Transactions conducted with the relevant parties have to be approved by the Board of Directors duly recommended by the Audited Committee on a quarterly basis pursuant to clause 15 of Listed Companies (Code of Corporate Governance) Regulation, 2019. However, during the year since majority of the Company's Directors were interested due to their common directorship, and therefore these transactions are being placed for the approval by shareholders in the Annual General Meeting.

All transactions with related parties to be ratified have been disclosed in note 38 to the unconsolidated financial statements for the year ended June 30, 2023. Party-wise details of such related parties' transactions are given below:-

Name of Related Party	Relationship	Description of Transaction	2023 (Rupees)	2022 (Rupees)
Nishat Chunian Power Limited	Associated company and former subsidiary	Common facilities cost charged	19,800,000	19,800,000
	company	Income sharing	558,615	-
Nishat Chunian USA Inc.	Wholly owned subsidiary company	Sale of goods	86,772,291	217,753,739
Sweave Inc.	Wholly owned subsidiary company of Nishat Chunian USA Inc wholly owned subsidiary company	Sale of goods	67,968,471	22,704,421
Nishat Chunian Properties	Wholly owned subsidiary company	Investment made - ordinary shares issued against cash	-	100,000
(Private) Limited		Investment made - ordinary shares issued against freehold land	-	499,205,000
		Payment of expenses on behalf of subsidiary company	518,040	288,345
T L C Middle East Trading L.L.C	Wholly owned subsidiary company	Payment of expenses on behalf of subsidiary company	1,226,174	3,388,145
		Sale of goods	7,062,069	-
Saleem Memorial Trust Hospital -	Associated company	Donation	-	400,000,000
Saleem Memorial Foundation	Formerly: Mian Muhammad Yahya Trust)	Donation	9,662,783	5,796,955
Employees' Provident Fund Trust - related party	Contribution made		129,722,971	109,320,065
Directors		Dividend paid	250,417,492	495,024,460
		Adjustment of long-term loan to ex-executive director	4,312,684	223,310
		Interest income on long-term Ioan	64,991	90,571

The nature of relationship with these related parties has been indicated above. Detail of compensation to key management personnel comprising of chief executive officer, directors and executives is disclosed in Note 37 to the unconsolidated financial statements for the year ended June 30, 2023. The Directors are interested in the resolution only to the extent of their shareholding and having their common directorships in such related parties.

Agenda Item No. 6 of the Notice - Authorization for the Board of Directors to approve the Related Party Transactions during the Year Ending on June 30, 2024.

The Company shall be conducting transactions with its related parties during the year ending on June 30, 2024 in the normal course of business. The majority of Directors are interested due to their common directorship in the associated undertakings. In order to promote transparent business practices, the shareholders are required to authorize the Board of Directors to approve transactions with the related parties from time-to-time and on case to case basis for the year ending on June 30, 2024, which transactions shall be deemed to be approved by the Shareholders. These transactions shall be placed before the shareholders in the next AGM for their formal approval/ratification. The Directors are interested in the resolution only to the extent of their shareholding and/or only their common directorships in such related parties.

CHAIRMAN'S REVIEW REPORT

It gives me immense pleasure to present before you, the key role of the Board of Directors (the "Board") of Nishat (Chunian) Limited alongside the economic and business outline, for the year ended June 30, 2023.

This year has been a challenging one for the company. Even though our revenue has rallied up to an all-time high of PKR 67.6 billion (62 billion in 2022), registering an increase of 9% over last year, we have reported a net loss. Gross and net margins have plummeted, mainly due to an exorbitant rise in raw material and borrowing costs respectively.

Nishat (Chunian) Limited takes pride in its Board which lays out the company's strategic direction and is undoubtedly its core strength. The requirements of the Listed Companies (Code of Corporate Governance) Regulations, 2019, along with the directives issued under the Companies Act, 2017 with respect to the Board, directors, and their committees have been complied with.

The company has a seven-member Board which comprises of directors with diverse backgrounds, having the knowledge and experience relevant to the business of the company. All the Directors, including Independent Directors, fully participated and contributed to the decision-making process of the Board.

Mr. Muhammad Azam Siddiqui and Ms. Ayesha Shahzad were appointed as Directors with effect from 13th October 2022 in place of Mr. Muhammad Zahid Khan and Ms. Nadia Bilal who resigned as Directors on 29th September and 3rd October 2022, respectively. Ms. Mahnoor Adil was appointed as Director with effect from 8th June 2023 in place of Mr. Faisal Farid who resigned as Director on 5th April 2023. Mr. Ahmad Hasnain was appointed as Director with effect from 4th July 2023 in place of Mr. Aftab Ahmad Khan who resigned as Director on 25th May 2023.

The performance of the Board, which is reviewed and assessed against a sophisticated criterion, depicted the utmost competence and diligence on their part. Key features of the Board's achievements are as follows:

- Clearly understanding the vision, mission, and values of the company while ensuring compliance with these at all levels;
- Devising strategic plans and making informed decisions that are aligned with the interests of the company and its stakeholders;
- Continuously reviewing business performance and affairs while taking into consideration, key findings of internal and external auditors as well as independent consultants (as and where applicable);
- Maintaining a diverse mix of executive and non-executive directors including independent directors, while ensuring commensurate engagement in key decision-making;
- Evaluation of material investment decisions;
- Upholding and maintaining an effective control environment and best corporate governance practices.

Furthermore, all major issues throughout the year were presented before the Board and its committees. The Audit Committee and HR & Remuneration Committee assisted the Board in a sublime fashion to strengthen the functions of the Board. Self-evaluation was carried out by the Board to identify potential areas for further improvement, in line with global best practices.

Finally, I would also like to express gratitude to our board of directors, employees, shareholders, customers, bankers, regulatory authorities, and other stakeholders for their continued support and confidence in this enterprise.

Mr. Farrukh Ifzal Chairman

Date: September 28, 2023 Lahore



Growing Ingeniously







DIRECTOR'S REPORT

The Directors of your Company have the pleasure of presenting the financial results of your Company which include both, separate and consolidated audited financial statements for the fiscal year ended June 30, 2023.

OVERVIEW

The financial year 2022-23 was very challenging due to high prices of raw materials, particularly unfavourable prices of cotton. Further, the Company's performance also remained under pressure due to very high borrowing costs which increased from Rs. 2.2 billion in FY 2022 to Rs. 5.4 billion in FY 2023. Revenue of the company increased from Rs. 62 billion in FY 2022 to Rs. 67.6 billion in FY 2023.

The Company reported a loss after tax of 1.5% of revenue as compared to a profit after tax of 12% of

revenue, in the last financial year. The gross profit margin also decreased from 21% in the financial year 2022 to 9.74% in this financial year.

On a consolidated basis, the group achieved a gross turnover of Rs. 71 billion against the last financial year's turnover of Rs. 88 billion. This is mainly due to the derecognition of Nishat Chunian Power Limited from the group, the details of which are given in the annexed consolidated financial statements (Note 37).

YEAR AT A GLANCE

Einen siel Histolie	For the Y	For the Year Ended		
Financial Highlights	2023	2022	(Decrease)	
Sales (Rs.)	67,629,278,772	61,988,039,043	9%	
Gross Profit (Rs.)	6,589,059,744	12,974,171,457	-49%	
Profit from Operations (Rs.)	5,331,902,056	10,551,950,599	-49%	
Profit / (Loss) After Taxation (Rs.)	(998,927,708)	7,468,201,616	-113%	
Gross Profit %	9.74%	20.93%		
Profit / (Loss) After Taxation %	(1.48%)	12.05%		
Earnings / (Loss) Per Share (Rs.)	(4.16)	31.10		

PROFITABILITY

An improvement was shown in the sales performance across all major business segments. Revenue earned during this year clocked in at Rs. 67.63 billion, up by 9% from last year, however the gross profit percentage worsened this year to 9.74% from 20.93% in the previous fiscal year. The company made a net loss, as the finance cost for the year increased by 146% from the last fiscal year, with a net loss percentage of 1.48% as against a net profit percentage of 12.05% in the last fiscal year.

Appropriations

Considering the high cost of borrowing and in the best interests of the company, the Board of Directors of the

Company has recommended not to declare a dividend at this moment.

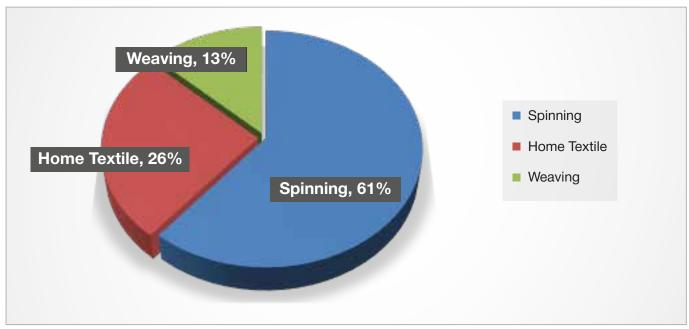
INVESTMENTS

Considerable investments were made during the year in different textile segments, mainly for improvements in

operational efficiency. A summarized overview is given below:

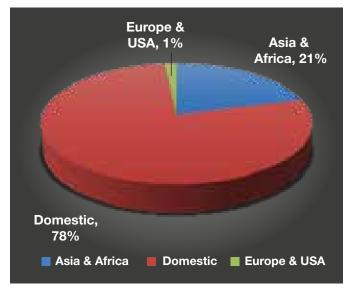
Business Segment	Machinery Added	Investment (PKR in million)
Spinning	19 Ring Frames (1,824 Spindles each)	1,514
	14 Automatic Cone Winding Machines	731
	14 Carding Machines	293
	5 Comber Machines	193
	3 Simplex Roving Frame Machines	143
	11 Draw Frame Machines	126
	1 Cotton Blow Room Machine	112
	1 Bobbin Transportation System	93
	2 Uster Tester Ut6-S800	67
	2 Uster Jossi Vision Shields	51
	1 Lap Former Machines E-36	29
	9 Air Compressors	24
	1 Lap Former Machine E-32	11
Weaving	Picanol Looms	579
	Sectional Warping Machine	37
Home Textiles	High-Speed Double Drum Raising Machine	87
	High-Speed Shearing Machine	31

SEGMENT WISE REPORT



Share of Major Segments in Revenue

SPINNING



The spinning business suffered a notable financial setback, reporting a substantial loss for the period under review, despite witnessing historic sales of PKR 41.5 billion which increased by 12% as compared to 2022.

The local sale was a major contributor as it contributed to 78% of the revenue of spinning division. This is attributed to attractive domestic demand coupled with better selling margins. In contrast to this, yarn exports experienced a declining trend due to trade sanctions between the USA & China, and uncertainty over currency on the back of the Ukraine - Russia war.

The country's annual cotton production experienced a

major downturn. In the current year, cotton arrivals sank to 4.9 million bales (7.4 million bales in 2022). This was mainly due to a countrywide outbreak of floods during last year's monsoon that hampered cotton crop production and agricultural land.

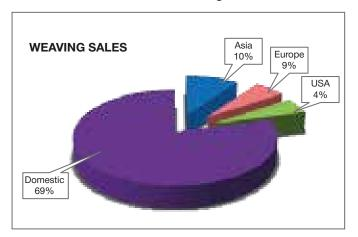
This production scarcity, exorbitant inflation, currency depreciation, and rising NY futures have kept the average cotton prices high as compared to last season. Yarn prices remained in tandem with cotton prices. The sale price variance has been favorable as compared to last year. However, this positive trend was not sufficient to cover the immense increase in production costs resulting in divisional loss.

The company has successfully installed new Toyota RX300 ring frames in one of the major production sites. This latest machinery setup has improved the production capacity.

The country is undergoing a higher stake of financial predicament due to economic and political turmoil. Resurgent raw materials, borrowing costs, and energy prices are casting hostile overtures. These financial laggards have negatively instilled the company's profitability, particularly in the spinning division. However, the management is striving hard to cope with these multitudinous crises. The company believes that better sourcing strategies paired with efficient working capital management and improving operational efficiency can positively contribute to the division's performance in future.

WEAVING

Weaving division's upward revenue spree continued throughout the year amid high demand for greige fabric. Total sales clocked to a record high number of Rs. 8.6



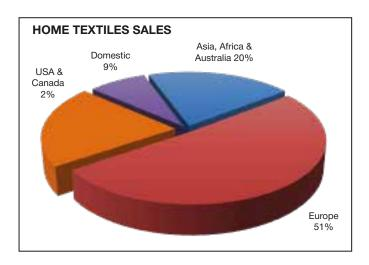
billion this year, which is 15% higher than last year. A notable portion of the sale was in international markets as Export sales surged by 69% in contrast to the FY 2022.

The global macroeconomics and the country's political scenarios are not supportive of the textile business. However, the management believes that better sourcing strategies paired with focused margin and operational optimization will provide the impetus for growth and profitability in this sector.

The company is upgrading its machinery to improve production and utility consumption. We have recently replaced old looms with state-of-the-art wider-width Picanol looms and a new sectional warping machine. This integration will assist in improving the yields and the operational efficiency of the overall segment. into the technical textiles segment and focusing on new constructions using innovative fibres for different performance fabrics. Major revamping in product segments is expected to add further depth to the existing weaving business.

Management also plans to widen its market by tapping

HOME TEXTILES



During the year under review, Home Textile's turnover clocked in at Rs. 17.5 billion. In the current global macro-economic situation, Pakistan's textile industry is facing adverse effects in terms of rising inflation, fuel prices and depreciation of PKR against USD resulting in higher cost of imported raw materials. In addition to this, unprecedented increase in finance cost, removal of subsidies on energy and imposition of super tax has substantially raised the cost of doing business in the country. To be competitive in the current global market scenario, we are taking initiatives to reduce our utility cost. We have installed a solar power plant having a capacity of 1.6 MW to generate electricity for our stitching and dyeing unit. We are also working on switching to biomass fuels from conventional fossil fuel for steam production. These initiatives will significantly reduce our electricity generation and steam production cost. Despite all the challenges, our proactive measures to reduce production cost will ensure consistent growth in sales in the year 2023-24.

The Linen Company (TLC) (retail brand) registered a revenue growth of 12% from last year, owing to the increased popularity of our retail products. Looking at the overwhelming response from customers, the company plans to further expand the number of retail outlets in different parts of the country to make the product more reachable and to increase the customer base.

Owing to the potential of E-commerce, the management has expanded its operations to the global market through a wholly owned subsidiary, T L C Middle East LLC, which has achieved a consistent monthly growth of over 10% in revenue, operating mainly through the e-commerce platform Amazon.

POWER

We have a 46 MW Coal-fired power plant, mainly for our spinning and weaving units. No electricity was sold to outside parties during this fiscal year. When it is not feasible to operate our Coal-fired plant due to high coal prices, we can switch to other sources of power. As a backup to our 46MW Coal-fired power plant, we have stand-by engines/generators with a capacity of more than 30MW, as well as electricity supply from LESCO.

FUTURE OUTLOOK

The business prospects are highly dependent on macroeconomic factors and political stability. Presently, foreign markets, trade sanctions, and prevailing factors of global recession have superseded the market's positive sentiment. Costs of doing business still inculcate a challenge in the country. Currency instability, financial charges, and skyrocketed utility tariffs remain a threat to the company's performance. Thus, the future outlook remains uncertain.

The management is hopeful for the revival of the spinning business with better global demand for Pakistani yarn. Furthermore, in the current season, there is a sizeable increase in cotton crop, with better yield and prices as compared to imported cotton, which seems to be beneficial for the business. Although, high interest rates and exchange rate volatility still remain a challenge in devising a sound marketing strategy for the division. To enhance our presence in the US market and provide a more immersive experience for our customers, we've inaugurated a showroom for our home textile products in New York. This showroom serves as a dynamic space where customers can personally explore our product samples. Looking ahead, we are also actively strategizing to expand our operations to include trading from this strategic location.

SUBSIDIARY COMPANIES

The Company has also annexed its consolidated financial statements along with separate financial statements in accordance with the requirements of the International Financial Reporting Standards and the Companies Act, 2017. The group comprises of:

- Nishat (Chunian) Limited ("the Holding Company")
- Nishat Chunian USA Inc.
- Sweave Inc.
- Nishat Chunian Properties (Private) Limited
- T L C Middle East Trading L.L.C

Financial Highlights	2023 2022 (Rupees in million)	
Turnover	70,949	88,026
Gross Profit	7,135	16,773
Profit before taxation	159	10,733
Taxation	912	882
Profit / (Loss) after taxation	(753)	9,851
	(Rup	ees)
Earnings / (Loss) per share		
(basic & diluted)	(3.63)	35.92

Following is a brief description of all the subsidiary companies:

Nishat Chunian USA Inc. is a foreign subsidiary incorporated under the Business Corporation Laws of the State of New York. It is a wholly owned subsidiary incorporated with the principal objective of liaising with Nishat (Chunian) Limited's marketing department providing access, information, and other services relating to USA Market and to import home textile products and distributing them to local retailers in the USA.

Sweave Inc. is a foreign subsidiary incorporated under the Business Corporation Laws of the State of New York. The registered office of Sweave Inc. is situated at 2728 Railroad Grade Road, Fleetwood, NC 28262, USA. The principal business of Sweave Inc. is the e-commerce retail of home textile products to its domestic customers. Sweave Inc. is a wholly owned subsidiary of Nishat Chunian USA Inc.

Nishat Chunian Properties (Private) Limited is a private limited company that was incorporated in Pakistan under the Companies Act, 2017 on 31 January 2022. The principal line of business of Nishat Chunian Properties (Private) Limited is marketing and development of all types of real estate including developed or undeveloped land, housing or commercial projects including commercial markets or multistoried building (for commercial or residential purposes), shopping centers, restaurants, hotels, recreational facilities, etc.

T L C Middle East Trading L.L.C is a limited liability company - Single Owner (LLC - SO), incorporated on 14 October 2021, formed in pursuance to Federal Law No. (2) of 2015 concerning commercial companies and registered with the Department of Economic Development, Government of Dubai. The principal business of T L C Middle East Trading L.L.C is textile trading, blankets, towels, and linen trading. The commercial address of T L C Middle East Trading L.L.C is Office No. M13, Fatima Building, Al Sug Al Kabeer, Dubai, United Arab Emirates. Nishat (Chunian) Limited shall own 100% shares of T L C Middle East Trading L.L.C. However, Nishat (Chunian) Limited has not yet remitted funds into the bank account of T L C Middle East Trading L.L.C against the shares subscribed and expects to make the investment shortly.

Nishat Chunian USA Inc. and Sweave Inc. are incorporated under the Business Corporation Law of the State of New York. The governing law does not require audit of financial statements of the Subsidiary Company. Further, as stated above, Nishat (Chunian) Limited has not yet remitted funds into the bank account of T L C Middle East Trading L.L.C against the shares subscribed. Hence, we have used un-audited financial statements of the Subsidiary Companies to prepare Consolidated Financial Statements. There is no material impact of the matter stated in auditors' report on the consolidated financial statements on the profit / loss, equity, earnings / loss per share and cash flows as per the consolidated financial statements.

CORPORATE SOCIAL RESPONSIBILITY

Management strongly believes in social welfare and community service, and endeavors to make it an integral part of our company's culture. We add substantially to the national exchequer through the payment of various taxes, duties and levies, and our export earnings contribute considerably to stabilizing the country's foreign exchange position as the Company is counted among the top exporters of the country.

We are an equal opportunity employer and are unbiased to gender, class, ethnicity and religion as we believe in the culture of meritocracy. We provide our employees with a work environment that is healthy, safe and conducive to continuous learning.

The Company has always invested in its workforce by arranging Training and Development programs. The company is fully compliant with labor laws and regulations. During the year, NCL coordinated with Punjab Social Security department (PESSI). A seminar was conducted on guiding the employees on how to avail the benefits of social security.

The company has also developed a training center for women at our Dyeing and Stitching unit, where vocational training is provided to women free of cost.

The Company has also invested in eco-friendly technologies by installing advanced water treatment plants at the home textile division. Furthermore, the water used at spinning and weaving mills is provided to the local farmers free of cost. The coal power plant is equipped with a state-of-the-art online emission monitoring system to ensure that the emissions comply with international and local standards. The coal power plant has also been equipped with an air quality monitoring system, which monitors pollution levels in the atmosphere.

As part of its philanthropic endeavors, the company donates to a school, operating under the Saleem Memorial Foundation (formerly Mian Muhammad Yahya Trust) which provides quality education to the underprivileged at a nominal fee.

The company along with other philanthropists has set up the state-of-the-art, not-for-profit, Saleem Memorial Hospital. This 350-bed hospital spans over a covered area of 477,000 sqft. and has modern facilities, operation theaters, clinics and the first, Level III trauma center in Lahore. It is run by a team of qualified doctors and expert staff. The hospital is based on a self-sustainable model which comprises of two revenue streams, regular fee and cross subsidy (surplus revenue, zakat and donations). As part of its philanthropic endeavors, Nishat (Chunian) Limited and Nishat Chunian Power Limited - former subsidiary company and now associated company have generously donated to Saleem Memorial Hospital and are the largest donor of this hospital. A total of Rupees 72.5 million were donated to Saleem Memorial Trust Hospital by Nishat Chunian Power Limited in this financial year.

RISK MANAGEMENT

We understand that exposure to risk is inevitable to any business that seeks to grow and compete in the industry. The company is exposed to a variety of financial risks: market risk (including currency risk, interest rate risk), credit risk and liquidity risk. This necessitates the establishment of a rigorous system of risk management, which entails developing internal controls to identify, assess, monitor and manage risks

related to the company's activities. We aim to continually improve our understanding of the risk/reward ratio in various situations and reduce the risks to acceptable levels.

We do this by promoting a culture of anticipating risk and its mitigation, across the organization. The company has implemented various standard operating procedures to manage risks. These are periodically reviewed by management to avoid obsolescence and are updated with evolving circumstances. The board oversees the compliance of said procedures. We believe in embedding risk management into the ethos of the business, with an awareness instilled in employees at all levels. The presence of risk management policies is balanced by our encouragement and facilitation of enterprise and innovation.

INTERNAL FINANCIAL CONTROLS

At NCL, we have a system of internal financial controls that is both; rigorous and dynamic. The risk management and internal control processes are designed to safeguard the company's assets, detect and prevent fraud, and to ensure compliance with all legal/statutory requirements. The internal controls are regularly reviewed and monitored by the Internal Audit function which carries out periodic audits and reports its findings to the management, highlighting possible areas of improvement. The internal audit function has a strong focus on the prevention of any loopholes in the internal control system. The Internal Audit function ensures that the internal controls address and/or mitigate emerging risks being faced by the company.

The Board is fully aware of its responsibilities regarding the establishment and management of an effective and efficient internal control system. The board directly oversees the periodic review and proper implementation of the suggestions put forth by the Internal Audit function. As a result of this, the implementation of internal controls is ensured and a high degree of reliance is placed on their functionality.

ENVIRONMENTAL IMPACTS

The company gives due consideration to the impact of our activities on the environment and aspires to contribute to the well-being of society.

Energy Conservation

To promote power generation from renewable energy sources, we have taken up the initiative to power up our head office entirely via a solar-powered energy system. We are installing a solar power plant having a capacity of 1.6 MW for electricity generation to run our stitching and dyeing unit. We are actively engaged in exploring ways to conserve energy and have transitioned to power-efficient LED lights at manufacturing units to save energy. Training sessions are conducted regularly for employees to promote energy conservation.

Environment Protection

We constantly review the proposals made by the government in respect of environmental protection and ensure their implementation. We operate a wastewater treatment plant to protect the environment from the hazardous impacts of our industrial processes. The Company also operates a caustic recovery plant to recover caustic from wastewater and also aims to use eco-friendly dyes & chemicals to lower the pollution load over our waste streams. The coal power plant is equipped with a state-of-the-art online emission monitoring system to ensure that the emissions comply with international and local standards. The coal power plant has also been equipped with an air quality monitoring system, which monitors pollution levels in the atmosphere. Further, we regularly keep track of environmental monitoring reports to find out if we are compliant with all the regulatory standards.

Occupational Safety and Health

We carry out regular health and safety awareness programs and occasionally organize free medical camps as well. Furthermore, regular fumigation is carried out on the premises of all manufacturing facilities by using fogging machines to prevent diseases like dengue and Coronavirus. The Company maintains firefighting equipment and vehicles at all of its manufacturing facilities. Regular fire

drills are held and employees are provided with basic training to prepare them for any unfortunate situation.

STATEMENT OF VALUE ADDITION & DISTRIBUTION

Rs. In Millions

Wealth Generated

Total revenue and other income Bought in material and services Depreciation & amortization	68,567 (57,516) (1,639) 9,412
Wealth Distribution	
To Government & Society	
Employee remuneration Donation Tax, WPPF & WWF	4,069 11 912
To providers of Finance	
Finance Cost Dividend	5,419 - 10,411

STATEMENT OF COMPLIANCE

The requirements of the Code of Corporate Governance have been adopted by the Company and have been duly complied with, a statement to this effect is annexed to the report.

CORPORATE GOVERNANCE

During the year your company remained compliant with the Code of Corporate Governance requirements except as mentioned in the annexed Statement of Compliance.

Composition of Board of Directors:

The diverse mix of gender, knowledge, expertise and skill sets of the members enhances the effectiveness of our Board. Our Board composition represents the interests of all categories of shareholders and it consists of:

Total number of Directors:

- Male
- Female

Composition

The composition of Board is as follows:

5

2

Category	Names
Independent Directors	Mr. Muhammad Azam Siddiqui [Appointed as Director with effect from 13 October 2022 in place of Mr. Muhammad Zahid Khan who resigned as Director on 29 September 2022]
	Mr. Ahmad Hasnain [Appointed as Director with effect from 04 July 2023 in place of Mr. Aftab Ahmad Khan who resigned as Director on 25 May 2023]
Non-Executive Directors	Ms. Ayesha Shahzad (Female Director) [Appointed as Director with effect from 13 October 2022 in place of Ms. Nadia Bilal who resigned as Director on 03 October 2022] Mr. Farrukh Ifzal (Chairman) Ms. Mahnoor Adil (Female Director) [Appointed as Director with effect from 08 June 2023 in place of Mr. Faisal Farid who resigned as Director on 05 April 2023]
Executive Directors	Mr. Shahzad Saleem (Chief Executive Officer) Mr. Zain Shahzad

Board of Directors' Meetings:

Relevant to the year under review, four (4) meetings were held. Attendance by each director is as follows:

Name of Directors	No. of Meetings
Mr. Shahzad Saleem (Chief Executive Officer)	4
Ms. Ayesha Shahzad	1
Mr. Zain Shahzad	3
Mr. Farrukh Ifzal (Chairman)	4
Ms. Nadia Bilal	0
Mr. Aftab Ahmed Khan	3
Mr. Muhammad Zahid Khan	0
Mr. Muhammad Azam Siddiqui	3
Mr. Faisal Farid	0
Ms. Mahnoor Adil	1
Mr. Ahmad Hasnain	0

Director's Remuneration

The remuneration of Directors and fee for attending Board meeting is determined by an approved policy in accordance with Companies Act, 2017 & the Listed Companies (Code of Corporate Governance) Regulations, 2019. Refer to Note 37 to the financial statements for disclosure with respect to remuneration of the directors and chief executive.

Audit Committee

The audit committee is performing its duties in line with its terms of reference as determined by the Board of Directors. The composition of the Audit Committee is as follows:

Name	Designation held
Mr. Muhammad Azam Siddiqui	Chairman
Mr. Farrukh Ifzal	Member
Ms. Mahnoor Adil	Member

HR & Remuneration Committee

In compliance with the Code, the Board of Directors of your Company has established an HR & R Committee. The composition of the HR & R committee is as follows:

Name	Designation held
Mr. Ahmad Hasnain	Chairman
Mr. Farrukh Ifzal	Member
Mr. Muhammad Azam Siddiqui	Member

AUDITORS

Riaz Ahmad & Company, Chartered Accountants, current auditors will retire at the conclusion of the Annual General Meeting of the Company. Being eligible, they have offered themselves for reappointment for the year ending 30 June 2024. As suggested by the Audit Committee, the Board of Directors has recommended the reappointment of Riaz Ahmad & Company, Chartered Accountants for approval of shareholders in the forthcoming Annual General Meeting.

MATERIAL CHANGES

No material changes and commitments affecting the financial position of the Company occurred between 30

June 2023 and 28 September 2023.

PATTERN OF SHAREHOLDING

The pattern of shareholding as on June 30, 2023 is annexed to this report.

ACKNOWLEDGMENT

The board places on record its profound gratitude for its valued shareholders, banks, financial institutions and customers, whose cooperation, continued support and patronage have enabled the company to strive for constant improvement. During the period under review, relations between the management and employees remained cordial and we wish to place on record our appreciation for the dedication, perseverance and diligence of the staff and workers of the company.

For and on behalf of the Board,

Chief Executive

Director

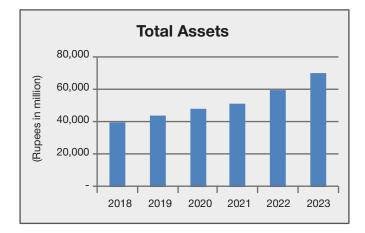
Date: September 28, 2023 Lahore

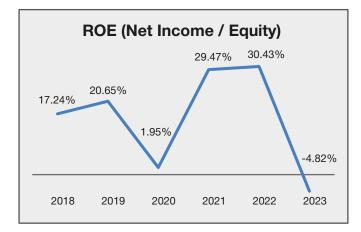
FINANCIAL HIGHLIGHTS

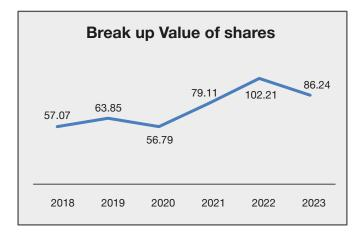
Year	2018	2019	2020 (Rupees i	020 2021 (Rupees in thousand)	2022	2023
Net Sales Gross Profit Distribution, Admin and Other Expenses Operating Profit plus Other Income Finance Cost Profit / (Loss) After Tax	35,560,396 4,271,344 1,259,755 4,143,471 1,383,365 2,363,084	39,337,641 4,887,513 1,496,010 5,845,942 2,177,576 3,167,592	35,666,860 4,204,387 1,288,344 3,370,053 2,660,856 265,369	49,283,753 8,969,147 1,812,963 8,020,198 1,747,035 5,598,857	61,988,039 12,974,171 3,166,480 10,551,951 2,204,096 7,468,202	67,629,279 6,589,060 2,194,442 5,331,902 5,418,815 (998,928)
Current Assets Total Assets Current Liabilities Total Liabilities Total Equity	24,808,457 39,393,599 20,926,883 25,683,149 13,710,449	29,043,475 43,507,943 24,512,069 28,169,505 15,338,438	29,157,860 47,750,604 28,036,168 34,113,205 13,637,398	32,502,032 51,770,042 26,105,172 32,773,906 18,996,136	36,201,977 59,435,634 20,562,842 34,892,249 24,543,385	45,502,506 69,845,761 35,853,316 49,137,638 20,708,123
Cash Flows: Net Cash generated from /(used in) Operating Activities Net Cash generated from/(used in) Investing Activities Net Cash generated from /(used in) Financing Activities	(2,288,612) 666,819 1,653,688	197,793 (597,348) 340,839	1,582,303 (2,717,247) 1,161,100	3,668,689 (1,906,725) (1,536,797)	7,457,338 (6,803,460) (717,507)	(9,911,615) (2,703,060) 12,684,701
Earnings Per Share Basic Diluted	9.84 9.84	13.19 13.19	1.1 11.1	23.32 23.32	31.10 31.10	(4.16) (4.16)
Dividends for the year (per Share) Dividend Payout Ratio (Dividend / Profit after Tax)	4.00 41%	4.00 30%	1.00 90%	5.00 21%	7.00 23%	- %0
Financial Measures: ROE (Net Income / Equity) ROI (Net Income / Assets) Shareholders' Equity Ratio (Equity / Assets) Net Debt Equity Ratio (% age) Interest Coverage Ratio (times) P/E ratio (Price per share / EPS) Dividend Yield Ratio (Dividend / Market Value of Share)	17.24% 6.0% 35% 169% 3.00 4.83 8%	20.65% 7.3% 35% 162% 2.68 2.68	1.95% 0.6% 29% 1.27 29.37 3%	29.47% 10.8% 37% 146% 4.59 2.16 2.16	30.43% 12.6% 118% 4.79 1.44	-4.82% -1.4% 30% 0.98 (4.88) 0%
Common Stock Number of shares outstanding at year end Break up value of shares Market Value of Share as on 30 June	240,221,556 57.07 47.48	240,221,556 63.85 35.02	240,119,029 56.79 32.45	240,119,029 79.11 50.29	240,119,029 102.21 44.79	240,119,029 86.24 20.30

2023 28 Nishat (Chunian) Limited

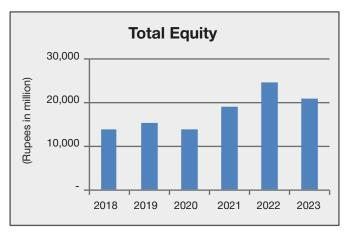


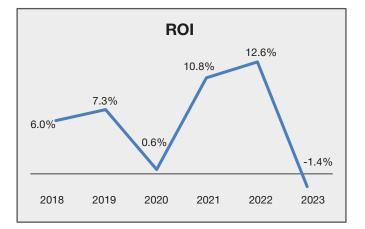


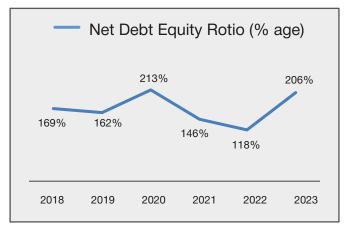












STATEMENT OF COMPLIANCE

with Listed Companies (Code of Corporate Governance) Regulations, 2019 (the Regulations)

Name of Company: Nishat (Chunian) Limited Year ending: June 30, 2023

The company has complied with the requirements of the Regulations in the following manner:

- 1. The total number of Directors are seven (7) as per the following:
 - a. Male: 5
 - b. Female: 2
- 2. The composition of the Board is as follows:

Category	Names
Independent DirectorsMr. Muhammad Azam Siddiqui [Appointed as Director with effect from 13 October 2022 in place Mr. Muhammad Zahid Khan who resigned as Director with effect from 29 September 2022] Mr. Ahmad Hasnain [Appointed as Director with effect from 04 July 2023 in place of Mr. Aftab A resigned as Director with effect from 25 May 2023]	
Non-Executive Directors	Ms. Ayesha Shahzad (Female Director) [Appointed as Director with effect from 13 October 2022 in place of Ms. Nadia Bilal who resigned as Director with effect from 03 October 2022] Mr. Farrukh Ifzal Ms. Mahnoor Adil (Female Director) [Appointed as Director with effect from 08 June 2023 in place of Mr. Faisal Farid who resigned as Director with effect from 05 April 2023]
Executive Directors	Mr. Shahzad Saleem (Chief Executive Officer) Mr. Zain Shahzad

- The Directors have confirmed that none of them is serving as a Director on more than seven listed companies, including this company;
- The company has prepared a code of conduct and has ensured that appropriate steps have been taken to disseminate it throughout the company along with its supporting policies and procedures;
- 5. The Board has developed a vision / mission statement, overall corporate strategy and significant policies of the company. The Board has ensured that complete record of particulars of the significant policies along with their date of approval or updating is maintained by the company;
- All the powers of the Board have been duly exercised and decisions on relevant matters have been taken by the Board / shareholders as empowered by the relevant provisions of Companies Act, 2017 (the Act) and the Regulations;
- 7. The meetings of the Board were presided over by the Chairman and, in his absence, by a Director elected by the Board for this purpose. The Board has complied with the requirements of Act and the Regulations with respect to frequency, recording and circulating minutes of meeting of the Board;
- 8. The Board have a formal policy and transparent procedures for remuneration of Directors in accordance with the Act and the Regulations;
- 9. Following Directors have attained the directors training program certification:

	Name of Director	
Mr. Farrukh Ifzal		
Mr. Ahmad Hasnain		

Following Director meets the exemption criteria of minimum of 14 years of education and 15 years of experience on the Boards of listed companies, hence is exempted from Directors' training program:

Name of Director Mr. Shahzad Saleem

- The Board has approved appointment of Chief Financial Officer, Company Secretary and Head of Internal Audit, including their remuneration and terms and conditions of employment and complied with relevant requirements of the Regulations;
- 11. Chief Financial Officer and Chief Executive Officer duly endorsed the financial statements before approval of the Board;
- 12. The Board has formed committees comprising of members given below:

a) Audit Committee

Names	Designation held
Mr. Muhammad Azam	Chairman
Mr. Farrukh Ifzal	Member
Ms. Mahnoor Adil	Member

b) HR and Remuneration Committee

Names	Designation held
Mr. Ahmad Hasnain	Chairman
Mr. Farrukh Ifzal	Member
Mr. Muhammad Azam Siddiqi	Member

- The terms of reference of the aforesaid committees have been formed, documented and advised to the committee for compliance;
- 14. The frequency of meetings (quarterly / half yearly / yearly) of the committee were as per following:

a) Audit Committee

Four quarterly meetings were held during the financial year ended 30 June 2023.

b) HR and Remuneration Committee

One meeting of HR and Remuneration Committee were held during the financial year ended 30 June 2023.

- 15. The board has set up an effective internal audit function who are considered suitably qualified and experienced for the purpose and are conversant with the policies and procedures of the company.
- 16. The statutory auditors of the company have confirmed that they have been given a satisfactory rating under the Quality Control Review program of the Institute of Chartered Accountants of

Pakistan and registered with Audit Oversight Board of Pakistan, that they and all their partners are in compliance with International Federation of Accountants (IFAC) guidelines on code of ethics as adopted by the Institute of Chartered Accountants of Pakistan and that they and the partners of the firm involved in the audit are not a close relative (spouse, parent, dependent and non-dependent children) of the Chief Executive Officer, Chief Financial Officer, Head of Internal Audit, Company Secretary or Director of the company;

- 17. The statutory auditors or the persons associated with them have not been appointed to provide other services except in accordance with the Act, these Regulations or any other regulatory requirement and the auditors have confirmed that they have observed IFAC guidelines in this regard;
- 18. We confirm that all requirements of regulations 3, 6, 7, 8, 27, 32, 33 and 36 of the Regulations have been complied with;
- 19. Explanations for non-compliance with requirements, other than regulations 3, 6, 7, 8, 27, 32, 33 and 36 are below:

Sr. No.	Requirement	Explanation of Non-Compliance	Regulation Number
1	Nomination Committee The Board may constitute a separate committee, designated as the nomination committee, of such number and class of directors, as it may deem appropriate in its circumstances.	Currently, the Board has not constituted a separate nomination committee and the functions are being performed by the human resource and remuneration committee. The Board shall consider to constitute nomination committee when required.	29
2	Risk Management Committee The Board may constitute the risk management committee, of such number and class of directors, as it may deem appropriate in its circumstances, to carry out a review of effectiveness of risk management procedures and present a report to the Board.	Currently, the Board has not constituted a risk management committee and senior officers of the Company perform the requisite functions and apprise the Board accordingly. The Board shall consider to constitute risk management committee when required.	30
3	Disclosure of significant policies on website The Company may post key elements of its significant policies, brief synopsis of terms of reference of the Board's committees on its website and key elements of the directors' remuneration policy.	Although these are well circulated among the relevant employees and directors, the Board shall consider posting such policies and synopsis on its website in near future.	35
4	Directors' Training Companies are encouraged to arrange training for at least one female executive every year under the Directors' Training Program from year July 2020.	The Company has planned to arrange Directors' Training Program certification for female executives over the next few years.	19(3)
5	Directors' Training Companies are encouraged to arrange training for at least one head of department every year under the Directors' Training Program from July 2022.	The Company has planned to arrange Directors' Training Program certification for head of department in next few years.	19(3)
6	Directors' Training It is encouraged that by 30 June 2022 all the directors on the Board should have acquired the prescribed certification under any director training program offered by institutions, local or foreign, that meet the criteria specified by the Commission and approved by it.	3 out of 7 directors of the Company have either acquired Directors' Training Program certification or are exempt from Director's Training Program. The Company has planned to arrange Directors' Training Program certification for remaining four directors in future years.	19(1)
7	Responsibilities of the Board and its members The Board is responsible for adoption of corporate governance practices by the company.	Non-mandatory provisions of the Regulations are partially complied. The company is deliberating on full compliance with all the provisions of the Regulations.	10(1)

20. The two elected independent directors have requisite competencies, knowledge and experience to discharge and execute their duties competently, as per applicable laws and regulations. As they fulfill the necessary requirements as per applicable laws and regulations, hence, appointment of a third independent director is not warranted.

FARRUKH IFZAL

Chairman

September 28, 2023 Lahore

INDEPENDENT AUDITOR'S REVIEW REPORT

To the members of Nishat (Chunian) Limited

Review Report on the Statement of Compliance contained in Listed Companies (Code of Corporate Governance) Regulations, 2019

We have reviewed the enclosed Statement of Compliance with the Listed Companies (Code of Corporate Governance) Regulations, 2019 (the Regulations) prepared by the Board of Directors of Nishat (Chunian) Limited (the Company) for the year ended 30 June 2023 in accordance with the requirements of regulation 36 of the Regulations.

The responsibility for compliance with the Regulations is that of the Board of Directors of the Company. Our responsibility is to review whether the Statement of Compliance reflects the status of the Company's compliance with the provisions of the Regulations and report if it does not and to highlight any non-compliance with the requirements of the Regulations. A review is limited primarily to inquiries of the Company's personnel and review of various documents prepared by the Company to comply with the Regulations.

As a part of our audit of the financial statements we are required to obtain an understanding of the accounting and internal control systems sufficient to plan the audit and develop an effective audit approach. We are not required to consider whether the Board of Directors' statement on internal control covers all risks and controls or to form an opinion on the effectiveness of such internal controls, the Company's corporate governance procedures and risks.

The Regulations require the Company to place before the Audit Committee, and upon recommendation of the Audit Committee, place before the Board of Directors for their review and approval, its related party transactions. We are only required and have ensured compliance of this requirement to the extent of the approval of the related party transactions by the Board of Directors upon recommendation of the Audit Committee.

Based on our review, nothing has come to our attention which causes us to believe that the Statement of Compliance does not appropriately reflect the Company's compliance, in all material respects, with the requirements contained in the Regulations as applicable to the Company for the year ended 30 June 2023.

RIAZ AHMAD & COMPANY Chartered Accountants

Lahore

Date: September 28, 2023

UDIN: CR202310132h8QgOXpB3

INDEPENDENT AUDITOR'S REPORT

To the members of Nishat (Chunian) Limited Report on the Audit of the Financial Statements

Opinion

We have audited the annexed financial statements of Nishat (Chunian) Limited (the Company), which comprise the statement of financial position as at 30 June 2023, and the statement of profit or loss, the statement of comprehensive income, the statement of changes in equity, the statement of cash flows for the year then ended, and notes to the financial statements, including a summary of significant accounting policies and other explanatory information, and we state that we have obtained all the information and explanations which, to the best of our knowledge and belief, were necessary for the purposes of the audit.

In our opinion and to the best of our information and according to the explanations given to us, the statement of financial position, the statement of profit or loss, the statement of comprehensive income, the statement of changes in equity and the statement of cash flows together with the notes forming part thereof conform with the accounting and reporting standards as applicable in Pakistan and give the information required by the Companies Act, 2017 (XIX of 2017), in the manner so required and respectively give a true and fair view of the state of the Company's affairs as at 30 June 2023 and of the loss, other comprehensive income, the changes in equity and its cash flows for the year then ended.

Basis for Opinion

We conducted our audit in accordance with International Standards on Auditing (ISAs) as applicable in Pakistan. Our responsibilities under those standards are further described in the Auditor's Responsibilities for the *Audit of the Financial Statements* section of our report. We are independent of the Company in accordance with the International Ethics Standards Board for Accountants' *Code of Ethics for Professional* Accountants as adopted by the Institute of Chartered Accountants of Pakistan (the Code) and we have fulfilled our other ethical responsibilities in accordance with the Code. We believe that the audit evidence we have obtained is sufficient and appropriate to provide a basis for our opinion.

Key Audit Matters

Key audit matters are those matters that, in our professional judgment, were of most significance in our audit of the financial statements of the current period. These matters were addressed in the context of our audit of the financial statements as a whole, and in forming our opinion thereon, and we do not provide a separate opinion on these matters.

Following are the Key audit matters:

Sr. No.	Key audit matters	How the matters were addressed in our audit
1.	Inventory existence and valuation	
	Inventory as at 30 June 2023 amounted to Rupees 26,065 million, break up of which is as follows:	Our procedures over existence and valuation of inventory included, but were not limited to:
	- Stores, spare parts and loose tools Rupees 2,511 million	 To test the quantity of inventories at all locations, we assessed the corresponding inventory observation instructions and participated in inventory counts on
	- Stock-in-trade Rupees 23,554 million Inventory is measured at the lower of cost and net	sites. Based on samples, we performed test counts and compared the quantities counted by us with the results of the counts of the management.
	realizable value.	
	We identified existence and valuation of inventory as a key audit matter due to its size, representing 37% of the total assets of the Company as at 30 June 2023, and the judgment involved in valuation.	 For a sample of inventory items, re-performed the weighted average cost calculation and compared the weighted average cost appearing on valuation sheets.
	For further information on inventory, refer to the following:	• We tested that the ageing report used by management correctly aged inventory items by agreeing a sample of aged inventory items to the last

	Summary of significant accounting policies, Inventories note 2.17 to the financial statements. Stores, spare parts and loose tools note 19 and stock-in-trade note 20 to the financial statements.	 Precorded invoice. On a sample basis, we tested the net realizable value of inventory items to recent selling prices and re-performed the calculation of the inventory write down, if any.
		 We assessed the percentage write down applied to older inventory with reference to historic inventory write downs and recoveries on slow moving inventory. In the context of our testing of the calculation, we analysed individual cost components and traced them back to the corresponding underlying documents. We furthermore challenged changes in unit costs. We also made inquires of management, including those outside of the finance function, and considered the results of our testing above to determine whether any specific write downs were required.
The C million We idd becau of the revenu expec	nue recognition Company recognized net revenue of Rupees 67,629 in for the year ended 30 June 2023. Identified recognition of revenue as a key audit matter use revenue is one of the key performance indicators a Company and gives rise to an inherent risk that ue could be subject to misstatement to meet ctations or targets. In ther information, refer to the following: Summary of significant accounting policies, Revenue recognition note 2.24 to the financial statements. Revenue note 27 to the financial statements.	 Our procedures included, but were not limited to: We obtained an understanding of the process relating to recognition of revenue and testing the design, implementation and operating effectiveness of key internal controls over recording of revenue. We compared a sample of revenue transactions recorded during the year with sales orders, sales invoices, delivery documents and other relevant underlying documents. We compared a sample of revenue transactions recorded around the year-end with the sales orders, sales invoices, delivery documents and other relevant underlying documentation to assess if the related revenue was recorded in the appropriate accounting period. We assessed whether the accounting policies for revenue recognition complies with the requirements of IFRS 15 'Revenue from Contracts with Customers'. We also considered the appropriateness of disclosures in the financial statements.
As dis staten respec	ingencies sclosed in Note 13 to the accompanying financial ments, the Company has contingent liabilities in ct of various matters, which are pending adjudication e respective authorities and courts of law.	Our audit procedures among others included obtaining an understanding of the process and controls on this area relevant to our audit. Further, we have:

Sr. No.	Key audit matters	How the matters were addressed in our audit
	 Contingencies require management to make judgments and estimates in relation to the interpretation of laws, statutory rules and regulations, and the probability of outcome and financial impact, if any, on the Company for disclosure and recognition and measurement of any provisions that may be required against such contingencies in accordance with applicable financial reporting standards. Due to significance of amounts involved, uncertainties with respect to the outcome of matters and use of significant management judgments and estimates to assess the same including related financial impacts, we considered this as a key audit matter. For further information on contingencies, refer to the following: Summary of significant accounting policies, Contingent liabilities note 2.34 and note 2.1(c) to the financial statements. Contingencies note 13 to the financial statements. 	 Obtained and reviewed detail of the pending matters and discussed the same with the Company's management. Reviewed the correspondence of the Company with the relevant authorities, tax and legal advisors, including judgments or orders passed by the competent authorities in relation to the issues involved or matters which have similarities with the issues involved. Obtained and reviewed confirmations from the Company's external tax and legal advisors for their views on the probable outcome of the open tax assessments and other contingencies. Involved internal tax professionals to assess reasonability of management's conclusions on such pending matters. Reviewed and evaluated the adequacy of disclosures made in respect of such contingencies in accordance with the requirements of the financial reporting standards as applicable in Pakistan.
4.	 Capital expenditures The Company is investing significant amounts in its operations and there are a number of areas where management judgement impacts the carrying value of property, plant and equipment and its respective depreciation profile. These include among other the decision to capitalize or expense costs; and review of useful life of the assets including the impact of changes in the Company's strategy. We focused on this area since the amounts have a significant impact on the financial position of the Company and there is significant management judgment required that has significant impact on the reporting of the financial position for the Company. Therefore, considered as one of the key audit matters. For further information, refer to the following: Summary of significant accounting policies, Property, plant, equipment and depreciation note 2.6 to the financial statements. Fixed assets note 14 to the financial statements. 	 Our procedures included, but were not limited to: We tested operating effectiveness of controls in place over the property, plant and equipment cycle including the controls over whether costs incurred on activities is capital or operating in nature. We evaluated the appropriateness of capitalization policies and depreciation rates. We performed tests of details on costs capitalized. We verified the accuracy of management's calculation used for the impairment testing.

Information Other than the Financial Statements and Auditor's Report Thereon

Management is responsible for the other information. The other information comprises the information included in the annual report, but does not include the financial statements and our auditor's report thereon.

Our opinion on the financial statements does not cover the other information and we do not express any form of assurance conclusion thereon.

In connection with our audit of the financial statements, our responsibility is to read the other information and, in doing so, consider whether the other information is materially inconsistent with the financial statements or our knowledge obtained in the audit or otherwise appears to be materially misstated. If, based on the work we have performed, we conclude that there is a material misstatement of this other information, we are required to report that fact. We have nothing to report in this regard.

Responsibilities of Management and Board of Directors for the Financial Statements

Management is responsible for the preparation and fair presentation of the financial statements in accordance with the accounting and reporting standards as applicable in Pakistan and the requirements of Companies Act, 2017 (XIX of 2017) and for such internal control as management determines is necessary to enable the preparation of financial statements that are free from material misstatement, whether due to fraud or error.

In preparing the financial statements, management is responsible for assessing the Company's ability to continue as a going concern, disclosing, as applicable, matters related to going concern and using the going concern basis of accounting unless management either intends to liquidate the Company or to cease operations, or has no realistic alternative but to do so.

Board of directors are responsible for overseeing the Company's financial reporting process.

Auditor's Responsibilities for the Audit of the Financial Statements

Our objectives are to obtain reasonable assurance about whether the financial statements as a whole are free from material misstatement, whether due to fraud or error, and to issue an auditor's report that includes our opinion. Reasonable assurance is a high level of assurance, but is not a guarantee that an audit conducted in accordance with ISAs as applicable in Pakistan will always detect a material misstatement when it exists. Misstatements can arise from fraud or error and are considered material if, individually or in the aggregate, they could reasonably be expected to influence the economic decisions of users taken on the basis of these financial statements.

As part of an audit in accordance with ISAs as applicable in Pakistan, we exercise professional judgment and maintain professional skepticism throughout the audit. We also:

- Identify and assess the risks of material misstatement of the financial statements, whether due to fraud or error, design
 and perform audit procedures responsive to those risks, and obtain audit evidence that is sufficient and appropriate to
 provide a basis for our opinion. The risk of not detecting a material misstatement resulting from fraud is higher than for
 one resulting from error, as fraud may involve collusion, forgery, intentional omissions, misrepresentations, or the override
 of internal control.
- Obtain an understanding of internal control relevant to the audit in order to design audit procedures that are appropriate in the circumstances, but not for the purpose of expressing an opinion on the effectiveness of the Company's internal control.
- Evaluate the appropriateness of accounting policies used and the reasonableness of accounting estimates and related disclosures made by management.
- Conclude on the appropriateness of management's use of the going concern basis of accounting and, based on the audit evidence obtained, whether a material uncertainty exists related to events or conditions that may cast significant doubt on the Company's ability to continue as a going concern. If we conclude that a material uncertainty exists, we are required to draw attention in our auditor's report to the related disclosures in the financial statements or, if such disclosures are inadequate, to modify our opinion. Our conclusions are based on the audit evidence obtained up to the date of our

auditor's report. However, future events or conditions may cause the Company to cease to continue as a going concern.

• Evaluate the overall presentation, structure and content of the financial statements, including the disclosures, and whether the financial statements represent the underlying transactions and events in a manner that achieves fair presentation.

We communicate with the board of directors regarding, among other matters, the planned scope and timing of the audit and significant audit findings, including any significant deficiencies in internal control that we identify during our audit.

We also provide the board of directors with a statement that we have complied with relevant ethical requirements regarding independence, and to communicate with them all relationships and other matters that may reasonably be thought to bear on our independence, and where applicable, related safeguards.

From the matters communicated with the board of directors, we determine those matters that were of most significance in the audit of the financial statements of the current period and are therefore the key audit matters. We describe these matters in our auditor's report unless law or regulation precludes public disclosure about the matter or when, in extremely rare circumstances, we determine that a matter should not be communicated in our report because the adverse consequences of doing so would reasonably be expected to outweigh the public interest benefits of such communication.

Report on Other Legal and Regulatory Requirements

Based on our audit, we further report that in our opinion:

- a) proper books of account have been kept by the Company as required by the Companies Act, 2017 (XIX of 2017);
- b) the statement of financial position, the statement of profit or loss, the statement of comprehensive income, the statement of changes in equity and the statement of cash flows together with the notes thereon have been drawn up in conformity with the Companies Act, 2017 (XIX of 2017) and are in agreement with the books of account and returns;
- c) investments made, expenditure incurred and guarantees extended during the year were for the purpose of the Company's business; and
- d) zakat deductible at source under the Zakat and Ushr Ordinance, 1980 (XVIII of 1980), was deducted by the Company and deposited in the Central Zakat Fund established under section 7 of that Ordinance.

The engagement partner on the audit resulting in this independent auditor's report is Atif Anjum.

RIAZ AHMAD & COMPANY Chartered Accountants

Lahore

Date: September 28, 2023

UDIN: AR202310132joDhOiVcH

STATEMENT OF FINANCIAL POSITION

AS AT JUNE 30, 2023

		2023	2022
	Note	Rupees	Rupees
EQUITY AND LIABILITIES			
EQUITY AND LIABILITIES			
SHARE CAPITAL AND RESERVES			
Authorized share capital	3	3,700,000,000	3,700,000,000
Issued, subscribed and paid-up share capital	3	2,401,190,290	2,401,190,290
Reserves	4	18,306,933,101	22,142,195,125
Total equity		20,708,123,391	24,543,385,415
LIABILITIES			
NON-CURRENT LIABILITIES			
Long term financing	5	12,538,265,074	13,440,603,387
Lease liabilities	6	68,666,567	56,004,356
Deferred liabilities	7	677,389,719	832,798,931
		13,284,321,360	14,329,406,674
CURRENT LIABILITIES			
Trade and other payables	8	4,222,922,732	4,553,972,203
Accrued mark-up / profit	9	1,397,309,345	512,941,848
Short term borrowings	10	27,881,717,844	12,944,009,897
Current portion of non-current liabilities	11	2,137,618,315	2,338,047,885
Provision for taxation - net	12	144,607,140	150,138,087
Unclaimed dividend		69,141,071	63,732,091
		35,853,316,447	20,562,842,011
Total liabilities		49,137,637,807	34,892,248,685
CONTINGENCIES AND COMMITMENTS	13		
	10		
TOTAL EQUITY AND LIABILITIES		69,845,761,198	59,435,634,100

The annexed notes form an integral part of these financial statements.

CHIEF EXECUTIVE

2023 38

STATEMENT OF FINANCIAL POSITION

AS AT JUNE 30, 2023

		2023	2022
	Note	Rupees	Rupees
ASSETS			
NON-CURRENT ASSETS			
Fixed assets	14	23,672,994,434	22,595,891,328
Right-of-use assets	15	113,172,896	74,651,170
Intangible asset	16	1,845,938	635,708
Long term investments	17	510,128,000	510,128,000
Long term loans to employees	18	11,154,911	21,616,477
Long term security deposits		33,959,024	30,734,231
		24,343,255,203	23,233,656,914
CURRENT ASSETS			
Stores, spare parts and loose tools	19	2,511,321,040	1,737,163,960
Stock-in-trade	20	23,554,034,198	21,177,210,052
Trade debts	21	11,409,750,014	7,741,005,867
Loans and advances	22	4,070,437,994	1,869,297,569
Short term prepayments		7,824,982	12,242,055
Other receivables	23	3,589,740,169	1,521,609,963
Short term investments	24	80,364,318	58,582,472
Cash and bank balances	25	279,033,280	209,007,048
		45,502,505,995	34,326,118,986
Non-current asset held for distribution to owners	26	-	1,875,858,200
		45,502,505,995	36,201,977,186

TOTAL ASSETS

69,845,761,198

59,435,634,100

CHIEF FINANCIAL OFFICER

STATEMENT OF PROFIT OR LOSS

FOR THE YEAR ENDED JUNE 30, 2023

	Note	2023 Rupees	2022 Rupees
REVENUE	27	67,629,278,772	61,988,039,043
COST OF SALES	28	(61,040,219,028)	(49,013,867,586)
GROSS PROFIT		6,589,059,744	12,974,171,457
DISTRIBUTION COST	29	(1,617,713,504)	(1,705,234,527)
ADMINISTRATIVE EXPENSES	30	(497,372,207)	(516,587,209)
OTHER EXPENSES	31	(79,356,566)	(944,657,875)
		(2,194,442,277)	(3,166,479,611)
		4,394,617,467	9,807,691,846
OTHER INCOME	32	937,284,589	744,258,753
PROFIT FROM OPERATIONS		5,331,902,056	10,551,950,599
FINANCE COST	33	(5,418,814,780)	(2,204,096,284)
(LOSS) / PROFIT BEFORE TAXATION		(86,912,724)	8,347,854,315
TAXATION	34	(912,014,984)	(879,652,699)
(LOSS) / PROFIT AFTER TAXATION		(998,927,708)	7,468,201,616
(LOSS) / EARNINGS PER SHARE - BASIC AND DILUTED	35	(4.16)	31.10

The annexed notes form an integral part of these financial statements.

CHIEF EXECUTIVE



STATEMENT OF COMPREHENSIVE INCOME

FOR THE YEAR ENDED JUNE 30, 2023

	2023 Rupees	2022 Rupees
(LOSS) / PROFIT AFTER TAXATION	(998,927,708)	7,468,201,616
OTHER COMPREHENSIVE INCOME		
Items that will not be reclassified to profit or loss	-	-
Items that may be reclassified subsequently to profit or loss	-	-
Other comprehensive income for the year	-	-
TOTAL COMPREHENSIVE (LOSS) / INCOME FOR THE YEAR	(998,927,708)	7,468,201,616

The annexed notes form an integral part of these financial statements.



STATEMENT OF CASH FLOWS

FOR THE YEAR ENDED JUNE 30, 2023

	Note	2023 Rupees	2022 Rupees
CASH FLOWS FROM OPERATING ACTIVITIES			
Cash (used in) / generated from operations Net increase in long term security deposits Finance cost paid Income tax paid Net decrease / (increase) in long term loans to employees Net cash (used in) / generated from operating activitie		(4,453,413,789) (3,224,793) (4,552,739,224) (917,545,931) 15,308,859 (9,911,614,878)	9,807,081,784 (266,622) (1,894,176,292) (450,656,596) (4,643,842) 7,457,338,432
CASH FLOWS FROM INVESTING ACTIVITIES			
Capital expenditure on property, plant and equipment Proceeds from disposal of operating fixed assets Capital expenditure on intangible asset Long term investment made Short term investment made Short term investment disposed of Interest received Net cash used in investing activities CASH FLOWS FROM FINANCING ACTIVITIES		(2,797,872,040) 120,188,050 (1,733,750) - (148,801,130) 118,801,130 6,357,567 (2,703,060,173)	(6,958,326,115) 51,256,547 (591,164) (100,000) (26,772,872) 120,000,000 11,073,826 (6,803,459,778)
Proceeds from long term financing		375,543,759	9,798,969,235
Repayment of long term financing		(1,623,490,344)	(2,609,928,271)
Repayment of lease liabilities		(49,992,943)	(45,505,776)
Short term borrowings - net		14,937,707,947	(5,953,903,520)
Dividend paid		(955,067,136)	(1,907,138,228)
Net cash from / (used in) financing activities		12,684,701,283	(717,506,560)
Net increase / (decrease) in cash and cash equivalents	5	70,026,232	(63,627,906)
Cash and cash equivalents at the beginning of the yea	r	209,007,048	272,634,954
Cash and cash equivalents at the end of the year		279,033,280	209,007,048

The annexed notes form an integral part of these financial statements.

CHIEF EXECUTIVE



STATEMENT OF CHANGES IN EQUITY

FOR THE YEAR ENDED JUNE 30, 2023

	SHARE	CAPITAL RESERVE	æ	REVENUE RESERVES	S	TOTAL
	CAPITAL	Share premium	General reserve	Unappropriated profit	Total	EQUITY
				Rupees		
Balance as at 30 June 2021	2,401,190,290	600,553,890	1,629,221,278	14,365,170,573	15,994,391,851	18,996,136,031
Transactions with owners:						
Final dividend for the year ended 30 June 2021 \circledcirc Rupees 5 per share	1	1	I	(1,200,595,145)	(1,200,595,145)	(1,200,595,145)
Interim dividend for the year ended June 2022 @ Rupees 3 per share	I	ı	I	(720,357,087)	(720,357,087)	(720,357,087)
	•		·	(1,920,952,232)	(1,920,952,232)	(1,920,952,232)
Profit for the year	1	ı	1	7,468,201,616	7,468,201,616	7,468,201,616
Other comprehensive income for the year	I	I	I	I	I	I
Total comprehensive income for the year	I	I	I	7,468,201,616	7,468,201,616	7,468,201,616
Balance as at 30 June 2022	2,401,190,290	600,553,890	1,629,221,278	19,912,419,957	21,541,641,235	24,543,385,415
Transactions with owners:						
Transfer of investment in Nishat Chunian Power Limited to the						
shareholders of Company (Note 26.1)	ı	ı	I	(1,875,858,200)	(1,875,858,200)	(1,875,858,200)
Final dividend for the year ended 30 June 2022 $@$ Rupees 4 per share	I	I	I	(960,476,116)	(960,476,116)	(960,476,116)
		•	•	(2,836,334,316)	(2,836,334,316)	(2,836,334,316)
Loss for the year	I	I	I	(998,927,708)	(998,927,708)	(998,927,708)
Other comprehensive income for the year	ı	I	I	I	I	I
Total comprehensive loss for the year	ı	I	I	(998,927,708)	(998,927,708)	(998,927,708)
Balance as at 30 June 2023	2,401,190,290	600,553,890	1,629,221,278	16,077,157,933	17,706,379,211	20,708,123,391

The annexed notes form an integral part of these financial statements.

CHIEF FINANCIAL OFFICER

DIRECTOR

CHIEF EXECUTIVE

NOTES TO THE FINANCIAL STATEMENTS

FOR THE YEAR ENDED JUNE 30, 2023

1. THE COMPANY AND ITS OPERATIONS

- **1.1** Nishat (Chunian) Limited is a public limited company incorporated in Pakistan under the repealed Companies Ordinance, 1984 (Now Companies Act, 2017) and listed on Pakistan Stock Exchange Limited. Its registered office is situated at 31-Q, Gulberg II, Lahore. The Company is engaged in business of spinning, weaving, dyeing, printing, stitching, processing, doubling, sizing, buying, selling and otherwise dealing in yarn, fabrics and made-ups made from raw cotton, synthetic fibre and cloth and to generate, accumulate, distribute, supply and sell electricity and steam.
- **1.2** Geographical location and addresses of all business units are as follows:

Sr. No.	Business units and office	Address		
	Manufacturing units:			
1	Spinning Units 1, 4, 5, 7 and 8	49th Kilometre, Multan Road, Bhai Pheru, Tehsil Pattoki, District Kasur.		
2	Spinning Units 2, 3, 6, Weaving and 46 MW and 8 TPH process steam coal fired power generation project.	49th Kilometre, Multan Road, Bhai Pheru, Tehsil Pattoki, District Kasur.		
3	Dyeing, Printing and Stitching.	4th Kilometre, Manga Road, Raiwind.		
4	Office	31-Q, 31-C-Q and 10-N, Gulberg-II, Lahore, Pakistan.		
5	Site for office	Plot No. 54, Ataturk Avenue, Street No. 88, Sector G-6/3, Islamabad.		
6	Retail stores			
7	The Linen Company (TLC) – I	Outlet No. 9-10, 2nd Floor Gulberg Galleria Mall, Lahore.		
8	The Linen Company (TLC) – II	Shop No. 008, 2nd Floor, Packages Mall, Lahore.		
9	The Linen Company (TLC) – III	Outlet No. 21-22, Lower Ground Floor, WTC Giga Mall, DHA Phase 2, Islamabad.		
10	The Linen Company (TLC) – IV	Shop No. 45, 3rd Floor, Centaurus Mall, Islamabad.		
11	The Linen Company (TLC) – V	Shop No. G-14, Ground Floor Ocean Mall, Clifton, Karachi.		
12	The Linen Company (TLC) – VI	Plot No. HC-3, Block No. 4, KDA Scheme No. 5, Clifton Karachi.		
13	The Linen Company (TLC) – VII	Shop 8, 1st Floor, Bosan Road, Multan.		
14	The Linen Company (TLC) – VIII	Shop 14-B-1, Ground Floor, Mall of Lahore, Tufail Road, Lahore Cantt.		
15	Warehouse	Room No. 1022, 10th Floor, 4-16 West 33rd Street, Manhattan, City of New York.		

1.3 These financial statements are the separate financial statements of the Company. Consolidated financial statements of the Company are prepared separately. Details of the Company's investment in subsidiaries are stated in note 17 to these financial statements.

2. SUMMARY OF SIGNIFICANT ACCOUNTING POLICIES

The significant accounting policies applied in the preparation of these financial statements are set out below. These policies have been consistently applied to all years presented, unless otherwise stated:

2.1 Basis of preparation

a) Statement of compliance

These financial statements have been prepared in accordance with the accounting and reporting standards as applicable in Pakistan. The accounting and reporting standards applicable in Pakistan comprise of:

- International Financial Reporting Standards (IFRSs) issued by the International Accounting Standards Board (IASB) as notified under the Companies Act, 2017; and
- Provisions of and directives issued under the Companies Act, 2017.

Where provisions of and directives issued under the Companies Act, 2017 differ from the IFRSs, the provisions of and directives issued under the Companies Act, 2017 have been followed.

b) Accounting convention

These financial statements have been prepared under the historical cost convention except as otherwise stated in the respective accounting policies.

c) Critical accounting estimates and judgments

The preparation of financial statements in conformity with the approved accounting standards requires the use of certain critical accounting estimates. It also requires the management to exercise its judgment in the process of applying the Company's accounting policies. Estimates and judgments are continually evaluated and are based on historical experience and other factors, including expectations of future events that are believed to be reasonable under the circumstances. The areas where various assumptions and estimates are significant to the Company's financial statements or where judgments were exercised in application of accounting policies are as follows:

Financial instruments - fair value

The fair value of financial instruments that are not traded in an active market is determined by using valuation techniques based on assumptions that are dependent on conditions existing at the reporting date.

Useful lives, patterns of economic benefits and impairments

Estimates with respect to residual values and useful lives and pattern of flow of economic benefits are based on the analysis of the management of the Company. Further, the Company reviews the value of assets for possible impairment on an annual basis. Any change in the estimates in the future might affect the carrying amount of respective item of property, plant and equipment, with a corresponding effect on the depreciation charge and impairment.

Inventories

Inventory write-down is made based on the current market conditions, historical experience and selling goods of similar nature. It could change significantly as a result of changes in market conditions. A review is made on each reporting date on inventories for excess inventories, obsolescence and declines in net realisable value and an allowance is recorded against the inventory balances for any such declines.

Accumulating compensated absences

The provision for accumulating compensated absences is made on the basis of accumulated leave balance on account of employees.

Income tax

In making the estimates for income tax currently payable by the Company, the management takes into account the current income tax law and the decisions of appellate authorities on certain issues in the past.

Allowance for expected credit losses

The allowance for Expected Credit Losses (ECLs) assessment requires a degree of estimation and judgement. It is based on the lifetime expected credit loss, grouped based on days overdue, and makes assumptions to allocate an overall expected credit loss rate for each group. These assumptions include recent sales experience and historical collection rates.

Provisions

As the actual outflows can differ from estimates made for provisions due to changes in laws, regulations, public expectations, technology, prices and conditions, and can take place many years in the future, the carrying amounts of provisions are reviewed at each reporting date and adjusted to take account of such changes. Any adjustments to the amount of previously recognised provision is recognised in the statement of profit or loss unless the provision was originally recognised as part of cost of an asset.

Contingencies

The Company reviews the status of all pending litigations and claims against the Company. Based on the judgment and the advice of the legal advisors for the estimated financial outcome, appropriate disclosure or provision is made. The actual outcome of these litigations and claims can have an effect on the carrying amounts of the liabilities recognized at the statement of financial position date.

Impairment of investments in subsidiaries

In making an estimate of recoverable amount of the Company's investments in subsidiaries, the management considers future cash flows.

Revenue from contracts with customers involving sale of goods

When recognizing revenue in relation to the sale of goods to customers, the key performance obligation of the Company is considered to be the point of delivery of the goods to the customer, as this is deemed to be the time that the customer obtains control of the promised goods and therefore the benefits of unimpeded access.

Future estimation of export sales

Deferred income tax calculation has been based on estimate of future ratio of export and local sales.

d) Amendments to published approved accounting standards that are effective in current year and are relevant to the Company

Following amendments to published approved accounting standards are mandatory for the Company's accounting periods beginning on or after 01 July 2022:

- Amendments to IAS 16 'Property, Plant and Equipment' Proceeds before Intended Use'.
- Amendments to IAS 37 'Provisions, Contingent Liabilities and Contingent Assets' Onerous Contracts

- Cost of Fulfilling a Contract which amended IAS 1 'Presentation of Financial Statements'.

- Annual improvements to IFRS standards 2018-2020 which amended IFRS 9 'Financial Instruments' and IFRS 16 'Leases'.
- 'Reference to the Conceptual Framework (Amendments to IFRS 3)' published by the International Accounting Standards Board (IASB) with amendments to IFRS 3 'Business Combinations'.

The above-mentioned amendments to approved accounting standards did not have any impact on the amounts recognised in prior period and are not expected to significantly affect the current or future periods.

e) Amendments to published approved accounting standards that are effective in current year but not relevant to the Company

There are amendments to published standards that are mandatory for accounting periods beginning on or after 01 July 2022 but are considered not to be relevant or do not have any significant impact on the Company's financial statements and are therefore not detailed in these financial statements.

f) Amendments to published approved accounting standards that are not yet effective but relevant to the Company

Following amendments to existing standards have been published and are mandatory for the Company's accounting periods beginning on or after 01 July 2023 or later periods:

Classification of liabilities as current or non-current (Amendments to IAS 1 'Presentation of Financial Statements') effective for the annual period beginning on or after 01 January 2023. These amendments in the standards have been added to further clarify when a liability is classified as current. The standard also amends the aspect of classification of liability as non-current by requiring the assessment of the entity's right at the end of the reporting period to defer the settlement of liability for at least twelve months after the reporting period. An entity shall apply those amendments retrospectively in accordance with IAS 8 'Accounting Policies, Changes in Accounting Estimates and Errors'.

Disclosure of Accounting Policies (Amendments to IAS 1 'Presentation of Financial Statements' and IFRS Practice Statement 2 'Making Materiality Judgement') effective for annual periods beginning on or after 01 January 2023. These amendments are intended to help preparers in deciding which accounting policies to disclose in their financial statements. Earlier, IAS 1 states that an entity shall disclose its 'significant accounting policies' in their financial statements. These amendments shall assist the entities to disclose their 'material accounting policies' in their financial statements.

Deferred Tax related to Assets and Liabilities arising from a Single Transaction (Amendments to IAS 12 'Income taxes') effective for annual periods beginning on or after 01 January 2023. These amendments clarify how companies account for deferred tax on transactions such as leases and decommissioning obligations.

On 31 October 2022, the IASB issued 'Non-current Liabilities with Covenants (Amendments to IAS 1)' to clarify how conditions with which an entity must comply within twelve months after the reporting period affect the classification of a liability. The amendments are effective for reporting periods beginning on or after 01 January 2024.

Change in definition of Accounting Estimate (Amendments to IAS 8 'Accounting Policies, Changes in Accounting Estimates and Errors) effective for annual periods beginning on or after 01 January 2023. This change replaced the definition of Accounting Estimate with a new definition, intended to help entities to distinguish between accounting policies and accounting estimates.

On 22 September 2022, the IASB issued 'Lease Liability in a Sale and Leaseback (Amendments to IFRS 16)' with amendments that clarify how a seller-lessee subsequently measures sale and leaseback transactions that satisfy the requirements in IFRS 15 to be accounted for as a sale. The amendments are effective for annual periods beginning on or after 01 January 2024.

On 25 May 2023, the IASB issued 'Suppliers Finance Arrangements (Amendments to IAS 7 and IFRS 7)' to add disclosure requirements, and 'signposts' within existing disclosure requirements, that ask entities to provide qualitative and quantitative information about supplier finance arrangement. The amendments are effective for reporting period beginning on or after 01 January 2024.

Amendments to IFRS 10 'Consolidated Financial Statements' and IAS 28 'Investments in Associates and Joint Ventures' (deferred indefinitely) to clarify the treatment of the sale or contribution of assets from an investor to its associates or joint venture, as follows: require full recognition in the investor's financial statements of gains and losses arising on the sale or contribution of assets that constitute a business (as defined in IFRS 3 'Business Combinations'); require the partial recognition of gains and losses where the assets do not constitute a business, i.e. a gain or loss is recognized only to the extent of the unrelated investors' interests in that associate or joint venture. These requirements apply regardless of the legal form of the transaction, e.g. whether the sale or contribution of assets occur by an investor transferring shares in a subsidiary that holds the assets (resulting in loss of control of the subsidiary), or by the direct sale of the assets themselves.

The above amendments and improvements do not have a material impact on the financial statements.

g) Standards and amendments to approved published standards that are not yet effective and not considered relevant to the Company

There are other standards and amendments to published standards that are mandatory for accounting periods beginning on or after 01 July 2023 but are considered not to be relevant or do not have any significant impact on the Company's financial statements and are therefore not detailed in these financial statements.

2.2 Employee benefit

The main features of the schemes operated by the Company for its employees are as follows:

Provident fund

There is an approved contributory provident fund for employees of the Company. Equal monthly contributions are made both by the employees and the Company to the fund in accordance with the fund rules. The Company's contributions to the fund are charged to income currently.

Accumulating compensated absences

The Company provides for accumulating compensated absences, when the employees render service that increase their entitlement to future compensated absences.

2.3 Taxation

Current

Provision for current tax is based on the taxable income for the year determined in accordance with the prevailing law for taxation of income. The charge for current tax is calculated using prevailing tax rates or tax rates expected to apply to the profit for the year if enacted. The charge for current tax also includes adjustments, where considered necessary, to provision for tax made in previous years arising from assessments framed during the year for such years.

Deferred

Deferred tax is accounted for using the liability method in respect of all temporary differences arising from differences between the carrying amount of assets and liabilities in the financial statements and the corresponding tax bases used in the computation of the taxable profit. Deferred tax liabilities are generally recognized for all taxable temporary differences and deferred tax assets to the extent that it is probable that taxable profits will be available against which the deductible temporary differences, unused tax losses and

2023

tax credits can be utilized.

Deferred tax is calculated at the rates that are expected to apply to the period when the differences reverse based on tax rates that have been enacted or substantively enacted by the reporting date. Deferred tax is charged or credited in the statement of profit or loss, except to the extent that it relates to items recognized in other comprehensive income or directly in equity. In this case, the tax is also recognized in other comprehensive income or directly in equity, respectively.

2.4 Functional and presentation currency

Items included in the financial statements of the Company are measured using the currency of the primary economic environment in which the Company operates (the functional currency). The financial statements are presented in Pak Rupees, which is the Company's functional and presentation currency.

2.5 Foreign currency transactions and translation

All monetary assets and liabilities in foreign currencies are translated into Pak Rupees at exchange rates prevailing at the reporting date. Transactions in foreign currencies are translated into Pak Rupees at exchange rates prevailing at the dates of the transactions. Foreign exchange gains and losses resulting from the settlement of such transactions and from the translation at year end exchange rates of monetary assets and liabilities denominated in foreign currencies are charged or credited to statement of profit or loss. Non-monetary assets and liabilities that are measured in terms of historical cost in a foreign currency are translated into Pak Rupees at exchange rates prevailing at the date of transaction. Non-monetary assets and liabilities denominated in foreign currency that are stated at fair value are translated into Pak Rupees at exchange rates prevailing at the date of transaction.

2.6 Property, plant, equipment and depreciation

Property, plant and equipment except freehold land and capital work-in-progress are stated at cost less accumulated depreciation and any identified impairment loss. Cost in relation to certain property, plant and equipment signifies historical cost, borrowing cost pertaining to erection / construction period of qualifying assets and other directly attributable cost of bringing the asset to working condition. Freehold land and capital work-in-progress are stated at cost less any identified impairment loss. All expenditure connected with specific assets incurred during installation and construction period are carried under capital work-in-progress. These are transferred to operating fixed assets as and when these are available for use.

Subsequent costs are included in the asset's carrying amount or recognized as a separate asset, as appropriate, only when it is probable that future economic benefits associated with the item will flow to the Company and cost of the item can be measured reliably. All other repair and maintenance costs are charged to income during the period in which they are incurred.

Depreciation

Depreciation on all operating fixed assets, other than standby generators and power generation equipment, is charged to income on the reducing balance method so as to write off the cost / depreciable amount of the assets over their estimated useful lives at the rates given in Note 14.1. Depreciation on additions is charged from the month in which the assets are available for use upto the month prior to disposal. Depreciation on standby generators is charged on the basis of number of hours used. Depreciation on power generation equipment is charged to income on the straight-line method so as to write off the cost / depreciable amount of the power generation equipment over its estimated useful life at the rate given in Note 14.1. The assets' residual values and useful lives are reviewed at each financial year end and adjusted if impact on depreciation is significant.

De-recognition

An item of property, plant and equipment is derecognized upon disposal or when no future economic benefits are expected from its use or disposal. Any gain or loss arising on derecognition of the asset (calculated as the

9 2023

difference between the net disposal proceeds and carrying amount of the asset) is included in the statement of profit or loss in the year the asset is derecognized.

2.7 Right-of-use assets

A right-of-use asset is recognized at the commencement date of a lease. The right-of-use asset is measured at cost less accumulated depreciation and accumulated impairment losses (if any). Cost comprises of the initial amount of the lease liability, adjusted for, as applicable, any lease payments made at or before the commencement date net of any lease incentives received, any initial direct costs incurred, and, except where included in the cost of inventories, an estimate of costs expected to be incurred for dismantling and removing the underlying asset, and restoring the site or asset.

Right-of-use assets are depreciated on a straight-line basis over the unexpired period of the lease or the estimated useful life of the asset, whichever is shorter. Where the Company expects to obtain ownership of the leased asset at the end of the lease term, the depreciation is charged over its estimated useful life. Right-of use assets are subject to impairment or adjusted for any re-measurement of lease liabilities.

The Company has elected not to recognize a right-of-use asset and corresponding lease liability for short-term leases with terms of 12 months or less and leases of low-value assets. Lease payments on these assets are charged to income as incurred.

2.8 Lease liabilities

A lease liability is recognized at the commencement date of a lease. The lease liability is initially recognized at the present value of the lease payments to be made over the term of the lease, discounted using the interest rate implicit in the lease or, if that rate cannot be readily determined, the Company's incremental borrowing rate. Lease payments comprise of fixed payments less any lease incentives receivable, variable lease payments that depend on an index or a rate, amounts expected to be paid under residual value guarantees, exercise price of a purchase option when the exercise of the option is reasonably certain to occur, and any anticipated termination penalties. The variable lease payments that do not depend on an index or a rate are expensed in the period in which they are incurred.

Lease liabilities are measured at amortised cost using the effective interest method. The carrying amounts are re-measured if there is a change in the following: future lease payments arising from a change in an index or a rate used; residual guarantee; lease term; certainty of a purchase option and termination penalties. When a lease liability is re-measured, an adjustment is made to the corresponding right-of-use asset, or to statement of profit or loss if the carrying amount of the right-of-use asset is fully written down.

2.9 Intangible assets

Intangible assets, which are non-monetary assets without physical substance, are recognized at cost, which comprise purchase price, non-refundable purchase taxes and other directly attributable expenditures relating to their implementation and customization. After initial recognition, an intangible asset is carried at cost less accumulated amortization and impairment losses, if any. Intangible assets are amortized from the month, when these assets are available for use, using the straight line method, whereby the cost of the intangible asset is amortized over its estimated useful life over which economic benefits are expected to flow to the Company. The useful life and amortization method are reviewed and adjusted, if appropriate, at each reporting date.

2.10 Ijarah transactions

Ujrah (lease) payments are recognized as expenses in statement of profit or loss on a straight-line basis over the ljarah term unless another systematic basis is representative of the time pattern of the user's benefit even if the payments are not on that basis.

2.11 Investments and other financial assets

a) Classification

The Company classifies its financial assets in the following measurement categories:

- those to be measured subsequently at fair value (either through other comprehensive income, or through profit or loss), and
- those to be measured at amortized cost

The classification depends on the Company's business model for managing the financial assets and the contractual terms of the cash flows.

For assets measured at fair value, gains and losses will either be recorded in profit or loss or other comprehensive income. For investments in debt instruments, this will depend on the business model in which the investment is held. For investments in equity instruments, this will depend on whether the Company has made an irrevocable election at the time of initial recognition to account for the equity investment at fair value through other comprehensive income. The Company reclassifies debt investments when and only when its business model for managing those assets changes.

b) Measurement

At initial recognition, the Company measures a financial asset at its fair value plus, in the case of a financial asset not at fair value through profit or loss, transaction costs that are directly attributable to the acquisition of the financial asset. Transaction costs of financial assets carried at fair value through profit or loss are expensed in profit or loss.

Financial assets with embedded derivatives are considered in their entirety when determining whether their cash flows are solely payment of principal and interest.

Debt instruments

Subsequent measurement of debt instruments depends on the Company's business model for managing the asset and the cash flow characteristics of the asset. There are three measurement categories into which the Company classifies its debt instruments:

Amortized cost

Financial assets that are held for collection of contractual cash flows where those cash flows represent solely payments of principal and interest are measured at amortised cost. Interest income from these financial assets is included in other income using the effective interest rate method. Any gain or loss arising on derecognition is recognised directly in profit or loss and presented in other income / (other expenses) together with foreign exchange gains and losses. Impairment losses are presented as separate line item in the statement of profit or loss.

Fair value through other comprehensive income (FVTOCI)

Financial assets that are held for collection of contractual cash flows and for selling the financial assets, where the assets' cash flows represent solely payments of principal and interest, are measured at FVTOCI. Movements in the carrying amount are taken through other comprehensive income, except for the recognition of impairment losses (and reversal of impairment losses), interest income and foreign exchange gains and losses which are recognised in profit or loss. When the financial asset is derecognised, the cumulative gain or loss previously recognised in other comprehensive income is reclassified from equity to profit or loss and recognised in other income / (other expenses). Interest income from these financial assets is included in other income using the effective interest rate method. Foreign exchange gains and losses are presented in other income / (other expenses) and impairment

losses are presented as separate line item in the statement of profit or loss.

Fair value through profit or loss (FVTPL)

Assets that do not meet the criteria for amortised cost or FVTOCI are measured at FVTPL. A gain or loss on a debt instrument that is subsequently measured at FVTPL is recognised in profit or loss and presented net within other income / (other expenses) in the period in which it arises.

Equity instruments

The Company subsequently measures all equity investments at fair value for financial instruments quoted in an active market, the fair value corresponds to a market price (level 1). For financial instruments that are not quoted in an active market, the fair value is determined using valuation techniques including reference to recent arm's length market transactions or transactions involving financial instruments which are substantially the same (level 2), or discounted cash flow analysis including, to the greatest possible extent, assumptions consistent with observable market data (level 3).

Fair value through other comprehensive income (FVTOCI)

Where the Company's management has elected to present fair value gains and losses on equity investments in other comprehensive income, there is no subsequent reclassification of fair value gains and losses to profit or loss. Impairment losses (and reversal of impairment losses) on equity investments measured at FVTOCI are not reported separately from other changes in fair value.

Fair value through profit or loss

Changes in the fair value of equity investments at fair value through profit or loss are recognised in other income / (other expenses) in the statement of profit or loss as applicable.

Dividends from such investments continue to be recognised in profit or loss as other income when the Company's right to receive payments is established.

2.12 Financial liabilities – classification and measurement

Financial liabilities are classified as measured at amortized cost or FVTPL. A financial liability is classified as at FVTPL if it is classified as held-for-trading, it is a derivative or it is designated as such on initial recognition. Financial liabilities at FVTPL are measured at fair value and net gains and losses, including any interest expense, are recognized in profit or loss. Other financial liabilities are subsequently measured at amortized cost using the effective interest method. Interest expense and foreign exchange gains and losses are recognized in statement of profit or loss. Any gain or loss on de-recognition is also included in profit or loss.

2.13 Impairment of financial assets

The Company recognizes loss allowances for ECLs on:

- Financial assets measured at amortized cost;
- Debt investments measured at FVOCI; and
- Contract assets.

The Company measures loss allowances at an amount equal to lifetime ECLs, except for the following, which are measured at 12-month ECLs:

- Debt securities that are determined to have low credit risk at the reporting date; and
- Other debt securities and bank balances for which credit risk (i.e. the risk of default occurring over the expected life of the financial instrument) has not increased significantly since initial recognition.



12-month ECLs are the portion of ECLs that result from default events that are possible within the 12 months after the reporting date (or a shorter period if the expected life of the instrument is less than 12 months).

When determining whether the credit risk of a financial asset has increased significantly since initial recognition and when estimating ECLs, the Company considers reasonable and supportable information that is relevant and available without undue cost or effort. This includes both quantitative and qualitative information and analysis, based on the Company's historical experience and informed credit assessment and including forward-looking information.

The Company assumes that the credit risk on a financial asset has increased significantly if it is more than past due for a reasonable period of time. Lifetime ECLs are the ECLs that result from all possible default events over the expected life of a financial instrument. 12-month ECLs are the portion of ECLs that result from default events that are possible within the 12 months after the reporting date (or a shorter period if the expected life of the instrument is less than 12 months). The maximum period considered when estimating ECLs is the maximum contractual period over which the Company is exposed to credit risk.

The Company has elected to measure loss allowances for trade debts using IFRS 9 simplified approach and has calculated ECLs based on lifetime ECLs. The Company has established a matrix that is based on the Company's historical credit loss experience, adjusted for forward-looking factors specific to the debtors and the economic environment. When determining whether the credit risk of a financial asset has increased significantly since initial recognition and when estimating ECLs, the Company considers reasonable and supportable information that is relevant and available without undue cost or effort. This includes both quantitative and qualitative information and analysis, based on the Company's historical experience and informed credit assessment including forward-looking information.

Loss allowances for financial assets measured at amortized cost are deducted from the gross carrying amount of the assets.

The gross carrying amount of a financial asset is written off when the Company has no reasonable expectations of recovering of a financial asset in its entirety or a portion thereof. The Company individually makes an assessment with respect to the timing and amount of write-off based on whether there is a reasonable expectation of recovery. The Company expects no significant recovery from the amount written off. However, financial assets that are written off could still be subject to enforcement activities in order to comply with the Company's procedures for recovery of amounts due.

At each reporting date, the Company assesses whether financial assets carried at amortised cost and debt securities at FVTOCI are credit-impaired. A financial asset is 'credit-impaired' when one or more events that have a detrimental impact on the estimated future cash flows of the financial asset have occurred.

Evidence that a financial asset is credit-impaired includes the following observable data:

- significant financial difficulty of the debtor;
- a breach of contract such as a default;
- the restructuring of a loan or advance by the Company on terms that the Company would not consider otherwise;
- it is probable that the debtor will enter bankruptcy or other financial reorganization; or
- the disappearance of an active market for a security because of financial difficulties.

2.14 De-recognition of financial assets and financial liabilities

a) Financial assets

The Company derecognizes a financial asset when the contractual rights to the cash flows from the asset expire, or it transfers the rights to receive the contractual cash flows in a transaction in which substantially all of the risks and rewards of ownership of the financial asset are transferred, or it neither transfers nor retains substantially all of the risks and rewards of ownership and does not retain control over the transferred asset. Any interest in such derecognized financial assets that is created or retained by the Company is recognized

as a separate asset or liability.

b) Financial liabilities

The Company derecognizes a financial liability (or a part of financial liability) from its statement of financial position when the obligation specified in the contract is discharged or cancelled or expires.

2.15 Offsetting of financial instruments

Financial assets and financial liabilities are set off and the net amount is reported in the financial statements when there is a legal enforceable right to set off and the Company intends either to settle on a net basis or to realize the assets and to settle the liabilities simultaneously.

2.16 Investment in subsidiaries

Investments in subsidiary companies are stated at cost less impairment loss, if any, in accordance with the provisions of IAS 27 'Separate Financial Statements'.

2.17 Inventories

Inventories, except for stock-in-transit and waste stock, are stated at lower of cost and net realizable value. Cost is determined as follows:

Stores, spare parts and loose tools

Usable stores, spare parts and loose tools are valued principally at weighted average cost, while items considered obsolete are carried at nil value. Items-in-transit are valued at cost comprising invoice value plus other charges paid thereon.

Stock-in-trade

Cost of raw materials is measured using the weighted average cost formula.

Cost of work-in-process and finished goods comprise cost of direct material, labour and appropriate manufacturing overheads. Cost of goods purchased for resale is based on first-in-first-out (FIFO) cost formula.

Materials-in-transit are stated at cost comprising invoice values plus other charges paid thereon. Waste stock is valued at net realizable value.

Net realizable value signifies the estimated selling price in the ordinary course of business less the estimated costs of completion and the estimated costs necessary to make the sale.

2.18 Trade debts and other receivables

Trade debts are initially recognised at fair value and subsequently measured at amortised cost using the effective interest method, less any allowance for expected credit losses.

Other receivables are recognised at amortised cost, less any allowance for expected credit losses.

2.19 Non-current assets (or disposal groups) held for sale

Non-current assets (or disposal groups) are classified as assets held for sale when their carrying amount is to be recovered principally through a sale transaction and a sale is considered highly probable. They are stated at the lower of carrying amount and fair value less costs to sell.

2.20 Borrowings

Financing and borrowings are recognized initially at fair value and are subsequently stated at amortized cost. Any difference between the proceeds and the redemption value is recognized in the statement of profit or loss over the period of the borrowings using the effective interest method.

2.21 Borrowing cost

Borrowing costs are recognized as expense in the period in which these are incurred except to the extent of borrowing costs that are directly attributable to the acquisition, construction or production of a qualifying asset. Such borrowing costs, if any, are capitalized as part of cost of that asset.

2.22 Share capital

Ordinary shares are classified as share capital. Incremental costs directly attributable to the issue of new shares are shown in equity as a deduction, net of tax.

2.23 Trade and other payables

Liabilities for trade and other amounts payable are initially recognized at fair value, which is normally the transaction cost and subsequently measured at amortized cost using the effective interest method.

2.24 Revenue recognition

Sale of goods

Revenue from the sale of goods is recognised at the point in time when the customer obtains control of the goods, which is generally at the time of delivery.

Processing services

The Company provides processing services to local customers. These services are sold separately and the Company's contract with the customer for services constitute a single performance obligation.

Revenue from services is recognized at the point in time, generally at the time of dispatch. There are no terms giving rise to variable consideration under the Company's contracts with its customers.

Interest

Interest income is recognised as interest accrues using the effective interest method. This is a method of calculating the amortised cost of a financial asset and allocating the interest income over the relevant period using the effective interest rate, which is the rate that exactly discounts estimated future cash receipts through the expected life of the financial asset to the net carrying amount of the financial asset.

Dividend

Dividend on equity investments is recognized when right to receive the dividend is established.

Sale of electricity

Revenue from sale of electricity is recognized at the time of transmission.

2.25 Contract assets

Contract assets arise when the Company performs its performance obligations by transferring goods to a customer before the customer pays its consideration or before payment is due. Contract assets are treated as financial assets for impairment purposes.

2.26 Customer acquisition costs

Customer acquisition costs are capitalised as an asset where such costs are incremental to obtaining a contract with a customer and are expected to be recovered. Customer acquisition costs are amortised on a straight-line basis over the term of the contract.

Costs to obtain a contract that would have been incurred regardless of whether the contract was obtained or which are not otherwise recoverable from a customer are expensed as incurred to profit or loss. Incremental costs of obtaining a contract where the contract term is less than one year is immediately expensed to profit or loss.

2.27 Customer fulfilment costs

Customer fulfilment costs are capitalised as an asset when all the following are met: (i) the costs relate directly to the contract or specifically identifiable proposed contract; (ii) the costs generate or enhance resources of the Company that will be used to satisfy future performance obligations; and (iii) the costs are expected to be recovered. Customer fulfilment costs are amortised on a straight-line basis over the term of the contract.

2.28 Right of return assets

Right of return assets represents the right to recover inventory sold to customers and is based on an estimate of customers who may exercise their right to return the goods and claim a refund. Such rights are measured at the value at which the inventory was previously carried prior to sale, less expected recovery costs and any impairment.

2.29 Contract liabilities

Contract liability is the obligation of the Company to transfer goods to a customer for which the Company has received consideration from the customer. If a customer pays consideration before the Company transfers goods, a contract liability is recognized when the payment is made. Contract liabilities are recognized as revenue when the Company performs its performance obligations under the contract.

2.30 Refund liabilities

Refund liabilities are recognised where the Company receives consideration from a customer and expects to refund some, or all, of that consideration to the customer. A refund liability is measured at the amount of consideration received or receivable for which the Company does not expect to be entitled and is updated at the end of each reporting period for changes in circumstances. Historical data is used across product lines to estimate such returns at the time of sale based on an expected value methodology.

2.31 Provisions

Provisions are recognized when the Company has a legal or constructive obligation as a result of past events and it is probable that an outflow of resources embodying economic benefits will be required to settle the obligations and a reliable estimate of the amount can be made.

2.32 Earnings per share

The Company presents earnings per share (EPS) data for its ordinary shares. EPS is calculated by dividing the profit or loss attributable to ordinary shareholders of the Company by the weighted average number of ordinary shares outstanding during the year.

2.33 Contingent assets

Contingent assets are disclosed when the Company has a possible asset that arises from past events and whose existence will only be confirmed by the occurrence or non-occurrence of one or more uncertain future events not wholly within the control of the Company. Contingent assets are not recognized until their



realization becomes certain.

2.34 Contingent liabilities

Contingent liability is disclosed when the Company has a possible obligation as a result of past events whose existence will only be confirmed by the occurrence or non-occurrence of one or more uncertain future events not wholly within the control of the Company. Contingent liabilities are not recognized, only disclosed, unless the possibility of a future outflow of resources is considered remote. In the event that the outflow of resources associated with a contingent liability is assessed as probable, and if the size of the outflow can be reliably estimated, a provision is recognized in the financial statements.

2.35 Impairment of non-financial assets

Assets that have an indefinite useful life are not subject to depreciation and are tested annually for impairment. Assets that are subject to depreciation are reviewed for impairment at each statement of financial position date or whenever events or changes in circumstances indicate that the carrying amount may not be recoverable. An impairment loss is recognized for the amount for which assets carrying amount exceeds its recoverable amount. Recoverable amount is the higher of an asset's fair value less costs to sell and value in use. For the purposes of assessing impairment, assets are grouped at the lowest levels for which there are separately identifiable cash flows (cash-generating units). Non-financial assets that suffered an impairment are reviewed for possible reversal of the impairment at each reporting date. Reversals of the impairment losses are restricted to the extent that the asset's carrying amount does not exceed the carrying amount that would have been determined, net of depreciation or amortization, if impairment losses had not been recognized. An impairment loss or reversal of impairment loss is recognized in the statement of profit or loss.

2.36 Derivative financial instruments

Derivatives are initially recognized at fair value. Any directly attributable transaction costs are recognized in the statement of profit or loss as incurred. They are subsequently remeasured at fair value on regular basis and at each reporting date as a minimum, with all their gains and losses, realized and unrealized, recognized in the statement of profit or loss.

2.37 Cash and cash equivalents

Cash and cash equivalents are carried in the statement of financial position at book value which approximates their fair value. For the purpose of statement of cash flows, cash and cash equivalents comprise cash in hand, cash at banks on current, saving and deposit accounts, other short term highly liquid instruments that are readily convertible to known amounts of cash and which are subject to an insignificant risk of changes in value.

2.38 Segment reporting

Segment reporting is based on the operating (business) segments of the Company. An operating segment is a component of the Company that engages in business activities from which it may earn revenues and incur expenses, including revenues and expenses that relate to the transactions with any of the Company's other components. An operating segment's operating results are reviewed regularly by the chief executive to make decisions about resources to be allocated to the segment and assess its performance, and for which discrete financial information is available.

Segment results that are reported to the chief executive include items directly attributable to a segment as well as those that can be allocated on a reasonable basis. Those incomes, expenses, assets, liabilities and other balances which cannot be allocated to a particular segment on a reasonable basis are reported as unallocated.

The Company has following reportable business segments. Spinning – Zone 1 (Unit No.1 and 5), Zone 2 (Unit No. 4, 7 and 8) and Zone 3 (Unit No. 2, 3 and 6) (Producing different quality of yarn using natural and artificial

fibres), Weaving – Unit 1 and 2 (Producing different quality of greige fabric using yarn), Processing and Home Textile (Processing greige fabric for production of printed and dyed fabric and manufacturing of home textile articles) and Power Generation (Generating and distributing power).

Transactions among the business segments are recorded at arm's length prices using admissible valuation methods. Inter segment sales and purchases are eliminated from the total.

2.39 Government grants

Grants from the government are recognised at their fair value where there is a reasonable assurance that the grant will be received and the Company will comply with all attached conditions.

Government grants relating to costs are deferred and recognised in the profit or loss over the period necessary to match them with the costs that they are intended to compensate.

Government grants relating to the purchase of property, plant and equipment are included in non-current liabilities as deferred income and are credited to profit or loss over the expected lives of the related assets.

2.40 Dividend and other appropriations

Dividend distribution to the ordinary shareholders is recognized as a liability in the Company's financial statements in period in which the dividends are declared and other appropriations are recognized in the period in which these are approved by the Board of Directors.

2.41 Non-current assets (or disposal groups) held for distribution to owners

The Company measures a non-current asset (or disposal group) classified as held for distribution to owners at the lower of its carrying amount and fair value less costs to distribute. A non-current asset (or disposal group) is classified as held for distribution to owners when the Company is committed to distribute the asset (or disposal group) to the owners.

3. SHARE CAPITAL

3.1 AUTHORIZED SHARE CAPITAL

2023	2022		2023	2022
(Numbe	r of shares)		Rupees	Rupees
350,000,000	350,000,000	Ordinary shares of Rupees 10 each	3,500,000,000	3,500,000,000
20,000,000	20,000,000	Preference shares of Rupees 10 each	200,000,000	200,000,000
370,000,000	370,000,000		3,700,000,000	3,700,000,000

3.2 ISSUED, SUBSCRIBED AND PAID-UP SHARE CAPITAL

2023 (Number	2022 of shares)		2023 Rupees	2022 Rupees
134,655,321 104,239,443 1,224,265	134,655,321 104,239,443 1,224,265	Ordinary shares of Rupees 10 each fully paid in cash Ordinary shares of Rupees 10 each issued as fully paid bonus shares Ordinary shares of Rupees 10 each issued as fully paid for consideration other than cash to members of Umer Fabrics Limited as per the Scheme of Arrangement as approved by the Honourable Lahore High Court, Lahore	1,346,553,210 1,042,394,430 12,242,650	1,346,553,210 1,042,394,430 12,242,650
240,119,029	240,119,029		2,401,190,290	2,401,190,290



		2023 Rupees	2022 Rupees
4.	RESERVES		
	Composition of reserves is as follows:		
	Capital reserve		
	Share premium (Note 4.1)	600,553,890	600,553,890
	Revenue reserves		
	General reserve	1,629,221,278	1,629,221,278
	Unappropriated profit	16,077,157,933	19,912,419,957
		17,706,379,211	21,541,641,235
		18,306,933,101	22,142,195,125

4.1 This reserve can be utilized by the Company only for the purposes specified in section 81 of the Companies Act, 2017.

		2023 Rupees	2022 Rupees
5.	LONG TERM FINANCING		
	From banking companies / financial institutions - secured		
	Long term Ioans (Note 5.1) Long term musharaka (Note 5.2)	12,745,749,728 1,279,468,806 14,025,218,534	13,656,927,925 1,490,411,865 15,147,339,790
	Less: Current portion shown under current liabilities (Note 11)		
	Long term loans Long term musharaka	(1,321,160,103) (165,793,357) (1,486,953,460) 12,538,265,074	(1,475,478,198) (231,258,205) (1,706,736,403) 13,440,603,387

loans
term
Long

LENDER	2023	2022	RATE OF INTEREST PER ANNUM	NUMBER OF INSTALLMENTS	INTEREST REPRICING	INTEREST PAYABLE
	Rupees	Rupees				
MCB Bank Limited	100,000,000	120,000,000	SBP rate for LTFF + 1.00%	Sixteen equal half yearly instalments commenced on 13 August 2019 and and ion on 13 Eabruisty 2028 (Note 5 5)	I	Quarterly
MCB Bank Limited	40,250,000	50,312,500	SBP rate for LTFF + 1.00%	states events on the routing source of the s	ı	Quarterly
MCB Bank Limited	I	129,800,000	SBP rate for LTFF+ 1.25%	ending on zz oune zozi . (Note 5.0) The equal half yearly instalments commenced on 18 October 2017 and moded on 18 Andi 2003 (Mode E)	ı	Quarterly
MCB Bank Limited	2,000,000,000	2,000,000,000	3-months KIBOR + 0.2%	ended on 10 April 2025. (Note 3.3) Twenty equal quarterly instalments commencing on 11 February 2024 and andrian on 41 November 2008	Quarterly	Quarterly
Allied Bank Limited	132,187,500	161,562,500	SBP rate for LTFF + 1.00%	and entang on 11 November 2020. Thirty two equal quarterly instalments commenced on 24 February 2019 and andreas on 20 Monomber 2007 (Mass E.S.)	ı	Quarterly
Allied Bank Limited	78,196,875	94,659,375	SBP rate for LTFF + 1.00%	and entang on £4 workinger 2027. (Note 3.2) Thirty two equal quarterly instalments commenced on 18 April 2019 and andreas on 18 Low and 2028. (Note 5.5)	ı	Quarterly
Allied Bank Limited	232,156,250	281,031,250	SBP rate for LTFF + 1.00%	and entants on 10 variatery 2020. (Note 5.3) Thirty two equal quarterly instalments commenced on 19 April 2019 and andrino on 10 January 2028. (Note 5.5)	ı	Quarterly
Allied Bank Limited	56,762,500	68,712,500	SBP rate for LTFF + 1.00%	entry equal quarterly installments commenced on 21 May 2017 and providents of the section of the	·	Quarterly
Allied Bank Limited	73,625,000	88,350,000	SBP rate for LTFF + 1.00%	ending on 2 in condary 2020. (Note 5.3.) Thirty two equal quarterly instalments commenced on 03 July 2019 and Andrino n03 Aning 2028. (Note 5.5.)	·	Quarterly
Allied Bank Limited	55,863,061	61,642,000	SBP rate for LTFF + 1.00%	Directing on compared quarkers of the commenced on 01 December 2022 and on the Commenced on 01 December 2022	ı	Quarterly
Allied Bank Limited	94,877,125	104,692,000	SBP rate for LTFF+ 1.00%	and entants on or optication 2000. Thirty two equal quarterity instalments commenced on 01 December 2022 and and into on 01 Sentember 2020	·	Quarterly
Allied Bank Limited	17,017,834	18,778,300	SBP rate for LTFF+ 1.00%	Thirdy two equal quarter instances. Thirdy two equal quarter instances commenced on 01 December 2022 and and incore of 12 Contractions 2020	ı	Quarterly
Allied Bank Limited	29,004,532	32,005,000	SBP rate for LTFF+ 1.00%	and entangion of september 2000. Thirty two equal quarterity instalments commenced on 01 December 2022	ı	Quarterly
Allied Bank Limited	13,567,468	14,971,000	SBP rate for LTFF+ 1.00%	and entants on or option 2000. Thirty two equal quarterly instalments commenced on 01 December 2022 and and income the Constants 2020	ı	Quarterly
Allied Bank Limited	61,544,906	67,911,620	SBP rate for LTFF+ 1.00%	and entants on or september 2000. Thirty two equal quarterly instalments commenced on 01 December 2022 and and income the Constants 2020	ı	Quarterly
Allied Bank Limited	I	55,555,560	SBP rate for LTFF+ 1.00%	and ending on or september 2000. Nine equal half yearly instalments commenced on 25 August 2017 and ended on 26 Aururst 2022 (Norie 5.5)	ı	Quarterly
Allied Bank Limited	812,500,000	1,000,000,000	3-months KIBOR + 0.18%	Streen equal quarterity instalments commenced on 30 September 2022	Quarterly	Quarterly
Allied Bank Limited	1,000,000,000	1,000,000,000	3-months KIBOR + 0.10%	and entaining on so outlie 2020. Twenty four equal protection instalments commencing on 24 August 2024	Quarterly	Quarterly
Askari Bank Limited	74,700,000	91,300,000	SBP rate for LTFF + 1.00%	and enturing on ter way 2000. Forth equal quarterly instalments commenced on 02 February 2017 and	ı	Quarterly
Askari Bank Limited	9,000,000	11,000,000	SBP rate for LTFF + 1.00%	ending on us Noveriber 2021. (Note 3.3) Forty equal quarterly instalments commenced on 04 February 2017 and	ı	Quarterly
Askari Bank Limited	67,500,000	82,500,000	SBP rate for LTFF + 1.00%	ending on 04 Noveriber 2021. (Note 3.3) Forty equal quarterly instalments commenced on 08 March 2017 and	ı	Quarterly
Askari Bank Limited	63,460,000	76,820,000	SBP rate for LTFF + 1.00%	ending on us becamper 2027. (Note 3.3) Forty equal quarterly instalments commenced on 22 June 2017 and	ı	Quarterly
Askari Bank Limited	3,100,000	3,720,000	SBP rate for LTFF + 1.00%	ending on zz iwatori zozo, (vote 5.3) Porty equal quarterly instalments commenced on 12 September 2017 and and incomental fund 2028, Abria 6 5.	ı	Quarterly
Askari Bank Limited	29,400,000	35,000,000	SBP rate for LTFF + 1.00%	enter entering on the outer 2022, (Note 5.2) Porty equal quarterly instalments commenced on 04 October 2017 and oncline on 04 Indiv 2028 (Note 5.5)	·	Quarterly
Askari Bank Limited	10,000,000	12,000,000	SBP rate for LTFF + 1.00%	Forty equal quarterly instalments commenced on 26 August 2017 and ending on 26 May 2028. (Note 5.5)	·	Quarterly

60 Nishat (Chunian) Limited

5.1

2023

LENDER	2023	2022	RATE OF INTEREST PER ANNUM	NUMBER OF INSTALLMENTS	INTEREST REPRICING	INTEREST PAYABLE
	Rupees	Rupees				
Askari Bank Limited	58,900,000	70,680,000	SBP rate for LTFF + 1.00%	Forty equal quarterly instalments commenced on 26 August 2017	ı	Quarterly
Antoni Dont Limitod	000 228 6	0 150 100	CDD 1000 for 1 TEE 1 1 000/	and ending on 26 May 2028. (Note 5.5)		Charles C
	2,000,110,2	0,404,400		Forty equal quarterly instantients continuenced on 20 August 2017 and ending on 26 May 2028. (Note 5.5)	ı	and telly
Askari Bank Limited	10,657,500	12,687,500	SBP rate for LTFF + 1.00%	Forty equal quarterly instalments commenced on 04 October 2017 and ending on 04 July 2028. (Note 5.5)	·	Quarterly
Askari Bank Limited	118,000,000	141,600,000	SBP rate for LTFF + 1.00%	Forty equal quarterly instalments commenced on 26 August 2017 and		Quarterly
Askari Bank Limited	246,807,000	283,371,000	SBP rate for LTFF + 1.00%	Forty equal quarterly instalments commenced on 12 May 2021 and		Quarterly
Bank Alfalah Limited (Note 5.8)	1,221,919,577	1,142,637,394	SBP rate for TERF + 2.00%	ending on 12 February 2031. (Note 5.5) Five hundred and seventy six unequal instalments commencing on	ı	Quarterly
Pak Kuwait Investment Company	254,718,850	271,704,850	SBP rate for LTFF + 1.00%	26 August 2023 and ending on 22 April 2032. Twenty equal quarterly instalments commenced on 05 January 2023	ı	Quarterly
(Private) Limited Pak Kuwait Investment Company (Deiroth) Limited	13,515,950	14,417,950	SBP rate for LTFF + 1.00%	and ending on U5 October 2027. Thirty two equal quarterly instalments commenced on 05 January 2023	ı	Quarterly
Private) Limited Habib Bank Limited	200,000,000	600,000,000	3-months KIBOR + 0.50%	and entuing on 04 October 2030. Ten equal half yearly instalments commenced on 27 March 2018 and	Quarterly	Quarterly
Habib Bank Limited	I	144,378,095	6-months KIBOR + 0.90%	enuing on Lo Septender Loca: (Note 5.0) Nine equal half yearly instalments commenced on 02 November 2017 and anoded an D2 November 2020, More 6.6.	Half yearly	Quarterly
Habib Bank Limited	1,828,426,117	1,828,426,117	3-months KIBOR + 0.45%	Eighty unequal instantion commencing on 20 September 2024 and	Quarterly	Quarterly
Habib Bank Limited	350,956,713	350,956,713	SBP rate for LTFF + 1.00%	ending on 20 May 2032. Ninety six unequal instalments commencing on 03 June 2024 and	ı	Quarterly
Habib Bank Limited	215,133,503	215,133,503	SBP rate for LTFF + 1.00%	ending on 13 April 2032. Sisteen equal half yearly instalments commencing on 11 November 2024	ı	Quarterly
Habib Bank Limited (Note 5.6)	ı	93,180,163	SBP rate for refinance scheme for payment of	Eight equal quarterly instalments commenced on 01 January 2021 and ended on 01 October 2022.	ı	Quarterly
Habib Bank Limited	221,825,624	ı	salaries and wages + 1.00% 3-months KIBOR + 0.45%	Sixteen equal half yearly instalments commencing on 11 November 2024	Quarterly	Quarterly
Soneri Bank Limited	177,828,125	215,265,625	SBP rate for LTFF + 1.00%	and ending on 11 may 2002. Thirty two equal quarterly instalments commenced on 08 June 2019 and andian on 8 March 2008. March 5 51	ı	Quarterly
Soneri Bank Limited	138,750,000	166,500,000	SBP rate for LTFF + 1.00%	Thirty two equal quarkit is 225. (Note 5.2.) Thirty two equal quarkity instalments commenced on 06 July 2019 and	ı	Quarterly
National Bank of Pakistan	21,210,673	ı	SBP rate for LTFF + 1%	ending on to April 2023. (Note 5.3.) Forty equal quarterly instalments commencing on 30 June 2024 and endino no 31 March 2024	ı	Quarterly
National Bank of Pakistan	132,507,462	ı	3-months KIBOR + 1%	Forty equal quarterit 2004. Forty equal quarterity instalments commencing on 30 June 2024 and	Quarterly	Quarterly
United Bank Limited	2,000,000,000	2,000,000,000	1-month KIBOR + 0.25%	Twenty four equal quarterly instalments commencing on 31 March 2024 mod and an an 31 March 2024	Monthly	Quarterly
United Bank Limited (Note 5.8)	477,002,583	440,213,010	SBP rate for TERF + 1.25%	and entang on St. December 2023. Ninety six unequal instalments commencing on 08 October 2023 and and ion on 26 March 2032	ı	Quarterly
	12,745,749,728	13,656,927,925				

Long term musharaka

LENDER	2023	2022	RATE OF INTEREST PER ANNUM	NUMBER OF INSTALLMENTS	INTEREST REPRICING	INTEREST PAYABLE
	Rupees	Rupees				
Meezan Bank Limited	244,752,920	261,069,782	SBP rate for LTFF + 2.00%	Thirty two equal quarterly instalments commenced on 24 March 2023 and ending on 24 December 2030.		Quarterly
Meezan Bank Limited (Note 5.9)	381,669,745	388,997,350	SBP rate for ITERF + 2.75%	One hundred and twenty eight unequal instalments commenced on 30 March 2023 and ending on 28 May 2031.		Quarterly
Meezan Bank Limited	6,430,563	6,638,000	SBP rate for LTFF + 2.00%	Thirty two equal quarterly instalments commenced on 30 March 2023 and ending on 30 December 2030.	ı	Quarterly
Meezan Bank Limited	16,114,575	16,634,400	SBP rate for LTFF + 2.00%	Thirty two equal quarterly instalments commenced on 30 March 2023 and ending on 30 December 2030.	·	Quarterly
Meezan Bank Limited	11,597,972	11,972,100	SBP rate for LTFF + 2.00%	Thirty two equal quarterly instalments commenced on 30 March 2023 and ending on 30 December 2030.		Quarterly
Meezan Bank Limited	66,306,675	68,445,600	SBP rate for LTFF + 2.00%	Thirty two equal quarterly instalments commenced on 30 March 2023 and ending on 30 December 2030.	ı	Quarterly
Meezan Bank Limited	13,814,375	14,260,000	SBP rate for LTFF + 2.00%	Thirty two equal quarterly instalments commenced on 30 March 2023 and ending on 30 December 2030.		Quarterly
Meezan Bank Limited	110,277,366	113,834,700	SBP rate for LTFF + 2.00%	Thirty two equal quarterly instalments commenced on 30 March 2023 and ending on 30 December 2030.		Quarterly
Meezan Bank Limited	197,652,000	197,652,000	SBP rate for LTFF + 2.00%	Thirty two equal quarterly instalments commencing on 17 September 2023 and ending on 17 June 2031.	·	Quarterly
Meezan Bank Limited	52,998,400	52,998,400	SBP rate for LTFF + 1.50%	Thirty two equal quarterly instalments commencing on 27 October 2023 and ending on 27 July 2031.		Quarterly
MCB Islamic Bank Limited (Note 5.9)	177,854,215	167,423,709	SBP rate for ITERF + 1.50%	Ninety six unequal instalments commencing on 06 August 2023 and ending on 25 May 2031.		Quarterly
Faysal Bank Limited (Note 5.7)	1	184,612,066	SBP rate for Islamic refinance scheme for payment of salaries and wages + 1.00%	Eight equal quarterly instalments commenced on 30 March 2021 and ended on 30 December 2022.	ı	Quarterly
Faysal Bank Limited (Note 5.7)		5,873,758	SBP rate for Islamic refinance scheme for payment of salaries and wages + 1.25%	Eight equal quarterly instalments commenced on 30 March 2021 and ended on 30 December 2022.		Quarterly
	1,279,468,806	1,490,411,865				

Long term loans are secured by first joint pari passu hypothecation and equitable mortgage on all present and future fixed assets of the Company to the extent of Rupees 21,484.022 million (2022: Rupees 21,769.914 million). 5.3

Long term musharaka are secured by first joint pari passu hypothecation and equitable mortgage on all present and future fixed assets of the Company to the extent of Rupees 2,199.998 million (2022: Rupees 3,787.667 million). 5.4

These loans were obtained by the Company under SBP refinance scheme for payment of salaries and wages. These were recognized and measured in accordance with IFRS 9 'Financial Repayment period includes deferment of repayment of principal loan amount by one year in accordance with the State Bank of Pakistan BPRD Circular Letter No. 13 of 2020 dated 26 March 2020. 5.5

These loans were obtained by the Company under SBP Islamic refinance scheme for payment of salaries and wages. These were recognized and measured in accordance with IFRS 9 'Financial Instruments'. Fair value adjustment was recognized at discount rates ranging from 7.92% to 8.03% per annum. 5.7

These loans are obtained by the Company under SBP Temporary Economic Refinance Facility (TERF). These are recognized and measured in accordance with IFRS 9 'Financial Instruments'. Fair Instruments'. Fair value adjustment was recognized at discount rates ranging from 7.45% to 8.30% per annum. 5.8

These loans are obtained by the Company under SBP Islamic Temporary Economic Refinance Facility (ITERF). These are recognized and measured in accordance with IFRS 9 'Financial value adjustment is recognized at discount rates ranging from 8.23% to 14.27% per annum. 5.9

Instruments'. Fair value adjustment is recognized at discount rates ranging from 8.04% to 11.44% per annum.

		2023 Rupees	2022 Rupees
6.	LEASE LIABILITIES		
	Total lease liabilities Less: Current portion shown under current liabilities (Note 11)	132,734,414 (64,067,847) 68,666,567	90,649,683 (34,645,327) 56,004,356
6.1	Reconciliation of lease liabilities		
	Opening balance Add: Additions during the year Add: Interest accrued on lease liabilities (Note 33) Less: Impact of lease termination Less: Payments during the year Add: Impact of exchange loss Closing balance	90,649,683 98,087,096 13,591,883 (9,579,843) (63,584,826) 3,570,421 132,734,414	120,881,507 25,199,677 11,558,235 (9,925,725) (57,064,011) - 90,649,683
6.2	Maturity analysis of lease liabilities is as follows:		
	Upto 6 months 6-12 months 1-2 years More than 2 years Less: Future finance cost Present value of lease liabilities	39,346,353 40,286,404 43,484,847 37,229,387 160,346,991 (27,612,577) 132,734,414	25,456,747 18,022,544 35,564,384 31,071,655 110,115,330 (19,465,647) 90,649,683
6.3	Amounts recognised in the statement of profit or loss		
	Interest accrued during the year	13,591,883	11,558,235

6.4 Implicit rate against lease liabilities ranges from 7.97% to 21.41% (2022: 7.01% to 13.97%) per annum.

		2023 Rupees	2022 Rupees
7.	DEFERRED LIABILITIES		
	Gas Infrastructure Development Cess (GIDC) payable (Note 7.1) Deferred income - Government grant (Note 7.2)	677,389,719	832,798,931
7.1	Gas Infrastructure Development Cess (GIDC) Payable	677,389,719	832,798,931
	Opening balance Add: Adjustment due to impact of IFRS 9 (Note 33) Less: Adjustment during the year Closing balance Less: Current portion shown under current liabilities (Note 11)	450,872,207 267,980 (19,952,391) 431,187,796 (431,187,796) -	438,359,078 12,513,129 - 450,872,207 (450,872,207) -

7.1.1 This represents Gas Infrastructure Development Cess (GIDC) that was levied through GIDC Act, 2015. During the year ended 30 June 2021, Honourable Supreme Court of Pakistan upheld the GIDC Act, 2015 to be constitutional and intra vires. The Company has filed a review petition in Honourable Sindh High Court, Karachi which is pending adjudication. GIDC payable has been recognized at amortized cost in accordance with IFRS 9.

	2023 Rupees	2022 Rupees
7.2 Deferred income - Government grant		
Opening balance	978,592,879	190,585,195
Government grant recognized during the year	-	881,639,750
Less: Amortized during the year	(145,793,948)	(93,632,066)
Closing balance	832,798,931	978,592,879
Less: Current portion shown under current liabilities (Note 11)	(155,409,212)	(145,793,948)
	677,389,719	832,798,931

7.2.1 The State Bank of Pakistan (SBP), through its Circular No. 01 and 02 of 2020 dated 17 March 2020 and Circular No. 09 of 2020 dated 08 May 2020 introduced a Temporary Economic Refinance Facility (TERF) and Islamic Temporary Economic Refinance Facility (ITERF) for setting of new industrial units and for undertaking Balancing, Modernization and Replacement and / or expansion of projects / businesses and through Circular No. 06 of 2020 dated 10 April 2020 introduced a Refinance Scheme for payment of wages and salaries to the workers and employees of business concerns. These refinances were available through Banks / DFIs. One of the key feature of these refinance facilities was that borrowers could obtain loan at mark-up rates that are below normal lending rates. As per International Accounting Standard (IAS) 20 'Accounting for Government Grants and Disclosure of Government Assistance', the benefit of a Government loan at a below-market rate of interest is treated as a Government grant. The Company obtained these loans as disclosed in note 5 to the financial statements. In accordance with IFRS 9 'Financial Instruments', loans obtained under the refinance facilities were initially recognized at fair value which is the present value of loans proceeds received, discounted using prevailing market rates of interest for a similar instrument. Hence, the benefit of the below-market rate of interest has been measured as the difference between the initial carrying value of the loan determined in accordance with IFRS 9 and the proceeds received. This benefit is accounted for and presented as deferred grant in accordance with IAS 20. The grant is being amortized in the statement of profit or loss, in line with the recognition of interest expense the grant is compensating. There are no unfulfilled conditions or contingencies attached to this grant.

	2023 Rupees	2022 Rupees
TRADE AND OTHER PAYABLES		
Creditors Sindh infrastructure cess payable (Note 8.1) Accrued liabilities (Note 8.2) Contract liabilities - unsecured Securities from contractors - interest free and repayable on completion of contracts (Note 8.3) Retention money Income tax deducted at source Fair value of forward exchange contracts Payable to employees' provident fund trust	1,310,347,550 1,101,364,137 1,091,995,860 488,834,712 4,662,800 24,173,129 103,792,500 - - 8,300,503	897,665,689 746,149,339 1,984,432,850 162,118,230 4,811,800 35,022,362 32,340,410 154,046,505
Workers' profit participation fund (Note 8.4) Workers' welfare fund (Note 8.5) Others	- 35,663,768 53,787,773 4,222,922,732	428,478,677 35,663,769 73,242,572 4,553,972,203

8.

- 8.1 This represents provision for infrastructure cess imposed by the Province of Sindh through Sindh Finance Act, 1994 and its subsequent versions including the final version i.e. Sindh Development and Maintenance of Infrastructure Cess Act, 2017. The Company filed writ petition in Honourable Sindh High Court, Karachi whereby stay was granted and directions were given to provide bank guarantees in favour of Director Excise and Taxation, Karachi. The Honourable Sindh High Court, Karachi passed order dated 04 June 2021 against the Company and directed that bank guarantees should be encashed. Being aggrieved by the order, the Company along with others filed petitions for leave to appeal before Honourable Supreme Court of Pakistan against the Honourable Sindh High Court's judgment in relation to Sindh infrastructure development cess. On 01 September 2021, after hearing the petitioners, the Honourable Supreme Court dictated the order in open court granting leave to appeal to the petitioners and restraining the Sindh Government from encashing the bank guarantees furnished in pursuance of the interim orders passed by the Honourable Sindh High Court. The Honourable Supreme Court also direct the release of future consignments subject to furnishing of bank guarantees for the disputed amount.
- 8.2 Reversal of excess provisions in respect of previous years amounting to Rupees 202.380 million.
- **8.3** These deposits were utilized for the purpose of business in accordance with the terms of written agreements with contractors and customers.

	2023 Rupees	2022 Rupees
8.4 Workers' profit participation fund		
Opening balance	428,478,677	308,123,188
Add: Interest for the year (Note 33)	1,408,698	20,851,237
Add: Adjustment during the year	20,112,625	-
Add: Provision for the year (Note 31)	-	428,478,680
	450,000,000	757,453,105
Less: Payments during the year	(450,000,000)	(328,974,428)
Closing balance	-	428,478,677

8.4.1 The Company retains workers' profit participation fund for its business operations till the date of allocation to workers. Interest is paid at prescribed rate under the Companies Profits (Workers Participation) Act, 1968 on funds utilized by the Company till the date of allocation to workers.

	2023	2022
	Rupees	Rupees
8.5 Workers' welfare fund		
Opening balance	35,663,768	35,061,596
Add: Provision for the year (Note 31)	-	602,172
Closing balance	35,663,768	35,663,768
9. ACCRUED MARK-UP / PROFIT		
Long term financing	452,367,077	199,540,765
Short term borrowings	944,942,268	313,401,083
	1,397,309,345	512,941,848

	2023 Rupees	2022 Rupees
10. SHORT TERM BORROWINGS		
From banking companies - secured		
Short term running finances (Notes 10.1 and 10.2) Export finances - Preshipment / SBP refinance (Notes 10.1 and 10.3) Other short term finances (Notes 10.1 and 10.4) Murabaha finance (Notes 10.1 and 10.5)	13,058,819,675 7,027,349,773 7,400,000,000 395,548,396 27,881,717,844	3,049,797,496 3,874,638,840 5,900,000,000 119,573,561 12,944,009,897

10.1 These finances are obtained from banking companies under mark-up / profit arrangements and are secured by hypothecation of all present and future current assets of the Company to the extent of Rupees 46,660 million) and ranking charge on all present and future current assets of the Company to the extent of Rupees 16,001 million (2022: Rupees 7,467 million). These form part of total credit facilities of Rupees 42,315 million (2022: Rupees 39,615 million).

- **10.2** The effective rates of mark-up range from 14.55% to 23.08% (2022: 7.70% to 15.31%) per annum.
- **10.3** The effective rates of mark-up on Pak Rupee finances and US Dollar finances range from 9.10% to 21.69% (2022: 1.00% to 11.13%) per annum and 1.00% to 2.50% (2022: 0.75% to 0.85%) respectively.
- **10.4** The effective rates of mark-up range from 10.93% to 17.50% (2022: 7.54% to 15.28%) per annum.
- **10.5** The effective rate of profit range from 4.50% to 11.06% (2022: 7.60% to 11.06%) per annum.

		2023 Rupees	2022 Rupees
11.	CURRENT PORTION OF NON-CURRENT LIABILITIES		
	Long term financing (Note 5) Lease liabilities (Note 6) Gas Infrastructure Development Cess (GIDC) Payable (Note 7.1) Deferred income - Government grant (Note 7.2)	1,486,953,460 64,067,847 431,187,796 155,409,212 2,137,618,315	1,706,736,403 34,645,327 450,872,207 145,793,948 2,338,047,885
12.	PROVISION FOR TAXATION - NET		
	Provision for taxation Less: Advance income tax	912,014,984 (767,407,844) 144,607,140	879,652,699 (729,514,612) 150,138,087

13. CONTINGENCIES AND COMMITMENTS

13.1 Contingencies

13.1.1 The Company preferred appeal against the Government of Punjab in the Honourable Lahore High Court, Lahore against imposition of electricity duty on internal generation and the writ petition has been accepted. However, Government of Punjab has moved to the Honourable Supreme Court of Pakistan against the order of Honourable Lahore High Court, Lahore. The Company has fully provided its liability in respect of electricity duty on internal generation. As at the reporting date, an amount of Rupees 78.582 million is payable on this account but the management of the Company is confident that payment of electricity duty will not be required.

- **13.1.2** The Collectorate of Customs (Export) has issued show cause notices with the intention to reject the duty draw back claims aggregating to Rupees 9.482 million on blended grey fabrics exported under Duty and Tax Remission Rules for Export (DTRE) scheme. The department is of the view that the Company has not submitted Appendix-1 as per Rule 297-A of the above referred scheme. The Company considers that since it has taken benefit of remission of sales tax only, it is entitled to full duty draw back and filed appeal before Appellate Tribunal Inland Revenue (ATIR), Karachi Bench which was decided against the Company. The Company also applied to Federal Board of Revenue (FBR) to constitute Alternate Dispute Resolution Committee (ADRC) in terms of section 195C of the Customs Act, 1969 to settle the dispute. ADRC vide its order dated 16 April 2008 has recommended the case in favour of the Company and forwarded the case to FBR. However, FBR has not accepted the recommendations of ADRC. The Company has filed appeal before the Honourable High Court of Sindh, Karachi on 07 December 2013 against the order of ATIR, where the case is pending.
- **13.1.3** The Company impugned selection of its tax affairs for audit in terms of section 177 of the Income Tax Ordinance, 2001 for tax year 2009 in Honourable Lahore High Court, Lahore through writ petition. After dismissal of writ petition by the Honourable Lahore High Court, Lahore, the tax department has completed the audit of tax year 2009 of income tax affairs of the Company and Deputy Commissioner Inland Revenue (DCIR) has passed an order under sections 122(1)/122(5) of the Income Tax Ordinance, 2001 creating a tax demand of Rupees 6.773 million. The Company filed appeal before Commissioner Inland Revenue (Appeals) [CIR(A)] against the decision of DCIR wherein the appeal has been decided partially in favour of the Company. Being aggrieved, the Company has filed an appeal before ATIR which is pending adjudication. No provision against this demand has been made in these financial statements as the Company is hopeful of a favourable outcome of appeal based on the opinion of the tax advisor.
- **13.1.4** As a result of withholding tax audit for the tax year 2006, DCIR has raised a demand of Rupees 14.596 million under sections 161 and 205 of the Income Tax Ordinance, 2001. The Company's appeal before ATIR was successful. The Commissioner Inland Revenue has filed appeal before Honourable Lahore High Court, Lahore against the order of ATIR, where the case is pending. No provision against this demand has been made in these financial statements as the Company is hopeful of a favourable outcome of appeal based on the opinion of the tax advisor.
- **13.1.5** An appeal effect order was issued in response to the order passed by ATIR in proceedings initiated under section 122(5A) of the Income Tax Ordinance, 2001 for tax year 2011, whereby, the income tax refunds originally accruing to the Company were reduced to Rupees 39.305 million from Rupees 137.801 million. Additionally, the income tax refunds of Rupees 6.822 million adjusted against the income tax demand originally created by ACIR in the instant proceedings, were also restored. In response to the appeal effect order, an appeal has been filed before CIR(A) contesting the reduction of income tax refunds which culminated in favour of the Company.
- 13.1.6 The Deputy Collector (Refund Gold) by order dated 16 May 2007 rejected the input tax claim of the Company, for the month of June 2005, amounting to Rupees 1.604 million incurred in zero rated local supplies of textile and articles thereof on the grounds that the input tax claim is in contravention of SRO 992(I)/2005 which states that no registered person engaged in the export of specified goods (including textile and articles thereof) shall, either through zero-rating or otherwise, be entitled to deduct or reclaim input tax paid in respect of stocks of such goods acquired up to 05 June 2005, if not used for the purpose of exports made up to the 31 December 2005. The appeal of the Company before ATIR was successful and input tax claim of the Company is expected to be processed after necessary verification in this regard. Pending the outcome of verification no provision for inadmissible input tax has been recognized in these financial statements.
- **13.1.7** The DCIR through an order under section 161 and 205 of the Income Tax Ordinance, 2001 created a demand of Rupees 147.745 million for tax year 2012 on account of alleged non-deduction of income tax on payments against the heads commission to selling agents on exports and export marketing expenses. Being aggrieved, the Company filed an appeal before CIR(A), who vide order dated 09 June 2016 accepted the stance of the Company and deleted the demand related to commission to selling agents on exports, whereas, with respect to export marketing expenses, CIR(A) remanded back the case to DCIR. However, the Company filed appeal before ATIR which culminated in favour of the Company.
- **13.1.8** The Company filed appeal before CIR(A) against the order of ACIR. ACIR passed an order under section 122(5A) of the Income Tax Ordinance, 2001 for tax year 2012 whereby a demand of Rupees 125.162 million has been

raised. CIR(A) vide order dated 29 June 2016 has deleted some of the additions made by ACIR. Being aggrieved by the order of CIR(A), the Company as well as the tax department have preferred appeals before the ATIR which are pending adjudication. No provision against this demand has been made in these financial statements as the Company is hopeful for a favourable outcome of appeal based on the opinion of the tax advisor.

- **13.1.9** The ACIR passed an order under section 122(5A) of the Income Tax Ordinance, 2001 for tax year 2010 whereby a demand of Rupees 142.956 million has been raised, against which the Company filled appeal before CIR(A). CIR(A) vide order dated 28 October 2016 has deleted some of the additions made by ACIR. Being aggrieved by the order of CIR(A), the Company as well as the tax department have preferred appeals before the ATIR which culminated into an ex-parte appellate order by ATIR. Being aggrieved, the Company filed before ATIR to recall the ex-parte order. The hearing of appeal is still pending fixation. No provision against this demand has been made in these financial statements as the Company is hopeful for a favourable outcome of appeal based on the opinion of the tax advisor.
- 13.1.10 The DCIR passed an order under sections 161/205 of the Income Tax Ordinance, 2001 creating a demand of Rupees 19.073 million for the tax year 2014. The Company preferred an appeal against this order before CIR(A). The CIR(A) adjudicated that impugned order is unsustainable and remanded back the matter to taxation officer for consideration of legal grounds and merits of the case. The Company filed an appeal before ATIR against the order of CIR(A) which culminated in favour of the Company.
- **13.1.11** Through show cause notice, the Collector of Customs, Karachi raised demand of Rupees 23.585 million on the grounds that the Company was not entitled for exemption of sales tax and facility of reduced rate of income tax on 13 consignments of cotton imported during the period from April 2013 to April 2014. The vires of show cause notice were challenged in Honourable Sindh High Court, Karachi from where stay was granted with the direction to the Collector that he will not pass final order pursuant to the impugned show cause notice particularly in respect of advance income tax till next date of hearing. In spite of the categorical orders of the Honourable Sindh High Court, Karachi the Collector passed order, creating the demand of the aforesaid amount. Appeal against the said order filed in ATIR, Karachi has been dismissed. Custom reference application has been filed in Honourable Sindh High Court, Karachi against the order of ATIR. There is sufficient case law on the subject and there is every likelihood that case will be decided in favour of the Company.
- 13.1.12 The Company is contesting demands of sales tax along with default surcharge and penalty under the Sales Tax Act, 1990 by taxation authorities amounting to Rupees 198.447 million (2022: Rupees 747.486 million) at various forums. These demands have been raised on account of various issues. No provision against the aforesaid demands has been made in these financial statements as the management is confident of favourable outcome of its appeals based on advice of the legal counsel.
- 13.1.13 The ACIR passed an order under section 122(5A) of the Income Tax Ordinance, 2001 for tax year 2013 whereby a demand of Rupees 27.846 million has been raised. The appeal before CIR(A) has been decided and some matters have been decided in favour of the Company. Being aggrieved, the Company is in appeal before ATIR against the order of CIR(A). No provision against this demand has been made in these financial statements as the Company is hopeful for a favourable outcome of appeal based on the opinion of the tax advisor.
- 13.1.14 The DCIR issued a show cause notice dated 12 April 2019 under section 177(1) of the Income Tax Ordinance, 2001 for providing certain record and documents for tax year 2013. In response thereto, various replies were submitted with the DCIR. In response to submissions of the Company, the DCIR issued an audit report under section 177(6) of the Income Tax Ordinance, 2001 and then passed an order under sections 122(4), 122(5) and 214C of the Income Tax Ordinance, 2001 creating a demand of Rupees 277.772 million. Being aggrieved with the order passed by the DCIR, an appeal has been filed before CIR(A)-I. CIR(A)-I vide order dated 07 November 2019 ordered remand back proceedings in the said proceedings. Subsequently, a notice under sections 124, 122(4), 122(5) and 214C of the Income Tax Ordinance, 2001 was issued dated 02 April 2020. However, the proceedings were adjourned indefinitely owing to the lockdown in the country amid the COVID-19 outbreak. The proceedings have not been re-initiated by the concerned DCIR. However, based on facts of the case, the aforesaid proceedings are likely to culminate in the favour of the Company.

- **13.1.15** The DCIR issued a show cause notice dated 20 March 2019 under section 161(1A) of the Income Tax Ordinance, 2001 for tax year 2017, wherein, the Company was required to explain the taxes deducted against payments amounting to Rupees 133.361 million made on account of commission to selling agents. In response thereto, a reply dated 28 March 2019 was submitted with the DCIR. The DCIR without considering the arguments put forth by the Company passed an order dated 05 April 2019 raising a demand of Rupees 13.982 million. Being aggrieved with the order passed by the DCIR, an appeal was filed before CIR(A)-I which culminated in an order under section 129(1)(b) read with section 161(1A) of Income Tax Ordinance, 2001 dated 27 June 2019, wherein, the stance of the DCIR was upheld. Being aggrieved with the order passed by the CIR(A)-I, an appeal was filed before ATIR which was decided in favour of the Company on 19 February 2020. Appeal has been filed by the tax department before Honourable Lahore High Court, Lahore against the order of ATIR. However, based on facts of the case, the aforesaid proceedings are likely to culminate in favour of the Company.
- **13.1.16** The DCIR issued a show cause notice dated 20 March 2019 under section 161(1A) of the Income Tax Ordinance, 2001 for tax year 2018, wherein, the Company was required to explain the taxes deducted against payments amounting to Rupees 213.382 million made on account of commission to selling agents. In response thereto, a reply dated 28 March 2019 was submitted with the DCIR. The DCIR without considering the arguments put forth by the taxpayer, passed an order dated 05 April 2019 raising a demand to the tune of Rupees 15.130 million. Being aggrieved with the order passed by DCIR, an appeal was filed before CIR(A)-I which culminated in an order under section 129(1)(b) read with section 161(1A) of Income Tax Ordinance, 2001 dated 27 June 2019, wherein, the stance of the DCIR was upheld. Being aggrieved with the order passed by the CIR(A)-I, an appeal was filed before ATIR which was decided in favour of the Company on 19 February 2020. Appeal has been filed by the tax department before Honourable Lahore High Court, Lahore against the order of ATIR. However, based on facts of the case, the aforesaid proceedings are likely to culminate in favour of the Company.
- **13.1.17** The Company has challenged, before Honourable Lahore High Court, Lahore, the vires of first proviso to sub-clause (x) of clause (4) of SRO 491(1)/2016 dated 30 June 2016 issued under sections 3 and 4 read with sections 8 and 71 of the Sales Tax Act, 1990 whereby through amendment in the earlier SRO 1125(I)/2011 dated 31 December 2011 adjustment of input sales tax on packing material of all sorts has been disallowed. The learned single judge of Honourable Lahore High Court, Lahore has dismissed the writ petition of the Company, therefore intra court appeal has been filed. The Company has claimed input sales tax amounting to Rupees 86.417 million paid on packing material in its respective monthly sales tax returns. The management, based on advice of the legal counsel, is confident of favourable outcome of its appeal.
- **13.1.18** In case of NC Electric Company Limited [now Nishat (Chunian) Limited] proceedings were initiated by DCIR under section 235, 161 and 205 of the Income Tax Ordinance, 2001 for the tax year 2017, which eventually culminated in proceedings being remanded back to the concerned DCIR by the Commissioner Inland Revenue, Appeals-II (CIR, A-II). Subsequently, a remand back notice under section 124, 161 and 205 of the Income Tax Ordinance, 2001 was issued by the concerned DCIR. In response to the aforesaid notice, a reply was submitted with concerned DCIR. The DCIR in response to submissions, passed an order under sections 124, 235 and 161 dated 29 June 2019 creating a demand to the tune of Rupees 5.699 million. Being aggrieved with the order passed by the DCIR, an appeal has been filled before CIR, A-II. Furthermore, hearing of the same was duly conducted and CIR, A-II once again passed an order of remand back proceedings. Being aggrieved with the order passed by the CIR, A-II, an appeal has been filled before ATIR which is pending adjudication. Based on the facts of the case, the appeal is likely to be decided in favour of the Company. Subsequently, a notice dated 31 August 2020 reinitiating the proceedings was issued. The said notice was duly responded to. However, order is yet to be passed.
- **13.1.19** The ACIR issued a notice dated 11 December 2019 under section 122(9) of the Income Tax Ordinance, 2001 directing the Company to submit clarifications, records and documents with respect to certain treatments meted out in the income tax return for the tax year 2014. In response to the aforementioned notice, various replies were submitted with the ACIR. The subject proceedings culminated in the ACIR passing an order under section 122(5A) of the Income Tax Ordinance, 2001 creating an income tax demand to the tune of Rupees 189.375 million. In response to the order passed by the ACIR, an appeal was filed before the CIR(A) who vide his order dated 24 January 2022 waived the tax demand created by CIR(A) and further granted partial relief by allowing a tax refund of Rupees 84.990 million. The Company being aggrieved with the decision, filed an appeal before ATIR which culminated into partial relief for the Company. In response to the remaining issues, the Company has filed a reference before Honourable Lahore High Court, Lahore, the hearing is still pending fixation. Based on the facts of the case, the proceedings are likely to be culminated in favour of the Company.

- **13.1.20** The ACIR issued a notice dated 11 December 2019 under section 122(9) of the Income Tax Ordinance, 2001 directing the Company to submit certain records and documents with respect to certain treatments meted out in the annual income tax return for the tax year 2015. In response thereof, various replies were submitted with the ACIR. The subject proceedings culminated in the learned ACIR passing an order under section 122(5A) of the Income Tax Ordinance, 2001 creating a tax demand to the tune of Rupees 417.208 million. In response to the order passed by the ACIR, an appeal was filed before the CIR(A), who vide his order dated 3 June 2022 passed an order against the Company. The Company being aggrieved filled an appeal before ATIR wherein ATIR deleted majority of the heads and only three heads were remanded back to the department for proceedings afresh. In response to the order, an application for issuance of appeal effect order has been submitted before assessing officer. No further notice has been issued in this regard. Based on the facts of the case, it is likely that the said proceedings will culminate in the Company's favour.
- **13.1.21** The DCIR initiated post sales tax refunds audit proceedings for tax periods October 2015 to June 2017 under Rule 36 of the Sales Tax Rules, 2006 read with section 38 of the Sales Tax Act, 1990. In response to the notice issued by the DCIR, various replies were submitted. The said proceedings culminated in the learned DCIR passing an order under section 11 of the Sales Tax Act, 1990 creating a sales tax demand to the tune of Rupees 89.828 million. In response to the order passed by the DCIR, an appeal was filed before the CIR(A), who vide his order dated 06 January 2022 passed an order against the Company. The Company being aggrieved with the decision, filed an appeal before ATIR which culminated in passing of order deleting tax demand amounting to Rupees 31.876 million, while tax demanded amounting to Rupees 15.298 million was upheld and tax demand amounting to Rupees 40.342 million was remanded back. The Company has submitted an application for issuance of appeal effect order to assessing officer. The remand back proceedings are pending adjudication. Based on the facts of the case, it is likely that the proceedings will culminate in the Company's favour.
- **13.1.22** Proceedings under sections 161 and 205 of the Income Tax Ordinance, 2001 were initiated by DCIR for tax year 2015, which eventually culminated in the DCIR's order under sections 161 and 205 of the Income Tax Ordinance, 2001 dated 29 April 2021 raising a tax demand to the tune of Rupees 105.480 million. In response to the aforesaid order, appeal has been preferred before CIR(A)-I, who upheld the demand amounting to Rupees 62.675 million while demand of Rupees 42.804 million was remanded back to the department for proceedings afresh. The Company being aggrieved filed an appeal before ATIR which has been heard for order. Based on the facts of the case, it is likely that the order will be in Company's favour.
- **13.1.23** Proceedings under section 161/205 of the Income Tax Ordinance, 2001 were initiated by DCIR for tax year 2016, which eventually culminated in the DCIR's order under section 161/205 of the Income Tax Ordinance, 2001 dated 28 May 2021 raising a tax demand to the tune of Rupees 77.349 million. In response to the aforesaid order, appeal has been preferred before CIR(A)-I, who vide his order dated 28 March 2022 passed an order against the Company. Being aggrieved, the Company filled an appeal before ATIR which is pending adjudication. Based on the facts of the case, it is likely that the proceedings will culminate in the Company's favour.
- **13.1.24** The DCIR initiated post sales tax refunds audit proceedings for tax periods July 2017 to June 2019 under Rule 36 of the Sales Tax Rules, 2006 read with section 38 of the Sales Tax Act, 1990. In response to the notice issued by the DCIR, various replies were submitted. The said proceedings culminated in the learned DCIR passing an order under section 38 of the Sales Tax Act, 1990 creating a sales tax demand to the tune of Rupees 914.309 million. In response to the order passed by the DCIR, an appeal has been filed before the CIR(A) which culminated, giving partial relief to the Company. Being aggrieved, an appeal has been filed before ATIR by the Company which is pending adjudication. Based on the facts of the case, it is likely that the proceedings will culminate in the Company's favour.
- **13.1.25** The ACIR issued a show cause notice dated 09 May 2022 to submit certain records and documents with respect to certain treatments meted out in the annual tax return for tax year 2016 under section 122(9) of the Income Tax Ordinance 2001. In response thereof, ACIR passed an order under section 122(5A) of the Income Tax Ordinance, 2001 reducing income tax refundable from Rupees 347.124 million to Rupees 59.477 million. The Company being aggrieved by the order of ACIR, filed an appeal before CIR(A)-I, which has been heard and no final order has yet been passed. Based on grounds and facts, Company is hopeful for a favourable outcome of the appeal.
- **13.1.26** The DCIR initiated post sales tax refunds audit proceedings for tax periods July 2015 to September 2015 under Rule 36 of the Sales Tax Rules, 2006 read with section 38 of the Sales Tax Act, 1990. The said proceedings

70

culminated in the learned DCIR passing an order under section 11(2) of the Sales Tax Act, 1990 creating a sales tax demand of Rupees 3.352 million. In response to the order passed by DCIR, an appeal has been filed before the CIR(A), which culminated in learned CIR(A) remanding back the proceedings. Subsequently the learned DCIR passed an adverse order against the Company. The Company being aggrieved by the order of DCIR filled an appeal before CIR(A) which culminated in passing an order, remanding back the proceedings. Subsequently, a notice by DCIR was issued re-initiating the second round proceedings, which culminated in adverse order against the Company, being aggrieved, filed an appeal before CIR(A) which culminated against the Company being aggrieved, filed an appeal before CIR(A) which culminated against the Company. The Company filled an appeal before CIR(A) which culminated against the Company. The Company filled an appeal before CIR(A) which culminated against the Company. The Company filled an appeal before ATIR which is pending adjudication. Based on the facts of the case, it is likely that the proceedings will culminate in the Company's favour.

- 13.1.27 The ACIR issued a notice under section 122(9) of the Income Tax Ordinance, 2001 directing the Company to submit certain records and documents. In response to the aforementioned notice, a reply has been submitted with the learned ACIR who passed an order under section 122(5A) of the Income Tax Ordinance, 2001 whereby ACIR is demanding income tax of Rupees 682.589 million. In retort, an appeal has been filled before CIR(A) which is pending adjudication. Based on the facts of the case, the proceedings are likely to be culminated in favour of the Company.
- **13.1.28** Guarantees of Rupees 2,110.704 million (2022: Rupees 1,140.200 million) are given by the banks of the Company to Sui Northern Gas Pipelines Limited against gas connections, Shell Pakistan Limited against purchase of furnace oil, Lahore Electric Supply Company against electricity connections, Director Excise and Taxation, Karachi against infrastructure cess, Chairperson Punjab Revenue Authority, Lahore against infrastructure cess, Collector, Model Customs Collectorate, Karachi against import, Director Pakistan Central Cotton Committee against cotton cess and Nazir, Honourable Sindh High Court, Karachi against the notification in accordance with section 8 of OGRA Ordinance 2002 regarding system gas tariff on industrial and captive units.
- **13.1.29** Post dated cheques have been issued to custom authorities in respect of duties amounting to Rupees 34,440.200 million (2022: Rupees 7,957.417 million) on imported material availed on the basis of consumption and export plans. In the event the documents of exports are not provided on due dates, cheque issued as security shall be encashable. Further, post dated cheques of Rupees 154.300 million (2022: Rupees 154.300 million) have been issued to Lahore Electric Supply Company Limited against disputed amount of tariff adjustments, post dated cheques of Rupees 156.532 million (2022: Rupees 156.532 million) have been issued to Sui Northern Gas Pipelines Limited against gas infrastructure development cess and captive vs industrial tariff case and post dated cheques of Rupees 189.375 million (2022: Rupees Nil) have been issued to Commissioner Inland Revenue against the proceedings under section 122(5A) for tax year 2022.

13.2 Commitments

- 13.2.1 Letters of credit for capital expenditure amounting to Rupees 9.497 million (2022: Rupees Nil).
- **13.2.2** Letters of credit other than for capital expenditure amounting to Rupees 652.880 million (2022: Rupees 208.099 million).
- 13.2.3 Outstanding foreign currency forward contracts of Rupees Nil (2022: Rupees 2,488,054 million).

		2023 Rupees	2022 Rupees
14.	FIXED ASSETS		
	Property, plant and equipment: Operating fixed assets (Note 14.1) Capital work-in-progress (Note 14.2)	22,479,296,333 1,193,698,101 23,672,994,434	18,069,697,664 4,526,193,664 22,595,891,328

Reconciliations of carrying amounts of operating fixed assets at the beginning and at the end of the year are as follows:

					Opera	Operating fixed assets	sets				
Description	Freehold land	Buildings on freehold land	Plant and machinery	Power generation equipment	Standby generators	Electric installations	Factory equipment	Furniture, fixture and equipment	Office equipment	Motor vehicles	Total
						- Rupees					
At 30 June 2021 Cost Accumulated depresiation	1,278,360,057	4,859,551,452 4 702 624 3740	16,339,928,788 8 668 221 681	4,031,018,377 678 708 836)	973,118,733 660 277 741)	746,101,509	315,394,388 7180 156 100	193,976,898	123,813,543 (54 541 261)	235,287,172 7100 040 326)	29,096,550,917 110 653 283 2251
Net book value	1,278,360,057	3,066,927,078	7,671,707,107	3,352,309,541	303,843,992	339,610,108	135,238,198	100,652,483	69,272,282	125,346,846	16,443,267,692
Year ended 30 June 2022 Opening net book value Additions	1,278,360,057 63,812,223	3,066,927,078 157,621,261	7,671,707,107 2,545,210,046	3,352,309,541 21,558,379	303,843,992 10,593,193	339,610,108 221,982,182	135,238,198 59,180,609	100,652,483 46,487,901	69,272,282 17,972,350	125,346,846 68,920,352	16,443,267,692 3,213,338,496
Cost Accumulated depreciation	(351,060,710)	1 1	(69,255,212) 60,642,753	1 1	1 1	1 1	1 1	(1,595,066) 945,066	(1,207,566) 418,494	(24,850,153) 13,847,769	(447,968,707) 75,854,082
	(351,060,710)		(8,612,459)					(650,000)	(789,072)	(11,002,384)	(372,114,625)
Assets written on: Cost Accumulated depreciation	1 1	(11,821,201) 3,525,584	1 1	(14,550,000) 7,590,762	1 1	1 1	1 1		1 1	(1,276,725) 1,182,732	(27,647,926) 12,299,078
	1	(8,295,617)	1	(6,959,238)	.		-	-	'	(93,993)	(15,348,848)
Cost Accumulated depreciation	1 1	1 1	(183,306,729) 128,443,757	252,469,168 (80,824,252)	72,982,741 (55,772,456)	(140,903,761) 7,319,874	1 1	(1,285,919) 860,577	44,500 (27,500)	1 1	
Depreciation		- (158.355.926)	(54,862,972) (764.353.931)	171,644,916	17,210,285 (7.996,851)	(133,583,887) (41,835,362)	- (15.537.950)	(425,342) (15.917.993)	17,000 (8.132.515)	(29.785.055)	(1.199.445.051)
Closing net book value	991,111,570	3,057,896,796	9,389,087,791	3,381,024,130	323,650,619	386,173,041	178,880,857	130,147,049	78,340,045	153,385,766	18,069,697,664
At 30 June 2022 Cost Anomulated deversistion	991,111,570	5,005,351,512 41 847 454 716)	18,632,576,893	4,290,495,924	1,056,694,667	827,179,930	374,574,997	237,583,814 1107 436 765)	140,622,827 (62.2827	278,080,646	31,834,272,780 113 764 676 1160
Net book value	991,111,570	3,057,896,796	9,389,087,791	3,381,024,130	323,650,619	386,173,041	178,880,857	130,147,049	78,340,045	153,385,766	18,069,697,664
Year ended 30 June 2023 Opening net book value Additions Disconsals:	991,111,570 264,122,476	3,057,896,796 777,697,313	9,389,087,791 4,384,548,512	3,381,024,130 185,116,320	323,650,619 -	386,173,041 270,251,424	178,880,857 103,273,425	130,147,049 43,931,677	78,340,045 20,885,066	153,385,766 80,541,390	18,069,697,664 6,130,367,603
Cost Cost Accumulated depreciation		1 1	(348,059,341) 291,959,625 //56,000,716)		1 1		(68,000) 65,894 /2_106)	(896,471) 86,419 810.052)	(5,300,205) 2,072,060	(76,732,002) 34,129,179	(431,056,019) 328,313,177 (102 742 843)
Assets written off: Cost Accumulated depreciation	1 1	1 1	(17,400,106) 6,474,297		1 1	(11,582,719) 2,991,817	(4,647,294) 1,662,009	(10,729,474) 5,369,642	(4,621,448) 2,555,085		(48,981,041) (48,982,850
Depreciation Closing net book value	- - 1,255,234,046	- (161,556,159) 3,674,037,950	(10,925,809) (1,117,554,690) 12,589,056,088	- (163,322,773) 3,402,817,677	- (9,531,782) 314,118,837	(8,590,902) (49,367,617) 598,465,946	(2,985,285) (23,768,152) 255,398,739	(5,359,832) (18,115,869) 149,792,973	(2,066,363) (9,243,568) 84,687,035	- (35,637,291) 155,687,042	(29,928,191) (1,588,097,901) 22,479,296,333
At 30 June 2023 Cost Accumulated depreciation Net book value	1,255,234,046 - 1,255,234,046	5,783,048,825 (2,109,010,875) 3,674,037,950	5,783,048,825 22,651,665,958 (2,109,010,875) (10,062,609,870) 3,674,037,950 12,589,056,088	4,475,612,244 (1,072,794,567) 3,402,817,677	1,056,694,667 (742,575,830) 314,118,837	1,085,848,635 (487,382,689) 598,465,946	473,133,128 (217,734,389) 255,398,739	269,889,546 (120,096,573) 149,792,973	151,586,240 (66,899,205) 84,687,035	281,890,034 (126,202,992) 155,687,042	37,484,603,323 (15,005,306,990) 22,479,296,333
Annual rate of depreciation (%)		2 2	10	4	Number of hours used	10	10	10 - 20	10 - 20	50	

Nishat (Chunian) Limited

2023

14.1

-	,[-	- - -		, 			
Description	Qty	Cost	Accumulated depreciation	Net book value	Sale proceeds	Gain / (loss)	Mode of disposal	Particulars of purchaser
		Ru	seedr					
Plant and machinery								
Comber E-7/6	9	15,014,102	(14,112,729)	901,373	945,055	43,682	Negotiation	Khalid Pervaz, Faisalabad
Ring Frame EJM - 128	0	5,274,262	(4,665,766)	608,496	1,076,924	468,428	Negotiation	Rehman Traders, Pattoki
Ring Frame EJM - 128	9	15,735,250	(12,738,934)	2,996,316	4,230,000	1,233,684	Negotiation	Khalid Pervaz, Faisalabad
Simplex Frame, RME Howa	ო	6,987,360	(6,357,964)	629,396	2,051,283	1,421,887	Negotiation	Mubashar Brothers, Faisalabad
Toyoda RY-5	4	6,424,120	(5,721,161)	702,959	5,600,000	4,897,041	Negotiation	Olympia Blended Fiber Mills Limited, Lahore
Savio Orion	-	4,101,473	(3,394,304)	707,169	608,975	(98,194)	Negotiation	Awais Impex, Faisalabad
Simplex Machine	-	2,750,000	(1,969,890)	780,110	726,496	(53,614)	Negotiation	Mubashar Brothers, Faisalabad
Autocone, Savio / Italy Orion M	-	18,495,232	(15,070,515)	3,424,717	502,137	(2,922,580)	Negotiation	Venus Industries, Faisalabad
Ring Frame EJM - 128	7	31,412,910	(26,342,549)	5,070,361	3,769,232	(1,301,129)	Negotiation	Abdullah Waleed Textile Mills, Faisalabad
Over Lock 5 Thread Pegasus M 732	52	4,810,523	(3,884,907)	925,616	585,000	(340,616)	Negotiation	M. Riaz Traders, Lahore
Picanol Air Jet 340	4	14,043,164	(11,816,191)	2,226,973	3,200,000	973,027	Negotiation	Asco International (Private) Limited, Karachi
CS-5100BT (Golden Wheel) Single Needle	40	2,019,006	(1,428,892)	590,114	400,000	(190,114)	Negotiation	Sadaqat Limited, Faisalabad
Needle Detector Machines	0	2,307,420	(1,597,064)	710,356	20,583	(689,773)	Negotiation	M. Riaz Traders, Lahore
Ring Frame EJM - 128	-	4,487,559	(3,770,457)	717,102	538,462	(178,640)	Negotiation	Mubashar Brothers, Faisalabad
Savio Orion	ო	33,400,258	(27,148,524)	6,251,734	2,884,614	(3,367,120)	Negotiation	Sana Industries Limited, Karachi
Picanol Air Jet 340 cm	0	7,021,582	(5,934,846)	1,086,736	1,600,000	513,264	Negotiation	Zaigham Mian Sizing, Sarghoda
Savio Orion-M	-	9,738,188	(8,570,087)	1,168,101	961,538	(206,563)	Negotiation	Sana Industries Limited, Karachi
Savio Orion	0	22,266,839	(18,129,717)	4,137,122	1,004,274	(3,132,848)	Negotiation	Mubashar Brothers, Faisalabad
Picanol Air Jet 340 cm	9	21,064,746	(17,831,289)	3,233,457	4,800,000	1,566,543	Negotiation	Valitex (Private) Limited, Karachi
Picanol Air Jet 340 cm	۲	3,510,791	(2,971,882)	538,909	800,000	261,091	Negotiation	Valitex (Private) Limited, Karachi
Toyoda Simplex FI-16-120 Spindles	-	2,100,000	(1,517,824)	582,176	726,496	144,320	Negotiation	Mubashar Brothers, Faisalabad
Vetal Scan (Sorter)	N	7,925,928	(7,180,319)	745,609	93,220	(652,389)	Negotiation	Bahoo Cotton Corporation, Jaranwala
Uni Flex B 60-Rieter-Cleaner	۲	6,502,668	(5,435,224)	1,067,444	222,458	(844,986)	Negotiation	Opto Electronics, Lahore
Sanco Japan VS-15	N	16,772,467	(15,556,800)	1,215,667	86,864	(1,128,803)	Negotiation	Shanghai Traders, Lahore
Picanol Air Jet 340 cm- 800 Plus	7	24,575,537	(20,865,588)	3,709,949	5,600,000	1,890,051	Negotiation	Panama International, Karachi
Picanol Air Jet 340 cm Omni Plus	۲	3,688,077	(3,122,808)	565,269	800,000	234,731	Negotiation	Valitex (Private) Limited, Karachi
Tunnel Reed for Picanol Omni Plus	40	2,594,605	(1,568,583)	1,026,022	120,980	(905,042)	Negotiation	Saad Abdullah Traders, Faisalabad
Reed for Picanol Summum Airjet	38	1,360,609	(718,192)	642,417	114,931	(527,486)	Negotiation	Saad Abdullah Traders, Faisalabad
Reed for Picanol Summum Airjet Looms	126	3,133,599	(1,646,879)	1,486,720	381,087	(1,105,633)	Negotiation	Saad Abdullah Traders, Faisalabad
Lock Stitch	179	4,237,577	(3,443,573)	794,004	1,864,583	1,070,579	Negotiation	M. Riaz Traders, Lahore
Toyoda RY-5 Japan	20	32,120,601	(28,680,839)	3,439,762	10,999,998	7,560,236	Negotiation	Mubashar Brothers, Faisalabad
DD Motor with LCD Panel	62	1,040,703	(409,664)	631,039	I	(631,039)	Written off	
DD Motor with LCD Panel	98	1,834,112	(753,469)	1,080,643	ı	(1,080,643)	Written off	
DD Motor with LCD Panel	58	973,561	(408,046)	565,515	I	(565,515)	Written off	
Air Section Device For M732	30	1,320,000	(343,558)	976,442	ı	(976,442)	Written off	
Printhead Assembly	N	2,018,191	(473,528)	1,544,663	I	(1,544,663)	Written off	
Habasit Printing Blanket	-	2,623,419	(433,730)	2,189,689		(2,189,689)	Written off	

14.1.1 Detail of operating fixed assets, exceeding the book value of Rupees 500,000, disposed of / written off during the year is as follows:

Description	Qty	Cost	Accumulated	Net book value	Sale proceeds	Gain / (loss)	Mode of disposal	Particulars of purchaser
		Bu	Dees					
Motor vehicles								
Suzuki Cultus LE-15A-2749	-	1,010,000	(315,356)	694,644	1,010,000	315,356	Company Policy	Mr. Jamil Mumtaz, Company's employee, Lahore
Toyota Corolla LED-17-215	-	3,000,000	(503,500)	2,496,500	3,000,000	503,500	Company Policy	Mr. Babar Ali Khan, Company's employee, Lahore
Toyota Yaris AGD-382	-	2,441,256	(304,798)	2,136,458	2,443,000	306,542	Company Policy	Mr. Hassan Mujtaba, Company's employee, Lahore
Honda City AAG-595	-	2,580,000	(929,746)	1,650,254	2,580,000	929,746	Company Policy	Mr. Altaf Hussain, Company's employee, Lahore
Suzuki Cultus ABF-780	-	1,745,000	(563,635)	1,181,365	1,775,000	593,635	Company Policy	Mr. Bilal Shahid, Company's employee, Lahore
Suzuki Cultus LEA-19-3875	-	1,372,980	(763,399)	609,581	561,349	(48,232)	Company Policy	Mr. Shiekh Riaz, Company's employee, Lahore
Suzuki Cultus LEB-19-3196	-	1,413,380	(775,550	637,830	578,928	(58,902)	Company Policy	Mr. Muhammad Asghar, Company's employee, Lahore
Suzuki Cultus LEB-19-6787	-	1,537,590	(843,706)	693,884	701,224	7,340	Company Policy	Mr. Raffay Bin Rauf, Company's employee, Lahore
Toyota Altis LED-19-9682	-	3,800,000	(1,487,320)	2,312,680	3,800,004	1,487,324	Company Policy	Mr. Abdul Sattar, Company's employee, Lahore
Toyota Corolla Grande-LEB-15-7901	-	2,600,000	(686,111)	1,913,889	2,600,000	686,111	Company Policy	Ms. Samina Aslam, Company's employee, Lahore
Porsche Panamera 4 Executive LEA-19A-607	-	46,114,438	(22,741,434)	23,373,004	30,000,000	6,626,996	Company Policy	Word Sense (Private) Limited, Lahore
Sportage AGK-328	-	5,600,000	(1,264,978)	4,335,022	5,600,000	1,264,978	Company Policy	Ms. Sadaf Kashif, Company's employee, Lahore
Electric Installations								
Plate Heat Exchanger	2	1,000,000	(181,000)	819,000		(819,000)	Written off	
End Suction Centrifugal Pump	2	620,000	(112,220)	507,780		(507,780)	Written off	
Furniture, fixture and equipment								
Industrial Air Cooler Fan Motor	2	1,299,638	(633,148)	666,490		(666,490)	Written off	
Motor With Gear Box	-	804,595	(275,397)	529,198		(529,198)	Written off	
Factory equipment								
GI Pipe 6" Seamless	200	580,800	(79,376)	501,424		(501,424)	Written off	
Office equipment								
Juki DD Motor with LCD Panel and Control Box	182	1,969,650	(804,170)	1,165,480	•	(1,165,480)	Written off	
Aggregate of other items of operating fixed asserts with individual hook values								
not exceeding Rupees 500,000		54,861,294	(28,084,891)	26,776,403	8,223,355	(18,553,048)		
		480,037,060	(347,366,027)	132,671,033	120,188,050	(12,482,983)		

		2023 Rupees	2022 Rupees
14.1.2	The depreciation charge for the year has been allocated as follows:		
	Cost of sales (Note 28)	1,565,050,680	1,183,419,195
	Administrative expenses (Note 30)	23,047,221	16,025,856
		1,588,097,901	1,199,445,051

14.1.3 Particulars of immovable fixed assets are as follows:

Manufacturing units and office	Address	Area of land
		Acres
Manufacturing units:		
Spinning Units 1,4,5,7 and 8	49th Kilometre, Multan Road, Bhai Pheru,	61.45
	Tehsil Pattoki, District Kasur.	
Spinning Units 2,3,6 and Weaving	49th Kilometre, Multan Road, Bhai Pheru,	124.70
	Tehsil Pattoki, District Kasur.	
Coal fired electric power generation project	49th Kilometre, Multan Road, Bhai Pheru,	33.89
	Tehsil Pattoki, District Kasur.	
Dyeing, Printing and Stitching	4th Kilometre, Manga Road, Raiwind.	34.78
Office	31-Q, 31-C-Q, and 10-N, Gulberg-II, Lahore.	0.98
Site for office	Plot No. 54, Ataturk Avenue, Street No. 88,	
	Sector G-6/3, Islamabad.	0.27
		256.07

2023 Rupees	2022 Rupees
610,271,483	697,098,519
482,815,006	2,252,901,072
42,150	-
94,424,840	136,712,623
6,144,622	1,439,481,450
1,193,698,101	4,526,193,664
	Rupees 610,271,483 482,815,006 42,150 94,424,840 6,144,622

	Civil works on freehold land	Plant and machinery	Electric installations	Mobilization advances
		Rup	ees —	
As at 30 June 2021	39,387,755	129,958,001	753,855	87,643,981
Add: Additions during the year	815,332,025	4,668,153,117	221,228,327	350,371,973
Add / (Less): Adjusted during the year	-	-	-	(301,303,331)
Less: Transferred to operating fixed				
assets during the year	(157,621,261)	(2,545,210,046)	(221,982,182)	-
As at 30 June 2022	697,098,519	2,252,901,072	-	136,712,623
Add: Additions during the year	676,461,706	2,466,730,111	157,923,108	-
Add / (Less): Adjusted during the year	-	(2,948,446)	-	(42,287,783)
Less: Transferred to operating fixed assets				
during the year	(763,288,742)	(4,233,867,731)	(157,880,958)	-
As at 30 June 2023	610,271,483	482,815,006	42,150	94,424,840

		2023 Rupees	2022 Rupees
15.	RIGHT-OF-USE ASSETS		
	Opening balance Add: Additions during the year Less: Impact of lease termination Less: Depreciation for the year (Note 29) Closing balance	74,651,170 98,087,096 (9,041,566) (50,523,804) 113,172,896	107,398,163 25,199,677 (9,007,416) (48,939,254) 74,651,170

15.1 Lease of buildings

The Company obtained buildings on lease for its retail outlets and warehouse. Lease terms are negotiated on an individual basis and contain a wide range of different terms and conditions. Lease periods range from two to six years.

15.2 There is no impairment of right-of-use assets.

	2023 Rupees	2022 Rupees
16. INTANGIBLE ASSET - computer software		
Opening balance	635,708	278,170
Addition during the year	1,733,750	591,164
Written off during the year:		
Cost	(66,000)	-
Accumulated amortization	21,450	-
	(44,550)	-
Less: Amortization during the year (Notes 16.2 and 30)	(478,970)	(233,626)
Closing balance	1,845,938	635,708

		2023	2022
		Rupees	Rupees
16.1	Cost as at 30 June	24,332,177	22,664,427
	Accumulated amortization	(22,486,239)	(22,028,719)
	Net book value as at 30 June	1,845,938	635,708

- **16.2** Amortization on intangible asset amounting to Rupees 0.479 million (2022: Rupees 0.234 million) has been allocated to administrative expenses.
- **16.3** Intangible asset computer software has been amortized at the rate of 30% per annum.
- **16.4** Intangible asset of Rupees 21.773 million (2022: Rupees 21.773 million) is fully amortized but still in the use of the Company. Fully amortised intangible asset of Rupees Nil (2022: Rupees 94,800) has been derecognised during the year.

		2023 Rupees	2022 Rupees
17.	LONG TERM INVESTMENTS		
	Equity instruments		
	Subsidiary companies - at cost Nishat Chunian Power Limited - quoted (Note 26) Nil (2022: 187,585,820) fully paid ordinary shares of Rupees 10 each. Equity held Nil (2022: 51.07%)	-	-
	Nishat Chunian USA Inc unquoted 10 (2022: 10) fully paid shares with no par value per share Equity held 100% (2022: 100%)	10,823,000	10,823,000
	Nishat Chunian Properties (Private) Limited - unquoted (Note 17.1) 49,930,500 (2022: 49,930,500) fully paid ordinary shares of Rupees 10 each Equity held 100% (2022: 100%)	499,305,000 510,128,000	499,305,000

- **17.1** Investment in Nishat Chunian Properties (Private) Limited includes 2 shares held in the name of nominees of the Company.
- 17.2 T L C Middle East Trading L.L.C is a limited liability company Single Owner (LLC SO) formed in pursuance to the Federal Law No. (2) of 2015 concerning commercial companies and registered with the Department of Economic Development, Government of Dubai. Date of incorporation of T L C Middle East Trading L.L.C is 14 October 2021. The principal business of T L C Middle East Trading L.L.C is textile trading, blankets, towels and linen trading. Commercial address of T L C Middle East Trading L.L.C is Office No. M13, Fatima Building, Al Suq Al Kabeer, Dubai, United Arab Emirates. The capital of T L C Middle East Trading L.L.C is AED 300,000 divided into 300 shares, the value of each share is AED 1,000. Nishat (Chunian) Limited shall own 100% shares of T L C Middle East Trading L.L.C. However, Nishat (Chunian) Limited has not yet remitted funds into the bank account of T L C Middle East Trading L.L.C against the shares subscribed and expects to make investment in shares of T L C Middle East Trading L.L.C Shortly.

		2023 Rupees	2022 Rupees
18.	LONG TERM LOANS TO EMPLOYEES		
	Considered good:		
	Executives (Notes 18.1, 18.2, 18.3 and 18.4)	4,022,917	14,140,267
	Other employees (Note 18.3)	13,539,894	18,731,403
		17,562,811	32,871,670
	Less: Current portion shown under current assets (Note 22)		
	Executives	(1,895,319)	(6,207,289)
	Other employees	(4,512,581)	(5,047,904)
		(6,407,900)	(11,255,193)
		11,154,911	21,616,477
18.1	Reconciliation of carrying amount of loans to executives:		
	Opening balance	14,140,267	15,546,659
	Add: Disbursements during the year	3,500,000	7,209,227
	Less: Repayments during the year	(13,617,350)	(8,615,619)
	Closing balance	4,022,917	14,140,267

- **18.2** Maximum aggregate balance due from executives at the end of any month during the year was Rupees 13.562 million (2022: Rupees 16.756 million).
- **18.3** These represent motor vehicle loans to executives and employees, payable in 28 to 60 monthly instalments. Interest on long term loans ranged from 0% to 23.08% (2022: 4.13% to 15.30%) per annum. Theses loans are secured against registration of cars in the name of the Company.
- **18.4** These included house building loan to Ms. Nadia Bilal ex-director which was given before her appointment as a director of the Company. Maximum aggregate balance due from Ms. Nadia Bilal ex-director at the end of any month during the year was Rupees 4.271 million (2022: Rupees 4.494 million). Outstanding amount of loan as at the date of her appointment as director of the Company was Rupees 4.539 million and she repaid Rupees 4.316 million (2022: Rupees 0.223 million) till her resignation as director of the Company. She resigned as director of the Company with effect from 03 October 2022.
- **18.5** The fair value adjustment in accordance with the requirements of IFRS 9 'Financial Instruments' arising in respect of staff loans is not considered material and hence not recognized.

	2023 Rupees	2022 Rupees
19. STORES, SPARE PARTS AND LOOSE TOOLS		
Stores	1,898,074,177	1,209,177,893
Spare parts	546,069,027	476,896,532
Loose tools	77,019,194	51,089,535
	2,521,162,398	1,737,163,960
Provision for slow moving, damaged and obsolete		
store items (Note 19.1)	(9,841,358)	-
	2,511,321,040	1,737,163,960

		2023 Rupees	2022 Rupees
19.1	Provision for slow moving, damaged and obsolete store items		
	Opening balance Add: Provision recognised during the year (Note 31)	9,841,358	
20.	Closing balance STOCK-IN-TRADE	9,841,358	
	Raw materials Work-in-process (Note 20.2) Finished goods (Note 20.3) Waste	14,275,579,609 2,557,921,137 6,038,586,320 681,947,132 23,554,034,198	13,515,238,038 2,378,018,568 4,863,754,054 420,199,392 21,177,210,052

20.1 Stock-in-trade of Rupees 761.707 million (2022: Rupees 467.995 million) is being carried at net realizable value.

20.2 This includes stock of Rupees 239.836 million (2022: Rupees 0.371 million) sent to outside parties for processing.

20.3 Finished goods include stock in transit of Rupees 1,547.333 million (2022: Rupees 515.715 million).

		2023 Rupees	2022 Rupees
21.	TRADE DEBTS		
	Considered good:		
	Secured:		
	- Others	8,793,011,537	4,968,216,194
	Unsecured: - Related parties (Notes 21.3 and 21.4)	52,670,081	46,245,111
	- Others	2,658,254,643	2,811,367,345
		11,503,936,261	7,825,828,650
	Less: Allowance for expected credit losses (Note 21.7)	(94,186,247)	(84,822,783)
		11,409,750,014	7,741,005,867
21.1	Types of counterparties		
	Export		
	Corporate	7,736,114,653	4,395,470,287
	Other	-	
		7,736,114,653	4,395,470,287
	Local		
	Corporate	3,693,267,385	3,351,958,962
	Other	74,554,223	78,399,401
		3,767,821,608	<u>3,430,358,363</u> 7,825,828,650
			,,,,,,,,,,,,,,,,,,,,,,,,,,,,,,,,,,,,,,,

		2023 Rupees	2022 Rupees
21.2	Foreign jurisdictions of trade debts		
	Europe Asia, Africa and Australia United States of America and Canada	2,994,360,266 4,399,220,432 342,533,955 7,736,114,653	1,043,572,521 3,007,188,524 344,709,242 4,395,470,287
21.3	This represents amounts due from following related parties:		
	Nishat Chunian USA Inc subsidiary company Sweave Inc subsidiary company of Nishat Chunian	-	14,335,768
	USA Inc subsidiary company TLC Middle East Trading L.L.C subsidiary company	51,045,136 1,624,945 52,670,081	31,909,343 46,245,111

21.4 The maximum aggregate amount receivable from related parties at the end of any month during the year was as follows:

	2023 Rupees	2022 Rupees
Nishat Chunian USA Inc subsidiary company	59,378,900	525,871,026
Sweave Inc subsidiary company of Nishat Chunian USA Inc subsidiary company	59,620,312	31,909,343
TLC Middle East Trading L.L.C subsidiary company	5,972,327	-

21.5 Trade debts due from other than related parties of Rupees 1,486.234 million (2022: Rupees 1,606.790 million) were past due but not impaired. These relate to a number of independent customers from whom there is no recent history of default. The age analysis of these trade debts is as follows:

	2023 Rupees	2022 Rupees
Upto 1 month	1,444,883,537	1,605,244,931
1 to 6 months	36,288,948	593,788
More than 6 months	5,061,983	951,638
	1,486,234,468	1,606,790,357

21.6 Trade debts due from related parties amounting to Rupees 52.670 million (2022: Rupees 46.245 million) were past due but not impaired. The age analysis of these trade debts is as follows:

	2023 Rupees	2022 Rupees
Upto 1 month	51,045,136	-
1 to 6 months	1,624,945	26,296,523
More than 6 months	-	19,948,588
	52,670,081	46,245,111

		2023 Rupees	2022 Rupees
21.7	Allowance for expected credit losses		
	Opening balance	84,822,783	6,774,524
	Add: Recognized during the year (Note 31)	9,363,464	78,048,259
	Closing balance	94,186,247	84,822,783
22.	LOANS AND ADVANCES		
	Considered good:		
	Employees - interest free:		
	- Executives	7,029,541	5,860,950
	- Other employees	52,383,987	13,052,745
		59,413,528	18,913,695
	Current portion of long term loans to employees (Note 18)	6,407,900	11,255,193
	Advances to suppliers	3,983,056,293	1,825,984,647
	Advances to contractors	6,643,341	3,584,677
	Letters of credit	14,916,932	9,559,357
		4,070,437,994	1,869,297,569
	Considered doubtful:		
	Advances to suppliers	10,897,130	_
	Less: Provision for doubtful advances to suppliers (Note 31)	(10,897,130)	-
		-	
		4,070,437,994	1,869,297,569
23.	OTHER RECEIVABLES		
	Considered good:		
	Sales tax recoverable	3,319,118,504	1,179,950,975
	Export rebate and claims	74,857,601	31,683,585
	Duty drawback receivable	116,304,233	116,304,233
	Derivative financial instruments (Note 23.1)	19,326,849	7,776,329
	Insurance claim receivable	2,846,427	104,803
	Receivable from employees' provident fund trust (Note 23.2)	-	110,289,698
	Miscellaneous (Notes 23.3 and 23.4)	57,286,555	75,500,340
		3,589,740,169	1,521,609,963

23.1 This represents Pak Rupees denominated interest rate swap the Company entered into with two commercial banks. Under the terms of the Pak Rupees denominated interest rate swap arrangement, the Company pays fixed interest to the arranging banks on the notional Pak Rupees amount for the purposes of the Pak Rupees denominated interest rate swap and receives three months KIBOR floating rate interest from the arranging banks on the Rupee amount. There has been no transfer of liability under the arrangement, only the nature of the interest payment has changed. The Pak Rupees denominated interest rate swap outstanding as at 30 June 2023 has been marked to market and the resulting gain or loss has been recognized in the statement of profit or loss.

23.2 The maximum aggregate amount receivable from employees' provident fund trust at the end of any month during the year was as follows:

		2023 Rupees	2022 Rupees
	Nishat (Chunian) Limited - Employees Provident Fund	129,783,366	132,089,734
23.3	These include amounts due from following related parties and are	past due more thar	6 months:
	Nishat Chunian Properties (Private) Limited - subsidiary company	806,385	288,345
	T L C Middle East Trading L.L.C - subsidiary company	4,614,319	3,388,145
23.4	The maximum aggregate amount receivable from related parties was as follows:	at the end of any m	nonth during the year
	Nishat Chunian Properties (Private) Limited - subsidiary company	806,385	288,345
	T L C Middle East Trading L.L.C - subsidiary company	4,614,319	3,388,145
24.	SHORT TERM INVESTMENTS		
	Equity instrument (Note 24.1) Debt instruments - term deposit receipts (Note 24.2)	13,185,639 67,178,679 80,364,318	21,810,329 36,772,143 58,582,472
24.1	Equity instrument		
	At fair value through profit or loss: Adamjee Life Assurance Company Limited - quoted 956,174 (2022: 956,174) fully paid ordinary shares of Rupees 10 each Carrying value	21,810,329	26,772,872
	Unrealized loss for the year (Note 31)	(8,624,690)	(4,962,543)
	Fair value	13,185,639	21,810,329
24.2	Debt instruments - term deposit receipts		
	At amortized cost (Note 24.2.1) Add: Accrued interest	66,160,226	36,160,226
		1,018,453 67,178,679	611,917 36,772,143

24.2.1 These represent deposits under lien with the banks of the Company against bank guarantees of the same amount issued by the bank to Sui Northern Gas Pipelines Limited against gas connections and Director, Excise and Taxation, Karachi against disputed amount of infrastructure cess. Interest on term deposit receipts ranges from 9% to 20% (2022: 5.75% to 10.30%) per annum. The maturity period of these term deposit receipts is 1 and 12 months (2022: 1 and 12 months).

		2023 Rupees	2022 Rupees
25.	CASH AND BANK BALANCES		
	Cash with banks:		
	On saving accounts (Note 25.1) Including US\$ 11,820 (2022: US\$ 11,805) On current accounts	3,421,297	2,441,375
	Including US\$ 91,085 (2022: US\$ 133,012)	265,560,483	200,823,523
		268,981,780	203,264,898
	Cash in hand	10,051,500	5,742,150
		279,033,280	209,007,048

25.1 Rate of profit on saving accounts ranges from 12.50% to 19.50% (2022: 5.50% to 12.25%) per annum.

		2023 Rupees	2022 Rupees
26.	NON-CURRENT ASSET HELD FOR DISTRIBUTION TO OWNERS		
	Investment in subsidiary company		
	Nishat Chunian Power Limited - quoted (Note 26.1) Nil (2022: 187,585,820) fully paid ordinary shares of Rupees 10 each. Equity held Nil (2022: 51.07%)	-	1,875,858,200

26.1 As stated in detail in Note 1.4 and Note 1.6 to the audited financial statements of the Company for the year ended 30 June 2022, the Board of Directors of the Company in its meeting held on 21 February 2022 approved a Scheme of Compromises, Arrangement and Reconstruction ('the Scheme') [Under Sections 279 to 283 and 285 of the Companies Act, 2017] amongst the Company and its members and Nishat Chunian Properties (Private) Limited - subsidiary company and its members. On 11 April 2022, the aforesaid Scheme was unanimously approved by shareholders of the Company and Nishat Chunian Properties (Private) Limited - subsidiary company. On 29 June 2022, the Honourable Lahore High Court, Lahore approved the aforesaid Scheme. One of the principal objects of the Scheme was to make the Company and Nishat Chunian Power Limited (NCPL) totally independent of each other by the transfer amongst the members of the Company of 187,585,820 ordinary shares having face value of Rupees 10 each of NCPL.

The Effective Date of the Scheme for the purpose of transfer amongst the members of the Company of 187,585,820 ordinary shares of Nishat Chunian Power Limited owned by the Company was the commencement date of book closure (10 August 2022) announced by the Company in accordance with Pakistan Stock Exchange Limited Regulations. On 18 August 2022, the members of the Company have received 187,585,820 ordinary shares of Nishat Chunian Power Limited. Hence, the members of the Company have also become shareholders of Nishat Chunian Power Limited with effect from 18 August 2022. The Company transferred to its members 187,585,820 ordinary shares having face value of Rupees 10 each of Nishat Chunian Power Limited owned by it in the ratio of 0.78 share of Nishat Chunian Power Limited for one fully paid-up share of the Company. Pursuant to this distribution amongst and transfer to the members of the Company of 187,585,820 ordinary shares of Nishat Chunian Power Limited, the carrying amount of investment in 187,585,820 ordinary shares of Nishat Chunian Power Limited as at 10 August 2022 as per books of account of the Company i.e. Rupees 1,875,858,200 has been eliminated with a corresponding decrease in the revenue reserve of the Company by the same amount in accordance with Article 9 of the approved Scheme. The Company ceased to be the holding company of Nishat Chunian Power Limited (NCPL) and NCPL became an associated company of the Company on the basis of common directorship with effect from 10 August 2022.

		2023 Rupees	2022 Rupees
27.	REVENUE		
	Revenue from contracts with customers:		
	- Export sales (Note 27.1)	49,018,598,898	50,105,117,237
	- Local sales (Note 27.2)	18,069,261,116	11,581,010,746
	- Processing income (Note 27.3)	444,953,305	221,842,528
		67,532,813,319	61,907,970,511
	Export rebate	96,465,453	80,068,532
		67,629,278,772	61,988,039,043

27.1 These include sales of Rupees 21,193.683 million (2022: Rupees 22,214.601 million) made to direct exporters against standard purchase orders (SPOs). Further, such sales are net of sales tax amounting to Rupees 3,542.017 million (2022: Rupees 3,776.482 million).

		2023 Rupees	2022 Rupees
27.2	Local sales		
	Sales Less: Sales tax	21,088,244,668 (3,018,983,552) 18,069,261,116	13,562,076,587 (1,981,065,841) 11,581,010,746

27.2.1 Local sales includes waste sales of Rupees 1,420.479 million (2022: Rupees 1,029.773 million).

27.3 Processing income is net of sales tax amounting to Rupees 79.450 million (2022: Rupees 37.713 million).

The amount of Rupees 117.609 million included in contract liabilities (Note 8) at 30 June 2022 has been recognized as revenue during the year ended 30 June 2023 (2022: Rupees 186.609 million). 27.4

Disaggregation of revenue from contracts with customers 27.5

In the following table, revenue from contracts with customers is disaggregated by primary geographical market, major products and service lines and timing of revenue recognition:

	Spinning	ling	Wea	Weaving	Processing an	Processing and Home Textile	Power Ge	Power Generation	Lo	Total
Description	2023	2022	2023	2022	2023	2022	2023	2022	2023	2022
					Ru	Rupees				
Region										
Europe	639,613,662	367,588,018	798,966,974	430,421,126	8,805,752,473	7,799,152,167			10,244,333,109	8,597,161,311
United States of America and Canada	18,902,563		308,579,025	383,003,507	3,663,317,656	4,404,200,811	'	'	3,990,799,244	4,787,204,318
Asia, Africa, Australia	8,557,881,506	10,532,664,146	1,526,901,177	745,275,602	3,505,000,528	3,228,210,800	'	'	13,589,783,211	14,506,150,548
Pakistan	32,325,604,349	26,327,362,515	5,822,905,227	5,851,691,090	1,114,434,874	1,380,356,291	'	236,201,910	39,262,944,450	33,795,611,806
Processing income	954,772		128,394,558	59,279,196	315,603,975	162,563,332	'	'	444,953,305	221,842,528
Export rebate	·	'	721,232	786,809	95,744,221	79,281,723	ı	ı	96,465,453	80,068,532
	41,542,956,852	37,227,614,679	8,586,468,193	7,470,457,330	17,499,853,727	17,053,765,124		236,201,910	67,629,278,772	61,988,039,043
Timing of revenue recognition										
Products and services transferred at a point in time Products and services transferred	41,542,956,852	41,542,956,852 37,227,614,679	8,586,468,193	7,470,457,330	17,499,853,727	17,053,765,124		236,201,910	67,629,278,772	61,988,039,043

at a point in time 41,542,956,852 37,227,614,679 8,586,468,193 7,470,457,330 17,499,853,727 17,053,765,124 - 236,201,910 67,629,278,772 61,988,039,043 Products and services transferred over time $ \frac{41,542,956,852}{17,227,614,679} \frac{3,586,468,193}{8,586,468,193} \frac{7,470,457,330}{7,470,457,330} \frac{17,499,853,727}{17,499,853,727} \frac{17,053,765,124}{17,053,765,124} - \frac{236,201,910}{236,201,910} \frac{67,629,278,772}{61,988,039,043} \frac{-236,201,910}{21,988,039,043} \frac{-236,201,910}{17,910} \frac{-236,201,910}{67,629,278,772} \frac{-236,201,910}{21,988,039,043} \frac{-236,201,910}{21,988,039,043} \frac{-236,201,910}{21,910} \frac{-236,201,910}{61,629,278,772} \frac{-236,201,910}{21,910} \frac{-236,201,910}{61,629,278,772} \frac{-236,201,910}{21,988,039,043} \frac{-236,201,910}{21,988,039,043} \frac{-236,201,910}{21,910} \frac{-236,201,910}{21,910} \frac{-236,201,910}{21,988,039,043} \frac{-236,201,910}{21,988,039,043} \frac{-236,201,910}{21,988,039,043} \frac{-236,201,910}{21,910} \frac{-236,201,910}{21,988,039,043} \frac{-236,201,910}{21,988,039,043} \frac{-236,201,910}{21,988,039,043} \frac{-236,201,910}{21,988,039,043} \frac{-236,201,910}{21,910} \frac{-236,201,910}{21,988,039,043} \frac{-236,201,910}{21,988,039,043} \frac{-236,201,910}{21,988,039,043} \frac{-236,201,910}{21,910} \frac{-236,201,910}{21,910} \frac{-236,201,910}{21,988,039,043} \frac{-236,201,910}{21,988,048,048} \frac{-236,201,910}{21,988,048,048} \frac{-236,201,910}{21,988,048,048} \frac{-236,201,910}{21,988,048,048} \frac{-236,201,910}{21,988,048,048} \frac{-236,201,910}{21,988,048,048} \frac{-236,201,910}{21,988,048,048} \frac{-236,201,910}{21,988,048,048} \frac{-236,201,910}{21,988,048,048} \frac{-236,201,910}{21,988,048} \frac{-236,201,910}{21,988,048} \frac{-236,201,910}{21,988,048} \frac{-236,201,910}{21,988,048} \frac{-236,201,910}{21,988,048} -236,201$	Products and services transferred										
$\frac{1}{41,542,956,852} = \frac{1}{37,227,614,679} = \frac{1}{8,586,468,193} = \frac{1}{7,470,457,330} = \frac{1}{17,499,853,727} = \frac{1}{17,053,765,124} = \frac{1}{236,201,910} = \frac{1}{67,629,278,772} = \frac{1}{236,201,910} = \frac{1}{$	at a point in time	41,542,956,852	37,227,614,679	8,586,468,193	7,470,457,330	17,499,853,727	17,053,765,124	I	236,201,910	67,629,278,772	61,988,039,043
$\frac{1}{41,542,956,852} = \frac{1}{37,227,614,679} = \frac{1}{8,586,468,193} = \frac{1}{7,470,457,330} = \frac{1}{17,499,853,727} = \frac{1}{17,053,765,124} = \frac{1}{236,201,910} = \frac{1}{67,629,278,772} = \frac{1}{236,201,910} = \frac{1}{$	Products and services transferred										
37,227,614,679 8,586,468,193 7,470,457,330 17,499,853,727 17,053,765,124 - 236,201,910 67,629,278,772	over time		ı		1			,	ı	'	
		41,542,956,852		8,586,468,193	7,470,457,330	17,499,853,727	17,053,765,124		236,201,910		61,988,039,043

Major products / service lines

40,293,622,640 36,353,971,393	36,353,971,393	8,770,847	105,634,298	2,195,042	421,317,551	'	'	40,304,588,529	36,880,923,242
1,249,334,212	873,643,286	'		ı		ı	ı	1,249,334,212	873,643,286
	'	8,449,302,788	7,305,543,836		'		'	8,449,302,788	7,305,543,836
	'	128,394,558	59,279,196	4,422,058,654	3,078,752,242	·	'	4,550,453,212	3,138,031,438
	'	'		13,075,600,031	13,553,695,331	ı	ı	13,075,600,031	13,553,695,331
	'	ı	'	ı	'	·	235,571,887	'	235,571,887
	'	'			'	·	630,023	'	630,023
41,542,956,852 3	37,227,614,679	8,586,468,193	7,470,457,330	17,499,853,727	17,053,765,124		236,201,910	67,629,278,772	61,988,039,043

Revenue is recognised at point in time as per the terms and conditions of underlying contracts with customers. 27.6

		2023 Duração	2022 Dunaac
		Rupees	Rupees
28.	COST OF SALES		
	Raw materials consumed (Note 28.1)	46,905,868,984	38,370,334,008
	Packing materials consumed	1,290,338,697	1,464,264,458
	Stores, spare parts and loose tools consumed	1,143,086,060	1,009,158,733
	Processing charges	22,506,926	259,873,680
	Salaries, wages and other benefits (Note 28.2)	3,603,384,088	3,307,742,216
	Fuel and power	7,125,692,031	4,567,651,058
	Insurance	140,315,468	120,423,261
	Postage and telephone	1,081,612	830,757
	Travelling and conveyance	6,476,914	8,112,212
	Vehicles' running and maintenance	56,352,534	37,549,053
	Entertainment	19,327,906	16,722,804
	Depreciation on operating fixed assets (Note 14.1.2)	1,565,050,680	1,183,419,195
	Repair and maintenance	655,852,564	551,202,416
	Other factory overheads	121,367,139	108,729,927
		62,656,701,603	51,006,013,778
	Work-in-process		
	Add: Opening stock	2,378,018,568	2,081,215,813
	Less: Closing stock	(2,557,921,137)	(2,378,018,568)
		(179,902,569)	(296,802,755)
	Cost of goods manufactured	62,476,799,034	50,709,211,023
	Add: Finished goods and waste - opening stocks		
	Finished goods	4,863,754,054	3,511,748,772
	Waste	420,199,392	76,861,237
		5,283,953,446	3,588,610,009
		67,760,752,480	54,297,821,032
	Less: Finished goods and waste - closing stocks		
	Finished goods	(6,038,586,320)	(4,863,754,054)
	Waste	(681,947,132)	(420,199,392)
	Waste	(6,720,533,452)	(5,283,953,446)
		61,040,219,028	49,013,867,586
28.1	Raw materials consumed	01,040,210,020	
	Opening stock	13,515,238,038	12,544,593,834
	Add: Purchased during the year	47,666,210,555	39,340,978,212
		61,181,448,593	51,885,572,046
	Less: Closing stock	(14,275,579,609)	(13,515,238,038)
		46,905,868,984	38,370,334,008

28.2 Salaries, wages and other benefits include Rupees 40.770 million (2022: Rupees 34.137 million) and Rupees 115.406 million (2022: Rupees 96.550 million) in respect of accumulating compensated absences and provident fund contribution by the Company respectively.

2023 86

		2023 Rupees	2022 Rupees
29.	DISTRIBUTION COST		
23.	Salaries and other benefits (Note 29.1) Ocean freight Freight and octroi Local marketing expenses Forwarding and other expenses Export marketing expenses Export marketing expenses Commission to selling agents Rent, rates and taxes Printing and stationery Travelling and conveyance Postage and telephone Legal and professional Repair and maintenance Electricity and sui gas Entertainment Depreciation on right-of-use assets (Note 15)	$182,398,236 \\ 306,968,998 \\ 207,943,250 \\ 31,053,329 \\ 138,904,819 \\ 252,646,493 \\ 404,069,666 \\ 13,889,359 \\ 121,479 \\ 1,237,333 \\ 8,248,421 \\ 3,903,810 \\ 1,696,411 \\ 7,345,857 \\ 1,571,779 \\ 50,523,804 \\ \end{array}$	192,694,015 $514,334,691$ $163,684,134$ $16,055,808$ $121,454,403$ $258,023,142$ $352,449,643$ $14,030,978$ $168,444$ $1,097,779$ $8,324,925$ $2,939,611$ $597,286$ $4,666,719$ $1,405,091$ $48,939,254$
	Miscellaneous	5,190,460 1,617,713,504	4,368,604

29.1 Salaries and other benefits include Rupees 4.253 million (2022: Rupees 3.990 million) and Rupees 7.459 million (2022: Rupees 7.173 million) in respect of accumulating compensated absences and provident fund contribution by the Company respectively.

	2023 Rupees	2022 Rupees
30. ADMINISTRATIVE EXPENSES		
Salaries and other benefits - net (Note 30.1) Printing and stationery Vehicles' running and maintenance - net Travelling and conveyance Postage and telephone - net Fee and subscription Legal and professional Auditor's remuneration (Note 30.2) Electricity and sui gas - net Insurance Repair and maintenance - net Entertainment Depreciation on operating fixed assets (Note 14.1.2) Amortization on intangible asset (Note 16) Miscellaneous - net	283,580,456 6,357,860 13,332,802 63,457,826 6,646,390 15,265,809 27,460,731 4,313,635 5,607,859 5,255,775 13,860,229 7,617,444 23,047,221 478,970 21,089,200	385,323,039 6,899,267 2,406,663 22,859,490 5,401,354 6,410,078 28,124,911 5,271,569 1,986,442 3,850,983 18,399,807 8,487,631 16,025,856 233,626 4,906,493
	497,372,207	516,587,209

30.1 Salaries and other benefits include Rupees 3.411 million (2022: Rupees 2.299 million) and Rupees 6.858 million (2022: Rupees 5.597 million) in respect of accumulating compensated absences and provident fund contribution by the Company respectively.

		2023 Rupees	2022 Rupees
30.2	Auditor's remuneration		
	Statutory audit fee Special audit fee Half yearly review Certification fees Reimbursable expenses	3,000,000 - 778,635 250,000 285,000 4,313,635	2,662,053 1,411,695 707,850 231,335 258,636 5,271,569
31.	OTHER EXPENSES		
	Workers' profit participation fund (Note 8.4) Workers' welfare fund (Note 8.5) Donations (Note 31.1) Operating fixed assets written off Intangible asset written off (Note 16) Provision for doubtful advances to suppliers (Note 22) Allowance for expected credit losses (Note 21.7) Provision for slow moving, damaged and obsolete store items (Note 19.1) Export rebate receivable written off Unrealised loss on re-measurement of investment at fair value through profit or loss (Note 24.1)	- 10,657,183 29,928,191 44,550 10,897,130 9,363,464 9,841,358 - <u>8,624,690</u> 79,356,566	428,478,680 602,173 409,866,955 15,254,855 - - 78,048,259 - 7,444,410 4,962,543 944,657,875

31.1 These include donations amounting to Rupees 9.663 million (2022: Rupees 5.796 million) to Saleem Memorial Foundation (formerly: Mian Muhammad Yahya Trust), 31-Q, Gulberg II, Lahore in which Mr. Shahzad Saleem, Chief Executive is trustee and Rupees Nil (2022: Rupees 400 million) to Saleem Memorial Trust Hospital, 31-Q, Gulberg II, Lahore in which Mr. Shahzad Saleem, Chief Executive and Mr. Zain Shahzad, Director are members of board of directors.

		2023 Rupees	2022 Rupees
32.	OTHER INCOME		
	Income from financial assets		
	Return on bank deposits Return on term deposit receipts Net exchange gain Interest on derivative financial instruments - net Income from non-financial assets and others	1,459,670 5,304,433 601,680,724 89,292,247	4,894 10,346,642 365,193,856 -
	Gain on disposal of operating fixed assets - net Gain on transfer of freehold land Scrap sales Gain on termination of leases Credit balances written back Miscellaneous	17,445,208 - 190,173,258 538,277 19,545,699 11,845,073 937,284,589	30,108,638 148,144,290 171,501,735 918,309 - - 18,040,389 744,258,753

		2023 Rupees	2022 Rupees
33.	FINANCE COST		
	Mark-up / profit on:		
	 long term loans long term musharaka short term running finances export finances - Preshipment / SBP refinances short term finances - others Interest on derivative financial instruments - net Adjustment due to impact of IFRS 9 on GIDC (Note 7.1) Interest expense on lease liabilities (Note 6.1) Interest on workers' profit participation fund (Note 8.4) Bank charges and commission 	1,638,782,661 76,850,648 1,460,306,213 397,729,206 1,693,362,253 - 267,980 13,591,883 1,408,698 136,515,238 5,418,814,780	613,805,241 91,659,632 426,826,241 239,287,410 638,698,721 3,491,809 12,513,129 11,558,235 20,851,237 145,404,629 2,204,096,284
34.	TAXATION		
	Current	912,014,984	879,652,699

34.1 Provision for current taxation represents minimum tax on local sales, final tax on export sales and super tax.

		2023 Rupees	2022 Rupees
34.2	Reconciliation between tax expense and accounting profit		
	Accounting (loss) / profit before taxation	(86,912,724)	8,347,854,315
	Applicable tax rate	29%	29%
	Tax on accounting profit	(25,204,690)	2,420,877,751
	Tax effect of final tax regime income taxed at a lower rate	503,887,242	(17,482,833,466)
	Tax effect of minimum tax	233,804,846	-
	Tax effect of expenses and income that are not considered in determining taxable liability	18,484,899	15,705,040,582
	Tax effect of super tax	181,042,687	236,567,832
		912,014,984	879,652,699

34.3 Deferred income tax asset

Previously, the Company fell under the ambit of presumptive tax regime under section 169 of the Income Tax Ordinance, 2001 and provision for income tax was made accordingly. Now, the Company falls under normal tax regime to the extent of its local sales and provision for income tax has been made accordingly. Deferred income tax asset as at 30 June 2023 has been presented in these financial statements in view of the aforesaid explanation. The asset for deferred income tax originated due to timing differences relating to:

	2023 Rupees
Taxable temporary differences	
Accelerated tax depreciation	988,350,265
Right-of-use assets	44,137,429
	1,032,487,694
Deductible temporary differences	
Available tax losses	(528,598,162)
Lease liabilities	(51,766,421)
Provision for slow moving, damaged and obsolete store items	(1,074,676)
Provision for doubtful advances to suppliers	(1,189,967)
Allowance for expected credit losses	(10,285,138)
Unrealised loss on re-measurement of investment at fair	
value through profit or loss	-
Minimum tax carry forward	(488,557,826)
	(1,081,472,190)
Deferred income tax asset	(48,984,496)
Deferred income tax asset not recognized in these	
financial statements	48,984,496
Deferred income tax asset recognized in these	
financial statements	-

34.3.1 Deferred income tax asset of Rupees 241.952 million has not been recognized in these financial statements as the Company's management believes that sufficient taxable profits will not be probably available in foreseeable future, hence, the temporary differences may not reverse. Impact of deferred income tax asset on unrealised loss on re-measurement of investment at fair value through profit or loss is ignored because there is no possibility of adjustment in foreseeable future.



Tax losses related to un-absorbed tax depreciation	Accounting year to which the tax loss relates	Amount of unused tax loss	Accounting year in which tax loss will expire
		Rupees	
	2023	483,856,574	Unlimited
	2020	311,584,958	Unlimited
	2019	133,222,280	Unlimited
	2018	16,074,382	Unlimited
	2017	597,663,697	Unlimited
	2016	280,350,392	Unlimited
		1,822,752,283	

Minimum tax	Accounting year to which minimum tax relates	Amount of minimum tax	Accounting year in which minimum tax will expire
		Rupees	
	2023	233,804,846	2026
	2020	251,194,081	2025
	2019	3,558,899	2024
		488,557,826	

		2023	2022
35.	(LOSS) / EARNINGS PER SHARE - BASIC AND DILUTED		
	(Loss) / profit after taxation attributable to ordinary shareholders (Rupees)	(998,927,708)	7,468,201,616
	Weighted average number of ordinary shares outstanding during the year (Number)	240,119,029	240,119,029
	Basic (loss) / earnings per share (Rupees)	(4.16)	31.10

35.1 There is no dilutive effect on basic earnings per share for the year ended 30 June 2023 and 30 June 2022 respectively as the Company has no potential ordinary shares as on 30 June 2023 and 30 June 2022.

		2023 Rupees	2022 Rupees
36.	CASH (USED IN) / GENERATED FROM OPERATIONS		
	(Loss) / profit before taxation	(86,912,724)	8,347,854,315
	Adjustments for non-cash charges and other items:		
	Depreciation on operating fixed assets Amortization on intangible asset Depreciation on right-of-use assets Gain on disposal of operating fixed assets - net Gain on transfer of freehold land Intangible asset written off Provision for doubtful advances to suppliers Provision for slow moving, damaged and obsolete store items Operating fixed assets written off Finance cost Return on bank deposits Return on term deposit receipts Net exchange gain Allowance for expected credit losses Gain on termination of leases Export rebate receivable written off Unrealised loss on re-measurement of investment at fair value through profit or loss Credit balances written back Adjustment to GIDC payable Working capital changes (Note 36.1)	1,588,097,901 478,970 50,523,804 (17,445,208) - 44,550 10,897,130 9,841,358 29,928,191 5,418,814,780 (1,459,670) (5,304,433) (601,680,724) 9,363,464 (538,277) - - 8,624,690 (19,545,699) (19,952,391) (10,827,189,501) (4,453,413,789)	1,199,445,051 233,626 48,939,254 (30,108,638) (148,144,290) - - - 15,254,855 2,204,096,284 (4,894) (10,346,642) (365,193,856) 78,048,259 (918,309) 7,444,410 4,962,543 - - (1,544,480,184) 9,807,081,784
36.1	Working capital changes		
	(Increase) / decrease in current assets:		
	Stores, spare parts and loose tools Stock-in-trade Trade debts Loans and advances Short term prepayments Other receivables Increase / (decrease) in trade and other payables	(783,998,438) (2,376,824,146) (3,072,856,466) (2,205,987,718) 4,417,073 (2,068,130,206) (10,503,379,901) (323,809,600) (10,827,189,501)	(8,027,857) (2,962,790,396) (671,434,842) 1,402,430,160 32,198,384 223,579,416 (1,984,045,135) 439,564,951 (1,544,480,184)

Reconciliation of movement of liabilities to cash flows arising from financing activities: 36.2

		50	2023	
		-iabilities from fi	Liabilities from financing activities	
	Long term financing	Lease liabilities	Short term borrowings	Unclaimed dividend
		Rup	Rupees	
Opening balance	15,147,339,790	90,649,683	12,944,009,897	63,732,091
Financing obtained	375,543,759	'		ı
Lease liabilities recognised during the year	I	98,087,096	I	I
Repayment of financing	(1,623,490,344)	'	'	'
Repayment of lease liabilities	I	(49,992,943)		
Short term borrowings - net	I		14,937,707,947	'
Dividend declared				960,476,116
Dividend paid		ı		(955,067,136)
Other changes - non-cash movement	125,825,329	(6,009,422)		1
Closing balance	14,025,218,534	132,734,414	27,881,717,844	69,141,071
		70	2022	
		_iabilities from fi	Liabilities from financing activities	
	Long term	Lease	Short term	Unclaimed
	financing	liabilities	borrowings	dividend
		nn Rup	Rupees	
Opening balance	8,710,971,819	120,881,507	18,897,913,417	49,918,087
Financing obtained	9,798,969,235	I	I	I
Lease liabilities recognised during the year	I	25,199,677		I
Repayment of financing	(2,609,928,271)			I
Repayment of lease liabilities	1	(45,505,776)	ı	I
Short term borrowings - net	I	'	(5,953,903,520)	ı
Dividend declared	I	I	I	1,920,952,232
Dividend paid	I		ı	(1,907,138,228)
Other changes - non-cash movement	(752,672,993)	(9,925,725)	I	I
Closing balance	15,147,339,790	90,649,683	12,944,009,897	63,732,091

		2023 Rupees	2022 Rupees
36.3	Non-cash financing activities		
	Lease liabilities recognised during the year	98,087,096	25,199,677
	Other changes - non-cash movement	119,815,907	(762,598,718)

37. REMUNERATION OF CHIEF EXECUTIVE, DIRECTORS AND EXECUTIVES

Aggregate amount charged in the financial statements for the year for remuneration including certain benefits to the chief executive, directors and executives of the Company is as follows:

	Chief E	Executive	Dire	ctors	Exect	utives
	2023	2022	2023	2022	2023	2022
			Ruj	pees ······		
Managerial remuneration	29,184,616	28,219,536	2,817,022	5,994,200	160,639,200	119,695,799
Contribution to provident fund	-	-	209,039	499,317	13,381,245	9,970,660
House rent	11,673,846	11,287,812	1,126,809	2,397,680	64,255,680	47,878,319
Utilities	2,918,462	2,821,944	281,702	599,420	16,063,920	11,969,580
Others	-	-	115,339	4,340,437	6,798,820	19,189,916
	43,776,924	42,329,292	4,549,911	13,831,054	261,138,865	208,704,274
Number of persons	1	1	2	2	76	57

- **37.1** The Company provides to chief executive, directors and certain executives with free use of Company maintained cars.
- **37.2** Aggregate amount charged in these financial statements for meeting fee to seven (2022: seven) directors was Rupees 400,000 (2022: Rupees 580,000).
- **37.3** No remuneration was paid to non-executive directors of the Company.

38. TRANSACTIONS WITH RELATED PARTIES

Related parties comprise subsidiary companies, associated undertakings, other related companies, key management personnel and post employment benefit plan. The Company in the normal course of business carried out transactions with various related parties. Details of transactions with related parties, other than those which have been specifically disclosed elsewhere in these financial statements are as follows:

	2023 Rupees	2022 Rupees
Nishat Chunian Power Limited - associated company and former subsidiary company		
Common facilities cost charged Income sharing	19,800,000 558,615	19,800,000 -
Nishat Chunian USA Inc wholly owned subsidiary company		
Sale of goods	86,772,291	217,753,739
Sweave Inc wholly owned subsidiary company of Nishat Chunian USA Inc wholly owned subsidiary company		
Sale of goods	67,968,471	22,704,421
Nishat Chunian Properties (Private) Limited - wholly owned subsidiary company		
Investment made - ordinary shares issued against cash Investment made - ordinary shares issued against freehold land Payment of expenses on behalf of subsidiary company	- - 518,040	100,000 499,205,000 288,345
T L C Middle East Trading L.L.C - wholly owned subsidiary company		
Payment of expenses on behalf of subsidiary company Sale of goods	1,226,174 7,062,069	3,388,145 -
Saleem Memorial Trust Hospital - associated company		
Donation given	-	400,000,000
Saleem Memorial Foundation (formerly: Mian Muhammad Yahya Trust) - related party		
Donation given	9,662,783	5,796,955
Directors		
Dividend paid Adjustment of long term loan to ex - executive director Interest income on long term loan	250,417,492 4,312,684 64,991	495,024,460 223,310 90,571
Employees' Provident Fund Trust - related party		
Contribution made	129,722,971	109,320,065

38.1 Detail of compensation to key management personnel comprising of chief executive officer, directors and executives is disclosed in Note 37.

38.2	Following are the related p	parties with	whom the	Company h	had entered	into	transactions	or	have
	arrangements / agreements i	n place:							

Name of the related party	Basis of relationship	or agreem or arrang place du	ons entered nents and / ements in uring the ial year	Percentage of shareholding
		2023	2022	
Nishat Chunian Power Limited	Common directorship	Yes	Yes	None
Nishat Chunian USA Inc.	Wholly owned subsidiary company	Yes	Yes	100
Sweave Inc.	Wholly owned subsidiary of Nishat			
	Chunian USA Inc.	Yes	Yes	100
Nishat Chunian Properties				
(Private) Limited	Wholly owned subsidiary company	Yes	Yes	100
T L C Middle East Trading L.L.C	Wholly owned subsidiary company	Yes	Yes	100
Saleem Memorial Trust Hospital	Common directorship	Yes	Yes	None
Pakgen Power Limited	Common directorship	No	No	None
Saleem Memorial Foundation (formerly:	Directors of the company			
Mian Muhammad Yahya Trust)	are members	Yes	Yes	None
Pakistan Textile Council	Common directorship	No	No	None
Quaid-e-Azam Thermal Power				
(Private) Limited	Common directorship	No	No	None
Nishat (Chunian) Limited -				
Employees Provident Fund	Post-employment benefit plan	Yes	Yes	None
Mr. Shahzad Saleem	Chief executive	Yes	Yes	None
Mr. Zain Shahzad	Director	Yes	Yes	None
Mr. Farrukh Ifzal	Director	Yes	Yes	None
Ms. Ayesha Shahzad	Director	Yes	Yes	None
Mr. Muhammad Azam Siddique	Director	Yes	No	None
Ms. Mahnoor Adil	Director	No	No	None
Mr. Ahmad Hasnain	Director	No	No	None

38.3 Particulars of company incorporated outside Pakistan with whom the Company had entered into transactions or had agreements and / or arrangements in place are as follows:

Name of company	Country of incorporation	Basis of association	Percentage of shareholding
Nishat Chunian USA Inc.	USA	Wholly owned subsidiary company	100
Sweave Inc.	USA	Wholly owned subsidiary of Nishat Chunian USA Inc.	100
T L C Middle East Trading L.L.C	UAE	Wholly owned subsidiary company	100

38.4		2023, disclosu	ires relating to i	As on 30 June 2023, disclosures relating to investment and advance made in foreign companies are as follows:	vance made ir	n foreign compaı	nies are as follow	S:			
				Amoun	Amount of investment	ent	Terms and	A 6	Litigations	Default /	Gain / (loss)
	Name of the company	Jurisdiction	Beneficial owner	Made during the year ended 30 June	Rupees	Foreign currency	conditions of investment / advance	Amount of returns received	against investee company	breach relating to foreign company	on disposal of foreign investment
	Long term investments: Nishat Chunian USA Inc.	estments: USA	Nishat (Chunian) Limited	2013	10,823,000	USD 110,000	Investment in shares of subsidiary company	None	None	None	Not applicable
	Advance: T L C Middle East Trading L.L.C	UAE	Nishat (Chunian) Limited	2022 and 2023	4,614,319	AED 54,188 USD 5,643	Payment of expenses on behalf of subsidiary company	None	None	None	Not applicable
38.5		2022, disclosu	ires relating to i	As on 30 June 2022, disclosures relating to investment made in foreign company are as follows:	n foreign com	pany are as follo	.sw				
				Amoun	Amount of investment	ent	Terms and		Litigations	Default /	Gain / (loss)
	Name of the company	Jurisdiction	Beneficial owner	Made during the year ended 30 June	Rupees	Foreign currency	conditions of investment / advance	Amount of returns received	against investee company	breach relating to foreign company	on disposal of foreign investment
	Long term investments: Nishat Chunian USA Inc.	estments: USA	Nishat (Chunian) Limited	2013	10,823,000	USD 110,000	Investment in shares of subsidiary company	None	None	None	Not applicable
	Advance: T L C Middle East Trading L.L.C	UAE	Nishat (Chunian) Limited	2022	3,388,145	AED 54,188 USD 550	Payment of expenses on behalf of subsidiary company	None	None	None	Not applicable
39	NUMBER OF EMPLOYEES	EMPLOYEES								2023	2022
	Number of em	Number of employees as on 30 June	30 June	č						7,101	7,123
	Average mumic	er ur erripioyee	Average number of employees during the year	ਸ਼						1,112	1,401

Nishat (Chunian) Limited

97 2023

			Spinning	ing				Weaving	бu		Processing and	ng and	Doutor Consertion		Elimination of inter-segment	ter-segment	Total - Pommun	nacaa
	Zone - 1 (Unit No.1 and 5)	No.1 and 5)	Zone - 2 (Unit No. 4, 7 and 8)	o. 4, 7 and 8)	Zone - 3 (Unit No	No. 2, 3 and 6)	Unit - 1	-1	Unit - 2	2	Home Textile	extile			transactions	ions	10101	hindri
	2023	2022	2023	2022	2023	2022	2023	2022	2023	2022	2023	2022	2023	2022	2023	2022	2023	2022
Evternal									Rupee	Rupees				-				
- Export	11,451,797,932	11.619.512.500	9.010.020.092	8,841,439,803	9.089.878.500	11,398,409,901	858,384,541	479,509,556	2.634,447,176	2.334,681,699	15.974.070.657	15,431,563,778		-	•	•	49.018.598.898	50.105.117.237
- Local	436,292,935	278,403,477	6,217,580,181	2,917,464,871	5,336,432,440	2,172,384,127	3,499,848,186	3,573,117,673	1,464,672,500	1,023,082,397	1,114,434,874	1,380,356,291		236,201,910			_	11,581,010,746
 Export rebate and duty drawback 	1		1				'		721,232	786,809	95,744,221	79,281,723			1	1	96,465,453	80,068,532
- Others			954,772				128,394,558	59,279,196			315,603,975	162,563,332					444,953,305	221,842,528
	11,888,090,867	11,897,915,977	15,228,555,045	11,758,904,674	14,426,310,940	13,570,794,028	4,486,627,285	4,111,906,425	4,099,840,908	3,358,550,905	17,499,853,727	17,053,765,124		236,201,910			67,629,278,772	61,988,039,043
Inter-segment	2,850,069,051	2,058,198,609	1,373,375,478	1,723,804,165	1,977,299,729	2,192,606,443	1,398,356,040	1,857,726,913	5,601,247,379	4,976,753,525	•		8,391,073,391	4,040,221,137 (2	(21,591,421,068) ((16,849,310,792)		
	14,738,159,918	13,956,114,586	16,601,930,523	13,482,708,839	16,403,610,669	15,763,400,471	5,884,983,325	5,969,633,338	9,701,088,287	8,335,304,430	17,499,853,727	17,053,765,124	8,391,073,391	4,276,423,047 (2	(21,591,421,068) ((16,849,310,792)	67,629,278,772	61,988,039,043
Cost of sales	(14,466,663,660)	(10,600,210,362)	(15,864,402,094)		(15,539,094,503) ((11,539,432,285)	(5,320,297,078)	(5,067,008,848)	(9,347,660,464)	(7,859,051,607) ((13,657,611,923)	(15,735,790,243)	(8,435,910,374)	(4,378,889,493)	21,591,421,068	16,849,310,792	(61,040,219,028) (4	(49,013,867,586)
Gross profit / (loss)	271,496,258	3,355,904,224	737,528,429	2,799,913,299	864,516,166	4,223,968,186	564,686,247	902,624,490	353,427,823	476,252,823	3,842,241,804	1,317,974,881	(44,836,983)	(102,466,446)			6,589,059,744	12,974,171,457
Distribution cost	(238,717,616)	(332,841,719)	(117,181,746)	(74,419,211)	(165,393,234)	(160,014,215)	(110,482,876)	(82,351,578)	(69,149,413)	(43,451,260)	(916,788,619)	(1,012,156,544)	•	•	•	•	(1,617,713,504)	(1,705,234,527)
Administrative expenses	(63,769,298)	(88,681,906)	(65,861,807)	(75,910,931)	(76,942,168)	(99,035,001)	(45,519,692)	(58,925,943)	(28,490,025)	(31,091,165)	(190,501,155)	(147,386,079)	(26,288,062)	(15,556,184)		•	_	(516,587,209)
	(302,486,914)	(421,523,625)	(183,043,553)	(150,330,142)	(242,335,402)	(259,049,216)	(156,002,568)	(141,277,521)	(97,639,438)	(74,542,425)	(1,107,289,774)	(1,159,542,623)	(26,288,062)	(15,556,184)		•	(2,115,085,711)	(2,221,821,736)
Profit / (loss) before taxation and																		
unallocated income and expenses	(30,990,656)	2,934,380,599	554,484,876	2,649,583,157	622,180,764	3,964,918,970	408,683,679	761,346,969	255,788,385	401,710,398	2,734,952,030	158,432,258	(71,125,045)	(118,022,630)	•	1	4,473,974,033	10,752,349,721
Unallocated income and expenses Other expenses Other income Taxation Taxation (Loss) / profit after taxation																	(79,356,566) 937,284,589 (5,418,814,780) (5,418,814,780) (912,014,984) (998,927,708)	(944,657,875) 744,258,753 (2,204,096,284) (879,652,699) 7,468,201,616

40.1 Reconciliation of reportable segment assets and liabilities

			Spinning	ning				We	Weaving		Processing and	ng and	Dower Generation	neration	Total - Comnany	nacum
	Zone - 1 (Uni	Zone - 1 (Unit No.1 and 5)	Zone - 2 (Unit No. 4, 7 and 8)	Vo. 4, 7 and 8)	Zone - 3 (Unit	Zone - 3 (Unit No. 2, 3 and 6)	Unit	Unit - 1	Unit	Unit - 2	Home Textile	extile				
	2023	2022	2023	2022	2023	2022	2023	2022	2023	2022	2023	2022	2023	2022	2023	2022
								Kupees	səəd							
Total assets for reportable segments	10,251,734,362	7,149,327,201	7,149,327,201 12,529,897,554	8, 738, 066, 579	15,187,754,611	10,591,595,853	2,674,907,016	2,860,420,674	3,661,278,978	3,915,200,797	13,351,204,440 12,628,077,720	ü	6,351,922,991	5,210,054,429	64,008,699,952	51,092,743,253
Long terminestenses Long terminestments Non-current asset held for distribution to owners Other receivables Short term investments Gash and bank balances Other corporate assets Other corporate assets Tobal assets as per statement of financial position															510,128,000 3,589,740,169 80,364,318 279,033,280 1,377,795,479 69,845,761,198	510,128,000 1,875,858,200 1,521,609,963 58,582,472 209,007,048 4,167,705,164 59,435,634,100
Total liabilities for reportable segments	376,440,347	410,510,123	460,093,757	501,734,595	558,154,455	608,163,145	141,076,503	140,272,079	193,098,464	191,997,409	740,376,864	733,038,212	673,448,970	542,097,487	3,142,689,360	3,127,813,050
Long term framories. Long term framcing Accrued mark-up Short term borrowings Other corporate labilities Other corporate labilities Total liabilities as per statement of financial position	5														14,025,218,534 1,397,309,345 27,881,717,845 2,690,702,723 49,137,637,807	15,147,339,790 512,941,848 12,944,009,897 3,160,144,100 34,892,248,685
2 Geographical information																

Geograph 40.2

The Company's revenue from external customers by geographical location is detailed below:

Europe United Statas of America, Canada and South America Amica and Australia Export rebate Pakistan

8,597,161,311 4,787,204,318 14,506,150,548 80,068,532 34,017,454,334 61,988,039,043

10, 244, 333, 109 3, 990, 776, 728 3, 990, 776, 728 13, 589, 783, 211 96, 465, 453 39, 707, 920, 271 67, 629, 278, 772

2022 Rupees

2023 Rupees

All non-current assets of the Company as at reporting dates are located and operating in Pakistan.

Revenue from major customers 40.4

40.3

The Company's revenue is earned from a large mix of customers.

Based on the judgment made by the management printing, dyeing and home textle operating segments are of the Company have been aggregated into a single operating segment namely 'Processing and Home Textle' as these segments have similar economic characteristics in respect of nature of the products, nature of production process, type of customers, method of distribution and nature of regulatory environment. 40.5

SEGMENT INFORMATION

40.

Spinning		
Number of spindles installed	223,428	219,528
Number of spindles worked	200,850	206,221
Number of rooters installed	2,880	-
Number of rooters worked	2,566	-
Capacity after conversion into 20/1 count (Kgs.)	81,049,638	80,008,821
Actual production of yarn after conversion into 20/1 count (Kgs.)	79,851,861	78,893,713
Under utilization of available capacity was due to normal maintenance and t counts and vice versa.	ime lost in shifting c	of coarser counts to finer
counts and vice versa.		
Weaving Number of looms installed	379	379
Number of looms worked	365	379
Capacity after conversion into 50 picks - square yards	345,597,351	345,597,351
Actual production after conversion into 50 picks - square yards	216,850,138	256,118,920
Under utilization of available capacity was due to the following reasons:		
- change of articles required		
 higher count and cover factor 		
- due to normal maintenance		
Power plant		
Number of engines installed	19	19
Number of engines worked	19	19
Generation capacity (KWh)	334,953,000	334,953,000
Actual generation (KWh)	95,832,050	81,686,559
Under utilization of available capacity was due to normal maintenance and	demand.	
Process steam and coal fired power generation plant (46 MW)		
Installed	1	1
Worked	1	1
Number of shifts per day	3	3
Generation capacity (KWh)	404,064,000	404,064,000
Actual generation (KWh)	70,772,000	191,204,000
Solar power plant		
Installed	1	-
Worked	1	-
Generation capacity (KWh)	976,333	-
Actual generation (KWh)	918,173	-
Dyeing		
Number of thermosol dyeing machines	1	1
Number of stenters machines	5	5
Capacity in meters	43,200,000	54,600,000
Actual processing of fabrics - meters	26,205,932	48,532,979
Under utilization of available capacity was due to normal maintenance and	demand.	
Printing	i	
Number of printing machines	1	1
Capacity in meters	10,800,000	10,800,000
Actual processing of fabrics - meters Under utilization of available capacity was due to normal maintenance and	6,249,256 demand.	7,991,733
Digital printing	_	_

2023

2022

5	5
9,125,000	9,125,000
2,239,073	2,454,445
	-, -,

Stitching

41.

PLANT CAPACITY AND ACTUAL PRODUCTION

The plant capacity of this division is indeterminable due to multi product plant involving varying run length of order lots.

42. FINANCIAL RISK MANAGEMENT

42.1 Financial risk factors

The Company's activities expose it to a variety of financial risks: market risk (including currency risk, other price risk and interest rate risk), credit risk and liquidity risk. The Company's overall risk management programme focuses on the unpredictability of financial markets and seeks to minimize potential adverse effects on the Company's financial performance. The Company uses derivative financial instruments to hedge certain risk exposures.

Risk management is carried out by the Company's finance department under policies approved by the Board of Directors. The Company's finance department evaluates and hedges financial risks. The Board provides principles for overall risk management, as well as policies covering specific areas such as currency risk, other price risk, interest rate risk, credit risk, liquidity risk, use of derivative financial instruments and non-derivative financial instruments and investment of excess liquidity.

(a) Market risk

(i) Currency risk

Currency risk is the risk that the fair value or future cash flows of a financial instrument will fluctuate because of changes in foreign exchange rates. Currency risk arises mainly from future commercial transactions or receivables and payables that exist due to transactions in foreign currencies.

The Company is exposed to currency risk arising from various currency exposures, primarily with respect to the United States Dollar (USD), Euro and British Pound Sterling (GBP). Currently, the Company's foreign exchange risk exposure is restricted to bank balances, short term borrowings, lease liability and the amounts receivable / payable from / to the foreign entities. The Company uses forward exchange contracts to hedge its foreign currency risk, when considered appropriate. The Company's exposure to currency risk was as follows:

	2023	2022
Cash at banks - USD Trade debts - USD Trade debts - EURO Trade debts - GBP Trade and other payables - USD Trade and other payables - EURO Short term borrowings - USD Lease liability - USD Accrued mark-up - USD Net exposure - USD Net exposure - EURO Net exposure - GBP	102,905 25,194,754 1,615,755 - (359,438) (110,545) (1,382,154) (141,728) (64,566) 23,349,773 1,505,210	144,817 23,197,639 1,242,206 92,136 (655,813) (14,625) - - 22,686,643 1,227,581 92,136
The following significant exchange rates were applied during the year:		
Rupees per US Dollar Average rate Reporting date rate	251.98 286.18	179.29 202.50
Rupees per EURO Average rate Reporting date rate	265.46 312.85	199.13 212.00
Rupees per GBP Average rate Reporting date rate	305.43 364.74	235.07 246.00

Sensitivity analysis

If the functional currency, at reporting date, had weakened / strengthened by 5% against the USD, Euro and GBP with all other variables held constant, the impact on loss after taxation for the year would have been Rupees 353.799 million respectively lower / higher (2022: profit after taxation for the year would have been Rupees 229.213 million higher / lower), mainly as a result of exchange gains / losses on translation of foreign exchange denominated financial instruments. Currency risk sensitivity to foreign exchange movements has been calculated on a symmetric basis. In management's opinion, the sensitivity analysis is unrepresentative of inherent currency risk as the year end exposure does not reflect the exposure during the year.

(ii) Other price risk

Other price risk represents the risk that the fair value or future cash flows of a financial instrument will fluctuate because of changes in market prices (other than those arising from interest rate risk or currency risk), whether those changes are caused by factors specific to the individual financial instrument or its issuer, or factors affecting all similar financial instrument traded in the market. The Company is not exposed to commodity price risks.

Sensitivity analysis

The table below summarizes the impact of increase / decrease in the Pakistan Stock Exchange (PSX) Index on the Company's loss for the year. The analysis is based on the assumption that the equity index had increased / decreased by 5% with all other variables held constant and all the Company's equity instruments moved according to the historical correlation with the index:

Index	Impact on loss	Impact on profit
	2023	2022
	Rupees	Rupees
PSX Index (5% increase)	(659,282)	1,090,516
PSX Index (5% decrease)	659,282	(1,090,516)

(iii) Interest rate risk

This represents the risk that the fair value or future cash flows of a financial instrument will fluctuate because of changes in market interest rates.

The Company's interest rate risk arises mainly from long term financing, short term borrowings and investments at amortized cost. Borrowings obtained at variable rates expose the Company to cash flow interest rate risk. Borrowings obtained at fixed rate expose the Company to fair value interest rate risk.

At the reporting date the interest rate profile of the Company's interest bearing financial instruments was:

	2023 Rupees	2022 Rupees
Fixed rate instruments		
Financial liabilities		
Long term financing	5,829,959,331	6,574,535,578
Short term borrowings	7,027,349,773	3,874,638,840
	12,857,309,104	10,449,174,418
Financial assets		
Long term loans to employees	14,218,909	28,520,724
Short term investments	66,160,226	36,160,226
	80,379,135	64,680,950
Net exposure	(12,776,929,969)	(10,384,493,468)
Floating rate instruments		
Financial assets		
Long term loans to employees	3,343,902	4,350,946
Bank balances - saving accounts	3,421,297	2,441,375
	6,765,199	6,792,321
Financial liabilities		
Long term financing	8,195,259,203	8,572,804,212
Short term borrowings	20,854,368,071	9,069,371,057
-	29,049,627,274	17,642,175,269
Net exposure	(29,042,862,075)	(17,635,382,948)

Fair value sensitivity analysis for fixed rate instruments

The Company does not account for any fixed rate financial assets and liabilities at fair value through profit or loss. Therefore, a change in interest rate at the reporting date would not affect profit or loss of the Company.

Cash flow sensitivity analysis for variable rate instruments

If interest rates at the year end date, fluctuates by 1% higher / lower with all other variables held constant, loss after taxation for the year would have been Rupees 290.429 million higher / lower (2022: profit after taxation for the year would have been Rupees 167.646 million lower / higher), mainly as a result of higher / lower interest expense on floating rate borrowings. This analysis is prepared assuming the amounts of assets and liabilities outstanding at reporting dates were outstanding for the whole year.

(b) Credit risk

Credit risk represents the risk that one party to a financial instrument will cause a financial loss for the other party by failing to discharge an obligation. The carrying amount of financial assets represents the maximum credit exposure. The maximum exposure to credit risk at the reporting date was as follows:

	2023 Rupees	2022 Rupees
Long term security deposits	33,959,024	30,734,231
Trade debts	11,409,750,014	7,741,005,867
Loans and advances (including long term loans to employees)	76,976,339	51,785,365
Other receivables	79,459,831	83,381,472
Short term investments	80,364,318	58,582,472
Bank balances	268,981,780	203,264,898
	11,949,491,306	8,168,754,305

The credit quality of financial assets that are neither past due nor impaired can be assessed by reference to external credit ratings (If available) or to historical information about counterparty default rate:

		Rating		2023	2022
	Short Term	Long term	Agency	Rupees	Rupees
Banks					
Al Baraka Bank (Pakistan) Limited	A-1	A+	VIS	1,659,070	1,659,254
Allied Bank Limited	A1+	AAA	PACRA	-	38,882
Bank Alfalah Limited	A1+	AA+	PACRA	6,895,999	4,876,451
Bank Al-Habib Limited	A1+	AA+	PACRA	21,898	66,283
Dubai Islamic Bank (Pakistan) Limited	A-1+	AA	VIS	805,476	1,099,378
Faysal Bank Limited	A1+	AA	PACRA	2,710	104,292
Habib Bank Limited	A-1+	AAA	VIS	20,253,671	19,333,268
Industrial and Commercial Bank of China Limited	d P-1	A1	Moody's	351,374	99,278
JS Bank Limited	A1+	AA-	PACRA	25,320	625,320
MCB Bank Limited	A1+	AAA	PACRA	218,858,652	155,301,572
Meezan Bank Limited	A-1+	AAA	VIS	5,357,909	12,014,123
National Bank of Pakistan	A+	AAA	PACRA	407,010	2,611,126
Standard Chartered Bank (Pakistan) Limited	A1+	AAA	PACRA	-	297,930
The Bank of Punjab	A1+	AA+	PACRA	338,558	816,222
United Bank Limited	A-1+	AAA	VIS	4,954,094	3,563,759
Habib Metropolitan Bank Limited	A1+	AA+	PACRA	8,250,282	-
BankIslami Pakistan Limited	A1	AA-	PACRA	799,757	757,760
				268,981,780	203,264,898
Investments					
BankIslami Pakistan Limited	A1	A+	PACRA	20,711,898	21,046,544
Dubai Islamic Bank (Pakistan) Limited	A-1+	AA	VIS	16,105,137	15,725,599
The Bank of Punjab	A1+	AA+	PACRA	30,361,644	
Adamjee Life Assurance Company Limited	A++	A++	PACRA	13,185,639	21,810,329
				349,346,098	261,847,370



Due to the Company's long standing business relationships with these counterparties and after giving due consideration to their strong financial standing, management does not expect non-performance by these counter parties on their obligations to the Company. Accordingly the credit risk is minimal.

Trade debts

The Company applies the IFRS 9 simplified approach to measure expected credit losses which uses a lifetime expected loss allowance for all trade debts.

To measure the expected credit losses, trade receivables have been grouped based on shared credit risk characteristics and the days past due. These trade receivables are netted off with the collateral obtained, if any, from these customers to calculate the net exposure towards these customers. The Company has concluded that the expected loss rates for trade debts against local sales are different from the expected loss rates for trade debts against export sales.

The expected loss rates are based on the payment profiles of sales over a period of 36 months before 30 June 2023 and the corresponding historical credit losses experienced within this period. The historical loss rates are adjusted to reflect current and forward-looking information on macroeconomic factors affecting the ability of the customers to settle the receivables. The Company has identified the Gross Domestic Product, Unemployment, Interest, and the inflation Index to be the most relevant factors, and accordingly adjusts the historical loss rates based on expected changes in these factors.

On that basis, the loss allowance as at 30 June 2023 and 30 June 2022 was determined as follows:

At 30 June 2023

At 30 June 2023		Local sales			Export sales	
	Expected loss rate	Trade debts	Loss allowance	Expected loss rate	Trade debts	Loss allowance
	%	(Rupe	ees)	%	(Rup	ees)
Not past due	0.00%	1,172,020,175	-	0.00%	-	-
Up to 30 days	7.01%	1,223,039,442	85,760,253	0.11%	272,889,231	293,369
31 to 60 days	7.68%	34,830,367	2,674,102	0.15%	1,624,944	2,382
61 to 90 days	40.76%	718,989	293,047	17.16%	-	-
91 to 180 days	74.30%	739,593	549,521	46.53%	-	-
181 to 360 days	85.19%	3,027,881	2,579,471	67.21%	-	-
Above 360 days	100.00%	2,034,102	2,034,102	100.00%	-	
		2,436,410,549	93,890,496		274,514,175	295,751
Trade debts which are not subject						
to risk of default		1,331,411,059	-		7,461,600,478	
Total		3,767,821,608	93,890,496		7,736,114,653	295,751

At 30 June 2022

		Local sales			Export sales	
	Expected loss rate	Trade debts	Loss allowance	Expected loss rate	Trade debts	Loss allowance
	%	(Rupe	es)	%	(Rupe	es)
Not past due	0.00%	633,713,112	-	0.00%	570,863,875	-
Up to 30 days	5.78%	1,106,824,526	63,965,619	0.17%	498,420,405	856,517
31 to 60 days	6.40%	150,895	9,657	0.24%	-	-
61 to 90 days	33.19%	-	-	13.47%	-	-
91 to 180 days	59.40%	442,893	263,060	35.12%	26,296,523	9,234,390
181 to 360 days	65.85%	284,664	187,444	48.32%	19,948,589	9,639,122
Above 360 days	100.00%	666,974	666,974	100.00%	-	-
		1,742,083,064	65,092,754		1,115,529,392	19,730,029
Trade debts which are not subject						
to risk of default		1,688,275,299	-		3,279,940,895	-
Total		3,430,358,363	65,092,754		4,395,470,287	19,730,029

(c) Liquidity risk

Liquidity risk is the risk that an entity will encounter difficulty in meeting obligations associated with financial liabilities.

The Company manages liquidity risk by maintaining sufficient cash and the availability of funding through an adequate amount of committed credit facilities. At 30 June 2023, the Company had Rupees 19,818.773 million (2022: Rupees 26,057.057 million) available borrowing limits from financial institutions and Rupees 279.033 million (2022: Rupees 209.007 million) cash and bank balances. The management believes the liquidity risk to be low. Following are the contractual maturities of financial liabilities, including interest payments. The amount disclosed in the table are undiscounted cash flows:

Contractual maturities of financial liabilities as at 30 June 2023:

	Carrying Amount	Contractual cash flows	6 months or less	6-12 months	1-2 Years	More than 2 Years
·······Rupees ······						

Non-derivative financial liabilities:

Long term financing	14,025,218,534	21,879,557,508	1,195,112,708	1,450,664,894	3,157,702,763	16,076,077,143
Lease liabilities	132,734,414	159,346,991	38,346,353	40,286,404	43,484,847	37,229,387
Trade and other payables	2,484,967,112	2,484,967,112	2,484,967,112	-	-	-
Accrued mark-up / profit	1,397,309,345	1,397,309,345	1,397,309,345	-	-	-
Short term borrowings	27,881,717,844	28,919,544,150	28,919,544,150	-	-	-
Unclaimed dividend	69,141,071	69,141,071	69,141,071	-	-	-
	45,991,088,320	52,157,042,249	31,351,596,811	1,490,951,298	3,201,187,610	16,113,306,530

Contractual maturities of financial liabilities as at 30 June 2022:

	Carrying Amount	Contractual cash flows	6 months or less	6-12 months	1-2 Years	More than 2 Years
			Rup	ees		
Non-derivative financial liabilitie	es:					
Long term financing	15,147,339,790	22,107,858,668	1,426,624,416	1,102,355,979	2,978,470,189	16,600,408,084
Lease liabilities	90,649,683	110,115,330	25,456,747	18,022,544	35,564,384	31,071,655
Trade and other payables	2,995,175,273	2,995,175,273	2,995,175,273	-	-	-
Accrued mark-up / profit	512,941,848	512,941,848	512,941,848	-	-	-
Short term borrowings	12,944,009,897	13,099,198,492	13,099,198,492	-	-	-
Unclaimed dividend	63,732,091	63,732,091	63,732,091	-	-	-
Derivative financial liabilities	154,046,505	154,046,505	154,046,505	-	-	-
	31,907,895,087	39,043,068,207	18,277,175,372	1,120,378,523	3,014,034,573	16,631,479,739

The contractual cash flows relating to the above financial liabilities have been determined on the basis of interest rates / mark up rates effective as at reporting date. The rates of interest / mark up have been disclosed in note 5, note 6 and note 10 to these financial statements.

42.2 Financial instruments by categories

Assets as per statement of financial position

	2023		2022	
	At amortized cost	FVTPL	At amortized cost	FVTPL
	Rupees	Rupees	Rupees	Rupees
Long term security deposits	33,959,024	-	30,734,231	-
Trade debts	11,409,750,014	-	7,741,005,867	-
Loans and advances (including long term loans to employees)	76,976,339	-	51,785,365	-
Other receivables	60,132,982	19,326,849	75,605,143	7,776,329
Short term investments	67,178,679	13,185,639	36,772,143	21,810,329
Cash and bank balances	279,033,280	-	209,007,048	-
	11,927,030,318	32,512,488	8,144,909,797	29,586,658

2023 (104) Nishat (Chunian) Limited

	2023	2022	
	At amortized cost	At amortized cost	FVTPL
	Rupees	Rupees	Rupees
Liabilities as per statement of financial position			
Long term financing	14,025,218,534	15,147,339,790	-
Lease liabilities	132,734,414	90,649,683	-
Trade and other payables	2,484,967,112	2,995,175,273	154,046,505
Accrued mark-up / profit	1,397,309,345	512,941,848	-
Short term borrowings	27,881,717,844	12,944,009,897	-
Unclaimed dividend	69,141,071	63,732,091	-
	45,991,088,320	31,753,848,582	154,046,505

42.3

Reconciliation to the line items presented in the statement of financial position is as follows:

	2023				
	Financial assets	Non-financial assets	Assets as per statement of financial position		
	Rupees	Rupees	Rupees		
Assets					
Long term security deposits	33,959,024	-	33,959,024		
Trade debts	11,409,750,014	-	11,409,750,014		
Loans and advances (including long term loans to employees)	76,976,339	4,004,616,566	4,081,592,905		
Other receivables	79,459,831	3,510,280,338	3,589,740,169		
Short term investments	80,364,318	-	80,364,318		
Cash and bank balances	279,033,280	-	279,033,280		
_	11,959,542,806	7,514,896,904	19,474,439,710		
_					

		2023	
	Financial liabilities	Non-financial liabilities	Liabilities as per statement of financial position
	Rupees	Rupees	Rupees
Liabilities	-	-	•
Long term financing	14,025,218,534	-	14,025,218,534
Lease liabilities	132,734,414	-	132,734,414
Trade and other payables	2,484,967,112	1,737,955,620	4,222,922,732
Accrued mark-up	1,397,309,345	-	1,397,309,345
Short term borrowings	27,881,717,844	-	27,881,717,844
Unclaimed dividend	69,141,071	-	69,141,071
	45,991,088,320	1,737,955,620	47,729,043,940

Γ		2022	
	Financial assets	Non-financial assets	Assets as per statement of financial position
	Rupees	Rupees	Rupees
Assets			
Long term security deposits	30,734,231	-	30,734,231
Trade debts	7,741,005,867	-	7,741,005,867
Loans and advances (including long term loans to employees)	51,785,365	1,839,128,681	1,890,914,046
Other receivables	83,381,472	1,438,228,491	1,521,609,963
Short term investments	58,582,472	-	58,582,472
Cash and bank balances	209,007,048	-	209,007,048
_	8,174,496,455	3,277,357,172	11,451,853,627

		2022	
	Financial liabilities	Non-financial liabilities	Liabilities as per statement of financial position
	Rupees	Rupees	Rupees
Liabilities			
Long term financing	15,147,339,790	-	15,147,339,790
Lease liabilities	90,649,683	-	90,649,683
Trade and other payables	3,149,221,778	1,404,750,425	4,553,972,203
Accrued mark-up	512,941,848	-	512,941,848
Short term borrowings	12,944,009,897	-	12,944,009,897
Unclaimed dividend	63,732,091	-	63,732,091
	31,907,895,087	1,404,750,425	33,312,645,512

42.4 Offsetting financial assets and financial liabilities

As on reporting date, recognized financial instruments are not subject to off setting as there are no enforceable master netting arrangements and similar agreements.

43. CAPITAL RISK MANAGEMENT

The Company's objectives when managing capital are to safeguard the Company's ability to continue as a going concern in order to provide returns for shareholders and benefits for other stakeholders and to maintain an optimal capital structure to reduce the cost of capital. In order to maintain or adjust the capital structure, the Company may adjust the amount of dividends paid to shareholders, issue new shares or sell assets to reduce debt. Consistent with others in the industry and the requirements of the lenders, the Company monitors the capital structure on the basis of gearing ratio. This ratio is calculated as borrowings divided by total capital employed. Borrowings represent long term financing and short term borrowings obtained by the Company as referred to in note 5 and note 10 respectively. Total capital employed includes 'total equity' as shown in the statement of financial position plus 'borrowings'. The Company's strategy was to maintain a gearing ratio of 65% debt and 35% equity (2022: 65% debt and 35% equity).

		2023	2022
Borrowings Total equity Total capital employed	Rupees Rupees Rupees	42,739,735,309 20,708,123,391 63,447,858,700	29,069,942,566 24,543,385,415 53,613,327,981
Gearing ratio	Percentage	67.36	54.22

44. RECOGNIZED FAIR VALUE MEASUREMENTS - FINANCIAL INSTRUMENTS

(i) Fair value hierarchy

Judgements and estimates are made in determining the fair values of the financial instruments that are recognised and measured at fair value in these financial statements. To provide an indication about the reliability of the inputs used in determining fair value, the Company has classified its financial instruments into the following three levels. An explanation of each level follows underneath the table.

Recurring fair value measurements At 30 June 2023	Level 1	Level 2	Level 3	Total	

Financial assets

Investment in quoted shares - FVTPL	13,185,639	-	-	13,185,639
Derivative financial assets	-	19,326,849	-	19,326,849
Total financial assets	13,185,639	19,326,849	-	32,512,488

Recurring fair value measurements At 30 June 2023	Level 1	Level 2	Level 3	Total
Financial liabilities	I I	Rupe	es	
Derivative financial liabilities	-	-	-	-
Total financial liabilities	-	-	-	-
Recurring fair value measurements At 30 June 2022	Level 1	Level 2	Level 3	Total
	Rupees			
Financial assets				
Investment in quoted shares - FVTPL	21,810,329	-	-	21,810,329
Derivative financial assets	-	7,776,329	-	7,776,329
Total financial assets	21,810,329	7,776,329	-	29,586,658
Financial liabilities				
Derivative financial liabilities	-	154,046,505	-	154,046,505
Total financial liabilities	-	154,046,505	-	154,046,505

The above table does not include fair value information for financial assets and financial liabilities not measured at fair value if the carrying amounts are a reasonable approximation of fair value. Due to short term nature, carrying amounts of certain financial assets and financial liabilities are considered to be the same as their fair value. For the majority of the non-current receivables, the fair values are also not significantly different to their carrying amounts.

There were no transfers between levels 1 and 2 for recurring fair value measurements during the year. Further, there was no transfer in and out of level 3 measurements.

The Company's policy is to recognize transfers into and transfers out of fair value hierarchy levels as at the end of the reporting period.

Level 1: The fair value of financial instruments traded in active markets (such as publicly traded derivatives, and trading and equity securities) is based on quoted market prices at the end of the reporting period. The quoted market price used for financial assets held by the Company is the current bid price. These instruments are included in level 1.

Level 2: The fair value of financial instruments that are not traded in an active market (for example, over-the-counter derivatives) is determined using valuation techniques which maximise the use of observable market data and rely as little as possible on entity-specific estimates. If all significant inputs required to fair value an instrument are observable, the instrument is included in level 2.

Level 3: If one or more of the significant inputs is not based on observable market data, the instrument is included in level 3. This is the case for unlisted equity securities.

(ii) Valuation techniques used to determine fair values

Specific valuation techniques used to value financial instruments include the use of quoted market prices or dealer quotes for similar instruments.

45. UNUTILIZED CREDIT FACILITIES

	Non-f	Non-funded		ded	
	2023	2023 2022		2022	
			Rupees		
Total facilities	16,330,500,000	15,306,000,000	62,558,508,000	55,127,000,000	
Utilized at the end of the year	3,527,148,786	3,010,007,923	42,739,735,309	29,069,942,566	
Unutilized at the end of the year	12,803,351,214	12,295,992,077	19,818,772,691	26,057,057,434	

46. EVENTS AFTER THE REPORTING PERIOD

The Board of Directors of the Company at their meeting held on 28 September 2023 has proposed cash dividend of Rupees Nil per share (2022: Rupee 4 per ordinary share) in respect of the year ended 30 June 2023. However, this event has been considered as non-adjusting events under IAS 10 'Events after the Reporting Period' and has not been recognized in these financial statements.

47. PROVIDENT FUND

As at the reporting date, Nishat (Chunian) Limited - Employees Provident Fund is in the process of regularizing its investments in accordance with section 218 of the Companies Act, 2017 and the regulations formulated for this purpose by Securities and Exchange Commission of Pakistan. Head of Department, Adjudication Department - I, Adjudication Division, Securities and Exchange Commission of Pakistan vide his Order dated 04 July 2023 has advised the trustees of Nishat (Chunian) Limited - Employees Provident Fund to ensure compliance of the aforesaid requirements of law latest by 31 December 2023.

48. DATE OF AUTHORIZATION FOR ISSUE

These financial statements were authorized for issue on 28 September 2023 by the Board of Directors of the Company.

49. CORRESPONDING FIGURES

Corresponding figures have been re-arranged, wherever necessary, for the purpose of comparison. However, no significant rearrangements have been made except for the following:

Description	Reclassified from	Reclassified to	2022
			Rupees
Amortization of deferred income - Government grant	Other income	Finance cost	93,632,066

50. GENERAL

Figures have been rounded off to nearest of Rupee.

CHIEF EXECUTIVE



PATTERN OF SHAREHOLDING

AS AT JUNE 30, 2023

Number of	Sharehold	ding	Total Number of	Percentage of	
Shareholders	From	То	Shares Held	Total Capital	
2902	1	100	71,120	0.03	
1652	101	500	526,316	0.22	
1162	501	1000	967,482	0.40	
2017	1001	5000	5,492,268	2.29	
604	5001	10000	4,789,649	1.99	
229	10001	15000	2,896,889	1.21	
105	15001	20000	1,927,370	0.80	
87	20001	25000	2,028,021	0.84	
59	25001	30000	1,673,808	0.70	
37	30001	35000	1,245,654	0.52	
40	35001	40000	1,513,250	0.63	
19	40001	45000	820,012	0.34	
37	45001	50000	1,828,770	0.76	
22	50001	55000	1,167,703	0.49	
23	55001	60000	1,351,500	0.56	
13	60001	65000	817,642	0.34	
20	65001	70000	1,359,615	0.57	
14	70001	75000	1,031,755	0.43	
6	75001	80000	469,382	0.20	
6	80001	85000	498,939	0.21	
2	85001	90000	177,195	0.07	
5	90001	95000	465,693	0.19	
15	95001	100000	1,499,829	0.62	
5	100001	105000	510,120	0.21	
2	105001	110000	218,047	0.09	
2	110001	115000	225,448	0.09	
2	115001	120000	237,500	0.10	
5	120001	125000	620,147	0.26	
3	125001	130000	388,000	0.16	
2	130001	135000	265,380	0.11	
1	135001	140000	135,400	0.06	
3	140001	145000	427,075	0.18	
7	145001	150000	1,047,500	0.44	
3	150001	155000	455,900	0.19	
6	155001	160000	952,612	0.40	
2	165001	170000	337,002	0.14	
1	170001	175000	175,000	0.07	
1	175001	180000	180,000	0.07	
2	180001	185000	368,296	0.15	

Number of	Sharehold	ling	Total Number of	Percentage of	
Shareholders	From	То	Shares Held	Total Capital	
1	185001	190000	189,632	0.08	
4	195001	200000	800,000	0.33	
4	200001	205000	807,863	0.34	
1	205001	210000	208,000	0.09	
3	210001	215000	639,060	0.27	
4	215001	220000	870,740	0.36	
1	220001	225000	225,000	0.09	
3	225001	230000	686,000	0.29	
2	230001	235000	465,233	0.19	
1	240001	245000	241,864	0.10	
4	245001	250000	1,000,000	0.42	
4	260001	265000	1,056,770	0.44	
2	270001	275000	545,573	0.23	
3	280001	285000	846,060	0.35	
1	285001	290000	287,600	0.12	
3	295001	300000	897,000	0.37	
2	310001	315000	625,500	0.26	
1	320001	325000	325,000	0.14	
1	335001	340000	339,700	0.14	
2	340001	345000	690,000	0.29	
1	355001	360000	360,000	0.15	
1	370001	375000	370,007	0.15	
2	395001	400000	795,418	0.33	
1	420001	425000	423,146	0.18	
1	425001	430000	430,000	0.18	
1	430001	435000	433,958	0.18	
1	440001	445000	443,000	0.18	
1	445001	450000	450,000	0.19	
2	495001	500000	1,000,000	0.42	
1	545001	550000	550,000	0.23	
1	595001	600000	600,000	0.25	
2	640001	645000	1,284,769	0.54	
2	645001	650000	1,300,000	0.54	
2	680001	685000	1,366,887	0.57	
1	820001	825000	823,200	0.34	
1	895001	900000	900,000	0.37	
1	985001	990000	985,450	0.41	
2	995001	1000000	2,000,000	0.83	
1	1105001	1110000	1,107,500	0.46	
1	1110001	1115000	1,115,000	0.46	
1	1195001	1200000	1,200,000	0.50	
1	1295001	1300000	1,300,000	0.54	
1	1335001	1340000	1,338,955	0.56	



Number of	Shareh	olding	Total Number of	Percentage of
Shareholders	From	То	Shares Held	Total Capital
1	1355001	1360000	1,357,921	0.57
1	1360001	1365000	1,364,321	0.57
1	1435001	1440000	1,438,000	0.60
1	1535001	1540000	1,536,758	0.64
1	1625001	1630000	1,629,603	0.68
1	2445001	2450000	2,446,275	1.02
1	2455001	2460000	2,458,014	1.02
1	2470001	2475000	2,472,214	1.03
1	2495001	2500000	2,500,000	1.04
1	3295001	3300000	3,298,882	1.37
1	4200001	4205000	4,204,368	1.75
1	4495001	4500000	4,500,000	1.87
1	4730001	4735000	4,731,628	1.97
1	5640001	5645000	5,644,999	2.35
1	5805001	5810000	5,807,791	2.42
1	7225001	7230000	7,227,659	3.01
1	8365001	8370000	8,368,697	3.49
1	8810001	8815000	8,810,125	3.67
1	9030001	9035000	9,034,630	3.76
1	11820001	11825000	11,822,562	4.92
1	20865001	20870000	20,866,776	8.69
1	55110001	55115000	55,110,632	22.95
9,221	<to< td=""><td>tal></td><td>240,119,029</td><td>100.00</td></to<>	tal>	240,119,029	100.00

CATEGORIES OF SHAREHOLDERS

AS AT JUNE 30, 2023

NISHAT (CHUNIAN) LIMITED CATEGORIES OF SHAREHOLDERS AS ON JUNE 30, 2023

	CATEGORIES OF SHAREHOLDERS	NO. OF SHAREHOLDERS	TOTAL SHARES HELD	PERCENTAGE					
A)	A) Directors/Chief Executive Officer and their spouse and minor Children								
	Mr. Shahzad Saleem	1	55,110,632	22.95					
	Mrs. Farhat Saleem	2	5,915,838	2.46					
	Mr. Zain Shahzad	1	1,338,955	0.56					
	Mr. Farrukh Ifzal	1	500	0.00					
	Spouse:								
	Mrs. Ayesha Shahzad w/o Mr. Shah	zad Saleem 2	238,448	0.10					
	TOTAL: -	7	62,604,373	26.07					
B)	Executives								
	N/A	-	-	0.00					
C)	Associated Companies, Undertakings and relat	ed parties 4	39,963,940	16.64					
D)	Public Sectors Companies & Corporations		-	-					
E)	NIT and IDBP (ICP UNIT)	4	4,209,970	1.75					
F)	Banks, Development Financial Institutions & No	on-Banking							
	Financial Institutions	22	17,518,524	7.30					
H)	Insurance Companies	6	8,128,721	3.39					
I)	Modarabas & Mutual Funds	15	4,703,013	1.96					
J)	*Shareholding 5% or more	2	87,799,970	36.57					
K)	Joint Stock Companies	89	8,981,696	3.74					
L)	Others	55	4,506,972	1.88					
M)	General Public	9,019	89,501,820	37.27					
	TOTAL: -	9,221	240,119,029	100.00					

* Shareholders having 5% or above shares exist in other categories therefore not included in total.

Shareholding Detail of 5% or more

Name of Shareholder	Shares held	%
MR. SHAHZAD SALEEM	55,110,632	22.95
NISHAT MILLS LIMITED	32,689,338	13.61
TOTAL :-	87,799,970	36.46





NISHAT (CHUNIAN) LIMITED AND ITS SUBSIDIARY COMPANIES

CONSOLIDATED FINANCIAL STATEMENTS WITH ACCOMPANYING INFORMATION

30 June 2023



INDEPENDENT AUDITOR'S REPORT

To the members of Nishat (Chunian) Limited

Qualified Opinion

We have audited the annexed consolidated financial statements of Nishat (Chunian) Limited and its subsidiaries (the Group), which comprise the consolidated statement of financial position as at 30 June 2023, and the consolidated statement of profit or loss, the consolidated statement of comprehensive income, the consolidated statement of changes in equity and the consolidated statement of cash flows for the year then ended, and notes to the consolidated financial statements, including a summary of significant accounting policies and other explanatory information.

In our opinion, except for the effects of the matter described in the Basis for Qualified Opinion section of our report, the consolidated financial statements give a true and fair view of the consolidated financial position of the Group as at 30 June 2023, and its consolidated financial performance and its consolidated cash flows for the year then ended in accordance with the accounting and reporting standards as applicable in Pakistan.

Basis for Qualified Opinion

The financial statements of Nishat Chunian USA Inc. - Subsidiary Company, T L C Middle East Trading L.L.C - Subsidiary Company and Sweave Inc. - Sub-Subsidiary Company for the year ended 30 June 2023 were un-audited. Hence, total assets of Rupees 125,552,887 as at 30 June 2023 and total turnover and net profit of Rupees 298,383,857 and Rupees 3,920,084 respectively for the year ended 30 June 2023 pertaining to the aforesaid Companies have been incorporated in these consolidated financial statements by the management using un-audited financial statements.

We conducted our audit in accordance with International Standards on Auditing (ISAs) as applicable in Pakistan. Our responsibilities under those standards are further described in the *Auditor's Responsibilities for the Audit of the Consolidated Financial Statements* section of our report. We are independent of the Group in accordance with the International Ethics Standards Board for Accountants' *Code of Ethics for Professional Accountants* as adopted by the Institute of the Chartered Accountants of Pakistan (the Code), and we have fulfilled our other ethical responsibilities in accordance with the Code. We believe that the audit evidence we have obtained is sufficient and appropriate to provide a basis for our qualified opinion.

Key Audit Matters

Key audit matters are those matters that, in our professional judgment, were of most significance in our audit of the consolidated financial statements of the current period. These matters were addressed in the context of our audit of the consolidated financial statements as a whole, and in forming our opinion thereon, and we do not provide a separate opinion on these matters. In addition to the matter described in the Basis for Qualified Opinion section we have determined the matters described below to be the key audit matters to be communicated in our report.



Following are the Key audit matters:

Sr. No.	Key audit matters	How the matters were addressed in our audit
1.	Inventory existence and valuation	
	Inventory of the textile business of the Group represented a material position in the consolidated statement of financial position.	Our procedures over existence and valuation of inventory included, but were not limited to:
	Inventory is measured at the lower of cost and net realizable value.	 To test the quantity of inventories at all locations, we assessed the corresponding inventory observation instructions and participated in inventory counts on sites. Based
	We identified existence and valuation of inventory as a key audit matter due to its size and the judgment involved in valuation.	on samples, we performed test counts and compared the quantities counted by us with the results of the counts of the management.
	For further information on inventory, refer to the following:	• For a sample of inventory items, re-performed the weighted average cost calculation and compared the weighted average cost
	 Summary of significant accounting policies, Inventories note 2.15 to the consolidated financial statements. Stores, spare parts and loose tools note 19 and stock-in-trade note 20 to the consolidated 	 appearing on valuation sheets. We tested that the ageing report used by management correctly aged inventory items by agreeing a sample of aged inventory items to the last recorded invoice.
	financial statements.	 On a sample basis, we tested the net realizable value of inventory items to recent selling prices and re-performed the calculation of the inventory write down, if any.
		• We assessed the percentage write down applied to older inventory with reference to historic inventory write downs and recoveries on slow moving inventory.
		• In the context of our testing of the calculation, we analysed individual cost components and traced them back to the corresponding underlying documents. We furthermore challenged changes in unit costs.
		• We also made inquires of management, including those outside of the finance function, and considered the results of our testing above to determine whether any specific write downs were required.
2.	Revenue recognition	
	We identified recognition of revenue of textile business of the Group as a key audit matter because revenue is one of the key performance indicators	Our procedures included, but were not limited to:We obtained an understanding of the process



Sr. No.	Key audit matters	How the matters were addressed in our audit
	 and gives rise to an inherent risk that revenue could be subject to misstatement to meet expectations or targets. For further information, refer to the following: Summary of significant accounting policies, Revenue recognition note 2.21 to the consolidated financial statements. Revenue note 27 to the consolidated financial statements. 	 relating to recognition of revenue and testing the design, implementation and operating effectiveness of key internal controls over recording of revenue. We compared a sample of revenue transactions recorded during the year with sales orders, sales invoices, delivery documents and other relevant underlying documents. We compared a sample of revenue transactions recorded around the year-end with the sales orders, sales invoices, delivery documents and other relevant underlying documents of IFRS 15 'Revenue from Contracts with Customers'. We also considered the appropriateness of disclosures in the consolidated financial statements.
3.	Contingencies	
	As disclosed in Note 14 to the accompanying consolidated financial statements, the Group has contingent liabilities in respect of various matters, which are pending adjudication before respective authorities and courts of law. Contingencies require management to make judgments and estimates in relation to the interpretation of laws, statutory rules and regulations, and the probability of outcome and financial impact, if any, on the Group for disclosure and recognition and measurement of any provisions that may be required against such contingencies in accordance with applicable financial reporting standards. Due to significance of amounts involved,	 obtaining an understanding of the process and controls on this area relevant to our audit. Further, we have: Obtained and reviewed detail of the pending matters and discussed the same with the Group's management. Reviewed the correspondence of the Group with the relevant authorities, tax and legal advisors, including judgments or orders passed by the competent authorities in relation to the issues involved or matters which have similarities with the issues involved. Obtained and reviewed confirmations from the
	uncertainties with respect to the outcome of matters and use of significant management judgments and estimates to assess the same including related	Group's external tax and legal advisors for their views on the probable outcome of the open tax assessments and other contingencies.

Sr. No.	Key audit matters	How the matters were addressed in our audit
	 financial impacts, we considered this as a key audit matter. For further information on contingencies, refer to the following: Summary of significant accounting policies, Contingent liabilities note 2.34 and note 2.1(c) to the consolidated financial statements. Contingencies note 14 to the consolidated financial statements. 	 Involved internal tax professionals to assess reasonability of management's conclusions on such pending matters. Reviewed and evaluated the adequacy of disclosures made in respect of such contingencies in accordance with the requirements of the financial reporting standards as applicable in Pakistan.
4.	 Capital expenditures The textile business of the Group is investing significant amounts in its operations and there are a number of areas where management judgement impacts the carrying value of property, plant and equipment and its respective depreciation profile. These include among other the decision to capitalize or expense costs; and review of useful life of the assets including the impact of changes in the Group's strategy. We focused on this area since the amounts have a significant impact on the financial position of the Group and there is significant impact on the reporting of the financial position for the Group. Therefore, considered as one of the key audit matters. For further information, refer to the following: Summary of significant accounting policies, Fixed assets - property, plant, equipment and deprecation note 2.5 to the consolidated financial statements. Fixed assets note 15 to the consolidated financial statements. 	 Our procedures included, but were not limited to: We tested operating effectiveness of controls in place over the property, plant and equipment cycle including the controls over whether costs incurred on activities is capital or operating in nature. We evaluated the appropriateness of capitalization policies and depreciation rates. We performed tests of details on costs capitalized. We verified the accuracy of management's calculation used for the impairment testing.

Information Other than the Financial Statements and Auditor's Report Thereon

Management is responsible for the other information. The other information comprises the information included in the annual report, but does not include the consolidated financial statements and our auditor's report thereon.

Our opinion on the consolidated financial statements does not cover the other information and we do not express any form of assurance conclusion thereon.

In connection with our audit of the consolidated financial statements, our responsibility is to read the other information and, in doing so, consider whether the other information is materially inconsistent with the consolidated financial statements or our knowledge obtained in the audit or otherwise appears to be materially misstated.

If, based on the work we have performed, we conclude that there is a material misstatement of this other information, we are required to report that fact. As described in the Basis for Qualified Opinion section above, we are unable to conclude whether or not the other information is materially misstated with respect to this matter.

Responsibilities of Management and the Board of Directors for the Consolidated Financial Statements

Management is responsible for the preparation and fair presentation of the consolidated financial statements in accordance with accounting and reporting standards as applicable in Pakistan and Companies Act, 2017 and for such internal control as management determines is necessary to enable the preparation of consolidated financial statements that are free from material misstatement, whether due to fraud or error.

In preparing the consolidated financial statements, management is responsible for assessing the Group's ability to continue as a going concern, disclosing, as applicable, matters related to going concern and using the going concern basis of accounting unless management either intends to liquidate the Group or to cease operations, or has no realistic alternative but to do so.

The Board of Directors is responsible for overseeing the Group's financial reporting process.

Auditor's Responsibilities for the Audit of the Consolidated Financial Statements

Our objectives are to obtain reasonable assurance about whether the consolidated financial statements as a whole are free from material misstatement, whether due to fraud or error, and to issue an auditor's report that includes our opinion. Reasonable assurance is a high level of assurance, but is not a guarantee that an audit conducted in accordance with ISAs as applicable in Pakistan will always detect a material misstatement when it exists. Misstatements can arise from fraud or error and are considered material if, individually or in the aggregate, they could reasonably be expected to influence the economic decisions of users taken on the basis of these consolidated financial statements.

As part of an audit in accordance with ISAs as applicable in Pakistan, we exercise professional judgment and maintain professional skepticism throughout the audit. We also:

- Identify and assess the risks of material misstatement of the consolidated financial statements, whether due
 to fraud or error, design and perform audit procedures responsive to those risks, and obtain audit evidence
 that is sufficient and appropriate to provide a basis for our opinion. The risk of not detecting a material
 misstatement resulting from fraud is higher than for one resulting from error, as fraud may involve collusion,
 forgery, intentional omissions, misrepresentations, or the override of internal control.
- Obtain an understanding of internal control relevant to the audit in order to design audit procedures that are appropriate in the circumstances, but not for the purpose of expressing an opinion on the effectiveness of the Group's internal control.
- Evaluate the appropriateness of accounting policies used and the reasonableness of accounting estimates and related disclosures made by management.



- Conclude on the appropriateness of management's use of the going concern basis of accounting and, based on the audit evidence obtained, whether a material uncertainty exists related to events or conditions that may cast significant doubt on the Group's ability to continue as a going concern. If we conclude that a material uncertainty exists, we are required to draw attention in our auditor's report to the related disclosures in the consolidated financial statements or, if such disclosures are inadequate, to modify our opinion. Our conclusions are based on the audit evidence obtained up to the date of our auditor's report. However, future events or conditions may cause the Group to cease to continue as a going concern.
- Evaluate the overall presentation, structure and content of the consolidated financial statements, including the disclosures, and whether the consolidated financial statements represent the underlying transactions and events in a manner that achieves fair presentation.
- Obtain sufficient appropriate audit evidence regarding the financial information of the entities or business activities within the Group to express an opinion on the consolidated financial statements. We are responsible for the direction, supervision and performance of the group audit. We remain solely responsible for our audit opinion.

We communicate with the Board of Directors regarding, among other matters, the planned scope and timing of the audit and significant audit findings, including any significant deficiencies in internal control that we identify during our audit.

We also provide the Board of Directors with a statement that we have complied with relevant ethical requirements regarding independence, and to communicate with them all relationships and other matters that may reasonably be thought to bear on our independence, and where applicable, related safeguards.

From the matters communicated with the Board of Directors, we determine those matters that were of most significance in the audit of the consolidated financial statements of the current period and are therefore the key audit matters. We describe these matters in our auditor's report unless law or regulation precludes public disclosure about the matter or when, in extremely rare circumstances, we determine that a matter should not be communicated in our report because the adverse consequences of doing so would reasonably be expected to outweigh the public interest benefits of such communication.

The engagement partner on the audit resulting in this independent auditor's report is Atif Anjum.

RIAZ AHMAD & COMPANY Chartered Accountants

LAHORE

Date: September 28, 2023

UDIN: AR202310132wvNjH1ID8

CONSOLIDATED STATEMENT OF FINANCIAL POSITION

AS AT JUNE 30, 2023

		2023	2022
	Note	Rupees	Rupees
EQUITY AND LIABILITIES			
SHARE CAPITAL AND RESERVES			
Authorized share capital	3	3,700,000,000	3,700,000,000
Issued, subscribed and paid-up share capital	4	2,401,190,290	2,401,190,290
Reserves	5	18,171,158,417	32,657,384,568
Equity attributable to equity holders of the Holding Com	pany	20,572,348,707	35,058,574,858
Non-controlling interest		-	11,738,807,602
Total equity		20,572,348,707	46,797,382,460
LIABILITIES			
NON-CURRENT LIABILITIES			
Long term financing	6	12,538,265,074	13,440,603,387
Lease liabilities	7	68,666,567	56,004,356
Deferred liabilities	8	677,389,719	832,798,931
		13,284,321,360	14,329,406,674
CURRENT LIABILITIES			
Trade and other payables	9	4,256,686,796	5,579,166,619
Accrued mark-up / profit	10	1,397,309,345	715,241,848
Short term borrowings	11	27,881,717,844	23,795,735,897
Current portion of non-current liabilities	12	2,137,618,315	2,355,338,885
Provision for taxation - net	13	144,605,460	85,914,198
Unclaimed dividend		69,141,059	80,295,091
		35,887,078,819	32,611,692,538
Total liabilities		49,171,400,179	46,941,099,212
CONTINGENCIES AND COMMITMENTS	14		
TOTAL EQUITY AND LIABILITIES		69,743,748,886	93,738,481,672

The annexed notes form an integral part of these consolidated financial statements.

CHIEF EXECUTIVE



CONSOLIDATED STATEMENT OF FINANCIAL POSITION

AS AT JUNE 30, 2023

	Note	2023	2022 Dunaca
	Note	Rupees	Rupees
ASSETS			
NON-CURRENT ASSETS			
NON-CORNENT ASSETS			
Fixed assets	15	24,024,055,144	32,445,127,666
Right-of-use assets	16	113,172,896	74,651,170
Intangible asset	17	1,845,938	635,708
Long term loans to employees	18	11,154,911	22,597,477
Long term security deposits		33,959,024	30,834,231
		24,184,187,913	32,573,846,252
CURRENT ASSETS			
Stores, spare parts and loose tools	19	2,511,321,040	2,441,786,960
Stock-in-trade	20	23,625,236,042	23,477,068,261
Trade debts	21	11,362,604,208	21,415,577,350
Loans and advances	22	4,070,437,994	2,263,625,569
Short term deposits and prepayments	23	9,255,894	40,008,963
Other receivables	24	3,616,758,129	2,609,647,618
Short term investments	25	80,364,318	8,668,130,472
Cash and bank balances	26	283,583,348	248,790,227
		45,559,560,973	61,164,635,420

TOTAL ASSETS

69,743,748,886

93,738,481,672

CHIEF FINANCIAL OFFICER

CONSOLIDATED STATEMENT OF PROFIT OR LOSS

FOR THE YEAR ENDED JUNE 30, 2023

	Note	2023 Rupees	2022 Rupees
REVENUE	27	70,949,361,113	88,025,787,239
COST OF SALES	28	(63,814,404,149)	(71,252,893,149)
GROSS PROFIT		7,134,956,964	16,772,894,090
DISTRIBUTION COST	29	(1,711,532,156)	(1,899,290,875)
ADMINISTRATIVE EXPENSES	30	(522,630,079)	(707,742,205)
OTHER EXPENSES	31	(193,309,017)	(1,097,423,578)
		(2,427,471,252)	(3,704,456,658)
		4,707,485,712	13,068,437,432
OTHER INCOME	32	948,007,203	763,256,195
PROFIT FROM OPERATIONS		5,655,492,915	13,831,693,627
FINANCE COST	33	(5,496,070,172)	(3,098,813,982)
PROFIT BEFORE TAXATION		159,422,743	10,732,879,645
TAXATION	34	(912,050,964)	(881,527,308)
(LOSS) / PROFIT AFTER TAXATION		(752,628,221)	9,851,352,337
(LOSS) / PROFIT ATTRIBUTABLE TO:			
EQUITY HOLDERS OF THE HOLDING COMPANY		(871,909,855)	8,626,151,313
NON-CONTROLLING INTEREST		119,281,634	1,225,201,024
		(752,628,221)	9,851,352,337
(LOSS) / EARNINGS PER SHARE - BASIC AND DILUTED	35	(3.63)	35.92

The annexed notes form an integral part of these consolidated financial statements.

CHIEF EXECUTIVE



CONSOLIDATED STATEMENT OF COMPREHENSIVE INCOME

FOR THE YEAR ENDED JUNE 30, 2023

	2023 Rupees	2022 Rupees
(LOSS) / PROFIT AFTER TAXATION	(752,628,221)	9,851,352,337
OTHER COMPREHENSIVE INCOME		
Items that will not be reclassified to profit or loss	-	-
Items that may be reclassified subsequently to profit or loss:		
Exchange difference on translation of foreign operations	7,176,761	1,991,564
Other comprehensive income for the year	7,176,761	1,991,564
TOTAL COMPREHENSIVE (LOSS) / INCOME FOR THE YEAR	(745,451,460)	9,853,343,901
TOTAL COMPREHENSIVE (LOSS) / INCOME ATTRIBUTABLE TO:		
EQUITY HOLDERS OF THE HOLDING COMPANY NON-CONTROLLING INTEREST	(864,733,094) 119,281,634 (745,451,460)	8,628,142,877 1,225,201,024 9,853,343,901

The annexed notes form an integral part of these consolidated financial statements.



CONSOLIDATED STATEMENT OF CASH FLOWS

FOR THE YEAR ENDED JUNE 30, 2023

	Note	2023 Rupees	2022 Rupees
CASH FLOWS FROM OPERATING ACTIVITIES			
Cash (used in) / generated from operations	36	(6,428,278,931)	18,626,723,330
Net increase in long term security deposits Finance cost paid Income tax paid Net decrease / (increase) in long term loans to employee Net cash (used in) / generated from operating activitie		(3,224,793) (4,756,925,773) (853,359,702) 15,355,127 (12,026,434,072)	(266,622) (2,829,427,990) (463,853,093) (3,950,842) 15,329,224,783
CASH FLOWS FROM INVESTING ACTIVITIES			
Capital expenditure on property, plant and equipment Proceeds from disposal of operating fixed assets Capital expenditure on intangible asset Short term investments - net Interest received Net cash from / (used in) investing activities		(2,795,636,433) 120,402,239 (1,733,750) 8,188,933,548 22,931,967 5,534,897,571	(7,477,912,115) 80,521,546 (591,164) (8,224,260,872) 54,517,058 (15,567,725,547)
CASH FLOWS FROM FINANCING ACTIVITIES			
Proceeds from long term financing Repayment of long term financing Repayment of lease liabilities Short term borrowings - net Dividend paid Net cash from / (used in) financing activities Net increase / (decrease) in cash and cash equivalent	S	375,543,759 (1,632,167,201) (49,992,943) 8,827,733,390 (955,067,148) 6,566,049,857 74,513,356	9,798,969,235 (2,644,543,271) (45,505,776) (5,288,543,698) (1,908,851,228) (88,474,738) (326,975,502)
Impact of exchange translation Cash and cash equivalents of Nishat Chunian Power Limited - former subsidiary company and now associated company (Note 37) Cash and cash equivalents at the beginning of the ye	ar	7,176,761 (46,896,996) 248,790,227	1,991,564 - 573,774,165
Cash and cash equivalents at the end of the year		283,583,348	248,790,227

The annexed notes form an integral part of these consolidated financial statements.

CHIEF EXECUTIVE



CHIEF FINA

DIRECTOR

CHANGES IN EQUITY CONSOLIDATED STATEMENT **OF**

÷

ı 600,553,890

1,629,221,278

30,615,698

2,401,190,290

,

7,176,761 7,176,761

FOR THE YEAR ENDED JUNE 30, 2023

			ATTRIBU	TABLE TO EQUI	ATTRIBUTABLE TO EQUITY HOLDERS OF THE HOLDING COMPANY	THE HOLDING CON	APANY			
		CAPITAL	CAPITAL RESERVES	R	REVENUE RESERVES	S			-NON-	TOTAL
CAP	SHARE Capital	Exchange translation reserve	Share premium	General reserve	Un-appropriated profit	Total	T0TAL Reserves	SHAREHOLDERS' Equity	CONTROLLING INTEREST	EQUITY
						Rupees				
2,401,	2,401,190,290	21,447,373	600,553,890	1,629,221,278	23,698,971,382	25,328,192,660	25,950,193,923	28,351,384,213	10,513,606,578	38,864,990,791
		1	1	1	(1.200.595.145)	(1.200.595.145)	(1.200.595.145)	(1.200.595.145)	1	(1.200.595.145)
		'	•		(720,357,087)	(720,357,087)	(720,357,087)	(720,357,087)	1	(720,357,087)
	'	'	'	'	(1,920,952,232)	(1,920,952,232)	(1,920,952,232)	(1,920,952,232)	'	(1,920,952,232)
	'	•	1	'	8,626,151,313	8,626,151,313	8,626,151,313	8,626,151,313	1,225,201,024	9,851,352,337
	'	1,991,564		ı	I	I	1,991,564	1,991,564	ı	1,991,564
	'	1,991,564		,	8,626,151,313	8,626,151,313	8,628,142,877	8,628,142,877	1,225,201,024	9,853,343,901
2,401,	2,401,190,290	23,438,937	600,553,890	1,629,221,278	30,404,170,463	32,033,391,741	32,657,384,568	35,058,574,858	11,738,807,602	46,797,382,460

2021	
June	
at 30	
e as	
3alance	
-	

Interim dividend for the year ended 30 June 2022 Final dividend for the year ended 30 June 2021 Transactions with owners: @ Rupees 5 per share @ Rupees 3 per share

Other comprehensive income for the year Total comprehensive income for the year Balance as at 30 June 2022 Profit for the year

Final dividend for the year ended 30 June 2022 Transactions with owners:

Adjustment due to transfer of investment of Holding company in Nishat Chunian Power Limited - former subsidiary company and now associated @ Rupees 4 per share company (Note 37)

ï

ı

.

Other comprehensive income for the year Total comprehensive loss for the year Balance as at 30 June 2023 Loss for the year

inancial statements.
of these consolidated fi
s form an integral part of these consolidat
The annexed notes t

(720,357,087)	(1,920,952,232)	9,851,352,337	1,991,564	9,853,343,901	46,797,382,460	(960,476,116)	(24,519,106,177)	(25,479,582,293)	(752,628,221)	7,176,761	(745,451,460)	20,572,348,707
I		1,225,201,024	I	1,225,201,024	11,738,807,602	,	(11,858,089,236)	(11,858,089,236)	119,281,634	I	119,281,634	
(720,357,087)	(1,920,952,232)	8,626,151,313	1,991,564	8,628,142,877	35,058,574,858	(960,476,116)	(12,661,016,941)	(13,621,493,057)	(871,909,855)	7,176,761	(864,733,094)	20,572,348,707
(720,357,087)	(1,920,952,232)	8,626,151,313	1,991,564	8,628,142,877	32,657,384,568	(960,476,116)	(12,661,016,941)	(13,621,493,057)	(871,909,855)	7,176,761	(864,733,094)	18,171,158,417
(720,357,087)	(1,920,952,232)	8,626,151,313	I	8,626,151,313	32,033,391,741	(960,476,116)	(12,661,016,941)	(13,621,493,057)	(871,909,855)	I	(871,909,855)	17,539,988,829
(720,357,087)	(1,920,952,232)	8,626,151,313	I	8,626,151,313	30,404,170,463	(960,476,116)	(12,661,016,941)	(13,621,493,057)	(871,909,855)	I	(871,909,855)	15,910,767,551

ICIAL OFFICER

NOTES TO THE CONSOLIDATED FINANCIAL STATEMENTS

FOR THE YEAR ENDED JUNE 30, 2023

1. THE GROUP AND ITS OPERATIONS

1.1 The Group consists of:

Holding Company

• Nishat (Chunian) Limited

Subsidiary Companies

- Nishat Chunian Properties (Private) Limited
- Nishat Chunian USA Inc.
- Sweave Inc.
- T L C Middle East Trading L.L.C

(a) Nishat (Chunian) Limited

Nishat (Chunian) Limited (the Holding Company) is a public limited company incorporated in Pakistan under the repealed Companies Ordinance, 1984 (Now Companies Act, 2017) and is listed on Pakistan Stock Exchange Limited. Its registered office is situated at 31-Q, Gulberg II, Lahore. The Holding Company is engaged in business of spinning, weaving, dyeing, printing, stitching, processing, doubling, sizing, buying, selling and otherwise dealing in yarn, fabrics and made-ups made from raw cotton, synthetic fibre and cloth and to generate, accumulate, distribute, supply and sell electricity.

(b) Nishat Chunian Properties (Private) Limited

Nishat Chunian Properties (Private) Limited is a private limited, a wholly owned subsidiary of Nishat (Chunian) Limited, company incorporated in Pakistan under the Companies Act, 2017 on 31 January 2022. The registered office of Nishat Chunian Properties (Private) Limited is situated at 31-Q, Gulberg II, Lahore. The principal line of business of Nishat Chunian Properties (Private) Limited is marketing and development of all types of real estate including developed or undeveloped land, housing or commercial projects including commercial markets or multi-storeyed building (for commercial or residential purposes), shopping centres, restaurants, hotels, recreational facilities, etc.

(c) Nishat Chunian USA Inc.

Nishat Chunian USA Inc., a wholly owned subsidiary of Nishat (Chunian) Limited, is a foreign subsidiary incorporated under the Business Corporation Laws of the State of New York. The registered office of Nishat Chunian USA Inc. is situated at 230 Fifth Avenue, Suite 1406, New York, NY 10001, USA. The principal business of the Nishat Chunian USA Inc. is to import home textile products and distribute to local retailers.

(d) Sweave Inc.

Sweave Inc. is a foreign subsidiary incorporated under the Business Corporation Laws of the State of New York. The registered office of Sweave Inc. is situated at 2728 Railroad Grade Road, Fleetwood, NC 28262, USA. The principal business of the Sweave Inc. is e-commerce retail of home textile products to its domestic customers. Sweave Inc. is a wholly owned subsidiary of Nishat Chunian USA Inc.

(e) T L C Middle East Trading L.L.C

T L C Middle East Trading L.L.C is a limited liability company - Single Owner (LLC - SO) formed in pursuance to the Federal Law No. (2) of 2015 concerning commercial companies and registered with the Department of Economic Development, Government of Dubai. Date of incorporation of T L C Middle East Trading L.L.C is 14 October 2021. The principal business of T L C Middle East Trading L.L.C is textile trading, blankets, towels and linen trading. Commercial address of T L C Middle East Trading L.L.C is Office No. M13, Fatima Building, Al Suq Al Kabeer, Dubai, United Arab Emirates. The capital of T L C Middle East Trading L.L.C is AED 300,000 divided into 300 shares, the value of each share is AED 1,000. Nishat (Chunian) Limited shall own 100% shares of T L C Middle East Trading L.L.C. However, Nishat (Chunian) Limited has not yet remitted funds into the bank account of T L C Middle East Trading L.L.C against the shares subscribed and expects to make investment in shares of T L C Middle East Trading L.L.C shortly.

1.2 Nishat Chunian Power Limited - former subsidiary company

Nishat Chunian Power Limited is a public Company limited by shares incorporated in Pakistan on 23 February 2007 under the repealed Companies Ordinance, 1984 (now Companies Act, 2017). Nishat Chunian Power Limited's ordinary shares are listed on the Pakistan Stock Exchange Limited. The principal activity of Nishat Chunian Power Limited is to build, own, operate and maintain a fuel fired power station having gross capacity of 200 MW and net capacity of 195.722 MW at Jamber Kalan, Tehsil Pattoki, District Kasur, Punjab, Pakistan. The address of the registered office of Nishat Chunian Power Limited is 31-Q, Gulberg II, Lahore. On 13 November 2007, Nishat Chunian Power Limited entered into a Power Purchase Agreement ('PPA') with its sole customer, National Transmission and Dispatch Company Limited ('NTDC') for twenty-five years which commenced from 21 July 2010. On 11 February 2021, Nishat Chunian Power Limited entered into a Novation Agreement to the PPA with NTDC and Central Power Purchasing Agency (Guarantee) Limited ('CPPA-G' and also referred to as the 'Power Purchaser'), whereby, NTDC irrevocably transferred all of its rights, obligations and liabilities under the PPA to CPPA-G and thereafter, NTDC ceased to be a party to the PPA, and CPPA-G became a party to the PPA in place of NTDC. Further, on the same day, Nishat Chunian Power Limited entered into the PPA Amendment Agreement, whereby the Agreement Year that was ending on 20 July 2021 was extended by seventy five (75) days to 04 October 2021. Therefore, the existing term of the PPA Agreement has been extended by seventy five days to twenty five years and seventy five days ending on 04 October 2035.

Nishat Chunian Power Limited was a subsidiary of Nishat (Chunian) Limited (NCL) that held 51.07% shares of Nishat Chunian Power Limited. The Board of Directors of Nishat (Chunian) Limited (NCL) in its meeting held on 21 February 2022 approved a Scheme of Compromises, Arrangement and Reconstruction (Under Sections 279 to 283 and 285 of the Companies Act, 2017) amongst NCL and its members and Nishat Chunian Properties (Private) Limited (subsidiary of NCL) and its members. One of the principal objects of the Scheme was to make NCL and Nishat Chunian Power Limited totally independent of each other by the transfer amongst the members of NCL of 187,585,820 ordinary shares of Nishat Chunian Power Limited owned by NCL. On 29 June 2022, the Honourable Lahore High Court, Lahore approved the aforesaid Scheme. The Effective Date of the Scheme for this purpose was the commencement date of book closure i.e. 10 August 2022 as announced by NCL in accordance with Pakistan Stock Exchange Limited Regulations. After the completion of necessary corporate and legal formalities in this regard, Nishat Chunian Power Limited ceased to be the subsidiary of NCL with effect from 10 August 2022.

Sr. No.	Business units and office	Address				
	Manufacturing units:					
1	Spinning Units 1, 4, 5, 7 and 8	49th Kilometre, Multan Road, Bhai Pheru, Tehsil Pattoki, District Kasur.				
2	Spinning Units 2, 3, 6 and Weaving and 46 MW and 8 TPH process steam coal fired power generation project.	49th Kilometre, Multan Road, Bhai Pheru, Tehsil Pattoki, District Kasur.				
3	Dyeing, Printing and Stitching.	4th Kilometre, Manga Road, Raiwind.				
4	Office – Pakistan	31-Q, 31-C-Q and 10-N, Gulberg-II, Lahore.				
5	Office - USA	230 Fifth Avenue, Suite 1406, New York, NY 10001.				
6	Office - USA	2728 Railroad Grade Road, Fleetwood, North Carolina, NC 28262.				
7	Office - UAE	Office No. M13, Fatima Building, Al Suq Al Kabeer, Dubai, United Arab Emirates.				
8	Retail stores					
9	The Linen Company (TLC) – I	Outlet No. 9-10, 2nd Floor Gulberg Galleria Mall, Lahore.				
10	The Linen Company (TLC) – II	Shop No. 008, 2nd Floor, Packages Mall, Lahore.				
11	The Linen Company (TLC) – III	Outlet No. 21-22, Lower Ground Floor, WTC Giga Mall, DHA Phase 2, Islamabad.				
12	The Linen Company (TLC) – IV	Shop No. 45, 3rd Floor, Centaurus Mall, Islamabad.				
13	The Linen Company (TLC) – V	Shop No. G-14, Ground Floor Ocean Mall, Clifton, Karachi.				
14	The Linen Company (TLC) – VI	Plot No. HC-3, Block No. 4, KDA Scheme No. 5, Clifton Karachi.				
15	The Linen Company (TLC) – VII	Shop 8, 1 st Floor, Bosan Road, Multan.				
16	The Linen Company (TLC) – VIII	Shop 14-B-1, Ground Floor, Mall of Lahore, Tufail Road, Lahore Cantt.				
17	Warehouse	Room No. 1022, 10th Floor, 4-16 West 33rd Street, Manhattan, City of New York.				

1.4 Significant restrictions

Cash and bank balances held in foreign countries are subject to local exchange control regulations. These regulations provide for restrictions on exporting capital from these countries, other than through normal dividends. The carrying amount of these assets included within the consolidated financial statements to which these restrictions apply is Rupees 4.446 million (2022: Rupees 18.651 million).

2. SUMMARY OF SIGNIFICANT ACCOUNTING POLICIES

The significant accounting policies applied in the preparation of these consolidated financial statements are set out below. These policies have been consistently applied to all years presented, unless otherwise stated:

2.1 Basis of preparation

a) Statement of compliance

These consolidated financial statements have been prepared in accordance with the accounting and reporting standards as applicable in Pakistan. The accounting and reporting standards applicable in Pakistan comprise of:

- International Financial Reporting Standards (IFRSs) issued by the International Accounting Standards Board (IASB) as notified under the Companies Act, 2017; and
- Provisions of and directives issued under the Companies Act, 2017.

Where provisions of and directives issued under the Companies Act, 2017 differ from the IFRSs, the provisions of and directives issued under the Companies Act, 2017 have been followed.

b) Accounting convention

These consolidated financial statements have been prepared under the historical cost convention except as otherwise stated in the respective accounting policies.

c) Critical accounting estimates and judgments

The preparation of these consolidated financial statements in conformity with the approved accounting standards requires the use of certain critical accounting estimates. It also requires the management to exercise its judgment in the process of applying the accounting policies. Estimates and judgments are continually evaluated and are based on historical experience, including expectation of future events that are believed to be reasonable under the circumstances. The areas where various assumptions and estimates are significant to the consolidated financial statements or where judgments were exercised in application of accounting policies are as follows:

Financial instruments – fair value

The fair value of financial instruments that are not traded in an active market is determined by using valuation techniques based on assumptions that are dependent on conditions existing at the reporting date.

Useful lives, patterns of economic benefits and impairments

Estimates with respect to residual values and depreciable lives and pattern of flow of economic benefits are based on the analysis of the management. Further, the Group reviews the values of assets for possible impairments on an annual basis. Any change in the estimates in the future might affect the carrying amount of respective item of property, plant and equipment, with a corresponding effect on the depreciation charge and impairment.

Inventories

Inventory write-down is made based on the current market conditions, historical experience and selling goods of similar nature. It could change significantly as a result of changes in market conditions. A review is made on each reporting date on inventories for excess inventories, obsolescence and declines in net realisable value and an allowance is recorded against the inventory balances for any such declines.

Accumulating compensated absences

The provision for accumulating compensated absences is made by the Holding Company on the basis of accumulated leave balance on account of employees.

Income tax

In making the estimates for income tax currently payable, the management takes into account the current income tax law and the decisions of appellate authorities on certain issues in the past.

Allowance for expected credit losses

The allowance for Expected Credit Losses (ECLs) assessment requires a degree of estimation and judgement. It is based on the lifetime expected credit loss, grouped based on days overdue, and makes assumptions to allocate an overall expected credit loss rate for each group. These assumptions include recent sales experience and historical collection rates.

Provisions

As the actual outflows can differ from estimates made for provisions due to changes in laws, regulations, public expectations, technology, prices and conditions, and can take place many years in the future, the carrying amounts of provisions are reviewed at each reporting date and adjusted to take account of such changes. Any adjustments to the amount of previously recognised provision is recognised in the consolidated statement of profit or loss unless the provision was originally recognised as part of cost of an asset.

Revenue from contracts with customers involving sale of goods

When recognizing revenue in relation to the sale of goods to customers, the key performance obligation of the Group is considered to be the point of delivery of the goods to the customer, as this is deemed to be the time that the customer obtains control of the promised goods and therefore the benefits of unimpeded access.

Contingencies

The Group reviews the status of all pending litigations and claims against the Group. Based on the judgment and the advice of the legal advisors for the estimated financial outcome, appropriate disclosure or provision is made. The actual outcome of these litigations and claims can have an effect on the carrying amounts of the liabilities recognized at the consolidated statement of financial position date.

Future estimation of export sales

Deferred income tax calculation has been based on estimate of future ratio of export and local sales.

d) Amendments to published approved accounting standards that are effective in current year and are relevant to the Group

Following amendments to published approved accounting standards are mandatory for the Group's accounting periods beginning on or after 01 July 2022:

- Amendments to IAS 16 'Property, Plant and Equipment' Proceeds before Intended Use'.
- Amendments to IAS 37 'Provisions, Contingent Liabilities and Contingent Assets' Onerous Contracts

 Cost of Fulfilling a Contract which amended IAS 1 'Presentation of Financial Statements'.
- Annual improvements to IFRS standards 2018-2020 which amended IFRS 9 'Financial Instruments' and IFRS 16 'Leases'.
- 'Reference to the Conceptual Framework (Amendments to IFRS 3)' published by the International Accounting Standards Board (IASB) with amendments to IFRS 3 'Business Combinations'.

The above-mentioned amendments did not have any impact on the amounts recognised in prior periods and are not expected to significantly affect the current or future periods.

e) Amendments to published approved accounting standards that are effective in current year but not relevant to the Group

There are amendments to published standards that are mandatory for accounting period beginning on or after 01 July 2022 but are considered not to be relevant or do not have any significant impact on the Group's financial statements and are therefore not detailed in these consolidated financial statements.

f) Amendments to published approved accounting standards that are not yet effective but relevant to the Group

Following amendments to existing standards have been published and are mandatory for the Group's accounting periods beginning on or after 01 July 2023 or later periods:

Classification of liabilities as current or non-current (Amendments to IAS 1 'Presentation of Financial Statements') effective for the annual period beginning on or after 01 January 2023. These amendments in the standards have been added to further clarify when a liability is classified as current. The standard also amends the aspect of classification of liability as non-current by requiring the assessment of the entity's right at the end of the reporting period to defer the settlement of liability for at least twelve months after the reporting period. An entity shall apply those amendments retrospectively in accordance with IAS 8 'Accounting Policies, Changes in Accounting Estimates and Errors'.

Disclosure of Accounting Policies (Amendments to IAS 1 'Presentation of Financial Statements' and IFRS Practice Statement 2 'Making Materiality Judgement') effective for annual periods beginning on or after 01 January 2023. These amendments are intended to help preparers in deciding which accounting policies to disclose in their consolidated financial statements. Earlier, IAS 1 states that an entity shall disclose its 'significant accounting policies' in their consolidated financial statements. These amendments shall assist the entities to disclose their 'material accounting policies' in their consolidated financial statements.

Deferred Tax related to Assets and Liabilities arising from a Single Transaction (Amendments to IAS 12 'Income taxes') effective for annual periods beginning on or after 01 January 2023. These amendments clarify how companies account for deferred tax on transactions such as leases and decommissioning obligations.

Change in definition of Accounting Estimate (Amendments to IAS 8 'Accounting Policies, Changes in Accounting Estimates and Errors) effective for annual periods beginning on or after 01 January 2023. This change replaced the definition of Accounting Estimate with a new definition, intended to help entities to distinguish between accounting policies and accounting estimates.

On 31 October 2022, the IASB issued 'Non-current Liabilities with Covenants (Amendments to IAS 1)' to clarify how conditions with which an entity must comply within twelve months after the reporting period affect the classification of a liability. The amendments are effective for reporting periods beginning on or after 01 January 2024.

On 22 September 2022, the IASB issued 'Lease Liability in a Sale and Leaseback (Amendments to IFRS 16)' with amendments that clarify how a seller-lessee subsequently measures sale and leaseback transactions that satisfy the requirements in IFRS 15 to be accounted for as a sale. The amendments are effective for annual periods beginning on or after 01 January 2024.

On 25 May 2023, the IASB issued 'Suppliers Finance Arrangements (Amendments to IAS 7 and IFRS 7)' to add disclosure requirements, and 'signposts' within existing disclosure requirements, that ask entities to provide qualitative and quantitative information about supplier finance arrangement. The amendments are effective for reporting period beginning on or after 01 January 2024.

Amendments to IFRS 10 'Consolidated Financial Statements' and IAS 28 'Investments in Associates and Joint Ventures' (deferred indefinitely) to clarify the treatment of the sale or contribution of assets from an nvestor to its associates or joint venture, as follows: require full recognition in the investor's financial statements of gains and losses arising on the sale or contribution of assets that constitute a business (as defined in IFRS 3 'Business Combinations'); require the partial recognition of gains and losses where the

assets do not constitute a business, i.e. a gain or loss is recognized only to the extent of the unrelated investors' interests in that associate or joint venture. These requirements apply regardless of the legal form of the transaction, e.g. whether the sale or contribution of assets occur by an investor transferring shares in a subsidiary that holds the assets (resulting in loss of control of the subsidiary), or by the direct sale of the assets themselves.

The above amendments and improvements are likely to have no significant impact on the consolidated financial statements.

g) Standards and amendments to approved published standards that are not yet effective and not considered relevant to the Group

There are other standards and amendments to published standards that are mandatory for accounting periods beginning on or after 01 July 2023 but are considered not to be relevant or do not have any significant impact on the Group's financial statements and are therefore not detailed in these consolidated financial statements.

2.2 Consolidation

Subsidiaries a)

Subsidiaries are all entities over which the Group has control. The Group controls an entity when the Group is exposed to, or has rights to, variable returns from its involvement with the entity and has the ability to affect those returns through its power to direct the activities of the entity. Subsidiaries are fully consolidated from the date on which control is transferred to the Group. They are deconsolidated from the date that control ceases. The assets and liabilities of the subsidiary companies have been consolidated on a line by line basis and the carrying value of investments held by the Holding Company is eliminated against the Holding Company's share in paid up capital of the subsidiary companies.

Intra group balances and transactions have been eliminated.

Non-controlling interest is that part of net results of the operations and of net assets of the subsidiary companies attributable to interest which is not owned by the Holding Company. Non-controlling interest is presented as a separate item in the consolidated financial statements.

Translation of the financial statements of foreign subsidiary b)

The financial statements of foreign subsidiary of which the functional currency is different from that used in preparing the Group's consolidated financial statements are translated in functional currency of the Group. Statement of financial position items are translated at the exchange rate at the reporting date and statement of profit or loss items are converted at the average rate for the period. Any resulting translation differences are recognized under exchange translation reserve in consolidated reserves.

2.3 Taxation

Current

Provision for current tax is based on the taxable income for the year determined in accordance with the prevailing law for taxation of income. The charge for current tax is calculated using prevailing tax rates or tax rates expected to apply to the profit for the year if enacted. The charge for current tax also includes adjustments, where considered necessary, to provision for tax made in previous years arising from assessments framed during the year for such years.

Provision for income tax on the income of foreign subsidiaries - Nishat Chunian USA Inc., T L C Middle East Trading L.L.C and Sweave Inc. are computed in accordance with the tax legislation in force in the country where the income is taxable.



Deferred

Deferred tax is accounted for using the liability method in respect of all temporary differences arising from differences between the carrying amount of assets and liabilities in the consolidated financial statements and the corresponding tax bases used in the computation of the taxable profit. Deferred tax liabilities are generally recognized for all taxable temporary differences and deferred tax assets to the extent that it is probable that taxable profits will be available against which the deductible temporary differences, unused tax losses and tax credits can be utilized.

Deferred tax is calculated at the rates that are expected to apply to the period when the differences reverse based on tax rates that have been enacted or substantively enacted by the reporting date. Deferred tax is charged or credited in the consolidated statement of profit or loss, except to the extent that it relates to items recognized in other comprehensive income or directly in equity. In this case the tax is also recognized in other comprehensive income or directly in equity.

2.4 Employee benefits

The main features of the schemes operated are as follows:

Provident fund

The Holding Company operate funded provident fund schemes covering all permanent employees. Equal monthly contributions are made both by the employees and the employers' to funds in accordance with the funds' rules. The employers' contributions to the funds are charged to income currently.

Accumulating compensated absences

The Holding Company provides for accumulating compensated absences, when the employees render service that increase their entitlement to future compensated absences.

2.5 Fixed assets

Property, plant, equipment and depreciation

Property, plant and equipment except freehold land and capital work-in-progress are stated at cost less accumulated depreciation and any identified impairment loss. Cost in relation to certain property, plant and equipment signifies historical cost, borrowing cost pertaining to erection / construction period of qualifying assets and other directly attributable cost of bringing the asset to working condition. Freehold land and capital work-in-progress are stated at cost less any identified impairment loss. All expenditure connected with specific assets incurred during installation and construction period are carried under capital work-in-progress. These are transferred to operating fixed assets as and when these are available for use.

Subsequent costs are included in the asset's carrying amount or recognized as a separate asset, as appropriate, only when it is probable that future economic benefits associated with the item will flow to the Group and cost of the item can be measured reliably. All other repair and maintenance costs are charged to income during the period in which they are incurred.

Depreciation

Depreciation on all operating fixed assets, other than standby generators and power generation equipment of the Holding Company, is charged to income on the reducing balance method, except in case of Nishat Chunian USA Inc. – Subsidiary Company, where this accounting estimate is based on straight line method, so as to write off the cost / depreciable amount of the assets over their estimated useful lives at the rates given in Note 15.1. Depreciation on standby generators of the Holding Company is charged on the basis of number of hours used. Depreciation on power generation equipment of the Holding Company is charged to income on the straight-line method so as to write off the cost / depreciable amount of the power generation equipment over its estimated useful life at the rate given in Note 15.1. Depreciation on additions is charged from the month in which the assets are available for use upto the month prior to disposal. The assets' residual values and useful lives are reviewed at each financial year end and adjusted if impact on depreciation is significant.

Derecognition

An item of property, plant and equipment is derecognized upon disposal or when no future economic benefits are expected from its use or disposal. Any gain or loss arising on derecognition of the asset (calculated as the difference between the net disposal proceeds and carrying amount of the asset) is included in the consolidated statement of profit or loss in the year the asset is derecognized.

2.6 Intangible assets

Intangible assets, which are non-monetary assets without physical substance, are recognized at cost, which comprise purchase price, non-refundable purchase taxes and other directly attributable expenditures relating to their implementation and customization. After initial recognition, an intangible asset is carried at cost less accumulated amortization and impairment losses, if any. Intangible assets are amortized from the month when these assets are available for use, using the straight-line method, whereby the cost of the intangible asset is amortized over its estimated useful life over which economic benefits are expected to flow to the Group. The useful life and amortization method are reviewed and adjusted, if appropriate, at each reporting date.

2.7 Goodwill

Goodwill is measured as the excess of the sum of the consideration transferred, the amount of any non-controlling interests in the acquiree, and the fair value of the acquirer's previously held equity interest in the acquiree (if any) over the net of the acquisition-date amounts of the identifiable assets acquired and the liabilities assumed. If, after reassessment, the net of the acquisition date amounts of the identifiable assets acquired and liabilities assumed exceeds the sum of the consideration transferred, the amount of any non-controlling interests in the acquiree and the fair value of the acquirer's previously held interest in the acquiree (if any), the excess is recognised immediately in profit or loss as a bargain purchase gain. Goodwill is not amortised but is reviewed for impairment at least annually.

2.8 Right-of-use assets

A right-of-use asset is recognized at the commencement date of a lease. The right-of-use asset is measured at cost less accumulated depreciation and accumulated impairment losses (if any). Cost comprises of the initial amount of the lease liability, adjusted for, as applicable, any lease payments made at or before the commencement date net of any lease incentives received, any initial direct costs incurred, and, except where included in the cost of inventories, an estimate of costs expected to be incurred for dismantling and removing the underlying asset, and restoring the site or asset.

Right-of-use assets are depreciated on a straight line basis over the unexpired period of the lease or the estimated useful life of the asset, whichever is shorter. Where the Group expects to obtain ownership of the leased asset at the end of the lease term, the depreciation is charged over its estimated useful life. Right-of use assets are subject to impairment or adjusted for any re-measurement of lease liabilities.

The Group has elected not to recognize a right-of-use asset and corresponding lease liability for short-term leases with terms of 12 months or less and leases of low-value assets. Lease payments on these assets are charged to income as incurred.

2.9 Lease liabilities

A lease liability is recognized at the commencement date of a lease. The lease liability is initially recognized at the present value of the lease payments to be made over the term of the lease, discounted using the interest rate implicit in the lease or, if that rate cannot be readily determined, the Group's incremental borrowing rate. Lease payments comprise of fixed payments less any lease incentives receivable, variable



lease payments that depend on an index or a rate, amounts expected to be paid under residual value guarantees, exercise price of a purchase option when the exercise of the option is reasonably certain to occur, and any anticipated termination penalties. The variable lease payments that do not depend on an index or a rate are expensed in the period in which they are incurred.

Lease liabilities are measured at amortised cost using the effective interest method. The carrying amounts are re-measured if there is a change in the following: future lease payments arising from a change in an index or a rate used; residual guarantee; lease term; certainty of a purchase option and termination penalties. When a lease liability is re-measured, an adjustment is made to the corresponding right-of-use asset, or to consolidated statement of profit or loss if the carrying amount of the right-of-use asset is fully written down.

2.10 Investments and other financial assets

a) Classification

The Group classifies its financial assets in the following measurement categories:

- those to be measured subsequently at fair value (either through other comprehensive income, or through profit or loss), and
- those to be measured at amortized cost.

The classification depends on the Group's business model for managing the financial assets and the contractual terms of the cash flows.

For assets measured at fair value, gains and losses will either be recorded in profit or loss or other comprehensive income. For investments in debt instruments, this will depend on the business model in which the investment is held. For investments in equity instruments, this will depend on whether the Group has made an irrevocable election at the time of initial recognition to account for the equity investment at fair value through other comprehensive income. The Group reclassifies debt investments when and only when its business model for managing those assets changes.

b) Measurement

At initial recognition, the Group measures a financial asset at its fair value plus, in the case of a financial asset not at fair value through profit or loss, transaction costs that are directly attributable to the acquisition of the financial asset. Transaction costs of financial assets carried at fair value through profit or loss are expensed in profit or loss.

Financial assets with embedded derivatives are considered in their entirety when determining whether their cash flows are solely payment of principal and interest.

Debt instruments

Subsequent measurement of debt instruments depends on the Group's business model for managing the asset and the cash flow characteristics of the asset. There are three measurement categories into which the Group classifies its debt instruments:

Amortized cost

Financial assets that are held for collection of contractual cash flows where those cash flows represent solely payments of principal and interest are measured at amortised cost. Interest income from these financial assets is included in other income using the effective interest rate method. Any gain or loss arising on derecognition is recognised directly in profit or loss and presented in other income / (other expenses) together with foreign exchange gains and losses. Impairment losses are presented as separate line item in the consolidated statement of profit or loss.

Fair value through other comprehensive income (FVTOCI)

Financial assets that are held for collection of contractual cash flows and for selling the financial assets, where the assets' cash flows represent solely payments of principal and interest, are measured at FVTOCI. Movements in the carrying amount are taken through other comprehensive income, except for the recognition of impairment losses (and reversal of impairment losses), interest income and foreign exchange gains and losses which are recognised in profit or loss. When the financial asset is derecognised, the cumulative gain or loss previously recognised in other comprehensive income is reclassified from equity to profit or loss and recognised in other income / (other expenses). Interest income from these financial assets is included in other income using the effective interest rate method. Foreign exchange gains and losses are presented in other income / (other expenses) and impairment losses are presented as separate line item in the consolidated statement of profit or loss.

Fair value through profit or loss (FVTPL)

Assets that do not meet the criteria for amortised cost or FVTOCI are measured at FVTPL. A gain or loss on a debt instrument that is subsequently measured at FVTPL is recognised in profit or loss and presented net within other income / (other expenses) in the period in which it arises.

Equity instruments

The Group subsequently measures all equity investments at fair value for financial instruments quoted in an active market, the fair value corresponds to a market price (level 1). For financial instruments that are not quoted in an active market, the fair value is determined using valuation techniques including reference to recent arm's length market transactions or transactions involving financial instruments which are substantially the same (level 2), or discounted cash flow analysis including, to the greatest possible extent, assumptions consistent with observable market data (level 3).

Fair value through other comprehensive income (FVTOCI)

Where the Group's management has elected to present fair value gains and losses on equity investments in other comprehensive income, there is no subsequent reclassification of fair value gains and losses to profit or loss. Impairment losses (and reversal of impairment losses) on equity investments measured at FVTOCI are not reported separately from other changes in fair value.

Fair value through profit or loss

Changes in the fair value of equity investments at fair value through profit or loss are recognised in other income / (other expenses) in the consolidated statement of profit or loss as applicable.

Dividends from such investments continue to be recognised in profit or loss as other income when the Group's right to receive payments is established.

2.11 Financial liabilities – Classification and measurement

Financial liabilities are classified as measured at amortized cost or FVTPL. A financial liability is classified as at FVTPL if it is classified as held-for-trading, it is a derivative or it is designated as such on initial recognition. Financial liabilities at FVTPL are measured at fair value and net gains and losses, including any interest expense, are recognized in profit or loss. Other financial liabilities are subsequently measured at amortized cost using the effective interest method. Interest expense and foreign exchange gains and losses are recognized in consolidated statement of profit or loss. Any gain or loss on de-recognition is also included in profit or loss.

2.12 Impairment of financial assets

The Group recognizes loss allowances for ECLs on:

- Financial assets measured at amortized cost;
- Debt investments measured at FVTOCI; and
- Contract assets.

The Group measures loss allowances at an amount equal to lifetime ECLs, except for the following, which are measured at 12-month ECLs:

- Debt securities that are determined to have low credit risk at the reporting date; and
- Other debt securities and bank balances for which credit risk (i.e. the risk of default occurring over the expected life of the financial instrument) has not increased significantly since initial recognition.

12-month ECLs are the portion of ECLs that result from default events that are possible within the 12 months after the reporting date (or a shorter period if the expected life of the instrument is less than 12 months).

When determining whether the credit risk of a financial asset has increased significantly since initial recognition and when estimating ECLs, the Group considers reasonable and supportable information that is relevant and available without undue cost or effort. This includes both quantitative and qualitative information and analysis, based on the Group's historical experience and informed credit assessment and including forward-looking information.

The Group assumes that the credit risk on a financial asset has increased significantly if it is more than past due for a reasonable period of time. Lifetime ECLs are the ECLs that result from all possible default events over the expected life of a financial instrument. 12-month ECLs are the portion of ECLs that result from default events that are possible within the 12 months after the reporting date (or a shorter period if the expected life of the instrument is less than 12 months). The maximum period considered when estimating ECLs is the maximum contractual period over which the Group is exposed to credit risk.

The Group has elected to measure loss allowances for trade debts using IFRS 9 simplified approach and has calculated ECLs based on lifetime ECLs. The Group has established a matrix that is based on the Group 's historical credit loss experience, adjusted for forward-looking factors specific to the debtors and the economic environment. When determining whether the credit risk of a financial asset has increased significantly since initial recognition and when estimating ECLs, the Group considers reasonable and supportable information that is relevant and available without undue cost or effort. This includes both quantitative and qualitative information and analysis, based on the Group's historical experience and informed credit assessment including forward-looking information.

Loss allowances for financial assets measured at amortized cost are deducted from the gross carrying amount of the assets.

The gross carrying amount of a financial asset is written off when the Group has no reasonable expectations of recovering of a financial asset in its entirety or a portion thereof. The Group individually makes an assessment with respect to the timing and amount of write-off based on whether there is a reasonable expectation of recovery. The Group expects no significant recovery from the amount written off. However, financial assets that are written off could still be subject to enforcement activities in order to comply with the Group's procedures for recovery of amounts due.

At each reporting date, the Group assesses whether financial assets carried at amortised cost and debt securities at FVTOCI are credit-impaired. A financial asset is 'credit-impaired' when one or more events that have a detrimental impact on the estimated future cash flows of the financial asset have occurred.

Evidence that a financial asset is credit-impaired includes the following observable data:

- significant financial difficulty of the debtor;
- a breach of contract such as a default;
- the restructuring of a loan or advance by the Group on terms that the Group would not consider otherwise;
- it is probable that the debtor will enter bankruptcy or other financial reorganization; or
- the disappearance of an active market for a security because of financial difficulties.

2.13 De-recognition of financial assets and financial liabilities

a) Financial assets

The Group derecognizes a financial asset when the contractual rights to the cash flows from the asset expire, or it transfers the rights to receive the contractual cash flows in a transaction in which substantially all of the risks and rewards of ownership of the financial asset are transferred, or it neither transfers nor retains substantially all of the risks and rewards of ownership and does not retain control over the transferred asset. Any interest in such derecognized financial assets that is created or retained by the Group is recognized as a separate asset or liability.

b) Financial liabilities

The Group derecognizes a financial liability (or a part of financial liability) from its consolidated statement of financial position when the obligation specified in the contract is discharged or cancelled or expires.

2.14 Offsetting of financial instruments

Financial assets and financial liabilities are set off and the net amount is reported in the consolidated financial statements when there is a legal enforceable right to set off and the Group intends either to settle on a net basis or to realize the assets and to settle the liabilities simultaneously.

2.15 Inventories

Inventories, except for stock-in-transit and waste stock, are stated at lower of cost and net realizable value. Cost is determined as follows:

Stores, spare parts and loose tools

Usable stores, spares parts, loose tools are valued principally at weighted average cost, while items considered obsolete are carried at nil value. Items-in-transit are valued at cost comprising invoice value plus other charges paid thereon.

Stock-in-trade

Cost of raw materials is measured using the weighted average cost formula.

Cost of work-in-process and finished goods comprise cost of direct material, labour and appropriate manufacturing overheads. Cost of goods purchased for resale is based on first-in-first-out (FIFO) cost formula.

Materials in transit are stated at cost comprising invoice values plus other charges paid thereon. Waste stock is valued at net realizable value.

Net realizable value signifies the estimated selling price in the ordinary course of business less the estimated costs of completion and the estimated costs necessary to make the sale.

2.16 **Foreign currencies**

These consolidated financial statements are presented in Pak Rupees, which is the Group's functional currency. All monetary assets and liabilities denominated in foreign currencies are translated into Pak Rupees at the rates of exchange prevailing at the reporting date, while the transactions in foreign currencies (except the results of foreign operation which are translated to Pak Rupees at the average rate of exchange for the year) during the year are initially recorded in functional currency at the rates of exchange prevailing at the transaction date. All non-monetary items are translated into Pak Rupees at exchange rates prevailing on the date of transaction or on the date when fair values are determined. Exchange gains and losses are recorded in the consolidated statement of profit or loss.

2.17 Borrowings

Borrowings are recognized initially at fair value and are subsequently stated at amortized cost; any difference between the proceeds and the redemption value is recognized in the consolidated statement of profit or loss over the period of the borrowings using the effective interest rate method.

2.18 Trade debts and other receivables

Trade receivables are initially recognised at fair value and subsequently measured at amortised cost using the effective interest method, less any allowance for expected credit losses.

Other receivables are recognised at amortised cost, less any allowance for expected credit losses.

2.19 Trade and other payables

Liabilities for trade and other amounts payable are initially recognized at fair value, which is normally the transaction cost and subsequently measured at amortized cost using the effective interest method.

2.20 **Borrowing cost**

Borrowing costs are recognized as expense in the period in which these are incurred except to the extent of borrowing costs that are directly attributable to the acquisition, construction or production of a qualifying asset. Such borrowing costs, if any, are capitalized as part of cost of that asset.

2.21 **Revenue recognition**

Sale of goods

Revenue from the sale of goods is recognised at the point in time when the customer obtains control of the goods, which is generally at the time of delivery.

Processing services

The Group provides processing services to local customers. These services are sold separately and the Group's contract with the customer for services constitute a single performance obligation.

Revenue from services is recognized at the point in time, generally at the time of dispatch. There are no terms giving rise to variable consideration under the Group's contracts with its customers.

Interest

Interest income is recognised as interest accrues using the effective interest method. This is a method of calculating the amortised cost of a financial asset and allocating the interest income over the relevant period using the effective interest rate, which is the rate that exactly discounts estimated future cash receipts through the expected life of the financial asset to the net carrying amount of the financial asset.

Dividend

Dividend on equity investments is recognized when right to receive the dividend is established.

2.22 Contract assets

Contract assets arise when the Group performs its performance obligations by transferring goods to a customer before the customer pays its consideration or before payment is due. Contract assets are treated as financial assets for impairment purposes.

2.23 Customer acquisition costs

Customer acquisition costs are capitalised as an asset where such costs are incremental to obtaining a contract with a customer and are expected to be recovered. Customer acquisition costs are amortised on a straight-line basis over the term of the contract.

Costs to obtain a contract that would have been incurred regardless of whether the contract was obtained or which are not otherwise recoverable from a customer are expensed as incurred to profit or loss. Incremental costs of obtaining a contract where the contract term is less than one year is immediately expensed to profit or loss.

2.24 Customer fulfilment costs

Customer fulfilment costs are capitalised as an asset when all the following are met: (i) the costs relate directly to the contract or specifically identifiable proposed contract; (ii) the costs generate or enhance resources of the Group that will be used to satisfy future performance obligations; and (iii) the costs are expected to be recovered. Customer fulfilment costs are amortised on a straight-line basis over the term of the contract.

2.25 Right of return assets

Right of return assets represents the right to recover inventory sold to customers and is based on an estimate of customers who may exercise their right to return the goods and claim a refund. Such rights are measured at the value at which the inventory was previously carried prior to sale, less expected recovery costs and any impairment.

2.26 Contract liabilities

Contract liability is the obligation of the Group to transfer goods to a customer for which the Group has received consideration from the customer. If a customer pays consideration before the Group transfers goods, a contract liability is recognized when the payment is made. Contract liabilities are recognized as revenue when the Group performs its performance obligations under the contract.

2.27 Refund liabilities

Refund liabilities are recognised where the Group receives consideration from a customer and expects to refund some, or all, of that consideration to the customer. A refund liability is measured at the amount of consideration received or receivable for which the Group does not expect to be entitled and is updated at the end of each reporting period for changes in circumstances. Historical data is used across product lines to estimate such returns at the time of sale based on an expected value methodology.

2.28 Share capital

Ordinary shares and irredeemable preference shares are classified as equity. Incremental costs directly attributable to the issue of new shares are shown in equity as a deduction, net of tax, if any.

2.29 Cash and cash equivalents

Cash and cash equivalents are carried in the consolidated statement of financial position at book value which approximates their fair value. For the purpose of consolidated statement of cash flows, cash and cash equivalents comprise cash in hand, cash at banks on current, saving and deposit accounts, other short term highly liquid instruments that are readily convertible to known amounts of cash and which are subject to an insignificant risk of changes in value.

2.30 Derivative financial instruments

Derivatives are initially recognized at fair value. Any directly attributable transaction costs are recognized in the consolidated statement of profit or loss as incurred. They are subsequently remeasured at fair value on regular basis and at each reporting date as a minimum, with all their gains and losses, realized and unrealized, recognized in the consolidated statement of profit or loss.

2.31 Provisions

Provisions are recognized when the Group has a legal or constructive obligation as a result of past events and it is probable that an outflow of resources embodying economic benefits will be required to settle the obligations and a reliable estimate of the amount can be made.

2.32 Impairment of non-financial assets

Assets that have an indefinite useful life are not subject to depreciation and are tested annually for impairment. Assets that are subject to depreciation are reviewed for impairment at each consolidated statement of financial position date or whenever events or changes in circumstances indicate that the carrying amount may not be recoverable. An impairment loss is recognized for the amount for which assets carrying amount exceeds its recoverable amount. Recoverable amount is the higher of an asset's fair value less costs to sell and value in use. For the purposes of assessing impairment, assets are grouped at the lowest levels for which there are separately identifiable cash flows (cash-generating units). Non-financial assets that suffered an impairment are reviewed for possible reversal of the impairment at each reporting date. Reversals of the impairment losses are restricted to the extent that the asset's carrying amount does not exceed the carrying amount that would have been determined, net of depreciation or amortization, if impairment losses had not been recognized. An impairment loss or reversal of impairment loss is recognized in the consolidated statement of profit or loss.

2.33 Contingent assets

Contingent assets are disclosed when the Group has a possible asset that arises from past events and whose existence will only be confirmed by the occurrence or non-occurrence of one or more uncertain future events not wholly within the control of the Group. Contingent assets are not recognized until their realization becomes certain.

2.34 Contingent liabilities

Contingent liability is disclosed when the Group has a possible obligation as a result of past events whose existence will only be confirmed by the occurrence or non-occurrence of one or more uncertain future events not wholly within the control of the Group. Contingent liabilities are not recognized, only disclosed, unless the possibility of a future outflow of resources is considered remote. In the event that the outflow of resources associated with a contingent liability is assessed as probable, and if the size of the outflow can be reliably estimated, a provision is recognized in the consolidated financial statements.

2.35 Segment reporting

Segment reporting is based on the operating (business) segments of the Group. An operating segment is a component of the Group that engages in business activities from which it may earn revenues and incur expenses, including revenues and expenses that relate to the transactions with any of the Group's other

components. An operating segment's operating results are reviewed regularly by the Group's chief operating decision makers to make decisions about resources to be allocated to the segment and assess its performance, and for which discrete financial information is available.

Segment results that are reported to the chief operating decision makers include items directly attributable to a segment as well as those that can be allocated on a reasonable basis. Those incomes, expenses, assets, liabilities and other balances which cannot be allocated to a particular segment on a reasonable basis are reported as unallocated.

The Group has following reportable business segments. Spinning – Zone 1 (Unit No.1 and 5), Zone 2 (Unit No. 4, 7 and 8) and Zone 3 (Unit No. 2, 3 and 6) (Producing different quality of yarn using natural and artificial fibers), Weaving – Unit 1 and 2 (Producing different quality of greige fabric using yarn), Processing and Home Textile (Processing greige fabric for production of printed and dyed fabric and manufacturing of home textile articles) and Power Generation (Generating, transmitting and distributing power).

Transaction among the business segments are recorded at arm's length prices using admissible valuation methods. Inter-segment sales and purchases are eliminated from the total.

2.36 Ijarah transactions

Ujrah (lease) payments are recognized as expenses in consolidated statement of profit or loss on a straight-line basis over the ljarah term unless another systematic basis is representative of the time pattern of the user's benefit even if the payments are not on that basis.

2.37 Government grants

Grants from the government are recognised at their fair value where there is a reasonable assurance that the grant will be received and the Group will comply with all attached conditions.

Government grants relating to costs are deferred and recognised in the profit or loss over the period necessary to match them with the costs that they are intended to compensate.

Government grants relating to the purchase of property, plant and equipment are included in non-current liabilities as deferred income and are credited to profit or loss over the expected lives of the related assets.

2.38 Dividend to ordinary shareholders and other appropriations

Dividend distribution to the ordinary shareholders is recognized as a liability in the Group's consolidated financial statements in period in which the dividends are declared and other appropriations are recognized in the period in which these are approved by the Board of Directors.

2.39 Earnings per share

Earnings per share (EPS) is calculated by dividing the profit or loss attributable to ordinary shareholders of the Holding Company by the weighted average number of ordinary shares outstanding during the year.

3. AUTHORIZED SHARE CAPITAL

2023	2022		2023	2022
(Number	of shares)		Rupees	Rupees
350,000,000	350,000,000	Ordinary shares of Rupees 10 each	3,500,000,000	3,500,000,000
20,000,000	20,000,000	Preference shares of Rupees 10 each	200,000,000	200,000,000
370,000,000	370,000,000		3,700,000,000	3,700,000,000

2023 (Number	2022 of shares)		2023 Rupees	2022 Rupees
134,655,321	134,655,321	Ordinary shares of Rupees 10 each fully paid in cash	1,346,553,210	1,346,553,210
104,239,443	104,239,443	Ordinary shares of Rupees 10 each issued as fully paid bonus shares	1,042,394,430	1,042,394,430
1,224,265	1,224,265	Ordinary shares of Rupees 10 each issued as fully paid for consideration other than cash to members of Umer Fabrics Limited as per the Scheme of Arrangement as approved by		
		the Honourable Lahore High Court, Lahore	12,242,650	12,242,650
240,119,029	240,119,029		2,401,190,290	2,401,190,290
			2023	2022
			Rupees	Rupees
RECEDVED				
RESERVES Composition of	reserves is as fol	lows:		
Composition of		lows:		
Composition of Capital reserve	S		30,615,698	23,438,937
Composition of Capital reserve	s ation reserve [Note		30,615,698 600,553,890	23,438,937 600,553,890
Composition of Capital reserve Exchange transle	s ation reserve [Note			
Composition of Capital reserve Exchange transla Share premium (s ation reserve [Note (Note 5.1)		600,553,890	600,553,890
Composition of Capital reserves Exchange transla Share premium (Revenue reserve	s ation reserve [Note (Note 5.1)		600,553,890 631,169,588	600,553,890 623,992,827
Composition of Capital reserve Exchange transla Share premium (Revenue reserve General reserve	s ation reserve [Note Note 5.1) res		600,553,890 631,169,588 1,629,221,278	600,553,890 623,992,827 1,629,221,278
Composition of Capital reserves Exchange transla Share premium (Revenue reserve	s ation reserve [Note Note 5.1) res		600,553,890 631,169,588	600,553,890 623,992,827

5.1 This reserve can be utilized only for the purposes specified in section 81 of the Companies Act, 2017.

		2023 Rupees	2022 Rupees
6.	LONG TERM FINANCING		
	From banking companies / financial institutions - secured		
	Long term loans (Note 6.1)	12,745,749,728	13,674,037,925
	Long term musharaka (Note 6.2)	1,279,468,806	1,490,411,865
		14,025,218,534	15,164,449,790
	Less: Current portion shown under current liabilities (Note 12)		
	Long term loans	(1,321,160,103)	(1,492,588,198)
	Long term musharaka	(165,793,357)	(231,258,205)
		(1,486,953,460)	(1,723,846,403)
		12,538,265,074	13,440,603,387

5.

ú	ſ
2	
ō	C
Ċ	2
-	
c	
ş	
2	ľ
ž	1
2	
5	
ç	
-	
	and tarm

loans	
term	
Long	

6.1

			BATE OF INTEREST PER		INTEDECT	INTEDECT
LENDER	2023	2022	ANNUM	NUMBER OF INSTALLMENTS	REPRICING	PAYABLE
Rupees Ru Nishat (Chunian) Limited - Holding Company (Note 6.3)	Rupees a Company (Not	Rupees te 6.3)				
MCB Bank Limited	100,000,000	120,000,000	SBP rate for LTFF + 1.00%	Sixteen equal half yearly instalments commenced on 13 August 2019		Quarterly
MCB Bank Limited	40,250,000	50,312,500	SBP rate for LTFF + 1.00%	and ending on 15 reputary 2028. (Note 9.5) Sixteen equal half yearly instalments commenced on 22 June 2019 and ending on 22 June 2007. (Note 6.5)	·	Quarterly
MCB Bank Limited	I	129,800,000	SBP rate for LTFF+ 1.25%	Ten equal half yearly instalments commenced on 18 October 2017 and ended on 18 April 2023. (Note 6.5)	ı	Quarterly
MCB Bank Limited	2,000,000,000	2,000,000,000	3-months KIBOR + 0.20%	Twenty equal quarterly instalments commencing on 11 February 2024 and ending on 11 November 2028.	Quarterly	Quarterly
Allied Bank Limited	132,187,500	161,562,500	SBP rate for LTFF + 1.00%	Thirty two equal quarterly instalments commenced on 24 Eebruary 2019 and ending on 24 November 2027. (Note 6.5)	ı	Quarterly
Allied Bank Limited	78,196,875	94,659,375	SBP rate for LTFF + 1.00%	Thirty two equal quarterly instalments commenced on 18 April 2019 and ending on 18 January 2028. (Note 6.5)	ı	Quarterly
Allied Bank Limited	232,156,250	281,031,250	SBP rate for LTFF + 1.00%	Thirty two equal quarterly instalments commenced on 19 April 2019 and ending on 19 January 2028. (Note 6.5)	·	Quarterly
Allied Bank Limited	56,762,500	68,712,500	SBP rate for LTFF + 1.00%	Forty equal quarterly instalments commenced on 21 May 2017 and ending on 21 February 2028. (Note 6.5)	·	Quarterly
Allied Bank Limited	73,625,000	88,350,000	SBP rate for LTFF + 1.00%	Thirty two equal quarterly instalments commenced on 03 July 2019 and ending on 03 April 2028. (Note 6.5)	ı	Quarterly
Allied Bank Limited	55,863,061	61,642,000	SBP rate for LTFF + 1.00%	Thirty two equal quarterly instalments commenced on 01 December 2022and ending on 01 September 2030.	·	Quarterly
Allied Bank Limited	94,877,125	104,692,000	SBP rate for LTFF+ 1.00%	Thirty two equal quarterly instalments commenced on 01 December 2022 and ending on 01 September 2030.	·	Quarterly
Allied Bank Limited	17,017,834	18,778,300	SBP rate for LTFF+ 1.00%	Thirty two equal quarterly instalments commenced on 01 December 2022 and ending on 01 September 2030.	·	Quarterly
Allied Bank Limited	29,004,532	32,005,000	SBP rate for LTFF+ 1.00%	Thirty two equal quarterly instalments commenced on 01 December 2022 and ending on 01 September 2030.	·	Quarterly
Allied Bank Limited	13,567,468	14,971,000	SBP rate for LTFF+ 1.00%	Thirty two equal quarterly instalments commenced on 01 December 2022 and ending on 01 September 2030.	·	Quarterly
Allied Bank Limited	61,544,906	67,911,620	SBP rate for LTFF+ 1.00%	Thirty two equal quarterly instalments commenced on 01 December 2022 and ending on 01 September 2030.	·	Quarterly
Allied Bank Limited	I	55,555,560	SBP rate for LTFF+ 1.00%	Nine equal half yearly instalments commenced on 25 August 2017 and ended on 26 August 2022. (Note 6.5)		Quarterly
Allied Bank Limited	812,500,000	1,000,000,000	3-months KIBOR + 0.18%	Sixteen equal quarterly instalments commenced on 30 September 2022 and ending on 30 June 2026.	Quarterly	Quarterly
Allied Bank Limited	1,000,000,000	1,000,000,000	3-months KIBOR + 0.10%	Twenty four equal quarterly instalments commencing on 24 August 2024 and ending on 24 May 2030.	Quarterly	Quarterly
Askari Bank Limited	74,700,000	91,300,000	SBP rate for LTFF + 1.00%	Forty equal quarterly instalments commenced on 02 February 2017 and ending on 02 November 2027. (Note 6.5)		Quarterly

	0000	0000	RATE OF INTEREST PER		INTEREST	INTEREST
LENDER	2023	2022	ANNUM	NUMBER OF INSTALLMENTS	REPRICING	PAYABLE
Askari Bank I imitad	Rupees a non non	Rupees	SBD rate for LTEE + 1 00%	Entry, organist restarily instalmants comman and an 04 Eabruray, 2017	 	Outorky
	0,000,0	000,000,11		and ending on 04 November 2027. (Note 6.5)		adda terry
Askari Bank Limited	67,500,000	82,500,000	SBP rate for LTFF + 1.00%	Forty equal quarterly instalments commenced on 08 March 2017 and	ı	Quarterly
				ending on 08 December 2027. (Note 6.5)		
Askari Bank Limited	63,460,000	76,820,000	SBP rate for LTFF + 1.00%	Forty equal quarterly instalments commenced on 22 June 2017 and	ı	Quarterly
				ending on 22 March 2028. (Note 6.5)		
Askari Bank Limited	3,100,000	3,720,000	SBP rate for LTFF + 1.00%	Forty equal quarterly instalments commenced on 12 September 2017		Quarterly
				and ending on 13 June 2028. (Note 6.5)		
Askari Bank Limited	29,400,000	35,000,000	SBP rate for LTFF + 1.00%	Forty equal quarterly instalments commenced on 04 October 2017	ı	Quarterly
				and ending on 04 July 2028. (Note 6.5)		
Askari Bank Limited	10,000,000	12,000,000	SBP rate for LTFF + 1.00%	Forty equal quarterly instalments commenced on 26 August 2017 and	ı	Quarterly
				ending on 26 May 2028. (Note 6.5)		
Askari Bank Limited	58,900,000	70,680,000	SBP rate for LTFF + 1.00%	Forty equal quarterly instalments commenced on 26 August 2017	ı	Quarterly
				and ending on 26 May 2028. (Note 6.5)		
Askari Bank Limited	2,877,000	3,452,400	SBP rate for LTFF + 1.00%	Forty equal quarterly instalments commenced on 26 August 2017 and	·	Quarterly
				EITUILIG OLI 20 IMIAY 2020. (NOLE 0.0)		
Askari Bank Limited	10,657,500	12,687,500	SBP rate for LTFF + 1.00%	Forty equal quarterly instalments commenced on 04 October 2017	I	Quarterly
				and ending on U4 July 2028. (Note 6.5)		
Askari Bank Limited	118,000,000	141,600,000	SBP rate for LTFF + 1.00%	Forty equal quarterly instalments commenced on 26 August 2017	ı	Quarterly
				and ending on 26 May 2028. (Note 6.5)		
Askari Bank Limited	246,807,000	283,371,000	SBP rate for LTFF + 1.00%	Forty equal quarterly instalments commenced on 12 May 2021	ı	Quarterly
				and ending on 12 February 2031. (Note 6.5)		
Bank Alfalah Limited (Note 6.8)	1,221,919,577	1,142,637,394	SBP rate for TERF + 2.00%	Five hundred and seventy six unequal instalments commencing	ı	Quarterly
				on 26 August 2023 and ending on 22 April 2032.		
Pak Kuwait Investment Company	254,718,850	271,704,850	SBP rate for LTFF + 1.00%	Twenty equal quarterly instalments commenced on 05 January 2023	ı	Quarterly
(Private) Limited				and ending on 05 October 2027.		
Pak Kuwait Investment Company	13,515,950	14,417,950	SBP rate for LTFF + 1.00%	Thirty two equal quarterly instalments commenced on 05 January 2023	-	Quarterly
(Private) Limited				and ending on 04 October 2030.		
Habib Bank Limited	200,000,000	600,000,000	3-months KIBOR + 0.50%	Ten equal half yearly instalments commenced on 27 March 2018 and	Quarterly	Quarterly
				ending on 23 September 2027. (Note 6.5)		
Habib Bank Limited	I	144,378,095	6-months KIBOR + 0.90%	Nine equal half yearly instalments commenced on 02 November 2017	Half yearly	Quarterly
				and ended on 02 November 2022. (Note 6.5)		
Habib Bank Limited	1,828,426,117	1,828,426,117	3-months KIBOR + 0.45%	Eighty unequal instalments commencing on 20 September 2024 and	Quarterly	Quarterly
				ending on 20 May 2032.		
Habib Bank Limited	350,956,713	350,956,713	SBP rate for LTFF + 1.00%	Ninety six unequal instalments commencing on 03 June 2024 and	ı	Quarterly
				ending on 15 April 2032.		
Habib Bank Limited	215,133,503	215,133,503	SBP rate for LTFF + 1.00%	Sixteen equal half yearly instalments commencing on	·	Quarterly
				11 November 2024 and ending on 11 May 2032.		

LENDER	2023	2022	RATE OF INTEREST PER ANNUM	NUMBER OF INSTALLMENTS	INTEREST REPRICING	INTEREST PAYABLE
Habib Bank Limited (Note 6.6)	Rupees	Rupees 93,180,163	SBP rate for refinance	Eight equal quarterly instalments commenced on 01 January 2021 and	1	Quarterly
			scheme for payment of salaries and wages + 1.00%	ended on 01 October 2022.		
Habib Bank Limited	221,825,624	ı	3-months KIBOR + 0.45%	Sixteen equal half yearly instalments commencing on 11 November 2024 and ending on 11 May 2032	Quarterly	Quarterly
Soneri Bank Limited	177,828,125	215,265,625	SBP rate for LTFF + 1.00%	Thirty two equal quarterly instalments commenced on 08 June 2019 and ending on 08 March 2028. (Note 6.5)	ı	Quarterly
Soneri Bank Limited	138,750,000	166,500,000	SBP rate for LTFF + 1.00%	Thirty two equal quarterly instalments commenced on 06 July 2019 and ending on 06 April 2028. (Note 6.5)	ı	Quarterly
National Bank of Pakistan	21,210,673	ı	SBP rate for LTFF + 1.00%	Forty equal quarterly instalments commencing on 30 June 2024 and ending on 31 March 2034	ı	Quarterly
National Bank of Pakistan	132,507,462	I	3-month KIBOR + 1.00%	Forty equal quarterly instalments commencing on 30 June 2024 and ending on 31 March 2034	Quarterly	Quarterly
United Bank Limited	2,000,000,000	2,000,000,000	1-month KIBOR + 0.25%	Twenty four equal quarterly instalments commencing on 31 March 2024 and ending on 31 December 2029.	Monthly	Quarterly
United Bank Limited (Note 6.8)	477,002,583	440,213,010	SBP rate for TERF + 1.25%		ı	Quarterly
	12,745,749,728	13,656,927,925				

Nishat Chunian Power Limited - former subsidiary company and now associated company

SBP rate for refinance	scheme for payment of	salaries and wages	+ 1.50% and 3.00%	
17,110,000				12,745,749,728 13,674,037,925
I				12,745,749,728
Loan under SBP Refinance Scheme				

Quarterly	
ı	
Eight equal quarterly instalments commenced on 04 January 2021 and	ended on 19 October 2022.

Long term musharaka 6.2

Long term musharaka						
LENDER	2023	2022	RATE OF INTEREST PER ANNUM	NUMBER OF INSTALLMENTS	INTEREST REPRICING	INTEREST PAYABLE
	Rupees	Rupees				
Nishat (Chunian) Limited - Holding Company (Note 6.4)	g Company (Noi	te 6.4)				
Meezan Bank Limited	244,752,920	261,069,782	SBP rate for LTFF + 2.00%	Thirty two equal quarterly instalments commenced on 24 March 2023		Quarterly
				and ending on 24 December 2030.		
Meezan Bank Limited (Note 6.9)	381,669,745	388,997,350	SBP rate for ITERF + 2.75%	One hundred and twenty eight unequal instalments commenced on		Quarterly
Meezan Bank Limited	6.430.563	6.638.000	SBP rate for LTFF + 2.00%	30 March 2023 and ending on 28 May 2031 Thirty two equal quarterly instalments commenced on 30 March 2023		Quarterly
				and ending on 30 December 2030.		
Meezan Bank Limited	16,114,575	16,634,400	SBP rate for LTFF + 2.00%	Thirty two equal quarterly instalments commenced on 30 March 2023	ı	Quarterly
				and ending on 30 December 2030.		
Meezan Bank Limited	11,597,972	11,972,100	SBP rate for LTFF + 2.00%	Thirty two equal quarterly instalments commenced on 30 March 2023	·	Quarterly
				and ending on 30 December 2030.		
Meezan Bank Limited	66,306,675	68,445,600	SBP rate for LTFF + 2.00%	Thirty two equal quarterly instalments commenced on 30 March 2023	ı	Quarterly
				and ending on 30 December 2030.		
Meezan Bank Limited	13,814,375	14,260,000	SBP rate for LTFF + 2.00%	Thirty two equal quarterly instalments commenced on 30 March 2023	ı	Quarterly
				and ending on 30 December 2030.		
Meezan Bank Limited	110,277,366	113,834,700	SBP rate for LTFF + 2.00%	Thirty two equal quarterly instalments commenced on 30 March 2023		Quarterly
				and ending on 30 December 2030.		
Meezan Bank Limited	197,652,000	197,652,000	SBP rate for LTFF + 2.00%	Thirty two equal quarterly instalments commencing on	·	Quarterly
				17 September 2023 and ending on 17 June 2031.		
Meezan Bank Limited	52,998,400	52,998,400	SBP rate for LTFF + 1.50%	Thirty two equal quarterly instalments commencing on 27 October 2023	ı	Quarterly
				and ending on 27 July 2031.		
MCB Islamic Bank Limited (Note 6.9)	177,854,215	167,423,709	SBP rate for ITERF + 1.50%	Ninety six unequal instalments commencing on 06 August 2023 and	ı	Quarterly
				ending on 25 May 2031.		
Faysal Bank Limited (Note 6.7)	I	184,612,066	SBP rate for Islamic refinance	Eight equal quarterly instalments commenced on 30 March 2021	ı	Quarterly
			scheme for payment of	and ended on 30 December 2022.		
			salaries and wages + 1.00%			
Faysal Bank Limited (Note 6.7)	I	5,873,758	SBP rate for Islamic refinance	SBP rate for Islamic refinance Eight equal quarterly instalments commenced on 30 March 2021	ı	Quarterly
			scheme for payment of	and ended on 30 December 2022.		
			salaries and wages + 1.25%			
	1,279,468,806	1,490,411,865				

- **6.3** Long term loans are secured by first joint pari passu hypothecation and equitable mortgage on all present and future fixed assets of the Holding Company to the extent of Rupees 21,484.022 million (2022: Rupees 21,769.914 million).
- **6.4** Long term musharaka are secured by first joint pari passu hypothecation and equitable mortgage on all present and future fixed assets of the Holding Company to the extent of Rupees 2,199.998 million (2022: Rupees 3,787.667 million).
- **6.5** Repayment period includes deferment of repayment of principal loan amount by one year in accordance with the State Bank of Pakistan BPRD Circular Letter No. 13 of 2020 dated 26 March 2020.
- **6.6** These loans were obtained by the Holding Company under SBP refinance scheme for payment of salaries and wages. These were recognized and measured in accordance with IFRS 9 'Financial Instruments'. Fair value adjustment was recognized at discount rates ranging from 7.92% to 8.03% per annum.
- **6.7** These loans were obtained by the Holding Company under SBP Islamic refinance scheme for payment of salaries and wages. These were recognized and measured in accordance with IFRS 9 'Financial Instruments'. Fair value adjustment was recognized at discount rates ranging from 7.45% to 8.30% per annum.
- **6.8** These loans are obtained by the Holding Company under SBP Temporary Economic Refinance Facility (TERF). These are recognized and measured in accordance with IFRS 9 'Financial Instruments'. Fair value adjustment is recognized at discount rates ranging from 8.23% to 14.27% per annum.
- **6.9** These loans are obtained by the Holding Company under SBP Islamic Temporary Economic Refinance Facility (ITERF). These are recognized and measured in accordance with IFRS 9 'Financial Instruments'. Fair value adjustment is recognized at discount rates ranging from 8.04% to 11.44% per annum.

		2023 Rupees	2022 Rupees
7.	LEASE LIABILITIES		
	Total lease liabilities Less: Current portion shown under current liabilities (Note 12)	132,734,414 (64,067,847) 68,666,567	90,649,683 (34,645,327) 56,004,356
7.1	Reconciliation of lease liabilities		
	Opening balance Add: Additions during the year Add: Interest accrued on lease liabilities (Note 33) Less: Impact of lease termination Less: Payments during the year Add: Impact of exchange loss Closing balance	90,649,683 98,087,096 13,591,883 (9,579,843) (63,584,826) 3,570,421 132,734,414	120,881,507 25,199,677 11,558,235 (9,925,725) (57,064,011) - 90,649,683

		2023 Rupees	2022 Rupees
7.2	Maturity analysis of lease liabilities is as follows:		
	Upto 6 months	39,346,353	25,456,747
	6-12 months	40,286,404	18,022,544
	1-2 years	43,484,847	35,564,384
	More than 2 years	37,229,387	31,071,655
		160,346,991	110,115,330
	Less: Future finance cost	(27,612,577)	(19,465,647)
	Present value of lease liabilities	132,734,414	90,649,683
7.3	Amounts recognised in the consolidated statement of profit or loss		
	Expense relating to short term leases (included in distribution cost)	-	25,146,805
	Interest accrued during the year	13,591,883	11,558,235
		13,591,883	36,705,040

7.4 Implicit rate against lease liabilities ranges from 7.97% to 21.41% (2022: 7.01% to 13.97%) per annum.

		2023 Rupees	2022 Rupees
8.	DEFERRED LIABILITIES		
	Gas Infrastructure Development Cess (GIDC) payable (Note 8.1) Deferred income - Government grant (Note 8.2)	- 677,389,719 677,389,719	- 832,798,931 832,798,931
8.1	Gas Infrastructure Development Cess (GIDC) Payable		
	Gas Infrastructure Development Cess payable at amortized cost Add: Adjustment due to impact of IFRS 9 (Note 33) Less: Adjustment during the year Closing balance Less: Current portion shown under current liabilities (Note 12)	450,872,207 267,980 (19,952,391) 431,187,796 (431,187,796) -	438,359,078 12,513,129 - 450,872,207 (450,872,207) -

8.1.1 This represents Gas Infrastructure Development Cess (GIDC) that was levied through GIDC Act, 2015. During the year ended 30 June 2021, Honourable Supreme Court of Pakistan upheld the GIDC Act, 2015 to be constitutional and intra vires. The Holding Company has filed a review petition in Honourable Sindh High Court, Karachi which is pending adjudication. GIDC payable has been recognized at amortized cost in accordance with IFRS 9.

		2023 Rupees	2022 Rupees
8.2	Deferred income - Government grant		
	Opening balance Less: Deferred income derecognized relating to Nishat Chunian Power Limited - former subsidiary company and	978,773,879	193,082,195
	now associated company (Note 37)	(99,833)	-
	Government grant recognized during the year	-	881,639,750
	Less: Amortized during the year	(145,875,115)	(95,948,066)
		832,798,931	978,773,879
	Less: Current portion shown under current liabilities (Note 12)	(155,409,212)	(145,974,948)
		677,389,719	832,798,931

8.2.1 The State Bank of Pakistan (SBP), through its Circular No. 01 and 02 of 2020 dated 17 March 2020 and Circular No. 09 of 2020 dated 08 May 2020 introduced a Temporary Economic Refinance Facility (TERF) and Islamic Temporary Economic Refinance Facility (ITERF) for setting of new industrial units and for undertaking Balancing, Modernization and Replacement and / or expansion of projects / businesses and through Circular No. 06 of 2020 dated 10 April 2020 introduced a Refinance Scheme for payment of wages and salaries to the workers and employees of business concerns. These refinances were available through Banks / DFIs. One of the key feature of these refinance facilities was that borrowers could obtain loan at mark-up rates that were below normal lending rates. As per International Accounting Standard (IAS) 20 'Accounting for Government Grants and Disclosure of Government Assistance', the benefit of a Government loan at a below-market rate of interest is treated as a Government grant. The Group obtained these loans as disclosed in note 6 to these consolidated financial statements. In accordance with IFRS 9 'Financial Instruments', loans obtained under the refinance facilities were initially recognized at fair value which is the present value of loans proceeds received, discounted using prevailing market rates of interest for a similar instrument. Hence, the benefit of the below-market rate of interest has been measured as the difference between the initial carrying value of the loan determined in accordance with IFRS 9 and the proceeds received. This benefit is accounted for and presented as deferred grant in accordance with IAS 20. The grant is being amortized in consolidated statement of profit or loss, in line with the recognition of interest expense the grant is compensating. There are no unfulfilled conditions or contingencies attached to this grant.

		2023 Rupees	2022 Rupees
)_	TRADE AND OTHER PAYABLES		
	Creditors	1,313,319,045	983,984,478
	Sindh infrastructure cess payable (Note 9.1)	1,101,364,137	746,149,339
	Accrued liabilities	1,094,749,599	2,068,275,221
	Contract liabilities - unsecured	488,834,712	162,118,230
	Securities from contractors - interest free and repayable		
	on completion of contracts (Note 9.2)	4,662,800	4,811,800
	Retention money	24,173,129	35,022,362
	Income tax deducted at source	104,088,556	35,729,410
	Fair value of forward exchange contracts	-	154,046,505
	Payable to employees' provident fund trust	8,300,503	-
	Workers' profit participation fund (Note 9.3)	-	1,080,319,677
	Workers' welfare fund (Note 9.4)	35,663,769	228,058,769
	Others	81,530,546	80,650,828
		4,256,686,796	5,579,166,619

9.

- **9.1** This represents provision for infrastructure cess imposed by the Province of Sindh through Sindh Finance Act, 1994 and its subsequent versions including the final version i.e. Sindh Development and Maintenance of Infrastructure Cess Act, 2017. The Holding Company filed writ petition in Honourable Sindh High Court, Karachi whereby stay was granted and directions were given to provide bank guarantees in favour of Director Excise and Taxation, Karachi. The Honourable Sindh High Court, Karachi passed order dated 04 June 2021 against the Group and directed that bank guarantees should be encashed. Being aggrieved by the order, the Holding Company along with others filed petitions for leave to appeal before Honourable Supreme Court of Pakistan against the Sindh High Court's judgment in relation to Sindh infrastructure development cess. On 01 September 2021, after hearing the petitioners, the Honourable Supreme Court dictated the order in open court granting leave to appeal to the petitioners and restraining the Sindh Government from encashing the bank guarantees furnished in pursuance of the interim orders passed by the Honourable Sindh High Court, Karachi. The Honourable Supreme Court also direct the release of future consignments subject to furnishing of bank guarantees for the disputed amount.
- **9.2** These deposits were utilized for the purpose of business in accordance with the terms of written agreements with contractors and customers.

	2023 Rupees	2022 Rupees
9.3 Workers' profit participation fund		
Opening balance Less: Derecognition of liability relating to Nishat Chunian Power Limited - former subsidiary company and	1,080,319,677	834,730,188
now associated company	(651,841,000)	-
Add: Interest for the year (Note 33)	1,408,698	20,851,237
Add: Adjustment during the year	20,112,625	-
Add: Provision for the year	-	553,712,680
	450,000,000	1,409,294,105
Less: Payments during the year	(450,000,000)	(328,974,428)
Closing balance	-	1,080,319,677

9.3.1 The Holding Company retains workers' profit participation funds for their business operations till the date of allocation to workers. Interest is paid at prescribed rate under the Companies Profits (Workers Participation) Act, 1968 on funds utilized by the Group till the date of allocation to workers.

		2023 Rupees	2022 Rupees
9.4	Workers' welfare fund		
	Opening balance Less: Derecognition of liability relating to Nishat Chunian Power Limited - former subsidiary company and now	228,058,769	177,362,596
	associated company	(192,395,000)	-
	Add: Provision for the year	-	50,696,173
	Closing balance	35,663,769	228,058,769
10.	ACCRUED MARK-UP / PROFIT		
	Long term financing	452,367,077	199,540,765
	Short term borrowings	944,942,268	515,701,083
		1,397,309,345	715,241,848

		2023 Rupees	2022 Rupees
11.	SHORT TERM BORROWINGS		
	From banking companies - secured		
	Nishat (Chunian) Limited - Holding Company		
	Short term running finances (Notes 11.1 and 11.2) Export finances - Preshipment / SBP refinance (Notes 11.1 & 11.3) Other short term finances (Notes 11.1 and 11.4) Murabaha finance (Notes 11.1 and 11.5)	13,058,819,675 7,027,349,773 7,400,000,000 395,548,396	3,049,797,496 3,874,638,840 5,900,000,000 119,573,561
	Nishat Chunian Power Limited - former subsidiary company and now associated company		
	Running finances Running musharaka and murabaha facilities	- _ 27,881,717,844	6,177,017,000 4,674,709,000 23,795,735,897

^{11.1} These finances are obtained from banking companies under mark-up / profit arrangements and are secured by hypothecation of all present and future current assets of the Holding Company to the extent of Rupees 46,660 million (2022: Rupees 46,660 million) and ranking charge on all present and future current assets of the Holding Company to the extent of Rupees 16,001 million (2022: Rupees 7,467 million). These form part of total credit facilities of Rupees 42,315 million (2022: Rupees 39,615 million).

- **11.2** The effective rates of mark-up range from 14.55% to 23.08% (2022: 7.70% to 15.31%) per annum.
- **11.3** The effective rates of mark-up on Pak Rupee finances and US Dollar finances range from 9.10% to 21.69% (2022: 1.00% to 11.13%) per annum and 1.00% to 2.50% (2022: 0.75% to 0.85%) respectively.
- **11.4** The effective rates of mark-up range from 10.93% to 17.50% (2022: 7.54% to 15.28%) per annum.
- **11.5** The effective rate of profit range from 4.50% to 11.06% (2022: 7.60% to 11.06%) per annum.

		2023 Rupees	2022 Rupees
12.	CURRENT PORTION OF NON-CURRENT LIABILITIES		
	Long term financing (Note 6) Lease liabilities (Note 7) Gas Infrastructure Development Cess (GIDC) payable (Note 8.1) Deferred income - Government grant (Note 8.2)	1,486,953,460 64,067,847 431,187,796 155,409,212 2,137,618,315	1,723,846,403 34,645,327 450,872,207 145,974,948 2,355,338,885
13.	PROVISION FOR TAXATION - NET		
	Provision for taxation Less: Advance income tax	912,014,984 (767,409,524) 144,605,460	881,527,308 (795,613,110) 85,914,198

14. CONTINGENCIES AND COMMITMENTS

14.1 Contingencies

- 14.1.1 The Holding Company preferred appeal against the Government of Punjab in the Honourable Lahore High Court, Lahore against imposition of electricity duty on internal generation and the writ petition has been accepted. However, Government of Punjab has moved to the Honourable Supreme Court of Pakistan against the order of Honourable Lahore High Court, Lahore. The Holding Company has fully provided its liability in respect of electricity duty on internal generation. As at the reporting date, an amount of Rupees 78.582 million is payable on this account but the management of the Holding Company is confident that payment of electricity duty will not be required.
- 14.1.2 The Collectorate of Customs (Export) has issued show cause notices with the intention to reject the duty draw back claims aggregating to Rupees 9.482 million on blended grey fabrics exported under Duty and Tax Remission Rules for Export (DTRE) scheme. The department is of the view that the Holding Company has not submitted Appendix-1 as per Rule 297-A of the above referred scheme. The Holding Company considers that since it has taken benefit of remission of sales tax only, it is entitled to full duty draw back and filed appeal before Appellate Tribunal Inland Revenue (ATIR), Karachi Bench which was decided against the Holding Company. The Holding Company also applied to Federal Board of Revenue (FBR) to constitute Alternate Dispute Resolution Committee (ADRC) in terms of section 195C of the Customs Act, 1969 to settle the dispute. ADRC vide its order dated 16 April 2008 has recommended the case in favour of the Holding Company and forwarded the case to FBR. However, FBR has not accepted the recommendations of ADRC. The Holding Company has filed appeal before the Honourable High Court of Sindh, Karachi on 07 December 2013 against the order of ATIR, where the case is pending.
- 14.1.3 The Holding Company impugned selection of its tax affairs for audit in terms of section 177 of the Income Tax Ordinance, 2001 for tax year 2009 in Honourable Lahore High Court, Lahore through writ petition. After dismissal of writ petition by the Honourable Lahore High Court, Lahore, the tax department has completed the audit of tax year 2009 of income tax affairs of the Holding Company and Deputy Commissioner Inland Revenue (DCIR) has passed an order under sections 122(1)/122(5) of the Income Tax Ordinance, 2001 creating a tax demand of Rupees 6.773 million. The Holding Company filed appeal before Commissioner Inland Revenue (Appeals) [CIR(A)] against the decision of DCIR wherein the appeal has been decided partially in favour of the Holding Company. Being aggrieved, the Holding Company has filed an appeal before ATIR which is pending adjudication. No provision against this demand has been made in these consolidated financial statements as the Holding Company is hopeful of a favourable outcome of appeal based on the opinion of the tax advisor.
- 14.1.4 As a result of withholding tax audit for the tax year 2006, DCIR has raised a demand of Rupees 14.596 million under sections 161 and 205 of the Income Tax Ordinance, 2001. The Holding Company's appeal before ATIR was successful. The Commissioner Inland Revenue has filed appeal before Honourable Lahore High Court, Lahore against the order of ATIR, where the case is pending. No provision against this demand has been made in these consolidated financial statements as the Holding Company is hopeful of a favourable outcome of appeal based on the opinion of the tax advisor.
- 14.1.5 An appeal effect order was issued in response to the order passed by ATIR in proceedings initiated under section 122(5A) of the Income Tax Ordinance, 2001 for tax year 2011, whereby, the income tax refunds originally accruing to the Holding Company were reduced to Rupees 39.305 million from Rupees 137.801 million. Additionally, the income tax refunds of Rupees 6.822 million adjusted against the income tax demand originally created by ACIR in the instant proceedings, were also restored. In response to the appeal effect order, an appeal has been filed before CIR(A) contesting the reduction of income tax refunds which culminated in favour of the Holding Company.
- The Deputy Collector (Refund Gold) by order dated 16 May 2007 rejected the input tax claim of the 14.1.6 Holding Company, for the month of June 2005, amounting to Rupees 1.604 million incurred in zero rated local supplies of textile and articles thereof on the grounds that the input tax claim is in contravention of SRO 992(I)/2005 which states that no registered person engaged in the export of specified goods (including textile and articles thereof) shall, either through zero-rating or otherwise, be entitled to deduct or reclaim

input tax paid in respect of stocks of such goods acquired up to 05 June 2005, if not used for the purpose of exports made up to the 31 December 2005. The appeal of the Holding Company before ATIR was successful and input tax claim of the Holding Company is expected to be processed after necessary verification in this regard. Pending the outcome of verification no provision for inadmissible input tax has been recognized in these consolidated financial statements.

- **14.1.7** The DCIR through an order under section 161 and 205 of the Income Tax Ordinance, 2001 created a demand of Rupees 147.745 million for tax year 2012 on account of alleged non-deduction of income tax on payments against the heads commission to selling agents on exports and export marketing expenses. Being aggrieved, the Holding Company filed an appeal before CIR(A), who vide order dated 09 June 2016 accepted the stance of the Holding Company and deleted the demand related to commission to selling agents on exports, whereas, with respect to export marketing expenses, CIR(A) remanded back the case to DCIR. However, the Holding Company filed appeal before ATIR which culminated in favour of the Holding Company.
- **14.1.8** The Holding Company filed appeal before CIR(A) against the order of ACIR. ACIR passed an order under section 122(5A) of the Income Tax Ordinance, 2001 for tax year 2012 whereby a demand of Rupees 125.162 million has been raised. CIR(A) vide order dated 29 June 2016 has deleted some of the additions made by ACIR. Being aggrieved by the order of CIR(A), the Holding Company as well as the tax department have preferred appeals before the ATIR which are pending adjudication. No provision against this demand has been made in these consolidated financial statements as the Holding Company is hopeful for a favourable outcome of appeal based on the opinion of the tax advisor.
- **14.1.9** The ACIR passed an order under section 122(5A) of the Income Tax Ordinance, 2001 for tax year 2010 whereby a demand of Rupees 142.956 million has been raised, against which the Holding Company filled appeal before CIR(A). CIR(A) vide order dated 28 October 2016 has deleted some of the additions made by ACIR. Being aggrieved by the order of CIR(A), the Holding Company as well as the tax department have preferred appeals before the ATIR which culminated into an ex-parte appellate order by ATIR. Being aggrieved, the Holding Company filed before ATIR to recall the ex-parte order. The hearing of appeal is still pending fixation. No provision against this demand has been made in these consolidated financial statements as the Holding Company is hopeful for a favourable outcome of appeal based on the opinion of the tax advisor.
- **14.1.10** The DCIR passed an order under sections 161/205 of the Income Tax Ordinance, 2001 creating a demand of Rupees 19.073 million for the tax year 2014. The Holding Company preferred an appeal against this order before CIR(A). The CIR(A) adjudicated that impugned order is unsustainable and remanded back the matter to taxation officer for consideration of legal grounds and merits of the case. The Holding Company filed an appeal before ATIR against the order of CIR(A) which culminated in favour of the Holding Company.
- **14.1.11** Through show cause notice, the Collector of Customs, Karachi raised demand of Rupees 23.585 million on the grounds that the Holding Company was not entitled for exemption of sales tax and facility of reduced rate of income tax on 13 consignments of cotton imported during the period from April 2013 to April 2014. The vires of show cause notice were challenged in Honourable Sindh High Court, Karachi from where stay was granted with the direction to the Collector that he will not pass final order pursuant to the impugned show cause notice particularly in respect of advance income tax till next date of hearing. In spite of the categorical orders of the Honourable Sindh High Court, Karachi the Collector passed order, creating the demand of the aforesaid amount. Appeal against the said order filed in ATIR, Karachi has been dismissed. Custom reference application has been filed in Honourable Sindh High Court, Karachi against the order of ATIR. There is sufficient case law on the subject and there is every likelihood that case will be decided in favour of the Holding Company.
- **14.1.12** The Holding Company is contesting demands of sales tax along with default surcharge and penalty under the Sales Tax Act, 1990 by taxation authorities amounting to Rupees 198.447 million (2022: Rupees 747.486 million) at various forums. These demands have been raised on account of various issues. No provision against the aforesaid demands has been made in these consolidated financial statements as the management is confident of favourable outcome of its appeals based on advice of the legal counsel.

2023 154

- **14.1.13** The ACIR passed an order under section 122(5A) of the Income Tax Ordinance, 2001 for tax year 2013 whereby a demand of Rupees 27.846 million has been raised. The appeal before CIR(A) has been decided and some matters have been decided in favour of the Holding Company. Being aggrieved, the Holding Company is in appeal before ATIR against the order of CIR(A). No provision against this demand has been made in these consolidated financial statements as the Holding Company is hopeful for a favourable outcome of appeal based on the opinion of the tax advisor.
- 14.1.14 The DCIR issued a show cause notice dated 12 April 2019 under section 177(1) of the Income Tax Ordinance, 2001 for providing certain record and documents for tax year 2013. In response thereto, various replies were submitted with the DCIR. In response to submissions of the Holding Company, the DCIR issued an audit report under section 177(6) of the Income Tax Ordinance, 2001 and then passed an order under sections 122(4), 122(5) and 214C of the Income Tax Ordinance, 2001 creating a demand of Rupees 277.772 million. Being aggrieved with the order passed by the DCIR, an appeal has been filed before CIR(A)-I. CIR(A)-I vide order dated 07 November 2019 ordered remand back proceedings in the said proceedings. Subsequently, a notice under sections 124, 122(4), 122(5) and 214C of the Income Tax Ordinance, 2001 was issued dated 02 April 2020. However, the proceedings were adjourned indefinitely owing to the lockdown in the country amid the COVID-19 outbreak. The proceedings have not been re-initiated by the concerned DCIR. However, based on facts of the case, the aforesaid proceedings are likely to culminate in the favour of the Holding Company.
- **14.1.15** The DCIR issued a show cause notice dated 20 March 2019 under section 161(1A) of the Income Tax Ordinance, 2001 for tax year 2017, wherein, the Holding Company was required to explain the taxes deducted against payments amounting to Rupees 133.361 million made on account of commission to selling agents. In response thereto, a reply dated 28 March 2019 was submitted with the DCIR. The DCIR without considering the arguments put forth by the Holding Company passed an order dated 05 April 2019 raising a demand of Rupees 13.982 million. Being aggrieved with the order passed by the DCIR, an appeal was filed before CIR(A)-I which culminated in an order under section 129(1)(b) read with section 161(1A) of Income Tax Ordinance, 2001 dated 27 June 2019, wherein, the stance of the DCIR was upheld. Being aggrieved with the order passed by the CIR(A)-I, an appeal was filed before ATIR which was decided in favour of the Holding Company on 19 February 2020. Appeal has been filed by the tax department before Honourable Lahore High Court, Lahore against the order of ATIR. However, based on facts of the case, the aforesaid proceedings are likely to culminate in favour of the Holding Company.
- **14.1.16** The DCIR issued a show cause notice dated 20 March 2019 under section 161(1A) of the Income Tax Ordinance, 2001 for tax year 2018, wherein, the Holding Company was required to explain the taxes deducted against payments amounting to Rupees 213.382 million made on account of commission to selling agents. In response thereto, a reply dated 28 March 2019 was submitted with the DCIR. The DCIR without considering the arguments put forth by the taxpayer, passed an order dated 05 April 2019 raising a demand to the tune of Rupees 15.130 million. Being aggrieved with the order passed by DCIR, an appeal was filed before CIR(A)-I which culminated in an order under section 129(1)(b) read with section 161(1A) of Income Tax Ordinance, 2001 dated 27 June 2019, wherein, the stance of the DCIR was upheld. Being aggrieved with the order passed by the CIR(A)-I, an appeal was filed before ATIR which was decided in favour of the Holding Company on 19 February 2020. Appeal has been filed by the tax department before Honourable Lahore High Court, Lahore against the order of ATIR. However, based on facts of the case, the aforesaid proceedings are likely to culminate in favour of the Holding Company.
- **14.1.17** The Holding Company has challenged, before Honourable Lahore High Court, Lahore, the vires of first proviso to sub-clause (x) of clause (4) of SRO 491(1)/2016 dated 30 June 2016 issued under sections 3 and 4 read with sections 8 and 71 of the Sales Tax Act, 1990 whereby through amendment in the earlier SRO 1125(I)/2011 dated 31 December 2011 adjustment of input sales tax on packing material of all sorts has been disallowed. The learned single judge of Honourable Lahore High Court, Lahore has dismissed the writ petition of the Holding Company, therefore intra court appeal has been filed. The Holding Company has claimed input sales tax amounting to Rupees 86.417 million paid on packing material in its respective monthly sales tax returns. The management, based on advice of the legal counsel, is confident of favourable outcome of its appeal.

- **14.1.18** In case of NC Electric Company Limited [now Nishat (Chunian) Limited Holding Company] proceedings were initiated by DCIR under section 235, 161 and 205 of the Income Tax Ordinance, 2001 for the tax year 2017, which eventually culminated in proceedings being remanded back to the concerned DCIR by the Commissioner Inland Revenue, Appeals-II (CIR, A-II). Subsequently, a remand back notice under section 124, 161 and 205 of the Income Tax Ordinance, 2001 was issued by the concerned DCIR. In response to the aforesaid notice, a reply was submitted with concerned DCIR. The DCIR in response to submissions, passed an order under sections 124, 235 and 161 dated 29 June 2019 creating a demand to the tune of Rupees 5.699 million. Being aggrieved with the order passed by the DCIR, an appeal has been filled before CIR, A-II. Furthermore, hearing of the same was duly conducted and CIR, A-II once again passed an order of remand back proceedings. Being aggrieved with the order passed by the CIR, A-II, an appeal has been filled before ATIR which is pending adjudication. Based on the facts of the case, the appeal is likely to be decided in favour of the Holding Company. Subsequently, a notice dated 31 August 2020 reinitiating the proceedings was issued. The said notice was duly responded to. However, order is yet to be passed.
- **14.1.19** The ACIR issued a notice dated 11 December 2019 under section 122(9) of the Income Tax Ordinance, 2001 directing the Holding Company to submit clarifications, records and documents with respect to certain treatments meted out in the income tax return for the tax year 2014. In response to the aforementioned notice, various replies were submitted with the ACIR. The subject proceedings culminated in the ACIR passing an order under section 122(5A) of the Income Tax Ordinance, 2001 creating an income tax demand to the tune of Rupees 189.375 million. In response to the order passed by the ACIR, an appeal was filed before the CIR(A) who vide his order dated 24 January 2022 waived the tax demand created by CIR(A) and further granted partial relief by allowing a tax refund of Rupees 84.990 million. The Holding Company being aggrieved with the decision, filed an appeal before ATIR which culminated into partial relief for the Holding Company. In response to the remaining issues, the Holding Company has filed a reference before Honourable Lahore High Court, Lahore, the hearing is still pending fixation. Based on the facts of the case, the proceedings are likely to be culminated in favour of the Holding Company.
- **14.1.20** The ACIR issued a notice dated 11 December 2019 under section 122(9) of the Income Tax Ordinance, 2001 directing the Holding Company to submit certain records and documents with respect to certain treatments meted out in the annual income tax return for the tax year 2015. In response thereof, various replies were submitted with the ACIR. The subject proceedings culminated in the learned ACIR passing an order under section 122(5A) of the Income Tax Ordinance, 2001 creating a tax demand to the tune of Rupees 417.208 million. In response to the order passed by the ACIR, an appeal was filed before the CIR(A), who vide his order dated 03 June 2022 passed an order against the Holding Company. The Holding Company being aggrieved filled an appeal before ATIR wherein ATIR deleted majority of the heads and only three heads were remanded back to the department for proceedings afresh. In response to the order, an application for issuance of appeal effect order has been submitted before assessing officer. No further notice has been issued in this regard. Based on the facts of the case, it is likely that the said proceedings will culminate in the Holding Company's favour.
- **14.1.21** The DCIR initiated post sales tax refunds audit proceedings for tax periods October 2015 to June 2017 under Rule 36 of the Sales Tax Rules, 2006 read with section 38 of the Sales Tax Act, 1990. In response to the notice issued by the DCIR, various replies were submitted. The said proceedings culminated in the learned DCIR passing an order under section 11 of the Sales Tax Act, 1990 creating a sales tax demand to the tune of Rupees 89.828 million. In response to the order passed by the DCIR, an appeal was filed before the CIR(A), who vide his order dated 06 January 2022 passed an order against the Holding Company. The Holding Company being aggrieved with the decision, filed an appeal before ATIR which culminated in passing of order deleting tax demand amounting to Rupees 31.876 million, while tax demanded amounting to Rupees 15.298 million was upheld and tax demand amounting to Rupees 40.342 million was remanded back. The Holding Company has submitted an application for issuance of appeal effect order to assessing officer. The remand back proceedings are pending adjudication. Based on the facts of the case, it is likely that the proceedings will culminate in the Holding Company's favour.
- **14.1.22** Proceedings under sections 161 and 205 of the Income Tax Ordinance, 2001 were initiated by DCIR for tax year 2015, which eventually culminated in the DCIR's order under sections 161 and 205 of the Income Tax Ordinance, 2001 dated 29 April 2021 raising a tax demand to the tune of Rupees 105.480 million. In response to the aforesaid order, appeal has been preferred before CIR(A)-I, who upheld the demand

amounting to Rupees 62.675 million while demand of Rupees 42.804 million was remanded back to the department for proceedings afresh. The Holding Company being aggrieved filed an appeal before ATIR which has been heard for order. Based on the facts of the case, it is likely that the order will be in Holding Company's favour.

- **14.1.23** Proceedings under section 161/205 of the Income Tax Ordinance, 2001 were initiated by DCIR for tax year 2016, which eventually culminated in the DCIR's order under section 161/205 of the Income Tax Ordinance, 2001 dated 28 May 2021 raising a tax demand to the tune of Rupees 77.349 million. In response to the aforesaid order, appeal has been preferred before CIR(A)-I, who vide his order dated 28 March 2022 passed an order against the Holding Company. Being aggrieved, the Holding Company filled an appeal before ATIR which is pending adjudication. Based on the facts of the case, it is likely that the proceedings will culminate in the Holding Company's favour.
- **14.1.24** The DCIR initiated post sales tax refunds audit proceedings for tax periods July 2017 to June 2019 under Rule 36 of the Sales Tax Rules, 2006 read with section 38 of the Sales Tax Act, 1990. In response to the notice issued by the DCIR, various replies were submitted. The said proceedings culminated in the learned DCIR passing an order under section 38 of the Sales Tax Act, 1990 creating a sales tax demand to the tune of Rupees 914.309 million. In response to the order passed by the DCIR, an appeal has been filed before the CIR(A) which culminated, giving partial relief to the Holding Company. Being aggrieved, an appeal has been filed before ATIR by the Holding Company which is pending adjudication. Based on the facts of the case, it is likely that the proceedings will culminate in the Holding Company's favour.
- **14.1.25** Through show cause notice, DCIR raised a demand of Rupees 24.512 million under section 8 of the Sales Tax Act, 1990 for the tax periods July 2016 to June 2018. In response thereto, various replies were submitted with the DCIR. In response to submissions of the Holding Company, the DCIR passed an order dated 30 June 2019 under section 8 of the Sales Tax Act, 1990 creating a demand of Rupees 24.512 million along with default surcharge and penalty. Being aggrieved with the order passed by the DCIR, an appeal was filed before CIR(A)-I who vide his order dated 10 December 2019 upheld the assessment order made by DCIR. Subsequently, an appeal was filed before ATIR who vide its order dated 05 August 2021 rejected the appeal of the Holding Company. Subsequently, the Holding Company has filed an application before ATIR for reconsideration of the said order. Based on grounds and facts, Holding Company is hopeful for a favourable outcome of the appeal.
- **14.1.26** The DCIR initiated post sales tax refunds audit proceedings for tax periods July 2015 to September 2015 under Rule 36 of the Sales Tax Rules, 2006 read with section 38 of the Sales Tax Act, 1990. The said proceedings culminated in the learned DCIR passing an order under section 11(2) of the Sales Tax Act, 1990 creating a sales tax demand of Rupees 3.352 million. In response to the order passed by DCIR, an appeal has been filed before the CIR(A), which culminated in learned CIR(A) remanding back the proceedings. Subsequently the learned DCIR passed an adverse order against the Holding Company. The Holding Company being aggrieved by the order of DCIR filled an appeal before CIR(A) which culminated in passing an order, remanding back the proceedings. Subsequently, a notice by DCIR was issued re-initiating the second round proceedings, which culminated in adverse order against the Holding Company. The Holding Company, being aggrieved, filed an appeal before CIR(A) which culminated against the Holding Company. Being aggrieved, the Holding Company filled an appeal before ATIR which is pending adjudication. Based on the facts of the case, it is likely that the proceedings will culminate in the Holding Company's favour.
- **14.1.27** The ACIR issued a notice under section 122(9) of the Income Tax Ordinance, 2001 directing the Holding Company to submit certain records and documents. In response to the aforementioned notice, a reply has been submitted with the learned ACIR who passed an order under section 122(5A) of the Income Tax Ordinance, 2001 whereby ACIR is demanding income tax of Rupees 682.589 million. In retort, an appeal has been filled before CIR(A) which is pending adjudication. Based on the facts of the case, the proceedings are likely to be culminated in favour of the Holding Company.
- **14.1.28** Guarantees of Rupees 2,110.704 million (2022: Rupees 1,140.200 million) are given by the banks of the Holding Company to Sui Northern Gas Pipelines Limited against gas connections, Shell Pakistan Limited against purchase of furnace oil, Lahore Electric Supply Company against electricity connections, Director

157 2023

Excise and Taxation, Karachi against infrastructure cess, Chairperson Punjab Revenue Authority, Lahore against infrastructure cess, Collector, Model Customs Collectorate, Karachi against import, Director Pakistan Central Cotton Committee against cotton cess and Nazir, Honourable Sindh High Court, Karachi against the notification in accordance with section 8 of OGRA Ordinance 2002 regarding system gas tariff on industrial and captive units.

14.1.29 Post dated cheques have been issued to custom authorities in respect of duties amounting to Rupees 34,440.200 million (2022: Rupees 7,957.417 million) on imported material availed on the basis of consumption and export plans. In the event the documents of exports are not provided on due dates, cheque issued as security shall be encashable. Further, post dated cheques of Rupees 154.300 million (2022: Rupees 154.300 million) have been issued to Lahore Electric Supply Company Limited against disputed amount of tariff adjustments, post dated cheques of Rupees 156.532 million (2022: Rupees 156.532 million) have been issued to Sui Northern Gas Pipelines Limited against gas infrastructure development cess and captive vs industrial tariff case and post dated cheques of Rupees 189.375 million (2022: Rupees Nil) have been issued to Commissioner Inland Revenue against the proceedings under section 122(5A) for tax year 2022.

14.2 Commitments

- 14.2.1 Letters of credit for capital expenditure amounting to Rupees 9.497 million (2022: Rupees Nil).
- **14.2.2** Letters of credit other than for capital expenditure amounting to Rupees 652.880 million (2022: Rupees 526.567 million).
- **14.2.3** Outstanding foreign currency forward contracts of Rupees Nil (2022: Rupees 2,488.054 million).

		2023 Rupees	2022 Rupees
15.	FIXED ASSETS		
	Property, plant and equipment:		
	Operating fixed assets (Note 15.1) Capital work-in-progress (Note 15.2)	22,830,357,043 1,193,698,101 24,024,055,144	27,906,867,002 4,538,260,664 32,445,127,666

Reconciliation of carrying amount of operating fixed assets at the beginning and at the end of the year are as follows: 15.1

					Operating fixed assets	xed assets				
Description	Freehold land	Buildings on freehold land	Plant and machinery	Standby generators	Electric installations	Factory equipment	Furniture, fixture and equipment	Office equipment	Motor vehicles	Total
					seedna	Sec				
At 30 June 2021 Cost Accumulated depreciation	1,350,315,696 -	5,059,510,369 (1,875,033,271)	38,684,141,471 (17,941,943,132)	973,118,733 (669,274,741)	756,427,398 (414,468,017)	312,475,388 (179,345,190)	198,591,251 (98,080,208)	188,718,574 (116,054,700)	296,996,171 (160,997,472)	47,820,295,051 (21,455,196,731)
Net book value	1,350,315,696	3,184,477,098	20,742,198,339	303,843,992	341,959,381	133,130,198	100,511,043	72,663,874	135,998,699	26,365,098,320
Year ended 30 June 2022 Opening net book value Additions	1,350,315,696 217,040,223	3,184,477,098 170,390,261	20,742,198,339 2,878,368,425	303,843,992 10,593,193	341,959,381 222,376,182	133,130,198 59,180,609	100,511,043 46,713,901	72,663,874 20,153,350	135,998,699 97,885,352	26,365,098,320 3,722,701,496
Cost Cost Accumulated depreciation	1 1	1 1	(190,546,212) 181,933,753	1 1	1 1	1 1	(1,595,066) 945,066	(2,333,566) 1,492,494	(62,054,153) 51,005,769	(256,528,997) 235,377,082
Assets written off:	I	I	(8,612,459)	I		I	(650,000)	(841,072)	(11,048,384)	(21,151,915)
Cost Accumulated depreciation	1 1	(11,821,201) 3,525,584	(14,550,000) 7,590,762	1 1	1 1	1 1	1 1	1 1	(1,276,725) 1,182,732	(27,647,926) 12,299,078
Doclares (filo ations	1	(8,295,617)	(6,959,238) 116 781 044	-	-		-	- 17 000	(93,993)	(15,348,848)
Depreciation charge		- (167,158,926)	(1,8	(7,996,851)	(42,058,362)	- (15,537,950)	(15,949,993)	(9,350,515)	(37,050,055)	- (2,144,432,051)
Closing net book value	1,567,355,919	3,179,412,816	21,872,447,612	323,650,619	388,693,314	176,772,857	130,199,609	82,642,637	185,691,619	27,906,867,002
At 30 June 2022 Cost Accumulated depreciation	1,567,355,919 -	5,218,079,429 (2,038,666,613)	41,426,576,123 (19,554,128,511)	1,056,694,667 (733,044,048)	837,899,819 (449,206,505)	371,655,997 (194,883,140)	242,424,167 (112,224,558)	206,582,858 (123,940,221)	331,550,645 (145,859,026)	51,258,819,624 (23,351,952,622)
Net book value	1,567,355,919	3,179,412,816	21,872,447,612	323,650,619	388,693,314	176,772,857	130,199,609	82,642,637	185,691,619	27,906,867,002
Year ended 30 June 2023 Opening net book value Additions Discosals:	1,567,355,919 264,122,476	3,179,412,816 777,697,313	21,872,447,612 4,393,972,324	323,650,619 -	388,693,314 455,662,617	176,772,857 103,273,425	130,199,609 43,931,677	82,642,637 20,997,774	185,691,619 80,541,390	27,906,867,002 6,140,198,996
Cost Accumulated depreciation	1 1	1 1	(348,325,879) 292,011,974	· ·	1 1	(68,000) 65,894	(896,471) 86,419	(5,300,205) 2,072,060	(76,732,002) 34,129,179	(431,322,557) 328,365,526
Adjustments to operating fixed assets relating to Nishat Chunian Power Limited - former subsidiary company and now associated company (Note 37) Assets written off:	- (225,183,639)	- (109,341,699)	(56,313,905) (9,005,536,657)	- 166,098,438	- (227,049,018)	(2,106) 31,427,640	(810,052) 1,312,590	(3,228,145) (3,718,736)	(42,602,823) (29,620,348)	(102,957,031) (9,401,611,429)
Cost Accumulated depreciation	1 1	1 1	(17,400,106) 6,474,297		(11,582,719) 2,991,817	(4,647,294) 1,662,009	(10,729,474) 5,369,642	(4,621,448) 2,555,085	1 1	(48,981,041) 19,052,850
Depreciation charge Closing net book value	- - 1,606,294,756	- (173,730,480) 3,674,037,950	(10,925,809) (1,201,769,800) 15,991,873,765	- (175,630,220) 314,118,837	(8,590,902) (10,250,065) 598,465,946	(2,985,285) (53,087,792) 255,398,739	(5,359,832) (19,481,019) 149,792,973	(2,066,363) (9,940,132) 84,687,035	- (38,322,796) 155,687,042	(29,928,191) (1,682,212,304) 22,830,357,043
At 30 June 2023 Cost Accumulated depreciation Net book value	1,606,294,756 - 1,606,294,756	5,783,048,825 (2,109,010,875) 3,674,037,950	27,127,278,202 (11,135,404,437) 15,991,873,765	1,056,694,667 (742,575,830) 314,118,837	1,085,848,635 (487,382,689) 598,465,946	473,133,128 (217,734,389) 255,398,739	269,889,546 (120,096,573) 149,792,973	151,586,240 (66,899,205) 84,687,035	281,890,034 (126,202,992) 155,687,042	37,835,664,033 (15,005,306,990) 22,830,357,043
Annual rate of depreciation (%)		5	4 - 10	Number of	10	10	10 - 20	10 - 20	20	
				nours used						

Description	Qty	Cost	Accumulated depreciation	Net book value	Sale proceeds	Gain / (loss)	Mode of disposal	Particulars of purchaser
		Ru	bees					
Plant and machinery								
Comber E-7/6	9	15,014,102	(14,112,729)	901,373	945,055	43,682	Negotiation	Mr. Khalid Pervaz, Faisalabad
Ring Frame EJM - 128	2	5,274,262	(4,665,766)	608,496	1,076,924	468,428	Negotiation	Rehman Traders, Pattoki
Ring Frame EJM - 128	9	15,735,250	(12,738,934)	2,996,316	4,230,000	1,233,684	Negotiation	Mr. Khalid Pervaz, Faisalabad
Simplex Frame, RME Howa	ო	6,987,360	(6,357,964)	629,396	2,051,283	1,421,887	Negotiation	Mubashar Brothers, Faisalabad
Toyoda RY-5	4	6,424,120	(5,721,161)	702,959	5,600,000	4,897,041	Negotiation	Olympia Blended Fiber Mills Limited, Lahore
Savio Orion	-	4,101,473	(3,394,304)	707,169	608,975	(98,194)	Negotiation	Awais Impex, Faisalabad
Simplex Machine	-	2,750,000	(1,969,890)	780,110	726,496	(53,614)	Negotiation	Mubashar Brothers, Faisalabad
Autocone, Savio / Italy Orion M	-	18,495,232	(15,070,515)	3,424,717	502,137	(2,922,580)	Negotiation	Venus Industries, Faisalabad
Ring Frame EJM - 128	7	31,412,910	(26,342,549)	5,070,361	3,769,232	(1,301,129)	Negotiation	Abdullah Waleed Textile Mills, Faisalabad
Over Lock 5 Thread Pegasus M 732	52	4,810,523	(3,884,907)	925,616	585,000	(340,616)	Negotiation	M. Riaz Traders, Lahore
Picanol Air Jet 340	4	14,043,164	(11,816,191)	2,226,973	3,200,000	973,027	Negotiation	Asco International (Private) Limited, Karachi
CS-5100BT (Golden Wheel) Single Needle	40	2,019,006	(1,428,892)	590,114	400,000	(190,114)	Negotiation	Sadagat Limited, Faisalabad
Needle Detector Machines	2	2,307,420	(1,597,064)	710,356	20,583	(689,773)	Negotiation	M. Riaz Traders, Lahore
Ring Frame EJM - 128	-	4,487,559	(3,770,457)	717,102	538,462	(178,640)	Negotiation	Mubashar Brothers, Faisalabad
Savio Orion	ო	33,400,258	(27,148,524)	6,251,734	2,884,614	(3,367,120)	Negotiation	Sana Industries Limited, Karachi
Picanol Air Jet 340 cm	2	7,021,582	(5,934,846)	1,086,736	1,600,000	513,264	Negotiation	Zaigham Mian Sizing, Sarghoda
Savio Orion-M	-	9,738,188	(8,570,087)	1,168,101	961,538	(206,563)	Negotiation	Sana Industries Limited, Karachi
Savio Orion	2	22,266,839	(18,129,717)	4,137,122	1,004,274	(3,132,848)	Negotiation	Mubashar Brothers, Faisalabad
Picanol Air Jet 340 cm	9	21,064,746	(17,831,289)	3,233,457	4,800,000	1,566,543	Negotiation	Valitex (Private) Limited, Karachi
Picanol Air Jet 340 cm	-	3,510,791	(2,971,882)	538,909	800,000	261,091	Negotiation	Valitex (Private) Limited, Karachi
Toyoda Simplex FI-16-120 Spindles	-	2,100,000	(1,517,824)	582,176	726,496	144,320	Negotiation	Mubashar Brothers, Faisalabad
Vetal Scan (Sorter)	2	7,925,928	(7,180,319)	745,609	93,220	(652,389)	Negotiation	Bahoo Cotton Corporation, Jaranwala
Uni Flex B 60-Rieter-Cleaner	-	6,502,668	(5,435,224)	1,067,444	222,458	(844,986)	Negotiation	Opto Electronics, Lahore
Sanco Japan VS-15	2	16,772,467	(15,556,800)	1,215,667	86,864	(1,128,803)	Negotiation	Shanghai Traders, Lahore
Picanol Air Jet 340 cm- 800 Plus	7	24,575,537	(20,865,588)	3,709,949	5,600,000	1,890,051	Negotiation	Panama International, Karachi
Picanol Air Jet 340 cm Omni Plus	-	3,688,077	(3,122,808)	565,269	800,000	234,731	Negotiation	Valitex (Private) Limited, Karachi
Tunnel Reed for Picanol Omni Plus	40	2,594,605	(1,568,583)	1,026,022	120,980	(905,042)	Negotiation	Saad Abdullah Traders, Faisalabad
Reed for Picanol Summum Airjet	38	1,360,609	(718,192)	642,417	114,931	(527,486)	Negotiation	Saad Abdullah Traders, Faisalabad
Reed for Picanol Summum Airjet Looms	126	3,133,599	(1,646,879)	1,486,720	381,087	(1,105,633)	Negotiation	Saad Abdullah Traders, Faisalabad
Lock Stitch	179	4,237,577	(3,443,573)	794,004	1,864,583	1,070,579	Negotiation	M. Riaz Traders, Lahore
Toyoda RY-5 Japan	20	32,120,601	(28,680,839)	3,439,762	10,999,998	7,560,236	Negotiation	Mubashar Brothers, Faisalabad
DD Motor with LCD Panel	62	1,040,703	(409,664)	631,039	'	(631,039)	Written off	
DD Motor with LCD Panel	98	1,834,112	(753,469)	1,080,643	'	(1,080,643)	Written off	
DD Motor with LCD Panel	58	973,561	(408,046)	565,515	ı	(565,515)	Written off	
Air Section Device For M732	30	1,320,000	(343,558)	976,442	ı	(976,442)	Written off	
Printhead Assembly	2	2,018,191	(473,528)	1,544,663	ı	(1,544,663)	Written off	
Habasit Printing Blanket	-	2,623,419	(433,730)	2,189,689	I	(2,189,689)	Written off	

15.1.1 Detail of operating fixed assets, exceeding the book value of Rupees 500,000, disposed of / written off during the year is as follows:

Description	Qty	Cost	Accumulated depreciation	Net book value	Sale proceeds	Gain / (loss)	Mode of disposal	Particulars of purchaser
Motor vehicles]	Ē	Rupees					
Suzuki Cultus LE-15A-2749	-	1,010,000	(315,356)	694,644	1,010,000	315,356	Company Policy	Company Policy Mr. Jamil Mumtaz, Holding Company's
Toyota Corolla LED-17-215	-	3,000,000	(503,500)	2,496,500	3,000,000	503,500	Company Policy	employee, Lahore Mr. Babar Ali Khan, Holding Company's
Toyota Yaris AGD-382	-	2,441,256	(304,798)	2,136,458	2,443,000	306,542	Company Policy	employee, Lanore Company Policy Mr. Hassan Multaba, Holding Company's
Honda City AAG-595	-	2,580,000	(929,746)	1,650,254	2,580,000	929,746	Company Policy	employee, Lahore Company Policy Mr. Altaf Hussain, Holding Company's
Suzuki Cultus ABF-780	-	1,745,000	(563,635)	1,181,365	1,775,000	593,635	Company Policy	employee, Lahore Company Policy Mr. Bilal Shahid, Holding Company's
Suzuki Cultus LEA-19-3875	-	1,372,980	(763,399)	609,581	561,349	(48,232)	Company Policy	employee, Lahore Company Policy Mr. Shiekh Riaz, Holding Company's
Suzuki Cultus LEB-19-3196	-	1,413,380	(775,550)	637,830	578,928	(58,902)	Company Policy	empioyee, Lanore Mr. Muhammad Asghar, Holding Company's
Suzuki Cultus LEB-19-6787	-	1,537,590	(843,706)	693,884	701,224	7,340	Company Policy	empioyee, Lanore Mr. Raffay Bin Rauf, Holding Company's
Toyota Altis LED-19-9682	-	3,800,000	(1,487,320)	2,312,680	3,800,004	1,487,324	Company Policy	empioyee, Lanore Mr. Abdul Sattar, Holding Company's
Toyota Corolla Grande-LEB-15-7901	-	2,600,000	(686,111)	1,913,889	2,600,000	686,111	Company Policy	employee, tanore Company Policy Ms. Samina Aslam, Holding Company's
Porsche Panamera 4 Executive LEA-19A-607 Sportage AGK-328	7 1 1	46,114,438 5,600,000	(22,741,434) (1,264,978)	23,373,004 4,335,022	30,000,000 5,600,000	6,626,996 1,264,978	Company Policy V Company Policy 1	employee, Lanore Company Policy Word Sense (Private) Limited, Lahore Company Policy Ms. Sadaf Kashif, Holding Company's employee, Lahore
Electric installations Plate Heat Exchanger End Suction Centrifugal Pump	0 0	1,000,000 620,000	(181,000) (112,220)	819,000 507,780		(819,000) (507,780)	Written off Written off	
Furniture, fixture and equipment Industrial Air Cooler Fan Motor Motor With Gear Box	- 7	1,299,638 804,595	(633,148) (275,397)	666,490 529,198		(666,490) (529,198)	Written off Written off	
Factory equipment GI Pipe 6 ^ª Seamless	200	580,800	(79,376)	501,424		(501,424)	Written off	
Office equipment Juki DD Motor with LCD Panel and Control Box	182	1,969,650	(804,170)	1,165,480	ı	(1,165,480)	Written off	
Aggregate of other items of operating fixed assets with individual book values not exceeding Rupees 500,000		55,127,832 480,303,598	(28,137,240) (347,418,376)	26,990,592 132,885,222	8,437,544 120,402,239	(18,553,048) (12,482,983)		

		2023 Rupees	2022 Rupees
15.1.2	The depreciation charge for the year has been allocated as follows:		
	Cost of sales (Note 28)	1,658,254,176	2,123,312,195
	Administrative expenses (Note 30)	23,958,128 1,682,212,304	21,119,856 2,144,432,051

15.1.3 Particulars of immovable fixed assets are as follows:

Manufacturing units and office	Address	Area of land
		Acres

Nishat (Chunian) Limited - Holding Company

Manufacturing units:

Spinning Units 1, 4, 5, 7 and 8	49th Kilometre, Multan Road, Bhai Pheru, Tehsil Pattoki,	61.45
Spinning Units 2, 3, 6 and Weaving	District Kasur. 49th Kilometre, Multan Road, Bhai Pheru, Tehsil Pattoki, District Kasur.	124.70
Coal fired electric power generation project	49th Kilometre, Multan Road, Bhai Pheru, Tehsil Pattoki, District Kasur.	33.89
Dyeing, Printing and Stitching	4th Kilometre, Manga Road, Raiwind.	34.78
Office	31-Q, 31-C-Q, and 10-N, Gulberg-II, Lahore.	0.98
Site for office	Plot No. 54, Ataturk Avenue, Street No. 88, Sector G-6/3, Islamabad.	0.27
		256.07

		2023 Rupees	2022 Rupees
15.2	Capital work-in-progress		
	Civil works on freehold land Plant and machinery Electric installations Mobilization advances Advances for capital expenditures	610,271,483 482,815,006 42,150 94,424,840 6,144,622 1,193,698,101	697,098,519 2,254,968,072 - 136,712,623 1,449,481,450 4,538,260,664

Civil works on freehold land	Plant and machinery	Electric installations	Mobilization advances
	Rupee	s	
39,387,755	131,802,001	753,855	87,643,981
815,332,025	5,001,534,496	221,228,327	350,371,973
-	-	-	(301,303,331)
(157,621,261)	(2,878,368,425)	(221,982,182)	-
697,098,519	2,254,968,072	-	136,712,623
676,461,706	2,466,730,111	157,923,108	-
-	(2,948,446)	-	(42,287,783)
(763,288,742)	(4,235,934,731)	(157,880,958)	-
610,271,483	482,815,006	42,150	94,424,840
	freehold land 39,387,755 815,332,025 - (157,621,261) 697,098,519 676,461,706 - (763,288,742)	freehold land machinery 39,387,755 131,802,001 815,332,025 5,001,534,496 - - (157,621,261) (2,878,368,425) 697,098,519 2,254,968,072 676,461,706 2,466,730,111 - (2,948,446) (763,288,742) (4,235,934,731)	freehold land machinery installations 39,387,755 131,802,001 753,855 815,332,025 5,001,534,496 221,228,327 - - - (157,621,261) (2,878,368,425) (221,982,182) 697,098,519 2,254,968,072 - 676,461,706 2,466,730,111 157,923,108 - (2,948,446) - (763,288,742) (4,235,934,731) (157,880,958)

		2023 Rupees	2022 Rupees
16.	RIGHT-OF-USE ASSETS		
	Opening balance Add: Additions during the year Less: Impact of lease termination Less: Depreciation for the year (Note 29) Closing balance	74,651,170 98,087,096 (9,041,566) (50,523,804) 113,172,896	107,398,163 25,199,677 (9,007,416) (48,939,254) 74,651,170

16.1 Lease of buildings

The Holding Company obtained buildings on lease for its retail outlets and warehouse. Lease terms are negotiated on an individual basis and contain a wide range of different terms and conditions. Lease periods range from two to six years.

16.2 There is no impairment of right-of-use assets.

	2023 Rupees	2022 Rupees
17. INTANGIBLE ASSET - computer software		
Opening net book value	635,708	882,170
Addition during the year	1,733,750	591,164
Written off during the year:		
Cost	(66,000)	-
Accumulated amortization	21,450	-
	(44,550)	-
Amortization during the year (Note 17.1)	(478,970)	(837,626)
Closing net book value	1,845,938	635,708
Cost as at 30 June	24,332,177	46,616,427
Accumulated amortization as at 30 June	(22,486,239)	(45,980,719)
Net book value as at 30 June	1,845,938	635,708

		2023 Rupees	2022 Rupees
17.1	The amortization charge for the year has been allocated as follows:		
	Cost of sales (Note 28)	-	604,000
	Administrative expenses (Note 30)	478,970	233,626
		478,970	837,626

- **17.2** Intangible asset computer software has been amortized at the rate of 30% per annum.
- **17.3** Intangible asset of Rupees 21.773 million (2022: Rupees 45.725 million) is fully amortized but still in the use of the Group. Fully amortised intangible asset of Rupees Nil (2022: Rupees 94,800) has been derecognised during the year.

	2023 Rupees	2022 Rupees
18. LONG TERM LOANS TO EMPLOYEES		
Considered good:		
Executives (Notes 18.1,18.2,18.3, and 18 Other employees (Note 18.3) Less: Current portion shown under currer	<u>13,539,894</u> 17,562,811	15,814,267 <u>18,731,403</u> 34,545,670
Executives Other employees	(1,895,319) (4,512,581) (6,407,900) 11,154,911	(6,900,289) (5,047,904) (11,948,193) 22,597,477
18.1 Reconciliation of carrying amount of lo	oans to executives:	
Opening balance Less: Derecognition of loans relating to N Power Limited - former subsidiary compa		17,913,659
associated company (Note 37) Add: Disbursements during the year Less: Repayments during the year Closing balance	(1,627,732) 3,453,732 (13,617,350) 4,022,917	- 7,300,227 (9,399,619) 15,814,267

- **18.2** Maximum aggregate balance due from executives at the end of any month during the year was Rupees 13.562 million (2022: Rupees 19.063 million).
- **18.3** These represent motor vehicle loans to executives and employees, payable in 28 to 60 monthly instalments. Interest on long term loans ranged from 0% to 23.08% (2022: 4.13% to 15.30%) per annum. Theses loans are secured against registration of cars in the name of the Holding Company.
- **18.4** These included house building loan to Ms. Nadia Bilal ex-director of the Holding Company which was given before her appointment as a director of the Holding Company. Maximum aggregate balance due from Ms. Nadia Bilal ex-director at the end of any month during the year was Rupees 4.271 million (2022: Rupees 4.494 million). Outstanding amount of loan as at the date of her appointment as director of the Holding Company was Rupees 4.539 million and she repaid Rupees 4.316 million (2022: Rupees 0.223 million) till her resignation as director of the Holding Company. She resigned as director of the Holding Company with effect from 03 October 2022.



18.5 The fair value adjustment in accordance with the requirements of IFRS 9 'Financial Instruments' arising in respect of staff loans is not considered material and hence not recognized.

		2023 Rupees	2022 Rupees
19.	STORES, SPARE PARTS AND LOOSE TOOLS		
	Stores Spare parts Loose tools Provision for slow moving, damaged and obsolete store items (Note 19.1)	1,898,074,177 546,069,027 77,019,194 2,521,162,398 (9,841,358) 2,511,321,040	1,654,763,893 735,933,532 51,089,535 2,441,786,960 - 2,441,786,960
19.1	Provision for slow moving, damaged and obsolete store items	5	
	Opening balance Add: Provision recognised during the year (Note 31) Closing balance	- 9,841,358 (9,841,358)	- - -
20.	STOCK-IN-TRADE		
	Raw materials Work-in-process (Note 20.2) Finished goods (Note 20.3) Waste	14,275,579,609 2,557,921,137 6,109,788,164 681,947,132 23,625,236,042	15,769,926,038 2,378,018,568 4,908,924,263 420,199,392 23,477,068,261

- **20.1** Stock-in-trade of Rupees 761.707 million (2022: Rupees 467.995 million) is being carried at net realizable value.
- **20.2** This includes stock of Rupees 239.836 million (2022: Rupees 0.371 million) sent to outside parties for processing.
- 20.3 Finished goods include stock in transit of Rupees 1,547.333 million (2022: Rupees 515.715 million).

		2023 Rupees	2022 Rupees
21.	TRADE DEBTS		
	Considered good:		
	Secured - Others Unsecured - Others	8,793,011,537 2,663,778,918 11,456,790,455	18,686,351,194
	Less: Allowance for expected credit losses (Note 21.4)	(94,186,247) 11,362,604,208	(84,822,783) 21,415,577,350

		2023 Rupees	2022 Rupees
21.1	Foreign jurisdictions of trade debts		
	Europe Asia, Africa and Australia United States of America and Canada	2,994,360,266 4,399,576,497 295,032,084 7,688,968,847	1,043,572,521 3,007,188,524 298,464,131 4,349,225,176
21.2	Types of counterparties		
	Export Corporate Other	7,683,444,572 - 7,683,444,572	4,349,225,176 4,349,225,176
	Local Corporate Other	3,698,791,660 74,554,223 3,773,345,883 11,456,790,455	17,070,093,962 81,080,995 17,151,174,957 21,500,400,133

21.3 As at 30 June 2023, trade debts of Rupees 1,486.234 million (2022: Rupees 6,619.320 million) were past due but not impaired. These relate to a number of independent customers from whom there is no recent history of default. The age analysis of these trade debts is as follows:

		2023	2022
		Rupees	Rupees
	Upto 1 month	1,444,883,537	4,454,204,931
	1 to 6 months	36,288,948	2,164,163,788
	More than 6 months	5,061,983	951,638
		1,486,234,468	6,619,320,357
21.4	Allowance for expected credit losses		
	·		
	Opening balance	84,822,783	6,774,524
	Add: Recognized during the year (Note 31)	9,363,464	78,048,259
	Closing balance	94,186,247	84,822,783
22.	LOANS AND ADVANCES		
	Considered good:		
	Employees - interest free:		
	- Executives	7,029,541	5,860,950
	- Other employees	52,383,987	13,241,745
		59,413,528	19,102,695
	Current portion of long term loans to employees (Note 18)	6,407,900	11,948,193
	Advances to suppliers	3,983,056,293	2,192,295,647
	Advances to contractors	6,643,341	3,584,677
	Letters of credit	14,916,932	36,694,357
		4,070,437,994	2,263,625,569
	Considered doubtful:		
	Advances to suppliers	10,897,130	_
	Less: Provision for doubtful advances to suppliers (Note 31)	(10,897,130)	_
		-	
		4,070,437,994	2,263,625,569

		2023 Rupees	2022 Rupees
23. SHC	ORT TERM DEPOSITS AND PREPAYMENTS		
	gin against bank guarantees payments	- 9,255,894 9,255,894	26,356,000 13,652,963 40,008,963
24. OTH	IER RECEIVABLES		
Con	sidered good:		
Exp Duty Deri Rec Rec V V V	es tax recoverable ort rebate and claims a drawback receivable vative financial instruments (Note 24.1) eivable from employees' provident fund trust (Note 24.2) overable from CPPA - G as pass through item: Vorkers' profit participation fund Vorkers' welfare fund rance claim receivable cellaneous	3,318,728,543 74,857,601 116,304,233 19,326,849 - - 2,846,427 84,694,476 3,616,758,129	1,421,985,975 31,683,585 116,304,233 7,776,329 110,289,698 651,841,000 192,395,000 104,803 77,266,995 2,609,647,618

- 24.1 This represents Pak Rupees denominated interest rate swap the Holding Company entered into with two commercial banks. Under the terms of the Pak Rupees denominated interest rate swap arrangement, the Holding Company pays fixed interest to the arranging banks on the notional Pak Rupees amount for the purposes of the Pak Rupees denominated interest rate swap and receives three months KIBOR floating rate interest from the arranging banks on the Rupee amount. There has been no transfer of liability under the arrangement, only the nature of the interest payment has changed. The Pak Rupees denominated interest rate swap outstanding as at 30 June 2023 has been marked to market and the resulting gain or loss has been recognized in consolidated statement of profit or loss.
- **24.2** The maximum aggregate amount receivable from employees' provident fund trust at the end of any month during the year was as follows:

		2023 Rupees	2022 Rupees
	Nishat (Chunian) Limited - Employees Provident Fund	129,783,366	132,089,734
25.	SHORT TERM INVESTMENTS		
	Equity instrument (Note 25.1) Debt instruments (Note 25.2)	13,185,639 67,178,679 80,364,318	43,620,329 8,624,510,143 8,668,130,472

		2023 Rupees	2022 Rupees
25.1	Equity instrument		
	At fair value through profit or loss:		
	Investment by Nishat (Chunian) Limited - Holding Company		
	Adamjee Life Assurance Company Limited - quoted 956,174 (2022: 956,174) fully paid ordinary shares of Rupees 10 each Carrying value Unrealized loss for the year (Note 31) Fair value Investment by Nishat Chunian Power Limited - former subsidiary company and now associated company	21,810,329 (8,624,690) 13,185,639	26,772,872 (4,962,543) 21,810,329
	Adamjee Life Assurance Company Limited - quoted 2022: 956,174 fully paid ordinary shares of Rupees 10 each Carrying value Unrealized loss for the year (Note 31) Fair value	- - - 13,185,639	26,773,000 (4,963,000) 21,810,000 43,620,329
25.2	Debt instruments		
	At fair value through profit or loss:		
	Pakistan Investment Bonds Government Ijara Sukuks	-	2,923,927,000 2,923,744,000 5,847,671,000
	At amortized cost:		
	Term deposit receipts (Note 25.2.1) Add: Accrued interest	66,160,226 1,018,453 67,178,679 67,178,679	2,767,164,226 9,674,917 2,776,839,143 8,624,510,143

25.2.1 These represent deposits under lien with the banks of the Holding Company against bank guarantees of the same amount issued by the banks to Sui Northern Gas Pipelines Limited against gas connections and Director, Excise and Taxation, Karachi against disputed amount of infrastructure cess. Interest on term deposit receipts ranges from 9% to 20% (2022: 5.75% to 10.30%) per annum. The maturity period of these term deposit receipts is 1 and 12 months (2022: 1 and 12 months)

		2023 Rupees	2022 Rupees
26.	CASH AND BANK BALANCES		
	Cash with banks:		
	On saving accounts (Note 26.1) Including US\$ 11,820 (2022: US\$ 11,805) On current accounts Including US\$ 102,789 and AED 14,068 (2022: US\$ 225,115)	3,525,662 <u>270,006,186</u> 273,531,848	3,411,719 <u>239,636,358</u> 243,048,077
	Cash in hand	10,051,500 283,583,348	5,742,150 248,790,227

26.1 Rate of profit on saving accounts ranges from 12.50% to 19.50% (2022: 4.00% to 12.25%) per annum.

	2023 Rupees	2022 Rupees
27. REVENUE		
Revenue from contracts with customers: - Export sales (Note 27.1) - Local sales (Note 27.2 and 27.2.1) - Processing income (Note 27.3)	48,856,796,067 21,551,146,288 444,953,305 70,852,895,660	49,864,659,077 37,859,217,102 221,842,528 87,945,718,707
Export rebate	96,465,453 70,949,361,113	80,068,532 88,025,787,239

27.1 These include sales of Rupees 21,193.683 million (2022: Rupees 22,214.601 million) made to direct exporters against standard purchase orders (SPOs). Further, such sales are net of sales tax amounting to Rupees 3,542.017 million (2022: Rupees 3,776.482 million).

		2023 Rupees	2022 Rupees
27.2	Local sales		
	Sales Less: Sales tax Less: Discount	24,574,165,123 (3,018,983,552) (4,035,283) 21,551,146,288	43,590,322,671 (5,631,029,841) (100,075,728) 37,859,217,102

- 27.2.1 Local sales includes waste sales of Rupees 1,420.479 million (2022: Rupees 1,029.773 million).
- 27.3 Processing income is net of sales tax amounting to Rupees 79.450 million (2022: Rupees 37.713 million).

The amount of Rupees 117.609 million included in contract liabilities (Note 9) at 30 June 2022 has been recognized as revenue during the year ended 30 June 2023 (2022: Rupees 186.609 million). 27.4

Disaggregation of revenue from contracts with customers 27.5

In the following table, revenue from contracts with customers is disaggregated by primary geographical market, major products and service lines and timing of revenue recognition:

	Spinning	ning	Wea	Weaving	Processing an	Processing and Home Textile	Power G	Power Generation	To	Total
Description	2023	2022	2023	2022	2023	2022	2023	2022	2023	2022
					Ru	Rupees				
Region										
Europe	639,613,662	367,588,018	798,966,974	430,421,126	8,805,752,473	7,799,152,167		ı	10,244,333,109	8,597,161,311
United States of America and Canada	18,902,563	ı	308,579,025	383,003,507	3,799,898,681	5,025,972,007		ı	4,127,380,269	5,408,975,514
Asia, Africa, Australia	8,557,881,506	10,532,664,146	1,526,901,177	745,275,602	3,505,000,528	3,228,210,800	'	I	13,589,783,211	14,506,150,548
Pakistan	32,325,604,349	26,327,362,515	5,822,905,227	5,851,691,090	1,114,434,874	1,380,356,291	3,183,501,316	25,652,178,910	42,446,445,766	59,211,588,806
Processing Income	954,772	ı	128,394,558	59,279,196	315,603,975	162,563,332		ı	444,953,305	221,842,528
Export Rebate	I	ı	721,232	786,809	95,744,221	79,281,723		ı	96,465,453	80,068,532
	41,542,956,852	37,227,614,679	8,586,468,193	7,470,457,330	17,636,434,752	17,675,536,320	3,183,501,316	25,652,178,910	70,949,361,113	88,025,787,239

Timing of revenue recognition

Products and services transferred										
at a point in time	41,542,956,852	37,227,614,679	8,586,468,193	7,470,457,330	17,636,434,752	17,675,536,320	2,867,993,992	8,586,468,193 7,470,457,330 17,636,434,752 17,675,536,320 2,867,993,992 23,268,117,910 70,633,853,789 85,641,726,239	70,633,853,789	85,641,726,239
Products and services transferred										
over time	I	ı	ı	I	I	I	315,507,324	315,507,324 2,384,061,000	315,507,324 2,384,061,000	2,384,061,000
	41,542,956,852	37,227,614,679	8,586,468,193	7,470,457,330	17,636,434,752	8,586,468,193 7,470,457,330 17,636,434,752 17,675,536,320	1 11	3,183,501,316 25,652,178,910	70,949,361,113	88,025,787,239

Major products / service lines

Yam	40,293,622,640	36,353,971,393	8,770,847	105,634,298	2,195,042	421,317,551	I	ı	40,304,588,529	0,304,588,529 36,880,923,242
Comber noil	1,249,334,212	873,643,286		ı	ı	ı	I	ı	1,249,334,212	873,643,286
Grey cloth	ı	I	8,449,302,788	7,305,543,836	I	I	I	I	8,449,302,788	7,305,543,836
Process cloth		I	128,394,558	59,279,196	4,720,442,510	3,078,752,242	I	ı	4,848,837,068	3,138,031,438
Made ups		I		ı	12,913,797,200	12,913,797,200 14,175,466,527	I	ı	12,913,797,200	2,913,797,200 14,175,466,527
Electricity		I		ı	ı	ı	3,183,501,316	3,183,501,316 25,652,178,910		3,183,501,316 25,652,178,910
	41,542,956,852	37,227,614,679	8,586,468,193	7,470,457,330	17,636,434,752	17,675,536,320	3,183,501,316	<u>8,586,468,193</u> 7,470,457,330 <u>17,636,434,752</u> 17,675,536,3203,183,501,31625,652,178,910		70,949,361,113 88,025,787,239

Revenue is mainly recognized at point in time as per the terms and conditions of underlying contracts with customers. 27.6

Ш

||

2023 170

		2023 Rupees	2022 Rupees
28.	COST OF SALES		·
	Raw materials consumed	49,519,868,243	58,565,490,470
	Packing materials consumed	1,290,338,697	1,616,458,458
	Stores, spare parts and loose tools consumed	1,170,570,756	1,264,663,733
	Processing charges	22,506,926	259,873,680
	Salaries, wages and other benefits (Note 28.1)	3,619,966,495	3,307,742,216
	Fuel and power	7,125,692,031	4,567,651,058
	Fee and subscription	4,896,978	4,296,000
	Insurance	173,115,106	349,002,261
	Postage and telephone	1,588,593	4,630,757
	Travelling and conveyance	10,240,998	33,104,212
	Vehicles' running and maintenance	56,352,534	37,549,053
	Entertainment	19,327,906	16,881,804
	Electricity consumed in-house	2,682,783	14,839,000
	Amortization on intangible asset (Note 17.1)	-	604,000
	Depreciation on operating fixed assets (Note 15.1.2)	1,658,254,176	2,123,312,195
	Repair and maintenance	657,643,210	569,182,416
	Other factory overheads	123,872,927	146,945,927
		65,456,918,359	72,882,227,240
	Work-in-process		
	Add: Opening stock	2,378,018,568	2,081,215,813
	Less: Closing stock	(2,557,921,137)	(2,378,018,568)
		(179,902,569)	(296,802,755)
	Cost of goods manufactured	65,277,015,790	72,585,424,485
	Add. Finished goods and wests comprise stacks		
	Add: Finished goods and waste - opening stocks Finished goods	4,908,924,263	3,919,731,082
	Waste	420,199,392	76,861,237
	Waste	5,329,123,655	3,996,592,319
		70,606,139,445	76,582,016,804
		10,000,100,110	10,002,010,001
	Less: Finished goods and waste - closing stocks		
	Finished goods	(6,109,788,164)	(4,908,924,263)
	Waste	(681,947,132)	(420,199,392)
		(6,791,735,296)	(5,329,123,655)
		63,814,404,149	71,252,893,149

28.1 Salaries, wages and other benefits include Rupees 40.770 million (2022: Rupees 34.137 million) and Rupees 116.320 million (2022: Rupees 102.565 million) in respect of accumulating compensated absences and provident funds contributions by the Group respectively.

		2023 Rupees	2022 Rupees
29.	DISTRIBUTION COST		
	Salaries and other benefits (Note 29.1)	182,398,236	192,694,015
	Ocean freight	306,968,998	514,334,691
	Freight and octroi	207,943,250	332,593,677
	Forwarding and other expenses	138,904,819	121,454,403
	Local marketing expenses	124,871,981	16,055,808
	Export marketing expenses	252,646,493	258,023,142
	Commission to selling agents	404,069,666	352,449,643
	Rent, rates and taxes	13,889,359	39,177,783
	Printing and stationery	121,479	168,444
	Travelling and conveyance	1,237,333	1,097,779
	Postage and telephone	8,248,421	8,324,925
	Legal and professional	3,903,810	2,939,611
	Repair and maintenance	1,696,411	597,286
	Electricity and sui gas	7,345,857	4,666,719
	Entertainment	1,571,779	1,405,091
	Depreciation on right-of-use assets (Note 16)	50,523,804	48,939,254
	Miscellaneous	5,190,460	4,368,604
		1,711,532,156	1,899,290,875

29.1 Salaries and other benefits include Rupees 4.253 million (2022: Rupees 3.990 million) and Rupees 7.459 million (2022: Rupees 7.173 million) in respect of accumulating compensated absences and provident fund contribution by the Holding Company respectively.

	2023 Rupees	2022 Rupees
30. ADMINISTRATIVE EXPENSES		
Salaries and other benefits (Note 30.1) Printing and stationery Vehicles' running and maintenance Travelling and conveyance Postage and telephone Fee and subscription Legal and professional (Note 30.2) Electricity and sui gas Insurance Repair and maintenance Entertainment Advertisement Depreciation on operating fixed assets (Note 15.1.2) Amortization on intangible assets (Note 17.1)	288,759,423 6,572,094 13,447,566 63,968,426 6,724,573 15,312,146 47,008,776 5,625,681 5,324,003 13,908,759 7,873,785 40,645 23,958,128 478,970 23,627,104	$\begin{array}{r} 463,599,977\\7,695,267\\6,870,663\\28,294,490\\8,528,354\\7,824,078\\108,058,809\\5,982,442\\6,849,954\\20,842,807\\10,775,631\\134,000\\21,119,856\\233,626\\10,932,251\end{array}$
	522,630,079	707,742,205

30.1 Salaries and other benefits include Rupees 3.411 million (2022: Rupees 2.299 million) and Rupees 6.858 million (2022: Rupees 7.868 million) in respect of accumulating compensated absences and provident funds contributions by the Group respectively.



	2023 Rupees	2022 Rupees
Audit fee	3,170,000	4,837,053
Special audit fee	-	1,474,695
Half yearly review	778,635	1,720,850
Certification fees	250,000	521,335
Reimbursable expenses	285,000	322,636
	4,483,635	8,876,569
31. OTHER EXPENSES		
Workers' profit participation fund	-	428,478,680
Workers' welfare fund	-	602,173
Donations (Note 31.1)	83,157,183	538,366,955
Operating fixed assets written off	29,928,191	15,254,855
Export rebate receivable written off	-	7,444,410
Loss on disposal of Pakistan Investment Bonds and		
Government Ijara Sukuks	41,446,427	19,300,000
Intangible asset written off (Note 16)	44,550	-
Provision for doubtful advances to suppliers (Note 22)	10,897,130	-
Allowance for expected credit losses (Note 21.4)	9,363,464	78,048,259
Provision for slow moving, damaged and obsolete store items (Note 19.1)	9,841,358	_
Unrealized loss on re-measurement of investment at fair		
value through profit or loss (Note 25.1)	8,624,690	9,925,543
Miscellaneous	6,024	2,703
	193,309,017	1,097,423,578

31.1 These include donations amounting to Rupees 9.663 million (2022: Rupees 5.796 million) to Saleem Memorial Foundation (formerly Mian Muhammad Yahya Trust), 31-Q, Gulberg II, Lahore in which Mr. Shahzad Saleem, Chief Executive is trustee and Rupees 72.500 million (2022: Rupees 527.500 million) to Saleem Memorial Trust Hospital, 31-Q, Gulberg II, Lahore in which Mr. Shahzad Saleem, Chief Executive and Mr. Zain Shahzad, Director are members of board of directors.

		2023 Rupees	2022 Rupees
32.	OTHER INCOME		
	Income from financial assets		
	Return on bank deposits Return on term deposit receipts Gain on disposal of Government Treasury Bills Interest on derivative financial instruments - net Net exchange gain Income from non-financial assets	2,663,676 11,611,827 - 89,292,247 597,631,632	2,330,126 36,308,642 19,548,000 - 369,911,856
	Gain on sale of operating fixed assets Insurance claim Sale of scrap Gain on termination of leases Credit balances written back Miscellaneous	17,445,208 - 197,341,366 538,277 19,545,699 11,937,271 948,007,203	59,275,638 4,986,000 242,393,735 918,309 - 27,583,889 763,256,195

		2023 Rupees	2022 Rupees
33.	FINANCE COST		
	Mark-up on :		
	 long term loans long term musharaka short term running finances export finances - Preshipment / SBP refinances short term finances Interest on derivative financial instruments - net Adjustment due to impact of IFRS 9 on GIDC (Note 8.1) Interest expense on lease liabilities (Note 7.1) Interest on workers' profit participation fund (Note 9.3) Bank charges and commission 	1,638,809,365 76,850,648 1,537,319,109 397,729,206 1,693,362,253 - 267,980 13,591,883 1,408,698 136,731,030 5,496,070,172	614,453,241 91,659,632 1,304,092,241 239,287,410 651,527,419 3,491,809 12,513,129 11,558,235 20,851,237 149,379,629 3,098,813,982
34.	TAXATION		
	Current	912,050,964	881,527,308

34.1 Deferred income tax asset

Previously, the Holding Company fell under the ambit of presumptive tax regime under section 169 of the Income Tax Ordinance, 2001 and provision for income tax was made accordingly. Now, the Holding Company falls under normal tax regime to the extent of its local sales and provision for income tax has been made accordingly. Deferred income tax asset as at 30 June 2023 has been presented in these consolidated financial statements in view of the aforesaid explanation. The asset for deferred income tax originated due to timing differences relating to:

	2023 Rupees
Taxable temporary differences	
Accelerated tax depreciation Right-of-use assets	988,350,265 44,137,429
	1,032,487,694
Deductible temporary differences	
Available tax losses	(528,598,162)
Lease liabilities	(51,766,421)
Provision for slow moving, damaged and obsolete store items	(1,074,676)
Provision for doubtful advances to suppliers	(1,189,967)
Allowance for expected credit losses	(10,285,138)
Unrealized loss on re-measurement of investment at fair value through profit or loss	-
Minimum tax carry forward	(488,557,826)
	(1,081,472,190)
Deferred income tax asset	(48,984,496)
Deferred income tax asset not recognized in these financial statements	48,984,496
Deferred income tax asset recognized in these financial statements	-

34.1.1 Deferred income tax asset of Rupees 48.984 million has not been recognized in these consolidated financial statements as the Holding Company's management believes that sufficient taxable profits will not be probably available in foreseeable future, hence, the temporary differences may not reverse. Impact of deferred income tax asset on unrealized loss on re-measurement of investment at fair value through profit or loss is ignored because there is no possibility of adjustment in foreseeable future.

Tax losses related to un-absorbed tax depreciation	Accounting year to which the tax loss relates		ount of d tax loss		ccounting year in h tax loss will expire
		R	upees		
	2023	48	3,856,574		Unlimited
	2020	31	1,584,958		Unlimited
	2019	13	3,222,280		Unlimited
	2018	1	6,074,382		Unlimited
	2017	59	7,663,697		Unlimited
	2016	28	0,350,392		Unlimited
		1,82	2,752,283		
Minimum tax	Accounting year to which minimum tax relates		ount of mum tax		unting year in which mum tax will expire
	0000		upees		0000
	2023		3,804,846		2026
2020 251,194 2019 <u>3,555</u>					2025
					2024
			8,557,826		
			2023		2022
(LOSS) / EARNINGS PER S					
(Loss) / profit after taxation of the Holding Company (Ri	(871,909,	855)	8,626,151,313		
Weighted average number of during the year (Number)	240,119	,029	240,119,029		
Basic (loss) / earnings per s	10	3.63)	35.92		

35.1 There is no dilutive effect on basic (loss) / earnings per share for the year ended 30 June 2023 and 30 June 2022 as the Holding Company has no potential ordinary shares as on 30 June 2023 and 30 June 2022.

35.

		2023 Rupees	2022 Rupees
36.	CASH (USED IN) / GENERATED FROM OPERATIONS		
	Profit before taxation	159,422,743	10,732,879,645
	Adjustments for non-cash charges and other items:		
	Depreciation on operating fixed assets Depreciation on right-of-use assets Amortization on intangible asset Gain on sale of property, plant and equipment Operating fixed assets written off Finance cost Intangible asset written off Return on bank deposits Return on term deposit receipts Gain on disposal of Government Treasury Bills Provision for doubtful advances to suppliers Provision for slow moving, damaged and obsolete store items Adjustment to GIDC Exchange gain - net Allowance for expected credit losses Credit balances written back Export rebate receivable written off Loss on disposal of Pakistan Investment Bonds and Government Ijara Sukuks Unrealized loss on re-measurement of investment at fair value through profit or loss Gain on termination of leases Working capital changes (Note 36.1)	1,682,212,304 50,523,804 478,970 (17,445,208) 29,928,191 5,496,070,172 44,550 (2,663,676) (11,611,827) - 10,897,130 9,841,358 (19,952,391) (597,631,632) 9,363,464 (19,545,699) - 41,446,427 8,624,690 (538,277) (13,257,744,024) (6,428,278,931)	2,144,432,051 48,939,254 837,626 (59,275,638) 15,254,855 3,098,813,982 - (2,330,126) (36,308,642) (19,548,000) - - - (369,911,856) 78,048,259 - 7,444,410 19,300,000 9,925,543 (918,309) 2,959,140,276 18,626,723,330
36.1	Working capital changes		
	(Increase) / decrease in current assets:		
	Stores, spare parts and loose tools Stock-in-trade Trade debts Loans and advances Short term deposits and prepayments Other receivables Increase / (decrease) in trade and other payables	(865,132,440) (2,094,739,217) (6,088,109,748) (2,861,972,507) (5,951,693) (1,309,930,404) (13,225,836,009) (31,908,015) (13,257,744,024)	(90,862,857) (3,985,940,295) 5,864,110,059 1,068,135,160 17,643,476 108,129,760 2,981,215,303 (22,075,027) 2,959,140,276



Reconciliation of movement of liabilities to cash flows arising from financing activities: 36.2

alance as at 01 July 2022	ess: Derecognition of liabilities relating to Nishat Chunian Power Limited - former subsidiary company and now associated company inancing / borrowings obtained	ase liabilities recognized during the year spayment of financing / borrowings	spayment of lease liabilities nort term borrowings - net	vidend declared vidend paid	Other changes - non-cash movement Balance as at 30 June 2023	
Balance as at 01 July 2022	Less: Derecognition of liabilities relating to Nishat Chunian Power Limited - former subsidiary company and now associated compa Financing / borrowings obtained	Lease liabilities recognized during the year Repayment of financing / borrowings	Repayment of lease liabilities Short term borrowings - net	Dividend declared Dividend paid	Other changes - non-cash movement Balance as at 30. linne 2023	

Balance as at 01 July 2021 Financing / borrowings obtained Lease liabilities recognized during the year	Repayment of lease liabilities Short term borrowings - net	Dividend declared Dividend paid	Other changes - non-cash movement Balance as at 30 June 2022
---	---	------------------------------------	---

activities
financing
Non-cash

Lease liabilities recognised during the year

Other changes - non-cash movement

Unclaimed		397 80,295,091	43) (16,563,000)				- 390	- 960,476,116	- (955,067,148)	1	344 69,141,059		Sé	Unclaimed
Short term borrowings	ees	23,795,735,897	(4,741,751,443)				8,827,733,390				27,881,717,844	2022	ancing activitie	Short term
Lease liabilities	Rupees	90,649,683	1	98,087,096		(49,992,943)				(6,009,422)	132,734,414	20	Liabilities from financing activities	Lease
Long term financing		15,164,449,790	(8,514,310) 375 543 750	-	(1,632,167,201)		•			125,906,496	14,025,218,534			Long term

Liabilities from financing activities

2023

		4	
	Liabilities from financing activities	ancing activities	
Long term	Lease	Short term	Unclaimed
financing	liabilities	borrowings	dividend
	Rupees	ees	
8,760,380,819	120,881,507	29,084,279,595	68,194,087
9,798,969,235	I	I	I
	25,199,677		
(2,644,543,271)	I	I	I
	(45,505,776)		
I		(5,288,543,698)	
I			1,920,952,232
I			(1,908,851,228)
(750,356,993)	(9,925,725)		
15,164,449,790	90,649,683	23,795,735,897	80,295,091

25,199,677	(760,282,718)
98,087,096	119,897,074

2022 Rupees

2023 Rupees

36.3

37. DERECOGNITION OF NISHAT CHUNIAN POWER LIMITED - former subsidiary company and now associated company

37.1 The Board of Directors of the Holding Company in its meeting held on 21 February 2022 approved a Scheme of Compromises, Arrangement and Reconstruction ('the Scheme') [Under Sections 279 to 283 and 285 of the Companies Act, 2017] amongst the Holding Company and its members and Nishat Chunian Properties (Private) Limited - subsidiary company and its members. On 11 April 2022, the aforesaid Scheme was unanimously approved by shareholders of the Company and Nishat Chunian Properties (Private) Limited - subsidiary company. On 29 June 2022, the Honourable Lahore High Court, Lahore approved the aforesaid Scheme. One of the principal objects of the Scheme was to make the Holding Company and Nishat Chunian Power Limited - former subsidiary company and now associated company (NCPL) totally independent of each other by the transfer amongst the members of the Holding Company of 187,585,820 ordinary shares having face value of Rupees 10 each of NCPL.

The Effective Date of the Scheme for the purpose of transfer amongst the members of the Holding Company of 187,585,820 ordinary shares of NCPL owned by the Holding Company was the commencement date of book closure (10 August 2022) announced by the Holding Company in accordance with Pakistan Stock Exchange Limited Regulations. On 18 August 2022, the members of the Holding Company have received 187,585,820 ordinary shares of NCPL. Hence, the members of the Holding Company have also become shareholders of NCPL with effect from 18 August 2022. The Holding Company transferred to its members 187,585,820 ordinary shares having face value of Rupees 10 each of NCPL owned by it in the ratio of 0.78 share of NCPL for one fully paid-up share of the Holding Company. Pursuant to this distribution amongst and transfer to the members of the Holding Company of 187,585,820 ordinary shares of NCPL the carrying amount of investment in 187,585,820 ordinary shares of NCPL as at 10 August 2022 as per books of account of the Holding Company i.e. Rupees 1,875,858,200 has been eliminated with a corresponding decrease in the revenue reserve of the Holding Company by the same amount in accordance with Article 9 of the approved Scheme. The Holding Company on the basis of common directorship with effect from 10 August 2022.

37.2 Detail of assets and liabilities de-recognised from these consolidated financial statements on transfer of investment in Nishat Chunian Power Limited - former subsidiary company and now associated company:

	Close of business on 09 August 2022 Rupees
Assets:	
Fixed assets - Operating fixed assets	9,401,611,429
Long term loans to employees	1,627,732
Long term security deposits	100,000
Stores, spare parts and loose tools	785,757,002
Stock-in-trade	1,946,571,436
Trade debts	16,732,921,479
Loans and advances	1,049,619,789
Short term deposits and prepayments	36,704,762
Other receivables	302,819,893
Short term investments	340,105,025
Cash and bank balances	46,896,996
Total asset	30,644,735,543
Liabilities:	
Long term financing	8,514,310
Deferred income - Government grant	99,833
Short term borrowings	4,741,751,443
Trade and other payables	1,283,331,937
Unclaimed dividend	16,563,000
Accrued mark-up / profit	75,368,843
Total liabilities	6,125,629,366
Net assets	24,519,106,177



38. REMUNERATION OF CHIEF EXECUTIVE, DIRECTORS AND EXECUTIVES

Aggregate amount charged in these consolidated financial statements for the year for remuneration including certain benefits to the chief executive, directors and executives of the Holding Company is as follows:

	Chief E	Executive	Dire	ectors	Exec	utives
	2023	2022	2023	2022	2023	2022
			Ru	pees ·····		
Managerial remuneration Contribution to provident fund House rent Utilities	29,184,616 - 11,673,846 2,918,462	28,219,536 - 11,287,812 2,821,944	2,817,022 209,039 1,126,809 281,702	5,994,200 499,317 2,397,680 599,420	160,639,200 13,381,245 64,255,680 16,063,920	119,695,799 9,970,660 47,878,319 11,969,580
Others	- 43,776,924	- 42,329,292	<u>115,339</u> 4,549,911	4,340,437 13,831,054	6,798,820 261,138,865	19,189,916 208,704,274
Number of persons	1	1	2	2	76	57

- **38.1** The Holding Company provides to chief executive, directors and certain executives with free use of Holding Company maintained cars.
- **38.2** Aggregate amount charged in these consolidated financial statements for meeting fee to seven (2022: seven) directors was Rupees 400,000 (2022: Rupees 580,000).
- **38.3** No remuneration was paid to non-executive directors of the Holding Company.

39. TRANSACTIONS WITH RELATED PARTIES

Related parties comprise associated undertakings, other related companies, key management personnel and post employment benefit plan. The Group in the normal course of business carried out transactions with various related parties. Details of transactions with related parties, other than those which have been specifically disclosed elsewhere in these consolidated financial statements are as follows:

	2023 Rupees	2022 Rupees
Nishat Chunian Power Limited - former subsidiary company and now associated company Common facilities cost charged Income sharing	17,671,000 497,397	-
Saleem Memorial Trust Hospital - associated company Donation given by the Group	72,500,000	527,500,000
Saleem Memorial Foundation (formerly Mian Muhammad Yahya Trust) - related party Donation given	9,662,783	5,796,955
Directors of the Holding Company Dividend paid Adjustment of long term loan to executive to ex - director Interest income on long term loan Consultancy charges	250,417,492 4,312,684 64,991 4,492,609	495,024,460 223,310 90,571 49,961,319
Key management personnel of Nishat Chunian Power Limited - former subsidiary company and now associated company Repayment of long term loan Mark-up on long term loan Sale of vehicle and laptop	- - -	692,820 91,203 1,412,000
Employees' Provident Fund Trusts - related party Group's contribution to employees' provident fund trusts	130,637,249	117,606,100

- **39.1** Detail of compensation to key management personnel comprising of chief executive officer, directors and executives is disclosed in (Note 38).
- **39.2** Following are the related parties with whom the Group had entered into transactions or have arrangements / agreements in place:

Name of the related party	Basis of relationship	Transactio or agreen / or arrang place durir	nents and jements in	Percentage of shareholding
		2023	2022	
Saleem Memorial Trust Hospital	Common directorship	Yes	Yes	None
Nishat Chunian Power Limited - former				
subsidiary company and now				
associated company	Common directorship	Yes	Yes	None
Pakgen Power Limited	Common directorship	No	No	None
Saleem Memorial Foundation (formerly	Directors of the holding company			
Mian Muhammad Yahya Trust)	are members	Yes	Yes	None
Pakistan Textile Council	Common directorship	No	No	None
Quaid-e-Azam Thermal Power				
(Private) Limited	Common directorship	No	No	None
Nishat (Chunian) Limited - Employees				
Provident Fund	Post-employment benefit plan	Yes	Yes	None
Mr. Shahzad Saleem	Chief executive	Yes	Yes	None
Mr. Zain Shahzad	Director	Yes	Yes	None
Mr. Farrukh Ifzal	Director	Yes	Yes	None
Ms. Ayesha Shahzad	Director	Yes	Yes	None
Mr. Muhammad Azam Siddique	Director	Yes	No	None
Ms. Mahnoor Adil	Director	No	No	None
Mr. Ahmad Hasnain	Director	No	No	None

40. PROVIDENT FUND

Nishat (Chunain) Limited - Holding Company

As at the reporting date, Nishat (Chunian) Limited - Employees Provident Fund is in the process of regularizing its investments in accordance with section 218 of the Companies Act, 2017 and the regulations formulated for this purpose by Securities and Exchange Commission of Pakistan. Head of Department, Adjudication Department - I, Adjudication Division, Securities and Exchange Commission of Pakistan vide his Order dated 04 July 2023 has advised the trustees of Nishat (Chunian) Limited - Employees Provident Fund to ensure compliance of the aforesaid requirements of law latest by 31 December 2023.

	2023	2022
41. NUMBER OF EMPLOYEES		
Number of employees as on 30 June	7,101	7,277
Average number of employees during the year	7,189	7,643

42. SEGMENT INFORMATION

			Spinning	ing				Weaving	ing		Processing and	ng and	Doutor Constraint	notion	Elimination of inter-segment	nter-segment	Totol - Crown	
	Zone - 1 (Unit No. 1 and 5)	No. 1 and 5)	Zone - 2 (Unit No. 4, 7 and 8)	o. 4, 7 and 8)	Zone - 3 (Unit No	No. 2, 3 and 6)	Unit - 1	1.	Unit - 2	-2	Home Textile	extile			transactions	tions	n - 10101	dim
	2023	2022	2023	2022	2023	2022	2023	2022	2023	2022	2023	2022	2023	2022	2023	2022	2023	2022
									Rupe	Rupees								
Sales External:																		
- Export	11,451,797,932	11,619,512,500	9,010,020,092	8,841,439,803	9,089,878,500	11,398,409,901	858,384,541	479,509,556	2,634,447,176	2,334,681,699	15,812,267,826	15,191,105,618		•		•	48,856,796,067	49,864,659,077
- Local	436,292,935	278,403,477	6,217,580,181	2,917,464,871	5,336,432,440	2,172,384,127	3,499,848,186	3,573,117,673	1,464,672,500	1,023,082,397	1,412,818,730	2,242,585,647	3,183,501,316	25,652,178,910	1		21,551,146,288	37,859,217,102
 Export rebate and duty drawback 									721,232	786,809	95,744,221	79,281,723			•		96,465,453	80,068,532
- Others	1		954,772				128,394,558	59,279,196	•		315,603,975	162,563,332			•		444,953,305	221,842,528
	11,888,090,867	11,897,915,977	15,228,555,045	11,758,904,674	14,426,310,940	13,570,794,028	4,486,627,285	4,111,906,425	4,099,840,908	3,358,550,905	17,636,434,752	17,675,536,320	3,183,501,316	25,652,178,910			70,949,361,113	88,025,787,239
Inter-segment	2,850,069,051	2,058,198,609	1,373,375,478	1,723,804,165	1,977,299,729	2,192,606,443	1,398,356,040	1,857,726,913	5,601,247,379	4,976,753,525	•	240,458,160	8,391,073,390	4,040,221,137 ((21,591,421,067)	(17,089,768,952)	•	
	14,738,159,918	13,956,114,586	16,601,930,523	13,482,708,839	16,403,610,669	15,763,400,471	5,884,983,325	5,969,633,338	9,701,088,287	8,335,304,430	17,636,434,752	17,915,994,480	11,574,574,706	29,692,400,047	(21,591,421,067)	(17,089,768,952)	70,949,361,113	88,025,787,239
Cost of sales	(14,466,663,660)	(10,600,210,362)		(10,682,795,540) ((15,539,094,503) ((11,539,432,285)	(5,320,297,078) ((5,067,008,848)	(9,347,660,464)	(7,859,051,607)	(13,687,652,135)	(16,356,968,966)	(11,180,055,282)	(26,237,194,493)	21,591,421,067	17,089,768,952	(63,814,404,149) (7	(71,252,893,149)
Gross profit	271,496,258	3,355,904,224	737,528,429	2,799,913,299	864,516,166	4,223,968,186	564,686,247	902,624,490	353,427,823	476,252,823	3,948,782,617	1,559,025,514	394,519,424	3,455,205,554		•	7,134,956,964	16,772,894,090
Distribution cost	(238,717,616)	(332,841,719)	(117,181,746)	(74,419,211)	(165,393,234)	(160,014,215)	(110,482,876)	(82,351,578)	(69,149,413)	(43,451,260)	(1,010,607,271)	(1,206,212,892)	•	•	•	•	(1,711,532,156)	(1,899,290,875)
Ad ministrative expenses	(63,769,298)	(88,681,906)	(65,861,807)	(75,910,931)	(76,942,168)	(99,035,001)	(45,519,692)	(58,925,943)	(28,490,025)	(31,091,165)	(200,762,778)	(162,021,075)	(41,284,311)	(192,076,184)	•		(522,630,079)	(707,742,205)
	(302,486,914)	(421,523,625)	(183,043,553)	(150,330,142)	(242,335,402)	(259,049,216)	(156,002,568)	(141,277,521)	(97,639,438)	(74,542,425)	(1,211,370,049)	(1,368,233,967)	(41,284,311)	(1 92,076,184)			(2,234,162,235)	(2,607,033,080)
 (Loss) / prom before taxation and unallocated income and expenses 	(30,990,656)	2,934,380,599	554,484,876	2,649,583,157	622,180,764	3,964,918,970	408,683,679	761,346,969	255,788,385	401,710,398	2,737,412,568	190,791,547	353,235,113	3,263,129,370		•	4,900,794,729	14,165,861,010
unathocated income and expenses Other expenses Other income Finance cost Taration (Loss) / portil atter taration																	(193,309,017) 948,007,203 (5,496,070,172) (912,050,964) (752,628,221)	(1,097,423,578) 763,256,195 (3,096,813,982) (881,527,308) 9,851,352,337

42.1 Reconciliation of reportable segment assets and liabilities

			Spinning	ing				We	Weaving		Process	Processing and	Power	Power Generation	Total - Groun	Brown
2	Zone - 1 (Unit No. 1 and 5)	lo. 1 and 5)	Zone - 2 (Unit	Zone - 2 (Unit No. 4, 7 and 8)	Zone - 3 (Unit	Zone - 3 (Unit No. 2, 3 and 6)	Unit	Unit - 1	Uni	Unit - 2	Home	Home Textile				dhour
	2023	2022	2023	2022	2023	2022	2023	2022	2023	2022	2023	2022	2023	2022	2023	2022
10.251	10.251.734.362 7	7,149.327.201	12.529.897.554	8.738.066.579	15.187.754.611	10.591,595,853	2.674.907.016		pees	3.915.200.797	13.351.204.440 12.983.877.753	12.983.877.753	6.351.922.991	31.512.420.429	64.008.699.952	77.750.909.286
			ii -	11											3,616,758,129	2,609,647,618
															80,364,318 283,583,348	8,668,130,472 248,790,227
															1,754,343,139	4,461,004,069
															69,743,748,886	93,738,481,672
376	376,440,347	410,510,123	460,093,757	501,734,595	558,154,455	608,163,145	141,076,503	140,272,079	193,098,464	191,997,409	740,376,864	789,021,146	673,448,970	1,574,405,487	3,142,689,360	4,216,103,984
Long term frammes. Long term framoing &corred mark-up Short term borrowings froet liabilities as per consolida ted statement froet liabilities as per consolida ted statement of financial position		•													14,025,218,534 1,397,309,345 27,881,717,844 2,724,465,096 49,171,400,179	15,164,449,790 715,241,848 23,795,735,897 3,049,567,693 46,941,099,212

42.2 Geographical information

The Group's revenue from external customers by geographical location is detailed below:

Europe United Statas of America, Canada and South America Amica and Australia Export rebate Pakistan

10,244,333,109 8,597,161,311 4,127,357,753 5,408,975,514 13,588,783,271 1,5,56,150,548 96,465,453 00,068,532 42,891,421,587 59,433,431,334 70,943,361,113 86,025,787,239

2022 Rupees

2023 Rupees

42.3 Almost all non-current assets of the Group as at reporting dates are located and operating in Pakistan.

42.4 Revenue from major customers

Nishat Chunian Power Limited - former subsidiary company and now associated company sold electricity only to CPPA-G. The Holding Company earns revenue from a large mk of customers.



		2023	2022
43.	PLANT CAPACITY AND ACTUAL PRODUCTION		
	Spinning Number of spindles installed Number of spindles worked Number of rooters installed Number of rooters worked Capacity after conversion into 20/1 count (Kgs.) Actual production of yarn after conversion into 20/1 count (Kgs.)	223,428 200,850 2,880 2,566 81,049,638 79,851,861	219,528 206,221 - 80,008,821 78,893,713
	Under utilization of available capacity was due to normal maintenal counts to finer counts and vice versa.	nce and time lost	in shifting of coarser
	 Weaving Number of looms installed Number of looms worked Capacity after conversion into 50 picks - square yards Actual production after conversion into 50 picks - square yards Under utilization of available capacity was due to the following reasons: change of articles required higher count and cover factor due to normal maintenance 	379 365 345,597,351 216,850,138	379 379 345,597,351 256,118,920
	Power plant Number of engines installed Number of engines worked Generation capacity (KWh) Actual generation (KWh) Under utilization of available capacity was due to normal maintenance and demand.	19 19 334,953,000 95,832,050	19 19 334,953,000 81,686,559
	Process steam and coal fired power generation plant (46 MW) Installed Worked Number of shifts per day Generation capacity (KWh) Actual generation (KWh)	1 1 3 404,064,000 70,772,000	1 1 3 404,064,000 191,204,000
	Solar power plant Installed Worked	1	-

Worked Generation capacity (KWh) Actual generation (KWh)	1 976,333 918,173	-
Dyeing Number of thermosol dyeing machines Number of stenters machines Capacity in meters Actual processing of fabrics - meters Under utilization of available capacity was due to normal maintenance and demand.	1 5 43,200,000 26,205,932	1 5 54,600,000 48,532,979
Printing Number of printing machines Capacity in meters Actual processing of fabrics - meters Under utilization of available capacity was due to normal maintenance and demand.	1 10,800,000 6,249,256	1 10,800,000 7,991,733
Digital printing		

Number of printing machines	5	5
Capacity in meters	9,125,000	9,125,000
Actual processing of fabrics - meters	2,239,073	2,454,445

Stitching The plant capacity of this division is indeterminable due to multi product plant involving varying run length of order lots.



44. INTERESTS IN OTHER ENTITIES

44.1 Non-controlling interests (NCI)

Set out below is summarised financial information for Nishat Chunian Power Limited - former subsidiary company and now associated company that had non-controlling interests that was material to the Group. The amounts disclosed for former subsidiary company and now associated company are before inter-company eliminations.

	2023 Rupees	2022 Rupees
Summarised balance sheet		
Current assets	-	26,620,503,000
Current liabilities	-	12,103,625,000
Current net assets	-	14,516,878,000
Non-current assets	-	9,462,085,000
Non-current liabilities	-	
Non-current net assets	-	9,462,085,000
Net assets	-	23,978,963,000
Accumulated non-controlling interest	-	11,738,807,602
	-	11,738,807,602
Summarised statement of comprehensive income		
Revenue	-	25,415,977,000
Profit for the year	-	2,503,733,000
Other comprehensive income	-	
Total comprehensive income	-	2,503,733,000
Profit allocated to non-controlling interest	-	1,225,201,024
Summarised cash flows		
Cash flows from operating activities	_	7,768,612,000
Cash flows used in investing activities	-	(8,838,062,000)
Cash flows used in financing activities	-	(36,328,000)
Net increase / (decrease) in cash and cash equivalents	-	(1,105,778,000)

45. FINANCIAL RISK MANAGEMENT

45.1 Financial risk factors

The Group's activities expose it to a variety of financial risks: market risk (including currency risk, other price risk and interest rate risk), credit risk and liquidity risk. The Group's overall risk management programme focuses on the unpredictability of financial markets and seeks to minimize potential adverse effects on the Group's financial performance. The Group uses derivative financial instruments to hedge certain risk exposures.

Risk management is carried out by the finance departments of the Group Companies under policies approved by the respective Board of Directors. The finance departments evaluate and hedges financial risks. The Board of each Group Company provides principles for overall risk management, as well as policies covering specific areas such as currency risk, other price risk, interest rate risk, credit risk, liquidity risk, use of derivative financial instruments and non derivative financial instruments and investment of excess liquidity.

(a) Market risk

(i) Currency risk

Currency risk is the risk that the fair value or future cash flows of a financial instrument will fluctuate because of changes in foreign exchange rates. Currency risk arises mainly from future commercial transactions or receivables and payables that exist due to transactions in foreign currencies.

The Group is exposed to currency risk arising from various currency exposures, primarily with respect to the United States Dollar (USD), Euro, British Pound Sterling (GBP) and United Arab Emirates Dirham (AED). Currently, the Group's foreign exchange risk exposure is restricted to bank balances, short term borrowings, lease liabilities and the amounts receivable / payable from / to the foreign entities. The Group uses forward exchange contracts to hedge its foreign currency risk, when considered appropriate. The Group's exposure to currency risk was as follows:

	2023	2022
Cash at banks - USD	114,609	236,920
Cash at banks - AED	14,068	-
Trade debts - USD	25,194,754	23,197,639
Trade debts - EURO	1,615,755	1,242,206
Trade debts - GBP	-	92,136
Trade and other payables - USD	(359,438)	(655,813)
Trade and other payables - EURO	(110,545)	(22,835)
Short term borrowings - USD	(1,382,154)	-
Lease liability - USD	(141,728)	-
Accrued mark-up - USD	(64,566)	-
Net exposure - USD	23,361,477	22,778,746
Net exposure - EURO	1,505,210	103,273,425
Net exposure - GBP	-	(655,813)
Net exposure - AED	14,068	
The following significant exchange rates were applied during the year:		
Rupees per US Dollar		
Average rate	251.98	179.29
Reporting date rate	286.18	202.50
Rupees per EURO		
Average rate	265.46	199.13
Reporting date rate	312.85	212.00
Rupees per AED		
Average rate	68.65	190.59
Reporting date rate	77.92	-
Rupees per GBP		
Average rate	305.43	235.07
Reporting date rate	364.74	246.00

Sensitivity analysis

If the functional currency, at reporting date, had weakened / strengthened by 5% against the USD, Euro, GBP and AED with all other variables held constant, the impact on loss after taxation for the year would have been Rupees 354.023 million lower / higher (2022: profit after taxation for the year would have been Rupees 230.331 million higher / lower), mainly as a result of exchange gains / losses on translation of foreign exchange denominated financial instruments. Currency risk sensitivity to foreign exchange movements has been calculated on a symmetric basis. In management's opinion, the sensitivity analysis is unrepresentative of inherent currency risk as the year end exposure does not reflect the exposure during the year.

(ii) Other price risk

Other price risk represents the risk that the fair value or future cash flows of a financial instrument will fluctuate because of changes in market prices (other than those arising from interest rate risk or currency risk), whether those changes are caused by factors specific to the individual financial instrument or its issuer, or factors affecting all similar financial instrument traded in the market. The Group is not exposed to commodity price risks.

Sensitivity analysis

The table below summarizes the impact of increase / decrease in the Pakistan Stock Exchange (PSX) Index on the Group's (loss) / profit for the year. The analysis is based on the assumption that the equity index had increased / decreased by 5% with all other variables held constant and all the Group's equity instruments moved according to the historical correlation with the index:

Index	Impact on loss	Impact on profit
	2023	2022
	Rupees	Rupees
PSX Index (5% increase) PSX Index (5% decrease)	(659,282) 659,282	2,181,016 (2,181,016)

(iii) Interest rate risk

This represents the risk that the fair value or future cash flows of a financial instrument will fluctuate because of changes in market interest rates.

The Group has no significant interest-bearing assets. The Group's interest rate risk mainly arises from long term financing and short term borrowings. Borrowings obtained at variable rates expose the Group to cash flow interest rate risk. Borrowings obtained at fixed rate expose the Group to fair value interest rate risk.

At the reporting date the interest rate profile of the Group's interest bearing financial instruments was:

	2023 Rupees	2022 Rupees
Fixed rate instruments		
Financial liabilities		
Long term financing	5,829,959,331	6,591,645,578
Short term borrowings	7,027,349,773	9,211,091,253
	12,857,309,104	15,802,736,831
Financial assets		
Long term loans to employees	14,218,909	28,520,724
Trade debts - past due	-	4,751,628,000
Short term investments	66,160,226	8,614,835,226
	80,379,135	13,394,983,950
Net exposure	(12,776,929,969)	(2,407,752,881)
Floating rate instruments		
Financial assets		
Long term loans to employees	3,343,902	6,024,946
Bank balances - saving accounts	3,525,662	3,411,719
	6,869,564	9,436,665
Financial liabilities		
Long term financing	8,195,259,203	8,572,804,212
Short term borrowings	20,854,368,071	14,584,644,644
	29,049,627,274	23,157,448,856
Net exposure	(29,042,757,710)	(23,148,012,191)

Fair value sensitivity analysis for fixed rate instruments

The Group does not account for any fixed rate financial assets and liabilities at fair value through profit or loss. Therefore, a change in interest rate at the reporting date would not affect profit or loss of the Group.

Cash flow sensitivity analysis for variable rate instruments

If interest rates at the year end date, fluctuates by 1% higher / lower with all other variables held constant, loss after taxation for the year would have been Rupees 290.428 million higher / lower (2022: profit after taxation for the year would have been Rupees 219.906 million lower / higher), mainly as a result of higher / lower interest expense on floating rate borrowings. This analysis is prepared assuming the amounts of liabilities outstanding at reporting dates were outstanding for the whole year.

(b) Credit risk

Credit risk represents the risk that one party to a financial instrument will cause a financial loss for the other party by failing to discharge an obligation. The carrying amount of financial assets represents the maximum credit exposure. The maximum exposure to credit risk at the reporting date was as follows:

	2023 Rupees	2022 Rupees
Long term security deposits	33,959,024	30,834,231
Trade debts	11,362,604,208	21,415,577,350
Loans and advances (including long term loans to employees)	76,976,339	53,648,365
Short term deposits	-	26,356,000
Other receivables	106,867,752	929,384,127
Short term investments	80,364,318	8,668,130,472
Bank balances	273,531,848	243,048,077
	11,934,303,489	31,366,978,622

The credit quality of financial assets that are neither past due nor impaired can be assessed by reference to external credit ratings (If available) or to historical information about counterparty default rate:

	Rating		2023	2022	
	Short Term	Long term	Agency	Rupees	Rupees
Banks					
Al Baraka Bank (Pakistan) Limited	A-1	A+	VIS	1,659,070	1,661,254
Askari Bank Limited	A1+	AA+	PACRA	-	1,208,000
Allied Bank Limited	A1+	AAA	PACRA	-	38,882
Bank Alfalah Limited	A1+	AA+	PACRA	6,895,999	5,176,451
Bank AL Habib Limited	A1+	AAA	PACRA	21,898	66,283
Bank Islami Pakistan Limited	A1	AA-	PACRA	799,757	758,760
Dubai Islamic Bank (Pakistan) Limited	A-1+	AA	VIS	805,476	1,099,378
Faysal Bank Limited	A1+	AA	PACRA	2,710	104,292
Habib Bank Limited	A-1+	AAA	VIS	20,253,671	38,253,268
Industrial and Commercial Bank of China Limited	P-1	A1	Moody's	351,374	99,278
JS Bank Limited	A1+	AA-	PACRA	25,320	625,320
MCB Bank Limited	A1+	AAA	PACRA	218,858,652	155,804,572
Meezan Bank Limited	A-1+	AAA	VIS	5,462,274	12,113,467
National Bank of Pakistan	A+	AAA	PACRA	407,010	2,612,126
Standard Chartered Bank (Pakistan) Limited	A1+	AAA	PACRA	-	297,930
The Bank of Punjab	A1+	AA+	PACRA	338,558	816,222
United Bank Limited	A-1+	AAA	VIS	4,954,094	3,661,759
Habib Metropolitan Bank Limited	A1+	AA+	PARCA	8,250,282	-
Standard Chartered Bank Limited		Not available		1,382,340	-
Wells Fargo Bank		Not available		2,001,847	8,139,654
Habib American Bank		Not available		1,010,797	10,475,290
JP Morgan Chase Bank		Not available		50,719	35,891
Ŭ				273,531,848	243,048,077
Short term investments					
Bank Islami Pakistan Limited	A1	A+	PACRA	20,711,898	21,046,544
Dubai Islamic Bank (Pakistan) Limited	A-1+	AA	VIS	16,105,137	15,725,599
Habib Bank Limited	A-1+	AAA	VIS	-	315,294,000
The Bank of Punjab	A1+	AA+	PACRA	30,361,644	-
State Bank of Pakistan		Not available		-	5.847.671.000
Allied Bank Limited	A1+	AAA	PACRA	-	2,424,773,000
Adamjee Life Assurance Company Limited	A++	A++	PACRA	13,185,639	43,620,329
			1710101	80,364,318	8,668,130,472
Trade debts - CPPA-G		Not available			8,705,605,000
				353,896,166	17,616,783,549

Due to the Group's long standing business relationships with these counterparties and after giving due consideration to their strong financial standing, management does not expect non-performance by these counter parties on their obligations to the Group. Accordingly the credit risk is minimal.

Trade debts

The Group applies the IFRS 9 simplified approach to measure expected credit losses which uses a lifetime expected loss allowance for all trade debts other than those due from Government of Pakistan.

(c) Liquidity risk

Liquidity risk is the risk that an entity will encounter difficulty in meeting obligations associated with financial liabilities.

The Group manages liquidity risk by maintaining sufficient cash and the availability of funding through an adequate amount of committed credit facilities. At 30 June 2023, the Group had Rupees 19,818.773 million (2022: Rupees 30,276.143 million) available borrowing limits from financial institutions and Rupees 283.583 million (2022: Rupees 248.790 million) cash and bank balances. The management believes the liquidity risk to be low. Following are the contractual maturities of financial liabilities, including interest payments. The amount disclosed in the table are undiscounted cash flows:

Contractual maturities of financial liabilities as at 30 June 2023:

	Carrying Amount	Contractual cash flows	6 months or less	6-12 months	1-2 Years	More than 2 Years
			Rup	ees		
Non-derivative financial liabilit	ties:					
Long term financing	14,025,218,534	21,879,557,508	1,195,112,708	1,450,664,894	3,157,702,763	16,076,077,143
Lease liabilities	132,734,414	160,346,991	39,346,353	40,286,404	43,484,847	37,229,387
Trade and other payables	2,518,435,119	2,518,435,119	2,518,435,119	-	-	-
Short term borrowings	27,881,717,844	28,919,544,150	28,919,544,150	-	-	-
Accrued mark-up / profit	1,397,309,345	1,397,309,345	1,397,309,345	-	-	-
Unclaimed dividend	69,141,059	69,141,059	69,141,059	-	-	-
	46,024,556,315	54,944,334,172	34,138,888,734	1,490,951,298	3,201,187,610	16,113,306,530

Contractual maturities of financial liabilities as at 30 June 2022:

	Carrying Amount	Contractual cash flows	6 months or less	6-12 months	1-2 Years	More than 2 Years
Non-derivative financial liabilities:			Rup	ees ·····		
	1					
Long term financing	15,164,449,790	22,125,213,668	1,443,979,416	1,102,355,979	2,978,470,189	16,600,408,084
Lease liabilities	90,649,683	110,115,330	25,456,747	18,022,544	35,564,384	31,071,655
Trade and other payables	3,172,744,689	3,172,744,689	3,172,744,689	-	-	-
Short term borrowings	23,795,735,897	24,696,119,492	17,757,392,492	6,938,727,000	-	-
Accrued mark-up / profit	715,241,848	715,241,848	715,241,848	-	-	-
Unclaimed dividend	80,295,091	80,295,091	80,295,091	-	-	-
Derivative financial liabilities	154,046,505	154,046,505	154,046,505			
	43,173,163,503	51,053,776,623	23,349,156,788	8,059,105,523	3,014,034,573	16,631,479,739

The contractual cash flows relating to the above financial liabilities have been determined on the basis of interest rates / mark up rates effective as at reporting date. The rates of interest / mark up have been disclosed in note 6, note 7 and note 11 to these consolidated financial statements.

45.2 Financial instruments by categories

Assets as per consolidated statement of financial position

	20	2023		2023 2022		22
	At amortized cost	FVTPL	At amortized cost	FVTPL		
	Rupees	Rupees	Rupees	Rupees		
Long term security deposits	33,959,024	-	30,834,231	-		
Trade debts	11,362,604,208	-	21,415,577,350	-		
Loans and advances (including long term loans to employees)	76,976,339	-	53,648,365	-		
Short term deposits	-	-	26,356,000	-		
Other receivables	87,540,903	19,326,849	921,607,798	7,776,329		
Short term investments	67,178,679	13,185,639	2,776,839,143	5,891,291,329		
Cash and bank balances	283,583,348	-	248,790,227	-		
	11,911,842,501	32,512,488	25,473,653,114	5,899,067,658		

Liabilities as per consolidated statement of financial position

	2023	2022	
	At amortized cost	At amortized cost	FVTPL
	Rupees	Rupees	Rupees
Long term financing Lease liabilities Trade and other payables Accrued mark-up / profit Short term borrowings Unclaimed dividend	14,025,218,534 132,734,414 2,518,435,119 1,397,309,345 27,881,717,844 69,141,059	15,164,449,790 90,649,683 3,172,744,689 715,241,848 23,795,735,897 80,295,091	- 154,046,505 - - -
	46,024,556,315	43,019,116,998	154,046,505

45.3 Reconciliation to the line items presented in consolidated statement of financial position is as follows:

	2023				
	Financial assets				
	Rupees	Rupees	Rupees		
Assets					
Long term security deposits	33,959,024	-	33,959,024		
Trade debts	11,362,604,208	-	11,362,604,208		
Loans and advances (including long					
term loans to employees)	76,976,339	4,004,616,566	4,081,592,905		
Short term deposits and prepayments	-	9,255,894	9,255,894		
Other receivables	106,867,752	3,509,890,377	3,616,758,129		
Short term investments	80,364,318	-	80,364,318		
Cash and bank balances	283,583,348	-	283,583,348		
	11,944,354,989	7,523,762,837	19,468,117,826		
			_		

		2023			
	Financial liabilities				
	Rupees	Rupees	Rupees		
Liabilities					
Long term financing	14,025,218,534	-	14,025,218,534		
Lease liabilities	132,734,414	-	132,734,414		
Trade and other payables	2,518,435,119	1,738,251,677	4,256,686,796		
Accrued mark-up / profit	1,397,309,345	-	1,397,309,345		
Short term borrowings	27,881,717,844	-	27,881,717,844		
Unclaimed dividend	69,141,059	-	69,141,059		
	46,024,556,315	1,738,251,677	47,762,807,992		

	2022				
	Financial assets				
	Rupees	Rupees	Rupees		
Assets	-	-	-		
Long term security deposits	30,834,231	-	30,834,231		
Trade debts	21,415,577,350	-	21,415,577,350		
Loans and advances (including long					
term loans to employees)	53,648,365	2,232,574,681	2,286,223,046		
Short term deposits and prepayments	26,356,000	13,652,963	40,008,963		
Other receivables	929,384,127	1,680,263,491	2,609,647,618		
Short term investments	8,668,130,472	-	8,668,130,472		
Cash and bank balances	248,790,227	-	248,790,227		
	31,372,720,772	3,926,491,135	35,299,211,907		

	2022			
	Financial liabilities	Liabilities as per consolidated statement of financial position		
	Rupees	Rupees	Rupees	
Liabilities				
Long term financing	15,164,449,790	-	15,164,449,790	
Lease liabilities	90,649,683	-	90,649,683	
Trade and other payables	3,326,791,194	2,252,375,425	5,579,166,619	
Accrued mark-up / profit	715,241,848	-	715,241,848	
Short term borrowings	23,795,735,897	-	23,795,735,897	
Unclaimed dividend	80,295,091	-	80,295,091	
	43,173,163,503	2,252,375,425	45,425,538,928	

45.4 Offsetting financial assets and financial liabilities

As on reporting date, recognized financial instruments are not subject to off setting as there are no enforceable master netting arrangements and similar agreements.

46. RECOGNIZED FAIR VALUE MEASUREMENTS - FINANCIAL INSTRUMENTS

(i) Fair value hierarchy

Judgements and estimates are made in determining the fair values of the financial instruments that are recognised and measured at fair value in these consolidated financial statements. To provide an indication about the reliability of the inputs used in determining fair value, the Group has classified its financial instruments into the following three levels. An explanation of each level follows underneath the table.

Recurring fair value measurements At 30 June 2023	Level 1	Level 2	Level 3	Total
		Rup	ees	
Financial assets				
Investment in quoted shares - FVTPL	13,185,639	-	-	13,185,639
Derivative financial assets	-	19,326,849	-	19,326,849
Total financial assets	13,185,639	19,326,849	-	32,512,488

Level 1	Level 2	Level 3	Total
	Rupe	es	
43,620,329	-	-	43,620,329
-	5,847,671,000	-	5,847,671,000
-	7,776,329	-	7,776,329
43,620,329	5,855,447,329	-	5,899,067,658
-	154,046,505	-	154,046,505
-	154,046,505	-	154,046,505
	43,620,329 - - 43,620,329 -	43,620,329 - - 5,847,671,000 - 7,776,329 43,620,329 5,855,447,329 - 154,046,505	Rupees 43,620,329 - - - 5,847,671,000 - - 7,776,329 - 43,620,329 5,855,447,329 - - 154,046,505 -

The above table does not include fair value information for financial assets and financial liabilities not measured at fair value if the carrying amounts are a reasonable approximation of fair value. Due to short term nature, carrying amounts of certain financial assets and financial liabilities are considered to be the same as their fair value. For the majority of the non-current receivables, the fair values are also not significantly different to their carrying amounts.

There were no transfers between levels 1 and 2 for recurring fair value measurements during the year. Further, there was no transfer in and out of level 3 measurements.

The Group's policy is to recognise transfers into and transfers out of fair value hierarchy levels as at the end of the reporting period.

Level 1: The fair value of financial instruments traded in active markets (such as publicly traded derivatives, and trading and equity securities) is based on quoted market prices at the end of the reporting period. The quoted market price used for financial assets held by the Group is the current bid price. These instruments are included in level 1.

Level 2: The fair value of financial instruments that are not traded in an active market (for example, over-the-counter derivatives) is determined using valuation techniques which maximise the use of observable market data and rely as little as possible on entity-specific estimates. If all significant inputs required to fair value an instrument are observable, the instrument is included in level 2.

Level 3: If one or more of the significant inputs is not based on observable market data, the instrument is included in level 3. This is the case for unlisted equity securities.

(ii) Valuation techniques used to determine fair values

Specific valuation techniques used to value financial instruments include the use of quoted market prices or dealer quotes for similar instruments.

47. CAPITAL RISK MANAGEMENT

The Group's objectives when managing capital are to safeguard the Group's ability to continue as a going concern in order to provide returns for shareholders and benefits for other stakeholders and to maintain an optimal capital structure to reduce the cost of capital. In order to maintain or adjust the capital structure, the Group may adjust the amount of dividends paid to shareholders, issue new shares or sell assets to reduce debt. Consistent with others in the industry and the requirements of the lenders, the Group monitors the capital structure on the basis of gearing ratio. This ratio is calculated as borrowings divided by total capital employed. Borrowings represent long term financing and short term borrowings obtained by the Group as referred to in note 6 and note 11 respectively. Total capital employed includes 'total equity' as shown in the consolidated statement of financial position plus 'borrowings'.

		2023	2022
Borrowings Total equity Total capital employed	Rupees Rupees Rupees	42,739,735,309 20,572,348,707 63,312,084,016	39,938,959,566 46,797,382,460 86,736,342,026
Gearing ratio	Percentage	67.51	46.05

48. UNUTILIZED CREDIT FACILITIES

	Non-fu	Non-funded		bed
	2023	2022	2023	2022
			Rupees	
Total facilities	16,330,500,000	16,564,730,000	62,558,508,000	70,266,678,000
Utilized at the end of the year	3,527,148,786	3,672,027,923	42,739,735,309	39,990,534,566
Unutilized at the end of the year	12,803,351,214	12,892,702,077	19,818,772,691	30,276,143,434

49. EVENTS AFTER THE REPORTING PERIOD

The Board of Directors of the Holding Company at their meeting held on 28 September 2023 has proposed cash dividend of Rupees Nil per ordinary share (2022: Rupee 4 per ordinary share) in respect of the year ended 30 June 2023. However, this event has been considered as non-adjusting event under IAS 10 'Events after the Reporting Period' and has not been recognized in these consolidated financial statements.

50. DATE OF AUTHORIZATION FOR ISSUE

These consolidated financial statements were authorized for issue on 28 September 2023 by the Board of Directors of the Holding Company.

51. CORRESPONDING FIGURES

Corresponding figures have been rearranged / regrouped wherever necessary for the purpose of comparison. However, no significant rearrangements / regroupings have been made in these consolidated financial statements except for:

	Description	Reclassified from	Reclassified to	2022
				Rupees
A	mortization of deferred income - Government grant	Other income	Finance cost	95,948,066

52. GENERAL

Figures have been rounded off to nearest of Rupee.

CHIEF EXECUTIVE

DIRECTOR

2023 190

PROXY FORM

I/We		
of		
being a member of Nishat (Chunian) Limited hereby appoi		
of		
or failing him/her		
of		
member(s) of the Company, as my/our proxy in my/our at at the Annual General Meeting of the Company to be h Gulberg-II, Lahore.		
as witness may hand this day of Signed by the said member		Please affix
In presence of		revenue stamp Rs.5/-
		Signature (s) of Member(s)
Signature of witness	Signature of witness	
Name	Name	
CNIC#	CNIC#	
Please quote:		
Folio# Shared held CDC A/C No.		

Important: This instrument appointing a proxy, duly completed, must be received at the Registered Office of the Company at 31 - Q, Gulberg-II, Lahore not later than 48 hours before the time of holding the general meeting.

BALLOT PAPER FOR VOTING THROUGH POST

BALLOT PAPER FOR VOTING THROUGH POST

For voting through post for the Special Business at the Annual General Meeting of NISHAT (CHUNIAN) LIMITED to be held on (Friday) 27 October 2023 at 10:00 AM (PST) at 31-Q, Gulberg-II, Lahore.

Designated email address of the Chairman at which the duly filled in ballot paper may be sent: chairman@nishat.net

Name of shareholder/joint shareholder(s):		
Registered Address:		
Folio No. / CDC Participant / Investor ID with sub-account No.		
Number of shares held		
CNIC, NICOP/Passport No. (In case of foreigner) (Copy to be attached)		
Additional Information and enclosures		
(In case of representative of body corporates, corporations and Federal Government)		
Name of Authorized Signatory:		
CNIC, NICOP/Passport No. (In case of foreigner)		
of Authorized Signatory - (Copy to be attached)		

I/we hereby exercise my/our vote in respect of the following special resolutions through postal ballot by giving my/our assent or dissent to the following resolutions by placing tick ($\sqrt{}$) mark in the appropriate box below:

Special Resolutions

Agenda Item 4

To approve the circulation of the Annual Report (including the Audited Financial Statements, Auditor's Report, Director's Report, and Chairman's Review Report) to the Members of the Company through QR-enable code and weblink, following Section 223(6) of the Companies Act 2017 read with S.R.O. 389(I)2023 dated March 21, 2023, by passing the following special resolution with or without modification:

"RESOLVED THAT the approval be and is hereby given to allow the Company to circulate the annual audited financial statement to its members/shareholders through Quick Response (QR) enabled code and weblink instead of through CD/DVD/USB, subject to the requirements of Notification No. S.R.O. 389(I)/2023 of Securities and Exchange Commission of Pakistan dated March 21, 2023".

Agenda Item 5

To ratify and approve transactions conducted with the Related parties for the year ended June 30, 2023, by passing the following special resolution with or without modification:

"RESOLVED THAT the transactions conducted with the Related Parties, as disclosed in note 38 to the unconsolidated financial statements for the year ended June 30, 2023, and specified in the Statement of Material Information under Section 134(3), be and are hereby ratified, approved and confirmed."

Agenda Item 6

To authorize the Board of Directors of the Company to approve transactions with the related parties for the financial year ending on June 30, 2024 by passing the following special resolution with or without modification:

"RESOLVED THAT the Board of Directors of the Company be and is hereby authorized to approve the transactions to be conducted with the Related Parties on case to case basis for the financial year ending on June 30, 2024."

"RESOLVED FURTHER THAT these transactions by the Board shall be deemed to have been approved by the shareholders and shall be placed before the shareholders in the next Annual General Meeting for their formal ratification/approval."

I/we hereby exercise my/our vote in respect of above mentioned special resolutions through postal ballot by conveying my/our assent or dissent to the said resolutions by placing tick ($\sqrt{}$) mark in the appropriate box below:

Sr. No.	Nature and Description of resolutions	I/We assent to the Resolutions (FOR)	I/We dissent to the Resolutions (AGAINST)
1.	Special Resolution as per the Agenda Item No. 4 (as given above)		
2.	Special Resolution as per the Agenda Item No. 5 (as given above)		
3.	Special Resolution as per the Agenda Item No. 6 (as given above)		

Shareholder / Proxy holder Signature/Authorized Signatory (In case of corporate entity, please affix company stamp)

Place: _____

Date: _____

NOTES:

- 1. Duly filled postal ballots should be sent to the Chairman at 31-Q, Gulberg-II, Lahore or through email at: chairman@nishat.net
- 2. Copy of CNIC, NICOP/Passport (In case of foreigner) should be enclosed with the postal ballot form.
- 3. Postal Ballot form should reach the Chairman of the Meeting on or before 26-10-2023 up to 5:00 p.m. Any Postal Ballot received after this time/date, will not be considered for voting.
- 4. In case of a representative of a body corporate, corporation or Federal Government, the Ballot Paper form must be accompanied by a copy of the CNIC of an authorized person, an attested copy of Board Resolution / Power of Attorney / Authorization Letter etc., in accordance with Section(s) 138 or 139 of the Companies Act, 2017 as applicable. In the case of foreign body corporate etc., all documents must be attested by the Consul General of Pakistan having jurisdiction over the member.
- 5. Signature on postal ballot should match with signature on CNIC, NICOP/Passport (In case of foreigner).
- 6. Incomplete, unsigned, incorrect, defaced, torn, mutilated, over written ballot paper will be rejected.

NISHAT (CHUNIAN) LIMITED CONSENT FORM FOR ELECTRONIC TRANSMISSION OF ANNUAL REPORT AND NOTICE OF AGM

M/s HAMEED MAJEED ASSOCIATES (PVT) LIMITED H.M. House, 7-Bank Square, The Mall, Lahore

Subject: CONSENT FORM FOR ELECTRONIC TRANSMISSION OF ANNUAL REPORT AND NOTICE OF AGM

Dear Sirs,

I/we, being the shareholder(s) of NISHAT (CHUNIAN) LIMITED ("Company"), do hereby consent and authorize the Company for electronic transmission of the Audited Annual Financial Statements of the Company along with Notice of Annual General Meeting via the Email provided herein below and further undertake to promptly notify the Company of any change in my Email address.

I understand that the transmission of Annual Audited Financial Statements of the Company along with Notice of Annual General Meeting via the Email shall meet the requirements as mentioned under the provisions of Companies Act, 2017.

Name of Shareholder(s):	
Fathers / Husband Name:	
CNIC:	
NTN:	
Fathers / Husband Name:	
E-mail address:	
Telephone:	
Mailing Address:	

Date: ____



NISHAT (CHUNIAN) LIMITED STANDARD REQUEST FORM FOR HARD COPIES OF ANNUAL AUDITED ACCOUNTS

1.	Name of Member:
2.	CNIC/Passport Number:
З.	Participant ID / Folio No/Sub A/C:
8.	Registered Address:
	5

I/We hereby request you to provide me/us a hard copy of the Annual Report of NISHAT (CHUNIAN) LIMITED for the year ended June 30, 2023 at my above-mentioned registered address instead of CD/DVD/USB. I undertake to intimate any change in the above information through revised Standard Request Form.

Note:

This Standard Request Form may be sent at either of the following addresses of the Company Secretary or Independent Share Registrar of the Company:

Company Secretary,

NISHAT (CHUNIAN) LIMITED 31-Q, Gulberg II, Lahore Email:danishfarooq@nishat.net

Chief Executive,

M/s HAMEED MAJEED ASSOCIATES (PVT) LIMITED H.M. House, 7-Bank Square, The Mall, Lahore.

In case a member prefers to receive hard copies for all the future annual audited accounts, then such preference shall be communicated to the company in writing.

NISHAT (CHUNIAN) LIMITED E-DIVIDEND FORM (DIVIDEND PAYMENT THROUGH ELECTRONIC MODE)

The Company Secretary/Share Registrar,

I/We,, holding CNI	No,being the registered
shareholder of the company under folio no	, state that pursuant the relevant provisions
of Section 242 of the Companies Act, 2017 pertaining	ng to dividend payments by listed companies, the below
mentioned information relating to my Bank Account	for receipt of current and future cash dividends through
electronic mode directly into my bank account are tru	e and correct and I will intimate the changes, if any in the
above-mentioned information to the company and the	concerned Share Registrar as soon as these occur through
revised E-Dividend Form.	

Title of Bank Account	
Bank Account Number	
IBAN Number	
Bank's Name	
Branch Name and Address	
Cell Number of Shareholder	
Landline number of Shareholder	
Email of Sharehold	

In case of CDC shareholding, I hereby also undertake that I shall update the above information of my bank account in the Central Depository System through respective participant

Date:

Member's Signature

Note:

This Standard Request Form may be sent at either of the following addresses of the Company Secretary or Independent Share Registrar of the Company:

Company Secretary

NISHAT (CHUNIAN) LIMITED 31-Q, Gulberg II, Lahore Email: danishfarooq@nishat.net Chief Executive,

M/s HAMEED MAJEED ASSOCIATES (PVT) LIMITED H.M. House, 7-Bank Square, The Mall, Lahore



NISHAT (CHUNIAN) LIMITED FORM FOR VIDEO CONFERENCE FACILITY

The Company Secretary/Share Registrar,

I/we, ______, of ______, of ______, of ______, being the registered shareholder(s) of the company under Folio No(s). ______ / CDC Participant ID No. and ______ Sub Account No. _____ CDC Investor Account ID No., and holder of _______ Ordinary Shares, hereby request for video conference facility at ______ for the Annual General Meeting of the Company to be held on 27th October, 2023.

Date:_____

Member's Signature

Note:

This Standard Request Form may be sent at either of the following addresses of the Company Secretary or Independent Share Registrar of the Company:

Company Secretary,

NISHAT (CHUNIAN) LIMITED 31-Q, Gulberg II, Lahore Email: danishfarooq@nishat.net

Chief Executive,

M/s HAMEED MAJEED ASSOCIATES (PVT) LIMITED H.M. House, 7-Bank Square, The Mall, Lahore

فهوند چصص داری 30 جون: 202 کے مطابق کمونہ وحصہ داری شسکنہ ہے۔

اظهادتظر پورڈ اپنے قابل قدر حصص داران ، تیکول ، مالیاتی ادارول اور سنٹرز کا طنر گز ار ب، جن کے قدادن ،سلسل عمامت اور تونط نے تمینی کوسلسل بہتری کی طرف کا سزن کیا ہے۔زیر جالز ایدت کے دوران ، جنجنت اور طافہ شن کے درسیان تعلقات ہموار رہے میں اور ہم کمیٹی کے طافہ شن اور کارکنول کی گھن اور طن کا بھی شکر یہادا کرنا چاہتے ہیں ،

المتجاجب يحدق

بلا الجزيكو

1.050

2023 28

Æm



ذائر يكثرز كامشاجره

ذائر یکٹرز کا مشاہر واور بورڈ کے اجلاس کی فیس کا تعین کینیز (یک 2017 اور لسط کینیز (کوڈ آف کار پوریٹ گورنس)ریکولیشتو 2017 کے مطابق حطور شد و پالیسی کے ذریعے کیا گیا ہے۔ چیف ایگز جکٹواور ڈائر یکٹر کے مشاہر و کے لیے مانی بیانات کاؤٹ فہر 37 سے رجوع کریں۔

آ ڈے کیٹی آ ڈٹ کیٹی، بورڈ آف ڈائز بیٹرز کی طرف ےمقررہ ریلرنس کی شرائط کے مطابق اپنے فرائض انہا م دے رہی ہے۔ آ ڈٹ کیٹی کی تلکیل دریٹی ڈیل ہے:

يليكر مين	جناب تدامظم صديتي
۶,	جناب فمرخ اغضال
بر	محتر مدماد نورعادل

HR&R تمینی ضابط کا تقیل میں، تمینی سے بیدوز آف ڈائٹر بکٹرز نے ایک HR & R تمینی قائم کی ہے۔ HR & R تمینی کی تطلیل درینی و یل ہے:

لىمىز مىن ئىلىز مىن	جناب المرحسنين
, بر	جناب فمرث افضال
,	بناب تحدامتكم صديتي

ہ سب ریاض احمد اینڈ کمپنی، چارز ڈاکا ڈلمنٹس ، موجودہ محاسب کمپنی کے سالاند اجلاس عام کے اعتقام پر ریٹائر ہوجا کمی گے۔ امل ہونے کے ناطے، انہوں نے خود کو 30 جون 2024 کوئتم ہونے والے سال کے لیے دوبارہ تقرری کے لیے ہوٹی کیا ہے۔ جیسا کہ آڈٹ کمیٹی کی طرف ہے جوج کیا گیا تجلس نظماء نے ریاض احمد اینڈ کمپنی ، چارٹر ڈاکا ڈلمنٹس کی آئند ہسالاندا جلاس عام میں حصص داران کی منظوری کے لیے دوبارہ تقرری کی سفارش کی ہے۔

> اہم تبدیلیاں 30 جون2023اور28 ستبر2023 کے درمیان کمیٹی کی حالت کومتا ترکرنے والی کوئی اہم تبدیلی تیں ہوئی۔

ترتيب بوراكي ترتيب مندرجة بل ب:

rt	^س میتیکری
جناب محدامظم صديقي كوجناب محد زابد خان كي جكه 13 اكتوبر 2022 كوذائر يكثر كے طور پرمقرر كيا تميا جناب محد زابد خان	آزادذائر يكثرز
ن292 ستىبر2022 كوڈائز بكنر <i>كے عبد ب</i> ے ساتنعنلى دیا۔	
جناب المدسنين كوجناب آفتاب المدخان كي مبكد 04 جولاني 2023 كوذائر يكثر كےطور پرمقرر كيا كيا جناب آفتاب احمد	
خان نے25 منکی 2023 کوڈائر کیشر کے عہدے سے استعانی دے دیا۔	
محتر مد عا تشد شنراد کو محتر مدناد مید بال کی جگد 13 اکتوبر 2022 کو ڈائر یکٹر کے طور پر مقرر کیا گیامحتر مدناد میہ بلال نے 3	نان التجزيكنوڈائز يكثرز
ائتوبر2022 كوذائر بيكثر كے عبد ے سے استعنی دیا۔	
جناب فمرغ افضال (بليترثين)	
محتر مد ماہ نور عادل کو جناب فیصل فرید کی جگہ۔08 جون2023 کوڈائر بکٹر کے طور پرمتر رکیا گیا جناب فیصل فرید نے 05	
اپریل 2023 کوڈائز بیٹر کے عہدے سے استعلٰ دیا۔	
بناب شنرادسليم (ينيف الكيزيكية)	الكجز يكنوذا متر يكثرز
جناب زين شغراد	

بورواتف والريك رز ك جلاس:

	ن چارد ۹۷) میزان سعمد بوے۔ جراییے دائر یسری حاصری س
تعدادها شرى	نام ڈائز یکٹرز
4	جناب شنرادسليم (چيف الميزيكو)
1	محتر مدعا تشدشتمراد
3	جناب زين شفراد
4	جناب فرخ افضال(بنيهز مين)
0	محتر مساديية بلال
3	بتاب آفآب اتمدخان
0	جتاب محمد زابيدخان
3	جناب محمد اعظم صديقي
0	يناب فيسل فرير
1	محتر مه ادنور عادل
0	جناب احرمسنين

ز مرجائز دسال که دوران جار (4) اجلاس منعلقه بوئ به جرایک ڈائز یکٹر کی حاضر کی منسب ڈیل ہے:



ويليوا فيريش اورتشيم كاحان

	دوبيطين عن
بيداكردووات	
كل يوسولي الدرد تكرم بدتي	68,567
بال اور خدمات شراخ بد	(57,516)
ويبي يمايش بالمورية تريش	(1,639)
	9,412
والت كالقتيم	1
مكومت الارمعا شروكو	
ىلەر تىن كى تۇلىر	4,069
مطير	H
WPPE of WWF	912
مرمان فراجم كندكان كو	
بالحالا كمت	5,419
منافع مطسمه	19 (L)
	10,411

هيل کا يکان

تمينى في كوا آف كاري ريد كورش كي شروريات يحل اور با تاجد وهيل كي ب اس كابيان ريورث مد خسك ب-

J. J. Sugar

سال کے دوران آپ کی تمیش کار پر بن کورش کے ضابط واخلاق کی شرور وات پائن ہے ور دی جان کے ملاد و جر تھیل کے دیان میں دیدان کردہ میں۔

بورد آف دامزیکٹرز کی تکلیل: ارکان کی منتف علم مجارت اورمبارت کے متحون مرکب امارے بورڈ کی مؤثر مت میں امتیا ڈیرٹی ہے۔ امارے بورڈ کی تکلیل تصص داران کے قنام اقسام کے مقادات کی نما بحدگی کرتی ہے اور بیشترل ہے :

ذامتر يكثرون كمال تعداد

5	\mathcal{M}
2	c176

Yorket (Charmed Dormet

ماحولیاتی اثرات کمینی با تقامدگی سے ماحول اور معاشر سے کی فلائے و برود کو بھر بنانے کے اقد المات کرتی ہے۔

113 فى كى يجت

تونل توريد تواناتی كادرائع بینی کی پيدادار کوفر و ش دسیند کے ليے، بم نے اسپند بيله تونس کونسل طور پر شمی تواناتی سے پنین الے اندر شی سلم كادر بيے پادراپ اگر نے کی پہل کی ہے۔ بم اسپند سال گاہور تخص بون کو چلانے کے سلیہ ۲۰۱۰ میگا دان کی ملاحیت کا سوار پارٹ الار ہے وی کی حال میں سرگرمی سے مصروف میں اور تواناتی کو بچانے کے لیے میں تین میں تلکی سے پنینے والی الندن پر تعلق مور تیک ویے کے لیے مار دین کے لیے تر بڑی سین باتا تا ہے کہ ایک سی تو تا ہے۔

بالولياتي تحط

مهما مولیاتی تحفظ کے جامعہ کی طرف حددی کی تھادین کا معلس بائز ولیتے ہیں اوران پر من ورآ حد کو تی کی دیا ہے منعی مل کے معلوا شاہد ۔ ماحول کو پہلنے کے لیے تقد بابل کی صفاقی کا بیادت چلاتے ہیں۔ کمینی تقد منایاتی سے کا حقد بازیادت کرتے کے لیے تک د اس کا متصور جارے فضلے کی تدیوں پر آلور کی کے بر جو کو کم کرنے کے لیے ماحول دوست دکھوں اور کی یکٹر کا استعمال کرتا ہے۔ کول پادت ایک جدید ترین آن اور افرادتی کی گرافی کے تقام سے لیس بہتا کہ بیٹری دینا ہے کہ احول دوست دکھوں اور کی یکٹر کا استعمال کرتا ہے۔ کول پاد سے بھی لیس کیا گی ہے ، جوفت میں آلود کی کی پڑا جا تھا کہ افرادی اور میں اور کی یکٹر کا استعمال کرتا ہے۔ کول پادت ایک جدید ترین آن اوری سے بھی لیس کیا گیا ہے ، جوفت میں آلود کی کی پڑھی دینا ہوا تھا کہ اور اور میں اور کی کٹر کا استعمال کرتا ہے۔ کول پادت ایک جدید ترین آن اوری سے بھی لیس کیا گیا ہے ، جوفت میں آلود کی کی پڑھی دینا ہوا تھے کہ افرادی ہیں اور آلی اور میں اور کی کٹر کی معلوم کی تک کو کو کو کھی ہوئے ہیں اور کی تعام

پیشدهاندها عساد مصن بم محت اورها عن سے مطلق آگای کے باقاعدہ پر وگرام چائے جن اور کی کیمار ملت میڈیکل کیموں کا بھی اہتمام کرتے جن سوید برآن ، دیکھی اورکور و پر ازس بھی چار چاں سے بہتے کے لئے فور کٹل مشینوں کا ستعمال کر کے تمام میونی کر تک سوالیا سے ماسا طے جن یا تھا سرک سے فی سمیٹی اپنی قام زمین کی کر تک سرولیا سے باقار فائنگ آلات اور کا زیکن جانا ہے تھا تھا تھا کہ مشین کی جاتی جن اور ک نہتے کے لئے انہیں اپنی اور از بیت فراق میں آلا سے اور کا زیاں رقر اور کمنی جانا ہے تھا کہ بھانے کی مضین کی جاتی جن اور خارجات کے معاونہ میں اور کا سے بھی اور کر تھا ہے ہ



سمجنی نے دیگر تیز حضرات کے ساتھ ٹی کرچد بیدترین، نمیر سناخی بنش سلیم میںور بل ہیںتال تائم کیا ہے۔ 350 پستر ول پطشن بے سیتال 477,000 مرکن فٹ کے دیتھے ع ایسیا ہوا ہے اور جدید سولیات ، آم یکن تقسیز ، بکینک ادر لاہور میں پہلا ، لیول III فراما سینز ے آرامتہ ہے۔ اے متحد ڈانٹز دن اور ماہر محطے کی آلیک کیم چلاتی ہے۔ سیتال تودیا تدار مادل پری ب جس شرا مدنی که دوسلط، با تا مدولیس اور کراس سیسازی (سریلس ریوند، زکو تا اور مطیات) شال جی ۔ اچی ظاتی کوششوں کے الیک شص کے طور پر انتخاط (چونیاں) لمونشا در نشاط چونیاں پادر لمینشد (سمانیند و یکی تینی) ادراب انیسری الملذ کمینی نے سلیم میرودیل ہیںتال کودل کول کر مطیر دیا ہے اور دو اس سیتال کے سب سے بڑے معیدہ بند دیں۔ اس مالی سال شن تشاط یہ نیان یا در لمینڈ کی جانب سے سلیم میمور طی ڈرسٹ سیتال کو جموق طور یہ 72.5 ملین رو سے معل .66

ومك يجحنك

ہم ککتے ہیں کہ کوئی بھی ایسا کار دیار ہوا شاستری ہیں ترقی اور مسابقت کا خواہاں ہے اس کے لئے عطرہ تاکز سرے یہ کچنی کو متصود بالی شطرات لائق ہیں جیسا کہ مارکیت رسک میں (کوئی اور مود کی شرع کارسک)، کرلے ہے دسک اور لیکولیے بڑی دسک ۔ اس کے لیے افت رسک جنج ہے۔ مسلم کے قیام کی شرورہ ہے ہے، جس میں کوئی ک سر کرمیوں ے متعلق رسک کی شنا است جشیعی ، تحراقی اوران کا سامنا کرنے کے داخلی تشرول کا جارہوتا ہے۔ ہم تلقف مالات میں رسک / انعام کے تناسب کے بار مع الق الم الجريد الارد مك الا الى الح الى ما الما ي بي الم

کیلی می ہم یکام موقع درک ادرائ کے تخلیف کے بجری فرو ہے وے کرکرتے ہیں۔ کیلی نے درک کوتائ کول دیکھنے کے المطام کیلیے تلق معیاری آئر یہ بتک طریق کا ر تافذ کے ہیں۔ ان معیاری آپ یلنگ طریقہ کا دکومتروک ہونے سے بچانیک کے انتظامیہ والی فو الا ان کا جائز دیکتی ہے اور اس کوجہ یہ حالات کے ساتھ اپ ڈے شاکیا جات ہے۔ بردڈ طریتہ کارکی تحیل کی گرانی کرتا ہے۔ ہم ہرکٹا پر ملاز میں میں اوق ہوا کرنے کے ساتھ وکا دوبا دکی اخلاقیات میں رسک چلجست کوسرایت کرائے میں پیٹین المكن وكرار

دالملى بالباتي تتغرول انتاط (پرونیال) کمونله میں جارا مضبوط دالملی تشرول اور رسک جنجنت تلام ہے۔ رسک جنجنت اور دالملی تشرول سے موال کمیش سے اخالوں کی عذاعت اور کمین کور ویش بناسطة الإسلان المساسب طريق ب عنظ ادرأ بأتم كرت كريك تياريج تحتاج برب تميني عن أكيد العرد وفي محاسب شعبرت جومقرره دوقت برأ قرت كرتاب اور ينجست كور يورت وشكرتا بيدر يورش ندمرف كى بالعب بواز وش كرتى بين بكد موجوده اللام بش الجترى كى تجاويز بتى وي بورذابیک کارگرادر مؤثر انترک تشرول مسلم کوقاتم ادر منظم کرنے کے لئے ایٹی ذمہ داریوں سے تعمل طور یہ آگاہ ہے۔ بورڈ اندر وٹی محاسب شعید کی طرف سے ڈیٹی کردہ تجاوع کے متواتر جائز سادر مناسب فغاذ کی براہ داست گرانی کرتا ہے۔ اس کے بیتیج میں «اعدرونی کنٹرول کا فغاز چینی دنایا جاتا ہے ادران کی فعالیت پر بحرہ سر کیا جاتا

نشاط پرویاں پراپر نیز (پرائی سے) لمطلہ ایک پرائی سے لماطند کمیں ہے جن پائستان شرکینیز (یکٹ 2011 کے قت 31 ہورق 2022 کورجنز کیا تھار نشاط پر دیاں پراپر نیز (پرائی سے) لمیلڈ کا کاردیار جرحم کی رکنل اسٹیٹ کی مارکینگ اور ترقی ہے انٹمول توادیا نیز آباد ڈین ، بالاسک یا تجارتی منصوب بشمال کمرش مارکیل یا کیئر الہمو ارالارت (توارتی یار بائٹی ملتا صدے لیے)،شان بک سینلزز ، دیستوراں ، ہوئی انٹر کی سیولیات و نیر آباد کار

نى دينى كا لم الاست فريد كلى كير المائل سنكل اوز (SO-LLC) كينى ب 148 أنتو بما 202 كاتبارتى كمينيوں معلق 2015 كان قاق قانون فير (2) ك معاديق بنائى كلى اور عمر احتصادى ترقى ك ماتھ ريسز فر ب فى ايل كا خل ايست فريد تك كالس كاره بار ليك تاكى قيارت مكمل، قر ليے اور كيز ب كى تبارت ب فى ايل كا خل ايست فريد تك الاتحارتى بدا قام بند تك ايل كا خل ايست فريد تك كالس كاره بار ليك تاكى تبارت ، كميل، قر ليے اور كيز ب كى تبارت ب فى ايل كا خل ايست فريد تك الاتحارتى بدا قام بند تك ، السق المور دونى، حده مرب مارات ب روك الا تيك تاك كى تبارت فريد تحديد كى الارك بلاك المحكم الله الماريد تك ماتھ ميں تعاد ايست فريد تك ، حدوم ب مارات ب روك الارك مالاري من ك كي تحديد تك الارك الدق بلاك ماتھ ديند الارك بلاك ، مائا والاريد تك ، المق الكور دونى، حدوم ب مارات ب روك الاري ك ك تحديد كى الارك مالاك مالاك مالاريد تاريد الارك ، مالارك مالارك مالارك مالارك مالاك مالاك

نشاط پرتیاں USA میں است اور بار کی خرد در ایک کے دیارک کے دیکس کار پر دیش قانون کے تحت رہتر کیا گیا ہے۔ گورتک قانون ماتحت کی ک الی دیات کے ماسب شدیم نے کی خرد دری کرنا ہے۔ سرچہ میں کہ اور بتایا کیا ہے، نشاط (پر نیاں) لمجند نے ایک تک سیسر اب کردہ صع کے خلاف اس دیات کے ماسب شدیم نے کی خرد دری کرنا ہے۔ سرچہ میں کہ اور بتایا کیا ہے، نشاط (پر نیاں) لمجند نے ایک تک سیسر اب کہنیوں کے فیرماسب شدہ مانی دیات کا استعال کیا ہے۔ سرچہ بیار ماسب کی رہارت میں مجمول مالیاتی دور معال کا معان کے خلاف حصول کی تعدن اور کی خراف کا معال کیا ہے۔ سرچہ بیار ماسب کی رہارت میں مجمول مالیاتی دور معال کا محافی انسک محدم

كارتج ريشا بكاذمدارى

سال برده ادر کمیونی کی خدمت بهار بدون کالازی حصب به مجتلف میکسوز این نیز اور ایویز کی ادا لیکی ک در ایند تو می توان شدن تد مرف تلاش و کراخنا فرکرت بین بلکه اندر می درآ حالت کی آحد نی ملک کی فیرتکی زرمهاد ارکی نیوزیشن کوشتهم کرنے شرای کانی ایم کرداراوا کرتی ہے۔ ہم مسادی مواقع فراہم کرنے دالے آبڑ جی اور ہم اسپنا خانہ میں کو کا م کا ایرا ما حول فراہم کرنے کے لیے مصرد ف تل م

موزون ہو۔ کمپنی میرے پایٹین رکمتی ہے اس کے بلاامتیار شن شاخت اور جنسلو کوں کوروز کارفرا بہم ترری ہے۔ کمپنی نے بہتر تریت اور ترقی کے پردگرام ترتیب وے کراچی افرادی قوت میں سرمایہ کاری کی ہے۔ کمپنی لیبرقوا نین اور ضوابیا کی کمل پاسداری کرتی ہے۔ ممال کے

مران NCL نے والوب موال سیکورٹی اربیارا مند (PESSD) کے ساتھ تعاون کیا۔ سالی تحفظ کے فواعد سے قائم والحالے کے بارے میں طار میں کی رہنائی کے الیے ایک سیمار کا الفقاد کیا گیا۔

تمین نے ذائل اور مادن میں جو بر از ریٹ چاہی ترین مرکز بھی تیار کیا ہے، جہاں خواتین کو ویٹ ورز این مان خراریم کی جاتی ہے۔ کمین نے ہوم لیک کار ویڑن میں جدید دارار ریٹن چاہش لگا کر ماحول دوست لیکنا کو بین کار کی کی سے سوید برآں ، اسپنگ اور دیونک طول میں استعال ہونے والا پانی مشاق کسانوں کو مذن فراہم کیا جاتا ہے۔ کول پادر پادن ایک جدید ترین آن الزان اخراق کی تحریف کام سے کس سینتا کر بیڈی دولا تک کا تران پڑ حاذاب یمی ڈویژن کے لیے ایک ایمی مارکیفک تنگ منٹ محلی دینع کرنے میں ایک چیلی ہے۔ امریکی مارکیٹ شرما پٹی موجود کی کو یز حانے اور اپنے سارفین کے لیے حزید میں تجربہ فراہم کرنے کے لیے ،ہم نے نیو یارک میں پٹی گھریلو ٹیک ناکل معنوعات کے لیے ایک شورد م کا افتتاح کیا ہے۔ بیشورد م ایک متحرک جگہ کے طور پر کام کرتا ہے جہاں گا کب ذاتی طور پر ہماری معنوعات کے فیصے ہوئے ، ہم اس اسٹر حکمک متقام سے تبارت کوشامل کرنے کے لیے اپنے آپر بیٹیز کو بڑھانے کے لیے مجمل خوال طور پر جماری معنوعات کے فیص

ذیلی کمپنیاں کمپنی نے بین الاقوامی رپورنگ معیارات اد کمپنیزا یک 2017 کی ضروریات کے مطابق مشتر کہ مالی حسابات کے ماتھ ماتھ الگ مالی حسابات بھی نسلک کے ہیں۔ کروپ دیک نئی میں فتاط (چونیاں) لمونڈ (ہولڈیک کمپنی)، نتاط چونیاں بوالی اے الکار پوریڈ ، سوئیوالکار پوریڈ ، فتاط چونیاں پراپر نیز (پرائیویٹ) لمونڈ اور ٹی ایل سی نہ ل ایسٹ ٹریڈ تک کے مالی حسابات شامل ہیں۔

2022(روپ طین میں)	2023(روپ کیمن شر)	بالى يحلكيان
88,026	70,949	كلآمانى
16,773	7,135	مجموق مرداف غ
10,733	159	فيمس سي يبل منافع
882	912	<i>ىيىسى</i> ەن
9,851	(753)	لیکس کے بعد منافع/(نقصان)
35.92	(3.63)	فی شیئر آمدنی (بنیا دی اور سعتدل) . روپ

نشاط چونيان لموند كاتمام ويلى تمينون كالمتقر تفعيل درن ويل ب:

نشاط چونیاں مح الیس اے الکار موریط ، برٹس کار پوریشن لاز آف دی سنیٹ آف نیو یارک کے قت فیرنگی ذیلی الکار موریط ہے۔ بیکمل ذیلی کمپنی ہے اور اس کا متصد بولڈتک کمپنی کے مارکیفنگ ایم ارنسن کے ساتھ رابط دکھنا اور اسریکی مارکیٹ سے متعلقہ رسانی معلومات اور دیگر فعد مات میلے کرنا ہے اور اس بط مقا می ریٹیلرز کو ہوم فیکسنا کی مصنوحات درآ ہا اور تقسیم کرنا ہے۔

سوئیرالکار پور بط ، برنس کار پوریش اوز آف دی مذیب آف نیو یارک کے تحت فیر تکی ذیلی الکار پور بط ہے۔ اس کا رجنر ڈ آض Railroad Grade 2728 رواتھ ہے۔ اس کا رجنر ڈ آ 28262, USA Road, Fleetwood, NC پوانٹل ہے دونی الکار پوریشن کا اصل کا روبا راہے کھر بلوصار فین کے لیے کھر بلونیکن ک مصنوعات کی ای کا مزن ریٹیل ہے۔ Sweave Inc: شاط چو نیاں Inc USA کا کھل ملکیتی ذیلی ادارہ ہے۔ الارت المالة ميكاوات تحكوت يلخدوا في إدرياات في زياده تر ملاحيت المرت الميتك الدرويك يوت استعمال كرت جي ، كوفي كل جدوتي فريدارون كا المين نيك كل، جب كو تح ك الو في قيص كا البرت الد ب كو تل من ملح وال بالمند كو جاة بالمكن تد موتو بم تكل تكدوم ، ماذ مالى برجائل تر والحظ جرار ماد مناه ميكادات كأوتح ب يلخدوا في بادر بارت كه ديك اب كالورير دانار ب ياس 30 ميكادات بن زياده كي معادميت كميا سنينذ باتي الجمن أبتز يززجن وتتزليسكو ب بېلى كەفرابىمى بى با يا تىق يە ي

کاسامنا ہے جس کے بیٹیج میں درآ مدی خام مال کی قیستیں زیادہ جن ۔ اس کے علادہ قرض کی الاکت میں بیامنال اضاف تو انائی پر سیسڈی کے خاتے اور پر تکس کے خلا نے ملک شریکار دیار کرنے کی لاگت شریفاطر خواد امشا قرابیا ہے۔ موجود دومالی مارکیت کے مطلومات شریفتا ایک پالیکٹی لاگت کو کم کرنے کے اقدامات کر رہے ہیں۔ ہم اپنا سائل اور تھے کے بیات کو چلانے کے لیے، 1 میکاوات کی مطاحیت کا ایک مار بادر بلاک لگار ہے ہیں۔ ہم جماب کی پیدادار کے لیے روایتی اید سمن سے بائی ماس اید سمن یک س جوئے براہ م کرد ہے ہیں۔ اس سے بلکی کی بیدادار کی از کست میں تمایان کی آئے گی۔ تمام چیلینوں کے باد جود بیدادار کی الاست كوم توفي مح الي الارت القدامات 30 جون 2024 كوشتم موف وال المسال مح اليرفر واست ش مسلم العال في تحد الا ا الار ری ری را معنوعات کی برائی میروایت کی مید سے لیکن کیش (TLC) (ری مل براط) نے کر شت سال کے مقالبے می 12% کی آمانی می اختاف درج الیارگا کون کی زبردست پذیرانی کی جبہ ہے، کمینی ملک کے مختلف شیرون شی دیلیل دکانوں کی تعداد کومزید بزحانے کا اداد درکمتی رہید مس سے معارضین اور مار کیٹ بجک

موجودة يمروموا فى مورتمال عن، باكتان كى فيكماكل الأمترى كوير من موتكاتى ويدشن كى فيتون ادرام كى ذائر ب مقالي PKR كالدر تداكى ب على الرائ

دىمانى ۋى بولى بىي-

ای کام تری کی صلاحیت کے توثن نظر اجتلام یہ نے تعمل سلکیتنی اولی کمینی TLC Middle East LLC کے اربیع عالمی مارکیت میں اسیند آج پیشخر کودسعت دی ہے، جس ترة مدنى شريه 10% ب زياده كى سلسل ما باند موهاصل كى ب جريتها وى طوريران كامرس بايت قارم الجيز وان كرد سيته كام كرر وى ب-

متقتل كاجائزو كاروبارى امكانات كاالجحمار تيكرواكنا تك محاش الارسياى التحكام يرتب . في المال وغيرتكي متذليان وتجارتي بإبتدايان والدرمالجي تساديانه ارى تسام وجرمواش في ماركيت كشمت وقاتات أويتهم توادوا ب

کار وار کرنے کی اگرت اب بھی ملک میں ایک جنتی ہے۔ کرفی میں عدم احتمام ، مالیاتی الاکرت ، او بڑستے ہوئے ویلیٹی میرف کمیش کی کار کردگی کے لیے تعلم وینے ہوئے قامات دور - معتمل فيرتش أعراد باب.

التقاميه باكتافى ياران كى بهتر عالى ماتك ترماتها سيتك كارد باركى بحالى ترك في يراميد جد مزيد برآن «روال ميزان شراداً مدى روتى ترك مقاب تهتر بيداداراد. اقیتوں کے ساتھ مثنا میں دوئی کی فصل میں خاطر خوادہ امنا قد و کیلنے میں آر بایت ، جوکارہ پار کے لیے فائدہ متد معلوم ہوتا ہے۔ اگر چہ زیادہ شرح سوداد رشرت میادار شرا تار

بدم فيكشاكل زر جائزهمال ش بوم ليكشاك كرواست. 17 اسب رى -

شعيدوارة هدني

ly

ستن فی سکاره بارکوان سال ایک تال وکر مالیاتی دمیکانک ب چس نے زیر جانز دور مدند شن 2022 کے مقابلے میں 124 زیادی 144 رب رو سیا کی تاریخی فرد است کے باوجود تعمان ریورٹ کیا ہے۔

س کی کے کاروبار کی فروطت میں مقامی سطح کی فروطت کا 18 فیصد حصہ رہا۔ اس کی ہیر پرکشش مقامی طلب اورفروطت کے بہتر مارجن جیں۔ اس کے برتش «اس بک» اور بیجن کے درمیان تھارتی پارندیوں ماہر بھاکر ہیں- رون بیٹک کی ہیرے کرتمی کے موالے سے فیر بیٹی سورتھال پاران کی برآ حامت میں کی کے رتحا بات کا ایک اہم جزو روی۔

ال سال ملک کی سالات کیات کی پیداد کوشد یا مندی کا سامنا تریان از موجود وسال میں رودتی کی پیداد (۹۰ ملین کا نفوں (2022 ش) ۶۰ میں کا نفوں) تک رو گل اس کی بنیادی ویرگز شینسال کی مون سون کے دوران ملک کر میں سیلاب تھا جس نے کہاں کی بیداد اور زرگی زمین کونتسان تیکایا۔ اس پید اور کا کی مصل نے یادہ مرتکاتی ، کرنی کی تقاریم کی مادر بادیتے ہوئے NY نوع نے روتی کی اوسا تیسی گزشت کی ت کہات کی تیج میں مصلیفت دی اورگز شینسال کے مقاریف کی دوران کی NY نوع اور کا کو مل کی بیداد اور زرگی زمین کونتسان تیکایا۔ کہات کی تیج میں مصلیفت دی اورگز شینسال کے مقاریف کی دوران کی تیج ور کا فرق ساد کا دورا تی میں دولان کے مقارض بل

کمیٹی نے بڑے پرداکش سائٹس میں سے ایک میں سے تو RX 300 رتگ فریم کامیانی کے ساتھ نصب کیے جی۔ اس جدید ترین مشینری کے میٹ اپ سے پیداداری ملاحیت میں پہتری آئی ہے۔

معافی اور بیای بجران کی اجد سلک شدید مانی بجران گرز رواب میدسی موتی خام مال بقرض لینے اور تو انائی کی قیمتیں مشکل مور تعال پیدا کرری چی ۔ ان مالیاتی مساکل نے کہنی کے منافع کو شی طور پر مناثر کیا ہے، خاص طور پر اسپنگ ڈورش شی ۔ تاہم ، انتظامیدان کشرائیجتی ، عجرانوں سے شینے کی جر پر کوشش کر رہی ہے۔ کہنی کا خیال ہے کہ موثر درکتک کمیول مینجنٹ اور آپائیس کا ترکردگی کو پہر دنانے کے ماتھ پھر مور سنگ سند میں اور بڑی کی کارکردگی میں شین کر اور اور ان کر کی کوش کی معد کال کر میں ک

ویک دوم می کردنا تحدیک کی اعلی ایک کی جد سے سال بحرآ مدنی میں امنائے کا سلسلہ جاری و بارکل فروعت میں سال ویکا دی 20 مرب و باجک آنگا کی جرکہ کر شین سال کے مقابل بیش 15 قیصد زیادہ ہے۔ فروطت کا یک قابل ذکر عصر میں الاتو ای سنڈیوں می تدا بیل 60 قیصد المناق اس وقت حالی میکر واکنا کس اور حک کا بیای محکر باصر تک الاویار کے لیے معاون تیں ہے۔ تاہم ماتلا میکا خیال ہے کرتی کو کہ ماری اور تاج طل آ فیما نزیکن کے ساتھ جوڑ دولت کا کس اور حک کا بیای محکر باصر تک کا دویار کے لیے معاون تیں ہے۔ تاہم ماتلا میکا خیال ہے کرتی ک کس تاتھ جوڑ دولت کی تحد محلی اس شیسے میں ترتی اور مات کے لیے ترک فراہ کر کی گر محق بی بیادہ دولت میں کہ تک محلی اس شیسے میں ترتی اور مات کے لیے ترک فراہ مرک ہے۔ سیکھل دی پیک مشیس سے تو میں کہ پار جان کے اپنی مشیری کو اپ کر لیوکر دی ہے۔ ہم نے حال میں میں پرانے اور کردی اسے میں التکام پیکس سیسی سے تو میں کالی ہوار میں ہے۔ اور تعالی کا دی کر دی ہے۔ ہم نے حال میں میں پرانے اور کو جارتی دول



Sec.

تصرقات قرض کی باندالاکت اور کمینی سے بہترین مفادیش بھیٹی کی مجلس نظما ونے اس سال ڈمخ یٹر شددینے کی سفارش کی ہے۔

سراليكارى

سال ، دوران آ پریشش کارکردگی کی صلاحیت بهتر، منانے کے لئے فیکسٹاک سے تشف شعبوں میں اہم سرما یے کاری کی یختصر جائزہ دسپ ذیل ہے:

سرماييكارى(روپ يلين ميں)	مشينری کااضافہ	كارد إركا شعبه
1,514	19، مگ فریز (برایک شر1,824 میندلز)	- پنگ
731	14 خود کارگون داشتگه تک مشیس	
293	14 كارڈ تک مشين	
193	5 كوببرمشين	
143	3 ساده، دو مگ فریم مشین	
126	11 ڈرافر بیم مطنین	
112	1 كانن بلوردم شين	
93	1 بو بمن ثراسچومیشن سستم	
67	2استر فيستريو في 6-السن 800	
51	2اسٹر ٹیمسٹر جوتک وڑین اشیلڈ	
29	1 ليپ فورمزشين E-36	
24	19 ترکیر پر	
11	1 ليپ فورم شيمينE-32	
579	بيكانول ومز	ويجك
37	سيكفتل ريوبيك مشيون	
87	بالى سويذ ذيل ذرم ريز تك مشين	ہوم فیکسناک
31	بإنى سويذشيئر بحك مشين	



مجلس نظماء کی ریورٹ

آپ کی کمیٹی کے ذائر بیٹرز 30 جرن 2023 کواحلتا م شدہ مالی سال کے لئے مالیاتی متائج میش کرنے پرخوش میں جس میں محاسب شدہ الگ اور مشتر کہ مالیاتی ملانات شامل میں۔

، مالی سمال 2022۔2023 خام مال کی زیادہ قیمتوں، خاص کر کپاس کی فیرموز دن قیمت کی ہید سے ایک مشکل سمال رہا۔ حرید سے کی ترش سودیمی النسانے کی ہید سے کمپنی ک کارکردگی شدید دیاد کا شکار رہی۔ قرض کی مالی لاگت گزشتہ مالی سے 2.2 ارب سے بڑھ کے 5.4 ارب ہو گئی جبکہ آمدنی گزشتہ مالی سے 26 ارب سے بڑھ سے 167.6 رب ہو گئی۔ گزشتہ مالی سال کے بعداد تیکس 12 لیسد متافع کی نہیت اس سال کمپنی نے بعداد تکس 5.1 فیسد فتسان رپورٹ کیا ہے۔ تجوی مارچن کی گزشتہ سال کے 25 ارب سے بڑھ کے 6.4 ارب ہو گئی جبکہ آمدنی گزشتہ مالی سے 26 ارب سے بڑھ گزشتہ مالی سال کے بعداد تیکس 12 لیسد متافع کی نہیت اس سال کی تو بعداد تیکس 5.1 فیسد فتسان رپورٹ کیا ہے۔ تجوی کی گڑھ سے 20

مجموق بنیادوں پر، کمیٹی نے 17 ارب روپ کا مجموق کا روبار حاصل کیا جو کہ گزشتہ سال 88 ارب روپ تھا۔ اس کی بنیادی ہونیا طرچونیاں پاورلمیٹل کو کروپ سے الگ کر ویتاب چس کی تفصیلات کم تصان ایکانات کے نوٹ 37 میں دی گئی ہیں۔

إضافه/كى(فيعد)	فتتمه سال2022	تكتر سال 2023	مالياتي جعلكيان
9%	61,988,039,043	67,629,278,772	فرواخت (روپ)
-49%	12,974,171,457	6,589,059,744	مجموق سنافع (روپ)
-49%	10,551,950,599	5,331,902,056	آر ينگ منافع (روب)
-113%	7,468,201,616	(998,927,708)	بعدازلیس(نقصان)/منافع (روپ)
	20.93%	9.74%	مجموق سنافع فيصد
	12.05%	(1.48%)	بعدازتيس(نقصان)/منافع فيصد
	31.10	(4.16)	فی شیئرآ مدنی (تقصان)/(روپ)

متافع تمام کاروباری شعبوں (سیکھٹ) کی فروخت میں اس سال بہتری دیکھی گئی ہے۔ اس سال کی آمد ٹی 67.63 ارب دی جو کہ گزشتہ مال سے 9 فیصد زیادہ ہے تا ہم مجموعی سنافع کی شرت میں گزشتہ مالی سال کہ 20.93 فیصد سے کم ہو کی 7.6 فیصد رہی۔ قرض کی اگست میں 146 فیصد کے بہتی انسان دکی وجہ سے کمپنی پیچلے سال سے 12.05 فیصد سنافع کی نسبت 1.48 فیصد کا نشسان رم در شکر رہتی ہے۔

 $sS_{\rm F}$

بييتر محت كى جائزور يورث

تھے آپ کے ماسطے محافظ (چونی) لمیلڈ کے کلمی تھا و کے کمینی کے مقاصد کے حصول شرائلیدی کردار کے ساتھ و 30 جان کالی کو لیے معافق ادر کاردیاری خاکروش کرتے ہوئے سیاحد لوش جودی ہے۔

یہ سال کیٹی کے لیے حکس (بلیجک)، باہے۔ اگریے ہماری فرواحد 1676رب (2022 ش 661رب) کی اب تک کی جند ترین کرتم چکی گئی ہے، ہوگز شیز سال کی آ مدنی کے متالب ش 9 فیصد زیادہ ہے تاہم ہم خاص نشسان کی اطلاق سے ہے ہے۔ محوق صدخاص منافعوں ش کی آئی ہے۔ مس کی بنیادی سے پالتر تیب خام ال اور قرض لینے کے تیست ہمی ہے تھا ش اخذا ہے۔

انتارا پر زمان) لمینڈ کوامینہ بورڈ آف ڈائز بیٹرز پرالز بے جویا شیراس کی بنیادی طاقت ہونے کے ساتھ سمانی کی اسر سنجک مست تعمین کرتے ہیں۔ بورا والز بیٹرز اوران کی کمیٹیوں کے موالے سے کمیٹوں کے کوڈ آف کار چارید کوش ریکا بیشو، 2019 اوکیٹیزا جک، 2017 شروری شرائلا پڑل کیا گیا ہے۔

کینی کے پائ سات رکی ہودا ہے، اس میں متحول کن منظرہ الے ذائر یکٹر ز شال چی، جن کے پائ کینی کے کا رہ بار سے حصل علم اور تجرب سوجہ سے ر تمام ڈائر یکٹر ز بھول آز اور انڈ یکٹرز نے بورا کے فیصلہ سازی کے کس میں تجربی رحصہ نے اور تحاول کیا ہے۔

جناب کو اعظم صدیقی اور محترمہ مانٹہ شیزاد کو جناب کو دابو خان اور محترمہ ہادیہ جال کی جگہ 11 کتور 2022 سے دائر کیٹرز مقرر کیا کیا جنیوں نے پاکترتیب 29 متیراور 13 کتور 2022 کو ڈائر کیٹرز کے میدے سے استعلی دیا تھا بھتر مدما ہور مادل کو مسٹر لیف ٹر یہ کی جگہ 2023 سے ڈائر کیٹر کے طور پر مقرر کیا گیا تھا جنیوں نے 5 سی رامد 2023 گو ڈائر کیٹر کے میدے سے اعتمالی دے دیا تھا۔ جناب احوام نیون کو جناب آخانب احد خان کی جگہ 4 جدائی 2023 سے ڈائر کیٹر کے طور پر مقرر کیا گیا تھا جنیوں نے 5 میں اور 2023 گ ڈائر کیٹر کے میدے سے احتمالی دیا تھا۔ جناب احوام خان کی جگہ 4 جدائی 2023 سے ڈائر کیٹر کے طور پر مقرر کیا گیا تھا جنیوں نے 25 میں 2023 گا

بورة أنكاد أرداكي كالك بهترين معياد ت مطابق جائز والإجاثة بدرز جائزه ومدت شرويدة كى جانب ست انتباقى المست اورتدى كاسطام وكياكما.

يدة كالامان كالم تصوميات درقاد في تار.

- . محمق كدوان يعشن اوراقد اركوواش طوري جمت اوراس كالحيل كويرت يرقفن مالد.
- احر متح مع معد با دوالليدى المعط الراجو محال اورال كاستيك والدور تحمط والت كم مطابق وول-
- الاروني الاربير والى آلة بلاز الارة زاد تشيرون كاللاش كرد واجم اللاحد كي روشي شريكار وبارق كارتر وكي الارموالا المناطقة منافق جالز وليمار
- آزادا از بکتر اسمیت الجر یکتواد دلیرا بجر یکتوا از بکتر تر معتور مرتب کویتر اردکنا، دیتو کمیدی ایسط کرت میں مناسب شولیت کو یکنی مناب
 - المرسر مانيكارى ت فيصلون كاجا تزاد المائر
 - مور ما مول اوركا و بوريت كويش ت بجرين طريقون كى تا تيداور حفاظت كرنا.

حرب بالرسال بحر تستمام : ... مسائل بعدا اوران کی کمینوں تک ماسطون کی تک ۔ آلات کمینی اور R&HR کمینی نے بودا تک اقدامات کو میں دانداز بھی بودلا ک مدد کی مزیک کو دو ہوں کی شاخت تک لیے پہر میں جائی طریقوں تک مطابق دیورلا کی جانب سے اپنے کا مجانوا ک

آخرش، ش اسپته بورا آف الزیکترز سازش شیتر معلندز بمشمرز، فیکرز «یکولیزی اقدار نیزاور دیگراسلیک بولندرز کاس اعز پائزش ملسل تعادن اورا متاد کے سلیطتر پادا ارزا چاہتا ہون۔

> چاپ فرځ افعال اینژیمن ۲.28 کچر، 2023





いっとうちゃく いんなみんいいい			
ۇمىرىيەيى			
	e- 1995-100 - 68 TV	www.unetartiecco.com	
\$31-Qi 2023.FQ7	31 کیرک-II یک 10 ب	فعقدومها وخاجلاتها شمافر كمتدكر	تماده والح ك لخال الدري فيرمد جد كم من يا
<i>4.44</i> 9	8.a	2023	
			وربيكار بوتوني يجسان كران
			דיצורית -
لامى			
555			
			ביצע איני
			يىم شاخى كارد نېر
3623			
اصر	حس بمر	ىدىيانادر	

R.		STAR WALLS	يلى المج فراداد كمانات
1	لمسومی قرار داد زیوند با تکر نیز می مطابق (جیما ک لیک تک ک ب		
	لمسرسی قرارد، دینندا اینکم تیرده کے مطابق (بیریا کے سیکی تک بیری		
٠	للمومی (دردان بون اینکم نیرو ک مطابق (جدینا ک بیکی ای کی ب		

شيئر بولند ارياكمي بولند ومتحلاماته hic

31

- ۱۰ تحمل طوریر نی شد دیوش دان بیشتر مین کوبسیانیات بایته ریوای تیل chairman (i) nishat net (تام کار دیاری بده مشتر شن کاای تیل) کوبسیانیات -
 - + شانتى كارة كى كاني مرادي على طالب قارم
- مور پہل دان کارم میلنگ کے تحتر شن کے پاس 26 کور 2023 کون مرد بیکوان سے پہلی تک جا کی۔ (پائل دان کر ان کر ان کار تک کے اس تاریخ کے اور ان کار کی اس تاریخ کے اور ان کار کی کار کار کار کار کی کار کی کار کار ک ایک مور مول ہونے دال کو کی کار کار دولک کے لیے تک کام کا جاتا ہوئے گا
- سم کسی بادی کار پرین ، کار پریش یادافاتی سکومت کے نمائند کے کاسورت میں ویلٹ میں فارم کے مالتر کسی کو ڈیلس کے CNIC کی کانی رورڈ ریزداوش یادرآف انارٹی / اللارٹی لیزو فیرو کی تعدیق شدہ کانی ہونا شروری ہے کینیز ایک 2017 سے تیکش (ز) 138 یا 139 کے مطابق فیر تل باذی کار پاریت دفیرو کے معالمے میں رقمام دستاہ برات کو تحصل جزل آف پاکستان سے تعدیق شدہ ہوتا ہاہے ہوئیس پردائر داللتی ردکھتا ہو۔

 - ٥٠٠ يتعمل، فيرو يختل شدو، للدارات ، يعنا من شدو، ولادتهما بوا وطف يتي مستر وكرد وإيار 20% -



ڈاک کے ذریعے دوٹ ڈالنے کے لیے تلٹ بہتی

نتناط پر نیال لین سے معل داران کے سالان اجلاس عام منعظہ 27 آکتریں 2023 (یروز جم) کی 10 بیج کمنی کے رہمز ڈ آلس ان 2016 کی اور 18 الجرگ ۔ 11 الاد یک ڈ اک کے در میز ڈ آلس ان 2016 کی اور 2016 کی در میز ڈ آلس ان 2016 کی اور 2016 کی در میز ڈ آلس ان 2016 کی در میز ڈ آلس ذریبے اور نے اول می تک کے لیے ۔

The second secon	
بالم صلق دار المشتر كرصلس دار	
ريمر (_ا يد	
قۇليۇلىردى تاكارلىيىچەندارىپ كالانىنىلىر	
حصص كي تتعداد	
شانتی کاردار نانی کاب میا تیدر بد نمبر (فیرطکودن کے لئے)	
المذافي معلومات الاريقونيات	T.
(بالای کار پریش اکار پاریشز اوروطاتی مکومت کے تما بحد ۔ کُ صورت میں)	
مجاز داهتنا کنند و کان م	
موارد حملا کمتد وکاشائق کار (انانی کاب ، پا سرورت نمبر (فیر ملکون کے لئے)	

اليتر تين كاناحرواي ميل اليدليس chairman @nishat.net جس يحمل فد شدو حلت يتي بيجاجا سكتا بي:

شسوسى قرارداد 12/19/20 اليوائيك كالمحالية (SECP) توجيعة المحاصية المحاصية في المدينة المانية (SECP) و2023 ما 2023 ما 2023 ما 2023 ما 2 داد ی فور کر تامه تبو فی بالطر تبد الی ک ما توضوی قرارداد ک عور به حقو کرنا ۲۰ کرکلی کواسیة تم ول کو OR طایلا کوالور دید الک ک ترک زمین ال سال تاریخ سال تاریخ سال تاریخ سال الدی با ال میسکی ر بورند بجلس تقمام کی ربورند اور چیز بمن ماتزور بورند) کی تر تعلی کی امیاز مندولی مایتکه : تر دارد ایندا ترکی تیشن اف با استان (SICP) کی طرف سے باری کردیا ان ایر اور (D) 302 مارن 2023 مارند 2023 کی ایوز من تر میلان قرار بال بی کر کافی تر کام ان کی باعث ٥٠٠ با حكام الا مع كال بيار كل المعام المكامنة وما من العمال بالمحك و مل كال الما الما عالم الم الم الم الم الم المعال المراج على -6.24.20 2023 تالتي بالمساليان كالم حلقة في من مات كي لي ون كي توقي الم متلوي كم يتوي أحوى في ماديكة محم كمات الدين كالل الأرام قرار الماجاك حلافريتين تكاماته لمن الماجية في المالية عالى مالماحة 134 من 2023 تقتر سال تكاوية في 30 من 30.1 كان مالية 134 تشت ال اللك تكريان عراكى وتمات تحدين كالالك مدعور قارق بالى بيد. 120020 میشن الل، کا 100 میں 2004 کو تیج ہوتے والے مالی سک کے متحد قریش کے ساتھ کین وزن کی متحدی کے لیے مدینا وٹی تصویح قرار دوکہ ترمیم کے ساتھ باس کے بنی متحد کر الے کے لیے 16, 324 قرار الأكلس المامان 2024 كالمجهورة المسال كال كالي المرادل المد ساك الميان حسنة فريش كامالت كياما شاط المطن الت كاحتوال المال كالمتراجي . عزية قرار بالمسبه كرافرف سعان يلىء انتكاكم من داران شكاء مصبحه هذه مجماجات كالددارتك مالاته البخاص مان كرامات كم ما تتقدكما Ship

ان متعلقة فرایش کے ساتھ تعلقات کی فوجیت کا اور بتایا جا پڑکا ہے۔ کلیدی انتظامی مہدوں پر مامور افراد میں کے بیف ایکز یکٹو آغیر وڈائز یکٹرز اور ایکز یکٹوز کو اپنے کے معاد ہے کی تشہیل 30 بوان 2023 کوشتم ہوئے والے مرال کے الک مالیاتی بیان سے قوف 37 میں بیان کی گا ہے۔ ڈائز یکٹرز محلقہ فرایش کے ساتھ لین وزن میں مرف پٹی شیز ہولڈ تک اور شیتر کہ ان یکٹر شپ کی حدکمہ قرارداد میں دکھی ہیں ۔

ایپنڈا آعم 2024 ناک 2024 کولتم ہوئے دالے ممال کے دوران متعلقہ قریقوں سے حصق کین و بن حظور کرنے کے لیے تعلمی تعلمار کی حظور ک کمپٹی اپنے متعلقہ قریقوں کے ساتھ 30 جون 2024 کولتم ہوئے دالے ممال کے دوران کا روبار کے عطول کے مطابق کمین و بن کرے گی۔ڈائر تینٹرز کی اکٹر بے متعلقہ اداروں می مشتر کہ ڈائر تینٹر شپ کی جذب د دلچی رکھتی ہے۔ شطاف کا روبار کی طور کا قرور خ و بنے سے لیے جسمی یافتان کولیسی نعلما و کو حطقہ قریقوں کے ساتھ 20 جون میں مشتر کہ ڈائر تینٹر شپ کی جذب د دلچی رکھتی ہے۔ شطاف کا روبار کے دوران کا روبار کے مطابق کین و بن کرے گی جون 2024 کولتم ہوئے دائے مالی سال کے لیے انگرادی مقد مے کی بنیاد پر کے جانے دانے لین و بن کی حظور کی کا توزیک راک تک میں و بن جولنہ ذک ڈر میں حظور شدہ تو کھا جائے گئی

Autor (Destar) Destar

		1.572	17	
2022(پرې)	(4.1,1) 2023	لین دین کی تنصیل	للمقق	حقلته فريق كانام
19,800,000	19,800,000	مشتر که سبولیات کی قیست	اليهوى لهله تميني اورسابقدة ملي	فثاط يونيان بإدركيمية
			^س مپنی	
-	558,615	آمدنی کاشتراک		
217,753,739	86,772,291	سالمان کی فروشت	ز بلی کمپنی	(2)
				الكارمي ريلة
22,704,421	67,968,471	سالمان کی فروشت	نشاط چرنیاں (بوالی اے)	سونجودا فكارنج رياهذ
			الكار پوريلة كى ذيلى تېنى جوتمېنى كى	
			د ملی کمپنی ب	
100,000	-	فقدعام حص شرمار باركاري	د یکی ک یتی	فتلا يونيان برابر فيزيرا تيوث
				أنجلا
499,205,000		زمین کے بدلے عام صص میں		
		سرمانيكارى		
288,345	518,040	ذیلی کمینی کے بذمہ اخراجات کی		
		ادا کی		
3,388,145	1,226,174	ذیلی کمیٹی کے بذمہ اخراجات کی	دېلې کېږې	فى بل ى غال ايست زيدتك
		ادا کنجی		
	7,062,069	سامان کی فروطت		
400,000,000	-	ملير	اليهوى لهله تمينى	سليم ميمورة بل فرست بهيتمال
5,796,955	9,662,783	مليه		سليم ميمورينل فاؤتذ يشن
109,320,065	129,722,971		کی تقی شرا کت	اليميلانز يراولي زين فتذ فرست-
				-تعلقة فريق
495,024,460	250,417,492	ۋى پۇيۋادا يىچى		نظماء
223,310	4,312,684	سابق التجز يكنوذا تزيكتر كوطويل		
		مدقى قرض كما إيج شينك		
90,571	64,991	طويل مدتى قرض پرسود کې آمدنې		

N 290

ياش طن سكة ربيع ووت والفكاطريقكار ارا کیمن از بات کویتی ما کمی سک کر کمپیز الزوقوی شاختی کار (CNIC) کی کانی کے ساتھ کی طویقے ہے بجرے ہوئے اور دعولا شدہ وطف بنچ میں تک کے بیم تر میں تک کمیٹی کے رامٹر ڈائید ایس انتخاط پر نیان کمونٹہ Q-1 ڈیکٹبرگ 11-11 ہور میاکستان پر سالا خام جاتی جام ہے ایک دان پہلے ڈاک کے ذریعے پیکٹی یا 26 اکتر 2023 کوشام 2 برج تك CNIC Stort والك الكري - والت الله والما يحتل من الله عام الله عنه الله الما الم = باعل بالى يو كمانى كى ويب سائف www.nishat.met = 11 ك الواكر ف م لي يكى دستياب ب المارات مي التائع او ف اس الوش م ساتمه مستك كو يح استعال كرتح جرما-براوكرم أوت كريرياك أيك سنانها ودووث المالي سيت ودنك شراك تكازيدكي مورت شرافيها أن المتيارة يترشن كالمولا

> (الىدوتك مردى يددائد) ى دى ى شىر مى مى مى

كېنىزا يك د 2017 كى يىش 134 (3) كەتىب د كارادى ھاكى كاپوان

19471200 QR المحلة كوا ادرويب فك كرار الي مالا شاماس شد حالياتي كوشواردن كياتر تيل تىكى نىزايدا يى كى كى تىشى (SUCP) كى لىرف سەيارى كردوالى تردانى تردانى 1038 تەرچى 2021 تەرچە 2021 تىران بارجا كى كى اياز ھەدى كى بىرا ئەتران كەراد د ماسب شودمان ما تا حال تراق الاف ال الماري كراجات في كراجات فروج RQN الملاكرة الدوب لك المحتام في تكراك تحريق كالمركزين في المحق كراك المحاريات ٢٤، ٢٠٠٠ كالم ما الرغية أوعاد على تكوليزية المكانيطي المديان (SECP) كالمراد مدين كروالو (SECP) 2023 الم 131 م 2023 كالكول عد ال ر مرض بشمال الاست شدها اياتي كولود ، المدويك ترسل كي فراج الإيذاكوا الدور بسالك عمدان كي حظور لاطلب كي جارى سند.

كېتىلادكىت (1201 كى) كەلكە يىتىك كالى كېرى كى ئەمۇرا ئىلىدىن ئىچاجاسلىكە يىمى شى QR كىلادە يىيەتىك ئىلەدى يىن كىداي ئەمالان ئەمەسبە تىدىلانياتى كوتواردان اير. ا يكن كالتتأوش كما توضيك وكاروتان استادا يك ماتود بكمانور (11) اولا ياجا تطر مجرك طرف ستاميا أردان تكرابة المتامي وكال مالانتخاب شدوانياتي كوتورون كاماته تخاصيك وتصريب التركتم كي ديست مقاتر تشتاك جانته ويست تشييع كارده يصعى يافتكان جوتكمان جوتكما تلاكما ليوان يسول كرتابها بشج تيرماه كملى كرديم ماردت بالرايم كردون فراسم ترويد فراسم ترييس فراسم ترويد فراسم ترويد فراسم ترويد فراسم ترويد فراسم ترويد في تشريع في مريض فراسم ترويد ف می تک تک می ایک سکانی با یک سکانی با ت سکانی دیا معاملہ بیان بن الت صحص بافتکان کاراد ایم کرے کی ۱۰۰۰ یک تک ترک میں بافتکان امران سک شودار مندم بالاکارد باردن ش والاستعادة المدافي فكرار تقاج والمشار والمركز المراج والمركض كالمحر والادي

حملة فريتين كماتين لين وي كمعاملات كماتو يترادر هورى حلقة فريقوں كے ماتھ كے لين وين كولسة كان لار أفسكار يوريك كورنس)ريكوليشن ط109 كى ثق11 كے مطابق سدمان ابنيادوں پر بذريعہ أف كمينى كى تكويز كے المجنس تظمامت يعقورى ليخى موكى - تاجم مسال ترحده مان كمينى ترة الزيكترز يوقدا بني مشتركه الزيكترشي كى مجت د كيرى ركفته عند اس ليران لين، بن كوسالا شاملات عام م صف داران کی مطوری کے لیے دکھاجار ہاہے۔

الكسال حمايات 30 جمان 2023 فلمتر سال كاوت فبر 38 شر، قائر تحث تم متعلقة فريتين تك ساتونين و ين تك معالمات كي توثق كما جاتى سبسارك قمام لين و ين ک موالمات کی جریما مت کرد اب سے تصیلات ترین شراد کی کن جرما

اليتزا أتخره

ممبران ستالتان ب كراسة بدين كرانيد في س في القور طلع قرما كي يصص داران ستالتان ب كدة كوره با المعلومات اوت (1) متعلقه متغرل المايازاري سلم یار کیسیکس اور (ii) مادی سکورشیز کی صورت میں کمیٹی کے صحیر راستر ارکوم بیا کر ہے۔ Vitarecos Low Star کین کی سی 12 کے مقاضوں کے مطابق میر موجود والعظ کیلی کواس کے مادی حصص کو یک انتری قارم کے مما تھو اس انداز یک تبدیل کرنے کی شرورے ہوگی جو کدایس اى بى بى كراف ب دىم ف مخصوص كرده موجكة منكى كرده تاريخ شى يحى موادر دوتارينا كينينزا يك ب كواد في مي كر 30 منى 2017 تك موارسال ك عمدا تدريد كي . ادى شيترس ليكليث كمصفا المصبران ب درخواست كي جاتى ب كه دوجلد ب جلدا بية شيتر زكومادى قادم ب بك التوى قادم جن تبديل كري - برميرون كوكن طريقون ب سیولت قرابهم کرے کا جس میں محصور کی محصور کا متصان نہ ہوتا، ایلیکیت شیئرز کے ایراء کے لیے درکاردی شرائلا سے بیتا اور منذی میں آسانی سے شیئر کی بیٹر از فون يرفر وقست اورفر يداري بوتاشاش سيار

۵۔ کون 302 ہون 2023 تلتر سال کے لیے نظر دینی شدہ الگ ادر مشتر کہ مانیات معدان پر محاب اور تجلس نظماء کی رو رکس اور تلیتر شین جائزہ ری دے اور سالانہ اجال كدوش كوالي ديب ما تخشاon nishal.ne

۸۰ محصوسی کارد باری قرارداددن بردوتک کاطریت کار مميران توصل كياجاتاب كينيز (يوش طب)ر يكوليشو 2018 (مريكوليشو *) ش ترميم شد ونوطيش مورو 0.5 وتيبر 2022 . جوكرتيكيه رفيز اجذ اليميني كميش آف ياكستان کے دریے جاری کیا کمیا ہے کہ مطابق وسلح رفیزا بند الجمیح کمیش نے قدام اسطار کمیٹیوں کواس بات کا باہتر ہوائی کے دواسے عمیران کوشسوس کاروبار کے طور پر درہد بند شام كاروبارون كم اليماليكترا تك اورا اك كادريط ووتحك كالمجان قرابهم كري -چتا نی انتشاط پر نیان لولڈ (سمجنی) کے مجرون کو 2017 کو مدون کاروبار کے لیے محکومان 10.00 ہے ہونے والے سالات اجلاس عام شک خاکر وخواجا شک موجود

شرائة محتاكا اليشرائك بالأك محاد معدد ومدكا مادان مداكر الف) شايط واسقال ووقف اء مور تو 9 11 کو بر2023 کو کارد باز کے اللتام یہ کمانی کے میران کے دہنر ہیں جن میران کے در سے CNIC نمبر بیل لیمبر ءوراتی میل ایڈ رکس موجود ہوں گے، اتی ہوتک

كى موالت كى تصيادت كمينى ان اراكين كرماتهوا يك الى تكل كرد الي شيئر كرار يكي. ٣- اي تيك تسكة ربيع اداكين كوديب ايتريس ، لاك ابن كي تشييلات ، اورياس ورة من مطلح كما جاسة كار مميرزكوتيكور في كورة وست المي المجاليس مسكة رسيع مي وي المحر رجنوار (الى دوتك مروس بردداللار) ك ديب يوركى ك دريع مطلح أبيا جاست كار سراى دوتك كدر بيع دون والميكاران دركتن دالمي أركتين كى شماشت اليكثرا كل وحجلا بالأكسان سكة دريتاكى جاستة كي-٣- اى دوتك ايسى 124 كتوبر 2023 - بےشروع بول كى اور 26 كتوبر 2023 كونتا م 5:00 بيتي بتد بول كى مجمران اس مدت كے دوران كى جمى دقت اينا دون ال كے یں ۔ ایک بار کی رکن کی طرف سے قرار دادے دو من ڈالے کے بعد دات بعد میں اے تبدیل کرتے کی امیازت کی معد کی ۔

۵. بوگاتو کی

اور دی گی ریگاز مند کے مطابق پر انجی قارم ڈی ترانا ہوگا۔ (۱۱۱) - پر انجی قارم در(2) افراد جن کے مہم سیچا در CNIC نیبرز قارم پر فدکور ہوتے سے کوای شدہ ہوتے ۔ (۱۱۱) - تطلیقل دوزادہ پر انجی کے CNIC یا سیورٹ کی معد قد نقول رہا کی قارم کے مراد ڈی ترانا ہوگی۔ (۱۷) - پر آئی ۱۰ مالاس کے دقت اینا اسل CNIC یا سیورٹ میں کر سے کا ایک ۔ (۷) سامورٹ کار نوریٹ ادار سے دورڈ آف ڈائز کیٹرز قرارہ ایک رہار معد قدون راحکار کی ہوتی کو یا کی قارم کے دیکھی کر ان میں کا ان کا میں کا کار میں کا کا اور کی

۳. ایکوش شورتی که از سیصالاند میدش کی ترسل اختلا (چونیاں) المیلڈ کے صعن داران کمی کے 27 دیر MGM میں مالاند ، پرش انتول محاسب شد وسالاند مسالان احلام کی تو کم وادر کمی کی و تکر سطورات الانڈی شکل کی ایجا سے تاذی روی وی دی روایش این کے ذریعے ترسل کی اپنی دختا مندی کی منظوری دے بیکے جی یے صعف داران شکوصول کر ناچا جے ہوں کمی سکراری رشیئر رہزار کو سالاند مید شد وادر کمیتی کی درید سالان پر می و تران جو ند کو تک مطالبہ می ندگور وبالا دستان بات ایک طلب کے ایک بلند کہ این میں شدہ اور کمیتی کی درید سالان میں ایک سال کر این ا کر ناچا ہے ہوں سے درخواست خار سالاند میں سند میں کر سے کی یہ صوری درید اند میں در ان جو ندگو و بالا و سالا کر کن کر ناچا ہے ہوں سے درخواست سے کہ سالاند میں سند شدہ اور کمیتی کی درید سالان جو سالاند روز ان کھر کر اور کانی صح

٣- والاي المرضى بوان كينزا يك كى بدونزى دورى مى، كمان كى بيذاب كم كن كم الأم مشتر كمان 10 ك الك المد كمان والمرض كمانى المكان تحق ت المان مى الرائ ك كى المان المكن كى بعال مى الرائ ك كى الاي الك كى سوالت مويا كر في كان معاليه كر كتن برواج تك سوالت كا معاليه غاكور بها بعد ي شيتر وميزاد كمان عن من ما منا معال كى سوالت مويا كر في معاليه كر كتن برواج تك سوالت كا معاليه غاكور بها بعد ي شيتر وميزاد كمان من من ما منا معان ما الارت معاليه كر كتن من واج تك سوارى تاريز كن من تك ما الا مراك المان ما الارد ميان من مويا شد واد ما منا معان من كان معاليه كر كتن معالية كر من معان معاليه غاكر ومان كر ميزاد كرد ومان كمان من مويا شد وادر كمن كى ورب محكور فيزاية المجالي كمان تك يا كن من المان من تاريز كن من في مويا يون كن ما وراك مي مول كيا بواست كان محكور من حالية المراف كر كان ترك المن الذي بي "ك كر طرف مندون منا 200 كم بوارى كردوا 200 كم بولى كان والم معالي تحق معالي ترفي معان وراك ك محكور من حالية المحكول تحقيق المنان من في من كر طرف مندون من خاص المان كردوا 200 كم بولى كان المان كمن معالي تحق والمحاسلة شريم المان مند فراد كان مي ترق من من ترك كر لم ولم يونك كى مولي كان معالي تحق معالي تحق منان كردون والك المان من حالي المان من يون بي كردوا يك الم معمون (مان وراجان من المراك) واجان من هذا معالي من المحال المان والك الم الم الى كماني كماني كردوا كردوا كر الم معمون (مان وراجان من المراك) واجان من المان معالي من الم الم الم المرا الم الى كماني كماني تحق بوتى بي كردوا يك الم معمون (مان وراجان من المراك) واجان من الم الم المن المراح ال

الأشكل الإركي	Alter	حسس کی تھاد	לגיל ואר CDC/ אינ לא	CNIC	16,000

مر AGM في المركز 12023 1 2023 من حالات المركز AGM المراجع المركز المركز المركز المركز المركز المركز المركز الم

حزید قرار پایاب که بورد کی طرف سے ان کین وین کوصص داران کے ذرائید منطور شدہ مجما جائے گا اور الحکے سالاند اجلاب عام میں ان کی باشا جلدتو یتن کا منطوری کے لیے تصلی داران کے سامنے رکھا جائے گا۔

 $M^{*} \tilde{\mathcal{G}}$

 \mathcal{A}

2023 7 106 20

بحكم بورڈ وأشريقاروتي 32635

ا رصم یکلی تنایوں کا ہندش سالا نہ اجلاس عام میں شرکت کے لئے کمینی کی صص یکلی کن بین از 20 کتر یہ 2023 کا 2023 کا تو 2023 (متحمول دانوں ایم) کے لئے ہندر جی گی ۔ یہ بی ای ایس سنتینیاں ، جو کمینی کے شیئر رہمزار، سیمرز مید مجمد البطی کا بین ایک ایک ایک ایک ایک کے ہندر جی گی ۔ یہ بی ای ای ایس مستینیاں ، جو کمینی کے شیئر رہمزار، سیمرز مید مجیدالیوی ایٹ (یہ انیویت) لوٹٹہ انکی ایک ہاتوں ہوں ، 19، کو 11 کتر موسول ہوں گی وہی اجلاس میں اشرکت کے متصد کیلیے ہر دقت تھور ہوگئی ۔

۲. مالان اجلامی عام می شرکت اجلامی قواعی شرکت اور وحد استفادا الی تجراحیات می شرکت اور وحث است کیلیک این یواست شرکت اور وحد سند کیلیک کی دیگر تجرا کوایتا پر اکمی مشرر کر سکتا ہے۔ یا قاعد و مواور اعلام مدور اکمی تشکر رفی کے قدم کمیٹی کے دعن وادفتر پر اجلاس کے انتقاد کے وقت ہے کم الی کو ایک میں کی دیگر میں افرامی اکا تریک میں زرائی کی دغیرا جذا تک کی کمیں آفت ہے کہ مان ماہ دوران افرامی کا تیک انداز است میں است ک

الله ساجلان شی ترکمت کیلیے: ۱) سعود صافراد الکاؤن دولار با سب الکاؤن مولار اوالی میں کی توریز کردپ الکاؤن میں میں اورا کی رجز بشی تصید مصد گالیفو سرمطابق ب اواج رہ کو اجلاس شی ترکمت سک دقت ابتا اس کی بیزار زاقوی شاتق کار (CNIC) با اس پاسپورٹ دکھا کرد پی شادشت اور کرنا ہوگی۔ ۱۱) سعود ستکار می رہنداد ارد کی آمراد کا تک رامد معنا مزد سے نمون دہندا اجلاس سک دقت میں کرنا ہوتھ (اگر پہلے میافش کی کے کہ) ر

ب - پراکسیو تقرری کیلیے: (۱) - به مورت افراد، اکالات الاقات الاقارة الاقل شن کی تکیور فیزگردپ اکالات می جن ادرا کی د جنریش تکمیلات مریکایشور کے مطابق اپ اداجی، کو

نٹار(چونیاں) لینڈ

اطلاع يرائ مالانداجلا تياعام

بذريونوش بدامطلح كيامات ب كدانناط (يونيان) لمولند ت تصف داران كا35 دان ساكاندا جلاس حام برندم و دفتر Q-31 بالجرك ساله الابورش 27 اكتر بر 2023 كوكن 10:00 سبته در خال في امودكي الجام دي كيلني منعقد بوكار.

عام امور: ۱۹۷۶ کو 2022 کوشند کوران این بلای عام کی کارردانی کی توثیقی کرنا. ۱۹٫۵۵ جوان 2023 محکنہ سال کیلئے کیفی سرکناس شددا لگ اور شتر کہ مالی حسابات معدان پریکس آعماء ہویاس اور چیز مین رپادش کی دصولی قورد فوض اور شقوری و یا۔ ۱۴٫۵ میں کا تقریر اور ان سے مشاہر دکا قیمین کرنا۔ ارکان کو صلح کیا جاتا ہے کہ آن اور مجلس آعماء میں سے اور چیز میں رپادش کی دصولی قورد فوض اور شقوری و یا۔ ۱٫۵۰ میں کا تقریر اور ان سے مشاہر دکا قیمین کرنا۔ ارکان کو صلح کیا جاتا ہے کہ آنا اور مجلس آعماء سے سرکن کی اور

۵-30 جن 2023 کوشم ہوئے والے سال کے لیے متعانہ فریقوں کے ساتھ کیے تھے لین وین کی قوشتی اور مطوری کے لیے دوریاد فرار اور اور کو میں کے ساتھ باس سے بغیر پائی کرہ:

قرار پایا بے کہ حملت قریقین کے ساتھ لیمن دین جیسا کہ الگ مالی صابات 30 جرن 2023 تلتمہ سال کے ڈٹ نیسر 38 میں مات کے میں اوکینیزا یک 2017 کی دخد (3)134 کے توجہ اوق حک کیان میں کلی دیکھائے کے میں کی قریشی اور علوری دی جاتی ہے۔

۳. تجلس تلما دکو30 جزن 2024 کوئٹم ہونے والے مال کے لیے مطلق قریش کے ساتھ لین وین کی منظوری کے لیے درج قری تسوسی قرار دودکوڑ مم کے ماتھ ہات ۔ کے بطیر منظور کرنے کے لیے باد مقیار ہاتا:

قرار پایا کرکلس نلما، 30 جرن 2024 کولتم ہوئے واسلے مالی سال کے لیے انتزادی متعد سے کی بنیاد پر متعند فریش کے ساتھ کیے جانے والے لین وین کی متحدی ویے تے میزدیں۔

INVESTORS' EDUCATION

In pursuance of SRO 924(1)/2015 dated September 9th, 2015 issued by the Securities and Exchange Commission of Pakistan (SECP), the following informational message has been reproduced to educate investors:



Key features:

aliana periode angle da

- C Licensed Entities Verification
- m Scam meter*
- 🛤 Jamapunji games"
- I ax credit calculator*
- Company Verification
- Insurance & Investment Checklist
- *? FAGs Answered



www.jamapunji.pk

Be aware, Be alert,

Learn about investing at

- (based on live feed from KSE)
- Knowledge center
- Risk profiler*

Be safe

- Financial calculator
- Subscription to Alerts (event notifications, corporate and regulatory actions)
- Jamapunji application for mobile device
- Online Quizzes

amapunji pk Bjamapunji pk

"Mobile page are the could be by download by policity and insidence





Charles and the day





31-Q, Gulberg II, Lahore 54660, Pakistan Phone +92 42 35761730-9, Fax +92 42 35878696-7 Email: info@nishat.net www.nishat.net www.facebook.com/NishatChunianGroup