

# ANNUAL REPORT **2023**



# Table of Contents

# COMPANY PROFILE

	Company Information
03	Vision & Mission Statement
04	Core Values
05	About Us
06	Business Philosophy

# CORPORATE GOVERNANCE

07	Chairmans' Review
80	Chairmans' Review (Urdu)
09	Directors' Profile
10	Directors' Report
21	Directors' Report (Urdu)
22	Statement of Compliance with Code of Corporate Governance
25	Pattern of Shareholding

# KEY PERFORMNANCE INDICATORS

27	Performance Indicators
28	Key Financial Data
29	Graphical Representation
30	Vertical Analysis
31	Statement of Wealth Generation & Distribution
32	Six Years at a Glance

# FINANCIAL STATEMENTS

34	Review Report to the Members on Statement of Compliance
35	Independent Auditors' Report
40	Statement of Financial Position
42	Statement of Profit or Loss
43	Statement of Comprehensive Income
44	Statement of Changes in Equity
45	Statement of Cash Flows
46	Notes to the Financial Statements
123	Notice of Annual General Meeting
143	Notice of Annual General Meeting Urdu
144	Bank Mandate Letter u/s 242
146	Notice to Shareholders u/s 244
148	Form of Proxy

# Company Information

#### **Board of Directors**

Mr. Khalid Bashir (Chairman)

Mr. Adil Bashir

Mr. Ahsan Bashir

Mr. Humayun Maqbool

Ms. Maheen Hisham Adamjee

Mr. Mohammad Igbal

Mr. Shams Rafi

#### Chief Executive Officer

Mr. Nadeem Magbool

#### Chief Financial Officer

Mr. Naeem Sheikh

#### **Audit Committee**

Mr. Shams Rafi (Chairman)

Mr. Humayun Maqbool

Mr. Ahsan Bashir

#### HR & R Committee

Ms. Maheen Hisham Adamjee (Chairman)

Mr. Nadeem Magbool

Mr. Ahsan Bashir

Mr. Adil Bashir

#### Risk Management Committee

Mr. Humayun Maqbool (Chairman)

Mr. Nadeem Magbool

Mr. Ahsan Bashir

#### Share Registrar

Corptec Associates (Pvt.) Ltd. 503-E, Johar Town, Lahore

#### **Auditors**

Riaz Ahmad & Co. Chartered Accountants

#### Company Secretary

Mr. Shahzad Nazir

#### Bankers

Allied Bank Limited

Habib Bank Limited

MCB Bank Limited

National Bank of Pakistan

MCB Islamic Bank Limited

United Bank Limited

Habib Metropolitan Bank Limited

Samba Bank Limited

FINCA Microfinance Bank Limited

Meezan Bank Limited

Bank Alfalah Limited

#### Registered Office

7-B-III, Aziz Avenue, Gulberg-V, Lahore

+92-423-5760379, 35760382 Ph:

Fax: +92-423-5760376 Email: info@suraj.com

Web: www.suraj.com

#### **Project Locations**

Nooriabad, District Dadu, Sindh.

Kotla Kahloon, District Nankana Sahib, Punjab.

Bhaikot, Rawind, District Lahore, Punjab.



### Vision & Mission Statement

### VISION

To be a leading textile enterprise with global aspirations, effectively pursuing multiple growth opportunities, maximizing return to the stakeholders, remaining socially and ethically responsible.

### MISSION

We are committed to become a premier manufacturing organization in the textile industry maintaining market leadership in the present business and diversifying / integrating into value added projects with the goal of maximizing returns for all stakeholders.

### Core Values

We take pride in adhering to ethical business practices and in being an upstanding corporate citizen. We respect our people and endeavour to provide them ceaseless opportunities to realize their full potential. We recognize our responsibility to our stakeholders, communities and nation. At Suraj we never forget what we stand for.

At Suraj we seek uncompromising integrity through each individual's effort towards quality products for our customers, maximizing returns to the shareholders and sizable contribution to the national exchequer. Our business success is dependent on trusting relationships. Our reputation is founded on the integrity of the Company's personnel and our commitment to the principles of:

#### PASSION FOR CUSTOMER

Build positive relationships through outstanding service with each interaction.

#### **EXCELLENCE**

Exceed expectations and take intense pride in everything you do everyday.

#### **INNOVATION**

Imagine what is possible. Foster creativity that challenges constraints and drives progress.

#### INTEGRITY

Uphold the highest ethical standards and promote trust and respect.

#### LEADERSHIP

Have the courage to rise above challenges, to work through adversity, and inspire others.

#### **TEAMWORK**

Consistently demonstrate an unselfish commitment to working with others to create a collaborative culture.



### About Us

#### **PROFILE**

Established on December 18, 1984, Suraj Cotton Mills Limited stands as a prominent public limited company listed on the Pakistan Stock Exchange. With a steadfast commitment to manufacturing and trading top-notch yarn and woven fabrics, our legacy speaks volumes of dedication, growth, and quality. Our journey began in 1985 when we launched our spinning project at Nooriabad, which commenced commercial production in 1986. Today, this unit boasts 24,576 spindles, producing yarns ranging from 10/1 cd to 30/1 cd, high-end combed yarns, and spandex yarns for weaving.

In 1990, we expanded our footprint by establishing our second spinning unit at Shahkot. Undergoing continuous modernization and expansion, its current capacity stands impressively at 43,000 spindles specializing in fine count yarns ranging from 40 combed to 130 combed. Our growth continued as we introduced a weaving unit in Shahkot in 1994. Equipped with advanced machinery and wider width Air Jet looms, this unit produces over 12 million meters of grey cloth annually. By 2003, with the addition of another 120 Air Jet looms, we increased our capacity to 28 million meters.

2006 marked another milestone as we acquired a spinning unit in Raiwind, Punjab, further enhancing our production capabilities. This unit underwent expansion in 2017, increasing its capacity to 55,000 spindles. Our commitment to excellence was once again reaffirmed in 2022 when we inaugurated our fifth production facility in Shahkot, a weaving unit equipped with 154 wider width Air Jet Looms.

With a robust presence in both domestic and international markets, Suraj Cotton Mills Limited has fostered enduring relationships with customers and suppliers alike. As we forge ahead, our focus remains unwavering on enriching investor values and cementing our industry footprint.

# **Business Philosophy**

#### **Our Business**

We are a manufacturing organization operating integrated spinning and weaving facilities in textile industry and our end products are sold to international and national customers.

#### Vision of Future Business

We are committed to become premier manufacturing organization in the textile industry maintaining market leadership in the present business and diversifying into value added projects with the object of maximizing returns for all the stakeholders.

#### Our Strengths

We have made pioneering efforts in development of new products which has enabled us to emerge as a market leader. This together with an innovative and professional management style has helped us to build a strong and financially sound base.

### Our Strategy

We are determined to convert our vision into reality by using innovation to create a market niche for our products and by investing in facilities, people, systems and new technology, diversification into value addition and improvements in productivity and service to customers.

We shall aggressively exploit new markets by drawing strength from our corporate image and by promoting a culture that encourages initiatives at all levels of decision making.

#### Our Values

- We take pride in adhering to ethical business practices and in being a good corporate citizen.
- We respect our people and endeavor to provide them opportunities to realize their full potential.
- We recognize our responsibility to our stakeholders and society.



### Chairmans' Review

I am pleased to present the Chairman's Review Report of the company for the year ending 30 June 2023.

#### The Economy

During the period under review, the economic situation in Pakistan remained difficult with high inflationary pressures and a depreciating currency. This led the State Bank of Pakistan to tighten its monetary policy and the policy rate has witnessed a very large increase. Industrial growth remained adversely affected and exports continued to decline month on month. The contribution of home remittances has also declined leading to further pressure on the currency.

Energy prices and availability continued to be a challenge which affected the export industries negatively. During the year, Pakistan's cotton output turned out to be close to 5 million bales, in a large part, the effect of the devastating rains and flooding. The country's foreign exchange reserves continued to decline and the trade deficit remained high. Going forward, imports, inflation and currency devaluation will remain key challenges. Due to these factors, investor confidence remained weak and this was reflected in a lackluster performance by PSX throughout the year.

#### Corporate Governance

Suraj Cotton complies with all material requirements set out in the Companies Act, 2017 and the Listed Companies (Code of Corporate Governance) Regulations, 2019 with respect to the composition, procedures and meetings of the Board of Directors and its committees. As required under the Code of Corporate Governance, an annual evaluation of the Board of Directors of (the "Board") of Suraj Cotton Mills Limited (the "Company") is carried out. The purpose of this evaluation is to ensure that the Board's overall performance and effectiveness is measured and benchmarked against expectations in the context of objectives set for the Company. Areas where improvements are required are duly considered and action plans are framed.

The overall performance of the Board measured on the basis of approved criteria for the year was satisfactory.

 Diversity and Mix: The Board members effectively bring the diversity to the Board and constitute a mix of executive, non-executive and independent directors. All BOD members were involved in all key matters and decisions of the Board.

- Engagement in Strategic Planning: Board has a clear understanding of the stakeholders (shareholders, customers, employees, vendors, Society at large) whom the Company serves. The Board has a strategic vision of how the organization should be evolving over the next three to five years. Further, the Board has spent sufficient time on Strategy formulation and it has set annual goals and targets for the management in all major performance areas.
- Diligence: The Board members diligently performed their duties and thoroughly reviewed, discussed and approved business strategies, corporate objectives, plans, budgets, financial statements and other reports. It received clear and succinct agendas and supporting written material in sufficient time prior to board and committee meetings. The board met frequently enough to adequately discharge its responsibilities.
- Monitoring of organization's business activities:
   The Board remained updated with respect to achievement of Company's objectives, goals, strategies and financial performance through regular presentations by the management, internal and external auditors and other independent consultants. The Board provided appropriate direction and oversight on a timely basis.
- Governance and Control Environment: The Board has effectively set the tone-at-the-top, by putting in place transparent and robust system of governance. This is reflected by setting up an effective control environment, compliance with best practices of corporate governance and by promoting ethical and fair behavior across the company.

Finally, I would like to express my gratitude to all the shareholders for their continued trust and confidence in the Company. The Board joins me in thanking all members of the SCML team for their unwavering support and dedication to the Company. We remain confident to weather these difficult times and are confident that with our emphasis on effective management we will be able to maximize shareholder value.

#### Khalid Bashir

Chairman

# چيئر مين کا جائزه

30 جون2023ء کوختم ہونے والے سال کے لئے تمپنی کی جائزہ رپورٹ پیش کرنامیرے لئے باعث مسرت ہے۔

اقتصادي حائزه

زیر جائزہ مدت کے دوران ، پاکتان کی اقتصادی صورتحال بلندا فراط زر کے دباؤاور کرنسی کی تدرمیں کی کے باعث مشکل رہی ۔ کیونکداسٹیٹ بینک آف یا کتان نے اپنی مانیٹری یالیسی کو بخت کردیااور پالیسی ریٹ میں بہت زیادہ اضافید کیھنے میں آیا صنعتی نمو ہُری طرح متاثر رہی اور برآ مدات میں ماہ بدماہ کی ہوتی گئی۔ ہوم تر سیلات زرمیں بھی کی آئی جس کی وجہ سے کرنسی پرمزید د باؤیرا ہے۔

توانائی کی قبتیں اور دستیابی ایک چیلنج رہاجس نے برآمدی صنعتوں پرمنفی اثر ڈالا سال کے دوران یا کستان میں کیاس کی پیداوار 50 ملین گانٹھوں کے قریب رہی ،جس کا ایک بڑا حصہ تناه کن بارشوں اورسیلاب کی نظر ہوگیا۔ ملکی زرمبادلہ کے ذخائر میں مسلسل کی اورتجارتی خسارہ زیادہ ریا۔ مستقبل میں، درآ مدات،افراط زراورکرنبی کی قدر میں کی اہم مشکلات رہیں گی۔ان عوامل کی وجہ سے سر مایپ کاروں کا اعتاد کنر ورر ہااوراس کی عکاس PSX کی سال بھر کی ناقص کارکر دگی سے ہوتی ہے۔

سورج کاٹن بورڈ آف ڈائر کیٹرزاوراس کی کمیٹیوں کی تشکیل،طریقہ کا راورا جلاسوں کےسلسلے میں کمپینزا یکٹ،2017اورلٹ کیپینز ( کوڈ آف کارپوریٹ گورننس )ریگولیشنز ،2019 میں طےشدہ تمام مادی تقاضوں پڑمل کرتی ہے۔کوڈ آف کا<mark>رپوریٹ گون</mark>نس مےمطابق ،سورج کاٹن ملزلمیٹٹر ("سمپنی") کے بورڈ آف ڈائر بکٹرز ("بورڈ") کی سالانتشخیص کی گئی ہے۔ اس تشخیص کا مقصد بورڈ کی مجموع کارکردگی اور کامیا بی کی پیائش اور کمپنی کے لئے طےشدہ مقاصد کے تناظر میں تو قعات کے مطابق معیار پر پورااتر نے کویقینی بنانا ہے۔جن شعبوں میں بہتری کی ضرورت ہےان بیرمناسب غوروخوض اورا یکشن پلان تیا<mark>ر ک</mark>یا گیاہے۔

سال کے لیےمنظورشدہ <mark>معیار کی بنیادیریہائش کی گئی بورڈ کی مجموعی</mark> کارکرد گی تسلی بخش تھی۔

﴿ تنوع اورکس: بورڈ کےاراکین مؤثر طریقے سے بورڈ میں تنوع لاتے ہیں اورا گیزیکٹو، غیرا گیزیکٹواورآ زادڈ ائر کیٹرز کامرکب تشکیل دیتے ہیں۔تمام BOD ممبران بورڈ کے تمام اہم معاملات اور فیصلوں میں شامل تھے۔

﴿اسٹریجُک منصوبہ بندی میںمشغولیت:بورڈ کواسٹیک ہولڈرز (شیئر ہولڈرز ،صارفین ،ملاز مین ،وینڈ رز ،بڑے پہانے پرسوسائٹی ) کی واضح تفہیم ہےجن کی کمپنی بیروی کرتی ہے۔ بورڈاسٹر یجُّب و<mark>ژن</mark> رکھتا ہے کہا گلے تین سے یا بچ سالوں میں تنظیم کوئس طرح تیار ہونا چاہئے ۔مزید برآں ،بورڈ نے حکمت عملی کی تشکیل پرکافی وقت صرف کیااوراس نے کارکردگی والے تمام اہم شعبوں میں انتظامیہ کے لیے سالانہ مقاصدا دراہداف مقرر کیے ہیں۔

🦠 مستعدی: بورڈ کےارا کین نے تندہی کے ساتھا بینے فرائض سرانجام دیئے اور کاروباری حکمت عملیوں، کارپوریٹ مقاصد،منصوبوں، بجٹ، مالیاتی گوشواروں اور دیگررپورٹس کااچھی طرح سے جائزہ، تبادلہءخیال کیااورمنظوری دی۔اسے بورڈ اور کمیٹی کے اجلاسوں سے کافی وقت پہلے واضح اور جامع ایجنڈ ااورمعاون تحریری موادملا۔ بورڈ نے اپنی ذیمدداریوں کومناسب طریقے سےادا کرنے کے لیےا کثر اجلاس کئے۔

🗞 تنظیم کی کاروباری سرگرمیوں کی نگرانی:بورڈ انتظامیہ،اندرونی اور بیرونی آؤیٹرزاوردیگرآ زادمشیران کی طرف سے با قاعدہ پیشکشوں کے ذریعے کمپنی کے مقاصد،امداف، حکمت عملیوں اور مالیاتی کارکردگی کے حصول کے حوالے سےاپ ڈیٹ رہا۔ بورڈ نے بروقت مناسب مدایات اورنگرانی فراہم کی۔

🔷 گورننس اینڈ کنٹرول ماحول: بورڈنے شفاف اورمضبوط گورننس کا نظام قائم کر کےمؤثر طریقے سےٹون ایٹ دی ٹاپ طے کیا ہے۔ یہایک مؤثر کنٹرول ماحول قائم کرنے ، کارپوریٹ گورننس کے بہترین طریقوں کی تعمیل اور پوری کمپنی میں اخلاقی اور منصفانہ روید کوفروغ دینے سے ظاہر ہوتا ہے۔

آخر پر ، میں تمام ثیئر ہولڈرز کا کمپنی پرمسلسل اعتاد اور بقین کے لیےشکر بیادا کرتا ہوں۔ بورڈ SCML ٹیم کے ہررکن کا کمپنی کی مسلسل مدداورکگن کا بھی شکر گز ارہے۔ہم معیاری مصنوعات پیدا کر کےاورا پیز حصص یافتگان کوقابل ذکرمنافع دے کرانڈ سٹری میں قیادت حاصل کرنے کے لیے پُرعزم ہیں اوراللہ تعالیٰ سے دعا گوہیں کہ وہ ہماری آئندہ کی کوششوں میں برکت ڈالے۔

> خالدبشير (چیئر مین)



### Directors' Profile

Mr. Khalid Bashir

Director (Non-Executive)

Joined Board:

1998

Chief Executive: Director:

Shams Textile Mills Limited The Crescent Textile Mills Limited

Premier Insurance Limited

Mr. Nadeem Maqbool

Chief Executive Officer

Joined Board:

1984

Director:

Premier Insurance Limited Crescent Fibres Limited

Premier Financial Services (Pvt) Limited

Mr. Adil Bashir

Director (Executive)

Joined Board: 2015

Director:

Shams Textile Mills Limited Crescent Powertec Limited

Mr. Ahsan Bashir

Director (Executive)

Joined Board:

1994

Chief Executive & Director:

Director:

Crescent Powertec Limited Premier Insurance Limited

Service Industries Limited

Mr. Humayun Maqbool

Director (Non-Executive)

Joined Board:

Director:

Crescent Fibres Limited

Ms. Maheen Hisham Adamjee

Independent Director

Joined Board:

2022

Mr. Mohammad Iqbal

Director (Non-Executive)

Joined Board:

2010

Chairman & Director:

Acme Mills (Pvt.) Limited

ICon Global (Pvt) Limited

Mr. Shams Rafi

Independent Director

Joined Board:

Director:

Director:

Jubilee Spinning & Weaving Mills Limited

On behalf of the Board of Directors, I am pleased to present the operating and financial performance of the company for the year ended 30 June 2023.

#### Overview

During the year under review, your company faced many challenges which resulted in a reversal of the positivity of the previous year. The declining demand for textiles coupled along with a manifold rise in operating costs due to higher financial charges, rapid depreciation of the Pakistan rupee and other inflationary pressures led to a negative bottom line. This trend had been visible towards the end of the corresponding period and became exacerbated during the current year. Part of the problem lay with a recession in the world but primarily it was the domestic factors which influenced our performance. The company posted a net loss of Rs. 412.278 million, with a (Rs. 9.3) per share earning. These results are a reflection of the factors outlined above.

#### **Business Performance**

In the year under review the company achieved revenue of Rs. 18.86 billion, a decrease of 20 % over the corresponding period. The main factors influencing this decline were lower demand and lower prices for our products,

#### Financial Performance at a glance

The financial performance of your company for the fiscal year ended June 30, 2023 as compared to last year is presented below:

Brief Income Statement	2023	2022	% Change
		(PKR in Million)	
Sales	18,860	23,500	(19.75%)
Gross profit	457	4,684	(90.22%)
Operating profit	205	3,932	(94.80%)
Financial cost	(320)	(213)	49.54%
(Loss) / Profit before taxation	(115)	3,718	(103.10%)
Taxation	(297)	(928)	(68.01%)
Net (Loss) / Profit	(412)	2,790	(114.77%)
Earnings per Share (EPS)	(9.29)	62.89	

#### **Gross Profit**

In the year under review the company's revenue has decreased from Rs. 23.5 billion to Rs.18.86 billion, a decrease of 20% over the corresponding period

Your company has achieved gross profit margin of 2.43% for the fiscal year under review as compared to 19.93% last year and this decrease is mainly attributable to curtailed operations along with low demand

#### **Operating Expenses**

For the year under review, Distribution costs decreased by 13% due to lower commission expenses on decrease sales volume as compared with previous year. Pattern of Administrative expenses was largely even during the year except for general inflation. Decrease in Other Expenses is on account of non-provisioning of WWF and WPPF due to loss sustained during the year.



#### **Finance Cost**

For the year under review, the financial charges increased by almost 50%. This increase occurred due to an increase in the policy rate and additional borrowing to finance higher inventories of raw materials and finished goods increasing short term borrowing.

#### **Net Loss**

Your company earned Loss Before Tax of Rs. (115) Million during the current fiscal year, as compared to a profit of Rs. 3,718 Million reported last year. Similarly, company posted an after-tax loss of PKR (412) Million.

#### Earnings Per Share (EPS)

Earnings per share (EPS) of your company for the fiscal year ended June 30, 2023 stood at (9.29) as compared to 62.89 (restated) in the corresponding period.

The Breakup value per share for the year ended June 30, 2023 is Rs. 243.3 (2022: Rs. 257.90).

#### Dividend & Appropriation

Considering current capital and equity investment plans; the Board has proposed a final cash dividend of Rs. 1 per share and stock dividend of 10 shares for every 100 shares subject to approval of shareholders in upcoming Annual General Meeting scheduled to be held on October 27 2023. This approach remains in line with your company's commitment to consistently provide sustainable returns to the shareholders.

#### Corporate Social Responsibility (CSR)

Your Company has a proven history and track record of its strong commitment for the improvement of society and communities in which it operates. The primary focus of your company remains in the education sector, health, community development, women empowerment and environment conservation. In current fiscal year your company has donated Rs. 11.56 Million for various charitable purposes and community development

#### **Environmental Footprint**

Suraj Cotton Mills has always adhered to its principals towards the conservation of the environment in every sphere of its operations. With an effort to further highlight the importance of environment preservation and being a responsible corporate citizen, the company continued with its tree plantation drive in and around its manufacturing sites and has a considerable attention towards environment protection.

We believe in responsible consumption of the valuable water resources and make a concerted efforts to reduce its usage. Through installation of RO plants at our production facilities we ensure conservation of water and simultaneously provision of clean water to our employees round the clock. By using our expertise, we at Suraj Cotton remain committed to manage our water usage in an efficient and sustainable manner to support in improvement of access to clean water for communities, wherever possible. We make efforts to restore natural water cycles, benefiting multiple aspects of our value chain and the people and communities we serve.

#### Risk Management

Various risks are being faced by the company and summarized as follow along with mitigating strategies.

#### Strategic Risks

The strategic risks such as critical availability of gas, electricity and alternate fuels for power generation, and changes in domestic competitive scenario are being continuously monitored. The Company's expansion plans and growth targets are revisited with changing market situation. Changes in macro-economic indicators, inconsistent / arbitrary changes in Government Policies and significant increase in natural gas, electricity and other fuel prices making cost of production substantially higher are also being closely monitored & duly considered. Appropriate mitigation strategies are formulated to reduce the impact of these risks to an acceptable level.

#### Operational Risks

Business continuity and disaster recovery plans are in place to ensure that continuity in production and sales operations; in case of major failures and outages to ensure continuity, sustainability and avoid any disruption to the business. Raw material sourcing, adequate segregation of duties, self-sufficiency in power generation at our plants, efficient supply chain and logistic operations have enabled us to mitigate operational risk to an acceptable level.

#### Financial Risks

One of the major financial risks is the fluctuation of the exchange rate and adverse movements can directly affect our raw material costs and also lead to a rise in manufacturing costs. The Company is aware of this situation and monitors such movements carefully to ensure minimum shocks. Strict financial discipline, cash flow management and investment of available funds in best possible avenues aid us in minimizing Financial Risks.

#### Compliance Risks

Due to effective compliance with laws and regulations and transparent financial reporting framework, compliance risk posed to the Company remains low. The Board promotes risk management and compliance culture in the Company. Litigation risks involving significant cases against the Company are handled through reputable Law firms with specialized expertise wherever required.

#### Code of Corporate Governance

The Directors of your company are aware of their responsibilities under the Listed Companies (Code of Corporate Governance) Regulations 2019. Your Company has undertaken all necessary steps to ensure Good Corporate Governance and compliance of the Code and we confirm the following:

- The financial statements, prepared by the management of the Company, present fairly its state of affairs, the result of its operations, cash flows and changes in equity.
- Proper books of account of the Company have been maintained.
- Appropriate accounting policies have been consistently applied in preparation of financial statements and accounting estimates are based on reasonable and prudent judgment.
- International Accounting Standards, as applicable in Pakistan, have been followed in preparation of financial statements and any departure there from has been adequately disclosed and explained.
- The System of Internal Control is sound in design and has been effectively implemented and monitored.
- There are no significant doubts upon the company's ability to continue as a going concern.



- Statement of pattern of Shareholding has been included as part of this Annual Report.
- There has been no material departure from the best practices of corporate governance.
- All the statutory payments on account of taxes, duties, levies and charges have been made except those disclosed
  in financial statement.

#### Meetings of the Board of Directors

Board of SCML comprise of 7 (Male) and 1 Female Directors. The composition of Board is provided below along with number of meetings attended by each director during the year:

Sr. No.	Category	Name	Meetings Attended
1	Independent Directors	Mr. Shams Rafi	04
1.	naependent birectors	Ms. Maheen Hisham Adamjee	04
		Mr. Khalid Bashir (Chairman)	04
2.	Non-Executive Directors	Mr. Humayun Maqbool	04
		Mr. Mohammad Iqbal	04
		Mr. Nadeem Maqbool (Chief Executive Officer)	04
3.	Executi <mark>v</mark> e Directors	Mr. Ahsan Bashir	03
		Mr. Adil Bashir	04

#### Directors' Remuneration

The Board of Directors has devised a directive for determination of remuneration. Its salient features are stated as follow:

- The company will not pay any remuneration to its Non-Executive Directors except as meeting fee for attending the Board and its Committee Meetings.
- The remuneration of directors & meeting fee for attending meeting of the Board of Directors or its Committees shall from time to time be determined and approved by the Board of Directors.
- The remuneration of Directors is paid as approved by the Board of Directors. The remuneration package is designed to attract suitable candidate and talent on the Board.

A Director is provided or reimbursed for all travelling, boarding, lodging and other expenses incurred by him for attending meetings of the Board, its committees and General Meetings of the company.

#### **Audit Committee**

The Board of Directors in compliance to the Code of Corporate Governance has established an Audit Committee and the following directors are its members. Three audit committee meetings were held:

Sr.No	Name of Members	Meetings Attended
1.	Mr. Shams Rafi (Chairman)	04
2.	Mr. Humayun Maqbool	03
3.	Mr. Ahsan Bashir	04

However, leave of absence was granted to the members who could not attend the meeting(s) due to preoccupations.

#### Human Resource, Nomination & Remuneration Committee

The Board of Directors in compliance to the Code of Corporate Governance has established a Human Resource, Nomination & Remuneration Committee and the following directors are its members:

Sr.No	Name of Members	No. of Meetings Attended	
1.	Ms. Maheen Hisham Adamjee (Chairperson)	01	
2.	Mr. Nadeem Maqbool	01	
3.	Mr. Ahsan Bashir	01	
4.	Mr. Adil Bashir	01	

#### Adequacy of Internal & Financial Controls

The Board of Directors have fulfilled their responsibility of adequacy of internal controls and has established an effective system of Internal & Financial Controls that ensure:

- Effective and efficient conduct of operations
- Safeguarding company assets
- Compliance with applicable Laws and Regulations
- Reliable Financial Reporting.

The independent Internal Audit Function of Suraj Cotton Mills Limited is outsourced to M/s KPMG Taseer Hadi & Co. Chartered Accountants that regularly appraises and monitors the implementation of Standard Operating Procedures and respective financial controls.

Internal Audit reports are presented to the Audit Committee quarterly, as per approved Annual Internal Audit Plan. Accordingly, the Audit Committee reviews the effectiveness of the internal control framework and financial statements in its meetings.

#### **Auditors**

The financial statements of the company for the current financial year 2022-23 were Audited by M/s Riaz Ahmad & Co. Chartered Accountants. The Auditors will retire at the end of Annual General Meeting, Being eligible, they have offered for re-appointment. The Board has recommended the appointment of M/s Riaz Ahmad & Co. Chartered Accountants as Auditors for the ensuing year, as recommended by the Audit Committee, subject to approval of the members in the forthcoming Annual General Meeting.

#### Subsequent Events

Material changes or commitments affecting the financial position of the company have not occurred between the end of the financial year and the date of this report.

#### Pattern of Shareholding

Pattern of shareholding of the Company, as required by section 227 (2) (f) of the Companies Act, 2017 as at June 30, 2023 is annexed with this report.



#### **Future Outlook**

The year under review has been a difficult one for the company, a time of cost-push inflation due to a rapidly depreciating currency and high interest rates. Most of the world remained under stress at this time as well and demand was slack at best. Exports throughout the year declined on a monthly basis and local sales were also slow in quantity and prices also declined steadily. The cotton crop output was at a historic low primarily due to adverse weather. As a consequence of this, mills were forced to cover their requirements through import. However, due to low foreign exchange reserves, letter of credit was delayed by which time the prices came down and the currency depreciated leading to large inventory losses. Raw material and finished goods inventories were also at their highest point and as the policy rate kept rising, the losses were compounded. In Pakistan the policy rate has been enhanced to exorbitant levels which has led to high costs and a negative bottom line.

The current year's cotton crop is expected to be much better than last year and early arrivals look promising. The quality parameters are also good and we hope that Pakistan's reliance on imported cotton could reduce resulting in foreign exchange savings. Although the price points of the new arrivals as well as finished goods are better, higher cost structures are proving to be an impediment. High interest rates impede industrialization and growth is essential for our economy. Job creation and foreign exchange comes from industry and for that competitive energy is a must. Recently, due to IMF strictures, the government has decided to discontinue the regionally competitive electricity tariff which has led to a very high cost of power to industry. Shortages of gas and electricity to the industry has been devastating. Whatever utilities are available are uncompetitively priced and affecting the profitability. We do not plead for subsidies but we not be subsidizing other sectors.

We urge the government to provide the industry with an enabling environment to perform effectively and in a competitive environment.

We continue our focus on improving efficiencies and productivity within the existing plants. Pakistan's equity markets continue to perform badly and unless there is an improvement on the political and economic front, we don't expect any major improvement in our investment portfolio.

#### Acknowledgements

On behalf of the Board of Directors, I would take this opportunity to thank all our partners and employees for their continued support. I would also take this opportunity to express my gratitude to the Board for their valuable insights and guidance.

Newwy2\_

Chief Executive

Director

September 26, 2023

Lahore

# مجلس نظماء کی ربورٹ

ہم حکومت سے پرز وراپیل کرتے ہیں کہ وہ صنعت کوموثر اور مسابقتی ماحول میں کارکر دگی کامظاہر ہ کرنے کے لیے سازگار ماحول فراہم کرے۔

ہم موجودہ پائٹس کےاندرافادیت اور پیداواری صلاحیت کو بہتر بنانے پراپی توجہ جاری رکھے ہوئے ہیں۔ پاکستان کی ایکویٹی مارکیٹیں بدستورخراب کارکردگی کامظاہرہ کررہی ہیں اور جب تک سیاسی اورا قتصادی محاذیر بہتری نہیں آتی ،ہمیں اینے سر ماریکاری کے پورٹ فولیومیں کسی بڑی بہتری کی تو قع نہیں ہے۔

اظهارتشكر

بورڈ آف ڈائر یکٹرز کی جانب ہے، میں اپنے تمام شراکت داروں اور ملازمیں کی مسلسل حمایت شکریادا کرتا ہوں۔ہم بورڈ آف ڈائر یکٹرز کی قابل قدربصیرت اور رہنمائی کے بھی شکر گزار ہیں۔

منجانب بورد آف دائر يكثرز

Newwwy2 (چیف ایگزیکٹو)

> لاجور 26 ستمبر 2023ء

#### SURAJ سـورج

# مجلس نظماء کی رپورٹ

موزوں داخلی اور مالیاتی کنٹرول

بورڈ آف ڈائر یکٹرز نےموزوں داخلی اور مالیاتی کنٹرولز کی اپنی ذمہ داری پوری کی ہےاور داخلی اور مالیاتی کنٹرولز کا ایک مؤثر نظام قائم کیا ہے جو یقینی ہنا تا ہے کہ:

﴾ آپریشنوں کا کارگراورمؤ ثرانعقاد۔

﴾ کمپنی کے اٹا ثوں کی حفاظت کرنا۔

﴾ قابل اطلاق قوانين وضوابط كتعميل \_

﴾ قابل اعتماد مالياتي ريور ٿنگ\_

سورج کاٹن ملزلمیٹڈ کا آزاد داخلی آڈٹمل میسرز KPMG تا ثیر ہادی اینڈ کمپنی چارٹرڈا کا وَنٹنٹس آؤٹ سورس ہے جواسٹینڈ رڈ آپریٹنگ پروسیجرزاورمتعلقہ مالی کنٹرول کے نفاذ کی با قاعد گی سے جانچ اورنگرانی کرتا ہے۔

داخلی آ ڈٹ رپورٹس سہ ماہی بنیاد پرمنظورشدہ سالا نہ داخلی آ ڈٹ بلان کےمطابق آ ڈٹ کمیٹی کےروبروپیش کی جاتی ہیں۔اس کےمطابق ،آ ڈٹ کمیٹی اپنے اجلاسوں ملیں داخلی کنٹرول فریم ورک کی مؤثر گی اور مالیاتی گوشواروں کا جائزہ لیتی ہے۔

#### آڈیٹرز

موجودہ مالی سال 23-2022ء کے لئے کمپنی کے مالیاتی گوشواروں کامیسرزریاض احمداینڈ کمپنی چارٹرڈ اکا وَئٹٹس نے آڈٹ کیا۔ آڈیٹرنسالا نہ اجلاس عام کے اختتام پرریٹائر ہوجائیں گے۔ اہل ہونے کی بناء پر،انہوں نے دوبارہ تقرری کے لئے خودکو پیش کیا ہے۔ بورڈ نے آئندہ سالا نہ عام اجلاس میں ممبروں کی منظوری سے مشروط، آڈٹ کمیٹی کی تجویز پر آئندہ سال کے لئے میسرزریاض احمد اینڈ کمپنی، چارٹرڈ اکا وَئٹٹس کو آڈیٹر کی حیثیت سے تقرری کی سفارش کی ہے۔

#### بعد کے دا قعات

مالیاتی سال کے اختیام اوراس رپورٹ کی تاریخ کے مابین کمپنی کی مالی حیثیت کومتاثر کرنے والی کوئی بڑی تبدیلیا<mark>ں</mark> یاوعد <mark>مے وقوع پذیز بہیں ہوئے ہی</mark>ں۔ حصص دا**ری کانمونہ** 

30 جون،2023 کیپنیزا یک،2017 کے سیشن(f)(2)(2) کے تحت مطلوبہ مپنی کے شیئر ہولڈنگ کانمونہ، رپورٹ ہذا کے ہمراہ لف ہے۔ مدین

### مستقتل كانقطانظر

زیرجائزہ سال کمپنی کے لیے، کرنی کی تیزی سے گرتی ہوئی قدراور بلندشرح سود کی وجہ سے مہنگائی کی لاگت کا وقت مشکل ترین رہا۔ اس وقت بھی ونیا کا بیشتر حصہ تاؤ کا شکار رہااور طلب بہت زیادہ کم تھی۔ سال بھر کی برآمدات ماہانہ بنیادوں پر کم ہوئیں اور مقامی فروخت بھی مقدار میں سست رہی اور قیمتوں میں بھی مسلسل کی واقع ہوئی۔ بنیادی طور پر خراب موسم کی وجہ سے کہاس کی فصل کی پیداوار تاریخی طور پر کم رہی۔ اس کے منتجے میں ملیں درآمد کے ذریعے اپنی ضروریات پوری کرنے پر مجبور ہوگئیں۔ تاہم ، جس وقت قیمتیں بینچے آئیں اور کرنی کی قدر میں کمی ہوئی اس وقت زرمبادلہ کے کم ذخائر کے باعث، کیٹر آف کر ٹیٹ میں تاخیر ہوئی جس کی وجہ سے انوینٹری بھی اور تیارسامان کی انوینٹری بھی امین مقام پڑھی اور جیسے جیسے پالیسی ریٹ بڑھتار ہا، نقصانات بھی بڑھتے گئے۔ پاکستان میں پالیسی ریٹ کو انتہائی حد تک بڑھا دیا گیا ہے جس کی وجہ سے لاگئیں زیادہ اور نفی زیریں لائن

رواں سال کپاس کی فصل گزشتہ سال کے مقابلے بہت بہتر ہونے کی توقع ہے اور جلد آمدامید افزاء نظر آتی ہے۔ معیار کے پیرامیٹرزبھی اچھے ہیں اور ہمیں امید ہے کہ پاکتان کا درآمدی

کپاس پر انحصار کم ہوجائے گا جس کے نتیجے میں زرمبادلہ کی بچت ہوگی۔ اگرچنئ بہتی کے ساتھ ساتھ تیارسامان کی قیمتیں بھی بہتر ہیں، کین زیادہ لاگت والے ڈھانچے اس میں رکاوٹ ثابت ہور ہے ہیں۔ بلند شرح سودصنعت کاری میں رکاوٹ ہے اور ہماری معیشت کے لیے نہوشروری ہے۔ صنعت سے روز گار کی تخلیق اور زرمبادلہ حاصل ہوتا ہے اور اس کے لیے
مسابقتی تو انائی ضروری ہے۔ حال ہی میں، IMF کی ختیوں کی وجہ سے، حکومت نے علاقائی طور پر مسابقتی بجل کے نرخوں کو فتم کرنے کا فیصلہ کیا ہے جس کی وجہ سے صنعت کے لئے بجلی کی
قیمت بہت زیادہ ہوگئی ہے۔ صنعت کے لیے گیس اور بجلی کی قلت تباہ کن ہے۔ جو بھی اوٹیلیٹیز دستیاب ہیں ان کی قیمت غیر مسابقتی اور ممنا فتح کومتا شرکر تی ہے۔ ہم سبسڈی کی درخواست

# مجلس نظماء کی ربورٹ

بورد آف ڈائر یکٹرز کے اجلاس

SCML کابورڈ7 (مرد)اور 1 خاتون ڈائر میشمل ہے۔ بورڈ کی ترتیب اور سال کے دوران ہرایک ڈائر کیٹر کی طرف سے اجلاسوں میں حاضری کی تعداد مندرجہ ذیل ہے:

تعدادحاضري	نام ڈائر یکٹر	كيظرى
04	جناب شمس رفع جناب م	آزاد ڈائز یکٹر
04	جناب خالد بشیر (چیئر مین )	نان الگيزيكڻو دُائريكٽر
04	جناب ہما یوں مقبول	
04	مناب محمدا قبال	
04	جناب ندیم مقبول (چیف ایگزیکٹوآفیسر)	ا مَیْز یکٹوڈائر بیٹر
03	<b>جناب</b> احس بشير	
04	<b>جناب</b> عادل بشير	

#### ڈائر یکٹرز کامعاوضہ

بورڈ آف ڈائر کیٹرزنے معاوضہ کے قین کے لئے ایک ہوایت نامہ ت<mark>یا</mark>ر کیا ہے۔اس کی نمایاں خصوصیات مندرجہ ذیل ہیں:

﴾ کمپنی اپنے نانا میٹر کیٹوڈ ائر کیٹرز کو بورڈ اوراس کی کمپیٹی کے اجلا<mark>سوں</mark> میں شرکت کے لئے میٹنگ فییں کے علاوہ کسی بھی معاوضے کی ادائیگی نہیں کرے گی۔

﴾ بورڈ آف ڈائر کیٹرزیااس کی کمیٹیوں کےاجلاس میں شرکت کے لئے ڈائر کیٹرز کامعاوضہ اورمیٹنگ فیس کا وقماً فو قماً تعین کیاجائے گااور پورڈ آف ڈائر کیٹرزاس کی منظوری دیں گے۔

۔ ﴾ بورڈ کے اجلاسوں،اس کی کمیٹیوں اور کمپنی کے عمومی اجلاسوں میں شرکت کے لئے تمام سفری، بورڈ نگ،ر ہائش اور دیگراخرا جات مہیا یا معاوضہ دیا جائے گا۔

آ ڈ ٹ تمیٹی

کوڈ آف کاریوریٹ گورننس کی فٹیل میں بورڈ آف ڈائر کیٹرز نے ایک آڈٹ کمیٹی قائم کی ہےاورمندرجہ ذیل ڈائر کیٹرزاس کےرکن میں۔ آڈٹ کمیٹی کے تین اجلاس منعقد ہوئے:

نمبرشار	نام ڈائز یکٹرز	اجلاس میں حاضری
1	جناب <sup>ش</sup> س رفیغ (چیئر مین)	04
2	جناب ہما یوں مقبول	04
3	جناب احسن بشير	04

تا ہم ، ڈائر یکٹرز جومصروفیات کے باعث بورڈ کے اجلاسوں میں شرکت نہیں کر سکے کوعدم شرکت کی چھٹی دی گئی۔

ہیومن ریسورس اینڈ ریمنریشن کمیٹی

بور ڈ آف ڈائر کیٹرزنے کو ڈ آف کارپوریٹ گورننس کی تنمیل میں ایک ہیومن ریسورس اینڈریمنریشن کمیٹی قائم کی ہے،نومینیشن اینڈ ریمزیشن کمیٹی اورمندرجہ ذیل ڈائر کیٹرزاس کےارکان میں:

اجلاس میں حاضری	اركان كے نام	نمبرشار
01	محترمه ما ہین ہشام آ دم جی (چیئر مین)	
01	<b>جنابنديم مقبول</b>	2
01	جنابا <sup>حس</sup> ن بشير	3
01	جناب عادل بشير	4

#### SURAJ سـورج

# مجلس نظماء کی رپورٹ

صورتحال کےساتھ کمپنی کے توسیعی منصوبوں اورنمو کےامداف پر دوبارہ نظر ٹانی کی گئی ہے۔میکرومعاشی اشاروں میں بدلاؤ ،حکومتی پالیسیوں میں متضاد/صوابدیدی تبدیلیاں اورفدرتی گیس ،بجلی اوردیگر فیول کی قیمتوں میں نمایاں اضافے سے پیداوار کی لاگت میں خاطرخواہ اضافہ ہوا ہے اوراس کی گہری نگرانی اور با قاعدہ غوربھی کیا جارہاہے۔ان خطرات کے اثرات کو قابل قبول سطح تک کم کرنے کے لئے مناسب تخفیف کی حکمت عملی مرتب کی گئی ہے۔

#### آ پریشنل رسک

کاروباری تسلسل اور تباہی کی بحالی کے منصوبے زیرعمل ہیں تا کہ پیداوار اور فروخت کے کا موں میں تسلسل کو بقینی بنایا جاسکے، اہم نا کامیوں اور بندش کی صورت میں تسلسل ، استحکام اور کاروبار میں کسی قتم کی رکاوٹ سے بچنے کو بقینی بنانا۔ خام مال کی سورسنگ ، فرائض کی مناسب تفریق ، ہمارے بلانٹوں میں بجلی کی پیداوار میں خود کفالت ، مؤثر سپائی چین اور لاجسٹک آپریشنوں نے ہمیں قابل قبول سطح پرآپریشنل رسک کو کم کرنے میں مد فراہم کی ہے۔

#### مالى خطرات

ایک بہت اہم مالی خطرہ زرمبادلہ کی شرح میں اتار چڑھاؤ ہے اورمنفی محرکات براہ راست ہمارے خام مال کے اخراجات کومتاثر کرسکتی ہیں اورمینوفیسی کچرنگ لاگت میں اضافے کا باعث بھی بن سکتی ہیں۔ کمپنی اس صورتحال سے واقف ہے اور کم از کم شاکس بیتی بنانے کے لئے اس طرح کی محرکات پرنظر رکھتی ہے۔ سخت مالی نظم وضبط، کیش فلومینجمنٹ اور دستیاب فنڈز کی بہترین سرمایہ کاری سے ہمیں مالی خطرات کو کم سے کم کرنے میں مدد کلی ہے۔

#### لغميل كےخطرات

توانین اورضوابط کی مؤرختیل اورشفاف مالیاتی رپورنگ فریم ورک کی وجہ ہے ، کمپنی کو درپیش لغیل کے خطرہ کو کم کیا گیا ہے۔ بورڈ کمپنی میں رسک مینجنٹ اورختیل کے کیجرکوفر وغ دیتا ہے۔ کمپنی کے خلاف اہم مقدمات میں ملوث قانونی چارہ جو کی کے خطرات کو جہاں بھی ضرورت ہوخصوصی ماہر معروف لاءفر موں کے ذریعہ بینڈل کیا جاتا ہے۔ کوڈ آ ف کارپوریٹ گورننس

سمپنی کے ڈائر کیٹرزلٹ کیپنیز (کوڈ آفکارپوریٹ گوننس)ریگولیشنز 2019اور پاکتان ٹاک ایجینج کی رول بک کے مخت اپنی ذمہداریوں ہے آگاہ ہیں کمپنی نے اچھے کارپوریٹ گورننس اورکوڈ کی تعمیل کویقینی بنانے کے لئے تمام ضروری اقدامات اُٹھائے ہیں۔

### اور ڈائر یکٹرزتو ثیق کرتے ہیں کہ:

- - ﴾۔ ممپنی کے کھا تہ جات بالکل صحیح طور سے بنائے گئے ہیں۔
- ﴾۔ مالی حسابات کی تیاری میں مناسب اکاؤنٹنگ پالیسیوں کوشلسل کے ساتھ لا گوکیا گیا ہے اور اکاؤنٹنگ کے تنجینہ جات مناسب اور وانشمندانہ فیصلوں پربنی ہیں۔
- - ﴾۔ مسلمینی کے رواں دواں ہونے کی صلاحیت پر کوئی قابل ذکر شکوک وثبہهات نہیں ہیں۔
  - ﴾۔ لسٹنگ ریگولیشن اور کارپوریٹ گورننس میں بیان کر دہ بہترین اصولوں سے قابل ذکر انحراف نہیں کیا گیا۔
  - ﴾۔ منگیس، ڈیوٹیز، لیویز اور چار جز کی مدمین تمام قانونی ادائیگیاں،اگر کوئی ہو**ں، ج**وبقایا ہوں، کا مالی حسابات میں واضح انکشاف کیا گیاہے؛

# مجلس نظماء کی ربورٹ

پیرن بھی سال کے دوران زیادہ تھا۔ دیگراخراجات میں کی سال کے دوران مسلسل نقصان کی وجہ سے WPF اور WPPF کی عدم فراہمی کے باعث ہوئی۔

ز پر جائزہ سال سے لئے ، مالی چار جز تقریباً 50 فیصد تک زیادہ ہوئے۔ یہ اضافہ یا لیسی ریٹ میں اضافے اور مختصر مدتی زیادہ قرضوں کے باعث خام مال اور تیاراشیاء کی زیادہ انونٹریز کی فنانسنگ کے لئے اضافی قرضوں کی دجہ سے واقع ہواہے۔

خالص نقصان

آپ کی کمپنی کورواں مالی سال کے دوران ٹیکس سے پہلے (115) ملین روپے کا نقصان ہوا، جبکہ گزشتہ سال ٹیکس سے پہلے 3,718 ملین روپے منافع ہوا تھا۔اسی طرح کمپنی نے بعداز ٹیکس (412) ملین رویے کا نقصان درج کیا۔

#### فى شيئرآ مدنی (EPS)

30 جون 2023 مختتمہ مالیاتی سال کے لئے آگے کی کمپنی کی فی شیئر آمدنی (EPS) (9.29) رہی جو کہ گزشتہ سال 62.89 (اعادہ) درج کی گئتھی۔ 30 جون 2023 مختتمہ مالیاتی سال کے لئے فی شیئر بریک اپ ویکیود. 243 (2022 257.9 روپے ) تھی۔

#### ولوبثر ينثراورمصرفات

موجودہ کیپٹل اورا یکو پٹی سر مابیکاری کی منصوبہ بندی کومدنظر رکھتے ہوئے ، بورڈ نے 27 اکتوبر 2023 کومنعقد ہونے والے آئندہ سالانہ اجلاس عام میں حصص داران کی منظوری کے حوالہ ہے 1 رویے فی شیئر حتی نقد منافع منقسمہ اور ہرایک 100 شیئرز کے لئے 10 شیئرز کا اسٹاک ڈیویڈینڈ تجویز کیا ہے۔ یہ نقط نظر کمپنی کے قصص یافتیگان کومستقل مشحکم منافع فراہم کرنے کے عزم کے مطابق ہے۔

#### کار پوریٹ ساجی ذمہداری (CSR)

ایک ذر دار کارپوریٹ کی حیثیت سے ممپنی سوسائی اور کمیونیز جس میں وہ کا م کرتی ہے کی بہتری کے ساتھ اپنی گہری وابسٹگی رکھتی ہے۔ آپ کی ممپنی کی بنیادی توجہ شعبہ تعلیم ، صحت ، کمیونی کی بہتری خواتین کو باختیار بنانے اور ماحولیاتی تحفظ برمرکوزر ہی ہے۔موجودہ مالی سال میں کمپنی نے مختلف خیراتی مقاصداورکمیونٹی کی بہتری کے لئے 11.5 ملین رویےخرچ کیے ہیں۔ ماحولياتي اثرات

آپ کی کمپنی اینے ہرشعبہ میں ماحولیات کے تحفظ کے لئے ہمیشہ شجیر گی سے ذمہ داری لتی ہے۔ ماحولیاتی تحفظ کی اہمیت کومزیدا جا گر کرنے اورایک ذمہ دار کارپوریٹ شہری ہونے کی کوشش کے ساتھ ،کمپنی نے اپنی مینوفیکچرنگ سائٹس میں اوراپنے ارد گرد در ختوں کی شجر کاری مہم جاری رکھی ہوئی ہے اور ماحولیاتی تحفظ کی طرف خاطرخوا ہ توجہ دی ہے۔

ہم قیمتی پانی کے دسائل کے ذمہ دارانہاستعال پریفین رکھتے ہیں اوراس کے استعال کو کم کرنے کے لئے ٹھوں کوشش کرتے ہیں۔ اپنی پیداواری سہولیات پرآ راویلانٹس کی تنصیب سے ہم پانی کے تحفظ کویقینی بناتے ہیں اورساتھ ہی ساتھ اپنے ملاز مین کو چوہیں گھنٹے صاف پانی کی فراہمی کویقینی بناتے ہیں۔اپنی مہارت کو بروئے کارلاتے ہوئے ،ہم سورج کاٹن میں اپنے یانی کے استعمال کومؤٹر اور یائیدارانداز میں منظم کرنے کے لئے پُرعزم ہیں تا کہ جہاں بھی ممکن ہو، کمیونٹیز کوصاف یانی تک رسائی کی بہتری میں معاون ہوں۔ہم قدرتی آبی چکر کی بھالی، ا بنی ویلیوچین کےمتعدد پہلوؤں اورلوگوں اور کمیونٹیز کوفائدہ پہنچانے اور خدمت کرنے کے لئے کوشاں ہیں۔

### خطربے کی تخفیف

تمپنی و ختلف قتم کے خطرات لاحق ہیں اور تخفیفی حکمت عملیوں کے ساتھ خلاصہ مندرجہ ذیل ہے:

اسٹر پٹٹک خطرات

اسٹر پیچگ خطرات جیسے کہ بچلی پیدا کرنے کے لئے گیس بجلی اور متبادل ایندھن کی فراہمی ،اور مقامی مسابقتی منظرنا مے میں تبدیلیوں کی مستقل نگرانی کی جارہی ہے۔ مارکیٹ کی بدلتی

# مجلس نظماء کی ربورٹ

" مجلن نظماء کی جانب ہے، میں30 جون2023 کو نتم ہونے والے سال کے لئے کمپنی کی کاروباری اور مالیاتی کارکردگی پیش کرتے ہوئے خوشی محسوں کررہا ہوں" جائزہ

زیر جائزہ سال کے دوران، آپ کی کمپنی کو بہت میں مشکلات کا سامنا کرنا پڑا جس کے نتیجے میں پچھلے سال کی مثبتیت تبدیل ہوگئی۔ ٹیکسٹائل کی گرتی ہوئی طلب کے ساتھ ساتھ آپر ٹیٹنگ لاگت میں کئی گنااضافہ مالیاتی چار جز، پاکستانی روپ کی تیزی سے گراوٹ اور دیگر افراط زر کے دباؤکی وجہ سے منفی کچل سطح پرآگئی۔ بیر بھان گزشتہ اس مدت کے اختتا م تک نظر آرہا تھا اور موجودہ سال کے دوران اس میں مزیداضافہ ہوگیا۔ اس مسئلہ کا ایک حصہ دنیا میں کساد بازاری کا تھالیکن بنیادی طور پر بیہ مقامی عوامل تھے جنہوں نے ہماری کارکردگی کو متاثر کیا۔ کمپنی کو معاشر کیا۔ بینتائج اوپر بیان کیے گئے عوامل کے عکاس ہیں۔

کاروباری کارکردگی

زیرِ جائزہ سال کےدوران کمپنی نے18.86 بلین روپے کی آمدنی حاصل کی ، جو کہ گزشتہ اس مدت سے %20 کی کمی ہے۔اس کمی پراثر انداز ہونے والےا ہم عناصر ہماری مصنوعات کی طلب اور کم قبیتیں تھیں ۔

مالياتي كاركردگي ايك نظرمين

30 جون 2023 کوختم ہونے والے مالیاتی سال کے لئے ممپنی کی مالیاتی کارکردگی کا گزشتہ سال سے مواز ند مندرجہ ذیل ہے:۔

فصد تبديلي	2022	2023	آمدنی کی تفصیل
, 1	و پے ملین میں	پا کستانی ر	
(19.75%)	23,500	18,860	فروخت
(90.22%)	4,684	457	مجموى منافع
(94.80%)	3,932	205	آپریٹنگ منافع
49.54%	(213)	(320)	مالىلاگت
(103.10%)	3,086	(115)	ٹیکس ہے بل (نقصان )/منافع
(68.01%)	(928)	(297)	<i>شي</i> سيشن
(114.77%)	2,790	(412)	خالص( نقصان )/منافع
	62.89	(9.29)	نی شیئر آمدنی (EPS)

### مجموى منافع

۔ زیرِجائزہ سال میں کمپنی کی آمد نی 2.35 بلین روپے ہے کم ہوکر 18.86 بلین روپے ہوگئی، جو کہ ای مدت کے مقابلے میں 20 فیصد کم رہی۔ آپ کی کمپنی نے زیرِجائزہ مالی سال کے لیے %2.43 کا مجموعی منافع مار جن حاصل کیا ہے جبکہ گزشتہ سال %19.93 حاصل کیاتھا، یہ کی بنیادی طور پر کم طلب کے ساتھ کم آپریشنز سے منسوب ہے۔

آپریٹنگ اخراجات

. زیر جائز ہ سال کے لیے، پچھلے سال کے مقابلے کم فروخت جم پر کمیشن کے کم اخراجات کی وجہ سے تقسیم کےاخراجات میں 13 فیصد کی ہوئی۔عام افراط زر کےعلاوہ انتظامی اخراجات کا

# Statement of Compliance with Listed Companies (Code of Corporate Governance) Regulations, 2019 (the Regulations)

Name of Company: Suraj Cotton Mills Limited 8. Year ended: June 30, 2023

The Company has applied the principles contained in the Code in the following manner:

1. The total number of directors are 8 as per following:

а	Male:	07
b	Female:	01

2. The composition of the Board is as follows:

1	Independent Directors	Mr. Shams Rafi Ms. Maheen Hisham Adamjee
2	Non-Executive Director	Mr. Khalid Bashir (Chairman) Mr. Humayun Maqbool Mr. Mohammad Iqbal
3	Executive Directors	Mr. Nadeem Maqbool (Chief Executive Officer) Mr. Ahsan Bashir Mr. Adil Bashir

- The Directors have confirmed that none of them is serving as a Director on more than seven listed companies, including this company;
- 4. The company has prepared a code of conduct and has ensured that appropriate steps have been taken to disseminate it throughout the company along with its supporting policies and procedures;
- The Board has developed a vision / mission statement, overall corporate strategy and significant policies of the company. The Board has ensured that complete record of particulars of the significant policies along with their date of approval or updating is maintained by the company;
- 6. All the powers of the Board have been duly exercised and decisions on relevant matters have been taken by the Board / shareholders as empowered by the relevant provisions of the Companies Act, 2017 (the Act) and the Regulations;
- 7. The meetings of the Board were presided over by the Chairman and, in his absence, by a Director elected by the Board for this purpose. The Board has complied with the requirements of the Act and the Regulations with respect to frequency, recording and circulating minutes of meeting of the Board;

- The Board have a formal policy and transparent procedures for remuneration of Directors in accordance with the Act and the Regulations;
- Following Directors meet the exemption criteria of minimum of 14 years of education and 15 years of experience on the Boards of listed companies, hence are exempt from Directors' training program:

#### Names of Directors

- Mr. Khalid Bashir
- Mr. Humayun Maqbool
- Mr. Mohammad Iqbal
- Mr. Nadeem Magbool
- Mr. Ahsan Bashir
- Mr. Adil Bashir
- Mr. Shams Rafi
- 10. The Board has approved appointment of Chief Financial Officer, Company Secretary and Head of Internal Audit, including their remuneration and terms and conditions of employment and complied with relevant requirements of the Regulations;
- 11. Chief Financial Officer and Chief Executive Officer duly endorsed the financial statements before approval of the Board;
- 12. The Board has formed committees comprising of members given below:

#### a) Audit Committee

Mr. Shams Rafi	Chairman
Mr. Ahsan Bashir	Member
Mr. Humayun Maqbool	Member

#### b) HR Nomination and Remuneration Committee

Ms. Maheen Hisham Adamjee	Chairperson
Mr. Adil Bashir	Member
Mr. Ahsan Bashir	Member
Mr. Nadeem Maqbool	Member

#### Risk Management Committee

Mr. Humayun Maqbool	Chairman
Mr. Nadeem Maqbool	Member
Mr. Ahsan Bashir	Member



# Statement of Compliance with Listed Companies (Code of Corporate Governance) Regulations, 2019 (the Regulations)

- The terms of reference of the aforesaid committees have been formed, documented and advised to the committee for compliance;
- 14. The frequency of meetings (quarterly / half yearly / yearly) of the committee were as per following:

#### a) Audit Committee

Four meetings were held during the financial year ended 30 June 2023,

#### b) HR and Remuneration Committee

One meeting of HR and Remuneration Committee was held during the financial year ended 30 June 2023.

#### c) Risk Management Committee

NNo meeting of Risk Management Committee was held during the financial year ended 30 June 2023.

- 15. The board has set up an effective internal audit function by appointing Head of Internal Audit and has outsourced the internal audit function to KPMG Taseer Hadi & Co. Chartered Accountants, who are considered suitably qualified and experienced for the purpose and are conversant with the policies and procedures of the company.
- 16. The statutory auditors of the company have confirmed that they have been given a satisfactory rating under the Quality Control Review program of the Institute of Chartered Accountants of Pakistan and registered with Audit Oversight Board of Pakistan, that they and all their partners are in compliance with International Federation of Accountants (IFAC) guidelines on code of ethics as adopted by the Institute of Chartered Accountants of Pakistan and that they and the partners of the firm involved in the audit are not a close relative (spouse, parent, dependent and non-dependent children) of the Chief Executive Officer, Chief Financial Officer, Head of Internal Audit, Company Secretary or Director of the company;
- 17. The statutory auditors or the persons associated with them have not been appointed to provide other services except in accordance with the Act, the Regulations or any other regulatory requirement and the auditors have confirmed that they have observed IFAC guidelines in this regard;
- 18. We confirm that all requirements of regulations 3,6, 7, 8, 27, 32, 33 and 36 of the Regulations have been complied with;
- 19. Explanations for non-compliance with requirements, other than regulations 3, 6, 7, 8, 27, 32, 33 and 36 are below:

S. No.	Requirement	Explanation of Non-Compliance	Regulation Number
1	Directors' Orientation Program Acquainting the directors with the Regulations, applicable laws, their duties and responsibilities	All the directors are suitably qualified and experienced and most of them are exempt from Directors' training program due to 14 years of education and 15 years of experience on the Boards of listed companies.	18
2	Human Resource and Remuneration Committee There shall be a human resource and remuneration committee of at least three members comprising a majority of non-executive directors of whom at least one member shall be an independent director.	Currently, the Board has appointed all three executive directors on this committee, hence non-executive directors are not in majority. The directors believe that existing composition of the committee is in the best interest of all.	28

# Statement of Compliance with Listed Companies (Code of Corporate Governance) Regulations, 2019 (the Regulations)

S. No.	Requirement	Explanation of Non-Compliance	Regulation Number
3	Nomination Committee The Board may constitute a separate committee, designated as the nomination committee, of such number and class of directors, as it may deem appropriate in its circumstances.	Currently, the Board has not constituted a separate nomination committee and the functions are being performed by the human resource and remuneration committee. The Board shall consider to constitute separate nomination committee after next election of directors.	29
4	Directors' Training Companies are encouraged to arrange training for at least one female executive every year under the Directors' Training Program from year July 2020.	The Company has planned to arrange Directors' Training Program certification for female executives over the next few years.	19(3)
5	Directors' Training Companies are encouraged to arrange training for at least one head of department every year under the Directors' Training Program from July 2022.	The Company has planned to arrange Directors' Training Program certification for head of department in next few years.	19(3)
6	Directors' Training It is encouraged that by 30 June 2022, all directors on the Board have acquired the prescribed certification under any director training program offered by institutions, local or foreign, that meet the criteria specified by the Commission and approved by it.	Seven directors of the Company are exempt from Directors' training program. The Company has planned to arrange Directors' Training Program certification for remaining one director before 30 June 2024.	19(1)
7	Responsibilities of the Board and its members The Board is responsible for adoption of corporate governance practices by the company.	Non-mandatory provisions of the Regulations are partially complied. The company is deliberating on full compliance with all the provisions of the Regulations.	10(1)

- 20. Executive directors, including the chief executive officer on the Board are three out of total eight directors. One third of the Board i.e. 2.67 has been rounded up as 3 directors as the manufacturing units of the Company are geographically spread and the Company needs executive directors for effective management of operations.
- 21. The two elected independent directors have requisite competencies, skills, knowledge and experience to discharge and execute their duties competently, as per applicable laws and regulations. As they fulfill the necessary requirements as per applicable laws and regulations, hence, appointment of a third independent director is not warranted.

#### (KHALID BASHIR)

Chairman

September 26, 2023

Lahore



# Pattern of Shareholding

Pattern of Holding of the Shares held by the Shareholders as at June 30, 2023

	Share	holding	
No. of Shareholders	From	То	Total Shares held
201	1	100	5,615
206	101	500	54,970
98	501	1,000	70,354
131	1,001	5,000	271,957
33	5,001	10,000	250,607
14	10,001	15,000	179,634
6	15,001	20,000	107,619
3	20,001	25,000	72,272
7	25,001	30,000	195,518
4	30,001	35,000	131,138
4	35,001	40,000	149,799
3	40,001	45,000	122,847
1	50,001	55,000	55,000
	55,001	60,000	55,460
1	60,001	65,000	63,114
1	80,001	85,000	80,040
1	85,001	90,000	87,789
1	100,001	105,000	100,843
2	115,001	120,000	235,588
1 1	140,001	145,000	144,099
	160,001	165,000	164,772
///////////////////////////////////////	175,001	180,000	175,077
///////////////////////////////////////	180,001	185,000	184,823
	220,001	225,000	222,200
	260,001	265,000	262,829
	290,001	295,000	292,672
///////////////////////////////////////	360,001	365,000	360,643
///////////////////////////////////////	415,001	420,000	417,901
///////////////////////////////////////	440,001	445,000	441,988
	530,001	535,000	530,332
	560,001	565,000	560,255
	885,001	890,000	889,838
	950,001	955,000	953,127
	1,240,001	1,245,000	1,243,652
	1,340,001	1,345,000	1,340,511
	1,405,001	1,410,000	1,405,352
	1,475,001	1,480,000	1,478,825
	1,655,001	1,660,000	1,657,689
1	2,055,001	2,060,000	2,059,528
1	2,615,001	2,620,000	2,617,150
	3,170,001	3,175,000	3,174,433
	3,295,001	3,300,000	3,299,467
1	18,200,001	18,205,000	18,204,960
742			44,372,287

# Information Required As Per Code Of Corporate Governance

As At June 30, 2023

Categories of Shareholders	Total	Percentage
Directors, Chief Executive Officer, Their Spouses and Minor Childern		
Chief Executive  Chief Executive		
Mr. Nadeem Magbool	169,105	0.38%
Directors		0.00,0
Mr. Khalid Bashir	2,059,528	4.64%
Mr. Ahsan Bashir	2,617,150	5.90%
Mr. Adil Bashir	3,177,033	7.16%
Mr. Muhammad Igbal	222,200	0.50%
Mr. Humayun Magbool	34,811	0.08%
Mr. Shams Rafi	36,973	0.08%
Mrs. Maheen Hisham Adamjee	4,139	0.01%
Director's Spouses and Their Minor Childern		
Begum Tanveer Khalid Bashir	1,340,511	3.02%
Mrs. Humera Igbal	3,299,467	7.44%
Mrs. Nazia Magbool	27,242	0.06%
	12,988,159	29.27%
	'	<i>      '      </i>
Associated Companies, Undertakings & Related Parties		,
Crescent Powertec Limited	19,610,312	44.19%
Premier Insurance Limited	1,478,825	3.33%
	21,089,137	47.53%
NIT CLOD AL. Mr. D. L. W.		
NIT & ICP (Name Wise Detail)		0.000/
National Bank of Pakistan - Trustee Department	608	0.00%
CDC - Trustee National Investment (Unit) Trust	3,593	0.01%
CDC - TRUSTEE NATIONAL INVESTMENT (UNIT) TRUST	953,127	2.15%
	957,328	2.16%
Banks, NBFCs, DFIs, Takaful, Pension Funds	297,073	0.67%
Moderabas	244	0.00%
Insurance Companies	16	0.00%
	······································	6.80%
Other Companies, Corporate Bodies, Trust etc. General Public	3,019,164 6.021.166	13.57%
Gelelai Fublic	0,021,100	13.07%
Total	44,372,287	100.00%
Shareholders More Than 5.00%		
Crescent Powertec Limited	19,610,312	44.19%
Mrs. Humera Iqbal	3,299,467	7.44%
Mr. Adil Bashir	3,177,033	7.16%
Mr. Ahsan Bashir	2,617,150	5.90%

Detail of Purchase/sale of Shares by Directors/CEO/Company Secretary/CFO and their Spouses/Minor Children during FY 2023

Name	No. of Shares	Nature of Transaction
Mr. Khalid Bashir (Chairman)	30,420	Inheritance
Mr. Nadeem Magbool (Chief Executive)	1,117	Gift Out
Mrs. Nazia Maqbool (Spouse)	1,117	Gift In
Mr. Adil Bashir (Executive Director)	7,600	Purchased
Mrs. Maheen Hisham Adamjee	4,039	Inheritance



# Performance Indicators

For the current and past five financial years

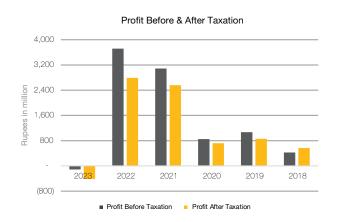
A. Profitability Ratios		2023	2022	2021	2020	2019	2018
Gross profit ratio	(%)	2.4	19.9	19.8	10.3	11.4	8.2
Operating profit margin to sales	(%)	1.1	16.7	18.7	8.1	9.0	5.2
Net profit margin to sales (net)	(%)	-2.2	11.9	14.7	5.6	6.1	5.1
Return on average equity	(%)	-3.7	26.9	32.2	11.3	14.7	10.8
Return on capital employed	(%)	1.4	26.4	27.4	11.4	14.7	6.8
Return on average assets	(%)	-2.0	15.3	17.8	5.8	7.5	6.3
B. Liquidity Ratios							
Current ratio	(times)	2.5	2.9	2.8	1.9	1.8	2.1
Quick ratio	(times)	1.1	1.4	1.8	0.9	0.8	1.0
C. Activity / Turnover Ratios							
Debtors tumover ratio	(times)	6.7	11.6	14.4	13.7	17.0	19.0
No. of days in receivables / Average collection period	(days)	54.7	31.4	25.4	26.7	21.5	19.2
Inventory tumover ratio	(times)	3.1	4.0	4.0	3.4	4.3	5.5
No. of days in inventory	(days)	118.8	90.9	90.7	107.4	85.5	66.4
Creditors turnover ratio	(times)	4.3	5.8	4.4	4.3	5.5	6.0
No. of days in cred <mark>it</mark> ors / Average payment period	(days)	85.0	63.0	82.3	85.0	66.4	60.8
T <mark>otal assets tum</mark> ov <mark>e</mark> r	(times)	0.9	1.3	1.2	1.0	1.2	1.2
D. Investment / Market Ratios							
Earnings per share	(Rs.)	-9.3	62.9	63.4	19.6	23.4	17.7
Price earnings ratio	(times)	-11.8	3.4	3.8	8.4	5.3	8.0
Cash dividend per share	(Rs.)	1.0	4.0	10.0	4.0	5.0	4.0
Stock dividend / Bonus shares	(%)	10.0	-	10.0	10.0	-	15.0
Break-up value per share	(Rs.)	243.3	257.9	229.8	180.4	165.5	176.2
<u>/////////////////////////////////////</u>							
E. Market value per share							
Closing	(Rs.)	110.1	215.0	239.9	165.0	124.8	142.7
High	(Rs.)	215.0	268.0	254.0	185.0	157.0	169.7
Low	(Rs.)	84.8	201.2	143.0	108.0	113.0	118.6
F. Capital Structure Ratios							
Debt equity ratio	(0/)	25:75	23:77	22:78	27:73	29:71	34:67
Total liabilities to total assets	(%)	49.01	44.58	41.08	49.15	48.53	49.78

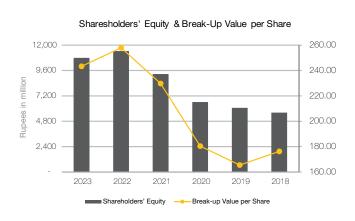
# Key Operating and Financial Data For the current and past five financial years

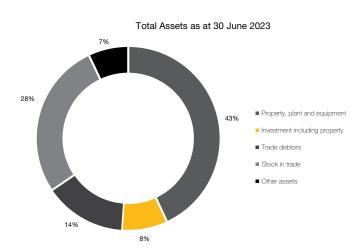
					R	upees in thousand
A Summary of Profit and Loss Account	2023	2022	2021	2020	2019	2018
Sales - net	18,860,335	23,500,659	17,374,800	12,882,572	13,973,634	11,095,688
Cost of sales	18,402,367	18,816,100	13,927,861	11,561,798	12,378,649	10,181,955
Gross profit	457,968	4,684,559	3,446,939	1,320,774	1,594,985	913,733
Distribution and selling expenses	209,728	240,476	155,936	119,088	125,353	141,279
Administrative expenses	260,627	311,233	331,791	204,325	165,718	147,379
Other operating expenses	115,083	601,664	261,179	226,241	157,119	145,039
Other operating income	332,030	401,703	553,232	271,003	107,647	96,596
Operating profit before finance costs	204,560	3,932,889	3,251,265	1,042,123	1,254,442	576,632
Share of loss from joint ventures	-	//		(1,359)		
Finance costs	319,866	213,906	165,182	189,563	184,370	150,626
Profit before taxation	(115,306)	3,718,983	3,086,083	851,201	1,070,072	426,006
Taxation - net	296,972	928,452	527,562	131,652	211,317	(139,455)
Net income	(412,278)	2,790,53 <mark>1</mark>	2,558,521	719,549	<b>858</b> ,7 <b>5</b> 5	565,461
					////	/////
B Summary of Balance Sheet						
Property, plant and equipment	9,119,661	7,832,040	5,572,818	5,011,641	5,349,114	5,483,3 <mark>5</mark> 2
Stock-in-trade	5,819,052	6,164,550	3,203,682	3,718,268	3,087,533	2,714,766
Trade debts	3,046,691	2,604,817	1,439,847	974,012	913,047	732,216
Trade and other payables	3,279,900	3,013,743	2,206,833	2,270,877	1,870,028	1,581,088
Current assets	10,911,939	11,535,417	8,662,469	7,117,734	5,483,953	5,457,726
Total assets	21,177,055	20,665,526	15,730,546	13,011,465	11,788,505	11,190,743
Reserves	10,353,692	10,999,558	8,864,618	6,249,900	5,701,265	5,230,342
Shareholders' equity	10,797,414	11,443,280	9,268,002	6,616,613	6,067,978	5,620,199
Long term financing	3,545,300	3,455,552	2,596,566	2,533,850	2,474,995	2,885,828
Deferred liabilities	727,530	727,530	396,510	209,633	277,828	66,511
Short term financing	1,226,258	726,496	429,454	1,278,365	698,968	993,116
Current liabilities	4,447,557	3,972,681	3,040,014	3,651,369	2,967,704	2,618,205
C Summary of Cash Flow Statement						
Cash and cash equivalents at the beginning of the year	420,735	282,975	207,139	433,938	64,827	41,676
Net cash (used in) / generated from operating activities	(439,637)	28,925	3,419,448	618,688	1,313,394	(788,753)
Net cash used in investing activities	(678,966)	(1,052,560)	(2,883,184)	(1,012,956)	(418,710)	(355,569)
Net cash (used in) / generated from financing activities	840,435	1,161,395	(460,428)	167,469	(525,573)	1,167,473
Net increase / (decrease) in cash and cash equivalents	(278,168)	137,760	75,836	(226,799)	369,111	23,151
Cash and cash equivalents at the end of the year	420,735	420,735	282,975	207,139	433,938	64,827
D Other data						
Depreciation and amortization	667,282	587,082	464,109	499,630	500,542	406,544
Capital expenditure	1,986,020	2,889,142	1,044,886	183,214	392,528	1,018,986
No. of ordinary shares (no. of shares in millions)	44,372	44,372	40,338	36,671	36,671	31,888

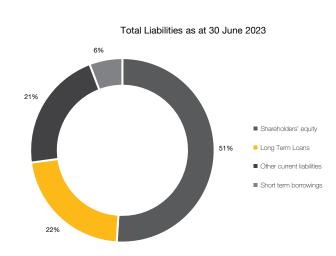


# Graphical Representation

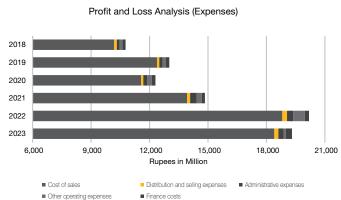












# Vertical Analysis For the current and past five financial years

Rupees in thousand
--------------------

Statement of Financial Position	2023	%	2022	%	2021	%	2020	%	2019	%	2018	%
Property, plant and equipment	9,119,661	43.1	7,832,040	37.9	5,572,818	35.4	5,011,641	38.5	5,349,114	45.4	5,483,352	49.0
Investment property	477,690	2.3	477,690	2.3	477,690	3.0	100,000	0.8	100,000	0.8	100,000	0.9
Investment in joint venture	-	-	-	-	//-	-	///	-		-	50,000	0.4
Long term deposits	19,737	0.1	22,076	0.1	22,076	0.1	21,871	0.2	19,879	0.2	19,879	0.2
Long term investments	625,563	3.0	772,151	3.7	971,627	6.2	746,027	5.7	825,482	7.0	14,722	0.1
Stores, spares and loose tools	469,843	2.2	257,298	1.2	218,925	1.4	203,642	1.6	202,325	1.7	182,562	1.6
Stock-in-trade	5,819,052	27.5	6,164,550	29.8	3,203,682	20.4	3,718,268	28.6	3,087,533	26.2	2,714,766	24.3
Trade debts	3,046,691	14.4	2,604,817	12.6	1,439,847	9.2	974,012	7.5	913,047	7.7	732,216	6.5
Loan and advances	108,240	0.5	76,638	0.4	39,972	0.3	55,137	0.4	29,064	0.2	88,552	0.8
Short term deposits and prepayments	238,478	1.1	171,760	0.8	105,614	0.7	74,125	0.6	52,366	0.4	18,692	0.2
Tax refunds due from the government	-	-	-	-	137,167	0.9	537,190	4.1	615,090	5.2	572,216	5.1
Other receivables	485,557	2.3	216,571	1.0	23,018	0.1	29,624	0.2	16,248	0.1	31,511	0.3
Short term investments	601,511	2.8	1,623,048	7.9	3,211,269	20.4	1,318,597	10.1	134,342	1.1	1,052,384	9.4
Cash and bank balances	142,567	0.7	420,735	2.0	282,975	1.8	207,139	1.6	433,938	3.7	64,827	0.6
Assets held for sale	22,465	0.1	26,152	0.1	23,866	0.2	14,192	0.1	10,077	0.1	65,064	0.6
Total assets	21,177,055	100.0	20,665,526	100.0	15,730,546	100.0	13,011,465	100.0	11,788,505	100.0	11,190,743	100.0
Issued, subscribed and paid up share capital	443,722	2.1	443,722	2.1	403,384	2.6	366,713	2.8	366,713	3.1	318,881	2.8
Share premium	-	-	-	-	-	-	-	-	-	-	29,000	0.3
Revenue reserves	10,353,692	48.9	11,016,711	53.4	8,864,618	56.4	6,249,900	48.0	5,701,2 <mark>6</mark> 5	48.4	5,230,342	46.7
Available for sale reserve	-	-	-	-	-	-		-	-	-	41,976	0.4
Shareholders' equity	10,797,414	51.0	11,443,280	55.5	9,268,002	58.9	6,616,613	50.9	6,067,978	51.5	5,620,199	50.2
Long term loan	3,545,300	16.7	3,455,003	16.7	2,595,380	16.5	2,533,850	19.5	2,474,995	21.0	2,885,828	25.8
Liabilities against assets subject to finance lease	-	-	549	0.0	1,186	0.0	-	-	-	-	-	-
Deferred liabilities	918,687	4.3	710,377	3.4	396,510	2.5	209,633	1.6	277,828	2.4	66,511	0.6
Trade and other payables	3,279,900	15.5	3,013,743	14.6	2,206,833	14.0	2,270,877	17.5	1,870,028	15.9	1,547,631	13.8
Mark-up accrued	71,949	0.3	31,378	0.2	26,293	0.2	38,592	0.3	47,747	0.4	36,750	0.3
Unclaimed dividends	7,313	0.0	7,313	0.0	6,387	0.0	6,731	0.1	3,559	0.0	-	-
Short term borrowings	1,226,258	5.8	726,496	3.5	429,454	2.7	1,278,365	9.8	698,968	5.9	993,116	8.9
Current portion of long term liabilities	1,088,395	5.1	920,247	4.5	800,501	5.1	56,804	0.4	347,602	2.9	40,708	0.4
Provision for taxation - net	241,839	1.1	339,987	1.6	-	-	-	-	-	-	11:	-
Total equity and liabilities	21,177,055	100.0	20,648,373	100.1	15,730,546	100.0	13,011,465	100.0	11,788,705	100.0	11,190,743	100.0

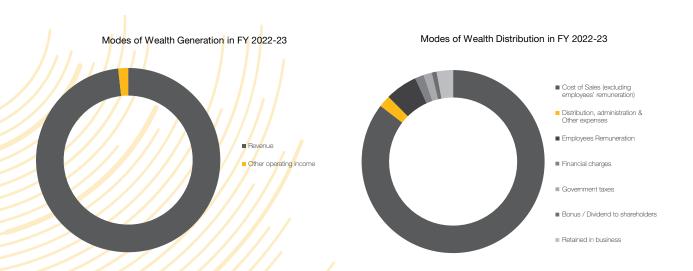
Statement of Profit or Loss												
Sales - net	18,860,335	100.0	23,500,659	100.0	17,374,800	100.0	12,882,572	100.0	13,973,634	100.0	11,095,688	100.0
Cost of sales	18,402,367	97.6	18,816,100	80.1	13,927,861	80.2	11,561,798	89.7	12,378,649	88.6	10,181,955	91.8
Gross profit	457,968	2.4	4,684,559	19.9	3,446,939	19.8	1,320,774	10.3	1,594,985	11.4	913,733	8.2
Distribution and selling expenses	209,728	1.1	240,476	1.0	155,936	0.9	119,088	0.9	125,353	0.9	141,279	1.3
Administrative expenses	260,627	1.4	311,233	1.3	331,791	1.9	204,325	1.6	165,718	1.2	147,379	1.3
Other operating expenses	115,083	0.6	601,664	2.6	261,179	1.5	226,241	1.8	157,119	1.1	145,039	1.3
Other operating income	332,030	1.8	401,703	1.7	553,232	3.2	271,003	2.1	107,647	0.8	96,596	0.9
Operating profit / (loss) before finance costs	204,560	1.1	3,932,889	16.7	3,251,265	18.7	1,042,123	8.1	1,254,442	9.0	576,632	5.2
Share of loss from joint ventures	-	-	-	0.0	-		(1,359)					
Finance costs	319,866	1.7	213,906	0.9	165,182	1.0	189,563	1.5	184,370	1.3	150,626	1.4
Profit / (loss) before taxation	(115,306)	(0.6)	3,718,983	15.8	3,086,083	17.8	851,201	6.6	1,070,072	7.7	426,006	3.8
Taxation - net	296,972	1.6	928,452	4.0	527,562	3.0	131,652	1.0	211,317	1.5	(139,455)	-1.3
Profit / (loss) after taxation	(412,278)	(2.2)	2,790,531	11.9	2,558,521	14.7	719,549	5.6	858,755	6.1	565,461	5.1



# Statement of Wealth Generation & Distribution

For the year ended 30 June, 2023

Wealth Generation & Distribution	2023		2022		2021		2020		2019	)	2018	3
	Rs "000"	%										
Wealth Generated												
Revenue	18,860,335	98.3	23,500,659	98.3	17,374,800	96.9	12,882,572	97.9	13,973,634	99.2	11,095,688	99.1
Other operating income	332,030	1.7	401,703	1.7	553,232	3.1	271,003	2.1	107,647	0.8	96,596	0.9
Total Wealth Generated	19,192,365	100.00	23,902,362	100.00	17,928,032	100.00	13,153,575	100.00	14,081,281	100.00	11,192,284	100.00
Distribution of wealth												
Cost of Sales (excluding employees' remuneration	17,399,281	90.7	17,626,406	73.7	12,962,980	72.3	10,648,714	81.0	11,572,319	82.2	9,397,660	84.0
Distribution, administration & Other expenses	427,376	2.2	1,006,669	4.2	622,427	3.5	428,655	3.3	343,809	2.4	339,455	3.0
Employees Remuneration	1,161,148	6.1	1,336,398	5.6	1,091,360	6.1	1,034,083	7.9	910,711	6.5	878,537	7.8
Financial charges	319,866	1.7	213,906	0.9	165,182	0.9	189,563	1.4	184,370	1.3	150,626	1.3
Government taxes	296,972	1.5	928,452	3.9	527,562	2.9	131,652	1.0	211,317	1.5	(139,455)	(1.2)
Bonus / Dividend to shareholders	177,489	0.9	443,722	1.9	183,356	1.0	183,357	1.4	175,384	1.2	115,957	1.0
Retained in business	(589,767)	(3.1)	2,346,809	9.8	2,375,165	13.2	537,551	4.1	683,371	4.9	449,504	4.0
Total Wealth Distributed	19,192,365	100.00	23,902,362	100.00	17,928,032	100.00	13,153,575	100.00	14,081,281	100.00	11,192,284	100.00



### Six Years at a Glance

As at 30 June 2023

Vertical Analysis	202	3	202	2022 2021		1	202	)	201	19 2018		8
	Rs "000"	%	Rs "000"	%	Rs "000"	%	Rs "000"	%	Rs "000"	%	Rs "000"	%
Property, plant and equipment	9,119,661	43.1	7,832,040	37.9	5,572,818	35.4	5,011,641	38.5	5,349,114	45.4	5,483,352	49.0
Investments including investment property	1,103,253	5.2	1,249,841	6.0	1,449,317	9.2	846,027	6.5	921,719	7.8	150,000	1.3
Other non current assets	19,737	0.1	22,076	0.1	22,076	0.1	21,871	0.2	19,879	0.2	19,879	0.2
Current assets	10,934,404	51.6	11,561,569	55.9	8,686,335	55.2	7,131,926	54.8	5,497,793	46.6	5,537,512	49.5
Total Assets	21,177,055	100.00	20,665,526	100.00	15,730,546	100.00	13,011,465	100.00	11,788,505	100.00	11,190,743	100.00
Shareholders' equity	10,797,414	51.0	11,460,433	55.5	9,268,002	58.9	6,616,613	50.9	6,067,978	51.5	5,620,199	50.2
Long-term debt (excluding current maturity)	3,545,300	16.7	3,455,552	16.7	2,596,566	16.5	2,533,850	19.5	2,474,995	21.0	2,885,828	25.8
Deferred taxation and income	918,687	4.3	710,377	3.4	396,510	2.5	209,633	1.6	277,828	2.4	66,511	0.6
Short-term debt (including current maturity of long-term debt)	2,314,653	10.9	1,646,743	8.0	1,229,955	7.8	1,335,169	10.3	1,046,570	8.9	1,033,824	9.2
Other current liabilities	3,601,001	17.0	3,392,421	16.4	2,239,513	14.2	2, <mark>3</mark> 16,200	17.8	1,921,134	16.3	1,584,381	14.2
Total Equity and Liabilities	21,177,055	100.00	20,665,526	100.00	15,730,546	100.00	13,011,465	100.00	11,788,505	100.00	11,190,743	100.00
Horizontal Analysis												
Property, plant and equipment	9,119,661	16.4	7,832,040	40.5	5,572,818	11.2	5,011,641	(6.3)	5,349,114	(2.4)	5,483,352	10.7
Investments including investment property	1,103,253	(11.7)	1,249,841	(13.8)	1,449,317	71.3	846,027	(8.2)	921,719	514.5	150,000	-
Other non current assets	19,737	(10.6)	22,076	-	22,076	0.9	21,871	10.0	19,879		19,879	-
Current assets	10,934,404	(5.4)	11,561,569	33.1	8,686,335	21.8	7,131,926	29.7	5,497,793	(0.7)	5,537,512	24.6
Total Assets	21,177,055	2.48	20,665,526	31.37	15,730,546	20.90	13,011,465	10.37	11,788,505	5.34	11,190,743	16.96
Total Assets	21,177,033	2.40	20,003,320	31.37	15,730,340	20.90	13,011,403	10.57	11,766,303	3.34	11,190,743	10.30
Shareholders' equity	10,797,414	(5.6)	11,443,280	23.5	9,268,002	40.1	6,616,613	9.0	6,067,978	8.0	5,620,199	6.4
Long-term debt (excluding current maturity)	3,545,300	2.6	3,455,552	33.1	2,596,566	2.5	2,533,850	2.4	2,474,995	(14.2)	2,885,828	25.0
Deferred taxation and income	918,687	26.3	727,530	83.5	396,510	89.1	209,633	(24.5)	277,828	317.7	66,511	(66.0)
Short-term debt (including current maturity of long-term debt)	2,314,653	40.6	1,646,743	33.9	1,229,955	(7.9)	1,335,169	27.6	1,046,570	1.2	1,033,824	133.1
Other current liabilities	3,601,001	6.1	3,392,421	51.5	2,239,513	(3.3)	2,316,200	20.6	1,921,134	21.3	1,584,381	18.3
Total Equity and Liabilities	21,177,055	2.48	20.665.526	31.37	15,730,546	20.90	13,011,465	10.37	11,788,505	5.34	11,190,743	16.96

#### Key Points:

Decrease in shareholder's equity is primarily because of loss incurred during the year. Increase in non-current liabilities is due to financing obtained for the expansion of weaving unit at Shahkot unit and modernization of production facilities at Raiwind unit.

Increase in short term debts is due increase in borrowing to meet the working capital requirement.

Increase in Property, plant and equipment is due the BMR spinning unit at Shahkot unit.

Decrease in Investments including investment property is mainly due to fair market value adjustment in equity investment.

Decrease in current assets is due to drcrease in short tem investment due to utilization of AMC investment to meet the working capital requirements.



# Independent Auditor's Modified Review Report

To the members of Suraj Cotton Mills Limited Review Report on the Statement of Compliance contained in Listed Companies (Code of Corporate Governance) Regulations, 2019

We have reviewed the enclosed Statement of Compliance with the Listed Companies (Code of Corporate Governance) Regulations, 2019 (the Regulations) prepared by the Board of Directors of Suraj Cotton Mills Limited (the Company) for the year ended 30 June 2023 in accordance with the requirements of regulation 36 of the Regulations.

The responsibility for compliance with the Regulations is that of the Board of Directors of the Company. Our responsibility is to review whether the Statement of Compliance reflects the status of the Company's compliance with the provisions of the Regulations and report if it does not and to highlight any non-compliance with the requirements of the Regulations. A review is limited primarily to inquiries of the Company's personnel and review of various documents prepared by the Company to comply with the Regulations.

As a part of our audit of the financial statements we are required to obtain an understanding of the accounting and internal control systems sufficient to plan the audit and develop an effective audit approach. We are not required to consider whether the Board of Directors' statement on internal control covers all risks and controls or to form an opinion on the effectiveness of such internal controls, the Company's corporate governance procedures and risks.

The Regulations require the Company to place before the Audit Committee, and upon recommendation of the Audit Committee, place before the Board of Directors for their review and approval, its related party transactions. We are only required and have ensured compliance of this requirement to the extent of the approval of the related party transactions by the Board of Directors upon recommendation of the Audit Committee.

Following instance of non-compliance with the requirement of the Regulations was observed which is not stated in the Statement of Compliance:

Composition of the audit committee is not as per the requirements of the regulation 27(1) of the Regulations as one of the members of the audit committee is executive director and except for him other members of the audit committee do not fall under the definition of "financially literate".

Based on our review, except for the above instance of non-compliance, nothing has come to our attention which causes us to believe that the Statement of Compliance does not appropriately reflect the Company's compliance, in all material respects, with the requirements contained in the Regulations as applicable to the Company for the year ended 30 June 2023.

**RIAZ AHMAD & COMPANY** 

Chartered Accountants

September 26, 2023

Lahore

**UDIN:** CR202310132U8YfsCt0m



To the members of Suraj Cotton Mills Limited Report on the Audit of the Financial Statements

#### Opinion

We have audited the annexed financial statements of Suraj Cotton Mills Limited (the Company), which comprise the statement of financial position as at 30 June 2023, and the statement of profit or loss, the statement of comprehensive income, the statement of changes in equity, the statement of cash flows for the year then ended, and notes to the financial statements, including a summary of significant accounting policies and other explanatory information, and we state that we have obtained all the information and explanations which, to the best of our knowledge and belief, were necessary for the purposes of the audit.

In our opinion and to the best of our information and according to the explanations given to us, the statement of financial position, the statement of profit or loss, the statement of comprehensive income, the statement of changes in equity and the statement of cash flows together with the notes forming part thereof conform with the accounting and reporting standards as applicable in Pakistan and give the information required by the Companies Act, 2017 (XIX of 2017), in the manner so required and respectively give a true and fair view of the state of the Company's affairs as at 30 June 2023 and of the loss, other comprehensive loss, the changes in equity and its cash flows for the year then ended.

### **Basis for Opinion**

We conducted our audit in accordance with International Standards on Auditing (ISAs) as applicable in Pakistan. Our responsibilities under those standards are further described in the Auditor's Responsibilities for the Audit of the Financial Statements section of our report. We are independent of the Company in accordance with the International Ethics Standards Board for Accountants' Code of Ethics for Professional Accountants as adopted by the Institute of Chartered Accountants of Pakistan (the Code) and we have fulfilled our other ethical responsibilities in accordance with the Code. We believe that the audit evidence we have obtained is sufficient and appropriate to provide a basis for our opinion.

#### **Key Audit Matters**

Key audit matters are those matters that, in our professional judgment, were of most significance in our audit of the financial statements of the current period. These matters were addressed in the context of our audit of the financial statements as a whole, and in forming our opinion thereon, and we do not provide a separate opinion on these matters.

Following are the key audit matters:

Key audit matters	How the matter was addressed in our audit
1. Inventory existence and valuation	
As at 30 June 2023, inventory is stated at Rupees 6,288.895 million, breakup of which is as follows:	Our procedures over existence and valuation of inventory included, but were not limited to:
- Stores, spare parts and loose tools Rupees 469.843 million.	To test the quantity of inventories at all locations, we assessed the corresponding inventory observation instructions and participated in inventory counts
- Stock-in-trade Rupees 5,819.052 million.	on sites. Based on samples, we performed test counts and compared the quantities counted by us
Inventory is measured at the lower of cost and net realizable value.	with the results of the counts of the management.  For a sample of inventory items, re-performed the weighted average cost calculation and compared the weighted average cost appearing on valuation sheets.

#### Key audit matters

We identified existence and valuation of inventory as a key audit matter due to its size, representing 29.70% of total assets of the Company as at 30 June 2023, and the judgment involved in valuation.

For further information on inventory, refer to the following:

- Summary of significant accounting policies, Inventories note 2.19 to the financial statements.
- Stores, spare parts and loose tools note 19 and Stock-in-trade note 20 to the financial statements.

#### How the matter was addressed in our audit

- We tested that the ageing report used by management correctly aged inventory items by agreeing a sample of aged inventory items to the last recorded invoice.
- On a sample basis, we tested the net realizable value of inventory items to recent selling prices and re-performed the calculation of the inventory write down, if any.
- We assessed the percentage write down applied to older inventory with reference to historic inventory write downs and recoveries on slow moving inventory.
- In the context of our testing of the calculation, we analysed individual cost components and traced them back to the corresponding underlying documents. We furthermore challenged changes in unit costs.
- We also made enquires of management, including those outside of the finance function, and considered the results of our testing above to determine whether any specific write downs were required.

#### 2. Revenue recognition

The Company recognized net revenue of Rupees 18,860.335 million for the year ended 30 June 2023.

We identified recognition of revenue as a key audit matter because revenue is one of the key performance indicator of the Company and gives rise to an inherent risk that revenue could be subject to misstatement to meet expectations or targets.

For further information, refer to the following:

- Summary of significant accounting policies, Revenue recognition note 2.23 to the financial statements.
- Revenue from contracts with customers note 28 to the financial statements.

Our procedures included, but were not limited to:

- We obtained an understanding of the process relating to recognition of revenue and testing the design, implementation and operating effectiveness of key internal controls over recording of revenue.
- We compared a sample of revenue transactions recorded during the year with sales orders, sales invoices, delivery documents and other relevant underlying documents.
- We compared a sample of revenue transactions recorded around the year- end with the sales orders, sales invoices, delivery documents and other relevant underlying documentation to assess if the related revenue was recorded in the appropriate accounting period.
- We assessed whether the accounting policies for revenue recognition complies with the requirements of IFRS 15 'Revenue from Contracts with Customers'.
- We also considered the appropriateness of disclosures in the financial statements.



#### Key audit matters

#### How the matter was addressed in our audit

#### 3. Capital expenditures

The Company is investing significant amounts in its operations and there are a number of areas where management judgement impacts the carrying value of property, plant and equipment and its respective depreciation profile. These include among other the decision to capitalize or expense costs; and review of useful life of the assets including the impact of changes in the Company's strategy.

We focused on this area since the amounts have a significant impact on the financial position of the Company and there is significant management judgment required that has significant impact on the reporting of the financial position for the Company. Therefore, considered as one of the key audit matters.

For further information, refer to the following:

- Summary of significant accounting policies, property, plant, equipment and deprecation note 2.8 to the financial statements.
- Property, plant and equipment note 14 to the financial statements.

Our procedures included, but were not limited to:

- We tested operating effectiveness of controls in place over the property, plant and equipment cycle including the controls over whether costs incurred on activities is capital or operating in nature.
- We evaluated the appropriateness of capitalization policies and depreciation rates.
- We performed tests of details on costs capitalized.
- We verified the accuracy of management's calculation used for the impairment testing.

# Information Other than the Financial Statements and Auditor's Report Thereon

Management is responsible for the other information. The other information comprises the information included in the annual report, but does not include the financial statements and our auditor's report thereon.

Our opinion on the financial statements does not cover the other information and we do not express any form of assurance conclusion thereon.

In connection with our audit of the financial statements, our responsibility is to read the other information and, in doing so, consider whether the other information is materially inconsistent with the financial statements or our knowledge obtained in the audit or otherwise appears to be materially misstated. If, based on the work we have performed, we conclude that there is a material misstatement of this other information, we are required to report that fact. We have nothing to report in this regard.

# Responsibilities of Management and Board of Directors for the Financial Statements

Management is responsible for the preparation and fair presentation of the financial statements in accordance with the accounting and reporting standards as applicable in Pakistan and the requirements of Companies Act, 2017 (XIX of 2017) and for such internal control as management determines is necessary to enable the preparation of financial statements that are free from material misstatement, whether due to fraud or error.

In preparing the financial statements, management is responsible for assessing the Company's ability to continue as a going concern, disclosing, as applicable, matters related to going concern and using the going concern basis of accounting unless management either intends to liquidate the Company or to cease operations, or has no realistic alternative but to do so.

Board of directors are responsible for overseeing the Company's financial reporting process.

#### Auditor's Responsibilities for the Audit of the Financial Statements

Our objectives are to obtain reasonable assurance about whether the financial statements as a whole are free from material misstatement, whether due to fraud or error, and to issue an auditor's report that includes our opinion. Reasonable assurance is a high level of assurance, but is not a guarantee that an audit conducted in accordance with ISAs as applicable in Pakistan will always detect a material misstatement when it exists. Misstatements can arise from fraud or error and are considered material if, individually or in the aggregate, they could reasonably be expected to influence the economic decisions of users taken on the basis of these financial statements.

As part of an audit in accordance with ISAs as applicable in Pakistan, we exercise professional judgment and maintain professional skepticism throughout the audit. We also:

- Identify and assess the risks of material misstatement of the financial statements, whether due to fraud or error, design and perform audit procedures responsive to those risks, and obtain audit evidence that is sufficient and appropriate to provide a basis for our opinion. The risk of not detecting a material misstatement resulting from fraud is higher than for one resulting from error, as fraud may involve collusion, forgery, intentional omissions, misrepresentations, or the override of internal control.
- Obtain an understanding of internal control relevant to the audit in order to design audit procedures that are appropriate in the circumstances, but not for the purpose of expressing an opinion on the effectiveness of the Company's internal control.
- Evaluate the appropriateness of accounting policies used and the reasonableness of accounting estimates and related disclosures made by management.
- Conclude on the appropriateness of management's use of the going concern basis of accounting and, based on the audit evidence obtained, whether a material uncertainty exists related to events or conditions that may cast significant doubt on the

Company's ability to continue as a going concern. If we conclude that a material uncertainty exists, we are required to draw attention in our auditor's report to the related disclosures in the financial statements or, if such disclosures are inadequate, to modify our opinion. Our conclusions are based on the audit evidence obtained up to the date of our auditor's report. However, future events or conditions may cause the Company to cease to continue as a going concern.

Evaluate the overall presentation, structure and content of the financial statements, including the disclosures, and whether the financial statements represent the underlying transactions and events in a manner that achieves fair presentation.

We communicate with the board of directors regarding, among other matters, the planned scope and timing of the audit and significant audit findings, including any significant deficiencies in internal control that we identify during our audit.

We also provide the board of directors with a statement that we have complied with relevant ethical requirements regarding independence, and to communicate with them all relationships and other matters that may reasonably be thought to bear on our independence. and where applicable, related safeguards.

From the matters communicated with the board of directors, we determine those matters that were of most significance in the audit of the financial statements of the current period and are therefore the key audit matters. We describe these matters in our auditor's report unless law or regulation precludes public disclosure about the matter or when, in extremely rare circumstances, we determine that a matter should not be communicated in our report because the adverse consequences of doing so would reasonably be expected to outweigh the public interest benefits of such communication.

### Report on Other Legal and Regulatory Requirements

Based on our audit, we further report that in our opinion:

- a) proper books of account have been kept by the Company as required by the Companies Act, 2017 (XIX of 2017);
- b) the statement of financial position, the statement of



profit or loss, the statement of comprehensive income, the statement of changes in equity and the statement of cash flows together with the notes thereon have been drawn up in conformity with the Companies Act, 2017 (XIX of 2017) and are in agreement with the books of account and returns;

c) investments made, expenditure incurred and guarantees extended during the year were for the purpose of the Company's business; and

d) zakat deductible at source under the Zakat and Ushr Ordinance, 1980 (XVIII of 1980), was deducted by the Company and deposited in the Central Zakat Fund established under section 7 of that Ordinance

The engagement partner on the audit resulting in this independent auditor's report is Atif Anjum.

RIAZ AHMAD & COMPANY

Chartered Accountants

September 26, 2023

Lahore

**UDIN:** AR202310132k4f3RKz5W

# Statement of Financial Position

as at 30 June 2023

		2023	2022
	Note	(Rupees in thousand)	
EQUITY AND LIABILITIES			
Share capital and reserves			
Authorized share capital			
50,000,000 (2022: 50,000,000) ordinary			
shares of Rupees 10/- each	/ '//	500,000	500,000
		440 700	110.700
Issued, subscribed and paid up share capital	3	443,722	443,722
Reserves	4	10,353,692	11,016,711
Total equity		10,797,414	11,460,433
LIABILITIES			
Non-current liabilities			1, <i>       </i> /
Long term financing - secured	5	3,545,300	3,455, <mark>003</mark>
Lease liability	6	-	549
Deferred liabilities	7	918,687	710,377
		4,463,987	4,165,929
Current liabilities			
Trade and other payables	8	3,279,900	3,013,743
Accrued mark-up	9	71,949	31,378
Short term borrowings	10	1,226,258	726,496
Current portion of non-current liabilities	11	1,088,395	920,247
Provision for taxation - net	12	241,839	339,987
Unclaimed dividend		7,313	7,313
		5,915,654	5,039,164
TOTAL LIABILITIES		10,379,641	9,205,093
CONTINGENCIES AND COMMITMENTS	13		
TOTAL EQUITY AND LIABILITIES		21,177,055	20,665,526

The annexed notes form an integral part of these financial statements.

CHIEF EXECUTIVE OFFICER

CHIEF FINANCIAL OFFICER

Newwell



# Statement of Financial Position

as at 30 June 2023

		2023	2022
	Note	(Rupees in	thousand)
ASSETS			
Non-current assets			
Property, plant and equipment			
Right-of-use asset	14	9,118,461	7,830,376
Investment properties	15	1,200	1,664
Long term investments	16	477,690	477,690
Long term deposits	17	625,563	772,151
	18	19,737	22,076
		10,242,651	9,103,957
Current assets			
Stores, spare parts and loose tools	19	469,843	257,298
Stock-in-trade	20	5,819,052	6,164,550
Trade debts	21	3,046,691	2,604,817
Loans and advances	22	108,240	76,638
Short term deposits and prepayments	23	238,478	171,760
Other receivables	24	485,557	216,571
Short term investments	25	601,511	1,623,048
Cash and bank balances	26	142,567	420,735
	'	10,911,939	11,535,417
Non current assets held for sale	27	22,465	26,152
		10,934,404	11,561,569
TOTAL ASSETS		21,177,055	20,665,526

Newwally

CHIEF EXECUTIVE OFFICER

DIRECTOR

# Statement of Profit or Loss

For the year ended 30 June 2023

		2023	2022
	Note	(Rupees in	n thousand)
Revenue from Contracts with Customers	28	18,860,335	23,500,659
Cost of Sales	29	(18,402,367)	(18,816,100)
Gross Profit		457,968	4,684,559
Distribution Cost	30	(209,728)	(240,476)
Administrative Expenses	31	(260,627)	(311,233)
Other Expenses	32	(115,083)	(601,664)
		(585,438)	(1,153,373)
		(127,470)	3,531,186
Other Income	33	332,030	401,703
Profit from Operations		204,560	3,932,889
Finance Cost	34	(319,866)	(213,906)
Loss / Profit Before Taxation		(115,306)	3,718,983
Taxation	35	(296,972)	(928,452)
Loss / Profit after taxation		(412,278)	2,790,531
Earnings per share - basic and diluted (Rupees)	36	(9.29)	62.89

The annexed notes form an integral part of these financial statements.

CHIEF EXECUTIVE OFFICER



# Statement of Comprehensive Income For the year ended 30 June 2023

	2023	2022
	(Rupees in	thousand)
Loss / Profit After Taxation	(412,278)	2,790,531
Other Comprehensive Loss		
Items that will not be reclassified to profit or loss:		
Loss arising on remeasurement of investments at fair value through other comprehensive income - net of tax	(73,252)	(194,716)
Items that may be reclassified subsequently to profit or loss	-	-
Other comprehensive loss for the year - net of tax	(73,252)	(194,716)
Total comprehensive loss for the year	(485,530)	2,595,815

The annexed notes form an integral part of these financial statements.

Newwelly

CHIEF EXECUTIVE OFFICER

DIRECTOR

# Statement of Changes in Equity For the year ended 30 June 2023

					Reserves				
			Capital reserve	es	_/_/	evenue Reserv	/es		
	Share Capital	Share premium reserve	Fair value reserve on FVTOCI investments	Sub Total	General Reserve	Un- appropriated Profit	Sub Total	Total	Total Equity
				(Rupees	in thousand)	/-/-/-/			
Balance as at 30 June 2021	403,384	29,000	9,985	38,985	3,714,000	5,1 <b>1</b> 1, <b>6</b> 33	8,825,633	8,864,618	9,268,002
Transactions with owners:									
Bonus shares issued for the year ended 30 June 2021 @ 10%	40,338	-	-	/-	/	(40,338)	(40,338)	(40,338)	
Final dividend for the year ended 30 June 2021 @ Rupees 10 per share	-	-	-	-	_///	(403,384)	(403,384)	(403,384)	(403,384)
Profit for the year	-	-	-	-		2,790,531	2,790,531	2,790,531	2,790,531
Other comprehensive income for the year	-	-	(194,716)	(194,716)		-	-	( <b>1</b> 94,71 <b>6</b> )	(194,716)
Total comprehensive income for the year	-	-	(194,716)	(194,716)	-	2,790,531	2,790, <mark>5</mark> 31	2,595,815	2,595,815
Balance as at 30 June 2022	443,722	29,000	(184,731)	(155,731)	3,714,000	7,458,442	11,172,442	11,016,711	11,460,433
Transactions with owners:									
Final dividend for the year ended 30 June 2022 @ Rupees 4 per share	-	-	-	-	-	(177,489)	(177,489)	(177,489)	(177,489)
Transfer of gain on disposal of FVTOCI investment to retained earnings	_	-	(169)	(169)	-	169	169	-	-
Loss for the year	-	-	-	-	-	(412,278)	(412,278)	(412,278)	(412,278)
Other comprehensive income for the year	-	-	(73,252)	(73,252)	-	-	-	(73,252)	(73,252)
Total comprehensive income for the year	-	-	(73,252)	(73,252)	-	(412,278)	(412,278)	(485,530)	(485,530)
Balance as at 30 June 2023	443,722	29,000	(258,152)	(229,152)	3,714,000	6,868,844	10,582,844	10,353,692	10,797,414

The annexed notes form an integral part of these financial statements.

CHIEF EXECUTIVE OFFICER



# Statement of Cash Flows

For the year ended 30 June 2023

	Note	2023 (Rupees in	2022 thousand)
CASH FLOWS FROM OPERATING ACTIVITIES			
Cash generated from operations	38	409,037	797,681
Finance cost paid Workers' profit participation fund paid Workers' welfare fund paid Income tax paid Profit on bank deposits received Gas infrastructure development cess paid Decrease in long term deposits		(279,007) (199,731) (11,524) (392,332) 40,249 (8,668) 2,339	(184,435) (165,741) - (384,885) 18,314 (52,009)
Net cash (used in) / generated from operating activities		(439,637)	28,925
CASH FLOWS FROM INVESTING ACTIVITIES			
Capital expenditure on property, plant and equipment Proceeds from disposal of property, plant and equipment Investments made Investments disposed of Dividends received Proceeds from disposal of non-current asset classified as held for sale Net cash used in investing activities		(1,986,020) 45,880 (3,530,927) 4,544,049 244,352 3,700 (678,966)	(2,889,142) 52,210 (3,379,967) 4,835,917 307,222 21,200 (1,052,560)
CASH FLOWS FROM FINANCING ACTIVITIES			
Long term financing obtained Repayment of long term financing Repayment of lease liability Short term borrowings - net Dividend paid Net cash from financing activities		899,014 (380,228) (624) 499,762 (177,489) 840,435	1,756,984 (489,590) (583) 297,042 (402,458) 1,161,395
Net (decrease) / increase in cash and cash equivalents		(278,168)	137,760
Cash and cash equivalents at the beginning of the year		420,735	282,975
Cash and cash equivalents at the end of the year		142,567	420,735

The annexed notes form an integral part of these financial statements.

CHIEF EXECUTIVE OFFICER

Newwelley

DIRECTOR

CHIEF FINANCIAL OFFICER

Mogen

For the year ended 30 June 2023

#### 1. THE COMPANY AND ITS OPERATIONS

Suraj Cotton Mills Limited (the Company) is a public limited Company incorporated in Pakistan 1.1 under the Companies Act, 1913 (Now Companies Act, 2017) and listed on Pakistan Stock Exchange Limited. Its registered office is situated at 7-B-III, Aziz Avenue, Gulberg-V, Lahore. The Company is engaged in manufacturing, sale and trading of yarn, cloth, and processing of cloth.

#### 1.2 Geographical location and addresses of all business units are as follows:

Sr. No.	Manufacturing units and offices	Address
1	Spinning unit - Karachi	Karachi - Hyderabad Motorway, Noori Abad, Jamshoro, Sindh.
2	Spinning unit and weaving unit - Shahkot	Kotla Kahloon, Shahkot, District Nankana Sahib, Punjab.
3	Spinning unit - Raiwind	4 K.M. Ra <mark>i</mark> wind Manga Road, Raiwi <mark>n</mark> d, Punjab.
4	Registered office and head office	7-B-III, Az <mark>i</mark> z Av <mark>en</mark> ue, <mark>G</mark> ulberg-V, La <mark>hore, Punj</mark> ab.
5	Office	Office No. 802 and 804, Tricon Corporate Centre, 73, Jail Road, Lahore.
6	Branch office	3rd floor, Cotton Exchange Building, I. I. Chundrigar Road, Karachi, Sindh.
7	Site for office	30-Q, Gulberg-II, Lahore.

#### SUMMARY OF SIGNIFICANT ACCOUNTING POLICIES 2.

The significant accounting policies applied in the preparation of these financial statements are set out below. These policies have been consistently applied to all years presented unless otherwise stated:

#### 2.1 Basis of preparation

#### a) Statement of compliance

These financial statements have been prepared in accordance with the accounting and reporting standards as applicable in Pakistan. The accounting and reporting standards applicable in Pakistan comprise of:

- International Financial Reporting Standards (IFRSs) issued by the International Accounting Standards Board (IASB) as notified under the Companies Act, 2017; and
- Provisions of and directives issued under the Companies Act, 2017.



For the year ended 30 June 2023

Where provisions of and directives issued under the Companies Act, 2017 differ from the IFRSs, the provisions of and directives issued under the Companies Act, 2017 have been followed.

### b) Accounting convention

These financial statements have been prepared under the historical cost convention except as otherwise stated in the respective accounting policies.

### c) Critical accounting estimates and judgments

The preparation of financial statements in conformity with the approved accounting standards requires the use of certain critical accounting estimates. It also requires the management to exercise its judgment in the process of applying the Company's accounting policies. Estimates and judgments are continually evaluated and are based on historical experience and other factors, including expectations of future events that are believed to be reasonable under the circumstances. The areas where various assumptions and estimates are significant to the Company's financial statements or where judgments were exercised in application of accounting policies are as follows:

#### Useful lives, patterns of economic benefits and impairments

Estimates with respect to residual values and useful lives and pattern of flow of economic benefits are based on the analysis of the management of the Company. Further, the Company reviews the value of assets for possible impairment on an annual basis. Any change in the estimates in the future might affect the carrying amount of respective item of property, plant and equipment with a corresponding effect on the depreciation charge and impairment.

### Inventories

Inventory write-down is made based on the current market conditions, historical experience and selling goods of similar nature. It could change significantly as a result of changes in market conditions. A review is made on each reporting date on inventories for excess inventories, obsolescence and declines in net realizable value and an allowance is recorded against the inventory balances for any such declines.

### Income tax

In making the estimates for income tax currently payable by the Company, the management takes into account the current income tax law and the decisions of appellate authorities on certain issues in the past.

For the year ended 30 June 2023

#### Allowance for expected credit losses

The allowance for Expected Credit Losses (ECLs) assessment requires a degree of estimation and judgement. It is based on the lifetime expected credit loss, grouped based on days overdue, and makes assumptions to allocate an overall expected credit loss rate for each group. These assumptions include recent sales experience and historical collection rates.

#### **Provisions**

As the actual outflows can differ from estimates made for provisions due to changes in laws, regulations, public expectations, technology, prices and conditions, and can take place many years in the future, the carrying amounts of provisions are reviewed at each reporting date and adjusted to take account of such changes. Any adjustments to the amount of previously recognized provision is recognized in the statement of profit or loss unless the provision was originally recognized as part of cost of an asset.

### Contingencies

The Company reviews the status of all pending litigations and claims against the Company. Based on the judgment and the advice of the legal advisors for the estimated financial outcome, appropriate disclosure or provision is made. The actual outcome of these litigations and claims can have an effect on the carrying amounts of the liabilities recognized at the statement of financial position date.

### Revenue from contracts with customers involving sale of goods

When recognizing revenue in relation to the sale of goods to customers, the key performance obligation of the Company is considered to be the point of delivery of the goods to the customer, as this is deemed to be the time that the customer obtains control of the promised goods and therefore the benefits of unimpeded access.

#### Impairment of investments in associates and joint ventures

In making the estimates of recoverable amount of the Company's investments in joint ventures, the management considers future cash flows.

d) Amendments to published approved accounting standards that are effective in current year and are relevant to the Company

Following amendments to published approved accounting standards are mandatory for the Company's accounting periods beginning on or after 01 July 2022:

Amendments to IAS 16 'Property, Plant and Equipment' - Proceeds before Intended Use'.



For the year ended 30 June 2023

- Amendments to IAS 37 'Provisions, Contingent Liabilities and Contingent Assets' Onerous Contracts – Cost of Fulfilling a Contract which amended IAS 1 'Presentation of Financial Statements'
- Annual improvements to IFRS standards 2018-2020 which amended IFRS 9 'Financial Instruments' and IFRS 16 'Leases'.
- 'Reference to the Conceptual Framework (Amendments to IFRS 3)' published by the International Accounting Standards Board (IASB) with amendments to IFRS 3 'Business Combinations'.

The above-mentioned amendments to approved accounting standards did not have any impact on the amounts recognized in prior period and are not expected to significantly affect the current or future periods.

e) Amendments to published approved accounting standards that are effective in current year but not relevant to the Company

There are amendments to published standards that are mandatory for accounting periods beginning on or after 01 July 2022 but are considered not to be relevant or do not have any significant impact on the Company's financial statements and are therefore not detailed in these financial statements.

f) Amendments to published approved accounting standards that are not yet effective but relevant to the Company

Following amendments to existing standards have been published and are mandatory for the Company's accounting periods beginning on or after 01 July 2023 or later periods:

Classification of liabilities as current or non-current (Amendments to IAS 1 'Presentation of Financial Statements') effective for the annual period beginning on or after 01 January 2023. These amendments in the

standards have been added to further clarify when a liability is classified as current. The standard also amends the aspect of classification of liability as non-current by requiring the assessment of the entity's right at the end of the reporting period to defer the settlement of liability for at least twelve months after the reporting period. An entity shall apply those amendments retrospectively in accordance with IAS 8 'Accounting Policies, Changes in Accounting Estimates and Errors'.

Disclosure of Accounting Policies (Amendments to IAS 1 'Presentation of Financial Statements' and IFRS Practice Statement 2 'Making Materiality Judgement') effective for annual periods beginning on or after 01 January 2023. These amendments are intended to help preparers in deciding which accounting policies to disclose in their financial statements. Earlier, IAS 1 states that an entity shall disclose its 'significant accounting policies' in their financial statements. These amendments shall assist the entities to disclose their 'material accounting policies' in their financial statements.

For the year ended 30 June 2023

Deferred Tax related to Assets and Liabilities arising from a Single Transaction (Amendments to IAS 12 'Income taxes') effective for annual periods beginning on or after 01 January 2023. These amendments clarify how companies account for deferred tax on transactions such as leases and decommissioning obligations.

Change in definition of Accounting Estimate (Amendments to IAS 8 'Accounting Policies, Changes in Accounting Estimates and Errors') effective for annual periods beginning on or after 1 January 2023. This change replaced the definition of Accounting Estimate with a new definition, intended to help entities to distinguish between accounting policies and accounting estimates.

On 31 October 2022, the IASB issued 'Non-current Liabilities with Covenants (Amendments to IAS 1)' to clarify how conditions with which an entity must comply within twelve months after the reporting period affect the classification of a liability. The amendments are effective for reporting periods beginning on or after 1 January 2024.

On 22 September 2022, the IASB issued 'Lease Liability in a Sale and Leaseback (Amendments' to IFRS 16)' with amendments that clarify how a seller-lessee subsequently measures sale and leaseback transactions that satisfy the requirements in IFRS 15 to be accounted for as a sale. The amendments are effective for annual periods beginning on or after 1 January 2024.

On 25 May 2023, the IASB issued 'Suppliers Finance Arrangements (Amendments to IAS 7and IFRS 7)' to add disclosure requirements, and 'signposts' within existing disclosure requirements, that ask entities to provide qualitative and quantitative information about supplier finance arrangement. The amendments are effective for the reporting period beginning on or after 1 January 2024.

Amendments to IFRS 10 'Consolidated Financial Statements' and IAS 28 'Investments in Associates and Joint Ventures' (deferred indefinitely) to clarify the treatment of the sale or contribution of assets from an investor to its associates or joint venture, as follows: require full recognition in the investor's financial statements of gains and losses arising on the sale or contribution of assets that constitute a business (as defined in IFRS 3 'Business Combinations'); require the partial recognition of gains and losses where the assets do not constitute a business, i.e. a gain or loss is recognized only to the extent of the unrelated investors' interests in that associate or joint venture. These requirements apply regardless of the legal form of the transaction, e.g. whether the sale or contribution of assets occur by an investor transferring shares in a subsidiary that holds the assets (resulting in loss of control of the subsidiary), or by the direct sale of the assets themselves.

The above amendments and improvements are likely to have no significant impact on the financial statements.



For the year ended 30 June 2023

# g) Standards and amendments to approved published standards that are not yet effective and not considered relevant to the Company

There are other standards and amendments to published standards that are mandatory for accounting periods beginning on or after 01 July 2023 but are considered not to be relevant or do not have any significant impact on the Company's financial statements and are therefore not detailed in these financial statements.

### 2.2 Functional and presentation currency

Items included in the financial statements of the Company are measured using the currency of the primary economic environment in which the Company operates (the functional currency). The financial statements are presented in Pak Rupees, which is the Company's functional and presentation currency. Figures are rounded off to the nearest thousand of Pak Rupees.

### 2.3 Foreign currency transactions and translation

All monetary assets and liabilities in foreign currencies are translated into Pak Rupees at exchange rates prevailing at the reporting date. Transactions in foreign currencies are translated into Pak Rupees at exchange rates prevailing at the dates of the transactions. Foreign exchange gains and losses resulting from the settlement of such transactions and from the translation at year end exchange rates of monetary assets and liabilities denominated in foreign currencies are charged or credited to statement of profit or loss. Non-monetary assets and liabilities that are measured in terms of historical cost in a foreign currency are translated into Pak Rupees at exchange rates prevailing at the date of transaction. Non-monetary assets and liabilities denominated in foreign currency that are stated at fair value are translated into Pak Rupees at exchange rates prevailing at the date when fair values are determined.

#### 2.4 Employee benefit

The Company operates an employee's funded provident fund scheme covering all its permanent employees. Equal monthly contributions are made both by the Company and employees at the rate of 6 percent of the basic salary to the fund. The Company's contributions to the fund are charged to statement of profit or loss.

#### 2.5 Taxation

### Current

Provision for current tax is based on the taxable income for the year determined in accordance with the prevailing law for taxation of income. The charge for current tax is calculated using prevailing tax rates or tax rates expected to apply to the profit for the year, if enacted. The charge for current tax also includes adjustments, where considered necessary, to provision for tax made in previous years arising from assessments framed during the year for such years.

For the year ended 30 June 2023

#### Deferred

Deferred tax is accounted for using the liability method in respect of all temporary differences arising from differences between the carrying amount of assets and liabilities in the financial statements and the corresponding tax bases used in the computation of the taxable profit. Deferred tax liabilities are generally recognized for all taxable temporary differences and deferred tax assets to the extent that it is probable that taxable profits will be available against which the deductible temporary differences, unused tax losses and tax credits can be utilized.

Deferred tax is calculated at the rates that are expected to apply to the period when the differences reverse based on tax rates that have been enacted or substantively enacted by the reporting date. Deferred tax is charged or credited in the statement of profit or loss, except to the extent that it relates to items recognized in other comprehensive income or directly in equity. In this case, the tax is also recognized in other comprehensive income or directly in equity, respectively.

#### 2.6 Borrowing

Financing and borrowings are recognized initially at fair value and are subsequently stated at amortized cost. Any difference between the proceeds and the redemption value is recognized in the statement of profit or loss over the period of the borrowings using the effective interest method.

#### 2.7 Borrowing cost

Interest, mark-up and other charges on long-term finances are capitalized up to the date of commissioning of respective qualifying assets acquired out of the proceeds of such long-term finances. All other interest, mark-up and other charges are recognized in statement of profit or loss.

#### 2.8 Property, plant, equipment and depreciation

#### Operating fixed assets

Operating fixed assets except freehold land are stated at cost less accumulated depreciation and accumulated impairment losses (if any). Cost of operating fixed assets consists of historical cost, borrowing cost pertaining to erection / construction period of qualifying assets and other directly attributable costs of bringing the asset to working condition. Freehold land is stated at cost less any recognized impairment loss.



For the year ended 30 June 2023

Subsequent costs are included in the asset's carrying amount or recognized as a separate asset, as appropriate, only when it is probable that future economic benefits associated with the item will flow to the Company and the cost of the item can be measured reliably. All other repair and maintenance costs are charged to statement of profit or loss during the period in which they are incurred.

### Depreciation

Depreciation on operating fixed assets is charged to the statement of profit or loss applying the reducing balance method so as to write off the cost / depreciable amount of the assets over their estimated useful lives except for leasehold land, which is depreciated over the lease period using straight-line method, at the rates given in note 14.1. Depreciations on additions is charged from the month in which the assets are available for use up to the month prior to disposal. The residual values and useful lives are reviewed by the management, at each financial period-end and adjusted if impact on depreciation is significant.

#### De-recognition

An item of operating fixed assets is de-recognized upon disposal or when no future economic benefits are expected from its use or disposal. Any gain or loss arising on de-recognition of the asset is included in the statement of profit or loss in the year the asset is de-recognized.

### Capital work-in-progress

Capital work-in-progress is stated at cost less identified impairment losses, if any. All expenditure connected with specific assets incurred during installation and construction period are carried under capital work-in-progress. These are transferred to operating fixed assets as and when these are available for use.

### 2.9 Investment properties

Land and building held for capital appreciation or to earn rental income are classified as investment properties. Investment properties except land, are stated at cost less accumulated depreciation and any recognized impairment loss. Land is stated at cost less any recognized impairment loss.

### 2.10 Right-of-use assets

A right-of-use asset is recognized at the commencement date of a lease. The right-of-use asset is measured at cost less accumulated depreciation and accumulated impairment losses (if any). Cost comprises of the initial amount of the lease liability, adjusted for, as applicable, any lease payments made at or before the commencement date net of any lease incentives received, any initial direct costs incurred, and, except where included in the cost of inventories, an estimate of costs expected to be incurred for dismantling and removing the underlying asset, and restoring the site or asset.

For the year ended 30 June 2023

Right-of-use assets are depreciated on a straight-line basis over the unexpired period of the lease or the estimated useful life of the asset, whichever is shorter. Where the Company expects to obtain ownership of the leased asset at the end of the lease term, the depreciation is charged over its estimated useful life. Right-of use assets are subject to impairment or adjusted for any re-measurement of lease liabilities.

The Company has elected not to recognize a right-of-use asset and corresponding lease liability for short-term leases with terms of 12 months or less and leases of low-value assets. Lease payments on these assets are charged to income as incurred.

#### 2.11 Lease liabilities

A lease liability is recognized at the commencement date of a lease. The lease liability is initially recognized at the present value of the lease payments to be made over the term of the lease, discounted using the interest rate implicit in the lease or, if that rate cannot be readily determined, the Company's incremental borrowing rate. Lease payments comprise of fixed payments less any lease incentives receivable, variable lease payments that depend on an index or a rate, amounts expected to be paid under residual value guarantees, exercise price of a purchase option when the exercise of the option is reasonably certain to occur, and any anticipated termination penalties. The variable lease payments that do not depend on an index or a rate are expensed in the period in which they are incurred.

Lease liabilities are measured at amortized cost using the effective interest method. The carrying amounts are re-measured if there is a change in the following: future lease payments arising from a change in an index or a rate used; residual guarantee; lease term; certainty of a purchase option and termination penalties. When a lease liability is re-measured, an adjustment is made to the corresponding right-of-use asset, or to statement of profit or loss if the carrying amount of the right-of-use asset is fully written down.

#### Investments and other financial assets 2.12

#### a) Classification

The Company classifies its financial assets in the following measurement categories:

- those to be measured subsequently at fair value (either through other comprehensive income, or through profit or loss), and
- those to be measured at amortized cost

The classification depends on the Company's business model for managing the financial assets and the contractual terms of the cash flows.



For the year ended 30 June 2023

For assets measured at fair value, gains and losses will either be recorded in profit or loss or other comprehensive income. For investments in debt instruments, this will depend on the business model in which the investment is held. For investments in equity instruments, this will depend on whether the Company has made an irrevocable election at the time of initial recognition to account for the equity investment at fair value through other comprehensive income. The Company reclassifies debt investments when and only when its business model for managing those assets changes.

#### b) Measurement

At initial recognition, the Company measures a financial asset at its fair value plus, in the case of a financial asset not at fair value through profit or loss, transaction costs that are directly attributable to the acquisition of the financial asset. Transaction costs of financial assets carried at fair value through profit or loss are expensed in profit or loss.

Financial assets with embedded derivatives are considered in their entirety when determining whether their cash flows are solely payment of principal and interest.

#### Debt instruments

Subsequent measurement of debt instruments depends on the Company's business model for managing the asset and the cash flow characteristics of the asset. There are three measurement categories into which the Company classifies its debt instruments:

### Amortized cost

Financial assets that are held for collection of contractual cash flows where those cash flows represent solely payments of principal and interest are measured at amortized cost. Interest income from these financial assets is included in other income using the effective interest rate method. Any gain or loss arising on derecognition is recognized directly in profit or loss and presented in other income / (other expenses) together with foreign exchange gains and losses. Impairment losses are presented as separate line item in the statement of profit or loss.

### Fair value through other comprehensive income (FVTOCI)

Financial assets that are held for collection of contractual cash flows and for selling the financial assets, where the assets' cash flows represent solely payments of principal and interest, are measured at FVTOCI. Movements in the carrying amount are taken through other comprehensive income, except for the recognition of impairment losses (and reversal of impairment losses), interest income and foreign exchange gains and losses which are recognized in profit or loss. When the financial asset is derecognized, the cumulative gain or loss previously recognized in other comprehensive income is reclassified from equity to profit or loss and recognized in other income / (other expenses). Interest income from these financial assets is included in other income using the effective interest rate method. Foreign exchange gains and losses are presented in other income / (other expenses) and impairment losses are presented as separate line item in the statement of profit or loss.

For the year ended 30 June 2023

### Fair value through profit or loss (FVTPL)

Assets that do not meet the criteria for amortized cost or FVTOCI are measured at FVTPL. A gain or loss on a debt instrument that is subsequently measured at FVTPL is recognized in profit or loss and presented net within other income / (other expenses) in the period in which it arises.

### Equity instruments

The Company subsequently measures all equity investments at fair value for financial instruments quoted in an active market, the fair value corresponds to a market price (level 1). For financial instruments that are not quoted in an active market, the fair value is determined using valuation techniques including reference to recent arm's length market transactions or transactions involving financial instruments which are substantially the same (level 2), or discounted cash flow analysis including, to the greatest possible extent, assumptions consistent with observable market data (level 3).

### Fair value through other comprehensive income (FVTOCI)

Where the Company's management has elected to present fair value gains and losses on equity investments in other comprehensive income, there is no subsequent reclassification of fair value gains and losses to profit or loss. Impairment losses (and reversal of impairment losses) on equity investments measured at FVTOCI are not reported separately from other changes in fair value.

### Fair value through profit or loss

Changes in the fair value of equity investments at fair value through profit or loss are recognized in other income / (other expenses) in the statement of profit or loss as applicable.

Dividends from such investments continue to be recognized in profit or loss as other income when the Company's right to receive payments is established.

#### 2.13 Financial liabilities - classification and measurement

Financial liabilities are classified as measured at amortized cost or FVTPL. A financial liability is classified as at FVTPL if it is classified as held-for-trading, it is a derivative or it is designated as such on initial recognition. Financial liabilities at FVTPL are measured at fair value and net gains and losses, including any interest expense, are recognized in profit or loss. Other financial liabilities are subsequently measured at amortized cost using the effective interest method. Interest expense and foreign exchange gains and losses are recognized in statement of profit or loss. Any gain or loss on de-recognition is also included in profit or loss.

#### 2.14 Impairment of financial assets

The Company recognizes loss allowances for ECLs on:



For the year ended 30 June 2023

- Financial assets measured at amortized cost;
- Debt investments measured at FVTOCI; and
- Contract assets.

The Company measures loss allowances at an amount equal to lifetime ECLs, except for the following, which are measured at 12-month ECLs:

- Debt securities that are determined to have low credit risk at the reporting date; and
- Other debt securities and bank balances for which credit risk (i.e. the risk of default occurring over the expected life of the financial instrument) has not increased significantly since initial recognition.

12-month ECLs are the portion of ECLs that result from default events that are possible within the 12 months after the reporting date (or a shorter period if the expected life of the instrument is less than 12 months).

When determining whether the credit risk of a financial asset has increased significantly since initial recognition and when estimating ECLs, the Company considers reasonable and supportable information that is relevant and available without undue cost or effort. This includes both quantitative and qualitative information and analysis, based on the Company's historical experience and informed credit assessment and including forward-looking information.

The Company assumes that the credit risk on a financial asset has increased significantly if it is more than past due for a reasonable period of time. Lifetime ECLs are the ECLs that result from all possible default events over the expected life of a financial instrument. 12-month ECLs are the portion of ECLs that result from default events that are possible within the 12 months after the reporting date (or a shorter period if the expected life of the instrument is less than 12 months). The maximum period considered when estimating ECLs is the maximum contractual period over which the Company is exposed to credit risk.

The Company has elected to measure loss allowances for trade debts using IFRS 9 simplified approach and has calculated ECLs based on lifetime ECLs. The Company has established a matrix that is based on the Company's historical credit loss experience, adjusted for forward-looking factors specific to the debtors and the economic environment. When determining whether the credit risk of a financial asset has increased significantly since initial recognition and when estimating ECLs, the Company considers reasonable and supportable information that is relevant and available without undue cost or effort. This includes both quantitative and qualitative information and analysis, based on the Company's historical experience and informed credit assessment including forward-looking information.

Loss allowances for financial assets measured at amortized cost are deducted from the gross carrying amount of the assets.

For the year ended 30 June 2023

The gross carrying amount of a financial asset is written off when the Company has no reasonable expectations of recovering of a financial asset in its entirety or a portion thereof. The Company individually makes an assessment with respect to the timing and amount of write-off based on whether there is a reasonable expectation of recovery. The Company expects no significant recovery from the amount written off. However, financial assets that are written off could still be subject to enforcement activities in order to comply with the Company's procedures for recovery of amounts due.

At each reporting date, the Company assesses whether financial assets carried at amortized cost and debt securities at FVTOCI are credit-impaired. A financial asset is 'credit-impaired' when one or more events that have a detrimental impact on the estimated future cash flows of the financial asset have occurred.

Evidence that a financial asset is credit-impaired includes the following observable data:

- significant financial difficulty of the debtor;
- a breach of contract such as a default;
- the restructuring of a loan or advance by the Company on terms that the Company would not consider otherwise;
- it is probable that the debtor will enter bankruptcy or other financial reorganization; or
- the disappearance of an active market for a security because of financial difficulties.

#### 2.15 De-recognition of financial assets and financial liabilities

#### Financial assets a)

The Company derecognizes a financial asset when the contractual rights to the cash flows from the asset expire, or it transfers the rights to receive the contractual cash flows in a transaction in which substantially all of the risks and rewards of ownership of the financial asset are transferred, or it neither transfers nor retains substantially all of the risks and rewards of ownership and does not retain control over the transferred asset. Any interest in such derecognized financial assets that is created or retained by the Company is recognized as a separate asset or liability.

#### b) Financial liabilities

The Company shall derecognize a financial liability (or a part of financial liability) from its statement of financial position when the obligation specified in the contract is discharged or cancelled or expires.

#### 2.16 Offsetting of financial instruments

Financial assets and financial liabilities are set off and the net amount is reported in the financial statements when there is a legal enforceable right to set off and the Company intends either to settle on a net basis or to realize the assets and to settle the liabilities simultaneously.



For the year ended 30 June 2023

### 2.17 Impairment of non-financial assets

Assets that have an indefinite useful life are not subject to depreciation and are tested annually for impairment. Assets that are subject to depreciation are reviewed for impairment at each statement of financial position date or whenever events or changes in circumstances indicate that the carrying amount may not be recoverable. An impairment loss is recognized for the amount for which assets carrying amount exceeds its recoverable amount. Recoverable amount is the higher of an asset's fair value less costs to sell and value in use. For the purposes of assessing impairment, assets are grouped at the lowest levels for which there are separately identifiable cash flows (cash-generating units). Non-financial assets that suffered an impairment are reviewed for possible reversal of the impairment at each reporting date. Reversals of the impairment losses are restricted to the extent that the asset's carrying amount does not exceed the carrying amount that would have been determined, net of depreciation or amortization, if impairment losses had not been recognized. An impairment loss or reversal of impairment loss is recognized in the statement of profit or loss.

### 2.18 Investments in associates and joint ventures

An associate is an entity over which the Company has significant influence. A joint venture is a joint arrangement whereby the joint venturers that have joint control of the arrangement have rights to the net assets of the arrangement.

Investments in associates and joint ventures are accounted for using the equity method of accounting, after initially being recognized at cost.

Under the equity method of accounting, the investments are initially recognized at cost and adjusted thereafter to recognize the Company's share of the post-acquisition profits or losses of the investee in profit or loss, and the Company's share of movements in other comprehensive income of the investee in other comprehensive income. Dividends received or receivable from investee companies are recognized as a reduction in the carrying amount of the investment.

When the Company's share of losses in an equity-accounted investment equals or exceeds its interest in the entity, including any other unsecured long-term receivables, the Company does not recognize further losses, unless it has incurred obligations or made payments on behalf of the other entity.

Unrealized gains on transactions between the Company and its associates and joint ventures are eliminated to the extent of the Company's interest in these entities. Unrealized losses are also eliminated unless the transaction provides evidence of an impairment of the asset transferred. Accounting policies of equity accounted investees have been changed where necessary to ensure consistency with the policies adopted by the Company.

For the year ended 30 June 2023

At each statement of financial position date, the Company reviews the carrying amounts of these investments to assess whether there is any indication that such investments have suffered an impairment loss. If any such indication exists, the recoverable amount is estimated in order to determine the extent of the impairment loss, if any, Impairment losses are recognized as expense in the statement of profit or loss.

#### 2.19 Inventories

Inventories, except for stock-in-transit and waste stock, are stated at lower of cost and net realizable value. Cost is determined as follows:

#### Stores, spares and loose tools

Usable stores, spares and loose tools are valued principally at cost using moving average cost formula less provision for slow moving, while items considered obsolete are carried at nil value. Items-in-transit are valued at cost comprising invoice value plus other charges paid thereon.

#### Stock-in-trade

Cost of raw material, work-in-process and finished goods is determined as follows:

For raw materials: Weighted average cost

For work-in-process and finished goods: At average manufacturing cost including proportion of production overheads

Materials in transit are valued at cost comprising invoice value plus other charges paid thereon Waste stocks are valued at net realizable value.

Net realizable value signifies the estimated selling price in the ordinary course of business less the estimated costs of completion and the estimated costs necessary to make a sale.

#### 2.20 Trade and other payables

Liabilities for trade and other amounts payable are initially recognized at fair value, which is normally the transaction cost and subsequently measured at amortized cost using the effective interest method.

#### 2.21 Trade and other receivables

Trade debts are initially recognized at fair value and subsequently measured at amortized cost using the effective interest method, less any allowance for expected credit losses.



For the year ended 30 June 2023

Other receivables are recognized at amortized cost, less any allowance for expected credit losses.

### 2.22 Non-current assets (or disposal groups) held for sale

Non-current assets (or disposal groups) are classified as assets held for sale when their carrying amount is to be recovered principally through a sale transaction and a sale is considered highly probable. They are stated at the lower of carrying amount and fair value less costs to sell.

#### 2.22 Revenue from contracts with customers

### i) Revenue recognition

#### (a) Sale of goods

Revenue from the sale of goods is recognized at the point in time when the customer obtains control of the goods, which is generally at the time of delivery.

#### (b) Interest

Interest income is recognized as interest accrues using the effective interest method. This is a method of calculating the amortized cost of a financial asset and allocating the interest income over the relevant period using the effective interest rate, which is the rate that exactly discounts estimated future cash receipts through the expected life of the financial asset to the net carrying amount of the financial asset.

#### (c) Dividend

Dividend on investments is recognized when right to receive the dividend is established.

#### 2.24 Contract assets

Contract assets arise when the Company performs its performance obligations by transferring goods to a customer before the customer pays its consideration or before payment is due. Contract assets are treated as financial assets for impairment purposes.

#### 2.25 Customer acquisition costs

Customer acquisition costs are capitalized as an asset where such costs are incremental to obtaining a contract with a customer and are expected to be recovered. Customer acquisition costs are amortized on a straight-line basis over the term of the contract.

For the year ended 30 June 2023

Costs to obtain a contract that would have been incurred regardless of whether the contract was obtained or which are not otherwise recoverable from a customer are expensed as incurred to profit or loss. Incremental costs of obtaining a contract where the contract term is less than one year is immediately expensed to profit or loss.

#### 2.26 Customer fulfilment costs

Customer fulfilment costs are capitalized as an asset when all the following are met: (i) the costs relate directly to the contract or specifically identifiable proposed contract; (ii) the costs generate or enhance resources of the Company that will be used to satisfy future performance obligations; and (iii) the costs are expected to be recovered. Customer fulfilment costs are amortized on a straightline basis over the term of the contract.

#### 2.27 Right of return assets

Right of return assets represents the right to recover inventory sold to customers and is based on an estimate of customers who may exercise their right to return the goods and claim a refund. Such rights are measured at the value at which the inventory was previously carried prior to sale, less expected recovery costs and any impairment.

#### 2.28 Contract liabilities

Contract liability is the obligation of the Company to transfer goods to a customer for which the Company has received consideration from the customer. If a customer pays consideration before the Company transfers goods, a contract liability is recognized when the payment is made. Contract liabilities are recognized as revenue when the Company performs its performance obligations under the contract.

#### 2.29 Refund liabilities

Refund liabilities are recognized where the Company receives consideration from a customer and expects to refund some, or all, of that consideration to the customer. A refund liability is measured at the amount of consideration received or receivable for which the Company does not expect to be entitled and is updated at the end of each reporting period for changes in circumstances. Historical data is used across product lines to estimate such returns at the time of sale based on an expected value methodology.

#### 2.30 Cash and cash equivalents

Cash and cash equivalents comprise cash in hand, cash at banks on current, saving and deposit accounts and other short term highly liquid instruments that are readily convertible into known amounts of cash and which are subject to insignificant risk of changes in values.



For the year ended 30 June 2023

#### 2.31 Provisions

Provisions are recognized when the Company has a present obligation (legal or constructive) as a result of past events and it is probable that an outflow of resources embodying economic benefits will be required to settle the obligations and a reliable estimate of the amount can be made.

### 2.32 Earnings per share

The Company presents earnings per share (EPS) data for its ordinary shares. EPS is calculated by dividing the profit or loss attributable to ordinary shareholders of the Company by the weighted average number of ordinary shares outstanding during the year.

### 2.33 Contingent assets

Contingent assets are disclosed when the Company has a possible asset that arises from past events and whose existence will only be confirmed by the occurrence or non-occurrence of one or more uncertain future events not wholly within the control of the Company. Contingent assets are not recognized until their realization becomes certain.

### 2.34 Contingent liabilities

Contingent liability is disclosed when the Company has a possible obligation as a result of past events whose existence will only be confirmed by the occurrence or non-occurrence of one or more uncertain future events not wholly within the control of the Company. Contingent liabilities are not recognized, only disclosed, unless the possibility of a future outflow of resources is considered remote. In the event that the outflow of resources associated with a contingent liability is assessed as probable, and if the size of the outflow can be reliably estimated, a provision is recognized in the financial statements.

#### 2.35 Segment reporting

Segment reporting is based on the operating (business) segments of the Company. An operating segment is a component of the Company that engages in business activities from which it may earn revenues and incur expenses, including revenues and expenses that relate to the transactions with any of the Company's other components. An operating segment's operating results are reviewed regularly by the chief executive officer to make decisions about resources to be allocated to the segment and assess its performance, and for which discrete financial information is available.

Segment results that are reported to the chief executive officer include items directly attributable to a segment as well as those that can be allocated on a reasonable basis. Those incomes, expenses, assets, liabilities and other balances which cannot be allocated to a particular segment on a reasonable basis are reported as unallocated.

The Company has following reportable business segments:

For the year ended 30 June 2023

Spinning: Production of different quality of yarn using natural and artificial fibers.

Weaving: Production of different quality of greige fabric using yarn.

Transactions among the business segments are recorded on arm's length basis in a manner similar to transactions with third parties. Inter segment sales and purchases are eliminated from the total.

#### 2.36 Share capital

Ordinary shares are classified as share capital. Incremental costs directly attributable to the issue of new shares are shown in equity as a deduction, net of tax.

#### 2.37 Government grants

Grants from the government are recognized at their fair value where there is a reasonable assurance that the grant will be received and the Company will comply with all attached conditions.

Government grants relating to costs are deferred and recognized in the profit or loss over the period necessary to match them with the costs that they are intended to compensate.

Government grants relating to the purchase of property, plant and equipment are included in noncurrent liabilities as deferred income and are credited to profit or loss over the expected lives of the related assets.

#### 2.38 Dividend and other appropriations

Dividend distribution to the Company's shareholders is recognized as a liability in the Company's financial statements in the period in which the dividends are declared and other appropriations are recognized in the period in which these are approved by the Board of Directors.

#### 2.39 Derivative financial instruments

Derivatives are initially recognized at fair value. Any directly attributable transaction costs are recognized in the statement of profit or loss as incurred. They are subsequently remeasured at fair value on regular basis and at each reporting date as a minimum, with all their gains and losses, realized and unrealized, recognized in the statement of profit or loss.



For the year ended 30 June 2023

### 3. ISSUED, SUBSCRIBED AND PAID UP SHARE CAPITAL

2023	2022		2023	2022
(No. of	f Shares)		(Rupees in	thousand)
17,400,000	17,400,000	Ordinary shares of Rupees 10 each fully paid up in cash Ordinary shares of Rupees 10 each	174,000	174,000
26,972,287	26,972,287	issued as fully paid bonus shares	269,722	269,722
44,372,287	44,372,287		443,722	443,722

### 3.1 Movement during the year

2023	2022		2023	2022
(No. of	Shares)		(Rupees in	n thousand)
44,372,287	40,338,443 4,033,844	At 01 July Ordinary shares of Rupees 10 each issued during the year as fully paid bonus shares	443,722 -	403,384 40,338
44,372,287	44,372 <mark>,</mark> 287	At 30 June	443,722	443,722

### 3.2 Ordinary shares of the Company held by the associated companies:

	2023	2022
	(No. of	Shares)
Crescent Powertech Limited	19,610,312	19,610,312
Premier Insurance Limited	1,478,825	1,478,825
	21,089,137	21,089,137

For the year ended 30 June 2023

		2023	2022
	Note	(Rupees in	thousand)
4.	RESERVES		
	Composition of reserves is as follows:		
	Capital reserves		
	Share premium reserve 4.1	29,000	29,000
	Fair value reserve on FVTOCI investments - net of deferred		
	income tax 4.2	(258,152)	(184,731)
		(229,152)	(155,731)
	Revenue reserves		
	General reserve	3,714,000	3,714,000
	Un-appropriated profit	6,868,844	7,458,442
		10,582,844	11,172,442
		10,353,692	11,016,711

- 4.1 This reserve can be utilized by the Company only for the purposes specified in section 81 of the Companies Act, 2017.
- 4.2 This represents unrealized loss on re-measurement of investments at fair value through other comprehensive income and is not available for distribution. Reconciliation of fair value reserve - net of deferred income tax is as under:

	2023	2022
	(Rupees in	thousand)
Balance as on 01 July	(221,235)	(13,517)
Less: Fair value adjustment during the year	(119,616)	(207,718)
Less: Transfer of loss on disposal of FVTOCI investment to retained earnings	(169)	
	(341,020)	(221,235)
Deferred income tax on equity investments	82,868	36,504
Balance as on 30 June	(258,152)	(184,731)



For the year ended 30 June 2023

						Note	202 e (Ru		2022 thousand)
5. I	LONG T	TERM FI	NANCINO	G - SECURE	ΞD				
From banking companies									
		9							
	ong tern ess: Cu		on shown u	under current l	liabilities	5.1 11		53,946 )8,646)	3,849,419 (394,416)
							3,54	45,300	3,455,003
	ENDER	2023 (Rupees in	2022 Thousand)	RATE OF INTEREST PER ANNUM	NUMBER OF INSTALLMENTS		INTEREST PAYABLE		SECURITY
	ong term ans	(nupees iii	mousand)						
	OB Bank mited	13,739	41,217	SBP rate for LTFF + 0.5%	Eleven equal semi annual instalments commenced on 10 September 2017 and ending on 10 September 2023 (Note 5.2).	-	Quarterly		
Lir	OB Bank nited	21,974	25,748	3 months KIBOR + 0.5%	Thirty four un-equal instalments commenced on 27 November 2019 and ending on 24 April 2029 (Note 5.2).	Quarterly	Quarterly	Joint pari passu charge over fixed assets of the Company aggregating to Rupees 3,434 million inclusive of 25% margin.	
	OB Bank nited	154,103	177,811	SBP rate for LTFF + 0.60%	Seventeen equal semi annual instalments commenced on 11 December 2021 and ending on 11 December 2029.	-	Quarterly		
	OB Bank mited	527,312	625,656	SBP rate for LTFF + 0.50%	One hundred and twenty two un-equal instalments commenced on 12 April 2019 and ending on 06 March 2029 (Note 5.2).	-	Quarterly		
Lir	OB Bank nited ote 5.3)	676,911	402,183	SBP rate for TERF + 1%	One hundred and sixty un-equal instalments commencing on 23 September 2023 and ending on 21 October 2032.	-	Quarterly		
	ied Bank nited	952,022	1,130,270	SBP rate for LTFF + 0.5%	One hundred and twenty eight un-equal instalments commenced on 11 July 2019 and ending on 08 August 2028 (Note 5.2).	-	Quarterly	fixed asse	passu charge over ts of the Company
Lir (N	ied Bank mited ote 5.3)	761,411	704,524	SBP rate for TERF + 1%	One hundred and thirty six un-equal instalments commenced on 04 May 2023 and ending on 15 September 2032.		Quarterly	aggregating to Rupees 3,534 million inclusive of 25% margin	
	nited Bank mited	165,814	192,344	SBP rate for LTFF + 1%	Thirty six quarterly installments commenced on 31 October 2019 and ending on 31 July 2029. (Note 5.2)		Quarterly	Rupees 8	passu charge of 54 million over fixed the Company inclusive nargin.
Lin	ank Alfalah mited ote 5.3)	717,915	549,666	SBP rate for TERF + 1%	Three hundred and eighty seven un-equal instalments commencing on 27 July 2023 and ending on 25 November 2032.		Quarterly	fixed asse	passu charge over ts of the Company ng to Rupees 1,334 usive of 25% margin.
Ba Lin	amba ank mited ote 5.3)	62,745 4,053,946	3,849,419	SBP rate for TERF + 2%	Twenty equal instalments commencing on 03 February 2025 and ending 03 November 2029.		Quarterly	Rupees 1	passu charge of 34 million over fixed the Company inclusive nargin.

For the year ended 30 June 2023

- 5.2 Repayment period includes deferment of repayment of principal loan amount by one year in accordance with State Bank of Pakistan BPRD Circular Letter No. 13 of 2020 dated 26 March 2020.
- 5.3 These loans are obtained by the Company under SBP Temporary Economic Refinance Facility (TERF). These are recognized and measured in accordance with IFRS 9 'Financial Instruments', Fair value adjustment is recognized at discount rate ranging from 7.88% to 17.77% per annum (2022; 7.88% to 11.26%) per annum).

			2023	2022	
		Note	(Rupees in thousand)		
6.	LEASE LIABILITY				
	Total lease liability		566	1,190	
	Less: Current portion shown under current liabilities	///11//	(566)	(641)	
			-	549	
6.1	Reconciliation of lease liability				
	Balance as on 01 July		1,190	1,773	
	Add: Interest accrued on lease liability	34	143	126	
	Less: Payments made during the year		(767)	(709)	
	Balance as on 30 June		566	1,190	
6.2	Maturity analysis of lease liability is as follows:				
	Up to 06 months		355	355	
	06 to 12 months		246	355	
	01 to 02 years		-	559	
			601	1,269	
	Less: Future finance cost		(35)	(79)	
	Present value of lease liability		566	1,190	
		'			

- 6.3 The implicit rate against lease liability ranges from 16.90% to 24.23% (2022; 9.85% to 9.97% per annum).
- 6.4 Lease from First Habib Modaraba is secured against title of leased asset, post dated cheques and security deposit of Rupees 0.205 million.

7.	DEFERRED LIABILITIES			
	Deferred income - Government grant	7.1	710,899	459,013
	Gas Infrastructure Development Cess (GIDC) payable	7.2	-	
	Deferred income tax liability - net	7.3	207,788	251,364
			918,687	710,377



For the year ended 30 June 2023

		2023	2022
	Note	(Rupees ir	n thousand)
7.1 Deferred income - Government grant			
Balance as on 01 July		555,574	163,925
Add: Recognized during the year		451,877	465,417
Less: Amortized during the year		(137,618)	(73,768)
		869,833	555,574
Less: Current portion shown under current liabilities	11	(158,934)	(96,561)
		710,899	459,013

7.1.1 The State Bank of Pakistan (SBP), through its Circular No. 01 and 02 of 2020 dated 17 March 2020 introduced a Temporary Economic Refinance Facility (TERF) for setting of new industrial units. One of the key feature of the refinance facility was that borrowers could obtain loans at mark-up rates that are below normal lending rates. As per International Accounting Standard (IAS) 20 'Accounting for Government Grants and Disclosure of Government Assistance', the benefit of a Government loan at a below-market rate of interest is treated as a Government Grant. The Company has obtained these loans as disclosed in note 5 to the financial statements. In accordance with IFRS 9 'Financial Instruments' loans obtained under the refinance facilities have been initially recognized at fair value which is the present value of loans proceeds received, discounted using prevailing market rates of interest for a similar instruments. Hence, the benefit of the below-market rate of interest has been measured as the difference between the initial carrying value of the loan determined in accordance with IFRS 9 and the proceeds received. This benefit is accounted for and presented as deferred grant in accordance with IAS 20. The grant is being amortized in the statement of profit or loss, in line with the recognition of interest expense the grant is compensating. There are no unfulfilled conditions or contingencies attached to this grant.

7.2	Gas Infrastructure Development Cess (GIDC) Payable		
	Gas Infrastructure Development Cess payable	428,629	467,212
	Add: Adjustment due to impact of IFRS 9 34	288	13,426
	Less: Payments made during the year	(8,668)	(52,009)
	Balance as on 30 June	420,249	428,629
	Less: Current portion shown under current liabilities 11	(420,249)	(428,629)
		-	-

7.2.1 This represents Gas Infrastructure Development Cess (GIDC) that was levied through GIDC Act, 2015. Honourable Supreme Court of Pakistan upheld the GIDC Act, 2015 to be constitutional and intra vires. With respect to GIDC payable to Sui Southern Gas Pipeline Limited, the Company has filed a review petition in Honourable Sindh High Court, Karachi which is pending for adjudication. GIDC payable is recognized at amortized cost in accordance with IFRS 9.

For the year ended 30 June 2023

		2023	2022
	Note	(Rupees in	thousand)
7.3	Deferred income tax liability - net		
	The deferred income tax liability / (asset) originated due to timing		
	differences relating to:		
	Deferred tax liabilities		
	Accelerated tax depreciation	509,809	374,888
	Right-of-use asset	332	329
		510,141	375,217
	Deferred tax assets		
	Un-realized loss on FVTPL investments	(59,981)	(33,890)
	Un-realized loss on FVTOCI investments	(82,868)	(36,504)
	Allowance for expected credit loss	(65,132)	(43,755)
	Provision for slow moving, obsolete and damaged store items	(15,324)	(9,468)
	Lease liability	(157)	(236)
	Available unused tax loss - unabsorbed tax depreciation	(78,891)	-
		(302,353)	(123,853)
		207,788	251,364

### 7.3.1 Movement in deferred tax balances during the year is as follows:

		2023		
	Opening balance	Recognized in statement of profit or loss	Recognized in other compre- hensive income	Closing balance
		Rupees in	thousand	
Accelerated tax depreciation	374,888	134,921	-	509,809
Right-of-use asset	329	3	-	332
Un-realized loss on FVTPL investments	(33,890)	(26,091)	-	(59,981)
Un-realized loss on FVTOCI investments	(36,504)	-	(46,364)	(82,868)
Allowance for expected credit loss	(43,755)	(21,377)	-	(65,132)
Provision for slow moving, obsolete and damaged store items	(9,468)	(5,856)	-	(15,324)
Lease liability	(236)	79	-	(157)
Available unused tax loss - unabsorbed tax depreciation	-	(78,891)	-	(78,891)
Minimum tax carry forward:				
Available	-	(230,484)	-	(230,484)
Movement in deferred income tax not recognized	-	(230,484)	-	(230,484)
Deferred income tax recognized	-	-	-	-
	251,364	2,788	(46,364)	207,788



For the year ended 30 June 2023

		20	22	
	Opening balance	Recognized in statement of profit or loss	Recognized in other comprehensive income	Closing balance
		Rupees in	thousand	
Accelerated tax depreciation	230,521	144,367	-	374,888
Right-of-use asset	395	(66)	-	329
Un-realized loss on FVTPL investments	(9,131)	(24,759)	-	(33,890)
Un-realized loss on FVTOCI investments	(23,502)	-	(13,002)	(36,504)
Allowance for expected credit loss	-	(43,755)	-	(43,755)
Provision for slow moving, obsolete and damaged store items	-	(9,468)	-	(9,468)
Lease liability	(330)	94	-	(236)
	197,953	66,413	(13,002)	251,364

7.3.2 'Deferred income tax asset has been recognised to the extent that the realization of related tax benefits is probable from future taxable profits. It is probable that sufficient taxable profits will be available for utilization of recognized deferred income tax asset. Detail of available unused tax loss and minimum tax carried forward is given as follows:

Available unused tax loss - unabsorbed tax depreciation

Accounting year to which tax loss relates	Amount	Accounting year in which tax loss will expire
	Rupees in thousand	
2023	272,038	Unlimited
		T
Accounting year to which minimum tax carry forward relates	Amount	Accounting year in which minimum tax carry forward will expire
	Rupees in thousand	
2023	230 484	2026

Minimum tax carry forward

For the year ended 30 June 2023

		2023	2022
	Note	(Rupees i	n thousand)
8.	TRADE AND OTHER PAYABLES		
	Creditors 8.1	1,336,910	1,014,758
	Contract liabilities - unsecured	73,938	78,430
	Accrued liabilities	1,410,642	1,357,271
	Infrastructure cess payable 8.2	283,955	181,799
	Payable to employees' provident fund trust	1,228	//// <u>-</u> /
	Income tax deducted at source	6,634	3,637
	Workers' profit participation fund 8.3		199,731
	Workers' welfare fund 8.4	166,593	178,117
		3,279,900	3,013,743
8.1	These include amounts due to following related parties:		
	The Crescent Textiles Mills Limited - associated company	28,058	4
	Shams Textile Mills Limited - associated company	-	5,249
	Premier Insurance Limited - associated company	1,959	5,251
	Crescent Fibers Limited - associated company	27,854	9,925
	Crescent Powertech Limited - associated company	-	23,838
	Mohammad Amin Mohammad Bashir Limited - associated company	462	462
		58,333	44,729

8.2 This represents provision for infrastructure cess imposed by the Province of Sindh through Sindh Finance Act, 1994 and its subsequent versions including the final version i.e. Sindh Development and Maintenance of Infrastructure Cess Act, 2017. The Company filed writ petition in Honourable Sindh High Court, Karachi whereby stay was granted and directions were given to provide bank guarantees in favour of Director Excise and Taxation, Karachi. The Honourable Sindh High Court, Karachi passed order dated 04 June 2021 against the Company and directed that bank guarantees should be encashed. Being aggrieved by the order, the Company along with others filed petitions for leave to appeal before Honourable Supreme Court of Pakistan against the Sindh High Court's judgment in relation to Sindh infrastructure development cess. On 01 September 2021, after hearing the petitioners, the Honourable Supreme Court dictated the order in open court granting leave to appeal to the petitioners and restraining the Sindh Government from encashing the bank guarantees furnished in pursuance of the interim orders passed by the Sindh High Court. The Honourable Supreme Court also directed to release the future consignments subject to furnishing of bank guarantees for the disputed amount. The detail of provision is as follows:



	Note	2023 (Rupees	2022 in thousand)
	Balance as on 01 July	181,799	
	Add: Provision made during the year	102,156	
	Balance as on 30 June	283,955	181,799
8.3	Workers' profit participation fund		
	Balance as on 01 July	199,731	165,741
	Add: Provision for the year 32	-	199,731
	Less: Payments made during the year	(199,731)	
	Balance as on 30 June	-	199,731
8.4	Workers' welfare fund		
0.1	Workers World Faria		
	Balance as on 01 July	178,117	102,219
	Add: Provision for the year 32	_	75,898
71	/	178,117	178,117
	Less: Payments made during the year	(11,524)	-
	Balance as on 30 June	166,593	178,117
9.	ACCRUED MARKUP		
	Long term financing	13,029	14,906
	Short term borrowings	58,920	16,472
		71,949	31,378
10.	SHORT TERM BORROWINGS		
	From banking companies - secured		
	Running finance 10.1 & 10.2	706,243	226,605
	Import loans 10.1 & 10.	<b>520,015</b>	499,891
		1,226,258	726,496

<sup>10.1</sup> These finances are obtained from banking companies under mark-up arrangements and are secured against joint pari passu hypothecation charge over current assets and pledge of stocks of the Company.

For the year ended 30 June 2023

- 10.2 The rates of mark-up range from 14.55% to 23.05% (2022: 7.95% to 15.66%) per annum during the year on the balance outstanding.
- 10.3 The rates of mark-up range from 5.25% to 22.95% (2022: 6.05% to 15.56%) per annum during the year on the balance outstanding.

				2023		2022
			Note	(Rupe	es in	thousand)
11.	CURRENT PORTION OF LONG TERM LIABILITIES					
	Current portion of long term financing		5	508,64	46	394,416
	Current portion of lease liability		6	56	66	641
	Current portion of deferred income - Government grant		7.1	158,93	34	96,561
	Current portion of GIDC		7.2	420,24	19	428,629
		· ·		1,088,39	95	920,247
12.	PROVISION FOR TAXATION - NET					
	Provision for taxation			857,64	<b>17</b>	1,116,234
	Less: Income tax refundable			(615,80	8)	(776,247)
				241,83	39	339,987

#### 13. CONTINGENCIES AND COMMITMENTS

iii) Outstanding foreign currency forward contracts are of Rupees Nil (2022: 439.899 Rupees million).



For the year ended 30 June 2023

### a) Contingencies

i) The Company filed a complaint dated 20 April 2022 against Chief Commissioner Inland Revenue in terms of section 10(1) of the Federal Tax Ombudsman (FTO) Ordinance, 2000 for delay in processing / sanctioning of sales tax refund of Rupees 69.657 million for the tax periods from December 2013 to October 2017. As per the tax department, the Company used to fall under zero-rated regime. Two electricity connections of the Company were included in Sales Tax General Order dated 13 September 2007 for the purpose of zero-rating. No zero-rated facility was however available on another electricity connection till 21 November 2017. On 21 November 2017, this electricity connection was included in Sales Tax General Order for zerorating. The Company filed writ petition before Honourable Lahore High Court, Lahore (LHC) against recovery notices issued by Lahore Electric Supply Company Limited for recovery of sales tax for above-mentioned periods. Petition was disposed by LHC on 21 September 2017 with direction that only tax department or competent authority, under law, shall be entitled to recover arrears of sales tax. LESCO vide letter dated 21 May 2021 directed the Company to deposit sales tax in its account since tax department has already recovered sales tax of Rupees 69.657 million which was deposited by the Company. Later, the Company requested for issuance of refund under section 66 of the Sales Tax Act, 1990. FTO vide order dated 01 June 2022 recommended the tax department to direct Commissioner Inland Revenue to process / sanction Company's refund claims for for the tax periods from December 2013 to October 2017 on provision of requisite documents by the Company. The Company is confident of favourable outcome of the matter, hence no provision thereagainst has been made in these financial statements.

ii) Guarantees of Rupees 463.976 million (2022: Rupees 323.049 million) are given by the banks of the Company to Sui Northern Gas Pipelines Limited against gas connections and Director Excise and Taxation, Karachi against infrastructure cess and others.

### b) Commitments

i) Contracts for capital expenditure are approximately of Rupees 753.275 million (2022: Rupees 1,753.577 million).

ii) Letters of credit other than for capital expenditure are of Rupees 1,383.491 million (2022: Rupees 1,645.484 million).

iii) Outstanding foreign currency forward contracts are of Rupees Nil (2022: 439.899 Rupees million).

			2023	2022
		Note	(Rupees ir	n thousand)
14	PROPERTY, PLANT AND EQUIPMENT			
	Operating fixed assets	14.1	7,051,705	7,735,315
	Capital work-in-progress	14.2	2,066,756	95,061
			9,118,461	7,830,376

'	Leasehold land	Buildings on leasehold land	Freehold land	Buildings on freehold land	Office premises	Plant and machinery	Electric installations	Furniture and fixtures	Office equipment	Vehicles	Total
At 30 June 2021											
Cost	2,108	49,580	452,300	940,527	121,912	7,067,942	175,731	3,549	61,527	152,824	9,028,000
Accumulated depreciation	(293)	(43,116)		(479,100)	(24,014)	(3,598,436)	(96,532)	(3,055)	(40,714)	(73,057)	(4,358,787)
Net book value	1,345	6,464	452,300	461,427	92,898	3,469,506	79,199	494	20,813	79,767	4,669,213
Year ended 30 June 2022											
Opening net book value	1,345	6,464	452,300	461,427	94,888	3,469,506	79,199	494	20,813	79,767	4,669,213
Additions	•	•	723,630	343,803	•	2,451,190	57,406	•	63,772	55,757	3,695,558
Disposals:											
Cost	1	1	1			(131,749)		1	1	(14,593)	(146,342)
Accumulated depreciation		,	,	,	•	107,078	'		,	10,372	117,450
J		,				(24,671)				(4,221)	(28,892)
Assets transferred to held for sale:											
Cost		1	1			(87,844)		1		1	(87,844)
Accumulated depreciation	1	,	1	,	•	73,898	'	,	1	1	73,898
						(13,946)					(13,946)
Depreciation charge	(21)	(646)	•	(54,738)	(9,790)	(482,933)	(10,661)	(49)	(5,147)	(22,633)	(586,618)
Closing net book value	1,324	5,818	1,175,930	750,492	88,108	5,399,146	125,944	445	79,438	108,670	7,735,315
At 30 June 2022											/
Cost	2,108	49,580	1,175,930	1,284,330	121,912	9,299,539	233,137	3,549	125,299	193,988	12,489,372
Accumulated depreciation	(784)	(43,762)	•	(533,838)	(33,804)	(3,900,393)	(107,193)	(3,104)	(45,861)	(85,318)	(4,754,057)
Net book value	1,324	5,818	1,175,930	750,492	88,108	5,399,146	125,944	445	79,438	108,670	7,735,315
Year ended 30 June 2023											
Opening net book value	1,324	5,818	1,175,930	750,492	88,108	5,399,146	125,944	445	79,438	108,670	7,735,315
Additions	•	,	•	,	•	•	•	/	. 4	14,328	14,328
Disposals:											
Cost	•	,	•	•	•	138,718		•	-/	7,741	146,459
Accumulated depreciation	•	•	•	•	1	(28,304)			-	(2,816)	(31,120)
•						(24,671)				(4,221)	(28,892)
Depreciation charge	(21)	(582)	-	(75,049)	(8,811)	(538,892)	(12,594)	(45)	(7,944)	(22,880)	(666,818)
Closing net book value	1,303	5,236	1,175,930	675,443	79,297	4,831,950	113,350	400	71,494	97,302	7,051,705
At 30 June 2023											
Cost	2,108	49,580	1,175,930	1,284,330	121,912	9,132,517	233,137	3,549	125,299	197,759	12,326,121
Accumulated depreciation	(802)	(44,344)		(608,887)	(42,615)	(4,300,567)	(119,787)	(3,149)	(53,805)	(100,457)	(5,274,416)
Net book value	1,303	5,236	1,175,930	675,443	79,297	4,831,950	113,350	400	71,494	97,302	7,051,705
Annual rate of depreciation	\ <u>\</u>	0,7		ç	0	Ç	Ç	Ş	9	00	
(0/)				?	•	!	!	,			



For the year ended 30 June 2023

Description	Quantity	Cost	Accumulated depreciation	Net book value	Sale	Gain / (loss)	Mode of disposal	Particulars of purchasers	purchasers
			A)(R	-(Rupees thousand)	(F				
Plant and machinery									
Cone Winding Schlafhorst 338	1	13,449	11,153	2,296	2,500	204	Negotiation	A.H Textiles Limited, Jhang	bu
Ring Spinning Frame RY 5	10	54,430	46,957	7,473	10,000	2,527	Negotiation	Ayesha Spinning Mills Limited, Lahore	mited, Lahore
Ring Spinning Frame RY 5	9	29,318	22,515	6,803	009'9	(203)	Negotiation	Shams Textile Mills Limited, Lahore	ed, Lahore
Ring Spinning Frame RY 5	5	25,729	20,506	5,223	2,000	(223)	Negotiation	Best Traders, Faisalabad	
Ring Spinning Frame RY 5	4	24,436	21,814	2,622	4,000	1,378	Negotiation	Mubashar Brothers, Faisalabad	salabad
Ring Spinning Frame RY 5	2	19,660	15,773	3,887	2,000	1,113	Negotiation	Mubashar Brothers, Faisalabad	salabad
Vehicles									
Honda City LE-18A-5861	_	1,748	1,041	707	2,400	1,693	Negotiation	Muhammad Ahmad, Nankana	ankana
Suzuki Swift LEC-18A-9029		1,555	887	899	1,725	1,057	Negotiation	Basit Ali, Sialkot	
Toyota Altis LEF-17-7354		2,090	1,518	572	3,400	2,828	Negotiation	Imran Butt, Lahore	
Aggregate of other items of		5,164	4,295	869	5,255	4,386			
operating fixed assets with									
individual book values not exceeding Bunees 500 000									
		177.579	146.459	31.120	45.880	14.760			
			9	-					
								2023	2022
							Note	(Rupees in thousand)	thousand)
14.1.2 Depreciation charge for the year has been allocated as follows:	for the year	has been a	llocated as f	ollows:					
Cost of sales							29	634,743	553,346
Administrative expenses	Ses						<u>S</u>	32,075	33,272
								666,818	586,618

13.1.1 Detail of operating fixed assets, exceeding the book value of Rupees 500,000 disposed of during the year is as follows:

 S
≶
$\frac{1}{2}$
Ÿ
as
9
æ
gs
<del>j</del>
Ħ
₫
5
$\alpha$
8
ä
. <u></u>
ŝ
Ę
pert
<u>6</u>
0
90
Ø
Ó
$\succeq$
<u>.</u>
0
ars
$\equiv$
읟
Ъã
_
က
Ξ.
7

Karachi - Hyderabad Motorway, Nooriabad, Jamshoro, Sindh. Kotla Kahloon, Shahkot, District Nankana Sahib, Punjab. 4 K.M. Raiwind Manga Road, Raiwind, Puniab.

For the year ended 30 June 2023

			2023	2022
		(	Rupees in th	ousand)
14.2 Capital Work in Progress				
Buildings on freehold land			190,251	20,833
Plant and machinery		1,8	306,394	4,117
Electric installations			70,111	70,111
		2,0	066,756	95,061
	Buildings on freehold land	Plant and machinery (Rupees in t	Electric installations housand)	Total
14.2.1 Movement in capital work in progress				
At 30 June 2021	233,247	653,126	15,104	
Add: Additions during the year	131,389	1,802 <mark>,</mark> 181	11 <mark>2</mark> ,4 <mark>1</mark> 3	63,772
Less: Capitalized during the year	(343,803)	( <mark>2,451</mark> ,190)	(5 <mark>7</mark> ,4 <mark>0</mark> 6)	(63,772)
At 30 June 2022	20,833	4,117	70,111	F
Add: Additions during the year	169,418	1,802,277	-	-
At 30 June 2023	190,251	1,806,394	70,111	-

			2023	2022
		Note	(Rupees ii	n thousand)
15.	RIGHT-OF-USE ASSET			
	Reconcilation of net carrying amount of right-of-use asset:			
	Balance as on 01 July		1,664	2,128
	Less: Depreciation expense for the year	31	(464)	(464)
	Balance as on 30 June		1,200	1,664

15.1 The Company obtained vehicle on lease from First Habib Modaraba. Lease term is three years.

16.	INVESTMENT PROPERTIES		
	Balance as on 01 July	477,690	477,690
	Add: Additions during the year	-	-
	Less: Disposed of during the year	-	-
	Balance as on 30 June	477,690	477,690



For the year ended 30 June 2023

16.1 These represent plots stated at cost. Market value of plots is estimated at Rupees 958.150 million (2022: Rupees 1,124.150 million). Forced sale value of investment properties as on the reporting date is Rupees 812.525 million (2022: Rupees 669.425 million). The valuation has been carried out by an independent valuer.

### 16.2 Particulars of investment properties are as follows:

Description	Address	Area of land (Kanals)
Residential Plots	Lake City, 13 K.M. Raiwind Road, Lahore.	39
Residential Plots	Central Boulevard Housing Scheme, Mouza Asal Suleman, Ferozepur Road, Lahore.	2.25
Commercial plots	Central Boulevard Housing Scheme, Mouza Asal Suleman, Ferozepur Road, Lahore.	0.2

			2023	2022
		Note	(Rupees in	thousand)
17.	LONG TERM INVESTMENTS			
	Investments in joint ventures - under equity method	17.1	-	-
	Equity instruments - at FVTOCI	17.2	619,433	766,021
	Knightbridge Residential Real Estate Partners (Partnership Firm)	17.3	6,130	6,130
			625,563	772,151
17.1	Investments in joint ventures - under equity method  \$2 Hydro Limited 24,000 (2022: 24,000) fully paid ordinary shares of Rupees 10 each. 10 each. Equity held 48% (2022: 48%)	17`.1.1		
	S2 Power Limited 24,000 (2022: 24,000) fully paid ordinary shares of Rupees 10 each.			-
	Equity held 48% (2022: 48%) S2 Solar Limited 25,000 (2022: 25,000) fully paid ordinary shares of Rupees 10 each. Equity held 50% (2022: 50%)	17`.1.1 17`.1.1		-
	Equity 1100 0070 (2022, 0070)	17.1.1	_	

For the year ended 30 June 2023

### 17.1.1 Reconciliation of investments in joint ventures under equity method:

			lydro		ower		Solar
			ited		nited		nited
		2023	2022	2023	2022	2023	2022
	Cook	040	0.40		THOUSANDS) -	050	050
	Cost Add: Advance for purchase of shares	240 18,232	240 18,232	240 533	240 533	250 2,747	250 2,747
	Add: Advance for purchase of shares	18,232	18,232	533	533	2,747	2,747
	Share of post acquisition reserves:						
		(5 = 0)	(== 1)	(		(==)	()
	As at 01 July	(354)	(354)	(773)	(773)	(52)	(52)
	Share of profit / (loss)	(05.4)	- (05.4)	(770)	(770)	- (50)	(50)
	As at 30 June Less: Impairment loss	(354) (18,118)	(354)	(773)	(773)	(52)	(52) (2.045)
	Less: impairment loss	(18,118)	(18,118)	-	/////	(2,945)	(2,945)
-					<del>////</del>	_	<del>////</del> /
17.1.2	Summarized statement of financial position						
	Current assets	160	160	2	2	511	511
	Non-current assets	31,264	31,264	-	-	2,633	2,633
	Current liabilities	(1,954)	(1,954)	_	-	_,	
	Non-current liabilities	-	-	_	-	_	' / <u>-</u>
	Share deposit money	(29,707)	(29,707)	(2,978)	(2,978)	(2,747)	(2,747)
	Net assets	(237)	(237)	(2,976)	(2,976)	397	397
		,	, , ,	, , ,			
17.1.3	Reconciliation to carrying amounts:						
	Net assets as at 01 July	(237)	(237)	(2,976)	(2,976)	397	397
	Loss after taxation	-	-	-	(145)	-	-
	Net assets as at 30 June	(237)	(237)	(2,976)	(2,976)	397	397
	Company's share	48.00%	48.00%	48.00%	48.00%	50.00%	50.00%
	Company's share	(114)	(114)	(533)	(533)	198	198
	Company's advance for purchase of shares	18,232	18,232	533	533	2,747	2,747
	Impairment loss	(18,118)	(18,118)	-		(2,945)	(2,945)
		-		-		-	
4744							
17.1.4	Summarized statement of comprehensive income						
	Revenue	_					
	i level lue						
	Loss for the period	_	=	_	-	_	
	Other comprehensive income	_	-	_	_	_	
	Total comprehensive loss	-		-	-	_	
	The above amounts of assets and liabilities include the followings:						
	Cash and cash equivalents	160	160	2	2	511	511
	Current financial liabilities (excluding trade and other payables and provisions)	-	-	-	-	-	
	Non-current financial liabilities (excluding trade and	_				_	-
	other payables and provisions)						
	Depreciation and amortisation	-		-		-	
	Interest income	-		-		-	
	Interest expense Income tax expense / income	-		-		-	<del>-</del>
	illoome tax expense / illoome	<u> </u>			·——		



For the year ended 30 June 2023

### 17.1.5 Interests in associates

Name of associated company	Note	Country of incorporation	% of ownership interest	Measurement method
S2 Hydro Limited	17.1.6	Pakistan	48.00%	Equity method
S2 Power Limited	17.1.7	Pakistan	48.00%	Equity method
S2 Solar Limited	17.1.8	Pakistan	50.00%	Equity method

- 17.1.6 S2 Hydro Limited was incorporated for setting up hydel power generation facilities. Its registered office is situated at 7 B III, Marina Homes, Aziz Avenue, Gulberg V, Lahore.
- 17.1.7 S2 Power Limited was incorporated to set up undertakings for electricity / power generation plants and to generate, accumulate, distribute and sell electricity. Its registered office is situated at 7 B III, Marina Homes, Aziz Avenue, Gulberg V, Lahore.
- 17.1.8 S2 Solar Limited was incorporated to set up undertakings for electricity / power generation plants and to generate, accumulate, distribute and sell electricity. Its registered office is situated at 7 B III, Marina Homes, Aziz Avenue, Gulberg V, Lahore.

			2023		2022			
		Cost	Fair value adjustment	Fair value	Cost	Fair value adjustment	Fair value	
			/_/	(Rupees in	thousand)			
17.2	Equity instruments - at FVTOCI							
	Quoted - Investments in related parties							
	Premier Insurance Limited							
	1,298,971 (2022: 1,298,971) fully paid ordinary shares of							
	of Rupees 10 each.	9,167	(2,672)	6,495	9,167	(3,529)	5,638	
	The Crescent Textile Mills Limited - associated company							
	2,060,625 (2022: 1,648,500) fully paid ordinary shares				////			
	of Rupees 10 each.	45,855	(19,273)	26,582	45,855	(8,784)	37,071	
	Crescent Steel and Allied Products Limited -				'//			
	associated company					////	////	
	1,222,000 (2022: 1,222,000) fully paid ordinary shares					W/////	(////	
	of Rupees 10 each.	81,193	(54,920)	26,273	81,193	(30,272)	50,921	
		136,215	(76,865)	59,350	136,215	(42, <mark>5</mark> 85)	93,6 <mark>3</mark> 0	
	Quoted - Others							
	Kot Adu Power Company Limited							
	525,000 (2022: 525,000) fully paid ordinary shares							
	of Rupees 10 each.	28,303	(17,383)	10,920	28,303	(13,850)	14,453	
	Nishat Mills Limited							
	1,125,000 (2022: 1,125,000) fully paid ordinary shares							
	of Rupees 10 each.	130,996	(67,130)	63,866	130,996	(47,847)	83,149	
	Pakistan State Oil Company Limited							
	198,360 (2022: 198,360) fully paid ordinary shares							
	of Rupees 10 each.	40,362	(18,342)	22,020	40,362	(6,276)	34,086	
	Oil & Gas Development Company Limited							
	550,000 (2022: 550,000) fully paid ordinary shares							
	of Rupees 10 each.	79,126	(36,226)	42,900	79,126	(35,857)	43,269	
	The Searle Company Limited							
	246,346 (2022: 197,077) fully paid ordinary shares							
	of Rupees 10 each.	43,244	(33,804)	9,440	43,244	(21,759)	21,485	
	DG Khan Cement Company Limited							
	1,212,400 (2022: 1,212,400) fully paid ordinary shares							
	of Rupees 10 each.	137,956	(75,760)	62,196	137,956	(62,181)	75,775	
	Fauji Fertilizer Company Limited							
	325,000 (2022: 325,000) fully paid ordinary shares							
	of Rupees 10 each.	28,259	3,734	31,993	28,259	7,563	35,822	
	5. 1.ap500 10 0d011.	20,200	3,707	01,000	20,200	] [	50,022	J



		2023			2022	
	Cost	Fair value adjustment	Fair value	Cost	Fair value adjustment	Fair value
			(Rupees in	thousand)		
Fatima Fertilizer Company Limited						
979,000 (2022: 979,000) fully paid ordinary shares of						
of Rupees 10 each.	34,896	(5,712)	29,184	34,896	2,110	37,006
Engro Corporation Limited						
4,700 (2022: 94,700) fully paid ordinary shares of						
of Rupees 10 each.	1,400	(179)	1,221	28,203	(3,857)	24,346
Engro Fertilizers Limited						
1,900,000 (2022: 1,900,000) fully paid ordinary shares						
of Rupees 10 each.	111,449	45,358	156,807	111,449	56,967	168,416
United Bank Limited						
220,700 (2022: 220,700) fully paid ordinary shares						
of Rupees 10 each.	45,720	(19,779)	25,941	45,720	(20,752)	24,968
or naposo to dash.	10,720	(10,770)	20,011	10,720	(20,702)	2 1,000
Kohinoor Textile Mills Limited						
799,900 (2 <mark>022</mark> : 799,900) fully paid ordinary shares of						
of Rupees 10 each.	39,149	1,574	40,723	39,149	846	39,995
Attock Refinery Limited						
125,000 (2022: 125,000) fully paid ordinary shares of						
of Rupees 10 each.	21,531	(77)	21,454	21,531	442	21,973
///////////////////////////////////////	,		,	,		
MCB Bank Limited						
200,140 (2022: 200,140) fully paid ordinary shares						
of Rupees 10 each.	39,959	(17,049)	22,910	39,959	(15,346)	24,613
Habib Bank Limited						
250,000 (2022: 250,000) fully paid ordinary shares						
of Rupees 10 each.	41,688	(23,380)	18,308	41,688	(18,853)	22,835
	824,038	(264,155)	559,883	850,841	(178,650)	672,191
Unquoted - Others						
TCC Management Services (Private) Limited (Note 17.2.1)						
200,000 (2022: 200,000) fully paid ordinary shares						
of Rupees 10 each.	200	-	200	200	-	200
	960,453	(341,020)	619,433	987,256	(221,235)	766,021

<sup>17.2.1</sup> Investment in ordinary shares of TCC Management Services (Private) Limited has not been measured at fair value as required by IFRS 9 'Financial Instruments' as it will have immaterial impact and thus carried at cost.

<sup>17.3</sup> Investment in Knightbridge Residential Real Estate Partners (Partnership Firm) is carried at cost being immaterial.

For the year ended 30 June 2023

			2023	2022
		Note	(Rupees in t	housand)
18.	LONG TERM DEPOSIT			
	Deposit against leased asset		205	205
	Deposits - others	18.1	19,532	21,871
			19,737	22,076

18.1 These mainly includes interest free deposits made to utility companies for the provision of utility connection. These are not being carried at amortized cost, as required by IFRS 9 as it will have immaterial impact and thus carried at historical cost.

### 19. STORES, SPARE PARTS AND LOOSE TOOLS

Stores	498,921	289,85 <mark>8</mark>
Spare parts	25,714	14,939
Loose tools	548	318
	525,183	305,115
Less: Provision for slow moving, obsolete and		
damaged store items 19.2	(55,340)	(47,817)
	469,843	257,298

19.1 Stores, spares and loose tools include stock-in-transit of Rupees 5.811 million (2022: Rupees 8.052 million).

19.2	Provision for slow moving, obsolete and damaged store items			
	Balance as on 01 July		47,817	43,639
	Less: Provision made during the year	32	7,523	4,178
	Balance as on 30 June		55,340	47,817
20.	STOCK-IN-TRADE			
	Raw materials	20.1 & 20.2	2,847,828	2,129,234
	Work-in-process		346,703	350,705
	Finished goods	20.3	2,601,680	3,660,577
	Waste		22,841	24,034
			5,819,052	6,164,550



For the year ended 30 June 2023

- 20.1 Raw materials include stock-in-transit of Rupees 288.483 million (2022: Rupees 303.654 million).
- 20.2 During the previous year, as a result of fire at cotton godown, some cotton bales got burnt. The carrying value of the burnt raw materials was Rupees 91.066 million. The Company claimed such losses from insurance providers as referred to in Note 33.1.
- 20.3 Stock-in-trade of Rupees 194.483 million (2022: Rupees 570.416 million) is being carried at net realizable value.
- 20.4 The aggregate amount of write-down of inventories to net realizable value recognized as an expense during the year was Rupees 19.671 million (2022: Rupees 22.083 million).

		2023	2022
	Note	(Rupees i	n thousand)
21.	TRADE DEBTS		
	Considered good:		
	Secured (against letters of credit)	-	34,451
	Unsec <mark>ure</mark> d:		
	- Related party 21.1, 21.2 & 21.3	375	13,447
	- Others 21.4	3,281,535	2,777,903
	/////	3,281,910	2,825,801
	Less: Allowance for expected credit loss 21.5	(235,219)	(220,984)
	///. //////////////////////////////////	3,046,691	2,604,817
21.1	This represents amount due from following related party:		
	The Crescent Textile Mills Limited - associated company	153	204
	Crescent Powertech Limited - associated company	-	68
	ICON Global (Private) Limited - associated company	8	8
	ACME Mills (Private) Limited - associated company	214	13,167
		375	13,447

21.2 The maximum aggregate amount receivables from related parties at the end of any month during the year was as follows:

The Crescent Textile Mills Limited - associated company	15,124	20,208
Crescent Powertech Limited - associated company	-	68
ICON Global (Private) Limited - associated company	8	8
ACME Mills (Private) Limited - associated company	38,955	19,970

For the year ended 30 June 2023

21.3 As at 30 June 2023, trade debts due from related parties amounting to Rupees 0.375 million (2022: Rupees 0.643 million) were past due but not impaired. The ageing analysis of these trade debts is as follows:

		2023	2022
	Note	(Rupees in t	housand)
Up to 30 days		106	166
31 to 60 days		-	302
61 to 90 days		108	128
Above 90 days		161	47
		375	643

21.4 As at 30 June 2023, trade debts due from other than related parties of Rupees 674.915 million (2022: Rupees 870.703 million) were past due but not impaired. These relate to a number of independent customers from whom there is no recent history of default. The ageing analysis of these trade debts is as follows:

	Up to 30 days	394,022	537,390
	31 to 60 days	15,890	115,099
	61 to 90 days	67,475	170,361
	Above 90 days	197,528	47,853
		674,915	870,703
21.5	Allowance for expected credit loss		
	Opening balance	220,984	49,190
	Add: Recognized during the year 32	14,235	171,794
	Closing balance	235,219	220,984
21.6	Types of counterparties		
	Export		
	Corporate	-	34,451
	Local		
	Corporate	2,559,506	2,525,055
	Others	722,404	266,295
-		3.281.910	2.825.801

21.7 Secured trade debts amounting to Rupees Nil (2022: Rupees 34.451 million) represents receivable from parties situated in Karachi Export Processing Zone.



For the year ended 30 June 2023

			2023	2022
		Note	(Rupees i	n thousand)
22.	LOANS AND ADVANCES			
	Considered good:			
	Employees	22.1	6,464	4,115
	Advances to suppliers		16,486	46,977
	Letters of credit		16,948	25,546
	Due from related parties	22.2 & 22.3	68,342	-
			108,240	76,638

22.1 These represent interest free short term loans and advances given to employees as per Company's policy for general purposes. These are secured against balance to the credit of employees in the provident fund trust and are recoverable in equal monthly instalments.

22.2	These include amounts due from following related parties.  These are neither past due nor impaired.		
	Shams Textile Mills Limited - associated company	7,177	-
	Crescent Powertech Limited - associated company	61,155	-
	Premier Insurance Limited - associated company	10	-
	///// •	68,342	-

22.3 As at 30 June 2023, due from related parties amounting to Rupees 68.342 million (2022: Rupees Nil) were past due but not impaired. The ageing analysis of due from related parties is as follows:

Up to 30 days	-	-
31 to 60 days	-	-
61 to 90 days	7,177	-
Above 90 days	61,165	-
	68,342	-

22.4 The maximum aggregate amount receivable from related parties at the end of any month during the year was as follows:

Shams Textile Mills Limited - associated company	7,572	-
Crescent Powertech Limited - associated company	89,196	_
Premier Insurance Limited - associated company	10	-

			2023	2022
		Note	(Rupees in	
	//			
23.	SHORT TERM DEPOSITS AND PREPAYMENTS			
	Security deposits		225,945	161,126
	Prepayments		12,533	10,634
		/////	238,478	171,760
24.	OTHER RECEIVABLES			
	Claims receivable	24.1	54,677	95,351
	Sales tax refundable		430,880	121,185
	Other receivables		-	35/
	I		485,557	216,571

<sup>24.1</sup> These include amount receivable from Premier Insurance Limited - associated company against stock-in-trade burnt in fire amounting to Rupees 24.504 million (2022: Rupees 78.342 million).

25.	SHORT TERM INVESTMENTS			
	At fair value through profit or loss:			
	Equity instruments	25.1	211,928	290,072
	Mutual funds	25.2	389,583	1,332,976
			601,511	1,623,048



			2023				
	Note	Carrying value	Unrealised gain / (loss)	Fair value	Carrying value	Unrealised gain / (loss)	Fair value
				(Rupees in	thousand)		
Equity instruments							
2,200 (2022: 2,200) fully paid ordinary shares of							
Rupees 1,000 each.		-		_	_		
<b>\                                    </b>	25.1.1						
		-	-	-	-	-	
		_	-	-	_	-	
Quoted - Others							
Samba Bank Limited							
1,652,306 (2022: 1,652,306) fully paid ordinary							
		16 259	(2 227)	12 021	11 027	5 201	16,258
ornapees to each.		10,236	(3,337)	12,921	11,007	0,221	10,200
Fauii Cement Company Limited							
of Rupees 10 each.		21,255	(1,410)	19,845	34,500	(13,245)	21,255
GlaxoSmithKline Pakistan Limited							
79,700 (2022: 79,700) fully paid ordinary shares							
of Rupees 10 each.	/	9,957	(3,950)	6,007	13,204	(3,247)	9,957
	,						
Pakistan Telecommunication Limited							
of Rupees 10 each.		3,828	(522)	3,306	6,512	(2,684)	3,828
TDI Turkica Caritad							
		1.459	(497)	962	3 128	(1.669)	1,459
		., .55	(.5.)	332	0,120	(1,000)	1,100
First Equity Modaraba							
1,848,000 (2022: 1,848,000) fully paid certificates							
of Rupees 10 each.		13,860	(6,468)	7,392	12,474	1,386	13,860
Nishat Chunian Power Limited							
		4		45.55			,
of Rupees 10 each.		11,928	1,432	13,360	12,016	(88)	11,928
TRG Pakistan Limited							
		7 733	1 480	9 213	29 200	(0.876)	19,333
	Unquoted - Investments in related parties Premier Financial Services (Private) Limited - associated company 2,200 (2022: 2,200) fully paid ordinary shares of Rupees 1,000 each.  Crescent Spinning Mills Limited 208,800 (2022: 208,800) fully paid ordinary shares of Rupees 10 each.  Quoted - Others Samba Bank Limited 1,652,306 (2022: 1,652,306) fully paid ordinary shares of Rupees 10 each.  Fauji Cement Company Limited 1,687,500 (2022: 1,500,000) fully paid ordinary shares of Rupees 10 each.  GlaxoSmithKline Pakistan Limited 79,700 (2022: 79,700) fully paid ordinary shares of Rupees 10 each.  Pakistan Telecommunication Limited 550,000 (2022: 550,000) fully paid ordinary shares of Rupees 10 each.  TPL Trakker Limited 160,000 (2022: 160,000) fully paid ordinary shares of Rupees 10 each.  First Equity Modaraba 1,848,000 (2022: 1,848,000) fully paid certificates of Rupees 10 each.	Equity instruments  Unquoted - Investments in related parties Premier Financial Services (Private) Limited - associated company 2,200 (2022: 2,200) fully paid ordinary shares of Rupees 1,000 each.  Crescent Spinning Mills Limited 208,800 (2022: 208,800) fully paid ordinary shares of Rupees 10 each.  Quoted - Others Samba Bank Limited 1,652,306 (2022: 1,652,306) fully paid ordinary shares of Rupees 10 each.  Fauji Cement Company Limited 1,637,500 (2022: 1,500,000) fully paid ordinary shares of Rupees 10 each.  GiaxoSmithKline Pakistan Limited 79,700 (2022: 79,700) fully paid ordinary shares of Rupees 10 each.  Pakistan Telecommunication Limited 550,000 (2022: 550,000) fully paid ordinary shares of Rupees 10 each.  TPL Trakker Limited 160,000 (2022: 160,000) fully paid ordinary shares of Rupees 10 each.  First Equity Modaraba 1,848,000 (2022: 1,848,000) fully paid certificates of Rupees 10 each.  Nishat Chunian Power Limited 800,000 (2022: 800,000) fully paid ordinary shares of Rupees 10 each.  TRG Pakistan Limited 100,000 (2022: 250,000) fully paid ordinary shares of Rupees 10 each.  TRG Pakistan Limited 100,000 (2022: 250,000) fully paid ordinary shares	Equity instruments  Unquoted - Investments in related parties Premier Financial Services (Private) Limited - associated company 2,200 (2022: 2,200) fully paid ordinary shares of Rupees 1,000 each.  Crescent Spinning Mills Limited 205,800 (2022: 208,800) fully paid ordinary shares of Rupees 10 each.  Cuoted - Others Samba Bank Limited 1,652,306 (2022: 1,652,306) fully paid ordinary shares of Rupees 10 each.  Fauji Cement Company Limited 1,687,500 (2022: 1,500,000) fully paid ordinary shares of Rupees 10 each.  ClaxoSmithKline Pakistan Limited 79,700 (2022: 79,700) fully paid ordinary shares of Rupees 10 each.  Pakistan Telecommunication Limited 550,000 (2022: 550,000) fully paid ordinary shares of Rupees 10 each.  3,828  TPL Trakker Limited 160,000 (2022: 160,000) fully paid ordinary shares of Rupees 10 each.  1,459  First Equity Modaraba 1,848,000 (2022: 1848,000) fully paid ordinary shares of Rupees 10 each.  13,860  Nishat Chunian Power Limited 800,000 (2022: 800,000) fully paid ordinary shares of Rupees 10 each.  11,928  TRG Pakistan Limited 100,000 (2022: 250,000) fully paid ordinary shares of Rupees 10 each.  11,928	Equity instruments  Unquoted - Investments in related parties  Premier Financial Services (Private) Limited - associated company 2,200 (2022: 2,200) fully paid ordinary shares of Rupees 1,000 each.  Crescent Spinning Mills Limited 25.1.1 208.800 (2022: 208,800) fully paid ordinary shares of Rupees 10 each.  Guoted - Others  Samba Bank Limited 1,652,306 (2022: 1,652,306) fully paid ordinary shares of Rupees 10 each.  Fauji Cement Company Limited 1,687,500 (2022: 1,500,000) fully paid ordinary shares of Rupees 10 each.  GlaxoSmithKline Pakistan Limited 79,700 (2022: 79,700) fully paid ordinary shares of Rupees 10 each.  Pakistan Telecommunication Limited 550,000 (2022: 550,000) fully paid ordinary shares of Rupees 10 each.  Pakistan Telecommunication Limited 650,000 (2022: 160,000) fully paid ordinary shares of Rupees 10 each.  1,459 1,459 1,459 1,459 1,432 1,432 1,432 1,432	Note   Carrying   gain / value   Closs	Note   Carrying   gain / value   val	Note   Carrying   Spain / (Sas)   Fair   Carrying   Spain / (Sas)   Spain /

			2023			2022		
	Note	Carrying value	Unrealised gain / (loss)	Fair value	Carrying value	Unrealised gain / (loss)	Fair value	
				(Rupees in	thousand)			
Aisha Steel Mills Limited								
854,500 (2022: 854,500) fully paid ordinary shares								
of Rupees 10 each.		9,442	(4,828)	4,614	21,286	(11,844)	9,442	
ICI Pakistan Limited								
10,000 (2022: 10,000) fully paid ordinary shares								
of Rupees 10 each.		7,246	(1,205)	6,041	8,688	(1,442)	7,246	
Arif Habib Corporation Limited								
100,000 (2022: 100,000) fully paid ordinary shares								
of Rupees 10 each.		3,700	(1,213)	2,487	4,003	(303)	3,700	
Power Cement Limited								
2,000,000 (2022: 2,000,000) fully paid ordinary						<i>                                     </i>	'   / /	
shares of Rupees 10 each.		10,640	(2,440)	8,200	19,220	(8,580)	10,640	
Sui Northern Gas Pipelines Limited								
100,000 (2022: 100,000) fully paid ordinary shares of								
of Rupees 10 each.		3,421	516	3,937	4,858	(1,437)	3,421	
Service Global Footwear Limited								4
529,544 (2022: 429,544) fully paid ordinary shares								
of Rupees 10 each.		21,277	(6,513)	14,764	29,248	(7,971)	21,277	
Hi-Tech Lubricants Limited								
960,000 (2022: 800,000) fully paid ordinary shares								
of Rupees 10 each.		38,064	(17,683)	20,381	56,728	(18,664)	38,064	
Azgard Nine Limited								
1,500,000 (2022: 1,500,000) fully paid ordinary shares								
of Rupees 10 each.		15,420	(6,420)	9,000	50,835	(35,415)	15,420	
National Refinery Limited								
75,000 (2022: 75,000) fully paid ordinary shares								
of Rupees 10 each.		18,943	(7,693)	11,250	36,196	(17,253)	18,943	
Netsol Technologies Limited								
130,000 (2022: 130,000) fully paid ordinary shares								
of Rupees 10 each.		12,966	(3,238)	9,728	22,097	(9,131)	12,966	



For the year ended 30 June 2023

		2023			2022	
Note	Carrying value	Unrealised gain / (loss)	Fair value	Carrying value	Unrealised gain / (loss)	Fair value

----- (Rupees in thousand) -----

#### Indus Motor Company Limited

10,000 (2022: 10,000) fully paid ordinary shares of Rupees 10 each.

#### Maple Leaf Cement Factory Limited

300,000 (2022: 300,000) fully paid ordinary shares of Rupees 10 each.

#### The HUB Power Company Limited

291,367 (2022: Nil) fully paid ordinary shares of Rupees 10 each.

#### Bank Alfalah Limited

300,000 (2022: Nil) fully paid ordinary shares of Rupees 10 each.

#### Octopus Digital Limited

31,661 (202<mark>2</mark>: 27,532) fully paid ordinary shares of Rupees 10 each.

11,444	(2,012)	9,432	12,541	(1,097)	11,444
8,205	294	8,499	14,094	(5,889)	8,205
19,863	410	20,273	23,213	(3,350)	19,863
9,600	(468)	9,132	9,710	(110)	9,600
1,963 278,472	(779) (66,544)	1,184 211,928	1,118 435,915	845 (145,843)	1,963 290,072
278,472	(66,544)	211,928	435,915	(145,843)	290,072

25.1.1 The official liquidator had submitted the statement in Lahore High Court for final liquidation of the Company and final decision is still awaited.

### 26.2 Mutual funds

2023		2022			2023			2022	
	Number	er of units Name of fund		Carrying value	Unrealised gain/(loss)	Fair value	Carrying value	Unrealised gain/(loss)	Fair value
						( Rupees In	Thousand )		
	2,595,383	2,251,448	Alfalah GHP Money Market Fund B Growth Units	256,485	34	256,519	221,179	300	221,479
		19,231,112	NBP Money Market Fund	-	-	-	190,361	625	190,986
	<u> </u>	198,394	Atlas Money Market Fund	-	-	-	100,366	320	100,686
	-	47,042,646	ABL Cash Fund	-	-	-	479,040	866	479,906
	1,302,419	1,882,518	HBL Cash Fund	131,963	1,099	133,062	190,501	223	190,724
	-	1,472,801	MCB Cash Management Optimizer	-	-	-	148,632	563	149,195
	22		UBL Liquidity Plus Fund	-	2	2	-	-	-
	3,897,824	72,078,919		388,448	1,135	389,583	1,330,079	2,897	1,332,976

For the year ended 30 June 2023

			2023	2022
		Note	(Rupees in t	thousand)
26.	CASH AND BANK BALANCES			
	With banks:			
	On current accounts		29,139	41,821
	On PLS saving accounts	26.1	111,687	376,172
			140,826	417,993
	Cash in hand	// ///	1,741	2,742
			142,567	420,735

**26.1** Rate of profit on bank deposits ranges from 6% to 19.50% (2022: 5.50% to 12.25%) per annum.

27.	NON CURRENT ASSETS CLASSIFIED AS HELD FOR SALE			
	Opening balance		26,152	23,866
	Add: Addition during the year	14.1	-	13,946
			26,152	37,812
	Less: Disposed of during the year	27.2	(3,687)	(11,660)
	Closing balance		22,465	26,152

- 27.1 These represent items of plant and machinery. Carrying amounts of these assets will be recovered principally through sale transaction rather than through continuing use. The Company intends to dispose of plant and machinery items and anticipates that the disposal will be completed subsequent to the reporting period. The Company is currently in negotiation with some potential buyers. The Directors of the Company expect that the fair value less cost to sell of these assets will be higher than the aggregate carrying amount of the related assets.
- 27.2 Detail of assets, exceeding the book value of Rupees 500,000, disposed of during the year is as follows:

Description	Quantity	Cost	Accumulated depreciation	Net book value ipees in Thou	Sale proceeds sand)	Gain	Mode of disposal	Particulars of purchaser
Plant and machinery								
Compressor - C80 MX2	2	24,637	20,950	3,687	3,700	13	Negotiation	Mubashar Brothers, Faisalabad



For the year ended 30 June 2023

28.	REVENUE FROM CONTRACTS WITH CUSTOMERS	Note	2023 (Rupees ir	2022 n thousand)
	Export sales Local sales	28.1	424,252 18,436,083 18,860,335	204,506 23,296,153 23,500,659
28.1	Local sales Sales Less: Sales tax	28.1.1	21,605,797 (3,169,714) 18,436,083	27,269,013 (3,972,860) 23,296,153

- 28.1.1 Local sales include waste sales of Rupees 1,132.083 million (2022: Rupees 1,053.956 million).
- 28.2 The amount of Rupees 58.702 million included in contract liabilities (Note 8) at 30 June 2022 has been recognised as revenue during the year. (2022: Rupees 58.196 million).

### 28.3 Disaggregation of revenue from contracts with customers

In the following table, revenue from contracts with customers is disaggregated by primary geographical market, major products and timing of revenue recognition:

	Spi	Spinning		aving	Total - (	Company
///。,////	2023	2022	2023	2022	2023	2022
			(Rupees in	thousand)		
Primary geographical markets						
Pak <mark>i</mark> stan Pakistan	10,388,920	13,517,104	8,047,163	9,779,049	18,436,083	23,296,153
Italy	-	-	46,153	59,777	46,153	59,777
Portugal	-	-	113,025	86,373	113,025	86,373
Sri Lanka	4,623	4,971	-	-	4,623	4,971
Karachi Export Processing Zone	3,880	18,596	-	-	3,880	18,596
Bangladesh	_	-	158,795	34,789	158,795	34,789
China	-	-	97,776	-	97,776	-
	10,397,423	13,540,671	8,462,912	9,959,988	18,860,335	23,500,659
Major products lines						
Yam	10,378,215	13,469,371	-	-	10,378,215	13,469,371
Greige fabric	-		8,462,912	9,959,988	8,462,912	9,959,988
Cotton	19,208	71,300	-	-	19,208	71,300
	10,397,423	13,540,671	8,462,912	9,959,988	18,860,335	23,500,659
		,				
Timing of revenue recognition						
Products transferred at a point in time	10,397,423	13,540,671	8,462,912	9,959,988	18,860,335	23,500,659
Products transferred over time	-	-	-	-	-	
	10,397,423	13,540,671	8,462,912	9,959,988	18,860,335	23,500,659

<sup>28.4</sup> Revenue is recognised at point in time as per the terms and conditions of underlying contracts with customers.

			2023	2022
		Note	(Rupees in	thousand)
00	COOT OF CALES			
29.	COST OF SALES			
	Raw materials consumed	29.1	13,361,775	17,386,979
	Sizing expenses		110,937	114,879
	Salaries, wages and other benefits	29.2	1,003,086	1,189,694
	Stores, spare parts and loose tools consumed		223,394	275,676
	Packing materials consumed		125,251	181,714
	Repair and maintenance		90,302	101,367
	Fuel and power		1,712,570	1,935,900
	Insurance		43,490	36,275
	Other factory overheads		32,727	25,820
	Depreciation on property, plant and equipment	1 <mark>4</mark> .1.2	634,743	553,346
			17,338,275	<mark>2</mark> 1,801,650
	Work-in-process			
	Opening stock		350,705	183,121
	Closing stock		(346,703)	(350,705)
			4,002	(167,584)
	Cost of goods manufactured		17,342,277	21,634,066
	Finished goods			
	Openings stock		3,684,611	866,645
	Closing stock		(2,624,521)	(3,684,611)
			1,060,090	(2,817,966)
			18,402,367	18,816,100
29.1	Raw materials consumed			
	Opening stock		2,129,234	2,153,916
	Add: Purchased during the year		14,080,369	17,453,363
	Less: Loss of raw materials due to fire	20.2	-	(91,066)
			16,209,603	19,516,213
	Less: Closing stock		(2,847,828)	(2,129,234)
			13,361,775	17,386,979

<sup>29.2</sup> Salaries, wages and other benefits include provident fund contribution of Rupees 24.591 million (2022: Rupees 26.065 million) by the Company.



For the year ended 30 June 2023

		Note	2023 (Rupoes in	2022 thousand)
		11016	(Hupees III	triousariuj
30.	DISTRIBUTION COST			
	Salaries and other benefits	30.1	7,854	8,244
	Outward freight and shipment		36,254	39,124
	Commission to selling agents		158,613	188,898
	Clearing and forwarding		5,943	3,746
	Export development surcharge		1,064	464
			209,728	240,476

30.1 Salaries and other benefits include provident fund contribution of Rupees 0.288 million (2022: Rupees 0.293 million) by the Company.

31. ADMINISTRATIVE EXPENSES			
Salaries and other benefits (Note 31.1)	31.1	150,208	138,460
Vehicles' running and maintenance		10,074	9,087
Travell <mark>ing and</mark> conveyance		9,357	7,257
Rent, rates and taxes	31.2	9,505	9,410
Insurance		2,930	3,496
Entertainment		564	487
Advertisement		347	240
Communication		1,768	1,809
Electricity and gas		11,674	9,249
Printing and stationery		3,993	6,172
Repair and maintenance		9,028	8,866
Fee and subscription		7,080	7,212
Depreciation on property, plant and equipment	14.1.2	32,075	33,272
Depraciation on right-of-use asset	15	464	464
Donations	31.3 & 31.4	11,560	75,752
		260,627	311,233

<sup>31.1</sup> Salaries and other benefits include provident fund contribution of Rupees 4.518 million (2022: Rupees 3.979 million) by the Company.

<sup>31.2</sup> This includes rent expense of Rupees 9.248 million (2022: Rupees 8.653 million) relating to short term leases and leases of low value assets.

For the year ended 30 June 2023

		Note	(Rupees in	thousand)
31.3	'The name of donees to whom donation amount exceeded million) are as follows:	Rupees 1.156	million (2022: F	Rupees 7.575
	The Citizens Foundation		-	10,000
	Shaukat Khanum Memorial Cancer Hospital	<del>'                                    </del>	-	10,000
	Layton Rahmatulla Benevolent Trust		-	10,000
	All Pakistan Textile Mills Association (Flood Relief)	// ///	10,000	/////
31.4	There is no interest of any director or his spouse in donees'	fund.		
32.	OTHER EXPENSES			
	Legal and professional Auditor's remuneration Workers' profit participation fund	32.1 8.3	7,244 2,530	4,794 2,299 199,731
	Workers' welfare fund	8.4		75,898
	Provision for slow moving, obsolete and damaged store	0.4	-	70,090
	items	19.2	7,523	4,178
	Allowance for expected credit loss	21.5	14,235	171,794
	Unrealised loss on re-measurement of investments at fair value through profit or loss  Net exchange loss  Miscellaneous		65,409 18,097 45	142,946 - 24
			115,083	601,664
32.1	Auditor's remuneration  Audit fee		2,098	1,907
	Half yearly review and other certifications		325	295
	Tall youry to viow and out of oor unoutono		020	200

2023

107

2,530

97

2,299

2022

Out of pocket expenses



For the year ended 30 June 2023

	Note	2023 (Rupees in	2022 thousand)
33.	OTHER INCOME	` .	,
	Income from financial assets		
	Dividend income	244,352	307,222
	Profit on deposits with banks	40,249	18,314
	Gain on sale of investments at fair value through profit or loss	30,023	18,917
	Net exchange gain	-	6,827
		314,624	351,280
	Income from non-financial assets		
	Gain on sale of property, plant and equipment - net 14.1.1	14,760	23,318
	Gain on sale of non-current assets classified as held for sale 27.2	13	9,540
	Gain on insurance claim of raw materials written off due to fire 33.1	-	12,276
	Scrap sales	2,633	5,289
		17,406	50,423
		332,030	401,703

As referred in Note 20.2, during the previous year, as a result of a fire incident at cotton godown some cotton bales got burnt. The Company filed the insurance claim in respect of its raw materials. The insurer appointed a surveyor who completed its survey and assessed the insurance claim at Rupees 103.342 million. Out of total claim, the Company has received proceeds of Rupees 78.838 million from the insurer as at 30 June 2023. The carrying value of burnt raw materials was Rupees 91.066 million, hence gain recognized during the previous year on insurance claim of raw materials written off due to fire amounted to Rupees 12.276 million.

34. FINANCE COST			
Mark-up on:			
Long term financing		116,539	111,186
Short term borrowings		187,062	74,125
Lease liability	6.1	143	126
Adjustment due to impact of IFRS 9	7.2	288	13,426
Bank charges and commission		15,834	15,043
		319,866	213,906

For the year ended 30 June 2023

			2023	2022
		Note	(Rupees in t	thousand)
35.	TAXATION			
	Current	35.1	294,184	862,039
	Deferred	·////	2,788	66,413
			296,972	928,452

35.1 The provision for current tax mainly represents minimum tax on local sales under section 113, final tax on export sales under section 154 and super tax on income calculated as per section 4C of the Income Tax Ordinance, 2001. Reconciliation of tax expense and product of accounting profit multiplied by the applicable tax rate is as follows:

### 35.2 Reconciliation between tax expense and accounting profit

Accounting (loss) / profit before taxation	(115,306)	3,718,983
Applicable tax rate	29%	29%
Tax on accounting (loss) / profit	(33,439)	1,078,505
Tax effect of capital gain taxed at a lower rate	(4,425)	(756)
Tax effect of final tax regime income taxed at a lower rate	6,618	(371,689)
Tax effect of dividend income taxed at a lower rate	(35,028)	(43,011)
Tax effect arising as a consequence of recognition of deferred income tax	2,788	66,413
Tax effect of super tax	9,867	229,376
Tax effect of section 7E	9,582	11,242
Tax effect of minimum tax	230,484	-
Others	110,525	(41,628)
	296,972	928,452



		2023 (Rupees in	2022 thousand)
36.	(LOSS) / EARNINGS PER SHARE - BASIC AND DILUTED		
	There is no dilutive effect on the basic (loss) / earnings per share which is based on:	(412,278)	2,790,531
		Num	nbers
	Weighted average number of ordinary shares	44,372,287	44,372,287
		Rup	pees
	(Loss) / earnings per share	(9.29)	62.89
	Note	2023 (Rupees in	2022 thousand)
	. 1		
37.	CASH GENERATED FROM OPERATIONS		
	(Loss) / profit before taxation	(115,306)	3,718,983
	Adjustments for non-cash charges and other items:  Depreciation on property, plant and equipment	666,818	586,618
	Depreciation on right-of-use asset	464	464
	Gain on sale of investments at fair value through profit or loss	(30,023)	(18,917)
	Gain on disposal of property, plant and equipment - net	(14,760)	(23,318)
	Gain on disposal of assets classified as held for sale	(13)	(9,540)
	Exchange loss / (gain)	18,097	(6,827)
	Dividend income	(244,352)	(307,222)
	Allowance for expected credit loss	14,235	171,794
	Provision for slow moving, obsolete and damaged store items	7,523	4,178
	Provision for workers' profit participation fund	-	199,731
	Provision for slow moving, obsolete and damaged store items	4,178	3,333
	Provision for workers' profit participation fund	199,731	165,741
	Provision for workers' welfare fund	, -	75,898
	Unrealised loss on re-measurement of investments at fair	65,409	142,946
	value through profit or loss		
	Finance cost	319,866	213,906
	Profit on bank deposits	(40,249)	(18,314)
	Working capital changes 37.1	(238,672)	(3,932,699)
		409,037	797,681

For the year ended 30 June 2023

		2023	2022
	N N	lote (Rupees i	n thousand)
37.1	Working capital changes		
	(Increase) / decrease in current assets:		
	- Stores, spare parts and loose tools	(220,068)	(42,551)
	- Stock in trade	345,498	(2,960,868)
	- Trade debts	(474,206)	(1,329,937)
	- Loans and advances	(31,602)	(36,666)
	- Trade deposits and short term prepayments	(66,718)	(66,146)
	- Other receivables	(268,986)	(193,553)
		(716,082)	(4,629,721)
	Increase in trade and other payables	477,410	697,022
	//	(238,672)	(3,932,699)

37.2 Reconciliation of movement of liabilities to cash flows arising from financing activities.

			2023		
		Liabilities from fir	nancing activities		
	Long term	Lease	Short term	Unclaimed	Total
	financing	liability	borrowings	dividend	
			(Rupees in thousand)		
Balance as at 01 July 2022	3,849,419	1,190	726,496	7,313	4,584,418
Financing obtained	899,014	-	-	-	899,014
Repayment of financing	(380,228)	-	-	-	(380,228)
Repayment of lease liability	-	(624)	-	-	(624)
Short term borrowings - net	-	-	499,762	-	499,762
Dividend declared	-	-	-	177,489	177,489
Dividend paid	-	-	-	(177,489)	(177,489)
Other changes - non-cash movement	(314,259)	-	-	-	(314,259)
Balance as at 30 June 2023	4,053,946	566	1,226,258	7,313	5,288,083

			2022		
•		Liabilities from fir	ancing activities		
	Long term financing	Lease liability	Short term borrowings -(Rupees in thousand)-	Uncl <mark>aimed</mark> dividend	Total
			<u>, , , , , , , , , , , , , , , , , , , </u>		
Balance as at 01 July 2021	2,962,714	1,773	429,454	6,387	3,400,328
Financing obtained	1,756,984	-	-		1,756,984
Repayment of financing	(489,590)	-	-	-	(489,590)
Repayment of lease liability	-	(583)	-		(583)
Short term borrowings - net	-	-	297,042	-	297,042
Dividend declared	-	-	-	403,384	403,384
Dividend paid	-	-	-	(402,458)	(402,458)
Other changes - non-cash movement	(163,925)	-	-		(380,689)
Balance as at 30 June 2022	3,849,419	1,190	726,496	7,313	4,584,418



For the year ended 30 June 2023

### 39. REMUNERATION OF CHIEF EXECUTIVE OFFICER, DIRECTORS AND EXECUTIVES

The aggregate amount charged in the financial statements for remuneration including all benefits to Chief Executive Officer, Directors and Executives of the Company is as follows:

	Chief Executive Officer		Director		Executives	
	2023	2022	2023	2022	2023	2022
			(Rupees in	thousand)		
Managerial remuneration	14,734	13,395	23,738	21,580	35,060	30,596
Allowances						
House rent	5,156	4,688	8,308	7,553	14,838	13,098
Reimbursement of expenses	491	425	2,057	1,526	66	-
Other allowance	1,473	1,339	2,373	2,158	9,854	7,795
Contribution to provident fund trust	920	824	1,424	1,295	2,024	1,756
	22,774	20,671	37,900	34,112	61,842	53,245
No. of pers <mark>o</mark> ns	1	1	2	2	16	15

<sup>39.1</sup> Chief Executive Officer, directors and certain executives of the Company are provided with Company maintained vehicles.

<sup>39.2</sup> Aggregate amount charged in the financial statements for meeting fee to seven directors (2022: seven directors) was Rupees 0.775 million (2022: Rupees 0.700 million).

<sup>39.3</sup> No remuneration was paid to non-executive directors of the Company.

For the year ended 30 June 2023

### 40. TRANSACTIONS WITH RELATED PARTIES

The related parties comprise associated undertakings, joint ventures, other related parties and key management personnel. The Company in the normal course of business carries out transactions with various related parties. Detail of transactions with related parties, other than those which have been specifically disclosed elsewhere in these financial statements are as follows:

	2023	2022
	(Rupees i	n thousand)
Crescent powertec Limited - associated company		
Purchase of electricity	15,095	97,289
Sale of goods	-	26,937
Dividend paid	78,441	178,276
Bonus shares issued (Numbers)	-	1,782,755
Expenses incurred on behalf of the Company	273	245
The Crescent Textile Mills Limited - associated company		
Sale of goods	15,122	62,161
Purchase of goods	96,271	74,476
Sale of property, plant and equipment	-	3,402
Premier Insurance Limited - associated company		
Insurance expense	46,420	39,771
Dividend paid	5,915	13,444
Bonus shares issued (Numbers)	-	134,438
Insurance claim lodged	_	103,342
Insurance claim received	53,838	25,000
Shams Textile Mills Limited - associated company		
Purchase of goods		95,819
Sale of property, plant and equipment	6,600	30,013
Sale of goods	1,663	117
Sale of goods	1,003	
Crescent Fibers Limited - associated company		
Purchase of goods	185,632	281,766
ACME Mills (Private) Limited - associated company		
Sale of goods	146,830	116,389
Equity Textile Limited - associated company		
Sale of goods	-	70,305



	2023	2022
	(Rupees in	n thousand)
Bridgeline Global Logistics (Private) Limited		
Freight Services	38,469	-
Directors and their family members		
Dividend paid	51,885	118,218
Bonus shares issued (Numbers)	-	1,178,172
Other related parties		
Company's contribution to provident fund trust	29,397	30,337

<sup>\*</sup>It ceased to be related party with effect from 01 April 2022 due to change of common director.

- **40.1** Detail of compensation to key management personnel comprising of chief executive officer, directors and executives is disclosed in note 39.
- **40.2** Following are the related parties with whom the Company had entered into transactions or have arrangements / agreements in place:

Name of the related party	Basis of relationship	Transactions entered or agreements and / or arrangements in place during the financial year ended		Percentage of shareholding
<u>//////                               </u>		2023	2022	
Crescent Powertech Limited	Common directorship	Yes	Yes	None
Premier Insurance Limited	Common directorship and shareholding	Yes	Yes	3%
S2 Hydro Limited	Joint Venture	No	Yes	48%
S2 Power Limited	Joint Venture	No	No	48%
Shams Textile Mills Limited	Common directorship	Yes	Yes	None
The Crescent Textile Mills Limited	Common directorship and shareholding	Yes	Yes	2.06%
S2 Solar Limited	Joint Venture	No	No	50%
Crescent Fibers Limited	Common directorship	Yes	Yes	None
ACME Mills (Private) Limited	Common directorship	Yes	Yes	None
Shakarganj Limited	Common directorship	No	No	None
Premier Financial Services (Private) Limited	Common directorship and shareholding	No	No	9.77%
Equity Textile Limited*	Common directorship	Yes	Yes	None
ICON Global (Private) Limited	Common directorship	No	No	None
Al-Abbas Sugar Mills Limited	Common directorship	No	No	None
Bhikki Spinning Mills (Private) Limited	Common directorship	No	No	None
Crescent Steel and Allied Products Limited	Common directorship	No	No	1.57%
Bridgeline Global Logistics (Private) Limited	Common directorship	No	No	None
Mohammad Amin Mohammad Bashir Limited	Common directorship	No	No	None
Mohd. Amin Mohd. Bashir International (Privat Limited	re) Common directorship	No	No	None
Suraj Brands (Private) Limited	Common directorship	No	No	None
Suraj Fabrics Limited	Common directorship	No	No	None
Jubilee Spinning & Weaving Mills Limited	Common directorship	No	No	None
Crescent Educational Trust	Director is trustee of the Trust	No	No	None
Suraj Cotton Mills Employees Provident Fund Trust	Post-employment benefit plan	Yes	Yes	None

For the year ended 30 June 2023

Name of the related party	Basis of relationship		Transactions entered or agreements and / or arrangements in place during the financial year ended		Percentage of shareholding
	/		2023	2022	
Mr. Nadeem Magbool	Chief Executive		Yes	Yes	None
Mr. Khalid Bashir	Director		Yes	Yes	None
Mr. Adil Bashir	Director		Yes	Yes	None
Mr. Ahsan Bashir	Director		Yes	Yes	None
Mr. Humayun Maqbool	Director		Yes	Yes	None
Ms. Maheen Hisham Adamjee	Director		Yes	Yes	None
Mr. Muhammad Iqbal	Director		Yes	Yes	None
Mr. Shams Rafi	Director		Yes	Yes	None

### 41. PROVIDENT FUND

As at the reporting date, the Suraj Cotton Mills Employees Provident Fund Trust is in the process of regularizing its investments in accordance with section 218 of the Companies Act, 2017 and the regulations formulated for this purpose by Securities and Exchange Commission of Pakistan.

		2023	2022
42.	NUMBER OF EMPLOYEES		
	Number of employees as on 30 June	2,227	3,130
	Average number of employees during the year	2,200	3,022

### 43. SEGMENT INFORMATION

43.1 The Company has two reportable segments. The following summary describes the operation in each of the Company's reportable segments:

Spinning: Production of different quality of yarn using natural and artificial fibers.

Weaving: Production of different quality of greige fabric using yarn.

Transactions between operating segments are recorded on arm's length basis in a manner similar to transactions with third parties. Inter segment sales and purchases have been eliminated from the total.



	Spinning		Weaving		Elimination of Inter-segment transactions		Total - Company	
	2023	2022	2023	2022	2023	2022	2023	2022
Revenue								
External	10,393,544	13,540,672	8,466,791	9,959,987	-	-	18,860,335	23,500,659
Inter-segment	2,916,996	4,446,784	-	-	(2,916,996)	(4,446,784)	-	-
	13,310,540	17,987,456	8,466,791	9,959,987	(2,916,996)	(4,446,784)	18,860,335	23,500,659
Cost of sales								
External	(9,908,483)	(9,543,666)	(8,493,884)	(9,272,434)	-	-	(18,402,367)	(18,816,100)
Inter-segment	(2,916,996)	(4,446,784)	-	-	2,916,996	4,446,784	-	-
	(12,825,479)	(13,990,450)	(8,493,884)	(9,272,434)	2,916,996	4,446,784	(18,402,367)	(18,816,100)
Gross (loss) / profit	485,061	3,997,006	(27,093)	687,553	-	-	457,968	4,684,559
Distribution cost	(112,506)	(142,239)	(97,222)	(98,237)	-	_	(209,728)	(240,476)
Administrative expenses	(186,726)	(228,159)	(73,901)	(83,074)	-	-	(260,627)	(311,233)
	(299,232)	(370,398)	(171,123)	(181,311)	-	-	(470,355)	(551,709)
(Loss) / profit before taxation and unallocated expenses	185,829	3,626,608	(198,216)	506,242	-	_	(12,387)	4,132,850
Unallocated income and expens	7 7 7	1/	, , ,					
Other expenses							(115,083)	(601,664)
Other income							332,030	401,703
Finance cost							(319,866)	(213,906)
Taxation							(296,972)	(928,452)
(Loss) / profit after taxation							(412,278)	2,790,531

For the year ended 30 June 2023

		Spinning		Weaving		Total - Company	
		2023	2022	2023	2022	2023	2022
				(Rupees	in thousand)		
43.2	Reconciliation of reportable segment assets and liabilities	8					
	Total assets for reportable segment	14,819,798	11,595,209	4,630,028	6,171,276	19,449,826	17,766,485
	Unallocated assets:						
	Investment properties					477,690	477,690
	Long term investments					625,563	772,151
	Short term investments					601,511	1,623,048
	Non-current assets classified as held for sale					22,465	26,152
	Total assets as per statement of financial position				// //	21,177,055	20,665,526
	Total liabilities for reportable segments	5,632,724	4,064,215	3,579,078	4,083,201	9,211,802	8,147,416
	Unallocated liabilities:						
	Unallocated:						
	Deferred liabilities					918,687	710,37 <mark>7</mark>
	Provision for taxation - net					241,839	339,987
	Unclaimed dividend					7,313	7,313
	Total liabilities as per statement of financial position					10,379,641	9,205,093
43.3	Geographical information						
	The company's revenue from external customers by geographical locations is detailed below:						
	Pakistan					18,436,083	23,296,153
	Italy					46,153	59,777
	Portugal					113,025	86,373
	Sri Lanka					4,623	4,971
	Karachi Export Processing Zone					3,880	18,596
	Bangladesh					158,795	34,789
	China					97,776	
						18,860,335	23,500,659

All non-current assets of the Company as at reporting dates are located and operating in Pakistan.

#### 43.5 Revenue from major customers

The Company's revenue is earned from a large mix of customers.



For the year ended 30 June 2023

			2023	2022
			(Figures in	n thousand)
44.	PLANT CAPACITY AND ACTUAL PRODUCTION			
	Spinning			
	100 % plant capacity converted to 20s count based on 3 shifts per day.	Kgs.	55,216	55,216
	Actual production converted to 20s count based on 3 shifts per day.	Kgs.	29,354	52,392
	Weaving			
	100 % plant capacity at 50 picks based on 3 shifts per day.	Sq.Mtr.	130,654	130,654
	Actual production converted to 50 picks based on 3 shifts per day.	Sq.Mtr.	79,790	104,755

#### 44.1 Reason for low production

Under utilization of available capacity for spinning and weaving is mainly due to low demand.

#### 45. FINANCIAL RISK MANAGEMENT

#### 45.1 Financial risk factors

The Company's activities expose it to a variety of financial risks: market risk (including currency risk, other price risk and interest rate risk), credit risk and liquidity risk. The Company's overall risk management programme focuses on the unpredictability of financial markets and seeks to minimize potential adverse effects on the Company's financial performance. The Company uses derivative financial instruments to hedge certain risk exposures.

Risk management is carried out by the Company's finance department under policies approved by the Board of Directors. The Company's finance department evaluates and hedges financial risks. The Board provides principles for overall risk management, as well as policies covering specific areas such as currency risk, other price risk, interest rate risk, credit risk, liquidity risk, use of derivative financial instruments and non-derivative financial instruments and investment of excess liquidity.

#### (a) Market risk

#### (i) Currency risk

Currency risk is the risk that the fair value or future cash flows of a financial instrument will fluctuate because of changes in foreign exchange rates. Currency risk arises mainly from future commercial transactions or receivables and payables that exist due to transactions in foreign currencies.

For the year ended 30 June 2023

The Company is exposed to currency risk arising from various currency exposures, primarily with respect to the United States Dollar (USD). Currently, the Company's foreign exchange risk exposure is restricted to the amounts receivable / payable from / to the foreign entities. The Company's exposure to currency risk was as follows:

	2023	2022
Short term borrowings - USD	(1,330,743)	(1,165,559)
Trade debts - USD	-	169,292
Net Exposure - USD	(1,330,743)	(996,267)
The following significant exchange rates were applied		
during the year:		
Rupees per US Dollar		
Average rate	253.08	179.89
Reporting date rate	287.10	203.50

#### Sensitivity analysis

If the functional currency, at reporting date, had weakened / strengthened by 5% against the USD with all other variables held constant, the impact on loss after taxation for the year would have been Rupees 19.103 million higher / lower (2022: profit after taxation for the year would have been Rupees 15.291 million lower / higher) mainly as a result of exchange losses / gains on translation of foreign exchange denominated financial instruments. Currency risk sensitivity to foreign exchange movements has been calculated on a symmetric basis. In management's opinion, the sensitivity analysis is unrepresentative of inherent currency risk as the year end exposure does not reflect the exposure during the year.

#### (ii) Other price risk

Other price risk represents the risk that the fair value or future cash flows of a financial instrument will fluctuate because of changes in market prices (other than those arising from interest rate risk or currency risk), whether those changes are caused by factors specific to the individual financial instrument or its issuer, or factors affecting all similar financial instruments traded in the market. The Company is not exposed to commodity price risk.

#### Sensitivity analysis

The table below summarizes the impact of increase / decrease in the Pakistan Stock Exchange (PSX) Index on the Company's equity investments. The analysis is based on the assumption that the equity index had increased / decreased by 5% with all other variables held constant and all the Company's equity instruments moved according to the historical correlation with the index:



For the year ended 30 June 2023

Impact on statement of other Impact on loss comprehensive income (fair before taxation value reserve on FVTOCI investments) 2023 -(Rupees in thousand)-----PSX 100 (5% increase) 30,076 30,962 PSX 100 (5% decrease) (30,076)(30,962)Impact on statement of other Impact on profit comprehensive income (fair before taxation value reserve on FVTOCI investments) 2022 -(Rupees in thousand)-----PSX 100 (5% increase) 81,152 38,291 PSX 100 (5% decrease) (81, 152)(38,291)

#### (iii) Interest rate risk

This represents the risk that the fair value or future cash flows of a financial instrument will fluctuate because of changes in market interest rates.

The Company's interest rate risk arises from long term financing, short term borrowings, lease liability and bank balances in saving accounts. Financial instruments at variable rates expose the Company to cash flow interest rate risk. Financial instruments at fixed rate expose the Company to fair value interest rate risk.

For the year ended 30 June 2023

At the reporting date, the interest rate profile of the Company's interest bearing financial instruments was:

		2023	2022
		(Rupees in	thousand)
Fixe	d rate instruments		
Fina	ncial liabilities		
Long	term financing	4,031,972	3,823,671
Shor	t term borrowings	382,056	237,191
Fina	ncial assets		
Loar	ns and advances to employees	111,687	376,172
Floa	ting rate instruments		
Fina	ncial assets		
Bank	k balances - saving accounts	376,172	265,797
Fina	ncial liabilities		
Long	term financing	21,974	25,748
Shor	t term borrowings	844,202	489,305
Leas	e liability	566	1,190

#### Fair value sensitivity analysis for fixed rate instruments

The Company does not account for any fixed rate financial assets and liabilities at fair value through profit or loss. Therefore, a change in interest rate at the reporting date would not affect profit or loss of the Company.

#### Cash flow sensitivity analysis for variable rate instruments

If interest rates at the year end date, fluctuates by 1% higher / lower with all other variables held constant, loss after taxation for the year would have been Rupees 7.551 million higher / lower (2022: profit after taxation for the year would have been Rupees 5.003 million lower / higher) mainly as a result of higher / lower interest expense / income on floating rate financial instruments. This analysis is prepared assuming the amounts of financial instruments outstanding at reporting dates were outstanding for the whole year.

#### (b) Credit risk

Credit risk represents the risk that one party to a financial instrument will cause a financial loss for the other party by failing to discharge an obligation. The carrying amount of financial assets represents the maximum credit exposure. The maximum exposure to credit risk at the reporting date was as follows:

	2023	2022
	(Rupees i	n thousand)
Long term investments	619,433	766,021
Long term deposits	19,737	22,076
Trade debts	3,046,691	2,604,817
Loans and advances	74,806	4,115
Short term deposits	225,945	161,126
Other receivables	54,677	95,386
Short term investments	601,511	1,623,048
Bank balances	140,826	417,993
	4,783,626	5,694,582



For the year ended 30 June 2023

The credit quality of financial assets that are neither past due nor impaired can be assessed by reference to external credit ratings (if available) or to historical information about counterparty default rate:

National Bank of Pakistan			Rating		2023	2022
MCB Bank Limited         A1+         AAA         PACRA         4,962         224,749           National Bank of Pakistan         A1+         AAA         PACRA         638         1,674           United Bank Limited         A1+         AAA         PIS         158         674           Allied Bank Limited         A1+         AAA         PACRA         91,489         86,839           Habib Benk Limited         A1+         AAA         PACRA         15,667         20,984           Habib Bank Limited         A1+         AAA         VIS         5,953         2,676           Bank AL Habib Limited         A1+         AAA         PACRA         3,463         33,109           Dubal Islamic Bank Pakistan Limited         A1+         AA         VIS         97         97           Finca Microfinance Bank Limited         A1+         AA         VIS         9,5484           MCB Islamic Bank Limited         A1+         AA         VIS         9,79         97           Finca Microfinance Bank Limited         A1         A         AVIS         4,40         1,485           Samba Bank Limited         A1         A         AVIS         4,40         1,485           Bank Affalah Limited		Short Term	Long term	Agency	(Rupees in	thousand)
National Bank of Pakistan	Banks					
National Bank of Pakistan         A1+         AAA         PACRA         638         1,674           United Bank Limited         A1+         AAA         VIS         158         674           Allied Bank Limited         A1+         AAA         PACRA         91,489         86,839           Habib Metropolitan Bank Limited         A1+         AA+         PACRA         15,767         20,984           Habib Bank Limited         A1+         AAA         VIS         5,953         2,676           Bank AL Habib Limited         A1+         AAA         PACRA         3,463         33,109           Dubai Islamic Bank Pakistan Limited         A1+         AA         PACRA         3,463         33,109           Finca Microfinance Bank Limited         A1+         AA         VIS         97         97           Finca Microfinance Bank Limited         A1         A         PACRA         1,890         5,484           MCB Islamic Bank Limited         A1         A         PACRA         7,558         744           Samba Bank Limited         A1         A         PACRA         7,558         744           Samk Alfalah Limited         A1+         AA+         PACRA         6,495         1,793						
United Bank Limited	MCB Bank Limited	A1+	AAA	PACRA	4,962	224,749
Allied Bank Limited         A1+         AAA         PACRA         91,489         86,839           Habib Metropolitan Bank Limited         A1+         AA+         PACRA         15,767         20,984           Habib Bank Limited         A1+         AAA         VIS         5,953         2,676           Bank AL Habib Limited         A1+         AAA         PACRA         3,463         33,109           Dubai Islamic Bank Pakistan Limited         A1+         AA         VIS         97         97           Finca Microfinance Bank Limited         A2         A-         PACRA         1,890         5,484           MCB Islamic Bank Limited         A1         A         PACRA         7,558         744           Samba Bank Limited         A1         AA         VIS         440         1,485           Bank Alfalah Limited         A1+         AA+         PACRA         222         5,281           Meezan Bank Limited         A1+         AA+         PACRA         6,495         34,197           Investments         Premier Insurance Limited         VIS         8,189         34,197           Investments         Premier Insurance Limited         A-2         A         VIS         26,582         37,071	National Bank of Pakistan	A1+	AAA	PACRA	638	1,674
Habib Metropolitan Bank Limited	United Bank Limited	A1+	AAA	VIS	158	674
Habib Bank Limited	Allied Bank Limited	A1+	AAA	PACRA	91,489	86,839
Bank AL Habib Limited         A1+         AAA         PACRA         3,463         33,109           Dubai Islamic Bank Pakistan Limited         A1+         AA         VIS         97         97           Finca Microfinance Bank Limited         A2         A-         PACRA         1,890         5,484           MCB Islamic Bank Limited         A1         A         PACRA         7,558         744           Samba Bank Limited         A1         AA         VIS         440         1,485           Bank Alfalah Limited         A1+         AA+         PACRA         222         5,281           Meezan Bank Limited         A1+         AA+         PACRA         222         5,281           Meezan Bank Limited         A1+         AAA         VIS         8,189         34,197           Investments           Premier Insuirance Limited         A1+         AAA         VIS         26,582         417,993           Investments           Premier Insuirance Limited         A1-         AA-         VIS         26,582         37,071           Investments         A1-         AA-         VIS         26,582         37,071           Ke	Habib Metropolitan Bank Limited	A1+	AA+	PACRA	15,767	20,984
Dubai Islamic Bank Pakistan Limited         A1+         AA         VIS         97         97           Finca Microfinance Bank Limited         A2         A-         PACRA         1,890         5,484           MCB Islamic Bank Limited         A1         A         PACRA         7,558         744           Samba Bank Limited         A1         AA         VIS         440         1,485           Bank Alfalah Limited         A1+         AA+         PACRA         222         5,281           Meezan Bank Limited         A1+         AAA         VIS         8,189         34,197           Investments         140,826         417,993         140,826         417,993           Investments         140,826         417,993         140,826         417,993           Investments         140,826         417,993         140,826         417,993           Investments         15,638         4,195         4,195         4,195         4,195           Investments         16,495         5,638         37,071         4,11         4,11         4,11         4,195         1,192         14,453         14,453         1,192         14,453         14,453         1,192         14,453         14,453         1,4	Habib Bank Limited	A1+	AAA	VIS	5,953	2,676
Finca Microfinance Bank Limited         A2         A-         PACRA         1,890         5,484           MCB Islamic Bank Limited         A1         A         PACRA         7,558         744           Samba Bank Limited         A1         AA         VIS         440         1,485           Bank Alfalah Limited         A1+         AA+         PACRA         222         5,281           Meezan Bank Limited         A1+         AAA         VIS         8,189         34,197           Investments         140,826         417,993           Investments         10,826         414,424           Investments<	Bank AL Habib Limited	A1+	AAA	PACRA	3,463	33,109
MCB Islamic Bank Limited         A1         A         PACRA         7,558         744           Samba Bank Limited         A1         AA         VIS         440         1,485           Bank Alfalah Limited         A1+         AA+         PACRA         222         5,281           Meezan Bank Limited         A1+         AAA         VIS         8,189         34,197           Investments         140,826         417,993           Investments         PACRA         6,495         5,638           The Crescent Textile Mills Limited         A-2         A         VIS         26,582         37,071           Ket Addu Power Company Limited         A1+         AA+         VIS         10,920         14,453           Nishat Mills Limited         A1+         AA+         VIS         10,920         14,453           Pakistan State Oil Company Limited         A1+         AA+         VIS         22,020         34,086           Oil & Gas Development Company Limited         A1+         AA+         VIS         22,020         43,269           The Searle Company Limited         A1+         AA-         VIS         9,440         21,485           D.G. Khan Cement Company Limited         A1+         AA-	Dubai Islamic Bank Pakistan Limited	A1+	AA	VIS	97	97
Samba Bank Limited         A1         AA         VIS         440         1,485           Bank Alfalah Limited         A1+         AA+         PACRA         222         5,281           Meezan Bank Limited         A1+         AAA         VIS         8,189         34,197           Investments         140,826         417,993           Investments         PACRA         6,495         5,638           The Crescent Textile Mills Limited         A-2         A         VIS         26,582         37,071           Kot Addu Power Company Limited         A1+         AA+         VIS         10,920         14,453           Nispat Mills Limited         A1+         AA+         VIS         10,920         14,453           Nispat Mills Limited         A1+         AA+         VIS         10,920         14,453           Nispat Mills Limited         A1+         AA+         VIS         22,020         34,086           Pakistan State Oil Company Limited         A1+         AA+         VIS         22,020         34,086           Oil & Gas Development Company Limited         A1+         AA-         VIS         9,440         21,485           D.G. Khan Cement Company Limited         A1+         AA-	Finca Microfinance Bank Limited	A2	A-	PACRA	1,890	5,484
Bank Alfalah Limited         A1+         AA+         PACRA         222         5,281           Meezan Bank Limited         A1+         AAA         VIS         8,189         34,197           Investments         140,826         417,993           Investments         PACRA         6,495         5,638           The Crescent Textile Mills Limited         A-2         A         VIS         26,582         37,071           Kot Addu Power Company Limited         A1+         AA+         VIS         10,920         14,453           Nishat Mills Limited         A1+         AA+         VIS         10,920         14,453           Nishat State Oil Company Limited         A1+         AA+         VIS         22,020         34,086           Pakistan State Oil Company Limited         A1+         AA+         VIS         42,900         43,269           The Searle Company Limited         A1+         AA-         VIS         9,440         21,485           D.G. Khan Cement Company Limited         A1+         AA-         PACRA         62,196         75,775           Faujir Fertilizer Company Limited         A1+         AA+         PACRA         29,184         37,006           Engro Corporation Limited         A1+ <td>MCB Islamic Bank Limited</td> <td>A1</td> <td>А</td> <td>PACRA</td> <td>7,558</td> <td>744</td>	MCB Islamic Bank Limited	A1	А	PACRA	7,558	744
Neezan Bank Limited	S <mark>a</mark> mba Bank L <mark>imit</mark> ed	A1	AA	VIS	440	1,485
Investments   Premier Insurance Limited   Unknown   A+(ifs)   PACRA   6,495   5,638   The Crescent Textile Mills Limited   A-2   A   VIS   26,582   37,071   Kot Addu Power Company Limited   A1+   AA+   VIS   10,920   14,453   Nishat Mills Limited   A1+   AA   PACRA   63,866   83,149   Pakistan State Oil Company Limited   A1+   AA+   VIS   22,020   34,086   Oil & Gas Development Company Limited   A1+   AAA   VIS   42,900   43,269   The Searle Company Limited   A1+   AA-   VIS   9,440   21,485   D.G. Khan Cement Company Limited   A1+   AA-   PACRA   62,196   75,775   Fauji Fertilizer Company Limited   A1+   AA+   PACRA   31,993   35,822   Fatimar Fertilizer Company Limited   A1+   AA+   PACRA   29,184   37,006   Engro Corporation Limited   A1+   AA+   PACRA   1,221   24,346   Engro Fertilizers Limited   A1+   AA+   PACRA   1,221   24,346   Engro Fertilizers Limited   A1+   AA+   PACRA   1,221   24,346   Crescent Steel and Allied Products Limited   A2   A-   VIS   26,273   50,921   United Bank Limited   A1+   AAA   VIS   25,941   24,968   Crescent Steel and Limited   A1+   AAA   VIS   25,941   24,968   Crescent Steel and Limited   A1+   AAA   VIS   25,941   24,968   Crescent Steel and Limited   A1+   AAA   VIS   25,941   24,968   Crescent Steel and Limited   A1+   AAA   VIS   25,941   24,968   Crescent Steel and Limited   A1+   AAA   VIS   25,941   24,968   Crescent Steel and Limited   A1+   AAA   VIS   25,941   24,968   Crescent Steel and Limited   A1+   AAA   VIS   25,941   24,968   Crescent Steel A1+   AAA   VIS   26,873   Crescent Steel A1+   AAA   VIS   26,	Bank Alfalah L <mark>imited</mark>	A1+	AA+	PACRA	222	5,281
Investments	Meezan Bank Limited	A1+	AAA	VIS	8,189	34,197
Premier Insurance Limited         Unknown         A+(ifs)         PACRA         6,495         5,638           The Crescent Textile Mills Limited         A-2         A         VIS         26,582         37,071           Kot Addu Power Company Limited         A1+         AA+         VIS         10,920         14,453           Nishat Mills Limited         A1+         AA         PACRA         63,866         83,149           Pakistan State Oil Company Limited         A1+         AA+         VIS         22,020         34,086           Oil & Gas Development Company Limited         A1+         AAA         VIS         42,900         43,269           The Searle Company Limited         A1         AA-         VIS         9,440         21,485           D.G. Khan Cement Company Limited         A1+         AA-         PACRA         62,196         75,775           Fauji Fertilizer Company Limited         A1+         AA+         PACRA         31,993         35,822           Fatima Fertilizer Company Limited         A1+         AA+         PACRA         1,221         24,346           Engro Corporation Limited         A1+         AA+         PACRA         156,807         168,416           Crescent Steel and Allied Products Limited	/////// / ////				140,826	417,993
The Crescent Textile Mills Limited         A-2         A         VIS         26,582         37,071           Kot Addu Power Company Limited         A1+         AA+         VIS         10,920         14,453           Nishat Mills Limited         A1+         AA         PACRA         63,866         83,149           Pakistan State Oil Company Limited         A1+         AA+         VIS         22,020         34,086           Oil & Gas Development Company Limited         A1+         AAA         VIS         42,900         43,269           The Searle Company Limited         A1         AA-         VIS         9,440         21,485           D.G. Khan Cement Company Limited         A1+         AA-         PACRA         62,196         75,775           Fauji Fertilizer Company Limited         A1+         AA+         PACRA         31,993         35,822           Fatima Fertilizer Company Limited         A1+         AA         PACRA         29,184         37,006           Engro Corporation Limited         A1+         AA+         PACRA         1,221         24,346           Engro Fertilizers Limited         A1+         AA         PACRA         156,807         168,416           Crescent Steel and Allied Products Limited         A	Investments					
Kot Addu Power Company Limited         A1+         AA+         VIS         10,920         14,453           Nishat Mills Limited         A1+         AA         PACRA         63,866         83,149           Pakistan State Oil Company Limited         A1+         AA+         VIS         22,020         34,086           Oil & Gas Development Company Limited         A1+         AAA         VIS         42,900         43,269           The Searle Company Limited         A1         AA-         VIS         9,440         21,485           D.G. Khan Cement Company Limited         A1+         AA-         PACRA         62,196         75,775           Fauji Fertilizer Company Limited         A1+         AA+         PACRA         31,993         35,822           Fatima Fertilizer Company Limited         A1+         AA         PACRA         29,184         37,006           Engro Corporation Limited         A1+         AA+         PACRA         1,221         24,346           Engro Fertilizers Limited         A1+         AA         PACRA         156,807         168,416           Crescent Steel and Allied Products Limited         A2         A-         VIS         26,273         50,921           United Bank Limited         A1+	Premier Insurance Limited	Unknown	A+(ifs)	PACRA	6,495	5,638
Nishat Mills Limited         A1+         AA         PACRA         63,866         83,149           Pakistan State Oil Company Limited         A1+         AA+         VIS         22,020         34,086           Oil & Gas Development Company Limited         A1+         AAA         VIS         42,900         43,269           The Searle Company Limited         A1         AA-         VIS         9,440         21,485           D.G. Khan Cement Company Limited         A1+         AA-         PACRA         62,196         75,775           Fauji Fertilizer Company Limited         A1+         AA+         PACRA         31,993         35,822           Fatima Fertilizer Company Limited         A1+         AA         PACRA         29,184         37,006           Engro Corporation Limited         A1+         AA+         PACRA         1,221         24,346           Engro Fertilizers Limited         A1+         AA         PACRA         156,807         168,416           Crescent Steel and Allied Products Limited         A2         A-         VIS         26,273         50,921           United Bank Limited         A1+         AAA         VIS         25,941         24,968	The Crescent Textile Mills Limited	A-2	А	VIS	26,582	37,071
Pakistan State Oil Company Limited A1+ AA+ VIS 22,020 34,086 Oil & Gas Development Company Limited A1+ AAA VIS 42,900 43,269 The Searle Company Limited A1 AA- VIS 9,440 21,485 D.G. Khan Cement Company Limited A1+ AA- PACRA 62,196 75,775 Fauji Fertilizer Company Limited A1+ AA+ PACRA 31,993 35,822 Fatima Fertilizer Company Limited A1+ AA PACRA 29,184 37,006 Engro Corporation Limited A1+ AA+ PACRA 1,221 24,346 Engro Fertilizers Limited A1+ AA PACRA 156,807 168,416 Crescent Steel and Allied Products Limited A2 A- VIS 26,273 50,921 United Bank Limited A1+ AAA VIS 25,941 24,968	Kot Addu Power Company Limited	A1+	AA+	VIS	10,920	14,453
Oil & Gas Development Company Limited         A1+         AAA         VIS         42,900         43,269           The Searle Company Limited         A1         AA-         VIS         9,440         21,485           D.G. Khan Cement Company Limited         A1+         AA-         PACRA         62,196         75,775           Fauji Fertilizer Company Limited         A1+         AA+         PACRA         31,993         35,822           Fatima Fertilizer Company Limited         A1+         AA         PACRA         29,184         37,006           Engro Corporation Limited         A1+         AA+         PACRA         1,221         24,346           Engro Fertilizers Limited         A1+         AA         PACRA         156,807         168,416           Crescent Steel and Allied Products Limited         A2         A-         VIS         26,273         50,921           United Bank Limited         A1+         AAA         VIS         25,941         24,968	Nishat Mills Limited	A1+	AA	PACRA	63,866	83,149
The Searle Company Limited         A1         AA-         VIS         9,440         21,485           D.G. Khan Cement Company Limited         A1+         AA-         PACRA         62,196         75,775           Fauji Fertilizer Company Limited         A1+         AA+         PACRA         31,993         35,822           Fatima Fertilizer Company Limited         A1+         AA         PACRA         29,184         37,006           Engro Corporation Limited         A1+         AA+         PACRA         1,221         24,346           Engro Fertilizers Limited         A1+         AA         PACRA         156,807         168,416           Crescent Steel and Allied Products Limited         A2         A-         VIS         26,273         50,921           United Bank Limited         A1+         AAA         VIS         25,941         24,968	Pakistan State Oil Company Limited	A1+	AA+	VIS	22,020	34,086
D.G. Khan Cement Company Limited A1+ AA- PACRA Fauji Fertilizer Company Limited A1+ AA+ PACRA A31,993 35,822 Fatima Fertilizer Company Limited A1+ AA PACRA Engro Corporation Limited A1+ AA+ PACRA A1+ AA+ PACRA Engro Fertilizers Limited A1+ AA+ PACRA Engro Fertilizers Limited A1+ AA PACRA T1,221 168,416 Crescent Steel and Allied Products Limited A2 A- VIS 26,273 50,921 United Bank Limited A1+ AAA VIS 25,941 24,968	Oil & Gas Development Company Limited	A1+	AAA	VIS	42,900	43,269
Fauji Fertilizer Company Limited         A1+         AA+         PACRA         31,993         35,822           Fatima Fertilizer Company Limited         A1+         AA         PACRA         29,184         37,006           Engro Corporation Limited         A1+         AA+         PACRA         1,221         24,346           Engro Fertilizers Limited         A1+         AA         PACRA         156,807         168,416           Crescent Steel and Allied Products Limited         A2         A-         VIS         26,273         50,921           United Bank Limited         A1+         AAA         VIS         25,941         24,968	The Searle Company Limited	A1	AA-	VIS	9,440	21,485
Fatima Fertilizer Company Limited A1+ AA PACRA 29,184 37,006 Engro Corporation Limited A1+ AA+ PACRA 1,221 24,346 Engro Fertilizers Limited A1+ AA PACRA 156,807 168,416 Crescent Steel and Allied Products Limited A2 A- VIS 26,273 50,921 United Bank Limited A1+ AAA VIS 25,941 24,968	D.G. Khan Cement Company Limited	A1+	AA-	PACRA	62,196	75,775
Engro Corporation Limited         A1+         AA+         PACRA         1,221         24,346           Engro Fertilizers Limited         A1+         AA         PACRA         156,807         168,416           Crescent Steel and Allied Products Limited         A2         A-         VIS         26,273         50,921           United Bank Limited         A1+         AAA         VIS         25,941         24,968	Fauji Fertilizer Company Limited	A1+	AA+	PACRA	31,993	35,822
Engro Fertilizers Limited         A1+         AA         PACRA         156,807         168,416           Crescent Steel and Allied Products Limited         A2         A-         VIS         26,273         50,921           United Bank Limited         A1+         AAA         VIS         25,941         24,968	Fatima Fertilizer Company Limited	A1+	AA	PACRA	29,184	37,006
Crescent Steel and Allied Products Limited A2 A- VIS 26,273 50,921 United Bank Limited A1+ AAA VIS 25,941 24,968	Engro Corporation Limited	A1+	AA+	PACRA	1,221	24,346
United Bank Limited A1+ AAA VIS <b>25,941</b> 24,968	Engro Fertilizers Limited	A1+	AA	PACRA	156,807	168,416
	Crescent Steel and Allied Products Limited	A2	<b>A</b> -	VIS	26,273	50,921
Kohingar Taytila Milla Limitad	United Bank Limited	A1+	AAA	VIS	25,941	24,968
NO III DOUT TEXTILE IVIIIS CITTURED AT A+ VIO 40,723 39,990	Kohinoor Textile Mills Limited	A1	A+	VIS	40,723	39,995
Attock Refinery Limited A1+ AA PACRA 21,454 21,973	Attock Refinery Limited	A1+	AA	PACRA	21,454	21,973
MCB Bank Limited A1+ AAA PACRA <b>22,910</b> 24,613	MCB Bank Limited	A1+	AAA	PACRA	22,910	24,613
Habib Bank Limited A1+ AAA VIS 18,308 22,835	Habib Bank Limited	A1+	AAA	VIS	18,308	22,835

For the year ended 30 June 2023

		Rating		2023	2022
	Short Term	Long term	Agency	(Rupees in	n thousand)
TCC Management Services (Private) Limited		Unknown		200	200
Samba Bank Limited	A1	AA	VIS	12,921	16,258
Fauji Cement Company Limited	A1	A+	PACRA	19,845	21,255
GlaxoSmithKline Pakistan Limited		Unknown		6,007	9,957
Pakistan Telecommunication Company Limited	A1+	AAA	VIS	3,306	3,828
TPL Corp Limited	A1	Α //	PACRA	962	1,459
First Equity Modaraba		Unknown		7,392	13,860
Nishat Chunian Power Limited	A2	A+	VIS	13,360	11,928
TRG Pakistan Limited - Class 'A'		Unknown		9,213	19,333
Aisha Steel Mills Limited	A-2	Α-	VIS	4,614	9,442
Lucky Core Industries Limited	A1+	AA	VIS	6,041	7,246
Arif Habib Corporation Limited		Unknown		2,487	3,700
Power Cement Limited	A2	Α-	VIS	8,200	10,640
Sui Northern Gas Pipelines Limited	A1	AA-	PACRA	3,937	3,421
Service Global Footwear Limited		Unknown		14,764	21,277
Hi-Tech Lubricants Limited	A-2	А	VIS	20,381	38,064
Azgard Nine Limited		Unknown		9,000	15,420
National Refinery Limited	A1+	AA+	PACRA	11,250	18,943
Netsol Technologies Limited		Unknown		9,728	12,966
Indus Motor Company Limited	A-1+	AA+	VIS	9,432	11,444
Maple Leaf Cement Factory Limited	A-1	А	VIS	8,499	8,205
The HUB Power Company Limited	A1+	AA+	PACRA	20,273	19,863
Bank Alfalah Limited	A1+	AA+	PACRA	9,132	9,600
Octopus Digital Limited		Unknown		1,184	1,963
Alfalah GHP Money Market Fund B Growth units	Unknown	AA+(f)	PACRA	256,519	221,479
NBP Money Market Fund	Unknown	AA(f)	PACRA	-	190,986
Atlas Money Market Fund	Unknown	AA+(f)	PACRA	-	100,686
ABL Cash Fund	Unknown	AA+(f)	VIS	-	479,906
HBL Cash Fund	Unknown	AA+(f)	VIS	133,062	190,724
UBL Liquidity Plus Fund	Unknown	AA+(f)	VIS	2	
MCB Cash Management Optimizer	Unknown	AA+(f)	PACRA	-	149,195
				1,220,944	2,389,069
				1,361,770	2,807,062

The Company's exposure to credit risk and allowance for expected credit losses related to trade debts is disclosed in Note 21.

Due to the Company's long standing business relationships with these counterparties and after giving due consideration to their strong financial standing, the management does not expect non-performance by these counterparties on their obligations to the Company. Accordingly, the credit risk is minimal.



For the year ended 30 June 2023

The Company applies the IFRS 9 simplified approach to measure expected credit losses which uses a lifetime expected loss allowance for all trade debts.

To measure the expected credit losses, trade receivables have been grouped based on shared credit risk characteristics and the days past due. These trade receivables are netted off with the collateral obtained, if any, from these customers to calculate the net exposure towards these customers. The Company has concluded that the expected loss rates for trade debts against local sales are different from the expected loss rates for trade debts against export sales.

The expected loss rates are based on the payment profiles of sales over a period of 36 months before 30 June 2023 and the corresponding historical credit losses experienced within this period. The historical loss rates are adjusted to reflect current and forward-looking information on macroeconomic factors affecting the ability of the customers to settle the receivables. The Company has identified the Gross Domestic Product, Unemployment, Interest, and the inflation Index of the country in which it majorly sells its goods and services to be the most relevant factors, and accordingly adjusts the historical loss rates based on expected changes in these factors.

On that basis, the loss allowance as at 30 June 2023 and 30 June 2022 was determined as follows:

#### At 30 June 2023

		Local Sales		Export Sales		
	Expected	Trade	Loss	Expected	Trade	Loss
	loss rate	debts	allowance	loss rate	debts	allowance
1., 11,1	%	(RUPEES IN T	HOUSAND)	%	(RUPEES IN	THOUSAND)
/././						
Not past due	0.00%	2,293,632	-	0.00%	-	-
Up to 30 days	11.24%	394,022	44,280	0.00%	-	-
31 to 60 days	23.37%	15,890	3,713	0.00%	-	-
61 to 90 days	57.92%	67,475	39,080	0.00%	-	-
91 to 180 days	100.00%	16,105	16,105	0.00%	-	-
181 to 360 days	69.16%	128,674	88,996	0.00%	-	-
360 days and above	81.60%	52,749	43,045	0.00%	-	-
		2,968,547	235,219		-	-
Trade debts which are not subject to risk of default		313,363	-		-	-
Total		3,281,910	235,219		-	-
						_
At 30 June 2022						
Not past due	0.00%	1,920,647	-	0.00%	34,451	-
Up to 30 days	9.92%	537,390	53,291	0.00%	-	-
31 to 60 days	19.99%	115,099	23,003	0.00%	-	-
61 to 90 days	56.84%	170,361	96,837	0.00%	-	-
91 to 180 days	100.00%	47,853	47,853	0.00%	-	-
181 to 360 days	100.00%	/ / -	_	0.00%	-	-
360 days and above	100.00%	/ /-/		0.00%	-	-
Total		2,791,350	220,984		34,451	-

For the year ended 30 June 2023

#### Liquidity risk (c)

Liquidity risk is the risk that an entity will encounter difficulty in meeting obligations associated with financial liabilities.

The Company manages liquidity risk by maintaining sufficient cash and the availability of funding through an adequate amount of committed credit facilities. At 30 June 2023, the Company had Rupees 4,765.019 million (2022: Rupees 4,463.912 million) available borrowing limits from financial institutions and Rupees 142.567 million (2022: Rupees 420.735 million) cash and bank balances. The management believes the liquidity risk to be low. Following are the contractual maturities of financial liabilities, including interest payments. The amount disclosed in the table are undiscounted cash flows:

Contractual maturities of financial liabilities as at 30 June 2023

	Carrying amount	Contractual cash flows	6 months or less	6-12 months	1-2 year	More than 2 years
			(Rupees ir	thousand)		7////
Non-derivative financial liabilities:						
Long term financing	4,053,946	5,330,644	350,935	357,983	783,376	3,838,350
Lease liability	566	601	355	246	-	-
Trade and other payables	2,747,552	2,747,552	2,747,552	-	-	-
Accrued mark-up	71,949	71,949	71,949	-	-	-
Short term borrowings	1,226,258	1,264,003	1,264,003	-	-	-
Unclaimed dividend	7,313	7,313	7,313	-	-	-
	8,107,584	9,422,062	4,442,107	358,229	783,376	3,838,350

#### Contractual maturities of financial liabilities as at 30 June 2022

	Carrying amount	Contractual cash flows	6 months or less	6-12 months	1-2 year	More than 2 years
			(Rupees ir	n thousand)		
Non-derivative financial liabilities:						
Long term financing	3,849,419	4,815,920	239,639	257,600	679,481	3,639,201
Lease liability	1,190	1,269	355	355	559	
Trade and other payables	2,372,029	2,372,029	2,372,029	-	-	
Accrued mark-up	31,378	31,378	31,378	-		
Short term borrowings	726,496	738,419	274,314	464,105		
Unclaimed dividend	7,313	7,313	7,313	-	-	
	6,987,825	7,966,328	2,925,028	722,060	680,040	3,639,201

The contractual cash flows relating to the above financial liabilities have been determined on the basis of interest rates / mark-up rates effective as at 30 June. The rates of interest / mark up have been disclosed in note 5, note 6 and note 10 to these financial statements.



For the year ended 30 June 2023

		FVTPL	Amortised cost	FVTOCI
		thous	(Rupe and)	
45.2	Financial instruments by categories			
	As at 30 June 2023 Assets as per statement of financial position			
	Assets as per statement of financial position			
	Long term investments	-	_	619,433
	Long term deposits	-	19,737	· -
	Trade debts	-	3,046,691	-
	Loans and advances	-	74,806	-
	Short term deposits	-	225,945	-
	Other receivables	-	54,677	-
	Short term investments	601,511	-	-
	Cash and bank balances	-	142,567	-
		601,511	3,564,423	619,433
	A = 100 L = = 0000			
	As at 30 June 2022			
	Assets as per statement of financial position			
	Long term investments	3,849,419	_	3,849,419
	Long term deposits	1,190	_	1,190
	Trade debts	2,372,029	_	2,372,029
	Loans and advances	31,378	-	31,378
	Short term deposits	2,372,029	=	2,372,029
	Other receivables	31,378	-	31,378
	Short term investments	726,496	-	726,496
/_//	Cash and bank balances	7,313	-	7,313
		6,987,825	-	6,987,825
			Financial lia	abilities at
			amortize	ed cost
			2023	2022
	///////////////////////////////////////		(Rupees in	thousand)
	A supplied of the supplied of			
	Liabilities as per statement of financial position			
	Long term financing		4,053,946	3,849,419
	Lease liability		566	1,190
	Trade and other payables		2,747,552	2,372,029
	Accrued mark-up		71,949	31,378
	Short term borrowings		1,226,258	726,496
	Unclaimed dividend		7,313	7,313
	Oncidin led divide ld		8,107,584	6,987,825
			0,107,004	0,501,020

For the year ended 30 June 2023

45.3 Reconciliation of financial assets and financial liabilities to the line items presented in the statement of financial position is as follows:

		2023		
	Financial assets	Non-financial assets	Assets as per statement of financial position	
	(RU	PEES IN THOUS		
		X <u>220</u>		
Assets				
Long term investments	619,433	6,130	625,563	
Long term deposits	19,737	<u>-</u>	19,737	
Trade debts	3,046,691	-	3,046,691	
Loans and advances	74,806	33,434	108,240	
Short term deposits and prepayments	225,945	12,533	238,478	
Other receivables	54,677	430,880	485,557	
Short term investments	601,511	-	601,511	
Cash and bank balances	142,567	-	142,567	
	4,785,367	482,977	5,268,344	
		2023		
	Financial liabilities	Non-financial liabilities	Liabilities as per statement of financial position	
	(RU	PEES IN THOUSA	AND)	
Liabilities				
Long term financing	4,053,946	-	4,053,946	
Lease Liability	566	-	566	
Trade and other payables	2,747,552	532,348	3,279,900	
Accrued mark-up	71,949	-	71,949	
Short term borrowings	1,226,258	-	1,226,258	
Unclaimed dividend	7,313	-	7,313	
	8,107,584	532,348	8,639,932	



For the year ended 30 June 2023

		2022	
	Financial assets	Non-financial assets	Assets as per statement of finan- cial position
	(RL	IPEES IN THOUSA	ND)
Assets			
Long term investments	766,021	6,130	772,151
Long term deposits	22,076	=	22,076
Trade debts	2,604,817	-	2,604,817
Loans and advances	4,115	72,523	76,638
Short term deposits and prepayments	161,126	10,634	171,760
Other receivables	95,386	121,185	216,571
Short term investments	1,623,048	· =	1,623,048
Cash and bank balances	420,735	-	420,735
	5,697,324	210,472	5,907,796
		2022	
	Financial liabilities	Non-financial liabilities	Liabilities as per statement of finan- cial position
///////////////////////////////////////	(RL	IPEES IN THOUSA	·
Liabilities			
Long term financing	3,849,419	-	3,849,419
Lease Liability	1,190	=	1,190
Trade and other payables	2,372,029	641,714	3,013,743
	31,378	-	31,378
	01.070		
Accrued mark-up		-	726,496
	726,496 7,313	-	726,496 7,313

#### 45.4 Offsetting financial assets and financial liabilities

As on reporting date, recognized financial instruments are not subject to off setting as there are no enforceable master netting arrangements and similar agreements.

For the year ended 30 June 2023

#### 45.5 Capital risk management

The Company's objectives when managing capital are to safeguard the Company's ability to continue as a going concern in order to provide returns for shareholders and benefits for other stakeholders and to maintain an optimal capital structure to reduce the cost of capital. In order to maintain or adjust the capital structure, the Company may adjust the amount of dividends paid to shareholders, issue new shares or sell assets to reduce debt. Consistent with others in the industry and the requirements of the lenders, the Company monitors the capital structure on the basis of gearing ratio. This ratio is calculated as borrowings divided by total capital employed. Borrowings represent long term financing and short term borrowings obtained by the Company as referred to in note 5 and note 10 respectively. Total capital employed includes 'total equity' as shown in the statement of financial position plus 'borrowings'. The Company's strategy, remained unchanged from last year.

			2023	2022
			(Rupees i	n thousand)
	/ / /	7 /		
Borrowings	Rupees in thousand		5,280,204	4,575,915
Total equity	Rupees in thousand		10,797,414	11,460,433
Total capital employed	Rupees in thousand		16,077,618	16,036,348
Gearing ratio	Percentage		32.84	28.53

The increase in the gearing ratio resulted primarily from increase in borrowings of the Company.

#### 46. RECOGNIZED FAIR VALUE MEASUREMENTS - FINANCIAL INSTRUMENTS

#### (i) Fair value hierarchy

Judgements and estimates are made in determining the fair values of the financial instruments that are recognized and measured at fair value in these financial statements. To provide an indication about the reliability of the inputs used in determining fair value, the Company has classified its financial instruments into the following three levels. An explanation of each level follows underneath the table.



For the year ended 30 June 2023

Recurring fair value measurements				
At 30 June 2023	Level 1	Level 2	Level 3	Total
Financial assets		(Rupees in	thousand)	
Fair value through other comprehensive income	619,233	-	-	619,233
Fair value through profit or loss	601,511	-	-	601,511
Total financial assets	1,220,744	-	-	1,220,744
Recurring fair value measurements At 30 June 2022	Level 1	Level 2	Level 3	Total
Financial assets		(Rupees in	thousand)	
Fair value through other comprehensive income	765,821	-	-	765,821
Fair value through profit or loss	1,623,048	-	-	1,623,048
Total financial assets	2,388,869	-	-	2,388,869

The above table does not include fair value information for financial assets and financial liabilities not measured at fair value if the carrying amounts are a reasonable approximation of fair value. Due to short term nature, carrying amounts of certain financial assets and financial liabilities are considered to be the same as their fair value. For the majority of the non-current receivables, the fair values are also not significantly different to their carrying amounts.

There were no transfers between levels 1 and 2 for recurring fair value measurements during the year. Further there was no transfer out of level 3 measurements.

The Company's policy is to recognize transfers into and transfers out of fair value hierarchy levels as at the end of the reporting period.

**Level 1:** The fair value of financial instruments traded in active markets (such as publicly traded derivatives, and trading and equity securities) is based on quoted market prices at the end of the reporting period. The quoted market price used for financial assets held by the Company is the current bid price. These instruments are included in level 1.

Level 2: The fair value of financial instruments that are not traded in an active market (for example, over-the-counter derivatives) is determined using valuation techniques which maximize the use of observable market data and rely as little as possible on entity-specific estimates. If all significant inputs required to fair value an instrument are observable, the instrument is included in level 2.

Level 3: If one or more of the significant inputs is not based on observable market data, the instrument is included in level 3. This is the case for unlisted equity securities.

#### (ii) Valuation techniques used to determine fair values

Specific valuation techniques used to value financial instruments include the use of quoted market prices or dealer quotes for similar instruments.

For the year ended 30 June 2023

#### FAIR VALUE MEASUREMENTS - NON-FINANCIAL ASSETS 47.

#### i) Fair value hierarchy

Judgements and estimates are made for non-financial assets not measured at fair value in these financial statements but for which the fair value is described in these financial statements. To provide an indication about the reliability of the inputs used in determining fair value, the Company has classified its non-financial assets into the following three levels.

At 30 June 2023	Level 1 Level 2 Level 3 Total
	(Rupees in thousand)
Investment properties	- 958,150 - 958,150
At 30 June 2022	Level 1 Level 2 Level 3 Total
Financial assets	(Rupees in thousand)
Investment properties	- 1,124,150 - 1,124,150

The Company's policy is to recognize transfers into and transfers out of fair value hierarchy levels as at the end of the reporting period.

There were no transfers between levels 1 and 2 for recurring fair value measurements during the year. Further, there was no transfer in and out of level 3 measurements.

#### iii) Valuation techniques used to determine level 2 fair values

The Company obtains independent valuations for its investment properties at least annually. At the end of each reporting period, the management updates the assessment of the fair value of each property, taking into account the most recent independent valuations. The management determines a property's value within a range of reasonable fair value estimates. The best evidence of fair value is current prices in an active market for similar properties.

#### Valuation processes

The Company engages external, independent and qualified valuer to determine the fair value of the Company's investment properties at the end of every financial year. The fair values of the investment properties have been determined by Jasper & Jasper (an approved valuer).

Changes in fair values are analysed at the end of each year during the valuation discussion between the Chief Financial Officer and the valuer. As part of this discussion the team presents a report that explains the reason for the fair value movements.



For the year ended 30 June 2023

		2023 (RUPEES IN	2022 I <b>THOUSAND)</b>
48.	DISCLOSURES BY COMPANY LISTED ON ISLAMIC INDEX		
	Description		
	Loan / advances obtained as per Islamic mode: Loans Advances	209,363 73,938	- 78,430
	Shariah compliant bank deposits / bank balances		
	Bank balances	16,383	35,038
	Profit earned from shariah compliant bank deposits / bank balances Profit on deposits with banks	13,956	141
	Revenue earned from shariah compliant business	18,860,335	23,500,659
	Gain or (loss) dividend earned from shariah complaint investments Dividend income Unrealized loss on re-measurement of investments at FVTOCI Unrealized loss on re-measurement of investments at FVTPL Realized gain on investments at FVTOCI	63,921 (111,687) (54,864) 169	64,000 (113,726) (105,678)
	(Exchange loss) / Exchange gain earned	(10,538)	6,827
	Mark-up paid on Islamic mode of financing	22,146	17,813
	Profits earned or interest paid on any conventional loan Interest on loans paid Profit earned on deposits with banks	241,170 26,293	151,579 18,173

#### Relationship with shariah compliant banks

Name	Relationship
Meezan Bank Limited	Bank balance and short term borrowings
MCB Islamic Bank Limited	Bank balance and short term borrowings
Dubai Islamic bank Limited	Bank balance
National Bank of Pakistan	Bank balance
First Habib Modaraba	Lease

For the year ended 30 June 2023

#### 49. UNUTILIZED CREDIT FACILITIES

	Non-fund	ded	Funde	d
	2023	2022	2023	2022
		(RUPEES IN TI	HOUSAND)	
Total facilities	3,470,000	3,720,000	11,512,410	9,653,090
Utilized at the end of the year	2,073,143	2,186,940	6,747,391	5,189,178
Unutilized at the end of the year	1,396,857	1,533,060	4,765,019	4,463,912

#### 50. DATE OF AUTHORIZATION FOR ISSUE

These financial statements were authorized for issue on by the Board of Directors of the Company.

#### 51. CORRESPONDING FIGURES

Corresponding figures have been re-arranged, wherever necessary, for the purpose of comparison. However, no significant rearrangements have been made.

#### 52. GENERAL

Figures have been rounded off to the nearest thousand of Rupees unless otherwise stated.

CHIEF EXECUTIVE OFFICER

CHIEF FINANCIAL OFFICER

Neullus



Notice is hereby given that the 39th Annual General Meeting of the shareholders of Suraj Cotton Mills Limited will be held on Friday, October 27, 2023 at 9:30 A.M. at Registered Office of the Company i.e. 7-B-III, Aziz Avenue, Gulberg-V, Lahore to transact the following business:

#### ORDINARY BUSINESS

- 1. To receive, consider and adopt the Annual Audited Accounts together with the Directors' and Auditor's reports thereon for the year ended June 30, 2023.
- 2. To approve as recommended by Directors, the payment of Final Cash Dividend @ 10 % i.e.
- 3. To appoint auditors to hold office till the conclusion of the next Annual General Meeting and to fix their remuneration.

#### SPECIAL BUSINESS:

4. To consider and, if thought fit, pass, with or without modification, the following special resolution in terms of Section 199 of the Companies Act, 2017 for loan to Shams Textile Mill Limited a associated company of the Company of Rs. 250,000,000 (Two Fifty Million) for working capital.

Resolved that Suraj Cotton Mills Limited (the "Company") shall sanction the loan extended to its associated company Shams Textile Mills limited of Rs. 250,000,000 (Two Fifty Million) on terms and conditions to be contained in the agreement to be executed between the Company and Associated Company in terms of Section 199 of Companies Act, 2017,

Further Resolved That the Chief Executive and Company Secretary be and are hereby singly authorized to do all acts, deeds and things and take all steps and necessary actions ancillary and incidental including filing of requisite documents and returns as may be required with the Registrar of Companies, Securities and Exchange Commission of Pakistan and complying with all other regulatory requirements to effectuate and implement this resolution.

- 5. To consider and, if thought fit, to pass with or without modification(s), the resolutions appearing below as ordinary resolutions for the capitalization of free reserves to issue bonus shares as recommended by the Directors.
  - "RESOLVED THAT a sum of Rs. 44,372,287/- be capitalized out of the free reserves of the Company and applied towards issue of 4,437,228 ordinary shares of Rs. 10 each, as 10 % fully paid bonus shares i.e. in the proportion of one (01) ordinary share for every ten (10) ordinary shares held by the members of the Company whose names appear in the Members' Register as at the close of the business on October 20, 2023".
  - "FURTHER RESOLVED THAT the bonus shares shall rank pari passu in all respects with the existing shares of the Company as regards the future entitlements, however, these shares shall not be eligible for final dividend declared by the Company for the year ended June 30, 2023".
  - "FURTHER RESOLVED THAT member's fractional entitlement, as a result of their entitlement to a fraction of a bonus share due to their respective shareholdings shall be deposited into a charity account to be proposed and approved by the Shareholders in the Annual General Meeting on October 27, 2023".
- 6. To consider and, if though fit, to pass the following resolution as a special resolution, with or without modifications.
  - **RESOLVED THAT** the approval of the members of Suraj Cotton Mills Limited ("the Company") be and is hereby accorded to increase authorized share capital of the Company from Rs. 500,000,000 (Rupees Five Hundred Million Only) divided into 50,000,000 ordinary shares of Rs. 10/- each to Rs. 1,000,000 ,000 (Rupees One

Billion Only) divided into 100, 000,000 ordinary shares of Rs. 10/- each.

FURTHER RESOLVED THAT, in consequence of the said increase in the authorized share capital of the Company, the existing Clause V of the Memorandum of Association and clause 5 of the Articles of Association of the Company be and is hereby amended accordingly, to read as follows:

#### Clause V of Memorandum of Association:

The Capital of the Company is Rs. 1,000,000,000 (Rupees One Billion Only) divided into 100,000,000 (One Hundred Million) ordinary shares of Rs. 10/- (Rupees Ten only) each with powers to the Company from time to time increase and reduce its capital and to divide the shares in the capital for the time being into several classes and to attach thereto respectively such special rights, privileges or conditions as ay be determined by or in accordance with the regulations of the Company and to vary modify or abrogate any such right privileges or conditions in such manner as may for the time being be provided by the regulations of the Company in accordance with law provided however, that rights as between various classes or ordinary shares, if any, as to profits, votes and other benefits shall be strictly proportionate to the paid up value of the shares.

#### Clause 5 of Articles of Association:

The Capital of the Company is Rs. 1,000,000,000 (Rupees One Billion Only) divided into 100,000,000 (One Hundred Million) ordinary shares of Rs. 10/- (Rupees Ten only) each with power to increase, decrease, consolidate any otherwise re-organise the share capital of the Company in accordance with the provision of the Ordinance. The minimum subscription shall be Rs. 1,000,000 (Rupees One Million)

FURTHER RESOLVED THAT, the ordinary shares when issued shall carry equal voting rights and rank pari passu with the existing ordinary shares of the company in all respects/matters in conformity with the provisions of the Companies Act, 2017.

FURTHER RESOLVED THAT the Chief Executive and Company Secretary be and are hereby singly authorized to do all acts, deeds and things and take all steps and necessary actions ancillary and incidental including filing of requisite documents and returns as may be required with the Registrar of Companies, Securities and Exchange Commission of Pakistan and complying with all other regulatory requirements to effectuate and implement this resolution.

7. To consider and, if thought fit, to pass with or without modification(s), the resolutions appearing below as ordinary resolutions for the circulation of Annual Audited Financial Statements to their members through QR enabled code and weblink as recommended by the Directors.

"RESOLVED THAT the dissemination of information regarding annual audited financial statements to the shareholders through QR enabled code and weblink as notified by the Securities and Exchange Commission of Pakistan vide its SRO 389 (I)/2023 dated 21 March, 2023, be and is hereby approved while considering technological advancements and old technology becoming obsolete, the circulation of annual financial statements through CD/DVD/USB be discontinued."

8. To transact any other business with the permission of the Chair.

By Order of the Board

Lahore: October 05, 2023 Company Secretary



#### **BOOK CLOSURE:**

The Members' Register will remain closed from October 19, 2023 to October 26, 2023 (both days inclusive) NOTES:

- 1. Transfers received in order at the company's Share Registrar Office, M/s Corptec Associates Private Limited, 503-E, Johar Town, Lahore by the close of business hours on or before October 20, 2023 will be considered in time.
- 2. Shareholders interested to participate in the meeting through video link are requested to email their Name, Folio Number, Cell Number and Number of Shares held in their name along with valid copy of both sides of Computerized National Identify Card (CNIC) at <a href="mailto:naeem.sheikh@suraj.com">naeem.sheikh@suraj.com</a> by 25 October 2023. The video link and login credentials will be shared with only those members/designated proxies whose emails, containing all the required particulars.
- 3. A member eligible to attend and vote at this meeting may appoint another member as his/her proxy to attend and vote instead of him/her. Proxies in order to be effective must be received by the Company at the Registered Office not later than 48 hours before the time of holding the meeting. The proxy form shall be witnessed by two persons, whose names, addresses and CNIC numbers shall be mentioned on the form. A proxy must be a member of the Company. The proxy form is annexed to the notice sent to the members. In case of corporate entity, the Board of Director's resolution/power of attorney with specimen signature of the nominee shall be submitted along with copy of CNIC of the representative.

#### Replacement of Physical Shares with Book-entry Form

As per Section 72 of The Companies Act, 2017 every existing company shall replace its physical shares with book-entry form in a manner as may be specified and from the date notified by The SECP, within a period not exceeding four years from the commencement of the Companies Act, 2017 i.e. May 31, 2017. The shareholders holding shares in physical form are requested to please convert their shares in the book entry form. For this purpose, the shareholders may open CDC Sub-account with any of the brokers or investor account directly with the CDC to place their physical shares into scrip-less form. This will facilitate them in many ways including safe custody and sale of shares at any time they want as the trading of physical shares is not permitted as per existing Regulations of the Pakistan Stock Exchange Limited.

#### CNIC/IBAN for E-Dividend Payment

The provisions of Section 242 of the Companies Act, 2017 require the listed companies that any dividend payable in cash shall only be paid through electronic mode directly into the bank account of designated by the entitled shareholders. Accordingly, the shareholders holding physical shares are requested to provide the Company's Share Registrar at the address given herein above, electronic dividend mandate on E-Dividend Form provided in the annual report and also available on website of the Company. In the case of shares held in CDC, the same information should be provided to the CDS participants for updating and forwarding to the Company. In case of non-submission, all future dividend payments may be withheld.

#### Zakat Declarations:

The members of the Company are required to submit Declaration for Zakat exemption in terms of Zakat and Ushr Ordinance, 1980.

#### Deduction of Tax on Dividend Income - Finance Act, 2021

It is hereby informed that pursuant to the Finance Act, 2021, the rate of withholding tax under Section 150 of the Income Tax Ordinance, 2001 on dividend income has been segregated as follows:

Rate of tax deduction on dividend income for filer of income tax return 15%.

Rate of tax deduction of dividend income for non filer of income tax return 30%.

Further you are therefore requested to please provide us the following details:

Name	Folio No. CDC Account No.	/ National Tax No.	CNIC No. (for individual only) enclose a copy of valid CNIC, if not already provided

#### Deduction of Tax on Bonus Shares

Bonus shares issued by companies. - (1) Notwithstanding anything contained in any law for the time being in force, every company, issuing bonus shares to the shareholders of the company, shall withhold ten percent of the bonus shares to be issued.

(2) Bonus shares withheld under sub-section (1) shall only be issued to a shareholder, if the company collects from the shareholder, tax equal to ten percent of the value of the bonus shares issued to the shareholder. including bonus share withheld, determined on the basis of day-end price on the first day of closure of books in the case of listed company and the value as prescribed in case of other companies.

#### Video Conference Facility

Pursuant to the provisions of the Companies Act, 2017, the shareholders residing in a city and holding at least 10% of the total paid up share capital may demand the Company to provide the facility of video-link for participating in the AGM. The demand for video-link facility shall be received by the Share Registrar at the address given hereinabove at least seven (7) days prior to the date of the meeting on the Standard Form provided in the annual report and also available on the company's website.

#### Procedure for E-Voting:

- I. Details of the e-voting facility will be shared through an e-mail with those members of the Company who have their valid CNIC numbers, cell numbers, and e-mail addresses available in the register of members of the Company by the close of business on October 20, 2023.
- II. The web address, login details, and password, will be communicated to members via email. The security codes will be communicated to members through email from the web portal of Share Registrar (being the e-voting service provider).
- III. Identity of the Members intending to cast vote through e-voting shall be authenticated through electronic signature or authentication for login.
- IV. E-Voting lines will start from October 24, 2023, 09:00 a .m. and shall close on October 26, 2023 at 5:00p.m. Members can cast their votes any time during this period. Once the vote on a resolution is cast by a Member, he I she shall not be allowed to change it subsequently.

#### Procedure for Voting Through Postal Ballot:

The members shall ensure that duly filled and signed ballot paper, along with copy of Computerized National Identity Card (CNIC), should reach the Chairman of the meeting through post on the Company's registered address 7-B-3, Marina Homes, Aziz Avenue, Gulberg-V, Lahore, Pakistan or email at kaybee@suraj.com one day before the Annual General Meeting on October 27, 2023 up to 5 p.m. The signature on the ballot paper shall match the signature on CNIC.

This postal Poll paper is also available for download from the website of the Company at www.Surai.com or use the same as attached to this Notice and published in newspapers.

Please note that in case of any dispute in voting including the casting of more than one vote, the Chairman shall be the deciding authority.



#### Scrutinizer

Riaz Ahmad and Company, Chartered Accountants

#### E-voting Service Provider:

M/s. CorpTec Associates (Pvt.) Limited

#### Placement of Financial Statements on Company's Website

The Company has placed a copy of the Notice of AGM, Annual Financial Statements for the year ended 30 June 2023 along with Auditors and Directors Reports thereon and Chairman's Review on the website of the Company: www.suraj.com

Shareholders are also requested to notify immediately any change in their E-mail address to the Share Registrar of the Company, M/s. Corptec Associates (Private) Limited, 503-E, Johar Town, Lahore. Ph. 042-35170335-37

#### STATEMENT UNDER SECTION 134(3) OF THE COMPANIES ACT, 2017

This statement sets out all the material facts concerning Special Business under Agenda Item No.4 & 5 be transacted at the 39th Annual General Meeting.

#### AGENDA ITEM NO.4

Nature of information required to be disclosed pursuant to The Companies (Investment in Associated Companies or Undertaking) regulations, 2017, for investment in associated Company

Shams Textile Mills Limited.

(A) Regarding associated company or associated undertaking:-

	1	
(i) name of associated company or associated	Shams Textile Mills Limited	
undertaking;		
(ii) basis of relationship;	Common Directorship	
(iii) earnings per share for the last three years;	2021	Rs. 41.84
	2022	Rs. 25.48
	2023	Rs. (17.74)
(iv) break-up value per share, based on latest audit-	Rs. 109.22	
ed financial statements;		
(v) financial position, including main items of state-	Non Current Assets	Rs. 772.514 M
ment of financial position and profit and loss account	Current Assets	Rs. 1,685.571 M
on the basis of its latest financial statements; and	Non Current Liabilities	NIL
	Current Liabilities	Rs. 1,514.384 M
	Total Equity	Rs. 943.701 M
	Sales	Rs. 3,309.014 M
	Gross Loss	Rs. (54.609 M)
	Finance Cost	Rs. 10.658 M
	Loss from Operations	Rs. (97.058 M)
	Loss after Tax	(153.290 M)
(vi) in case of investment in relation to a project of	Shams Textile is already in Opera	ation
associated company or associated undertaking that		
has not commenced operations, following further		
information, namely,		
- (I) description of the project and its history since	N/A	
conceptualization;		

(II) starting date and expected date of completion of	N/A
work;	
(III) time by which such project shall become com-	N/A
mercially operational;	
(IV) expected time by which the project shall start	N/A
paying return on investment; and	1970
(V) funds invested or to be invested by the promot-	N/A
ers, sponsors, associated company or associated	
undertaking distinguishing between cash and non-	· ////////////////////////////////////
cash amounts;	
(B) General disclosures:-	
(i) maximum amount of investment to be made;	Rs. 250 Million
(ii) purpose, benefits likely to accrue to the investing	Investing company will get return of 1 MK +2.00% at
company and its members from such investment	this investment
and period of investment;	
(iii) sources of funds to be utilized for investment and	Company will invest those funds through its internal
where the investment is intended to be made using	Company will invest these funds through its internal
borrowed funds,	Cash flows/ Liquidity
	N/A
- (I) justification for investment through borrowings;	
(II) detail of collateral, guarantees provided and as-	N/A
sets pledged for obtaining such funds; and	NI/A
(III) cost benefit analysis;	N/A
(iv) salient features of the agreement(s), if any, with	N/A
associated company or associated undertaking with	
regards to the proposed investment;	
(v) direct or indirect interest of directors, sponsors,	N/A
majority shareholders and their relatives, if any, in the	
associated company or associated undertaking or	
the transaction under consideration;	
(vi) in case any investment in associated company	N/A
or associated undertaking has already been made,	
the performance review of such investment including	
complete information/justification for any impairment	
or write offs; and	
(vii) any other important details necessary for the	N/A
members to understand the transaction;	
(b) In case of equity investment, following disclo-	N/A.
sures in addition to those provided under clause	
(a) of sub-regulation (1) of regulation 3 shall be	
made,	
(i) maximum price at which securities will be ac-	N/A.
quired;	
(ii) in case the purchase price is higher than market	N/A.
value in case of listed securities and fair value in	
case of unlisted securities, justification thereof;	
(iii) maximum number of securities to be acquired;	N/A.
(iv) number of securities and percentage thereof held	N/A.
before and after the proposed investment;	



(v) current and preceding twelve weeks' weighted	N/A.
average market price where investment is proposed	
to be made in listed securities; and	
(vi) fair value determined in terms of sub-regulation	N/A.
(1) of regulation 5 for investments in unlisted securi-	
ties;	
(c) In case of investments in the form of loans,	
advances and guarantees, following disclosures	
in addition to those provided under clause (a) of	
sub-regulation (1) of regulation 3 shall be made,	
(i) category-wise amount of investment;	N/A
(ii) average borrowing cost of the investing company,	N/A
the Karachi Inter Bank Offered Rate (KIBOR) for the	
relevant period, rate of return for Shariah compliant	
products and Page 4 of 7 rate of return for unfunded	
facilities, as the case may be, for the relevant period;	
(iii) rate of interest, mark up, profit, fees or commis-	N/A
sion etc. to be charged by investing company;	
(iv) particulars of collateral or security to be obtained	N/A
in relation to the proposed investment;	
(v) if the investment carries conversion feature i.e.	N/A
it is convertible into securities, this fact along with	
terms and conditions including conversion formula,	
circumstances in which the conversion may take	
place and the time when the conversion may be	
exercisable; and	
(vi) repayment schedule and terms and conditions	N/A
of loans or advances to be given to the associated	
company or associated undertaking.	

#### **AGENDA ITEM NO.5**

#### ISSUE OF BONUS SHARES BY CAPITALIZATION OF FREE RESERVES

The Board of Directors in their meeting held on September 26, 2023, have recommended capitalization of a sum of Rs. 44,372,287/- out of free reserves of the Company for issue of 4,437,228 ordinary shares of Rs. 10 each, as 10 % fully paid bonus shares. The directors are of the view that the Company's financial position and its reserves justify the capitalization of free reserves.

The Directors of the Company have not, direct or indirect interest in this special business, except to the extent of their entitlements of bonus shares and their relatives who are also shareholders of the Company.

#### **AGENDA ITEM NO.6**

Increase in Authorized Share Capital of the Company and Consequent amendments in the Memorandum and Articles of Association of the Company.

The Board of Directors has recommended to increase the authorized share capital of the Company from PKR 500,000,000 divided into 50,000,000 ordinary shares of Rs. 10/- each to PKR 1,000,000,000/- divided into 100,000,000 ordinary shares of Rs. 10/- each by creation of additional 50,000,000 ordinary shares of Rs. 10/ each amounting to PKR 500,000,000/-.

The proposed increase in the authorized share capital of the Company will also necessitate amendments in Clause V of Memorandum of Association and Clause 5 of Articles of Association of the Company. The Board of Directors has also recommended required alterations in the Memorandum of Association of the Company to reflect increase in authorized share capital of the Company.

#### Reasons for alteration in authorized share capital

Over the years, the Company has consistently earned impressive profitability and has experienced substantial organic growth. This growth necessitated significant investments in property, plant and equipment.

The current authorized capital of the company falls short of its anticipated future requirements to raise additional equity. Therefore, it is proposed that authorized capital should be substantially increased to eliminate the need for repetitive administrative formalities and associated costs in the future. It is important to highlight that the fee for enhancing the limit of authorized share capital has already undergone a significant increase.

Consequently, it is proposed to recommend to increase the authorized share capital of the Company from PKR 500 ,000,000/- divided into 50,000,000 ordinary shares of Rs. 10/- each to Rs. 1,000,000,000/- divided into 100,000,000 ordinary shares of Rs. 10/- each by creation of additional 50,000,000 ordinary shares of Rs. 10/ each, for approval of the shareholders.

#### **AGENDA ITEM NO.7**

#### Circulation the Annual Audited Financial Statements to their members through QR enabled code and weblink

The Securities and Exchange Commission of Pakistan has allowed listed companies, through its SRO No. 389(I)2023 dated March 21, 2023 to circulate the Annual Audited Financial Statements to their members through QR enabled code and weblink instead of transmitting the Annual Audited Financial Statements through CD/DVD/USB. The Company shall circulate Annual Audited Financial Statements through email address in case it has been provided by the members to the Company, and upon demand, supply hard copies of the Annual Audited Financial to the members free of cost

#### Ballot paper for voting through post for poll to be held on (time, date and place of poll) (Name of Company and Logo)

#### Complete contact details (including website address)

Designated email address of the Chairman at which the duly filled in ballot paper may be sent:

Name of shareholder/joint shareholders	
Registered Address	
Number of shares held and folio number	
CNIC Number (copy to be attached)	
Additional Information and enclosures (In case of	
representative of body corporate, corporation and	
Federal Government.)	

I/we hereby exercise my/our vote in respect of the following resolutions through postal ballot by conveying my/ our assent or dissent to the following resolution by placing tick (J) mark in the appropriate box below (delete as appropriate);



	Sr. No.	Nature and Description of resolutions	No. of ordinary shares for which votes cast	I/We assent to the Resolutions (FOR)	I/We dissent to the Resolutions
	1	Resolved that Suraj Cotton Mills	v0100 0001		
	'	Limited (the "Company") shall sanc-			
		tion the loan extended to its asso-			
		ciated company Shams Textile Mills			
		limited of Rs. 250,000,000 (Two Fifty			
		Million) on terms and conditions to			
		be contained in the agreement to			
		be executed between the Company			
		and Associated Company in terms			
		of Section 199 of Companies Act,			
		2017,			
		Further Resolved That the Chief			
		Executive and Company Secretary			
		be and are hereby singly authorized			
		to do all acts, deeds and things and			
		take all steps and necessary actions			
		ancillary and incidental including filing			
		of requisite documents and returns			
		as may be required with the Regis-			
,		trar of Companies, Secur <mark>i</mark> ties and			
/ /		Exchange Commission of Pakistan			
/		and complying with all other regula-			
		tory requirements to effectuate and			
		implement this resolution.			
	2	"RESOLVED THAT a sum of Rs.			
		44,372,287/- be capitalized out			
		of the free reserves of the Com-			
		pany and applied towards issue of			
		4,437,228 ordinary shares of Rs.			
		10 each, as 10 % fully paid bonus			
		shares i.e. in the proportion of one			
		(01) ordinary share for every ten (10)			
		ordinary shares held by the mem-			
		bers of the Company whose names			
		appear in the Members' Register			
		as at the close of the business on			
		October 20, 2023". "FURTHER RESOLVED THAT the bo-			
		nus shares shall rank pari passu in all respects with the existing shares of	/ ,		
		the Company as regards the future			
		entitlements, however, these shares			
		shall not be eligible for final dividend			
		declared by the Company for the			
		year ended June 30, 2023".			
		your oridod odrio 00, 2020.			

	"FURTHER RESOLVED THAT			
	member's fractional entitlement,			
	as a result of their entitlement to a			
	fraction of a bonus share due to their			
	respective shareholdings shall be			
	deposited into a charity account to			
	be proposed and approved by the			
	Shareholders in the Annual General			
	Meeting on October 27, 2023".			
3	RESOLVED THAT the approval			
	of the members of Suraj Cotton		('///////	
	Mills Limited ("the Company") be			
	and is hereby accorded to increase	/ /		
	authorized share capital of the		///////////////////////////////////////	
	Company from Rs. 500,000,000	/	1/////////	
	(Rupees Five Hundred Million Only)		/// / ' '	
	divided into 50,000,000 ordinary			
	shares of Rs. 10/- each to Rs.			
	1,000,000 ,000 (Rupees One Billion			
	Only) divided into 100, 000,000		' '	
	ordinary shares of Rs. 10/- each.			
	ELIDELIED DEGGLAGE TUAT			
	FURTHER RESOLVED THAT, in			
	consequence of the said increase			
	in the authorized share capital of the			9
	Company, the existing Clause V of			
	the Memorandum of Association and clause 5 of the Articles of			
	Association of the Company be and is hereby amended accordingly, to			
	read as follows:			
	read as follows.			
	Clause V of Memorandum of			
	Association:			
	, locolation.			
	The Capital of the Company is Rs.			
	1,000,000,000 (Rupees One Billion			
	Only) divided into 100,000,000 (One			
	Hundred Million) ordinary shares of			
	Rs. 10/- (Rupees Ten only) each			
	with powers to the Company from			
	time to time increase and reduce			
	its capital and to divide the shares			
	in the capital for the time being into			
	several classes and to attach thereto			
	respectively such special rights,			
	privileges or conditions as may be			



determined by or in accordance with the regulations of the Company and to vary modify or abrogate any such right privileges or conditions in such manner as may for the time being be provided by the regulations of the Company in accordance with law provided however, that rights as between various classes or ordinary shares, if any, as to profits, votes and other benefits shall be strictly proportionate to the paid up value of the shares.

# Clause 5 of Articles of Association:

The Capital of the Company is Rs. 1,000,000,000 (Rupees One Billion Only) divided into 100,000,000 (One Hundred Million) ordinary shares of Rs. 10/- (Rupees Ten only) each with power to increase, decrease, consolidate any otherwise re-organise the share capital of the Company in accordance with the provision of the Ordinance. The minimum subscription shall be Rs. 1,000,000 (Rupees One Million)

FURTHER RESOLVED THAT, the ordinary shares when issued shall carry equal voting rights and rank pari passu with the existing ordinary shares of the company in all respects/matters in conformity with the provisions of the Companies Act, 2017.

FURTHER RESOLVED THAT the Chief Executive and Company Secretary be and are hereby singly authorized to do all acts, deeds and things and take all steps and necessary actions ancillary and incidental including filling of requisite documents and returns as may be required with the Registrar of Companies, Securities and

"RESOLVED THAT the dissemination of information regarding annual audited financial statements to the shareholders through QR enabled code and weblink as notified by the Securities and Exchange Commission of Pakistan vide its SRO 389 (I)/2023 dated 21 March, 2023, be and is hereby approved while considering technological advancements and old technology becoming obsolete, the circulation of annual financial statements through CD/DVD/USB be discontinued."		Exchange Commission of Pakistan and complying with all other regulatory requirements to effectuate and implement this resolution.			
	4	tion of information regarding annual audited financial statements to the shareholders through QR enabled code and weblink as notified by the Securities and Exchange Commission of Pakistan vide its SRO 389 (I)/2023 dated 21 March, 2023, be and is hereby approved while considering technological advancements and old technology becoming obsolete, the circulation of annual financial statements through CD/DVD/USB			

Signature of shareholder(s)

Place:

Date:

#### NOTES:

- 1. Dully filled postal ballot should be sent to chairman Mr. Khalid Bashir, 7-B-III, Aziz Avenue, Gulberg-V, Lahore.
- 2. Copy of CNIC should be enclosed with the postal ballot form.
- 3. Postal ballot forms should reach chairman of the meeting on or before October 26, 2023. Any postal ballot received after this date, will not be considered for voting.
- 4. Signature on postal ballot should match with signature on CNIC.
- 5. Incomplete, unsigned, incorrect, defaced, torn, mutilated, over written ballot paper will be rejected.



# اطلاع سالانه اجلاسِ عام

طے پایا کہ کیو رٹیز اینڈ ایجیج کمیش آف پاکستان کی جانب سے 21 مارچ	
2023 كوجارى كرده ايس آرا2023/(1) 389 كے تحت شيئر ہولڈرز كو	
سالا نهآ ڈٹ شدہ مالی گوشواروں ہے متعلق معلومات کی فراہمی کومنظوری دی	
جائے اور تکنیکی ترتی اور پرانی ٹیکنالوجی کے متروک ہونے پرغور کرتے ہوئے ت	
ڈی/ ڈیوی ڈی/ یوالیں بی کے ذریعے سالانہ مالی گوشواروں کی گردش بندگی	
جائے	

دستخط شئير ہولڈر / ہولڈرز

تاریخ	 غام

	رجات
با قاعده پرشده پوشل بیلٹ چیئر مین جناب خالد بشیرکو3-B-7 مرینه ہومز،عزیز ابو نیو، لا ہور پر جیجاجائے۔	1
شاختی کارڈ کی کا پی پوشل ہیلٹ فارم کے ساتھ منسلک ہونی چاہیے۔	2
پوشل بیلٹ فارم اجلاس کے چیئر مین کے پاس (پوشل بیلٹ وصول کرنے کی آخری تاریخ 26 اکتوبر2023) کو یااس سے پہلے پہنچنا ج <mark>ا ہے ۔اس تاریخ کے بعد</mark>	3
موصول ہو پوشل بیلٹ کوووننگ کے لئے شارنہیں کیا جائے گا۔	
پوشل بیلٹ پر دستخط شاختی کارڈ پر دستخط کے ساتھ ملنا چاہئے۔	4
نامکمل،غیر دستخطاشدہ،غلط،شخ شدہ، پھٹے ہوئے مسخ شدہ بحریری ہیلٹ پیپرمستر د کیے جائیں گے۔	

# اطلاع سالانهاجلاس عام

### ميمورندم آف ايسوسي ايشن كي شق5:

سمپنی کاسرمای1,000,000,000,000 روپے (صرف ایک ارب روپے ) ہے جسے100,000,000 (ایک سوملین) کے عام خصص، -/10رویے فی حصص، میں تقسیم کیا گیاہے جن میں سے ہرایک کووقرا فو قیااینے سر مائے میں اضا فہاور کی کرنے اور فی الوقت سر مائے میں خصص کومتعد دطبقوں میں تقسیم کرنے ۔ اور بالترتيباس طرح كے خصوصی حقوق منسلک كرنے كااختيار ہے۔ استحقاق يا شرائط کانعین تمپنی کے قواعد وضوابط سے ب<mark>ااس کے مطابق کیا جاتا ہے اوراس</mark> طرح کے کسی بھی حقوق یا شرا کطاکواں طرح تبدیل بامنسوخ کرنا ہے جو کمپنی کے قواعد وضوابط کے ذریعہ فی الحال قانون کے مطاب<mark>ق فراہم کیے</mark> جاسکتے ہیں، تا ہم پرچق<mark>و ق مختلف طبقات یاعام حصص کے در</mark>میان ہ<mark>یں ، منافع ،</mark>ووٹ اور دیگرفوا کد <mark>ے ہارے میں اگرکوئی ہے تو و</mark> وقصص کی ا<mark>دا شدہ قیت کے متناسب ہوگا۔</mark>

# آرنيكز آف ايپوي ايش كي شق5:

سمینی کا سرمای1,000,000,000,000 روپے (صرف ایک ارب روپے) ہے جس200,000,000 (ایک سوملین) کے عام حصص، -/10 رویے فی حصص، میں تقسیم کیا گیا ہے، جن میں سے ہرایک کو آرڈیننس کی شق کے مطابق ممپنی کے صص کے سر مانے کو بڑھانے ، کم کرنے یا مشحکم کرنے کا اختیار ہے۔کم از کم سبسکر پشن1,000,000 روپے ( دس لا کھروپے )

مزید طے پایا کہ جب عام حصص جاری کیے جائیں گے تو ان کے پاس ووٹنگ کے مساوی حقوق ہوں گے اوکرپینزا یکٹ2017 کی دفعات کے مطابق ہر لحاظ سے معاملات میں کمپنی کے موجودہ عام حصص کے برابر درجہ بندی کی جائے گی۔

مزید طے پایا کہ چیف ایگزیکٹیواور کمپنی سیرٹری تمام کاروائیوں،اعمال اور چیزوں کوکرنے اور تمام ضروری دستاویزات،معاون اور حادثاتی کاروائیاں کرنے کے محاز ہیں جن میں رجٹرارآ نے کمپنیز ،سیکورٹیز اینڈا کیچنج کمیشن آف یا کستان کے باس مطلوبه دستاویزات اورگوشوارے جمع کروانااوراس قرار داد کونافذ کرنے اور اس بومل درآ مد کے لئے دیگرتمام ریگولیٹری تقاضوں کی فٹیل کرنا شامل ہے۔



# اطلاع سالانه اجلاسِ عام

طے پایا کہ کمپنی کے فری ریز روز میں ہے۔4,372,287 روپے کی قرآم

کو کمپیوا انز کیاجائے گا اوراس کا اطلاق 10 روپے کے 4,437,228 روپے کے 4,437,228 یا سرخصص کے اجراء کے لئے کیاجائے ، بیٹن 10 فیصر کمسل اوا بنگی والے یا پیش صفح سے لئے کیاجائے ، بیٹن کے موجود روس (10)

یام خصص کے لئے ایک (10) عام خصص کے تناسب میں جن کے نام 20 والے اس جن کے نام 20 کو کاروبار کے افغتام رمجمبر زرجٹر میں طابر ہوتے ہیں۔

مزید طے پایا کہ پونس خصص مستقبل کے حقوق کے حوالے سے کمپنی کے موجود ہوں کے حوالے کے کمپنی کی موجود ہوں کہ موجود ہوں کے موجود ہوں کے حوالے کے کمپنی کی طرف سے اعلان کے جون 2023 کو فتر جونے والے سال کے لئے کمپنی کی طرف سے اعلان کے روچ تی منافع کے اہل نہیں ہوں گے۔

مزید طے پایا کہ ممبر کا جزوی حق مان کے ان کے متعاقبہ تصصر کی وجہ سے بونس شیئر کے کمپنی اجابے گا ہے 27 والے اس اس کے میں گئے کہا جائے گا ہے 27 والے سال کے بیٹر کے کمپنی ایک کے بیٹر کے کہا جائے گا ہے 27 والے اس کے بیٹر کی طرف سے تبویز اور اکتوبر 2023 کو کوسالا نہ جزل میٹنگ میں شیئر ہولڈرز کی طرف سے تبویز اور اکتوبر 2023 کو کہا ہوں گئے۔

# اطلاع سالانه اجلاسٍ عام

# بیلٹ بیپر برائے ووٹنگ بذر بعہ ڈاک پول کے لیے ( تمپنی کا نام اورلوگو ) کلمل رابطه تفصیلات ( بشمول ویب سائٹ ایڈرلیس )

چیز مین کانا مزدای میل ایر ایس جس پر مناسب طریقے سے بھرا ہوا بیٹ پیپر بھیجا جاسکتا ہے:

اCDC) كاؤنث 1 نبروفوليونبر
شیر ہولڈر ( جوائنٹ شئیر ہولڈرز کا نام
رجير ۋايْدريس
تعداد ملكيتي حصص اورفو ليونمبر
شاختی کارڈنمبر( نقل لف کی جائے)
اضافی معلومات اوردستاویز(باڈی کارپوریٹ' کارپوریشن اوروفاقی حکومت نمائندے کی صورت میں )

میں/ہم مندرجہذی<mark>ل قراردادوں کےسلسے میں پوشل بیٹ کے ذر</mark>یعےا پناووٹ استعال کرتے ہوئے مندرجہذیل قرارداد پراپنی رضامندی یااختلاف کااظہار کرتے ہوئے پنچے مناسب بائس میں ٹک(√) کا نشان لگا تا ہوں/لگاتے ہیں

میں اہم قرار دادوں کی	میں اہم قرار دادوں کی	عام خصص کی تعداد جن کے	قر ار دادوں کی نوعیت اور تفصیل	نمبرشار
خلاف ورزی کرتے	منظوری دیتے ہیں (برائے)	ليےووٹ ڈالے گئے		
ہیں(کےخلاف)				
			طے پایا کہ سورج کا ٹن ملزلمیٹڈ (" کمپنی") کمپنی ایکٹ2017 کی دفعہ 199	
			۔ کے تحت ممپنی اورایسوسی ایوز ممپنی کے درمیان ہونے والے معاہدے میں شامل	
			شرا ئط وضوابط پرا پی متعلقه ممپنی ثمن ٹیکسٹائل ملزلمیٹڈ 250,000,000	
			(250 ملین)روپے کا قرض منظور کرے گی۔	
			مزید طے پایا کہ چیف ایگزیکٹیواور کمپنی سیرٹری تمام کاروائیوں،اعمال اور چیزوں	
			کوکرنے اور تمام ضروری دستاویزات،معاون اور حادثاتی کاروائیاں کرنے کے	
			مجازیں جن میں رجسر ارآف کمپینز ،سیکورٹیز اینڈ ایجینج کمیشن آف پاکستان کے	
			پاس مطلوبه دستاویزات اورگوشوارے جمع کروانااوراس قرار دادکونا فذکرنے اور	
			اس پٹول درآ مدے لئے دیگرتمام ریگولیٹری تفاضوں کی تعیل کرنا شامل ہے۔	

# اطلاع سالا نهاجلاسِ عام

# ویڈیوکانفرنس کی سہولت

کمپنیزا کیٹ 2017 کی شقوں کےمطابق ،کسی شہر میں رہنے والے اورکل اداشدہ تھ سے سرمائے کا کم از کم 10 فیصدر کھنے والے شیئر ہولڈرز کمپنی سےمطالبہ کر سکتے ہیں کہ وہ اسے جی ایم میں شرکت کے لئے ویڈیولنک کی سہولت فراہم کرے۔ویڈیولنک کی سہولت کی ما نگ شیئر رجٹر ارکوسالا نہ رپورٹ میں فراہم کردہ معیاری فارم پرمیٹنگ کی تاریخ سے کم از کم سات (7) دن پہلے دیئے گئے ہے یہ وصول کی جائے گی اور کمپنی کی ویب سائٹ پر بھی دستیاب ہوگی۔

# ای دوٹنگ کا طریقه کار

i- کمپنیز (پوشل بیلٹ)ریگولیشن،2018، ("ضابطے") کےمطابق اراکین کوالیکٹرا نک ووٹنگ کی سہولت کے ذریعے ووٹ دینے کاحق فراہم کیاجارہاہے۔

ii۔ ای ووٹنگ کی سہولت کی تفصیلات کمپنی کے ان ممبروں کے ساتھا ی میل کے ذریعے شیئر کی جائمیں گی جن کے پاس کاروبار کے اختتام 20 اکتوبر2023 کی کمپنران کے رجٹر میں درست سیل نمبر/ای میل ایڈرلیں (رجٹر ڈای میل آئی ڈی) دستیاب ہوں گے۔

iii۔ای ووٹنگ کے ذریعے ووٹ ڈالنے کا ارادہ رکھنے والے ارکان کی شناخت الیکٹرا نک دستخط یالاگ ان کے لئے توثیق کے ذریعے تصدیق کی جائے گی۔

۔ iv۔ای دوٹنگ لائٹیں 24 اکتوبر2023 سے صح 09:00 ہجے شروع ہوں گی اور 26 جون 2023 کوشام 05:00 ہجے بند ہوں گی۔ ارکان اس مدت کے دوران کسی بھی وقت اپنا ووٹ ڈال سکتے ہیں۔ایک بار جب کسی رکن کی طرف سے قرار دادپر ووٹ ڈال دیا جاتا ہے تو،اسے بعد میں اسے تبدیل کرنے کی اجازت نہیں دی جائے گی۔ م

# پوشل بیك كےذر بعہ ووٹنگ كا طريقه كار

بمبران اس بات کویقنی بنا ئمیں گے کہیپوڑائز ڈقومی شاختی کارڈ (سی این آئی ہی) کی کا پی کے ساتھ با قاعدہ طور پربھرے ہوئے اور دستخط شدہ بیلے پیپر کمپنی کے رجمٹر ڈایڈرلیس 8-8-7 مرینہ ہومز، عزیز ایو نیو، لا ہور ، پاکستان پرڈاک کے ذریعے چیئر مین کے پاس پہنچیس یا 20 جون 2023 کوالی اور ہی ایم سے ایک دن قبل kaybee@crescent.com.pk پرائی میل کے ذریعے 127 کو بر2023 کوشام 5 بجے تک ای ممیل کریں ۔ بیلٹ پیپر پرد سخط شاختی کارڈ پر دسخط سے ملنے چاہیے۔ یہ پوشل بیلٹ پیپر کمپنی کی و بیب سائٹ www.suraj.com سے ڈاؤن لوڈ کے لئے بھی دستیاب ہے ، اس نوش سے منسلک ہے اور اخبارات میں شاکع ہے ۔ براہ مہر بانی نوٹ کریں کہ دوشک میں کسی بھی تناز عدکی صورت میں بشمول ایک سے زیادہ ووٹ کا سٹ کرنے کی صورت میں ، چیئر مین فیصلہ کن اتھار ٹی ہوگا۔ ای ویشک میں نوٹ کریں کہ دوشک میں کسی بھی تناز عدکی صورت میں بشمول ایک سے زیادہ ووٹ کا سٹ کرنے کی صورت میں ، چیئر مین فیصلہ کن اتھار ٹی ہوگا۔ ای ویشک میں کسی بھی بیٹر میں فیصلہ کن اندہ : میسرز کا رپ باکی ایسوی ایٹس (یرائیویٹ) کم بیٹر

# سمینی کی ویب سائٹ پر مالی حسابات کی پلیسمنٹ

کمپنی 30 جون2023ء کوختم ہوئے سال کیلیے نظر ثانی شدہ سالانہ مالی حسابات معدان پر آڈیٹران اور ڈائر کیٹران کی رپورٹس اور چیئر مین کی جائزہ رپورٹ اپنی ویب سائٹ www.suraj.com پررکھ چکی ہے۔

شیئر ہولڈرز سے یہ بھی درخواست کی جاتی ہے کہ وہ اپنے ای میل ایڈر ایس میں کسی بھی تبدیلی کے بارے میں فوری طور پر کمپنی کے شیئر رجٹر ار،میسرز کارپوریشن ایسوی ایٹس (پرائیویٹ) لمیٹڈ،E-503، جو ہڑا ؤن، لاہورکومطلع کریں۔

Ph. 042-35170335-37

# اطلاع سالا نهاجلاس عام

اور فروخت بھی شامل ہے، جب وہ چاہیں، کیونکہ یا کستان اسٹاک ایجیجنج لمیٹڈ کےموجود ہضوارط کےمطابق فزیکل شیئر زی تجارت کی اجازت نہیں ہے۔

# ڈلویڈینڈ کی ای پیمنٹ کے کے CNIC/IBAN

کمپنیزا یک2017ء کی دفعہ242 کی پرویژنز کے مطابق فہرتی کمپنیوں کیلئے ضروری ہے کہ کوئی منافع منقسمہ قابل ادانقد صورت میں فقط الیکٹر ونک موڈ کے ذریعے براہ راست مستحق حصص داران کی طرف سے منسوب بینک ا کا وَنٹ میں کیا جائیگا۔اس کے مطابق مادی حصص کے ما لک حصص داران سے درخواست ہے درج بالاپیۃ بریمپنی کے شیئر رجسڑ ارکو سالانپهرېپورٹ ميںمهيا شده اورکمپني کې ويب سائٹ پر بھي دستياب اي ڈيويڈينڈ فارم پراليکٹرونک ڈيویڈينڈمينڈیٹ فرانهم کریں۔ سی ڈی ہی میں صصص رکھنے کی صورت میں ، یمعلومات اپ ڈیٹنگ اور ممپنی کوارسال کرنے کیلئے ہی ڈی ایس یا ٹیسپیٹس کومہیا کی جانی چاہئیں ۔جمع نہ کروانے کی صورت میں ،آئندہ کے تمام منافع کی ادائیگی روکی جاسکتی ہے۔

# ز کو ة د يکليريش:

. کمپنی کےممبرز کوز کو ۃ وعشر آ رڈیننس1980ء کی شرا نط کے تحت زکو ۃ اسٹنی کے لیےاعلامیہ جمع کرانا ہوگا۔

# 

یباں پہ نتایا جاتا ہے کہ فنانس ایکٹ2021 کے مطابق انکم ٹیکس آرڈیننس2001 کی دفعہ 150 کے تحت ڈیویڈیڈ آمدنی پرودہولڈنگ ٹیکس کی شرح درج ذیل ہے:

انکم ٹیکس ریٹرن فائل کرنے والے کے لیے ڈیویڈیڈاکم برٹیکس کوتی کی شرح 15% اکم ٹیکس ریٹرن فائل نہ کرنے والوں کے لیے ڈیویڈیڈ اکم برٹیکس کوتی کی شرح 15% اکم ٹیکس ریٹرن فائل نہ کرنے والوں کے لیے ڈیویڈیڈ اکم برٹیکس کوتی کی شرح 30% اس کےعلاوہ آپ سے درخواست کی جاتی ہے کہ براہ مہر پانی ہمیں مندرجہ ذیل تفصیلات فراہم کریں:

CNIC نمبر (صرف فرد کے لیے) اگر پہلے	قو می فیکس نمبر	فوليونبر CDC	Ct
سے فراہم نہ کیا گیا ہوتو درست شناختی		اكاؤنٺ نمبر	
كارۋ كى ايك كا پى فرا بىم كريى			

# بونس حصص برقیکس میں کٹوتی

کمپنیوں کی طرف سے جاری کردہ پونس حصص – (1) فی الحال نافذ لعمل کسی بھی قانون میں کچھ بھی موجود ہونے کے باوجود، کمپنی کے شیئر ہولڈرز کو بونس حصص جاری کرنے والی ہر کمپنی، جاری کردہ بونس حصص کا دس فیصدروک دیے گی۔

(2) ذیلی دفعہ(1) کے تحت رو کے گئے بونس حصص صرف اس صورت میں شیئر ہولڈر کو جاری کیے جائیں گے جب کمپنی شیئر ہولڈر کو جاری کر دہ بونس حصص کی قیت کے دس فیصد کے برابرنیکس بشمول رو کے گئے بونس شیئر شیئر ہولڈر سے وصول کرے،جس کانعین اسٹر ٹمپنی کےمعاملے میں کتابوں کی بندش کے پہلے دن کی قیمت اور دیگر کمپنیوں کےمعاملے میں مقرر کردہ قیمت کی بنیاد پر کیا جائے گا۔

#### SURAJ سـورج

# اطلاع سالانه اجلاسِ عام

" طے پایا کہ سکیو رشیز اینڈ ایمیچینج کمیشن آف پاکتان کی جانب سے 21 مارچ2023 کو جاری کردہ الیں آرا2023/(۱)/389 کے تحت شیئر ہولڈرز کو سالانہ آڈٹ شدہ مالی گوشواروں سے متعلق معلومات کی فراہمی کومنظوری دی جائے اور تکنیکی ترقی اور پرانی ٹیکنالو جی کے متر وک ہونے پرغور کرتے ہوئے تی ڈی/ ڈی وی ڈی/ پوالیس بی کے ذریعے سالانہ مالی گوشواروں کی گردش بندکی جائے "۔

8۔ چیئر مین کی اجازت سے سی دوسرے کاروبار کالین دین کرنا۔

يحكم بور يحكم بورڈ

مورخه:05 اکتوبر2023ء کمپنی سیکرٹری

# کتابوں کی بندش

ممبرز کارجٹر 21 اکتوبر2023 سے 27 اکتوبر2023 (بشمول ہر دوایام) تک بندر ہے گا مل

# نوٹس

1۔ سمپنی کے شیئر رجٹرار آفس،میسرز کارپوریشن ایسوی ایٹس پرائیویٹ کمیٹڈ،E-505، جوہرٹاؤن، لا ہور میں 20 اکتوبر2023ءکو یااس سے پہلے کاروباری اوقات ختم ہونے پر موصول ہونے والی ٹرانسفرز کوبروقت تصور کیا جائے گا۔

2۔ ویڈ یولنگ کے ذریعے اجلاس میں شرکت کے خواہشمند شیئر ہولڈرز سے درخواست کی جاتی ہے کہ وہ 20 اکتوبر2023 تک nadeem.malik@suraj.com پراپنا نام ، فولیونمبر ، سیل نمبر اور اپنے نام پر موجود شیئر زکی تعداد کے ساتھ ساتھ کمپیوٹرائز ڈقو می شاختی کارڈ (سی این آئی سی) کے دونوں اطراف کی درست کا پی ای میل کریں۔ویڈ یولنگ اور لاگ ان اساد صرف ان ممبرز/ نامز دیراکسیز کے ساتھ شیئر کی جائیں گی جن کے ای میلز میں تمام مطلوبہ تفصیلات شامل ہوں گی۔

3۔اس میٹنگ میں شرکت کرنے اور ووٹ دینے کا حقدار ممبراپی جگہ کسی دوسر مے ممبر کوشر کت کرنے اور ووٹ دینے کے لیے اپناپراکسی مقرر کرسکتا ہے۔ مؤثر ہونے کے لئے پراکسیز کو سمپنی کورجٹرڈ آفس میں میٹنگ کے انعقاد کے وقت سے 48 گھٹے پہلے کے بعد نہیں ملنا چاہئے۔ پراکسی فارم پر دوافراد گواہی ویں گے، جن کے نام، پنے اور شاختی کارڈنمبر فارم پرورج ہوں گے۔ایک پراکسی کمپنی کاممبر ہونا ضروری ہے۔ پراکسی فارم ممبران کوا بے جی ایم کے نوٹس کے ساتھ جھبجے گئے ہیں۔کارپوریٹ ادارے کی صورت میں بورڈ آف ڈائر یکٹرز کی قرار دادار پاورآف اٹارنی جس پرنامز ڈخف کے دسخط ہوں گے،نمائندے کے شاختی کارڈ کی کا بی کے ساتھ بیش کی جائے گی۔

# فزیکل شیئرزی بک انٹری فارم میں تبدیلی

کمپنیزا یک،2017 کے سیکٹن 72 کے مطابق، ہرموجودہ کمپنی اپنے فزیکل شیئر زکو بک انٹری فارم کے ساتھ تبدیل کرے گی جیسا کہ بیان کیا گیا ہے اور سیکیورٹیز اینڈ ایمپیجنے کمپیٹن آف پاکستان کی طرف سے مطلع کردہ تاریخ ہے، ایک مدت کے اندرکھینیزا یکٹ،2017 کے آغاز سے چارسال یعنی 31 مٹی 2017 فزیکل شکل میں جھمس رکھنے والے شیئر ہولڈرز سے درخواست کی جاتی ہے کہ براہ کرم اپنے جھمس کو بک انٹری فارم میں تبدیل کریں۔ اس مقصد کے لیے، شیئر ہولڈرز کسی بھی بروکرزیا سرمایہ کارکے اکاؤنٹ کے ساتھ براہ راست می ڈی می کے ساتھ ہی ڈی می کاذیلی اکاؤنٹ کھول سیلتے ہیں تا کہ اپنے فزیکل شیئر زکواسکرپ لیس فارم میں رکھسکیں۔ یہ نہیں کئی طریقوں سے ہولت فراہم کرے گا جس میں جھمس کی محفوظ تھویل

# اطلاع سالا نهاجلاس عام

طے پایا کہ سورج کاٹن ملز کمیٹٹر (" سمپنی") کے مجاز حصص کے سرمائے کہ500,000,000 روپے (صرف پانچ سولین روپے) 50,000,000 عام حصص-/10 روپے فی حصص ، سے بڑھا کر1,000,000,000,000 روپے (صرف ایک ارب روپے ) 100,000,000 عام حصص -/10 روپے فی حصص ،کرنے کے لیے ممبرز کی منظوری دی جاتی ہے۔ مزید پیطے پایا کہ کمپنی کے مجاز خصص کے سرمائے میں مذکورہ اضافے کے نتیجے میں میمورنڈم آف ایسوسی ایشن کی موجودہ شق ۷اور کمپنی کے آرٹیکل آف ایسوسی ایشن کی شق 5 میں اس کے مطابق ترمیم کی جائے گی اورمندرجہ ذیل طور پر پڑھاجائے گا۔

#### ميمورندم آف ايسوى ايشن كي شق 5:

سمپنی کاسر مایہ1,000,000,000 رویے (صرف ایک ارب رویے ) ہے جے 100,000,000 (ایک سولین ) کے عام صف ، -/10 رویے فی حصص ، میں تقسیم کیا گیا ہے جن میں سے ہرایک کووقا فو قبالیخ سرمائے میں اضافہ اور کی کرنے اور فی الوقت سرمائے میں حصص کومتعد طبقوں میں تقسیم کرنے اور بالتر تیب اس طرح کےخصوصی حقوق منسلک کرنے کا اختیار ہے۔ استحقاق پاشرا لطاکاتعین نمپنی کے قواعد وضوابط سے پاس کے مطابق کیا جا تا ہے اوراس طرح کے سی بھی حقوق پاشرا لطاکواس طرح تبدیل پامنسوخ کرناہے جو کمپنی کے قواعد و ضوا<u>بط کے ذریعہ فی</u> الحال قانون کےمطابق فراہم کیے جاسکتے ہیں، تاہ<mark>م</mark> پیحقوق مختلف طبقات پاعام حصص کے درمیان ہیں، منافع ،ووٹ اوردیگرفوائد کے بارے میں اگر کوئی ہے تووہ حصص کی اداشدہ قیمت کے متناسب ہوگا۔

#### آرليكلزآف ايسوسي ايشن كي شق 5

سمپنی کا سرمایہ1,000,000,000 روپے (صرف ایک ارب روپے ) ہے جے 100,000,000 (ایک سوملین ) کے عام صفعی ، -/10 روپے فی حصص ، میں تقلیم کیا گیا ہے ، جن میں سے ہرایک کوآرڈیننس کی شق کے مطابق ممپنی کے صص کے سرمائے کو بڑھانے ، کم کرنے یا مشحکم کرنے کا اختیار ہے۔ کم از کم سبسکر پشن 1,000,000 روپے (دس لاکھ روپے) ہوگی۔

مزید طے پایا کہ جب عام حصص جاری کیے جائیں گے توان کے پاس ووٹنگ کے مساوی حقوق ہوں گے اوکھینیزا کیٹ 2017 کی دفعات کے مطابق ہر کھاظ سے/معاملات میں کمپنی کے موجودہ عام صص کے برابر درجہ بندی کی جائے گی۔

مزید طے پایا کہ چیف ایگزیکٹیواور کمپنی سیکرٹری تمام کاروائیوں ،اعمال اور چیزوں کوکرنے اورتمام ضروری دستاویزات،معاون اورحاد ثاتی کاروائیاں کرنے کےمجاز میں جن میں رجسڑار آف کمینیز، سیکورٹیزاینڈا بھیجنج کمیشن آف یا کستان کے پاس مطلو بدرستاویزات اور گوشوارے جمع کروانااوراس قرار داد کونافذ کرنے اوراس پڑمل درآ مد کے لئے دیگرتمام ریگولیٹری تقاضوں کی تعمیل کرنا شامل ہے۔

7۔ اگر مناسب سمجھا جائے تو مندرجہ ذیل قرار داد ( قرار دادوں ) کوتر میم کے ساتھ یااس کے بغیر منظور کیا جائے تا کہ ڈائر کیٹرز کی سفارش کے مطابق کیوآ رفعال کوڈاورویب لنک کے ذریعے اپنے ممبران کوسالانہ آڈٹ شدہ مالیاتی گوشواروں کی گردش کے لئے عام قرار دادوں کے طور پر پیش کیا جائے۔

# اطلاع سالا نهاجلاسِ عام

بذر بعیزوٹس ہذا مطلع کیا جاتا ہے کہ سورج کاٹنملزلمیٹڈ ( عمینی ) کے قصص داران کا39 واں سالا نہا جلاس کمپنی کے رجٹر ڈ آفن IB-II-7،عزیز ایو نیو،گلبرگ ۷،لا ہور میں 27 اکتوبر 2023 صبح 09:30 کے درج ذیل عمومی امور کی انجام دہی کسلئے سنعقد ہوگا۔

#### عمومي امور

- 1- 30 جون2023 ، کوختم ہوئے مالی سال کیلئے کمپنی کے نظر ثانی شدہ سالا نہ مالی حسابات معدان پر ڈائر یکٹرزاور آ ڈیٹرزی رپورٹس کوموصول کرنا، زیخور لا نااور منظور کرنا۔
  - **2**۔ ڈائر کیٹرز کی سفارش کےمطابق 30 جون2023 کوختم ہونے والےسال کے لئے%10، بینی-11 رویے فی حصص جتمی نقد منافع کی ادائیگی کی منظوری دینا۔
    - 3۔ اگلے سالانہ جزل اجلاس کے اختیام تک عہدے پر فائز رہنے کے لئے آڈیٹرزی تقرری اوران کے صلہ خدمت کا تعین کرنا۔

#### خصوصى امور

- 4۔ کمپنی ایک 2017ء کی دفعہ 199 کے تحت کمپنی کی ایک الیسوی ایٹ کمپنی تنمس ٹیکٹ ٹاکل ل کمیٹرڈ کوور کنگ کمپیٹل کے لئے250,000,000 (250 ملین ) روپے کے قرض کے لئے مندرجہ ذیل خصوصی قر ارداد برغور کرنا اوراگر مناسب لگے تو ترمیم کے ساتھ یا بغیر کسی ترمیم کے منظور کرنا۔
- طے پایا کہ سورج کاٹن ملزلمیٹڈ ('' سمپنی'') سمپنی'') ممپنی ایکٹ 2017 کی دفعہ 199 کے تحت سمپنی اور ایسوی ایٹٹر کمپنی کے درمیان ہونے والے معاہدے میں شامل شرائط وضوابط پراپنی متعلقہ سمپنی شمس ٹیکٹائل ملزلمیٹڈر 250,000,000,000 ملین) رویے کا قرض منظور کرے گی۔
- مزید طے پایا کہ چیف ایگزیٹیواور کمپنی سیکرٹری تمام کاروائیوں ،اعمال اور چیزوں کوکرنے اور تمام ضروری دستاویزات ،معاون اور حادثاتی کاروائیاں کرنے سے مجاز ہیں جن میں رجٹرارآ فسکینیز ،سیکورٹیز اینڈ ایجیجنے کمیشن آف پاکستان کے پاس مطلوبہ دستاویزات اور گوشوارے جمع کروانا اور اس قرار داوکو نافذ کرنے اور اس پڑمل درآمد کے لئے دیگر تمام ریگولیٹری تقاضوں کی فتیل کرنا شامل ہے۔
- 5۔ اگر مناسب سمجھا جائے توان قرار دادوں پرغور کرنا اورا گر مناسب سمجھا جائے توان میں ترمیم کے ساتھ <mark>یا اس کے بغیر منظور کیا جائے ، جوڈ ائر کیٹروں کی سفارش کے مطابق بوٹس تصص</mark> کے اجراء کے لیے فری ریز روز کی سرمایہ کاری کے لیے عام قرار دادوں کے طور پر پیش کی جاتی ہیں۔
- طے پایا کہ پنی کے فری ریز روز میں ہے۔44,372,287روپے کی رقم کو کمپیٹا لائز کیا جائے گا اوراس کا اطلاق 10روپے کے4,437,228 عام تھن کے اجراء کے لئے کیا جائے، یعنی 10 فیصد مکمل ادائیگی والے بونس تصص کے طور پر \_ یعنی کمپیٹی کے ممبرز کے پاس موجود ہردس (10) عام تھنس کے لئے ایک (01) عام تصص کے تناسب میں جن کے نام 20 اکتوبر 2023 کوکار و ہار کے اختتا م بیم مبرز رجسر میں ظاہر ہوتے ہیں۔
- مزید طے پایا کہ بونس حصص مستقبل کے حقوق کے حوالے سے کمپنی کے موجودہ چصص کے ساتھ ہر لحاظ سے درجہ بندی کریں گے ،تا ہم ، پیھمس 30 جون ،2023 کوختم ہونے والے سال کے لئے کمپنی کی طرف سے اعلان کر دہ حتمی منافع کے اہل نہیں ہوں گے۔
- مزید طے پایا کیممبر کا جزوی حق ،ان کے متعلقہ حص کی وجہ ہے بونس ثیئر کے ایک جھے گے حق کے م<mark>تبجے میں ،ایک خیراتی ا کا وَنٹ میں جمع کیا جائے گا جے 27 اکتوبر ،2023 کو</mark> سالا نہ جزل میڈنگ میں شیئر ہولڈرز کی طرف ہے تجو ہزاورمنظور کیا جائے گا۔
  - 6۔ مندرجہ ذیل قرار داد پرغور کرنا اورا گرمناسب ہوتو ترمیم کے ساتھ یااس کے بغیرا یک خصوصی قرار داد کے طور پرمنظور کرنا

# Suraj Cotton Mills Limited

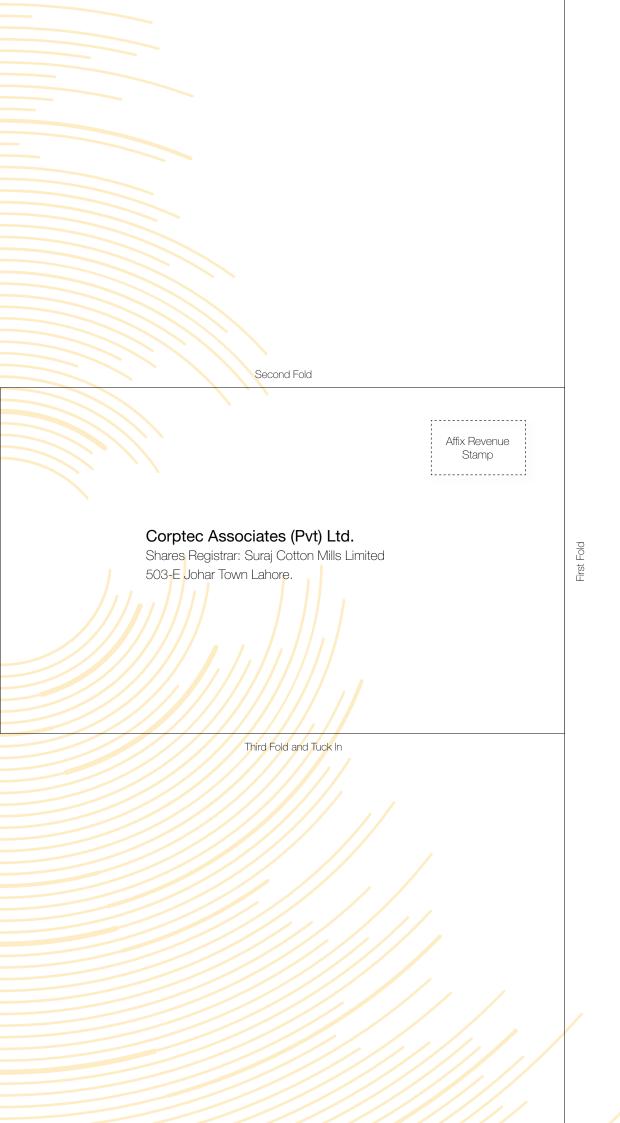
Mandatory Requirement of Bank Account Details for Electronic Credit of Cash Dividend Payment as Per the Companies Act, 2017

Date: October 03, 2023

Dear Shareholder,

This is to inform you that in accordance with the section 242 of the Companies Act, 2017 any dividend payable in cash shall only be paid through electronic mode directly into the bank account designed by the entitled shareholders. Please note that giving bank mandate for dividend payments is mandatory and in order to comply with this regulatory requirement and to avail the facility of direct credit of dividend amount in your bank account, you are requested to please provide the following information to your respective CDC Participant / CDC Investor Account Services (in case your shareholding is in book Entry Form) OR to our Share Registrar M/s. Corptec Associates (Pvt) Ltd. 503-E Johar Town Lahore. (in case your shareholding is in Physical Form):

	Details of Shareholders			
Name of Shareholders				
Folio / CDS Account No.				
CNIC No. (Copy				
attached)	l l			
Cell number of				
shareholders				
Landline number of				
shareholders, if any				
Email				
	Details of Bank Account			
Title of Bank Account				
International Bank	PK(24 digit)			
Account Number (IBAN)	(Kindly provide your accurate IBAN number after consulting with your respective			
"Mandatory"	bank branch since in case of any error or omission in given IBAN, the Company will			
	not be held responsible in any manner for any loss or delay in your cash dividend			
	payment).			
Bank's Name				
Branch Name and				
address				
	1 1 6 1 1 1 1 1 1 1 1 1 1 1 1 1 1 1 1 1			
It is stated that the above mentioned information is correct and in case of any change herein, I/We will immediately intimate Participant / Share Registrar accordingly.				
i ininedialely inlimate Partic	apant / Share negistrar accordingly.			
Signature of Shareholders				
2.9. 2.0. 0 0. 0. 0. 0. 0. 0.				



# Suraj Cotton Mills Limited

Notice to the Shareholders in terms of section 244 of the Companies Act 2017, to files their respective claims in respect of unpaid Dividend that remained unclaimed for a period of three years (or more)

Dear Shareholder,

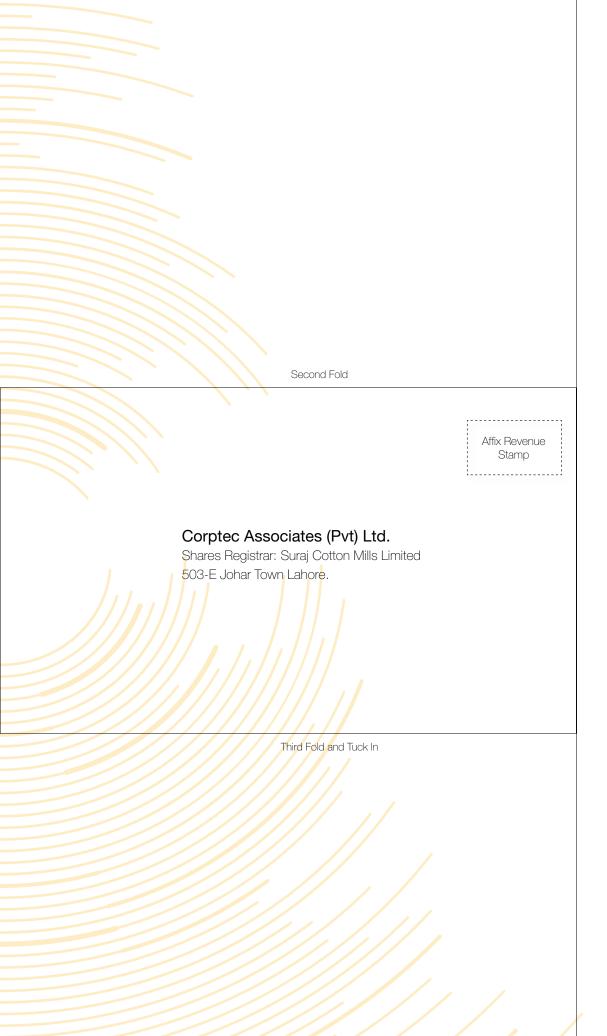
In terms of section 244 of the Companies Act, 2017 (the Act) promulgated on May 30, 2017, Companies are required to deposit with the Federal Government, all the dividends, which remain unclaimed or unpaid for a period of three years from the date of issue. In view of the forgoing, it is to inform you that if you have any outstanding/ unclaimed dividend(s), in respect of your account, you are therefore, advised to contact and lodge your claim to the share Registrar of the Company at following address and arrange to receive your cheque against unclaimed/ outstanding dividend after completing necessary formalities.

M/s Corptec Associates (Pvt) Ltd. 503-E Johar Town Lahore Tel:042-35170335 -7

You are requested to submit your claim along with supporting evidence at your very earliest.

Yours sincerely

Company Secretary



# Form of Proxy

Thirty Third Annual General	Meeting		
I/We		, i	
	being a member of Suraj Cottor	of Mills Limited and holder of	
	olio No	Tivino Elimed and Toracles	
For Beneficial Owners	as per CDC list		
CDC Participant I. D. No	•		
Sub-Account No			
	or Passport No		
hereby appoint	of	Who is also a member of the Comp	any, Folio
Noo	r failing him/her	ofwh	no is also
member of the Company vi	ide Registered Folio No	_ as my/our P <mark>r</mark> oxy <mark>to attend</mark> , speak and v <mark>ote for me/u</mark>	us and on
my/our behalf at the 37th A	Annual General Meeting of the Co	ompany to be held on Wednesday, October 27, 2023	at 10:00
	<del>-</del>	ore and at any adjournment thereof.	
amm act togretered emee, t	2, , , , , , , , , , , , , , , , , ,		
Dated this day of	2023		
Dated this day of	, 2020.		
Witness 1:			
Signature:			
Name:		Affix	
Address:		Revenue of Stamp	
Addiess.		of Rs. 5/-	
Witness 2:			
Signature:		Signature of Member(s)	
Name:			
Address:			

#### Note:

- 1. Proxies in order to be effective, must be received at the Registered Office of the Company at 7-B-III, Aziz Avenue, Gulberg-V, Lahore not later than 48 hours before the meeting.
- 2. CDC Shareholders and their Proxies are each requested to attach an attested Photocopy of their National Identity Card or Passport with this proxy form before submission to the Company.

# Note







#### **SURAJ COTTON MILLS LIMITED**

#### Address:

7-B 3, Aziz Avenue, Gulberg-5, Lahore - Pakistan

PABX: +92 42 35760381 Fax: +92 42 35760376

