Fund Managers' Report October 2023





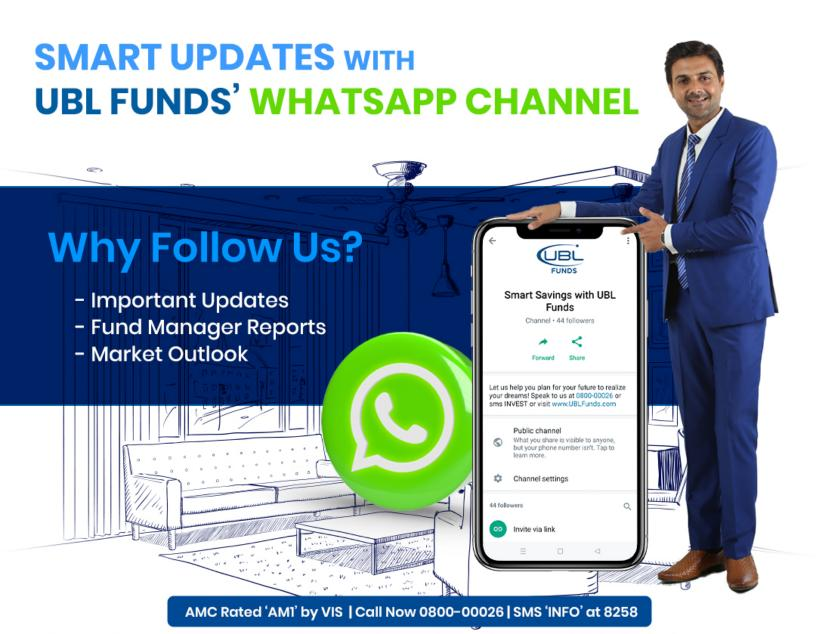
Rated 'AM1' by VIS | Call Now 0800 – 00026 | SMS 'UFSF' at 8258

In case of any complaints please call: 0800-00026, email: customercare@ublfunds.com or visit: https://www.ublfunds.com.pk/get-in-touch/feedback-complaints/

Disclaimer:

- All investments in Mutual Funds are subject to market risk. Past performance is not necessarily indicative of the future
- All investments in Mutual Funds are subject to market risk. Past performance is not necessarily indicative of the future results and there are no fixed or guaranteed returns. Please read the Consolidated Offering Document to understand the investment policies and risk involved. Historical Returns: FY'23: UFSF: 1.8%, BM: -0.2%, FY'22: UFSF: -4.1%, BM: -12.3%, FY'21: UFSF: 20.7%, BM: 37.6%, FY'20: UFSF: -15.3%, BM: 1.5%, FY'19: UFSF: -12.1%, BM: -19.1%. Since inception Year wise (Absolute): FY'23: UFSF: -20.0%, BM: -11.0%, FY'22: UFSF: -21.4%, BM: -10.8%, FY'21: UFSF: -18.0%, BM: 1.7%, FY'20: UFSF: -32.1%, BM: -26.1%, FY'19: UFSF: -19.8%, BM: -27.2%, FY'18: UFSF: -8.8%, BM: -10.0%
 All Returns are abosute and net of all fees including management fee, calculated NAV to NAV with all dividends reinvested and does not include cost of sales load. Sales load applicable as per Consolidated Offering document. Use of name and logo of UBL Bank Ltd as given above does not mean that it is responsible for the liabilities/obligations of LIBL Fund Managers or any investment scheme managed by it
- of UBL Fund Managers or any investment scheme managed by it.





All investments in Mutual & Pension Funds are subject to market risk. Past performance is not necessarily indicative of the future results. Please read the Consolidated Offering Document to understand the investment policies and risk involved. Use of name and logo of UBL Bank Ltd. as given above does not mean that it is responsible for the liabilities/obligations of UBL Fund Managers or any investment scheme managed by it.





Invest via RAAST!

Online Additional investment Ab Aur Bhi Asaan!



Investment kay liye UBL Funds Smart Savings App ya Online Portal se "RAAST ID" Ka Intikhab karein



Raast ID copy kijiye, Apnay Bank App ya Portal se RAAST payment Karein.



Scan to Download UBL Smart Savings App







Rated 'AM1' by VIS | Toll free #: 0800-00026 | SMS 'INVEST' to 8258

All investments in Mutual Funds are subject to market risk. Past performance is not necessarily indicative of the future results. Use of name and logo of UBL Bank Ltd. as given above does not mean that it is responsible for the liabilities/obligations of UBL Fund Managers or any investment scheme managed by it.

UBL Pakistan Enterprise Exchange Traded Fund



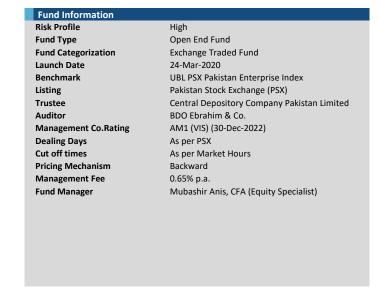


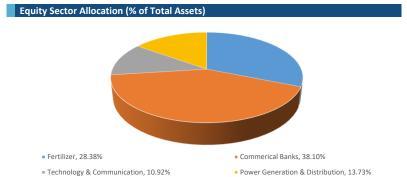
Investment Objective

UBL Pakistan Enterprise Exchange Traded Fund (UBLP-ETF) aims to track the performance of the benchmark index in order to provide long- term capital appreciation and dividend yields to its investors.

Fund Performance			
		UBLP-ETF	Benchmark
FY-YTD		27.58%	28.75%
October 2023		14.10%	15.29%
Since Inception (CAGR)***		12.23%	14.04%
Standard Deviation*		15.29%	15.99%
Sharpe Ratio**		1.18%	1.26%
Total Expense Ratio ¹		0.60%	
Total Expense Ratio (MTD) 2 3		1.69%	
Total Expense Ratio (FYTD) 2 3		1.79%	
	Sep'23	Oct'23	%
Fund Size (PKR Mn)	28	32	14.10%
NAV (PKR)	11.0559	12.6147	14.10%
Leverage	Nil	Nil	Nil

^{* 12}m Trailing | ** 12m Trailing, 3M PKRV yield is used as a risk-free rate







	3 Months	6 Months	1 Year	3 Years	5 Years	Since Inception
UBLP-ETF	8.23%	25.88%	38.53%	26.33%	-	51.65%
Benchmark	8.97%	26.64%	40.57%	32.59%	-	60.63%
Returns are on absolute basis						

Tracking Error Risk	
Tracking Error (Absolute)	0.05%

Asset Allocation (% of Total Assets)			
	Aug'23	Sep'23	Oct'23
Equities	91.92%	91.79%	91.14%
Cash	5.19%	5.20%	4.50%
Others	2.89%	3.01%	4.37%

Value o	of 100 Rupees	invested 12	2 months ag	go .		
140						
130					~~~	
120				كمر	h	√
110 —		4-4	~~~~	~~/		
100	and the same	/				
90 —						
80						
OCT. 22 - 104	il secili jani?	keprys Marys	MY 23 NAY 23	, m.53 m.	23 AUB 23 SE	ep.23 oct.23

Top Ten Equity Holdings (% of Total Assets)	
The Hub Power Co. Ltd.	13.73%
United Bank Ltd.	11.41%
Engro Corporation Ltd.	11.10%
Systems Ltd.	10.92%
Fauji Fertilizer Co. Ltd.	10.00%
Habib Bank Ltd.	9.58%
Mcb Bank Ltd.	8.71%
Meezan Bank Ltd.	8.40%
Engro Fertilizers Ltd.	7.28%

Monthly Yield *													
	Nov'22	Dec'22	Jan'23	Feb'23	Mar'23	Apr'23	May'23	Jun'23	Jul'23	Aug'23	Sep'23	Oct'23	CYTD
UBLP-ETF	3.12%	-3.32%	2.66%	2.75%	0.45%	4.18%	0.52%	-1.84%	17.88%	-4.57%	-0.61%	14.10%	38.95%
Benchmark	3.48%	-3.70%	2.88%	3.02%	0.51%	4.57%	0.18%	-1.82%	18.15%	-4.94%	-0.57%	15.29%	41.07%

^{*} For periodic returns as per SECP SCD Cirular No. 16 of 2014, refer to the end of this FMR

Disclaimer: This publication is for informational purpose only and nothing herein should be construed as a solicitation, recommendation or an offer to buy or sell any fund. All investments in mutual funds are subject to market risks. Past performance is not necessarily indicative of future results. Please read the Offering Document to understand the investment policies and risks involved. The NAV based prices of units and any dividends/returns thereon are dependent on forces and factors affecting the capital markets. These may go up or down based on market conditions. All returns are calculated assuming reinvested dividends. The calculation of performance does not include cost of sales load. Use of name and logo of UBL Bank Ltd as given above does not mean that it is responsible for the liabilities/obligations of UBL Fund Managers Ltd. or any investment scheme managed by it.

MUFAP's Recommended Format Page 17

^{***}Returns have been annualized using Morningstar Methodology

¹ As per NBFC Regulations, 2008, this includes 0.07% representing government levy, SECP fee and sales tax.

Selling & Marketing Expense PKR 0.00 mn.

² As per MUFAP standardized template, for MTD & FYTD, this includes 0.19% & 0.20% respectively, representing government levy, SECP

³ Annualized.
^^ Benchmark figures are for KSE-100 Index only.

Smart Savings



Available on Social Media













call 0800-00026 | sms INVEST to 8258 | www.UBLFunds.com | CustomerCare@UBLFunds.com



For Smart Whatsapp self service please save +9221-111-825-262 and send HI.

Disclaimer: All investments in mutual and pension funds are subject to market risk. Past performance is not necessarily indicative of the future results. Please read the offering documents to understand the investment policies and the risks involved.