

Packaging your Future



DISCLAIMER



THIS PRESENTATION IS NOT AN OFFER OR SOLICITATION OF AN OFFER TO BUY OR SELL ANY SECURITIES OR ANY INVESTMENT

This presentation has been prepared by Cherat Packaging Limited (CPL) solely for information purposes. No representation or warranty express or implied is made thereto, and no reliance should be placed on, the fairness, accuracy, sufficiency, completeness or correctness of the information or any opinion contained herein or any opinion rendered thereto. The information contained in this presentation should be considered in the context of the circumstances prevailing at the time and will not be updated to reflect any developments that may occur after the date of the presentation. Neither CPL nor any of its respective, affiliates, officials, advisors, associates, employees or any person working for, under or on behalf, shall have any responsibility and/or liability of any nature whatsoever (in contract or otherwise) for any loss whatsoever arising from any use of this presentation or its contents or otherwise arising in connection with this presentation.

This presentation does not constitute or form part of a prospectus, offering circular or offering memorandum or an offer, solicitation, invitation or recommendation to purchase or subscribe for any securities and no part of it shall form the basis of, or be relied upon in connection with, or act as any inducement to enter into any arrangement, agreement, contract, commitment or investment decision in relation to any securities. This presentation shall not at all be intended to provide any disclosure upon which an investment decision could be made. No money, securities or other consideration is being solicited, and, if sent in response to this presentation or the information contained herein, will not be accepted.

The presentation may contain information that reflect CPL's own beliefs and expectations about the future. These information are based on a number of assumptions about the future, which are beyond CPL's control. Such information represent, in each case, only one of many possible scenarios and should not be viewed as the most likely or standard scenario. Such information are subject to certain risks and uncertainties that could cause actual results to differ materially from those contemplated by the relevant information. CPL does not undertake any obligation to update any information to reflect events that occur or circumstances that arise after the date of this presentation and it does not make any representation, warranty (whether express or implied) or prediction that the results anticipated by such forward looking statements will be achieved. In addition, past performance should not be taken as an indication or guarantee of future results.

Certain data in this presentation was obtained from various external data sources that CPL believes to its knowledge, information and belief to be reliable, but CPL has not verified such data with independent sources and there can be no assurance, representation or warranty as to the accuracy, sufficiency, correctness or completeness of the included data. Accordingly, CPL makes no assurance, representation or warranty as to the accuracy, sufficiency, correctness or completeness of that data, and such data involves risks and uncertainties and is subject to change based on various factors.



THE FOUNDER – LATE MR. GHULAM FARUQUE (CIE, HPK, OBE)



- A visionary and highly respected name in industry circles
- Spearheaded development of Pakistan's industry and laid the foundation of country's industrialization.

HONOURS CONFERRED

- Office of the Order of the British Empire, 1944
- Companion of the Order of the Indian Empire, 1946
- Commander of the Order of Merit, Spain, 1956
- Hilal-e-Pakistan, 1958 (highest-ranking civilian award of Pakistan)
- Honorary Doctorate of Science, West Pakistan University of Engineering and Technology,
 1966
- Fellow of the Chartered Institute of Transport, London
- Member of the Association of Iron and Steel Engineers, USA



GROUP STRUCTURE





VISION



MISSION STATEMENT

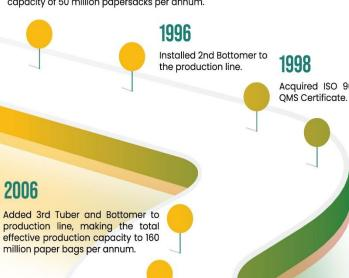


JOURNEY AT A GLANCE



1992

Cherat Packaging Limited started production with one Tuber and one Bottomer having installed capacity of 50 million papersacks per annum.



2009

Added 4th Tuber and Bottomer to production line. With this addition the total installed capacity reached 265 million paper bags per annum.

Acquired ISO 9001

2003

Added 2nd Tuber to the production line and thus increasing the total production capacity to 105 million paper bags per annum.



Installed 1st convertex of 2nd PP line increasing total capacity to 105 million PP bags per annum.

2012

Installed 1st PP Line having capacity of 65 million PP bags per annum.

2014

Installed 2nd convertex of 2nd PP Line and increased the capacity to 145 million PP bags per annum.



2016

Installation of 3rd PP Line having annual capacity of 50 million bags per annum.



2017

Arrival of Universal Papersack line with an annual capacity of 135 million bags per annum. Decision to enter in to the field of Flexible Packaging and signing of contract for acquiring main plant of Flexible Packaging project with Windmoller & Holscher and other suppliers.



Completion of Flexible Packaging Project enhancing production capacity from 7.2 million Kgs to 12.6 million Kgs per annum.



2021

Established LC for the import of 4th line of PP having production capacity of 65 million bags per annum.



Installation of Universal Papersack Line -Installation of Roto & Flexo printers and laminator of the Flexible Packaging Division.



Commissioning of 4th PP Line having a capacity of 65 million bags per annum.Established LCs for 2nd Rotogravure printer and allied equipment.



2023

Commissioning of 2nd Rotogravure printer having capacity of 3.6 million Kgs per annum.

Established LC for 2nd Flexo Line Printer.



OUR PRODUCT LINES

FLEXIBLE PACKAGING MATERIAL

- KRAFT PAPER BAGS
- POLYPROPYLENE BAGS









MAIN EVENTS FY 2022-23

- Decrease in cement demand
- Increase in raw material cost
- Major devaluation of Pak Rupee
- Increase in discount rates by SBP
- Restriction on imports by SBP
- Upward spiral trend of energy cost and POL products
- Increase in Super tax rate
- Shifting from Kraft Paper to Polypropylene bags by Cement Industry
- Addition of several reputable customers in Flexible Packaging Division



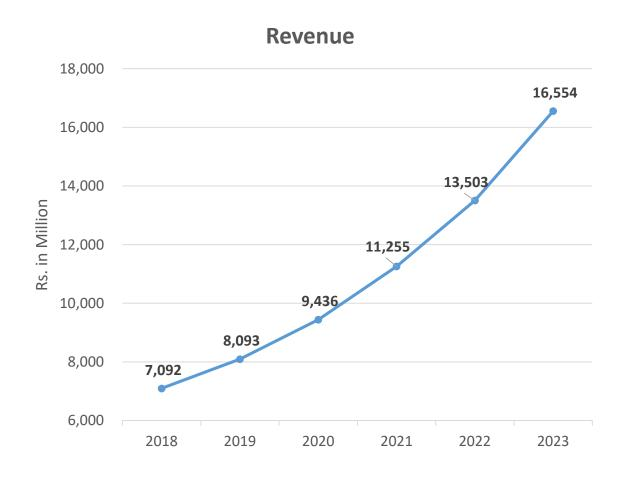


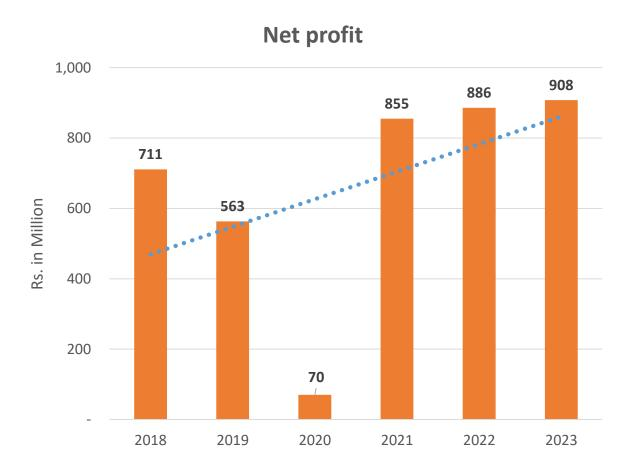
STATEMENT OF PROFIT OR LOSS

	2023	2022	Variance	%
		Rupees in '000		
Revenue	16,554,262	13,502,519	3,051,743	22.60%
Cost of goods sold	(13,277,189)	(11,187,790)	(2,089,399)	18.68%
Gross profit	3,277,073	2,314,729	962,344	41.57%
Selling expenses	(244,831)	(254,813)	9,982	-3.92%
Admin expenses	(180,802)	(143,015)	(37,787)	26.42%
Other expenses	(77,182)	(75,881)	(1,301)	1.71%
Other income	95,984	39,668	56,316	141.97%
Operating profit	2,870,242	1,880,688	989,554	52.62%
Finance cost	(1,201,904)	(485,303)	(716,601)	147.66%
Profit before tax	1,668,338	1,395,385	272,953	19.56%
Taxation	(760,088)	(509,876)	(250,212)	49.07%
Profit after tax	908,250	885,509	22,741	2.57%



PERFORMANCE TREND







KEY FINANCIAL RATIOS

GROSS PROFIT

JUN 2023	JUN 2022
20%	17%

PROFIT BEFORE TAXATION

JUN 2023	JUN 2022
10%	10%

PROFIT AFTER TAXATION

JUN 2023	JUN 2022
5.5%	6.6%

EARNINGS PER SHARE

JUN 2023	JUN 2022
Rs. 18.50	Rs. 18.04

DEBT TO EQUITY RATIO

JUN 2023	JUN 2022
30:70	30:70

INTEREST COVER RATIO

JUN 2023	JUN 2022
2.39	3.88

CURRENT RATIO

JUN 2023	JUN 2022
1.60	1.50

QUICK/ACID TEST RATIO

JUN 2023	JUN 2022
0.66	0.71



FUTURE OUTLOOK

1. Cement Demand

5. Inflation

2. Realignment of existing business and

6. Government policies

expansion strategy

7. Power Cost

3. Exchange rate

8. Export opportunities

4. Discount rates

9. International geo-political impact

THANK YOU FOR YOUR ATTENTION

Q&A



