

FFL Business Overview – YTD 2023

DISCLOSURE

All forward – looking statements are management's present expectations of future events and are subject to a number of factors and uncertainties that could cause actual results to differ materially from those described in the forward – looking statements.

Forward – looking statements should not be relied upon for making investment or other decisions as the statements speak only as of the date they were made

Fauji Foods Purpose







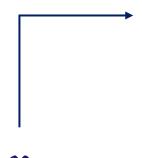




Key Strengths - Full Spectrum Portfolio & Shareholder Patronage



Extensive Portfolio

























Strong Shareholder Patronage

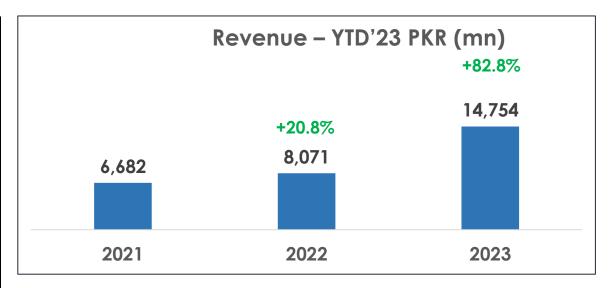


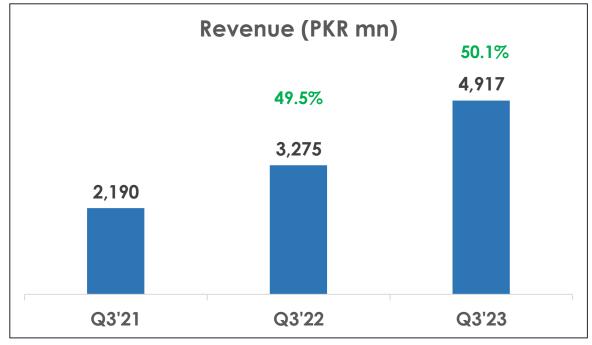


YTD 2023 Business Performance



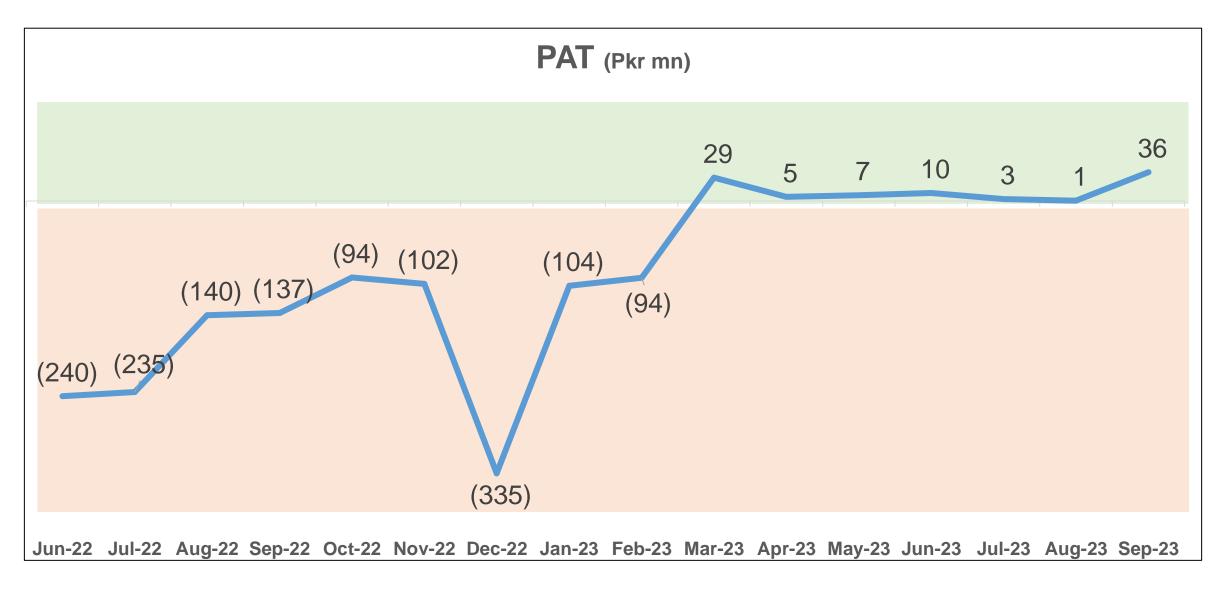
	CDLV	VID 02'02	Variance
Revenue (PKR Millions)	8,071	YTD Q3'23 14,754	SPLY 82.8%
Gross Profit (PKR Millions)	282	1,818	544.7%
EBITDA (PKR Millions)	(702)	670	1,372
Profit / Loss after Tax (PKR Millions)	(1,944)	(109)	1,835





FFL Turnaround Journey | Consecutive 4 months PAT +ive

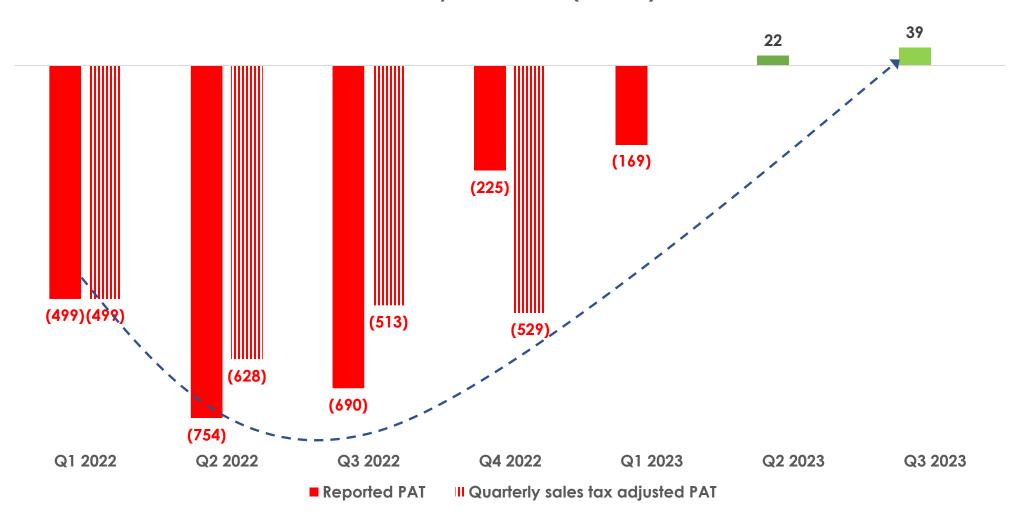




Note: PAT 2022 results are adjusted for sale tax provision on tea whitener



Quarterly PAT 2022-23 (PKR mn)



Turnaround strategy



Drive sustainable & profitable growth

COGS Reduction

Operational excellence

Enablers



value lea locas

Key Enablers

Portfolio Pivot

Drive value added portfolio

Margin Accretive launches Focus

Margin

Aggressive price increases

Route to Market

Pivot to value added portfolio

Energy Efficiencies

> Bio Mass & Solar Power

Process Optimization

Minimize process loss

Packaging efficiency

1500ml conversion Automation

Salesflo

Milk Collection

Processes

Milk Collection redesign

Credit Mgmt

SAP & process gap review

~<u>6</u>

Capability

People & Processes

Key Enablers

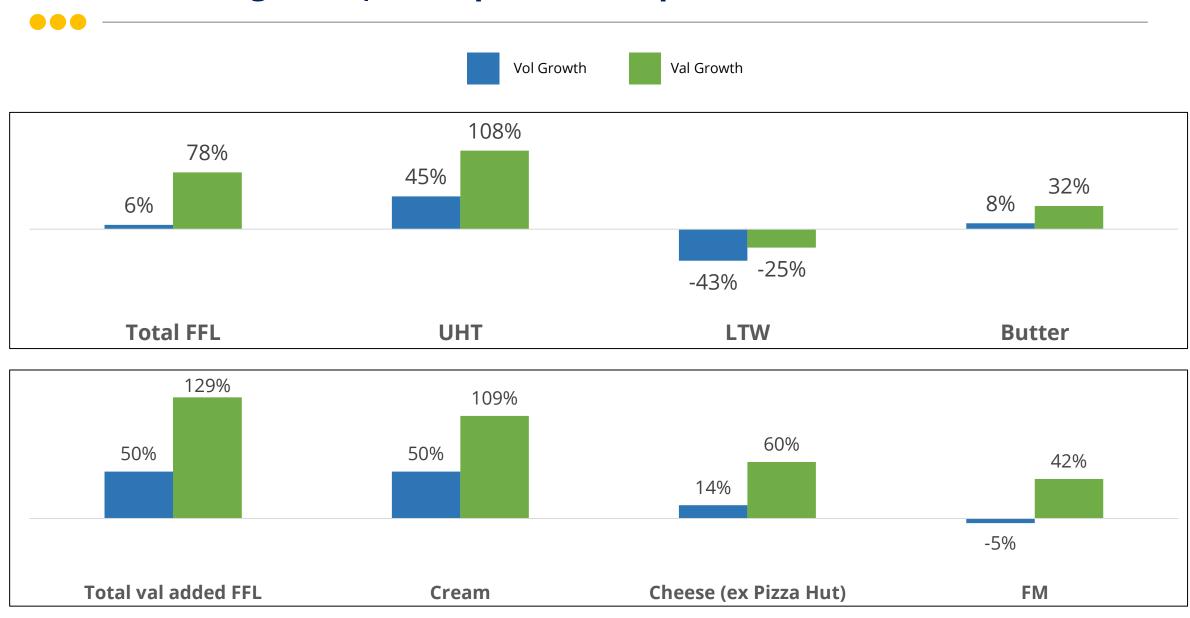
esses Talent Backbone

Transform talent backbone

Skill development

Pay for Performance

Volume & Value growth | YTD Sep' 23 v YTD Sep' 22

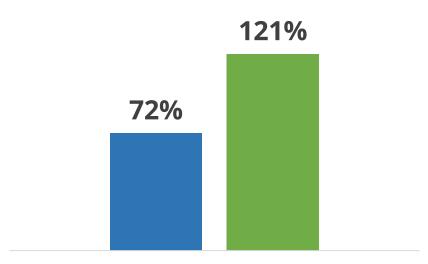


YTD Sep' 23 v YTD Sep'22 | Value added portfolio growth

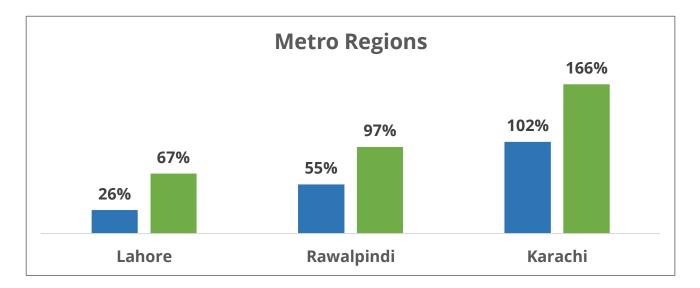


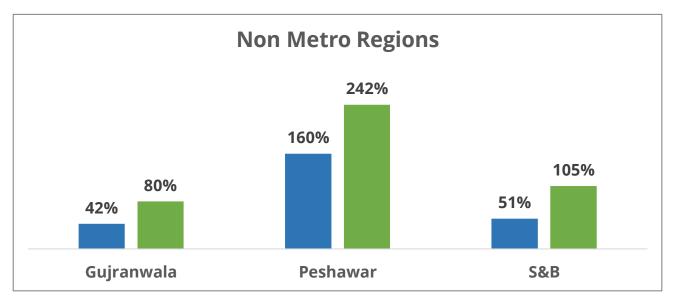
Vol Growth (YTD'23 v YTD' 22)

Val Growth (YTD'23 v YTD' 22)









Kantar Brand Recognition Awards



WINNER IN DAIRY CATEGORY

purpur



Beat Olper's & Milkpak in brand salience metrics

Only local brand across categories to win an award

Potential Acquisitions

Transaction Detail



- Fauji Cereal business transfer; FIFL (Pasta business) share acquisition
- Independent due diligence, 3rd party valuations
- Review and approval by FFL BOD
- Cereal key categories:
 - Flakes & coated cereals
 - Porridges
 - Deserts
- Pasta state of the art plant
 - Pasta long & short formats
- Expected to be EPS & margin accretive

NOTE: Transactions are subject to internal, legal & regulatory approvals

Fauji Foods | Portfolio Expansion



fauji foods

Dairy















Cereals & Pasta























Thank You



Kantar Brand Recognition Awards