

# Welcome







# Pakistan Hotels Developers Ltd.

5th Corporate Briefing – 2023

Dated: 25 -11-2023






### Company

Pakistan Hotels Developers Ltd. is a Public Limited Company since 1981 and is quoted on the Pakistan Stock Exchange as having a Paid-up Capital of Rs.180 million Ordinary Shares of Rs.10/=each.

Company (PHDL) operating & running a hotel business in the name of "Regent Plaza Hotel & Convention Centre" situated in Karachi.



### **Founder of the Company**



(Late) Shaikh Ferozuddin Baweja (1935-2013)

(Late) Shaikh Ferozuddin Baweja was the Founder of the Company, having vast experience of Hotel Industry and also well-known person in the stock market. Before this company he built and operated different Hotels and Hospital.



It is our cherished goal to be the Industry leader in hotel business by establishing a complete, unique, distinctive and truly a five star deluxe hotel complex.

To achieve the above objective and to provide the highest level of satisfaction to our valued customers, we are constantly engaged and working with a missionary zeal to bring necessary improvements in our existing facilities and to excel in offering efficient and quality services to them.

We are also committed to maintain the highest level of International hotel standards, which will add to the glory and prestige of the Country and promote tourism.



#### **Corporate Profile**

#### **BOARD OF DIRECTORS:**

- 1) MR. ZAHEER BAWEJA
- 2) MR. MUZAFFAR F.BAWEJA
- 3) MR. ZUBAIR BAWEJA
- 4) MRS. SHAHINA KHALID
- 5) MRS. SHAZIA JAMAL
- 6) MR. QAZI AHMED SAEED
- 7) MR. NADEEM UL HAQ NAJMI

#### AUDIT COMMITTEE:

MR. QAZI AHMED SAEED MRS. SHAHINA KHALID MR. NADEEM UL HAQ NAJMI

#### HR & R COMMITTEE

MRS. SHAHINA KHALID MR. QAZI AHMED SAEED MR. NADEEM UL HAQ NAJMI

#### **COMPANY SECRETARY:**

M. TAHA ALI KHAN

CHIEF FINANCIAL OFFICER: SYED HASEEN ANWER

#### AUDITORS:

CLARKSON HYDE SAUD ANSARI CHARTERED ACCOUNTANTS

- CHAIRMAN
- CHIEF EXECUTIVE OFFICER
- MANAGING DIRECTOR
- DIRECTOR
- DIRECTOR
- INDEPENDENT DIRECTOR
- INDEPENDENT DIRECTOR
- CHAIRMAN
- MEMBER
- MEMBER
- CHAIRPERSON
- MEMBER
- MEMBER



### Main Lobby






### Meeting Room






### Guest Room




# Kohinoor Hall



### Saffron Restaurant



## Saffron Restaurant





#### **PHDL**

#### ON **STOCK MARKET**

- 507 **SHARE HOLDERS**
- **FREE FLOAT OF SHARES** • 8.18%
- 950,000 SHARES TRADING DURING THE YEAR •
- RS.142.41/= SHARE PRICE AT THE BEGINNING DAY OF THE YEAR
- RS.80.00/= SHARE PRICE AT CLOSING DAY OF THE YEAR •
- RS.151/= MAXIMUM RATE DURING THE YEAR
- RS.70/= **MINIMUM RATE DURING THE YEAR**



#### HOTEL INDUSTRY IN KARACHI

	AVAILABLE ROOMS	MAF <u>SH</u>
REGENT PLAZA	400	19
<ul> <li>MOVEN PICK</li> </ul>	407	20
• PEARL CONTINENTAL	288	14
<ul> <li>MARRIOT</li> </ul>	217	13
<ul> <li>AVARI TOWER</li> </ul>	224	11
• RAMADA	198	10
<ul> <li>MEHRAN</li> </ul>	182	Q
BEACH LUXURY	82	Z
<ul> <li>RAMADA CREEK</li> </ul>	48	-
TOTAL AVAILABLE ROOMS	2046	
	=========	

#### RKET HARE

- .9%
- 20%
- .4% .1%
- .1%
- .0%
- 9%
- 4%
- 2%



### ROOM OCCUPANCY IN KARACHI CITY 2022 – 23

-	Regent Plaza	30%
-	Movenpick	57%
-	Pearl Continental	51%
-	Marriott	58%
_	Avari Tower	63%
-	Ramada Plaza	46%
-	Mehran	43%
-	Beach Luxury	53%
-	Ramada Creek	68%



### **Revenue Generation**

### **Core Area**

- Guest Rooms (400 rooms available, currently 252 rooms are in Operation)
- (Restaurants, Room Service and Banquet Halls) Food & Beverages
- Shops & Offices (Rental from Shops & Offices)
- Other Minor Operated (Hall Rental, Health Club, Laundry, Business Centre Department etc.)



#### FINANCIAL RESULTS 2022 - 23

#### Amount Rs.

٠	From Guest Rooms	318,886,000/=	(57% of to
٠	From Food & Beverages	146,554,000/=	(26% of to
•	From Shops & Offices	2,137,000/=	(1% of tot
•	From Other Departments	91,465,000/=	(6% of to
	Total Net Revenues	 559,042,000/=	
•	Profit before tax	58,807,000/=	
•	Profit after tax	44,129,000/=	
•	Earnings per share (Rs.)	2.45	

- total Revenue)
- total Revenue)
- otal Revenue)
- otal Revenue)



#### **Financial Comparison from last Year**

		<u>2022 – 23</u> <u>Rs.</u>	<u>2021 - 22</u> <u>Rs.</u>
-	NET REVENUE	559,042,000	464,551,000
-	PROFIT BEFORE TAX	58,807,000	60,585,000
-	PROFIT AFTER TAX	44,129,000	47,817,000
_	EARNING PER SHARE	2.45	2.66

#### $\mathbf{T}$

Increase


20%

#### $\mathbf{1}$

Decrease

3%

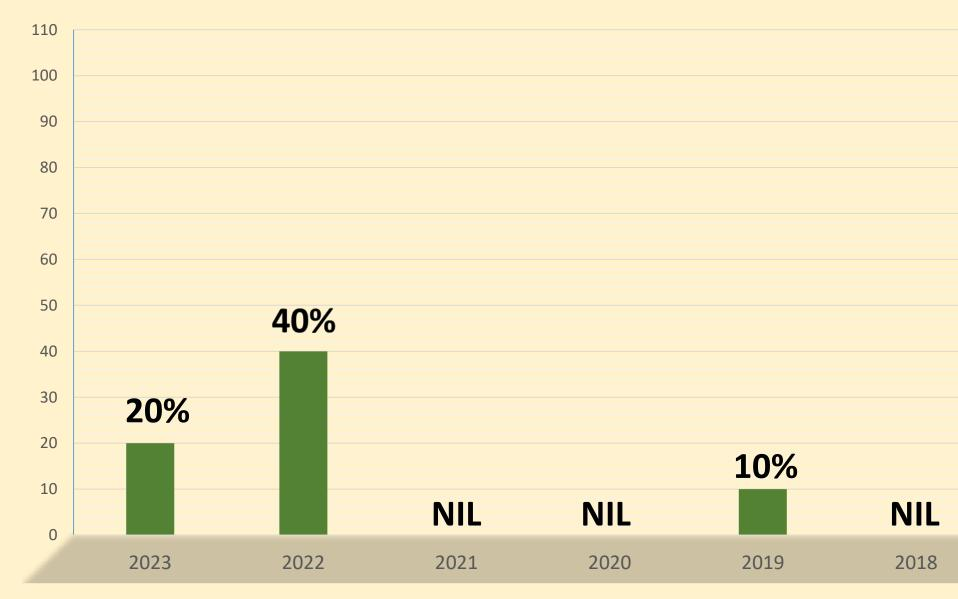






### **DIVIDEND TO SHAREHOLDERS**

### **CASH DIVIDEND** TO **SHAREHOLDERS**










### **FUTURE PLAN**


### If Hotel sale transaction with M/S. SIUT Trust executed, the


Company will be gone in winding up process.

# THANK YOU









Pakistan Hotel Developer Ltd