# JS Global Capital Ltd Corporate Briefing 2023

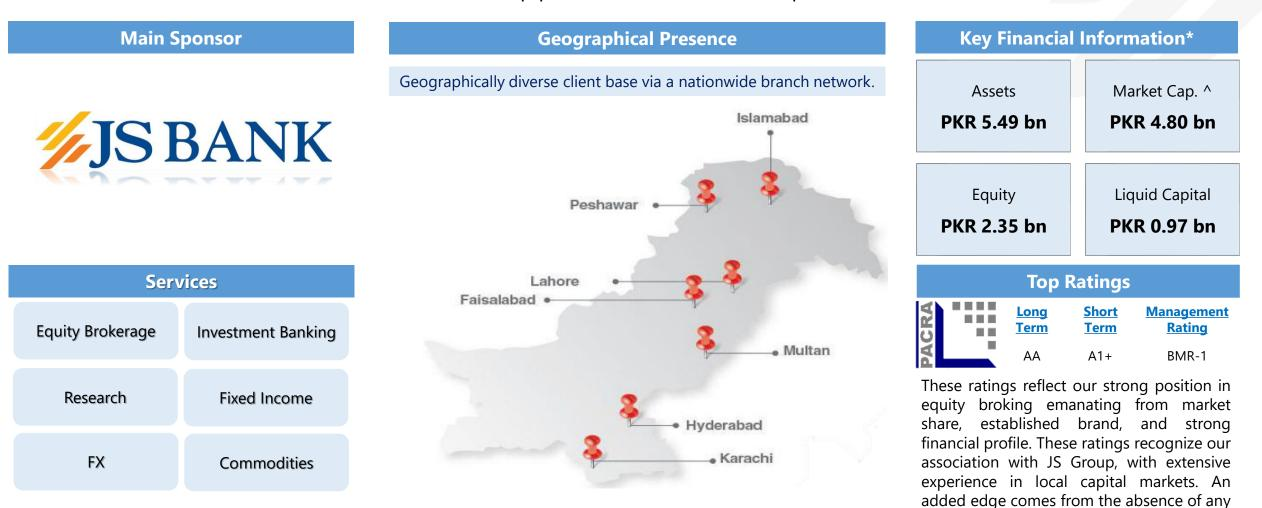


# **Company Profile**

## JS Global | Introduction

**S** Global

JS Global Capital Limited (JSGCL) is one of Pakistan's largest and longest serving Brokerage and Investment Banking firms with a continued leadership position in the domestic capital markets.




\*Financial Information as at Sep-2023; Liquid Capital as per June-2023(reviewed); ^ based on closing price of Nov 30, 2023

3

proprietary book of JSGCL.

## Ownership and Relationship with Group Companies

JS Global Capital Limited(JSGCL) does not have any subsidiaries. It is part of the prestigious JS Group. JS Bank (JSBL) owns 92.90% stake in JSGCL and 84.56% of JS Investments (JSIL). 75.02% of JSBL is owned by the ultimate parent, Jahangir Siddiqui & Co Limited (JSCL).





## No. 1 in Corporate Access, Roadshows & Investor Conferences

JS Global has showcased Pakistan's investment opportunities abroad, giving foreign institutional investors the opportunity to see first-hand the quality and outstanding performance of professional management in Pakistan. Following is a summary of the road-shows held during the last five



# **Business Overview: Investor sentiments return**

## Steps towards the right direction brings back investor confidence

- The fresh IMF package in June end, addressing concerns of some quarters of a potential default, for at least the near-term, bringing back investor confidence which is reflected in a change in fortunes for PSX post June-2023.
- A rollercoaster ride in PKR value has turned stable post the IMF programs, while unchanged Policy Rate and expectations of monetary easing commencing soon, in addition to other administrative measures, have further boosted investor sentiments.
- Volumes have also picked up of lately, but drag from 1H has kept YoY volume growth still relatively contained (graph alongside and details ahead)
- An ongoing correction had led to PSX to slide below the 60,000 level before rebounding again. Moreover, investors still remain watchful of potential funding of the country's Balance of Payments for the remainder year. Any delay in IMF reviews, sharp depreciation in PKR against US\$ and unfavourable development on the political landscape could have negatively impact investor participation.
- From PSX perspective, corporate profits continued on an upward trajectory, where higher payouts were also appreciated by investors, further supporting cheap values.



Jul-23

700

600

500

400

300

200

100 0

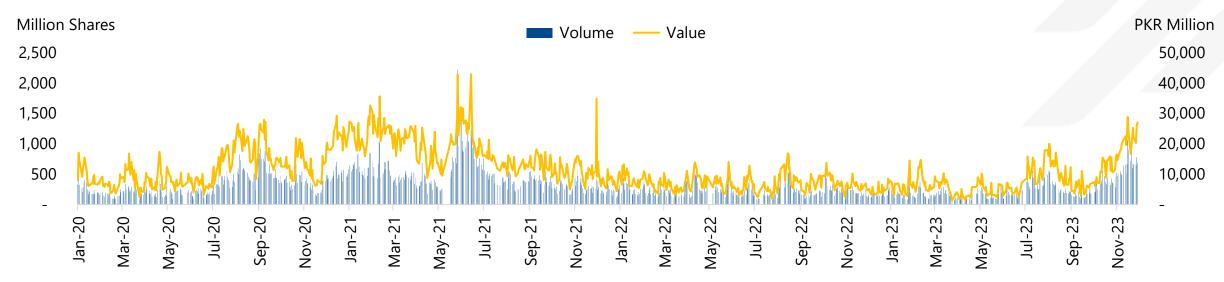




10,000

5,000

## Ready market – volume and value analysis



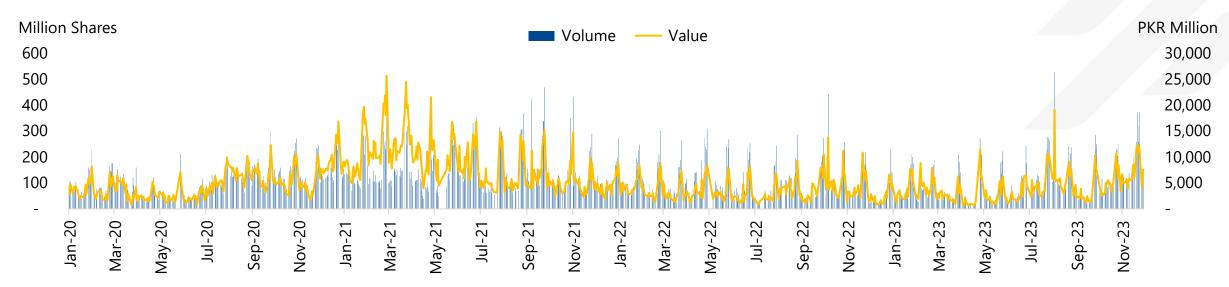
#### Ready

Million shares	2021	2022	11M2023	Change
Total Market Volume	117,114	57,019	58,871	
Average Daily Market Volume	474	230	260	13%

PKR in Million	2021	2022	11M2023	Change
Total Market Value	4,181,776	1,723,758	1,959,195	
Average Daily Market Value	16,930	6,951	8,669	25%

#### **⅔JS** Global

## Future market – volume and value analysis



#### **Futures**

Million shares	2021	2022	11M2023	Change
Total Market Volume	35,572	23,719	22,192	
Average Daily Market Volume	144	96	98	2%

PKR in Million	2021	2022	11M2023	Change
Total Market Value	2,067,741	897,984	929,199	
Average Daily Market Value	8,371	3,621	4,112	14%

#### **⅔JS** Global

## Profit & Loss Statement

Income Statement(PKR)	Sep-23	Sep-22	YoY	Market participation remains depressed during 1HCY23,	
Market Volume Per Day	306,870,340	346,829,728	-12%	resulting in decline in overall average market volume per day.	
•	174 240 242	242 242 422			
Operating revenue	476,219,963	313,863,608	52%		
Other Treasury Income	348,072,144	384,806,009	-10%	Other treasury income decreased due to repayment of long term and short term borrowings.	
Total Income	824,292,107	698,669,617	18%		
				A raise in admin expenses is	
Administrative and operating expenses	-612,771,521	-512,563,334	20%	primarily driven by the impact of inflation.	
Financial charges	-87,469,332	-118,441,552	-26%		
Provision for SWWF	-2,481,026	-1,384,448	79%	Finance charges decreased	
				despite of increase in interest rates, mainly due to retirement of	
Profit before taxation	121,570,228	66,280,283	83%	commercial paper in FY22 and repayment of tranches of long term loans. Increase in last year tax was attributed to retrospective implementation of super tax.	
Taxation - current	-30,909,286	-20,234,759	53%		
- prior	-	-21,871,859	-100%		
- deferred	-2,234,244	1,441,962	-255%		
	-33,143,530	-40,664,656	-18%		
Profit after taxation	88,426,698	25,615,627	245%		
Earnings per share - basic and diluted	3.22	0.93	246%	EPS for the 9M clocked in at Rs 3.22.	

#### *∲***JS** Global

## Awards and Recognition – 2023 adds to the legacy

## Progress also recognized at multiple forums including SECP



**%JS** Global

#### 



# JS Global Capital has been awarded **FIRST POSITION**

in the NBFIs & Modaraba sector at the Best Corporate & Sustainability Report Awards 2022 jointly recognized by ICAP and ICMA

#### www.jsglobalonline.com

www.jsglobalonline.com



RUNNER UP

RUNNER UP

## Progress also recognized at multiple forums including SECP



**JS** Global

## An Award Winning Platform

#### JS Global maintained its stature of being an award-winner almost every year



**∕∕∕JS** Global



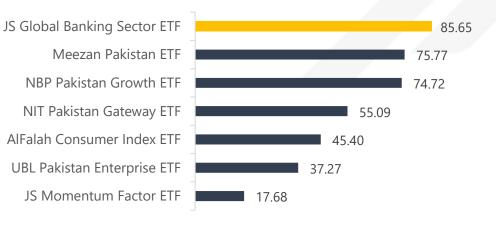
JS Global – Recent Awards / Achievements
CFA Society Pakistan Awards
4 awards in 2023
3 awards in 2022
1 award in 2021
5 awards in 2019
2 awards in 2018
Asia Money Awards
5 awards in 2023
14 awards in 2022
12 awards in 2020
3 awards in 2019
1 award in 2018
South Asian Federation Of Accountants (SAFA)
1 award in 2021
South Asian Federation of Exchanges (SAFE)
3 awards in 2018
2 awards in 2017
2 awards in 2015
Financial Markets Association of Pakistan (FMAP)
1 award in 2018
2 awards in 2015
2 awards in 2014

# **JS Global Banking Sector ETF**

### JS Global Banking Sector ETF (JSGBETF) – Climbing up the rankings

- JS Global Capital has played a vital role in developing Pakistan's first algorithmic solution as market maker of all existing ETFs in PSX.
- This has led to JSGCL becoming the first brokerage house to launch an ETF on PSX.
- JS Global Banking Sector Exchange Traded Fund (JSGBETF) is a sectorspecific ETF that will track a total-return based index – JS Global Banking Sector Index (JSGBKTI).
- JSGBETF was listed on PSX on September 11, 2023, since listing till December 27, 2023, 7.81 million shares of ETF have been traded with average daily volume of 150K shares.
- At the time of listing, the Asset Under Management of ETF was PKR 10 million which has reached at around PKR 85.65 million as on December 27, 2023.
- The Company had a very successful gong ceremony of the ETF on September 14, 2023 which was attended by almost all major institutional investors.

#### Fund Size as of 27th Dec 2023 (PKRmn)



# Q&A



**HEAD OFFICE** 

17th Floor, The Centre, Plot No. 28, SB-5 Abdullah Haroon Road, Karachi, Pakistan

BRANCH NETWORK Gulshan-e-Iqbal (Karachi) Tel: +92 21 34835701-9

Stock Exchange Branch (Karachi) Tel: +92 21 32427461

> Lahore Tel: +92 42 35291025

**Islamabad** Tel: +92 51 111-574-111

**Peshawar** Tel: +92 91 5285221-5

Multan Tel: +92 61 4570260-66, 68, 69

> **Faisalabad** Tel: +92 41 2541900-8

> Hyderabad Tel: +92 22 2730307-8

For further information, please visit our Corporate website: <u>www.jsgcl.com</u>

For account opening, please visit www.jsglobalonline.com