



TANDLIANWALA SUGAR MILLS LIMITED

CORPORATE BRIEFING SESSION (2022-23)

Presented by: Ahmad Jehanzeb Khan (Chief Financial Officer & Company Secretary)

# **Executive Summary**





- Group Overview
- > Financial Highlights
- > Operational Information
- > Corporate Social Responsibility
- Questions & Answers Session





# GROUP OVERVIEW



### INTRODUCTION



- Tandlianwala Sugar Mills Limited ("The Company") was incorporated on 01 November 1988 as a Public Limited Company under the Companies Ordinance, 1984 (Now Companies Act 2017). In 1992, the Company got listed on the Lahore & Karachi Stock Exchange (now Pakistan Stock Exchange Limited).
- The Company started as a small Sugar Mill, gradually extending its operations in the Distillery & Top Gas sector.
- The principal activity of the Company is production and sale of White Crystalline Sugar, Ethanol and other allied by-products.

#### **Board of Directors:**

Mr. Ghazi Khan (Chairman)

Mr. Akbar Khan (Chief Executive)

Mr. Haroon Khan

Mr. Humayun Akhtar Khan

Mrs. Rasheeda Begum

Mrs. Mobina Akbar Khan

Mr. Tahir Farooq Malik

Chief Financial Officer &

**Company Secretary:** 

Mr. Ahmad Jehanzeb Khan

**Locations:** 

**Head Office:** 66-L, Gulberg-II, Lahore.

Faisalabad: Sugar Unit-I, Distillery-I, Top Gas

**Dera Ismail Khan:** Sugar Unit-II

Muzzaffargarh: Sugar Unit-III, Distillery-II

### **OPERATING SEGMENTS**





**SUGAR** 



**DISTILLERY** 



**TOP GAS** 















#### **Corporate Vision**

- Sustainability
- Growth
- Wealth Maximization
- Innovation
- Equal Opportunity

#### Management

- Visionary
- Qualified
- Action Oriented
- Vigilant
- Cooperative
- Experienced
- Versatile

#### Milestones

- Groundbreaking success over three decades
- From 1 Small
   Unit to six state
   of the art Plants
- First ever CO2 plant in Pakistan
- International Recognition

#### **Future** Outlook

- Going International
- Opening New doors
- Catching up with the new & better technologies
- Corporate Farming





# FINANCIAL HIGHLIGTS

### SIX YEARS AT A GLANCE





	2023	2022	2021	2020	2019	2018
Sales	42,290,087,513	32,299,965,782	27,114,404,208	21,271,884,733	27,295,874,630	17,522,463,922
Cost of Sales	(36,617,314,126)	(28,536,941,441)	(23,995,408,711)	(19,430,945,446)	(23,142,769,339)	(14,665,516,017)
Gross Profit	5,672,773,387	3,763,024,341	3,118,995,497	1,840,939,287	4,153,105,291	2,856,947,905
Admin & Distribution Expense	(1,223,272,759)	(1,097,559,923)	(868,665,215)	(846,011,622)	(937,766,947)	(939,936,285)
Other Income	287,041,015	69,346,782	87,506,695	97,729,521	65,485,087	79,728,679
Profit from Operations	4,736,541,643	2,734,811,200	2,337,836,977	1,092,657,186	3,280,823,431	1,996,740,299

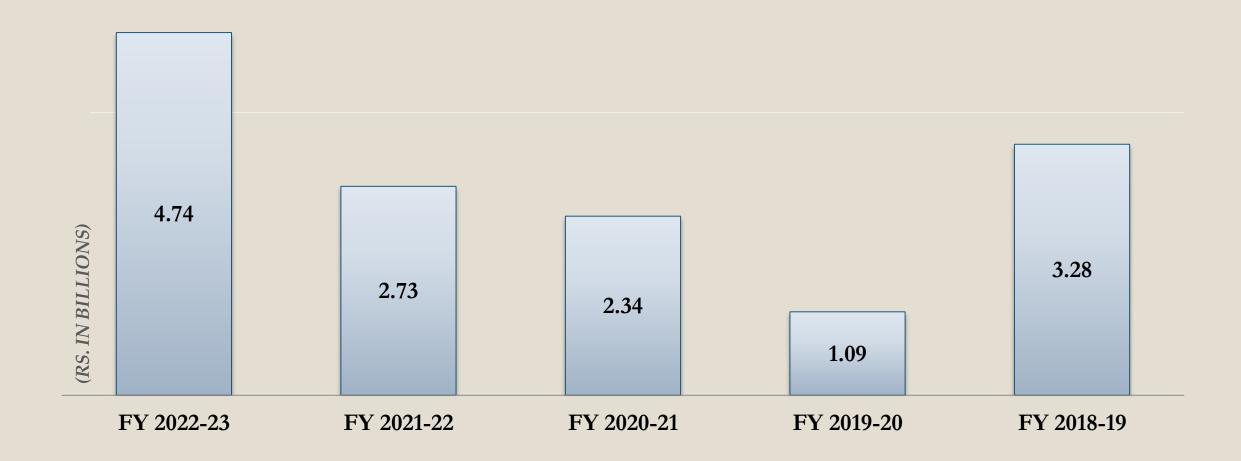
### SALES ANALYSIS







## OPERATING RESULTS



### SEGMIENT RESULTS



166.89

2018

0.05

2018

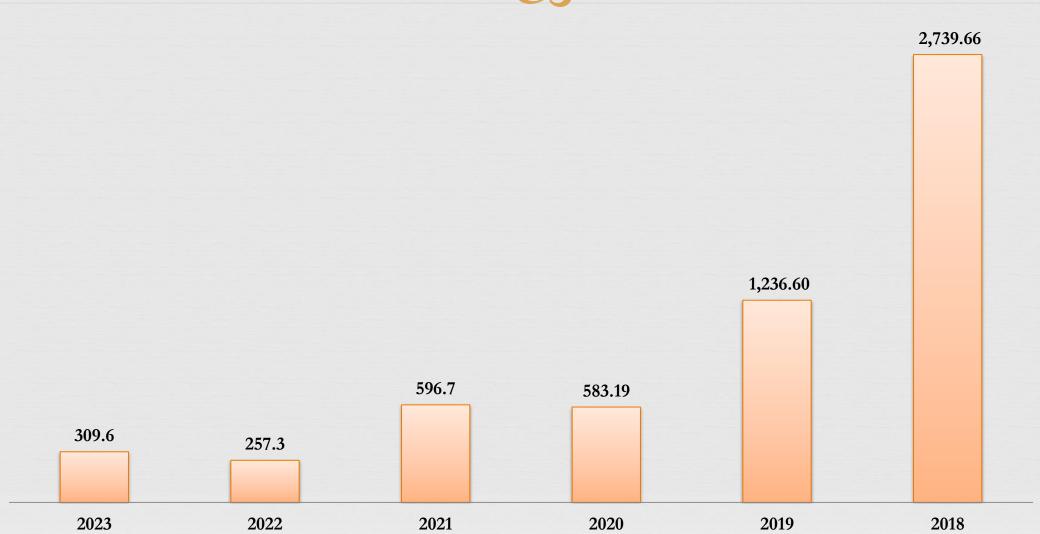




### CAPITAL EXPENDITURE







(Rs. In Millions)





## OPERATIONAL INFORMATION

### ANNUAL PRODUCTION



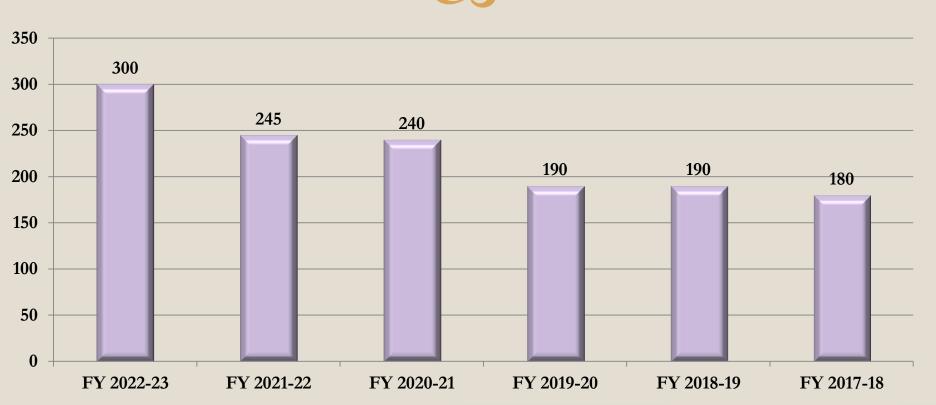


	2023	2022	2021	2020	2019	2018				
SUGAR (M. Tons):										
Annual Production	333,663	356,613	316,669	265,420	255,375	245,582				
ETHANOL (Liters):										
Per Day Capacity	265,000	265,000	265,000	255,000	255,000	255,000				
Annual Production	75,351,538	74,976,250	74,802,500	35,847,500	73,398,542	81,569,402				
TOP GAS (M. Tons):										
Annual Capacity	14,400	14,400	14,400	14,400	14,400	14,400				
Annual Production	5,398	6,136	6,617	3,749	8,826	9,992				

#### **SUGARCANE PRICE PER 40 KG**





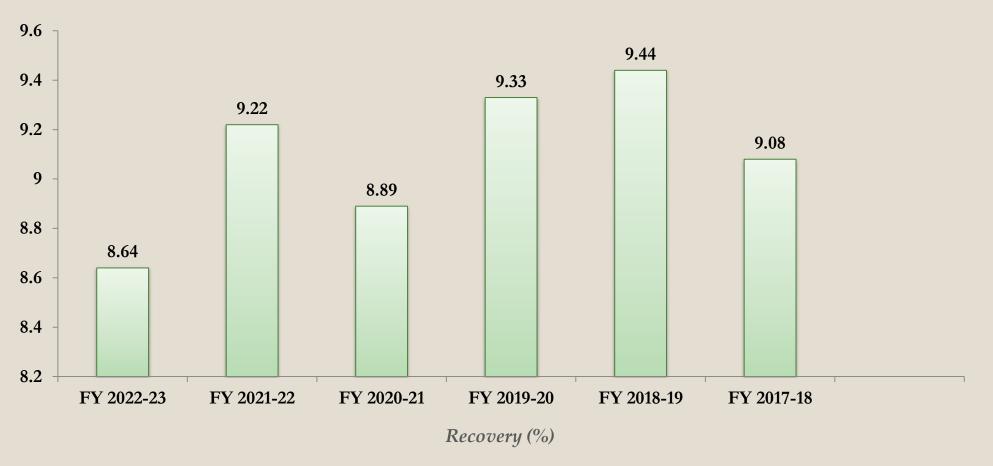


(SUGARCANE PRICE PER 40 KG)



### SUCROSE RECOVERY RATIO









# CORPORATE SOCIAL RESPONSIBILITY







- 0% Direct Energy (Gas/Electricity) Consumption during crushing season;
- ❖ More than 50% Reduction of CO2 Emission;
- Interest Free Loans;
- Free Electricity, Education to Mill Employees;
- Safe Drinking Water & Shelters to Mill Employees.





# Q & A SESSION





# THANK YOU