

CORPORATE BRIEFING SESSION 2024

27 th JANUARY 2024 AT 05:00 PM

AT REGISTERED OFFICE AT 2D-1, GULBERG III, LAHORE.

Contents



- Company Profile
- Financial Review
- Future Outlook

Company Profile - Introduction



The Company:

Baba Farid Sugar Mills Limited ("the Company") was incorporated in 1978 under the Companies Act 1913 (now Companies Act, 2017) as a Public Limited Company, and its shares are quoted at Pakistan Stock Exchange. It is principally engaged in the manufacturing and sale of sugar including its by-products i.e. molasses and V. Filter cake.

Capacity:

The Company has 10,000 M. Tons crushing capacity.

Location:

The crushing facility of the company is located at 5-Km Faisalabad Road Okara.

Company Profile – Board of Directors



CHAIRPERSON

Mrs. Qaiser Shamim Khan

INDEPENDENT DIRECTORS

Mr. Farid ud Din Ahmed

Mr. Malik Manzoor Hussain

Humayoon

CHIEF EXECUTIVE

Mr. Adnan Ahmed Khan

AUDIT COMMITTEE

Mr. Farid ud Din Ahmed (Chairman)

Mrs. Sara Hajra Khan (Member)

Mr. Malik Manzoor Hussain Humayoon (Member)

NON-EXECUTIVE DIRECTORS

Mr. Nauman Ahmed Khan Mrs. Sara Hajra Khan

COMPANY SECRETARY

Mr. Muhammad Imran

CHIEF FINANCIAL OFFICER

Mr. Wasif Mahmood

Company Profile – Production Units & Products



Designated sugarcane crushing capacity of 10,000 TCD

Bagasse based power generation capacity of more than 8MW



Products



White Refined Sugar



Molasses

Company Profile – Associated Businesses & Certifications















THALINDUSTRIES

CORPORATION







Moiz Textile Mills Ltd

Naubahar Bottling Company (Pvt) Ltd.








Company Profile – Our Vision & Values

ADVANCING THROUGH TECHNOLOGY



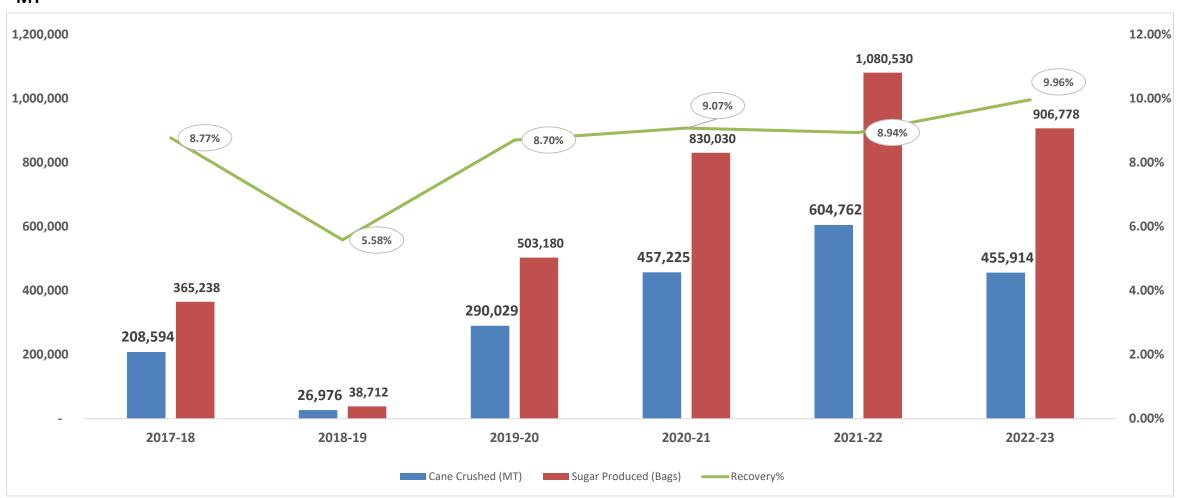




Financial Review – Operational Highlights

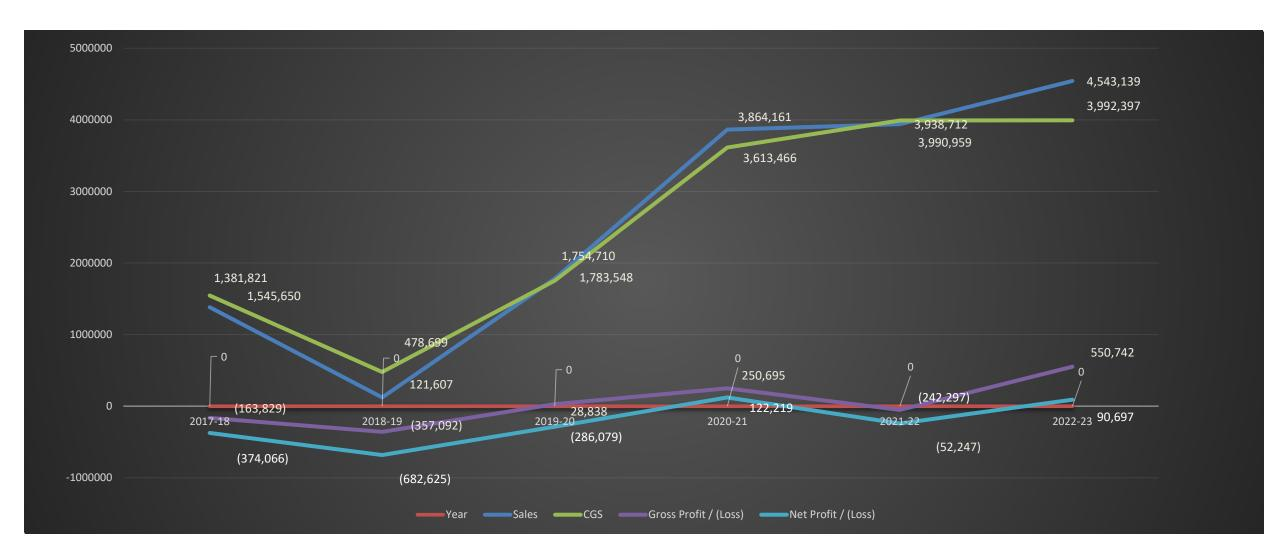


MT



Six Years' Profitability





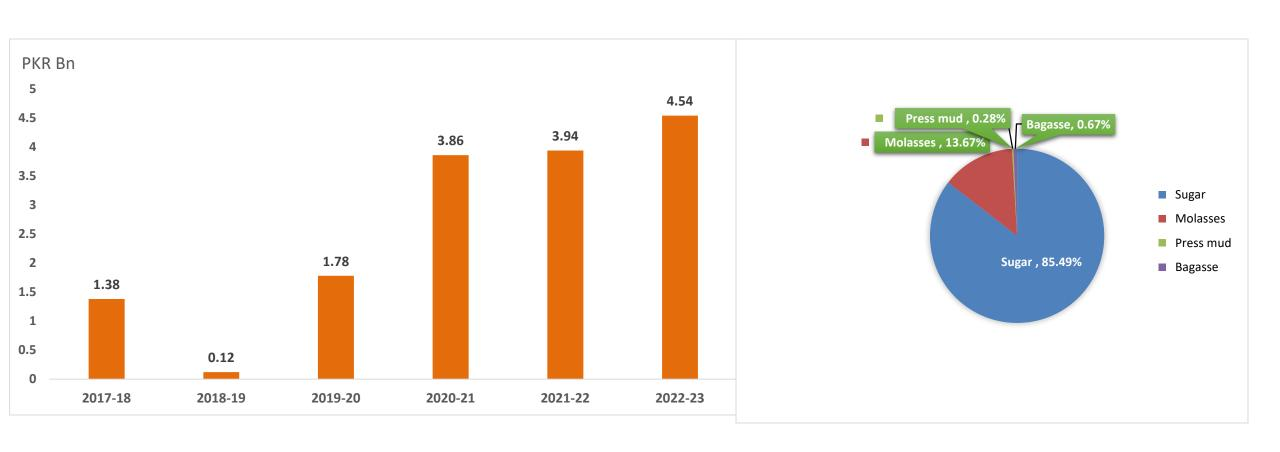
Financial Review – Net Sales



Six Year's Sales Comparison

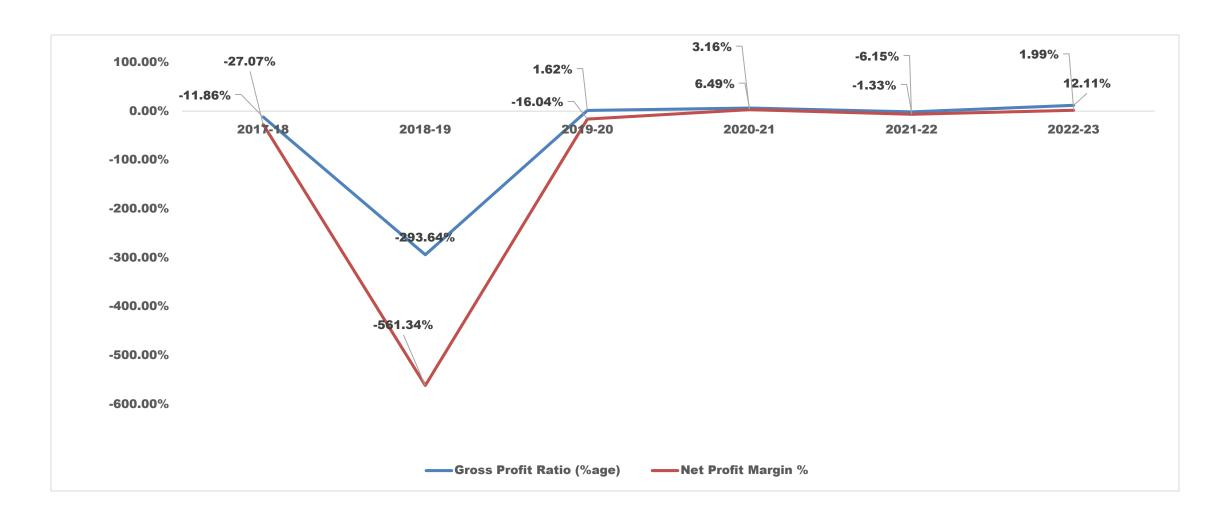
Revenue Breakup 2022-23

PKR Bn



Financial Review – Gross Profit & Net Profit Margins





Financial Review – Total Assets, Current Ratio & Net Debt/Equity

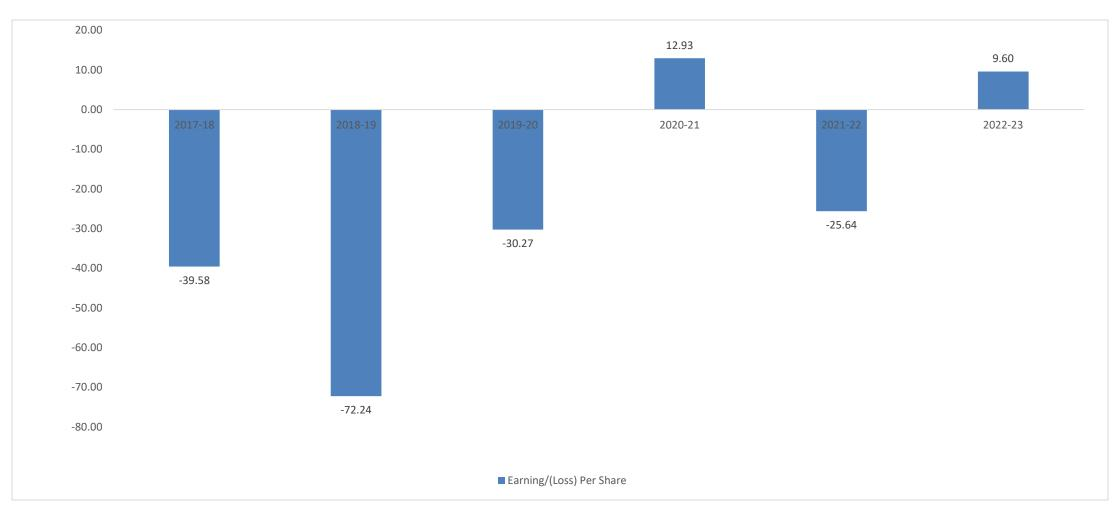




Financial Review – EPS



PKR/Share



Future Outlook





The Crushing season 2023-24 has started and is expected to be a more challenging one for the sugar industry. The Government of Punjab has notified the sugarcane price at PKR. 400/- per 40 kg. The sugarcane situation in the procurement area of the Company has slightly improved due to higher acreage. Considering the current condition of the industry i.e., High sugarcane support price, inflationary pressure, high SBP policy rates and low sugar prices, are expected to be major hindrances towards profitability.

Questions & Answers



Thank You!

Company's Performance



During the year, the company has performed well, during the year the company able to earn profit but due to high sugarcane support price, high SBP policy rate, inflationary pressure, depressed economy and low sugar selling price as compared to inflationary pressure the results are slightly different as projected.

The Company's operating and financial performances are elaborated in the next slides.

Operating Performance

Govt. Support Price of Sugarcane



225/40kg

Operating I critis mance			Sugar Mills Limited
	Measurement Unit	2023	2022
Season Started		25/11/2022	15/11/2021
Season Closed		01/03/2023	26/03/2022
Crushing Days	Days	97	132
Sugarcane Crushed	M. Tons	455,913.605	607,762.396
Sugar Produced	M. Tons	45,338.900	54,026.500
Sugar Recovery	%	9.956	8.936
Molasses Produced	M. Tons	19,288.935	27,815.00
Molasses Recovery	%	4.242	4.597
Sugar Sold	M. Tons	42,074.35	46,391.85

Rupees

300/40kg

Financial Performance

Net Profit / (Loss)

P / E Ratio

Earnings / (Loss) Per Share

Gross Profit / (Loss) Ratio

Market Price Per Share



(242,296,861)

(25.64)

-1.33%

(1.48)

37.90

•	Tangar Circiniane	Sugar Mills Limited
Description	2022-23	2021-22
	(Rupees)	(Rupees)
Net Sales	4,543,139,222	3,938,711,677

Net Sales

Cost of Sales

3,992,396,801

Gross Profit / (Loss)

550,742,421

(52,246,884)

 Gross Profit / (Loss)
 550,742,421
 (52,246,884)

 Other Income
 174,259,392
 321,181,959

 Other expenses & taxes
 634,304,550
 (511,231,936)

90,697,263

9.60

12.11%

3.02

28.99