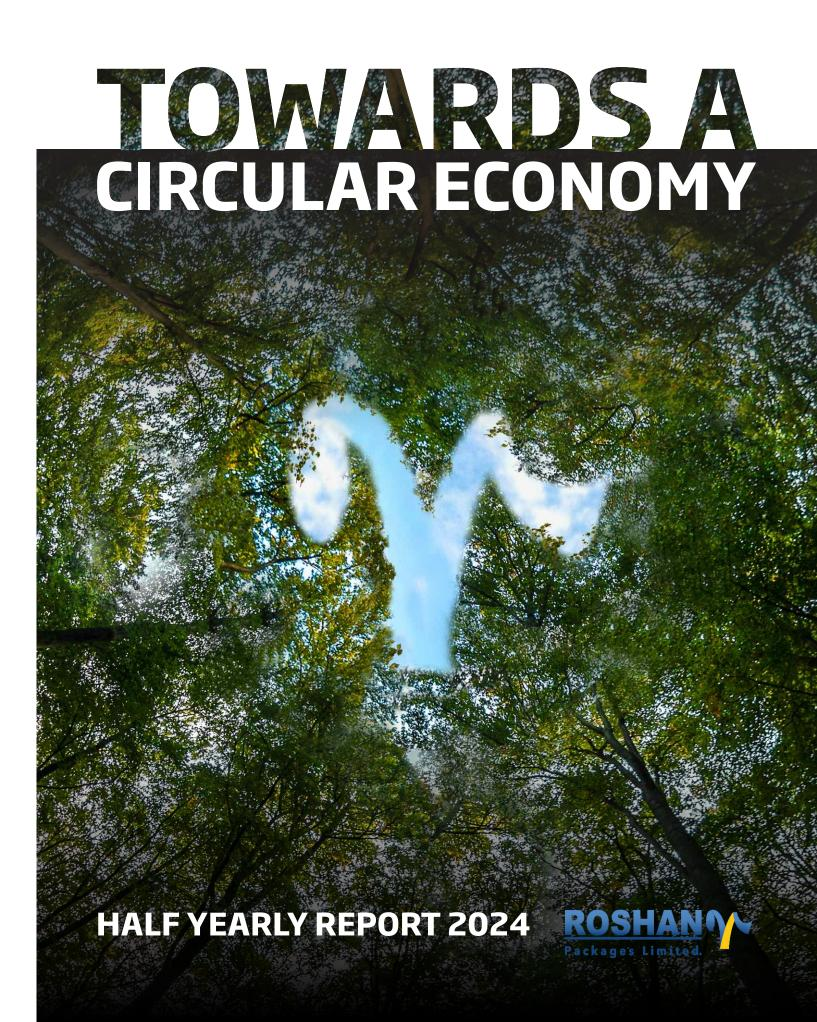


Head Office: 325 G-III, M. A Johar Town, Lahore. Pakistan | +92 42 35290734-8 info@roshanpackages.com.pk | www.roshanpackages.com.pk








# HALF YEARLY REPORT

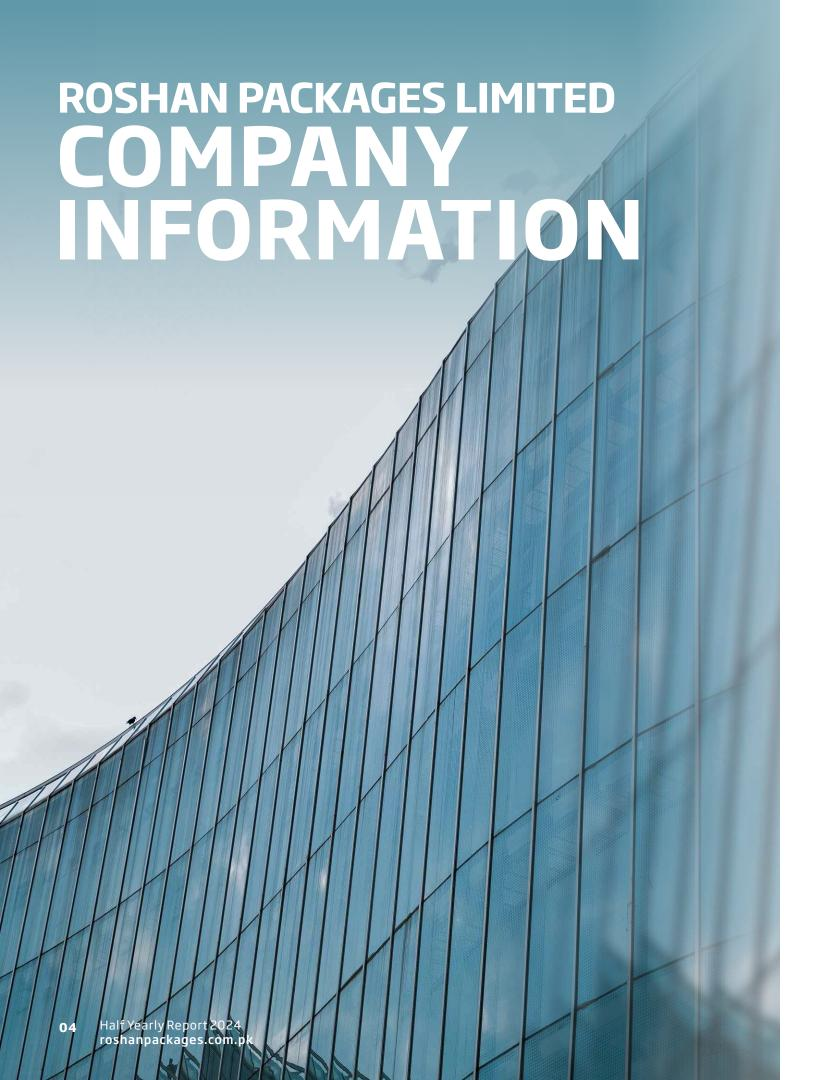
FOR THE PERIOD ENDED 31 DECEMBER 2023

# TABLE OF CONTENIS

Company Information Year at a Glance	04 06
Unconsolidated Condensed Interim Financial Statements	08
Unconsolidated Directors' Report	10
Directors' Report (Urdu)	13
Auditor's Review Report	14
Condensed Interim Unconsolidated Statement Of Financial	
Position	16
Unconsolidated Condensed Interim Statement Of Profit Or Loss	17
Unconsolidated Condensed Interim Statement Of	
Comprehensive Income	18
Unconsolidated Condensed Interim Statement of Changes in	
Equity	19
Unconsolidated Condensed Interim Statement of Cash Flows	20
Notes to the Condensed Interim Unconsolidated Financial	
Statements	

Consonuated Condensed Internit Financial Statements	52
Consolidated Directors' Report	34
Condensed Interim Consolidated Statement Of Financial	36
Position	2-
Condensed Interim Consolidated Statement Of Profit Or Loss	37
Condensed Interim Consolidated Statement Of Comprehensive	38
Income	
Condensed Interim Consolidated Statement of Changes in	39
Equity	
Condensed Interim Consolidated Statement of Cash Flows	40
Notes to the Condensed Interim Consolidated Financial	42
Statements	





**Status:** Public Listed Entity

**CUIN:** 0044226 **NTN:** 1436951-6

**STRN:** 03-01-4819-303-73

#### **Board of Directors**

Mr. Quasim Aijaz **Chairman** 

Mr. Tayyab Aijaz

**Chief Executive Officer** 

Mr. Saadat Eijaz **Executive Director** 

Mr. Khalid Eijaz Qureshi
Non-Executive Director

Mr. Zaki Aijaz

**Non-Executive Director** 

Ms. Ayesha Musaddaque Hamid

**Independent/Non-Executive Director** 

Mr. Muhammad Naveed Tariq

**Independent/Non-Executive Director** 

#### **Company Secretary**

Ms. Rabia Sharif

#### **Chief Financial Officer (CFO)**

Mr. Muhammad Adil

#### **Tax Consultant**

Zulfigar Ahmad & Co

#### Website

www.roshanpackages.com.pk

#### **Banks**

Askari Bank Limited
Allied Bank Limited
Bank Alfalah Limited
The Bank of Punjab
Bank Islami Pakistan
Dubai Islamic Bank Limited
Habib Metropolitan Bank

JS Bank Limited
Meezan Bank Limited
Soneri Bank Limited
National Bank of Pakistan

#### **Registered Office**

325 G-III, M.A Johar Town, Lahore. **Phone:** +92-042-35290734-38 **Fax:** +92-042-35290731

#### **Factory**

**Corrugation:** 7-KM Sunder Raiwind Road, Opp Gate No 1, Sunder Industrial Estate.

**Flexible:** Plot No 141,142 and 142-B Sunder Industrial Estate Lahore.

#### **Share Registrar**

CDC Share Registrar Services Limited CDC House, 99-B, Block B, S.M.C.H.S. Main Shahra-e-Faisal, Karachi-74400

#### **Statutory Auditor**

KPMG Taseer Hadi & Co. Chartered Accountants

#### **Head of Internal Audit**

Mr. Zeeshan Zafar

#### **Stock Symbol**

**RPL** 

# ATA GLANCE





















# **UNCONSOLIDATED FINANCIAL** STATEMENTS

SECTION



## **DIRECTORS' REPORT**

We are pleased to present the performance review of Roshan Packages Limited for the period ended December 31st, 2023, along with the unaudited financial statements.

#### **FINANCIAL OVERVIEW**

The operating results of the Group are summarized as under:

	Half Yea	ar Ended	Quarter Ended			
Description	31-Dec-2023	31-Dec-2022	31-Dec-2023	31-Dec-2022		
	Rupees in Million					
Sales	5,411	5,187	2,300	2,496		
Cost of sales	4,853	4,613	2,097	2,247		
Gross profit	558	574	203	248		
Admin, selling & operating costs	340	344	174	164		
Other income	123	65	64	35		
Finance cost	166	156	78	81		
Net profit before taxation	176	109	16	38		
Taxation Expense	64	31	11	4		
Net profit after taxation	112	78	5	35		

#### **OPERATING PERFORMANCE**

Roshan Packages Limited achieved net sales revenue of Rs. 5,411 million for the half-year ended December 31, 2023, compared to Rs. 5,187 million in the corresponding period last year, registering an increase of 4.32%. Despite the modest increase in sales, the company's gross profit showed a slight decrease from Rs. 574 million in the previous year to Rs. 558 million in the current reporting period, reflecting increased costs and potential pricing pressures.

Operating expenses, including administrative, selling, and distribution expenses, decreased marginally from PKR 344 million in the last year comparable period to PKR 340 million in the current reporting period. Other income witnessed a substantial increase, rising from PKR 65 million in the last year comparable period to PKR 123 million in the current reporting period, attributed to diversified income streams and improved investment activities. However, finance costs remained relatively stable, while other expenses decreased, contributing to the overall profitability.

Profit before taxation surged by 61%, rising from PKR 109 million in the same period last year to PKR 176 million in the current period, despite facing challenges in revenue and operating expenses. Additionally, profit after tax climbed from PKR 78 million to PKR 112 million in the current reporting period, marking a significant increase of 42% compared to the previous period.

# **DIRECTORS' REPORT**

#### **EARNINGS PER SHARE**

The earnings per share for the half-year 2023-24 is reported at Rs. 0.79/share compared to Rs. 0.55/share for the corresponding period last year, indicating an improvement in the company's earnings.

#### FORWARD-LOOKING STATEMENT

Roshan Packages Limited remains committed to monitoring macroeconomic and fiscal challenges, strategizing to address issues such as escalating energy tariffs, inflationary pressures, and high-interest costs. The Company emphasizes ensuring uninterrupted supplies to corporate clients and enhancing shareholder value.

#### **ACKNOWLEDGMENT**

The Board of Directors acknowledges the continued support of the shareholders and expresses gratitude for their confidence. Together, we will embark on this journey of growth, resilience, and success.

Chief Executive

Director

# ڈائر یکٹرز ربورٹ

#### فىشيئرآمدنى

ششاہی24-2023 کے لیے فی حصص آمدنی 0.79روپے فی حصص رہی ہے۔ جو کہ گزشتہ سال اسی مدت کے لیے 0.55روپے فی حصص تھی، یہ کمپنی کی آمدنی کی کارکردگی میں بہتری کی نشاندہی کرتا ہے۔

#### مستقبل كابيانيه

روثن پیکجز لمیٹڈمیکروا کنا مک اور مالیاتی چیلنجوں کی نگرانی کے لیے پرعزم ہے، توانائی کے نرخوں میں اضافہ، افراط زر کے دباؤاور زیادہ مالیاتی لاگت جیسے مسائل سے نمٹنے کے لیے حکمت عملی بنار ہاہے۔ کمپنی کارپوریٹ کلائنٹس کو بلا تعطل سپلائی کویقینی بنانے اور شیئر ہولڈرز کی قدر کوبڑھانے پرزوردیتی ہے۔

#### اظهارتشكر

بورڈ آف ڈائر یکٹرز شیئر ہولڈرز کی سلسل حمایت کو تسلیم کرتا ہے اور ان کے اعتماد کے لیے اظہار تشکر کرتا ہے۔ہم ترقی اور کامیابی کے اس سفر پرمل جل کررواں دواں رہیں گے۔

angue plante

ڈائر یک طرز ربورٹ

#### معززشيئر ہولڈرز،

31 دسمبر 2023 کوشتم ہونے والی مدت کے لیے روش پیکیز کمیٹڈ کی کارکردگی کا جائزہ اورغیر آڈٹشدہ مالیاتی گوشوارے پیش کرتے ہوئے ہمیں خوشی محسوس ہورہی ہے۔

#### مالياتى جائزه:

	Half Yea	ar Ended	Quarter Ended		
Description	31-Dec-2023	31-Dec-2022	31-Dec-2023	31-Dec-2022	
	Rupees in Million				
Sales	5,411	5,187	2,300	2,496	
Cost of sales	4,853	4,613	2,097	2,247	
Gross profit	558	574	203	248	
Admin, selling & operating costs	s 340	344	174	164	
Other income	123	65	64	35	
Finance cost	166	156	78	81	
Net profit before taxation	176	109	16	38	
Taxation Expense	64	31	11	4	
Net profit after taxation	112	78	5	35	

روش پیکجز لمیٹڈ نے 31 دسمبر 2023 کوختم ہونے والے شغاہی میں 5,411 ملین روپے کی خالص فروخت آمدنی حاصل کی ،گزشتہ سال کی اسی مدت کے مقابلے میں جو کہ 5,187 ملین روپے تھی ۔ فروخت میں معمولی اضافے کے باوجود ، کمپنی کے مجموعی منافع میں معمولی کمی درت میں معمولی کمی درت میں معمولی کمی درت میں 558 ملین روپے تھا اور موجودہ رپورٹنگ کی مدت میں 558 ملین روپے رہا، یہ بڑھتے ہوئے اخراجات اور ممکنہ قیمتوں کے دباؤ کوظا ہر کرتا ہے۔

آپریٹنگ اخراجات، بشمول انتظامی، فروخت اور تقسیم کے اخراجات، گزشته سال کے مقابلے کی مدت میں 344 ملین روپے سے، معمولی کی کے ساتھ موجودہ رپورٹنگ کی مدت میں 340 ملین روپے ہو گئے۔ دیگر آمدنی میں خاطرخواہ اضافہ دیکھا گیا، جوگزشته سال کے مقابلے میں 65 ملین سے بڑھ کرموجودہ رپورٹنگ کی مدت میں 123 ملین ہو گیا، جس کی وجہ متنوع آمدنی کے سلسلے اور بہتر سر مایہ کاری کی سرگرمیاں ہیں۔ تا ہم، مالیاتی اخراجات نسبتاً مستحکم رہے، جبکہ دیگر اخراجات کم ہوئے، جس سے مجموعی منافع میں اضافہ ہوا۔

آمدنی اور آپریٹنگ اخراجات میں چیلنجوں کا سامنا کرنے کے باوجود ٹیکس سے قبل منافع میں 61 فیصد کا اضافہ ہوا، جو پچھلے سال کی اسی مدت میں 109 ملین روپے سے بڑھ کرموجودہ مدت میں 176 ملین روپے ہو گیا۔ مزید برآں، موجودہ رپورٹنگ کی مدت میں بعداز ٹیکس منافع 78 ملین روپے سے بڑھ کر 112 ملین روپے ہوگیا، جوگزشتہ مدت کے مقابلے میں 42 فیصد کا نمایاں اضافہ ہے۔

#### **AUDITOR'S REVIEW REPORT**

# INDEPENDENT AUDITORS' REPORT TO THE MEMBERS OF ROSHAN PACKAGES LIMITED REPORT ON THE REVIEW OF CONDENSED INTERIM FINANCIAL STATEMENTS

#### Introduction

We have reviewed the accompanying condensed interim statement of financial position of **Roshan Packages Limited ("the Company")** as at 31 December 2023 and the related condensed interim statement of profit or loss and condensed interim statement of comprehensive income, condensed interim statement of changes in equity, condensed interim statement of cash flows and notes to the financial statements for the six-month period then ended (here-in-after referred to as the "condensed interim financial statements"). Management is responsible for the preparation and presentation of these condensed interim financial statements in accordance with accounting and reporting standards as applicable in Pakistan for interim financial reporting. Our responsibility is to express a conclusion on these financial statements based on our review.

#### Scope of Review

We conducted our review in accordance with International Standard on Review Engagements 2410, "Review of Interim Financial Information Performed by the Independent Auditor of the Entity". A review of condensed interim financial statements consists of making inquiries, primarily of persons responsible for financial and accounting matters, and applying analytical and other review procedures. A review is substantially less in scope than an audit conducted in accordance with International Standards on Auditing' and consequently does not enable us to obtain assurance that we would become aware of all significant matters that might be identified in an audit. Accordingly, we do not express an audit opinion.

#### **Conclusion**

Based on our review, nothing has come to our attention that causes us to believe that the accompanying condensed interim financial statements are not prepared, in all material respects, in accordance with the accounting and reporting standards as applicable in Pakistan for interim financial reporting

#### Introduction

The figures for the condensed interim statement of profit or loss and condensed interim statement of comprehensive income for the quarters ended 31 December 2023 and 31 December 2022 have not been reviewed by us and we do not express a conclusion on them.

The condensed interim financial statements of the Company for the period ended 31 December 2022 and financial statements for the year ended 30 June 2023 were reviewed and audited by another auditor who expressed an unmodified conclusion and unmodified opinion on those financial statements on 02 March 2023 and 06 October 2023 respectively.

The engagement partner on the review resulting in this independent auditor's report is Bilal Ali.

Lahore Date: 29 February 2024 UDIN:RR202310114x31VjMc7u KPMG Taseer Hadi & Co. Chartered Accountants

#### **CONDENSED INTERIM UNCONSOLIDATED STATEMENT OF FINANCIAL POSITION (UN-AUDITED)**

AS AT 31 DECEMBER 2023

EQUITY AND LIABILITIES	Note	(Un-audited) 31 December 2023 Rupees	(Audited) 30 June 2023 Rupees
Authorized share capital		2,000,000,000	2,000,000,000
Issued, subscribed and paid-up capital		1,419,000,000	1,419,000,000
Capital reserves Share premium Surplus on revaluation of property, plant and equipment  Revenue reserve Un-appropriated profit		1,994,789,057 2,423,809,395 4,418,598,452 1,447,093,602 7,284,692,054	1,994,789,057 2,452,078,970 4,446,868,027 1,449,171,107 7,315,039,134
Non-current liabilities			
Long-term financing Lease liabilities Long term musharika Deferred taxation Deferred liabilities	10	86,740,185 22,724,502 3,046,523 670,377,536 102,567,109 885,455,855	104,088,219 24,082,903 - 695,149,994 165,824,008 989,145,124
Current liabilities			
Current portion of non-current liabilities Short-term borrowings Trade and other payables Contract liabilities Accrued finance cost Unclaimed dividend	11 12 13	60,493,309 1,261,055,626 1,752,674,308 81,948,570 61,828,530 3,589,517 3,221,589,860	83,452,639 1,330,525,251 1,820,423,660 55,981,956 69,997,867 1,783,624 3,362,164,997
Contingencies and commitments	14	44 004 707 700	44.000.040.055
		11,391,737,769	11,666,349,255

The annexed notes from 1 to 24 form an integral part of these condensed interim unconsolidated financial statements.

ASSETS  Non current assets	Note	(Un-audited) 31 December 2023 Rupees	(Audited) 30 June 2023 Rupees
Non Current assets			
Property, plant and equipment Intangibles	5	5,191,582,188	5,250,571,715 -
Right of use assets Investment in subsidiary	6	46,179,093 160,618,966	69,479,021 160,618,966
Investment property  Long-term loan - related party	7	211,771,192 632,469,069	212,371,456 560,969,069
Long-term deposits		19,694,650 6,262,315,158	21,353,650 6,275,363,877
Current assets			
Stores, spares and other consumables Stock-in-trade		401,786,414 1,374,215,731	359,809,467 1,470,327,746
Contract assets		24,589,960	229,846,949
Trade debts - unsecured, considered good	8	2,125,008,601	2,388,101,345
Advances, deposits, prepayments and other receivables		324,676,368	318,081,252
Tax refunds due from Government Short-term investment		210,510,696 310,088,550	229,531,741 204,880,165
Cash and bank balances	9	358,546,291	190,406,713
Cush and bank balaness	·	5,129,422,611	5,390,985,378
		11,391,737,769	11,666,349,255
Janaa M		- Laci	- dil

Director

**Chief Executive** 

#### **CONDENSED INTERIM UNCONSOLIDATED STATEMENT OF PROFIT OR LOSS (UN-AUDITED)**

FOR THE QUARTER ENDED 31 DECEMBER 2023

	•	01 July to	01 July to	01 Oct to	01 Oct to
		31 December	31 December	31 December	31 December
		2023	2022	2023	2022
	Note		Rupe	es	
Revenue from contracts with customer	s	6,413,168,447	6,085,811,913	2,744,842,495	2,930,164,624
Less: Sales tax		(1,002,411,760)	(899,069,923)	(445,321,855)	(434,548,416)
Net revenue	15	5,410,756,687	5,186,741,990	2,299,520,640	2,495,616,208
Cost of revenue	16	(4,852,513,993)	(4,612,828,024)	(2,096,612,515)	(2,247,170,060)
Gross profit	•	558,242,694	573,913,966	202,908,125	248,446,148
•					
Administrative and general expenses		(112,430,130)	(136,269,442)	(52,728,453)	(72,730,967)
Provision of allowance for expected			, ,		, í
credit losses		(41,088,441)	(13,062,967)	(41,088,441)	-
Selling and distribution expenses		(169,685,023)	(184,945,641)	(74,447,238)	(88,249,496)
Other operating expenses		(16,987,182)	(9,247,768)	(5,367,115)	(2,793,978)
		(340,190,776)	(343,525,818)	(173,631,247)	(163,774,441)
Operating profit	•	218,051,918	230,388,148	29,276,878	84,671,707
Other income		123,413,741	64,547,455	64,120,694	35,153,529
Other expenses		-	(30,107,803)	-	(358,000)
Finance cost		(165,569,212)	(155,508,653)	(77,582,479)	(80,995,857)
Profit before taxation		175,896,447	109,319,147	15,815,093	38,471,379
Taxation		(64,343,527)	(31,154,301)	(11,030,344)	(3,814,855)
Profit after taxation		111,552,920	78,164,846	4,784,749	34,656,524
	•				
Earning per share (basic and					
diluted)	17	0.79	0.55	0.03	0.24

The annexed notes from 1 to 24 form an integral part of these condensed interim unconsolidated financial statements.

**Chief Executive** 

Director

**Chief Financial Officer** 

#### ROSHAN PACKAGES LIMITED

#### **CONDENSED INTERIM UNCONSOLIDATED STATEMENT OF COMPREHENSIVE INCOME (UN-AUDITED)**

FOR THE QUARTER ENDED 31 DECEMBER 2023

	01 July to 31 December 2023	01 July to 31 December 2022	01 Oct to 31 December 2023	01 Oct to 31 December 2022
		Rup	ees	
Profit after taxation	111,552,920	78,164,846	4,784,749	34,656,524
Other comprehensive income/(loss) for the period				
Items that will not be reclassified to statement of profit or loss:	-	-	-	-
Items that are or may be reclassified to statement of profit or loss:	-	-	-	-
Total comprehensive income for the period	111,552,920	78,164,846	4,784,749	34,656,524

The annexed notes from 1 to 24 form an integral part of these condensed interim unconsolidated financial statements.

**Chief Executive** 

Director

CONDENSED INTERIM UNCONSOLIDATED STATEMENT OF CHANGES IN EQUITY (UN-AUDITED) FOR THE QUARTER ENDED 31 DECEMBER 2023

			Bog	Pocoryoe		
	Issued,	Capital	Capital reserves	Revenue reserves		
	subscribed and paid up share capital	Share premium	Surplus on revaluation of property, plant	Un-appropriated profit	Total reserves	Total
			Ru	Rupes		
Balance as at 01 July 2022	1,419,000,000	1,994,789,057	2,626,922,292	1,204,708,319	5,826,419,668	7,245,419,668
Total comprehensive income for the period						
Profit for the six months ended 31 December 2022		1	,	78,164,846	78,164,846	78,164,846
Surplus transferred to un-appropriated profit on account of incremental depreciation charged during the period - net of tax		1	(28,358,300)	28,358,300		•
	,		(28,358,300)	106,523,146	78,164,846	78,164,846
Balance as at 31 December 2022 - unaudited	1,419,000,000	1,994,789,057	2,598,563,992	1,311,231,465	5,904,584,514	7,323,584,514
Balance as at 01 July 2023	1,419,000,000	1,994,789,057	2,452,078,970	1,449,171,107	5,896,039,134	7,315,039,134
Total comprehensive income for the period						
Profit for the six months ended 31 December 2023	•		,	111,552,920	111,552,920	111,552,920
depreciation charged during the period - net of tax		1	(28,269,575)	28,269,575	1	1
Transactions with owners of the Company			(28,269,575)	139,822,495	111,552,920	111,552,920
Final cash dividend at Rs. 1.00 per share for the year ended 30 June 2023	•	,	1	(141,900,000)	(141,900,000)	(141,900,000)
Balance as at 31 December 2023 - unaudited	1,419,000,000	1,994,789,057	2,423,809,395	1,447,093,602	5,865,692,054	7,284,692,054

ROSHAN PACKAGES LIMITED

#### **CONDENSED INTERIM UNCONSOLIDATED STATEMENT OF CASH FLOWS (UN-AUDITED)**

FOR THE QUARTER ENDED 31 DECEMBER 2023

Cash flows from operating activities	01 July 2023 to 31 December 2023 Rupees	01 July 2022 to 31 December 2022 Rupees
Profit before taxation	175,896,447	109,319,147
Adjustments for:		
Depreciation on operating fixed assets	90,367,508	87,818,471
		07,010,471
Depreciation of investment property	600,264	45 407 040
Depreciation on right-of-use assets Interest income on loans	11,524,333	15,427,218
	(74,245,126)	(51,961,658)
Finance cost	161,029,329	155,508,653
Provision for gratuity	8,824,884	15,923,334
Profit on bank deposits	(37,749,001)	(11,737,244)
Expected credit losses	41,088,441	13,062,967
Exchange loss - unrealized	-	2,899,449
Grant income	-	(608,658)
Operating fixed assets written off		49,516
Gain on disposal of operating fixed assets	(6,737,929)	-
Provision for accumulating compensated absences	-	1,453,254
	194,702,703	227,835,302
Cash generated from operations before working capital changes	370,599,150	337,154,449
(Increase) / decrease in current assets:		
Stores, spares and other consumables	(41,976,947)	(53,836,499
Stock-in-trade		
	96,112,015	88,461,713
Trade receivables	223,139,438	131,615,341
Contract assets	205,256,989	48,423,212
Advances, deposits, prepayments and other receivables	(3,870,361)	173,514,679
Sales tax receivable - net	-	37,855,492
(Decrease) / increase in current liabilities:		
Contract liabilities	25,966,614	(66,374,009)
Trade and other payables	(113,233,118)	(47,649,469)
Cash generated from operations	<u>391,394,631</u> 761,993,780	312,010,460 649,164,909
		_
Finance cost paid	(169,198,666)	(146,886,938)
Taxes (paid) / adjusted	(65,676,297)	(33,453,171
Payment of Workers' Welfare Fund	-	-
Provident fund paid	-	-
Gratuity paid	(12,540,531)	(11,463,984
Accumulating compensated absences paid	-	-
Net decrease / (increase) in long term deposits	1,659,000	(26,639,163
Net cash generated from operating activities	516,237,286	430,721,653
Cash flow from investing activities		
Purchase of property, plant and equipment	(32,760,051)	(29,135,001
Long term loan given	(71,500,000)	(45,000,000
Proceeds from disposal of operating fixed assets	8,120,000	(.5,555,550
Interest on long term loan received	59,227,638	28,826,864
Profit on bank deposits received	35,024,246	8,798,138
Net cash used in investing activities	(1,888,167)	(36,509,999)
Cash flow from financing activities		
Repayment of long term loans	(17,348,034)	(35,773,708)
Repayment of long term loans Dividend paid	(17,348,034)	(35,773,708
·		
Proceeds from / (repayment of) short term borrowings - net	2,835,711	(13,631,219
Repayment of lease liabilities	(14,089,390)	(18,440,746
Net cash used in financing activities	(168,695,820)	(67,888,688
Net increase in cash and cash equivalents	345,653,299	326,322,966
Cash and cash equivalents at beginning of the period	220,810,712	264,470,407
Cash and cash equivalents at end of the period	566,464,011	590 793 373

The annexed notes from 1 to 24 form an integral part of these condensed interim unconsolidated financial statements.

Cash and cash equivalents at end of the period

**Chief Executive** 

Director

**566,464,011** 590,793,373

#### NOTES TO THE CONDENSED INTERIM UNCONSOLIDATED FINANCIAL STATEMENTS (UN-AUDITED)

FOR THE QUARTER ENDED 31 DECEMBER 2023

#### 1 Reporting entity

- 1.1 Roshan Packages Limited (the Company) was incorporated in Pakistan as a private company limited by shares on 13 August 2002 under the Companies Ordinance, 1984 (repealed with the enactment of the Companies Act, 2017). The Company was converted into a public limited company on 23 September 2016 and got listed on Pakistan Stock Exchange Limited on 28 February 2017. It is principally engaged in the manufacture and sale of corrugation and flexible packaging materials.
- 1.2 These unconsolidated interim financials statements are the separate financial statements of the Company in which investment in the subsidiary namely Roshan Sun Tao Paper Mills (Private) Limited (the Subsidiary) has been accounted for at cost less accumulated impairment losses, if any. The consolidated interim financial statements of the Company are being issued separately.
- 1.3 The geographical locations and addresses of the Company's business units, including
  - Head office and registered office: 325 G-III, M.A. Johar Town, Lahore.
  - Marketing office: 104, Parsa Tower, PECHS Block-6, Shahra-e-Faisal, Karachi.
  - Corrugation packaging plant: 7 KM, Sundar Raiwind Road, Lahore.
  - Flexible packaging plant: Plot No. 141, 142 and 142-B, Sundar Industrial Estate, Raiwind, Lahore.

#### 2 Basis of preparation

- 2.1 These condensed unconsolidated interim financial statements comprise the condensed
- 2.2 These condensed unconsolidated interim financial statements have been prepared in accordance with the accounting and reporting standards as applicable in Pakistan for interim
  - International Accounting Standard (IAS) 34, issued by the International Accounting
  - Islamic Financial Accounting Standards (IFAS) issued by the Institute of Chartered
  - Provisions of and directives issued under the Companies Act, 2017.

Where the provisions of and directives issued under the Companies Act, 2017 differ with the

- 2.3 These condensed unconsolidated interim financial statements do not include all of the information required for full annual financial statements and should be read in conjunction with the annual audited financial statements for the year ended 30 June 2023. However, selected explanatory notes are included to explain events and transactions that are significant to an understanding of the changes in the company's financial position and performance since the last annual audited financial statements.
- 2.4 Comparative statement of financial position numbers are extracted from the annual audited financial statements of the Company for the year ended 30 June 2023, whereas comparatives of condensed interim statement of profit or loss, statement of comprehensive income, statement of cash flow and statement of changes in equity are stated from unaudited condensed unconsolidated interim financial statements of the Company for the six months period ended 31 December 2022.
- 2.5 These condensed unconsolidated interim financial statements are unaudited and being submitted to the shareholders as required under Section 237 of the Companies Act, 2017.

#### **ROSHAN PACKAGES LIMITED**

#### NOTES TO THE CONDENSED INTERIM UNCONSOLIDATED FINANCIAL STATEMENTS (UN-AUDITED)

#### 3 Judgments and estimates

The preparation of the condensed unconsolidated interim financial statements require management to The significant judgments made by the management in applying the Company's accounting policies

#### 4 Statement of consistency in accounting policies

4.1 The Company adopted Disclosure of Accounting policies (Amendments to IAS 1 and IFRS Practice Statement 2) from 01 July 2023. Although the amendments did not result in any changes to the accounting policies themselves, they impacted the accounting policy information disclosed in the financial statements.

The amendments required the disclosure of 'material', rather than significant, accounting policies. The amendment also provides guidance on the application of materiality to disclosure of accounting policies, assisting entities to provide useful, entity-specific accounting policy information that users need to understand other information in the financial statements.

Management reviewed the accounting policies and is of the view that Material accounting policies (2022: Significant accounting policies) are in line with the requirement and does not need any material changes.

The accounting policies and the methods of computation adopted in the preparation of these condensed interim financial statements are same as those applied in the preparation of the annual audited financial statements for the year ended 30 June 2023.

**4.1.1** The following amendments and interpretations of approved accounting standards will be effective for accounting periods as detailed below:

#### Amendments and interpretations of approved accounting standards

-	Amendments to IAS 1 - Classification of liabilities as current or non-current	01 January 2024
-	Amendments to IFRS 17 - Insurance Contracts	01 January 2023
-	Amendments to IAS 1 - Non-current liabilities with covenants	01 January 2024
-	Amendments to IAS 1 and IFRS Practice Statement 2 - Disclosure of Accounting Policies	01 January 2023
-	Amendments to IAS 8 - Definition of Accounting Estimates	01 January 2023
-	Amendments to IAS 12 - Deferred Tax related to Assets and Liabilities arising from a Single Transaction	01 January 2023
-	Amendment to IFRS 16 - Lease Liability in a Sale and Leaseback	01 January 2024

5	Prop	erty, pla	nt and equipment	Note	(Un-audited) 31 December 2023 Rupees	(Audited) 30 June 2023 Rupees
		-	ed assets n progress	5.1 5.2	5,188,931,803 2,650,385	5,250,136,016 435,699
	5.1	Opera	iting fixed assets		5,191,582,188	5,250,571,715
		Openii Add:	ng written down value Additions / transfer during the year (cost)	period /	5,250,136,016	5,365,747,906
			Buildings on freehold land		674,460	4,743,964
			Plant and machinery		21,765,807	43,420,095
			Electric installations		-	2,310,000
			Furniture and fixtures		56,500	110,477
			Office equipment		1,467,690	8,112,715
			Vehicles		6,580,908	3,359,000
					30,545,365	62,056,251
		Less:	Disposals during the period / y (written down value)	year		
			Plant and machinery		-	(5,687)
			Electric installations		-	(8,264)
			Furniture and fixtures		-	(11,914)
			Office equipment		-	(86,933)
			Vehicles		(1,382,071)	(918,220)
					(1,382,071)	(1,031,018)
		Less:	Depreciation charge for the pe	eriod / year	(90,367,508)	(176,637,123)
		Closin	g written down value		5,188,931,803	5,250,136,016
	5.2	Capita	al work in progress			
		Baland	ce at beginning of the period / ye	ear	435,699	2,268,762
		Add: Less:	Additions during the period / y Transfers to fixed assets during	ear	4,930,090	1,848,991
		LC33.	the period / year	19	(2,715,404)	(3,682,054)
			the period / year		2,650,385	435,699
					_,000,000	100,000
6	Inves	stment in	n subsidiary			
	At co	ost:		6.1	160,618,966	160,618,966

6.1	The Company directly holds 18,562,688 shares representing 100% ownership in Roshan Sun
	Tao Paper Mills (Private) Limited, a subsidiary company. It has been established to set up
	business of manufacturing, dealing and supply of corrugated papers. It has not, however, yet
	commenced its operations.

Un-au	dited)	(Audited)
1 Dece	ember	30 June
202	23	2023

NOTES TO THE CONDENSED INTERIM UNCONSOLIDATED FINANCIAL STATEMENTS (UN-AUDITED)

#### At amortized cost:

Long-term loans - related parties

Loan to subsidiary - Roshan Sun Tao Paper			
Mills (Private) Limited	7.1	632,469,069	560,969,069

Note

Rupees

- 7.1 This represents unsecured loan disbursed to finance capital expenditure, for setting up of the subsidiary's production facility. The loan carries interest at the rate of 1-Year KIBOR+2% (2023:1-Year KIBOR+2%) per annum or average borrowing cost of the Company, whichever is higher and shall be received on quarterly basis. As per terms and conditions of the loan agreement (revised), it is repayable on 30 June 2024 or within one year of the commercial operations of the Subsidiary, whichever is later. However, the Company is considering to convert this amount into equity, subject to approvals of relevant authorities. During the last year, the loan facility limit has been enhanced from Rs. 500 million to Rs. 700 million.
- **7.1.1** The maximum aggregate amount outstanding during the period with reference to month end balance amounted to Rs. 632.47 million (2023: Rs. 560.96 million).

		(Un-audited)	(Audited)
		31 December	30 June
7.2	Movement during the period / year is	2023	2023
	as follows:	Rupees	Rupees
	Opening balance	586,286,409	461,421,301
	Loan disbursed during the year	71,500,000	110,950,532
	Markup accrued during the period / year	74,245,126	88,967,329
	Markup received during the year	(59,227,620)	(75,052,753)
	Closing balance	672,803,915	586,286,409
	Less: Accrued markup shown under Advances, deposits, prepayments		
	and other receivables	(40,334,846)	(25,317,340)
		632,469,069	560,969,069

#### 8 Trade debts - unsecured, considered

#### **Unsecured**

Trade receivables	2,396,288,432	2,619,427,870
Less: Allowances for expected credit	(271,279,831)	(231,326,525)
	2,125,008,601	2,388,101,345

Rupees

9	Cash and bank balances	Note	(Un-audited) 31 December 2023 Rupees	(Audited) 30 June 2023 Rupees
	Cash in hand Balances with banks:		913,145	847,656
	<ul> <li>Savings accounts</li> </ul>	9.1	318,744,066	98,610,528
	<ul> <li>Current accounts</li> </ul>		38,889,080	90,948,529
			357,633,146	189,559,057
			358,546,291	190,406,713

**9.1** The savings accounts earn interest at floating rates based on daily bank deposit rates ranging from 14.5% to 19.5% (30 June 2023: 5% to 19.5%) per annum.

				(Un-audited) 31 December 2023	(Audited) 30 June 2023
10	Long	-term financing	Note	Rupees	Rupees
	Allied	Bank Limited - Supplier credit loan	10.1	121,436,253	138,784,287
	Less: Current portion shown under current liabilities		s	(34,696,068) 86,740,185	(34,696,068) 104,088,219
	10.1	Allied Bank Limited - Supplier cred	lit Ioan		
		Opening balance Obtained during the period / year		138,784,287 -	173,480,355 -
		Repaid during the period / year		(17,348,034)	(34,696,068)
				121,436,253	138,784,287
		Current portion shown under current liabilities		(34,696,068) 86,740,185	(34,696,068)
		Closing balance		00,740,100	104,000,219

**10.2** There is no material change in the terms and conditions of the long-term loans from those disclosed in the Company's unconsolidated financial statements for the year ended 30 June 2023.

11	Short term borrowings -secured	(Un-audited) 31 December 2023 Rupees	(Audited) 30 June 2023 Rupees
	Running finance Term finances:	102,170,830	174,476,166
	- import finance / murabaha	187,642,340	62,831,432
	- istisna / wakala	971,242,456 1,158,884,796	1,093,217,653 1,156,049,085
		1,261,055,626	1,330,525,251

# 11.1 Aggregate sanctioned limit of all above facilities including limit for opening letters of credit and guarantees is Rs. 3,900 million (30 June 2023: Rs.3,640 million) in which unavailed credit limit as at 31 December 2023 is Rs. 1,830 million (30 June 2023: Rs. 1,317 million). The aggregate facilities for opening letters of credit and guarantees are secured by a first pari passu charge over current assets of the Company and lien over

**11.2** There is no material change in the terms and conditions of the short-term borrowings from those disclosed in note 27 to the Company's unconsolidated financial statements for the year ended June 30, 2023.

12 Trade and other payables	(Un-audited) 31 December 2023 Rupees	(Audited) 30 June 2023 Rupees
Trade creditors Accrued liabilities	1,388,861,880 157,569,306	1,455,030,417 135,752,870
Payable to Shandong Yongtai Paper	101,000,000	100,702,070
Mills Limited	81,675,825	81,675,825
Withholding tax payable	10,378,867	11,290,116
Workers' Profit Participation Fund payable	92,950,720	81,252,116
Workers' Welfare Fund payable	13,724,396	8,435,817
Sales tax payables	7,513,314	46,986,499
	1,752,674,308	1,820,423,660

#### 13 Contract liabilities

This represents advances received from customers for future sale of goods.

#### 14 Contingencies and commitments

import documents.

#### 14.1 Contingencies

There is no significant change in the status of contingencies and commitments set out in note 31 to the Company's unconsolidated financial statements for the year ended June 30, 2023.

14.2	Commitments	(Un-audited) 31 December 2023 Rupees	(Audited) 30 June 2023 Rupees
	In respect of letters of credit for: Stores & spares and raw material Others:	330,575,292	982,980,000
	- Guarantee issued by Company in favour of: Sui Northern Gas Pipelines Limited Total Parco Pakistan Limited	62,140,000 14,500,000 407,215,292	62,140,000 14,500,000 1,059,620,000

<sup>-</sup> There has been no significant change in the commitments in respect of contracts for capital expenditure since 30 June 2023.

#### NOTES TO THE CONDENSED INTERIM UNCONSOLIDATED FINANCIAL STATEMENTS (UN-AUDITED)

			(Un-audited) 01 July 2023 to 31 December 2023	(Un-audited) 01 July 2022 to 31 December 2022	(Un-audited) 01 Oct 2023 to 31 December 2023	(Un-audited) 01 Oct 2022 to 31 December 2022
15	Revenue from contracts with customers	Note	Rupees	Rupees		
	Revenue from contracts with customers Less: Sales tax	15.1	6,409,746,115 (1,002,411,760)	6,085,811,913 (899,069,923)	2,744,842,495 (445,321,855)	2,930,164,624 (434,548,416)
	Net Local Sales		5,407,334,355	5,186,741,990	2,299,520,640	2,495,616,208
	Funert Cales		2 422 222			
	Export Sales		3,422,332 5,410,756,687	5,186,741,990	2,299,520,640	2,495,616,208
						<u> </u>
	In the following table, revenue from contracts	with custo	mers is disaggregated	d by major product lin	es and timing of reve	nue recognition:
	Major product lines:					
	- Made-to-order packaging products		5,087,644,401	4,654,487,402	2,148,034,982	2,274,886,262
	- Standard packaging products	15.1	323,112,286 5,410,756,687	532,254,588 5,186,741,990	151,485,658 2,299,520,640	220,729,946 2,495,616,208
					, ,	, , ,
	Timing of revenue recognition:		5 007 644 404	4.054.407.400	2 4 40 024 002	2 274 000 202
	<ul> <li>Products transferred over time</li> <li>Products transferred at a point in time</li> </ul>	j.	5,087,644,401 323,112,286	4,654,487,402 532,254,588	2,148,034,982 151,485,658	2,274,886,262 220,729,946
	. Todasio d'ancionos at a ponten anti-	15.1	5,410,756,687	5,186,741,990	2,299,520,640	2,495,616,208
	Coographical markets					
	Geographical market: - Pakistan		5,407,334,355	5,186,741,990	2,299,520,640	2,495,616,208
	- Australia		3,422,332			-
16	Cost of revenue		(Un-audited) 01 July 2023 to 31 December 2023	(Un-audited) 01 July 2022 to 31 December 2022	(Un-audited) 01 Oct 2023 to 31 December 2023	(Un-audited) 01 Oct 2022 to 31 December 2022
	Raw materials consumed		4,197,353,240	3,780,685,983	1,783,904,484	1,876,775,283
	Carriage inward expenses		1,696,243	2,209,825	1,120,985	610,037
	Packing material consumed Production supplies		19,913,745	20,020,690	8,887,970 51,019,724	10,415,468
	Fuel and power		104,302,105 252,008,759	105,339,814 293,257,504	51,918,724 114,158,855	61,539,971 126,189,079
	Salaries, wages and other benefits		175,359,474	208,368,334	80,418,379	101,902,107
	Repair and maintenance		22,549,329	41,537,042	9,477,800	27,453,100 443,507
	Printing and stationery Insurance		976,475 2,295,521	953,933 3,156,991	475,438 1,515,230	1,979,503
	Rent, rate and taxes		1,613,569	713,143	1,000,453	111,078
	Travelling and conveyance Communication expenses		28,543,802 586,347	27,370,428 473,462	12,566,764 177,736	14,870,891 174,415
	Vehicle running expenses		3,280,919	4,896,036	1,702,958	3,180,826
	Depreciation of operating fixed assets		88,451,230	85,232,921	44,601,865	40,602,059
	Depreciation of right-of-use assets Others		13,525,397 9,079,267	10,518,020 10,885,753	7,832,223 4,370,870	5,218,111 6,846,217
	Cost of goods manufactured		4,921,535,422	4,595,619,879	2,124,130,734	2,278,311,652
	Finished woods					
	Finished goods: At beginning of the period		94,004,882	91,454,493	50,900,126	43,104,756
	At end of the period		(163,026,311)	(74,246,348)	(78,418,345)	(74,246,348)
			4,852,513,993	4,612,828,024	2,096,612,515	2,247,170,060
17	Earnings per share - basic and diluted					
	Profit for the year after taxation	Rupees	111,552,920	78,164,846	4,784,749	34,656,524
	Weighted average number of ordinary	Numbers	141,900,000	141,900,000	141,900,000	141,900,000
	Earnings per share	Rupees	0.79	0.55	0.03	0.24

#### 17.1 Diluted Earning per share

There is no dilutive effect on the basic earnings per share as the Company does not have any convertible instruments in issue as at 31st December 2022 and 31st December 2023.

#### ROSHAN PACKAGES LIMITED

#### NOTES TO THE CONDENSED INTERIM UNCONSOLIDATED FINANCIAL STATEMENTS (UN-AUDITED)

#### 18 Cash and Cash Equivalents

The figures of cash and bank balances reconcile to the amount of cash and cash equivalents shown in the condensed interim unconsolidated statement of cash flows at reporting date as follows:

lollows.			
		(Un-audited)	(Un-audited)
		01 July 2023 to 31 December 2023 Rupees	01 July 2022 to 31 December 2022 Rupees
Short term investments Cash and bank balances		310,088,550 358,546,291	- 781,913,306
Short term borrowings - running finance	11 _	(102,170,830) 566,464,011	(191,119,933) 590,793,373
		300,404,011	390,193,313

#### 19 Transactions with related partie

The Company's related parties consist of its wholly owned subsidiary, associated undertakings, directors and key management personnel and their associates. The Company in the normal course of business carries out transactions with various related parties. Significant transactions with related parties have been disclosed in the respective notes to these condensed interim unconsolidated financial statements other than the following:

			(Un-au	(Un-audited) (Un-audited)		udited)
Relationship with the Company	Name of related party	Nature of Transactions	01 July 2023 to 31 December 2023 Rupees	01 July 2022 to 31 December 2022 Rupees	01 Oct 2023 to 31 December 2023 Rupees	01 Oct 2022 to 31 December 2022 Rupees
Wholly owned subsidiary	Roshan Sun Tao Paper Mills (Private) Limited	Long term loan given to subsidiary Markup accrued on loan Markup received	71,500,000 74,245,126 59,227,621	45,000,000 40,399,634 28,826,864	71,500,000 40,058,203 33,910,281	27,000,000 40,399,634 35,409,525
Associated undertaking	Roshan Enterprises	Markup accrued on long term loan Sale of packaging material Receipts during the period	:	11,562,024 - 3,188,237	:	6,042,260 - 3,188,237
Associated undertaking	Al-Firdusi Exporters	Sale of packaging material Receipts during the period Trade debts	16,196,806 2,361,268 19,005,136	11,338,822 8,980,675 3,865,400	14,157,235 - 19,005,136	11,338,822 8,980,675 3,865,400
Associated undertaking by virtue of common directorship	Sehat Medical Devices (Private) Limited	Receipts during the period Sale of packaging material Trade Debts Supplies received Prepayment made against purchases	1,000,000 2,174,866 16,994,152 33,771,201 10,720,731	- - - -	1,000,000 1,819,125 16,994,152 - 10,720,731	- - - -

#### 20 Reconciliation of movement of liabilities to cash flows arising from financing activities.

	For th	e six months en	ded 31 December	r 2023
	Ec	quity and Liabiliti		Total
	Long term	Short term	Dividend	
	finances	borrowings	payable	
		· · · · · Rup	ees	
Balance as at 01 July 2023	138,784,287	1,330,525,251	1,783,624	1,471,093,162
Changes from financing activities				
Repayment of long term finances - secured	(17,348,034)	-	_	(17,348,034)
Repayment of short term borrowings - net	-	(69,469,625)	-	(69,469,625)
Dividend declared during the period	-	-	141,900,000	141,900,000
Dividend paid during the period			(140,094,107)	(140,094,107)
Total changes from financing cash flows	(17,348,034)	(69,469,625)	1,805,893	(85,011,766)
Closing as at 31 December 2023	121,436,253	1,261,055,626	3,589,517	1,386,081,396
	For t	he six months end	ded 31 December:	2022
	E	quity and Liabilitie	es	Total
	Long term	Short term	Own shares	-
	finances	borrowings	purchased and	
			cancelled	
		· · · · · Rup	ees	
Balance as at 01 July 2022	191,592,941	1,728,820,658	1,801,016	1,922,214,615
Changes from financing activities				
Repayment of short term borrowings - net	-	(63,290,390)	-	(63,290,390)
Dividend paid	-	-	(43,015)	(43,015)
Total changes from financing cash flows	(35,460,620)	(63,290,390)	(43,015)	(98,794,025)

#### 21 Financial Risk Management

The Company's activities expose it to a variety of financial risks: market risk (including currency risk, interest rate risk, and other price risk), credit risk and liquidity risk. These condensed interim unconsolidated financial statements do not include all financial risk management information and disclosures required in the annual financial statements, and should be read in conjunction with the Company's financial statements for the year ended 30 June 2023.

There have been no changes in the risk management department or in any risk management policies since the year ended 30 June 2023.

#### 22 Fair Value of Financial

There is no change in the nature and corresponding hierarchies of fair valuation levels of financial instruments from those as disclosed in the audited financial statements of the Company for the year ended 30 June 2023.

#### 23 Corresponding Figures

In order to comply with the requirements of International Accounting Standard 34 - 'Interim Financial Reporting', the condensed interim unconsolidated statement of financial position has been compared with the balances of annual audited unconsolidated financial statements of preceding financial year, whereas, the condensed interim unconsolidated statement of comprehensive income, condensed interim unconsolidated statement of changes in equity and condensed interim unconsolidated statement of cash flows have been compared with the amounts/balances of comparable period of immediately preceding financial year.

#### 24 General

- 24.1 Figures have been rounded off to the nearest rupee.
- **24.2** These condensed interim financial statements have been approved by the Board of Directors of the Company and authorized for issue on 29 February, 2024 .

Chief Executive

Director



# **CONSOLIDATED FINANCIAL** STATEMENTS



## **DIRECTORS' REPORT**

We are pleased to present the performance review of the Group for the period ended December 31st, 2023, along with the unaudited financial statements.

#### **FINANCIAL OVERVIEW**

The operating results of the Group are summarized as under:

	Half Year Ended		Quarter Ended			
Description	31-Dec-2023	31-Dec-2022	31-Dec-2023	31-Dec-2022		
	Rupees in Million					
Sales	5,411	5,187	2,300	2,496		
Cost of sales	4,853	4,613	2,097	2,247		
Gross profit	558	574	203	248		
Admin, selling & operating costs	356	358	180	184		
Other income	49	24	24	12		
Finance cost	166	156	78	81		
Net profit before taxation	86	55	-31	-5.1		
Taxation Expense	64	31	11	4		
Net profit after taxation	22	23	-42	-9		

#### **OPERATING PERFORMANCE**

The Group achieved net sales revenue of Rs. 5,411 million for the half-year ended December 31, 2023, compared to Rs. 5,187 million in the corresponding period last year, registering an increase of 4.32%. Despite the modest increase in sales, the Group's gross profit showed a slight decrease from Rs. 574 million in the previous year to Rs. 558 million in the current reporting period, reflecting increased costs and potential pricing pressures.

Operating expenses, including administrative, selling, and distribution expenses, decreased from PKR 358 million in the last year comparable period to PKR 356 million in the current reporting period. Other income witnessed a substantial increase, rising from PKR 24 million in the last year comparable period to PKR 49 million in the current reporting period, attributed to diversified income streams and improved investment activities. However, finance costs remained relatively stable, while other expenses decreased, contributing to the overall profitability.

Profit before taxation surged by 56%, rising from PKR 55 million in the same period last year to PKR 86 million in the current period, despite facing challenges in revenue and operating expenses. Additionally, profit after tax reduced from PKR 23 million to PKR 22 million in the current reporting period, marking a decrease of 4% compared to the previous period.

## **DIRECTORS' REPORT**

#### **EARNINGS PER SHARE**

The earnings per share for the half-year 2023-24 is reported at Rs. 0.15/share compared to Rs. 0.17/share for the corresponding period last year.

#### FORWARD-LOOKING STATEMENT

The Group remains committed to monitoring macroeconomic and fiscal challenges, strategizing to address issues such as escalating energy tariffs, inflationary pressures, and high-interest costs. The Group emphasizes ensuring uninterrupted supplies to corporate clients and enhancing shareholder value.

#### **ACKNOWLEDGMENT**

The Board of Directors acknowledges the continued support of the shareholders and expresses gratitude for their confidence. Together, we will embark on this journey of growth, resilience, and success.

- Invo

Chief Executive

Director

#### **CONDENSED INTERIM CONSOLIDATED STATEMENT OF FINANCIAL POSITION**

AS AT 31 DECEMBER 2023

		Un-audited	Audited
		31 December 2023	30 June 2023
ASSETS	Note	Rupees	Rupees
Non-current assets			
Property, plant and equipment	5	6,897,044,809	6,955,339,219
Investment property		211,771,192	212,371,456
Right of use assets		46,179,093	69,479,021
Long term deposits		19,694,650	21,353,650
		7,174,689,744	7,258,543,346
Current assets		404 700 444	050 000 407
Stores, spares and other consumables		401,786,414	359,809,467
Stock-in-trade		1,374,215,731	1,470,327,746
Contract assets	•	24,589,960	229,846,949
Trade receivables	6	2,125,008,601	2,388,101,345
Advances, deposits, prepayments and other receivables		284,840,244	294,088,266
Tax refunds due from Government	_	235,825,812	254,653,419
Cash and bank balances	7	668,666,833	398,339,442
		5,114,933,595	5,395,166,634
Assets Held for Sale		52,423,591	52,423,591
TOTAL ASSETS		12,342,046,930	12,706,133,571
EQUITY AND LIABILITIES			
Share capital and reserves			
Authorized share capital			
200,000,000 (30 June 2022: 200,000,000) ordinary shares of Rs. 10 ea	ach	2,000,000,000	2,000,000,000
Issued, subscribed and paid up share capital		1,419,000,000	1,419,000,000
Capital reserves			
Share premium		1,994,789,057	1,994,789,057
Surplus on revaluation of property, plant and equipment		3,702,926,603	3,731,196,179
_		5,697,715,660	5,725,985,236
Revenue reserve		4 44 4 4 4 4 4 4 4 4 4 4 4 4 4 4 4 4 4 4	4 005 047 054
Un-appropriated profit		1,114,101,899	1,205,947,354
TOTAL EQUITY		8,230,817,559	8,350,932,590
Non-current liabilities			
Long-term financing	8	86,740,185	104,088,219
Lease liabilities	-	22,724,502	24,082,903
Long term musharika		3,046,523	, ,
Deferred taxation		670,377,536	695,149,994
Deferred liabilities		102,567,109	165,824,008
20.0 33		885,455,855	989,145,124
Current liabilities		,,	, ,
Current portion of non-current liabilities		60,493,309	83,452,639
Short-term borrowings	9	1,261,055,626	1,330,525,251
Trade and other payables	10	1,756,857,964	1,824,314,520
Contract liabilities		81,948,570	55,981,956
Accrued finance cost		61,828,530	69,997,867
Unclaimed dividend		3,589,517	1,783,624
		3,225,773,516	3,366,055,857
TOTAL LIABILITIES		4,111,229,371	4,355,200,981
TOTAL EQUITY AND LIABILITIES		12,342,046,930	12,706,133,571
			. , , , , , , , , , , , , , , , , , , ,
CONTINGENCIES AND COMMITMENTS	11		

 $The \ annexed \ notes, \ 1 \ to \ 20, form \ an \ integral \ part \ of \ these \ condensed \ interim \ consolidated \ financial \ statements.$ 

Janaah

Chief Executive

Not y

Director

air shil

**Chief Financial Officer** 

#### ROSHAN PACKAGES LIMITED

#### CONDENSED INTERIM CONSOLIDATED STATEMENT OF PROFIT OR LOSS

FOR THE QUARTER ENDED 31 DECEMBER 2023

		Six month	s ended	Three mont	ths ended
	Note	(Un-aud	dited)	(Un-aud	dited)
		2023	2022	2023	2022
		Rupees	Rupees	Rupees	Rupees
Revenue from contracts with customers		6,413,168,447	6,085,811,913	2,744,842,495	2,930,164,624
Less: Sales tax		(1,002,411,760)	(899,069,923)	(445,321,855)	(434,548,416
Net revenue	12	5,410,756,687	5,186,741,990	2,299,520,640	2,495,616,208
Cost of revenue	13	(4,852,513,993)	(4,612,828,024)	(2,096,612,515)	(2,247,170,060
Gross profit		558,242,694	573,913,966	202,908,125	248,446,148
Administrative expenses		(127,951,097)	(150,473,211)	(59,080,878)	(80,244,884
Provision of allowance for expected Credit Losses		(41,088,441)	(13,062,967)	(41,088,441)	
Selling and distribution expenses		(169,685,023)	(185,028,691)	(74,397,238)	(88,269,496
Other operating expenses		(16,987,183)	(9,247,768)	(5,367,116)	(15,856,945
		(355,711,744)	(357,812,637)	(179,933,673)	(184,371,325
Operating profit		202,530,950	216,101,329	22,974,452	64,074,823
Other income		49,168,614	24,147,822	23,785,847	12,177,998
Other expenses		-	(30,107,803)	-	(358,000
Finance cost		(165,571,068)	(155,510,425)	(77,582,479)	(80,997,629
Profit before taxation		86,128,496	54,630,923	(30,822,180)	(5,102,808
Taxation		(64,343,527)	(31,154,301)	(11,030,343)	(3,814,855
Profit for the period		21,784,969	23,476,622	(41,852,523)	(8,917,663
Earnings per share - Basic and diluted	14	0.15	0.17	(0.29)	(0.06

The annexed notes, 1 to 20, form an integral part of these condensed interim consolidated financial statements.

Chief Executive

Director

#### CONDENSED INTERIM CONSOLIDATED STATEMENT OF COMPREHENSIVE INCOME

FOR THE QUARTER ENDED 31 DECEMBER 2023

	Six months ended		Three months ended		
	(Un-audited) 2023 2022		(Un-aud 2023	2022	
	Rupees	Rupees	Rupees	Rupees	
Profit for the period	21,784,969	23,476,622	(41,852,523)	(8,917,663)	
Other comprehensive income - net of tax:					
Items that may be reclassified subsequently to profit or loss:	-	-	-	-	
Items that will not be subsequently reclassified to profit or loss:	-	-	-	-	
Total comprehensive income for the period	21,784,969	23,476,622	(41,852,523)	(8,917,663)	

The annexed notes, 1 to 20, form an integral part of these condensed interim consolidated financial statements.

**Chief Executive** 

Director

**Chief Financial Officer** 

# CONDENSED INTERIM CONSOLIDATED STATEMENT OF CHANGES IN EQUITY FOR THE QUARTER ENDED 31 DECEMBER 2023 ROSHAN PACKAGES LIMITED

	701100	Capital reserves	eserves	reserve	
	subscribed and paid-up share capital	Share premium	Surplus on revaluation of property, plant and equipment	Unappropriated profit	Total
	Rupees	Rupees	Rupees	Rupees	Rupees
Balance as on 01 July 2022(Un-audited)	1,419,000,000	1,994,789,057	3,783,703,410	1,082,408,607	8,279,901,074
Total comprehensive income for the period Sumbus transferred to un-appropriated profit on account of incremental	ı	•	ı	23,476,622	23,476,622
depreciation charged during the period - net of tax	•	•	(28,358,300)	28,358,300	
Balance as on 31 December 2022 (Un-audited)	1,419,000,000	1,994,789,057	3,755,345,110	1,134,243,529	8,303,377,696
Balance as on 01 July 2023 (Un-audited)	1,419,000,000	1,994,789,057	3,731,196,179	1,205,947,354	8,350,932,590
Total comprehensive income for the period Surplus transferred to un-appropriated profit on account of incremental	•	•		21,784,969	21,784,969
depreciation charged during the period - net of tax Final cash dividend at Rs. 1.00 per share for the year ended 30 June 2023		•	(28,269,576)	28,269,576 (141,900,000)	- (141,900,000)
Balance as on 31 December 2023 (Un-audited)	1,419,000,000	1,994,789,057	3,702,926,603	1,114,101,899	8,230,817,559

The annexed notes, 1 to 20, form an integral part of these condensed interim consolidated financial statements.



#### **CONDENSED INTERIM CONSOLIDATED STATEMENT OF CASH FLOWS**

FOR THE QUARTER ENDED 31 DECEMBER 2023

	Un-audited	Un-audited
	Six month	ns ended
	2023	2022
OPERATING ACTIVITIES	Rupees	Rupees
Profit before taxation	86,128,496	54,630,923
Adjustments to reconcile profit before tax to net cash flows:		
Depreciation on operating fixed assets	90,387,390	87,899,813
Depreciation of investment property	600,264	-
Depreciation on right-of-use assets	11,524,333	15,427,218
Interest income on loan to related party	(74,245,126)	(11,562,024)
Finance cost	235,276,293	155,510,425
Provision for gratuity	8,824,884	15,923,334
Profit on bank deposits	(37,749,001)	(11,737,244)
Expected credit losses	41,088,441	13,062,967
Exchange loss - unrealized	-	2,899,449
Grant income	-	(608,658)
Operating fixed assets written off	-	49,516
Gain on disposal of operating fixed assets	(6,737,929)	-
Provision for accumulating compensated absences	-	1,453,254
	355,098,045	322,948,973
Working capital adjustments: (Increase) / decrease in current assets:		
Stores, spares and other consumables	(41,976,947)	(53,836,499)
Stock-in-trade	96,112,015	88,461,713
Trade receivables	223,139,438	131,615,341
Contract assets	205,256,989	48,423,212
Advances, deposits, prepayments and other receivables	(3,044,699)	173,581,527
Sales tax receivable - net	-	41,943,036
	479,486,796	430,188,330
(Decrease) / increase in current liabilities:		
Contract liabilities	25,966,614	(66,374,009)
Trade and other payables	(112,940,352)	(52,465,183)
	(86,973,738)	(118,839,192)
Net cash generated from / (used in) operations	747,611,103	634,298,111
Finance cost paid	(228,428,174)	(146,888,710)
Taxes (paid) / adjusted	(65,869,735)	(34,468,538)
Gratuity paid	(12,540,531)	(11,463,984)
Net increase in long term deposits	1,659,000	(25,529,183)
	(305,179,440)	(218,350,415)
Net cash generated from/(used in) operating activities	442,431,663	415,947,696

#### ROSHAN PACKAGES LIMITED

#### **CONDENSED INTERIM CONSOLIDATED STATEMENT OF CASH FLOWS**

FOR THE QUARTER ENDED 31 DECEMBER 2023

#### **INVESTING ACTIVITIES**

Purchase of property, plant and equipment	(33,475,051)	(30,285,001)
Proceeds from disposal of operating fixed assets	8,120,000	-
Interest on long term loan received	59,227,638	-
Profit on bank deposits received	35,024,247	8,798,138
Net cash used in investing activities	68,896,834	(21,486,863)

#### FINANCING ACTIVITIES

Repayment of long term loans		(17,348,034)	(35,773,708)
Dividend paid		(140,094,107)	(43,015)
(Repayment of) / proceeds from short term borrowings - net		2,835,711	(13,631,219)
Repayment of lease liabilities		(14,089,356)	(18,440,746)
Net cash (used in) / generated from financing activities		(168,695,786)	(67,888,688)
Net increase / (decrease) in cash and cash equivalents		342,632,711	326,572,145
Cash and cash equivalents at the beginning of the period		223,863,276	264,500,373
Cash and cash equivalents at the end of the period	15	566,495,987	591,072,518

The annexed notes, 1 to 20, form an integral part of these condensed interim consolidated financial statements.

Chief Executive

Director

#### NOTES TO THE CONDENSED INTERIM CONSOLIDATED FINANCIAL STATEMENTS

FOR THE QUARTER ENDED 31 DECEMBER 2023

#### 1 THE GROUP AND ITS OPERATIONS

#### 1.1 Corporate and general information

The Group comprises of Roshan Packages Limited (the Holding Company) and Roshan Sun Tao Paper Mills (Private) Limited (the Subsidiary), together the Group.

#### **Holding Company**

Roshan Packages Limited (the Holding Company) was incorporated in Pakistan as a private Company limited by shares on 13 August 2002 under the Companies Ordinance, 1984 (repealed with the enactment of the Companies Act, 2017). The Company was converted into a public limited Company on 23 September 2016 and got listed on Pakistan Stock Exchange Limited on 28 February 2017. It is principally engaged in the manufacture and sale of corrugation and flexible packaging materials.

#### Subsidiary

Roshan Sun Tao Paper Mills (Private) Limited (the Subsidiary, with 100% shareholding of the Holding Company) was incorporated on 08 January 2016 under the Companies Ordinance, 1984 (repealed with the enactment of the Companies Act, 2017) as a private limited company. The Subsidiary has been established to set up business of manufacturing, dealing and supply of corrugated papers. Uptil 21 March 2021, Shandong Yongtai Paper Mills Limited held 40% shareholding in the Subsidiary. Refer to Note 28.3 of consolidated financial statements for the year ended June 30, 2022, for discussion of acquisition of minority shareholding of 40%, in prior year, by the Holding Company. The Subsidiary's financial year ends on 30 June.

#### 1.2 Condensed interim consolidated financial statements

These financial statements are the condensed interim consolidated financial statements of Roshan Packages Limited (the Holding Company) and its Subsidiary, together the Group.

The geographical locations and addresses of the Group's business units, including production facilities are as under:

#### **Holding Company**

- Head office and registered office: 325 G-III, M.A. Johar Town, Lahore.
- Marketing office: 104, Parsa Tower, PECHS Block-6, Shahra-e-Faisal, Karachi.
- Corrugation packaging plant: 7 KM, Sundar Raiwind Road, Lahore.
- Flexible packaging plant: Plot No. 141, 142 and 142-B, Sundar Industrial Estate, Raiwind, Lahore.

#### Subsidiary

- The registered office of the Subsidiary is situated at 325-G-III, Johar Town, Lahore.
- The land purchased for setting up the manufacturing facility is situated at M-2 Lahore-Islamabad motorway, district Sheikhupura near village Mandiala and Qaimpur, adjacent to Quaid-e-Azam Industrial Apparel Park.

#### 2 Basis of Preparation

- .1 These condensed consolidated interim financial statements comprise the condensed consolidated interim statement of financial position of the Company, as at 31 December 2023 and the related condensed consolidated interim statement of profit and loss, condensed consolidated interim statement of comprehensive income, condensed consolidated interim statement of cash flows and condensed consolidated interim statement of changes in equity together with the notes forming part thereof.
- 2.2 These condensed consolidated interim financial statements have been prepared in accordance with the accounting and reporting standards as applicable in Pakistan for interim financial reporting. The accounting and reporting standards applicable in Pakistan for interim financial reporting comprise:
  - International Accounting Standard (IAS) 34, issued by the International Accounting Standards Board (IASB) as notified under the Companies Act, 2017;
  - Islamic Financial Accounting Standards (IFAS) issued by the Institute of Chartered Accountants of Pakistan as notified under the Companies Act, 2017; and
  - Provisions of and directives issued under the Companies Act, 2017.

Where the provisions of and directives issued under the Companies Act, 2017 differ with the requirements of IAS 34, the

provisions of and directives issued under the Companies Act, 2017 have been followed.

#### **ROSHAN PACKAGES LIMITED**

#### NOTES TO THE CONDENSED INTERIM CONSOLIDATED FINANCIAL STATEMENTS

Where the provisions of and directives issued under the Companies Act, 2017 differ with the requirements of IAS 34, the

provisions of and directives issued under the Companies Act, 2017 have been followed.

- .3 These condensed consolidated interim financial statements do not include all of the information required for full annual financial statements and should be read in conjunction with the annual audited financial statements for the year ended 30 June 2023. However, selected explanatory notes are included to explain events and transactions that are significant to an understanding of the changes in the company's financial position and performance since the last annual audited financial statements.
- 2.4 Comparative statement of financial position numbers are extracted from the annual audited financial statements of the Company for the year ended 30 June 2023, whereas comparatives of condensed interim statement of profit or loss, statement of comprehensive income, statement of cash flow and statement of changes in equity are stated from unaudited condensed consolidated interim financial statements of the Company for the six months period ended 31 December 2022.
- 2.5 These condensed consolidated interim financial statements are unaudited and being submitted to the shareholders as required under Section 237 of the Companies Act, 2017.

#### 3 Judgments and estimates

The preparation of the condensed consolidated interim financial statements require management to make judgments, estimates and assumptions that affect the application of accounting policies and the reported amounts of assets and liabilities, income and expenses. Actual results may differ from these estimates.

The significant judgments made by the management in applying the Company's accounting policies and the key sources of estimation uncertainty were the same as those applied to the annual audited financial statements for the year ended 30 June 2023.

#### 4 Statement of consistency in Accounting Policies

4.1 The Company adopted Disclosure of Accounting policies (Amendments to IAS 1 and IFRS Practice Statement 2) from 01 July

The amendments required the disclosure of 'material', rather than significant, accounting policies. The amendment also provides guidance on the application of materiality to disclosure of accounting policies, assisting entities to provide useful, entity-specific accounting policy information that users need to understand other information in the financial statements.

Management reviewed the accounting policies and is of the view that Material accounting policies (2022: Significant accounting The accounting policies and the methods of computation adopted in the preparation of these condensed interim financial statements are same as those applied in the preparation of the annual audited financial statements for the year ended 30 June 2023.

4.1.1 The following amendments and interpretations of approved accounting standards will be effective for accounting periods as

#### Amendments and interpretations of approved accounting standards

-	Amendments to IAS 1 - Classification of liabilities as current or non current	01 January 2024
-	Amendments to IFRS 17 - Insurance Contracts	01 January 2023
-	Amendments to IAS 1 - Non-current liabilities with covenants	01 January 2024
-	Amendments to IAS 1 and IFRS Practice Statement 2 - Disclosure of Accounting Policies	01 January 2023
-	Amendments to IAS 8 - Definition of Accounting Estimates	01 January 2023
-	Amendments to IAS 12 - Deferred Tax related to Assets and Liabilities arising from a single transaction	01 January 2023
-	Amendment to IFRS 16 - Lease Liability in a Sale and Leaseback	01 January 2024

#### Audited Un-audited 31 December 30 June PROPERTY, PLANT AND EQUIPMENT 2023 2023 Note Rupees Rupees Operating fixed assets 5.1 6,590,096,570 6,651,320,666 Capital work-in-progress 306,948,239 304,018,553 6,955,339,219 6,897,044,809 Movement during the period / year is as follows: 6,651,320,666 6,697,182,739 Balance at the beginning of the period / year- net book value Additions / transfers during the period / year - cost 5.1.1 30,545,365 58,926,251 Transfer from right of use asset during the period / year - net book value (50,842,176) 122,336,091 Revaluation adjustment 6,681,866,031 6,827,602,905 Less: Write-offs during the period / year - net book value (1,031,018) Disposals during the period / year - net book value (1,382,071) Depreciation during the period / year (90,387,390) (175,251,221) (91,769,461) (176,282,239) Net book value at the end of the period / year 6,590,096,570 6,651,320,666 **Un-audited** Audited 31 December 30 June 5.1.1 The detail of additions / transfers made during the period / year is 2023 2023 as follows: Rupees Rupees Buildings on freehold land 674,460 4,743,964 43,420,095 21,765,807 Plant and machinery Electric installations 2,310,000 Furniture and fixtures 56.500 110,477 Office equipment 1,467,690 8,112,715 6,580,908 229,000 Vehicles

30,545,365

304,018,553

5,645,090

(2,715,404)

306,948,239

58,926,251

308,483,626

304,018,553

2,998,991 (7,464,064)

#### **ROSHAN PACKAGES LIMITED**

#### NOTES TO THE CONDENSED INTERIM CONSOLIDATED FINANCIAL STATEMENTS

			Un-audited	Audited
		NI - 4 -	31 December	30 June
6	TRADE RECEIVABLES	Note	2023 Rupees	2023 Rupees
Ü	TRADE RECEIVABLES		Nupees	Nupees
	Trade receivables		2,396,288,432	2,619,427,870
	Less: Allowance for expected credit losses		(271,279,831)	(231,326,525)
			2,125,008,601	2,388,101,345
7	CASH AND BANK BALANCES			
	Short-term investment			
	- Allied Bank Limited		225.252	204,880,165
	Cash in hand		935,658	896,875
	Balances with banks: Savings accounts	7.1	318,746,065	98,610,528
	Current accounts	7.1	348,985,110	93,951,874
	Current accounts		667,731,175	192,562,402
			331,131,113	, ,
			668,666,833	398,339,442
7.1	The savings accounts earn interest at floating rates based on dail June 2023: 5% to 19.5%) per annum.	ly bank deposit ı	rates ranging from 14.	5% to 19.5% (30
			Un-audited	Audited
			31 December	30 June
		Note	2023	2023
8	LONG TERM FINANCES - SECURED		Rupees	Rupees
	Allied Bank Limited - Supplier credit loan	8.1	121,436,253	138,784,287
			121,436,253	138,784,287
	Current portion shown under current liabilities		(34,696,068)	(34,696,068)
			86,740,185	104,088,219
8.1	Allied Bank Limited - Supplier credit loan			
	Opening balance		138,784,287	173,480,355
	Obtained during the period / year		-	-
	Repaid during the period / year		(17,348,034)	(34,696,068)
			121,436,253	138,784,287
	Current portion shown under current liabilities		(34,696,068)	(34,696,068)
	Closing balance		86,740,185	104,088,219
8.2	There is no material change in the terms and conditions of the consolidated financial statements for the year ended 30 June 202		from those disclosed	in the Company's
			Un-audited	Audited
			31 December	30 June
			2023	2023
9	SHORT TERM BORROWINGS - SECURED		Rupees	Rupees
	Running finance Term finances:		102,170,830	174,476,166
	- import finance / murabaha		187,642,340	62,831,432
	- istisna / wakala		971,242,456	1,093,217,653
			1,158,884,796	1,156,049,085
			1,261,055,626	1,330,525,251

5.2 Capital work in progress

Opening balance

Closing balance

Additions during the period / year

Transfers during the period / year

#### NOTES TO THE CONDENSED INTERIM CONSOLIDATED FINANCIAL STATEMENTS

#### 9.1 Aggregate limits of borrowings

Aggregate sanctioned limit of all above facilities including limit for opening letters of credit and guarantees is Rs. 3,900 million (30 June 2023: Rs.3,640 million) in which un-availed credit limit as at 31 December 2023 is Rs. 1,830 million (30 June 2023: Rs. 1,317 million). The aggregate facilities for opening letters of credit and guarantees are secured by a first pari passu charge over current assets of the Company and lien over import documents.

Un-audited

9.2 There is no material change in the terms and conditions of the short-term borrowings from those disclosed in note 27 to the Company's consolidated financial statements for the year ended June 30, 2023.

		Un-audited	Audited
		31 December	30 June
10	TRADE AND OTHER PAYABLES	2023	2023
	_	Rupees	Rupees
	Trade creditors	1,390,685,010	1,456,885,245
	Accrued liabilities	158,976,541	137,196,547
	Payable to Shandong Yongtai Paper Mills Limited	81,675,825	81,675,825
	Withholding tax payable	11,332,158	11,882,471
	Workers' Profit Participation Fund payable	92,950,720	81,252,116
	Workers' Welfare Fund payable	13,724,396	8,435,817
	Sales tax payables	7,513,314	46,986,499
		1.756.857.964	1.824.314.520

#### 11 CONTINGENCIES AND COMMITMENTS

#### 11.1 Contingencies

There is no significant change in the status of contingencies and commitments set out in note 31 to the Company's consolidated financial statements for the year ended June 30, 2023.

		(Un-audited)	(Audited)
		31 December	30 June
		2023	2023
11.2	Commitments	Rupees	Rupees
	In respect of letters of credit for:-		
	- Stores & spares and raw material	330,575,292	982,980,000
	Others:		
	<ul> <li>Guarantee issued by Company in favour of:</li> </ul>		
	Sui Northern Gas Pipelines Limited	62,140,000	62,140,000
	Total Parco Pakistan Limited	14,500,000	14,500,000
		407,215,292	1,059,620,000

<sup>-</sup> There has been no significant change in the commitments in respect of contracts for capital

#### ROSHAN PACKAGES LIMITED

#### NOTES TO THE CONDENSED INTERIM CONSOLIDATED FINANCIAL STATEMENTS

			Six months ended (Un-audited)		Three months ended (Un-audited)	
		Note	31 December 2023	31 December 2022	31 December 2023	31 December 2022
			Rupees	Rupees	Rupees	Rupees
12	REVENUE FROM CONTRACTS WITH CUSTOMERS	12.1	5,410,756,687	5,186,741,990	2,299,520,640	2,495,616,208

#### 12.1 Disaggregation of revenue from contracts with customers:

In the following table, revenue from contracts with customers is disaggregated by major product lines and timing of revenue recognition:

		Six months ended		Three mor	ths ended
		(Un-audited)		(Un-au	idited)
		31 December	31 December	31 December	31 December
	Note	2023	2022	2023	2022
_		Rupees	Rupees	Rupees	Rupees
Major product lines:					
- Made-to-order packaging products	12.2	5,087,644,401	4,654,487,402	2,148,034,982	2,274,886,262
- Standard packaging products		323,112,286	532,254,588	151,485,658	220,729,946
		5,410,756,687	5,186,741,990	2,299,520,640	2,495,616,208
Timing of revenue recognition:					
- Products transferred over time	12.2	5,087,644,401	4,654,487,402	2,148,034,982	2,274,886,262
- Products transferred at a point in time		323,112,286	532,254,588	151,485,658	220,729,946
·		5,410,756,687	5,186,741,990	2,299,520,640	2,495,616,208
Geographical market:					
- Pakistan	12.2	5,410,756,687	5,186,741,990	2,299,520,640	2,495,616,208

12.2 This includes unbilled revenue amounting to Rs. 24.59 million (31 December 2022: Rs. 150.83 million).

		Six mont	Six months ended		Three months ended	
		(Un-au	(Un-audited)		idited)	
		31 December	31 December	31 December	31 December	
		2023	2022	2023	2022	
13	COST OF REVENUE	Rupees	Rupees	Rupees	Rupees	
	Raw materials consumed	4,197,353,240	3,780,685,983	1,834,804,610	1,876,775,283	
	Carriage inward expenses	1,696,243	2,209,825	1,120,985	610,037	
	Packing material consumed	19,913,745	20,020,690	8,887,970	10,415,468	
	Production supplies	104,302,105	105,339,814	51,918,724	61,539,971	
	Fuel and power	252,008,759	293,257,504	114,158,855	126,189,079	
	Salaries, wages and other benefits	175,359,474	208,368,334	80,418,379	101,902,107	
	Repairs and maintenance	22,549,329	41,537,042	9,477,800	27,453,100	
	Printing and stationery	976,475	953,933	475,438	443,507	
	Insurance	2,295,521	3,156,991	1,515,230	1,979,503	
	Rent	1,613,569	713,143	1,000,453	111,078	
	Travelling and conveyance	28,543,802	27,370,428	12,566,764	14,870,891	
	Communication expenses	586,347	473,462	177,736	174,415	
	Vehicle running expenses	3,280,919	4,896,036	1,702,958	3,180,826	
	Depreciation on operating fixed assets	88,451,230	85,232,921	44,601,865	40,602,059	
	Depreciation on right of use assets	13,525,397	10,518,020	7,832,223	5,218,111	
	Others	9,079,267	10,885,753	4,370,870	6,846,217	
	Cost of goods manufactured	4,921,535,422	4,595,619,879	2,175,030,860	2,278,311,652	
	Opening stock of finished goods	94,004,882	91,454,493	84,607,966	43,104,756	
	Closing stock of finished goods	(163,026,311)	(74,246,348)	(163,026,311)	(74,246,348)	
	-	(69,021,429)	17,208,145	(78,418,345)	(31,141,592)	
		4,852,513,993	4,612,828,024	2,096,612,515	2,247,170,060	

#### NOTES TO THE CONDENSED INTERIM CONSOLIDATED FINANCIAL STATEMENTS

#### 14 EARNINGS PER SHARE - BASIC AND DILUTED

Basic and diluted earnings per share are same because the Group has not issued any convertible bonds, convertible preference shares, options, warrants or employee share options. Thus, earnings per share of the Group are as follows:

		Six mont	Six months ended		ths ended	
		(Un-au	(Un-audited)		dited)	
		31 December 2023			31 December 2022	
Profit attributable to owners of the Holding Company	Rupees	21,784,969	23,476,622	(41,852,523)	(8,917,663)	
Weighted-average number of ordinary shares	Number	141,900,000	141,900,000	141,900,000	141,900,000	
Basic earnings per share	Rupees	0.15	0.17	(0.29)	(0.06)	

#### 15 CASH AND CASH EQUIVALENTS

The figures of cash and bank balances reconcile to the amount of cash and cash equivalents shown in the condensed interim consolidated statement of cash flows at reporting date as follows:

		Un-audited	Un-audited
		31 December	31 December
	Note	2023	2022
	·	Rupees	Rupees
Short term investments		310,088,550	-
Cash and bank balances		358,578,285	782,192,451
Short term borrowings - running finance	9	(102,170,830)	(191,119,933)
		566,496,005	591,072,518

#### 16 TRANSACTIONS WITH RELATED PARTIES

The Group's related parties consist of its associated undertakings, directors and key management personnel and their associates. The Group in the normal course of business carries out transactions with various related parties. Significant transactions with related parties have been disclosed in the respective notes to these condensed interim consolidated financial statements other than the following:

			(Un-audited) Six months ended		(Un-audited)		
		_			Three months ended		
		-	31 December 2023	31 December 2022	31 December 2023	31 December 2022	
Relationship with the Company	Name of related party	Nature of Transactions	Rupees	Rupees	Rupees	Rupees	
Associated		Markup accrued on long term lo	oan -	11,562,024		6,042,260	
undertaking	Rochan Enterprises	Sale of packaging material	-	-	-	-	
undertaking		Receipts during the period	-	3,188,237	-	3,188,237	
Associated undertaking	Al Finder's Franchisco	Sale of packaging material	16,196,806	11,338,822	14,157,235	11,338,822	
·	Al-Firdusi Exporters	Receipts during the period	2,361,268	8,980,675	-	8,980,675	
		Trade debts	19,005,136	3,865,400	19,005,136	3,865,400	
A		Receipts during the period	1,000,000	-	1,000,000	-	
Associated		Sale of packaging material	2,174,866	-	1,819,125	-	
undertaking by virtue of	Sehat Medical Devices	Trade debts	16,994,152	-	16,994,152	-	
common	(Private) Limited	Supplies Received	33,771,201	-	-	-	
directorship		Prepayment made against	10,720,731		10,720,731	-	

#### 17 FINANCIAL RISK MANAGEMENT

The Company's activities expose it to a variety of financial risks: market risk (including currency risk, interest rate risk, and other price risk), credit risk and liquidity risk. These condensed interim consolidated financial statements do not include all financial risk management information and disclosures required in the annual financial statements, and should be read in conjunction with the Company's financial statements for the year ended 30 June 2023.

There have been no changes in the risk management department or in any risk management policies since the year ended 30 June

#### 18 FAIR VALUE OF FINANCIAL INSTRUMENTS

There is no change in the nature and corresponding hierarchies of fair valuation levels of financial instruments from those as disclosed

#### 19 CORRESPONDING FIGURES

In order to comply with the requirements of International Accounting Standard 34 - 'Interim Financial Reporting', the condensed interim consolidated statement of financial position has been compared with the balances of annual audited consolidated financial statements of preceding financial year, whereas, the condensed interim consolidated statement of comprehensive income, condensed interim consolidated statement of changes in equity and condensed interim consolidated statement of cash flows have been compared with the amounts/balances of comparable period of immediately preceding financial year.

20 GENERAL
20.1 Figures have been rounded off to the nearest rupee.
20.2 These condensed interim financial statements have been approved by the Board of Directors of the Company and authorized for issue on \_\_\_\_29 February, 2024 \_\_\_\_.

Chief Executive

Director