

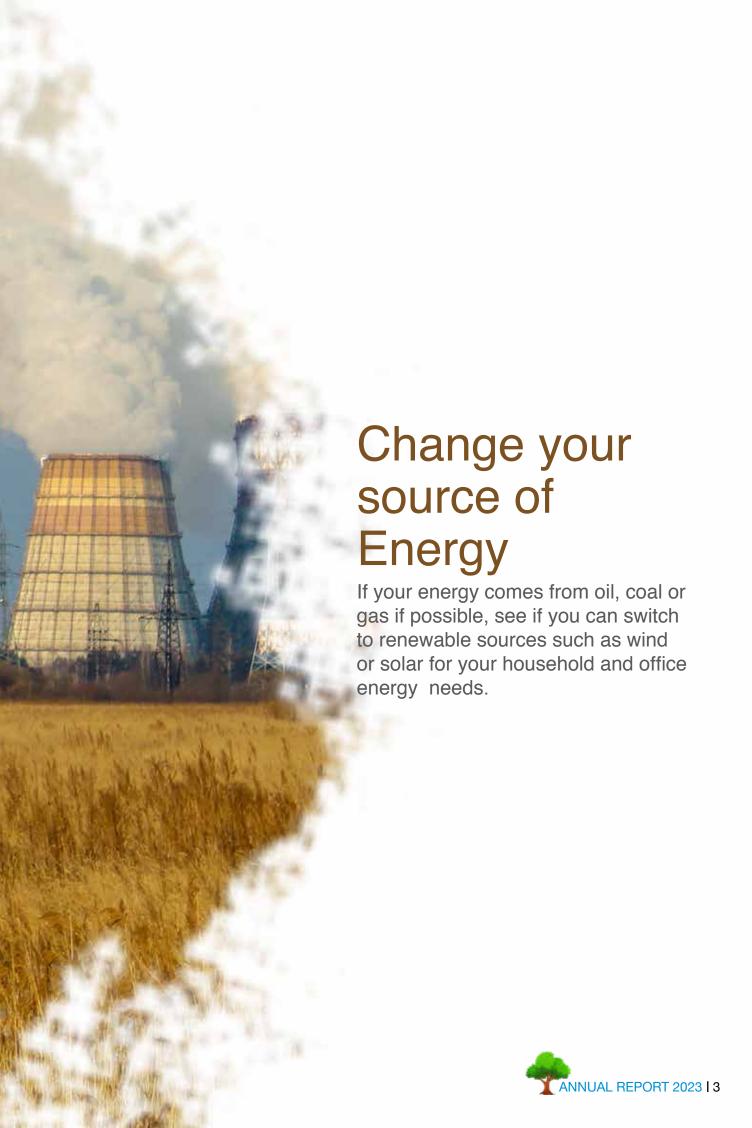


# Introduction

Climate change refers to long-term shifts in temperatures and weather patterns. Such shifts can be natural, due to changes in the sun's activity or large volcanic eruptions. But since the 1800s, human activities have been the main driver of climate change, primarily due to the burning of fossil fuels like coal, oil and gas.

Energy, industry, transport, buildings, agriculture and land use are among the main sectors causing greenhouse gases.

















# Sea Level Rise

As the Earth heats up, sea levels rise because warmer water takes up more room than colder water, a process known as thermal expansion. Melting glaciers compound the problem by dumping even more fresh water into the oceans. Rising seas threaten to inundate low-lying areas and islands, threaten dense coastal populations, erode shorelines, damage property and destroy ecosystems such as mangroves and wetlands that protect coasts against storms.





# Human Health

The impacts of climate change on health will depend on many factors, including the effectiveness of a community's public health and safety systems to address or prepare for the risk and the behaviour, age, gender, and economic status of individuals affected. Impacts will likely vary by region, the sensitivity of populations, the extent and length of exposure to climate change impacts, and society's ability to adapt to:

- More heat related illnesses and deaths
- Increased respiratory symptoms
- Increased bacterial infections
- Increased probability of more infectious diseases
- Malnutrition and food poisoning
- Increased mental illnesses





# Water Resources

There are four main factors of worsening water situation.

Population growth: It is expected to rise from the present 6.5 billion to 8.9 billion by 2050. Water use has been growing at more than twice the rate of population increase in the last century, and, although there is no global water scarcity as such, an increasing number of regions are chronically short of water.

Increased urbanization: This will focus on the demand for water among a more concentrated population. Asian cities alone are expected to grow by 1 billion people in the next 20 years.

High level of consumption: As the world becomes more developed, the amount of domestic water used by each person is expected to rise significantly.

**Resources of freshwater:** These will disappear as climate change increases.

# **About Cover**

Preserve the Earth: A Call to Action

The Earth, our home and the only planet with life in the solar system is facing unprecedented challenges that threaten its delicate balance, ecosystem and the well-being of all forms of life. From climate change and deforestation to pollution and loss of biodiversity, the signs of environmental degradation are undeniable. However, there is still hope. By taking concerted and immediate action, we can preserve the Earth for current and future generations. Dedicated focus on sustainable practices by the corporates and industries can help to ensure this preservation, resulting in a healthy and thriving planet for our generations to come. Preserving the Earth requires collective action and a commitment to sustainable living.

By addressing climate change, protecting biodiversity, promoting sustainable development and fostering environmental education and awareness, we can create a brighter future for our planet and all its inhabitants. Let us act now, for the Earth's sake and for the generations yet to come.

"If you plan for a year, plant a seed. If for ten years, plant a tree. If for 100 years, teach the people. When you sow a seed once, you will reap a single harvest. When you teach the people, you will reap a hundred harvests."

There are enormous opportunities for us to play a critical role in the transition to a sustainable, climatesafe future by acting as a catalyst to help.

friendly and environmentally safe industry. Clean air, water, food and neighborhoods are the rights of all citizens.

**Syed Babar Ali** 

**Syed Hyder Ali** 

Sveda Henna Babar Ali



#### **PEOPLE**

Our people represent the essence of who we are as a company. At Packages Group, we celebrate our purpose driven culture and the people who live it every day. Our people thrive on delivering value to our customers, suppliers, partners and the communities where we live and work, as well as to one another.

Our people are our greatest asset. We encourage innovation and we offer skills development and challenging work opportunities that advance people's careers.



#### **PLANET**

At Packages Group, we are committed to practicing environmental responsibility and adhering to sustainable practices in our operations as we seek to fulfill our mission of "Creating a Better Tomorrow". We aim to be a leader in environmental responsibility in our sector to help preserve the planet for our communities and future generations, as well as protect our long-term future as a business. We at Packages Group respect the environment and are aware of our corporate environmental responsibility.



#### **PROSPERITY**

Whilst Sustainability is not possible without prosperity, profitability should be achieved in a way that is harmonious with the principles of Sustainability – to operate responsibly! It is this belief that has helped us create a rich legacy of shared value in the last 67 years and we envision to enable prosperity in the coming years through our deeply focused business strategies aimed at creating long-term value for ourselves as well as all our stakeholders.





# **(**)

Company Information	18
About Us and Our Business	20
Vision & Mission Statement	21
Code of Conduct	24
Organizational Structure	29
Group Structure	30
Group Leadership	32
Historical Overview	34
Milestones	38
Products of our Group Companies	40
Significant Changes from Prior Year	41
Significant Factors affecting the External Environment	42
Geographical Presence	44
Key Performance Indicators	45
Awards and Certifications	46
Major Events	48
Risks and Opportunities	50
Risk Management Policy	52
Related Party Transactions Policy	53
Information and Technology Policy	56
Sustainability Policy	58
Sustainability Actions and Drives	60
Enviornment Health and Safety	68
Stakeholders' Relationship and Engagement	72
Governance Framework	75

Report of Audit Committee	92	Consolidated Statement of Comprehensive Income	195
Independent Auditors' Review Report on	0.4	Consolidated Statement of Changes in Equity	196
Statement of Compliance	94	Consolidated Statement of Cash Flows	197
Statement of Compliance with Code of Corporate of Governance	95	Notes to and Forming Part of Consolidated Financial Statements	198
Six Years at a Glance	97	Shareholders' Information	303
Horizontal and Vertical Analysis	98	Pattern of Shareholding	306
Value Added and its Distribution	103	Details of Shareholdings	308
Sources and Applications of Funds	104	Notice of 69th Annual General Meeting – English	311
Uncosolidated Financial Statements		Proxy Form – English	315
Chairman's Review	108	Proxy Form – Urdu	316
Directors' Report to the Shareholders on Unconsolidated Financial Statements – English	109	Electronic Dividend Credit Mandate Form – English	317
•	100	Electronic Dividend Credit Mandate Form – Urdu	318
Independent Auditors' Report on Unconsolidated Financial Statements	115	Request Form for Transmission of	0.10
Unconsolidated Statement of Financial Position	120	Annual Report and Notices – English	319
Unconsolidated Statement of Profit or Loss	122	Request Form for Transmission of Annual Report and Notices – Urdu	320
Unconsolidated Statement of Comprehensive Income	123	Notice of Annual General Meeting – Urdu	324
Unconsolidated Statement of Changes in Equity	124	Directors' Report to the Shareholders on	
Unconsolidated Statement of Cash Flows	125	Unconsolidated Financial Statements - Urdu	328
Notes to and Forming Part of Unconsolidated Financial Statements	126	Directors' Report to the Shareholder on Consolidated Financial Statements – Urdu	330
Consolidated Financial Statements			
Directors' Report to the Shareholders on Consolidated Financial Statements – English	184		
Independent Auditors' Report on Consolidated Financial Statements	187		
Consolidated Statement of Financial Position	192		
Consolidated Statement of Profit or Loss	194		

# **Company Information**

#### **Board of Directors\***

Mr. Towfiq Habib Chinoy

(Chairman & Non-Executive Director)

Syed Hyder Ali

(Executive Director)

**Syed Shahid Ali** 

(Non-Executive Director)

Mr. Hasan Askari

(Independent Director)

Mr. Atif Aslam Bajwa

(Non-Executive Director)

Ms. Saba Kamal

(Independent Director)

Mr. Tariq Iqbal Khan

(Non-Executive Director)

Syed Aslam Mehdi

(Executive Director)

Mr. Josef Meinrad Mueller

(Non-Executive Director)

Mr. Irfan Mustafa\*\*

(Independent Director)

Mr. Osman Khalid Waheed\*\*

(Independent Director)

#### **Audit Committee**

Mr. Hasan Askari
Syed Shahid Ali
Member
Mr. Atif Aslam Bajwa
Mr. Tariq Iqbal Khan
Member
Mr. Osman Khalid Waheed
Mr. Soban Waqar

Chairman
Member
Member
Member
Secretary

#### **Human Resource and Remuneration Committee**

Ms. Saba Kamal

Syed Hyder Ali

Mr. Atif Aslam Bajwa

Mr. Towfiq Habib Chinoy

Mr. Josef Meinrad Mueller

Mr. Osman Khalid Waheed

Mr. Jawad Gilani

Chairperson

Member

Member

Member

Secretary

#### **IT & Digitalization Committee**

Ms. Saba Kamal Chairperson
Mr. Atif Aslam Bajwa Member
Mr. Osman Khalid Waheed Member
Mr. Faizan Mahmood Secretary

#### **Executive Committee**

Syed Hyder Ali Chairman
Syed Aslam Mehdi Member
Ms. Igra Sajjad Secretary

#### **Advisor to the Board**

**Syed Babar Ali** 

#### **Chief Executive Officer and Managing Director**

Syed Hyder Ali

#### **Chief Financial Officer**

Mr. Khurram Raza Bakhtayari

#### **Company Secretary**

Ms. Iqra Sajjad

#### **Rating Agency**

**PACRA** 

#### **Company Credit Rating**

Long-Term: AA+ Short-Term: A1+

<sup>\*\*</sup>Mr. Irfan Mustafa resigned on 25 August 2023 and Mr. Osman Khalid Waheed joined the Board of Directors of the Company on 30 October 2023 as an Independent Director in his place.



<sup>\*</sup>In alphabetical order by last name

#### **Auditors**

**A.F. Ferguson & Co.**Chartered Accountants

#### **Legal Advisors**

Hassan & Hassan (Advocates) - Lahore Orr, Dignam & Co. – Karachi

#### **Share Registrar**

FAMCO Share Registration Services (Pvt.) Limited

8-F, Next to Hotel Faran, Nursery Block 6, P.E.C.H.S. Shahrah-e-Faisal Karachi - 75400 PABX: (021) 34380101-5, 34384621-3

Fax: (021) 34380106

Email: info.shares@famcosrs.com.pk

#### **Handling Desk for Shareholders' Affairs**

(Corporate Secretarial & Affairs Department)

Mr. Ubaid Hussain / Ms. Suman Kishore
Tel: (021) 35874047-49 Ext: 237/233

Email: shares.desk@packages.com.pk

(Share Registrar)
Mr. Muhammad Taha
Tel: (021) 34380101-5

Fax: (021) 34380106

Email: info.shares@famcosrs.com.pk

#### **Bankers & Lenders**

Allied Bank Limited
Habib Bank Limited
MCB Bank Limited
Standard Chartered Bank (Pakistan) Limited
Citibank N.A.
Bank Al-Habib Limited
Habib Metropolitan Bank Limited
JS Bank Limited
International Finance Corporation (IFC)

#### Offices

#### **Registered Office**

4th Floor, The Forum Suite No. 416 - 422, G-20, Block 9 Khayaban-e-Jami, Clifton Karachi - 75600, Pakistan PABX: (021) 35874047-49 Fax: (021) 35860251

#### **Head Office**

Shahrah-e-Roomi, P.O. Amer Sidhu Lahore - 54760, Pakistan PABX: (042) 35811541-46 Fax: (042) 35811195

#### **Web Presence**

www.packages.com.pk



# About Us and Our Business

Packages Limited was founded in 1956 with a promise! The promise to create a better tomorrow for our people, our planet and prosperity for everyone. Inspired by these principles, today Packages Group is one of Pakistan's leading business conglomerates. Given the extent of our businesses, ensuring a sustainable operating environment is our top priority. All of Packages Group's companies are aligned with the core values of Care, Respect, Lead, Honesty and Courage and have come together to create one of the leading examples of sustainability sensitivity in Pakistan.

The Company is listed at the Pakistan Stock Exchange Limited since 1965. Packages Limited is an investment holding company having investment in numerous subsidiaries, joint ventures and other companies engaged in various business including packaging materials, tissue and consumer products, industrial inks, papers & paperboard products, pharmaceutical products, biaxially oriented polypropylene and cast polypropylene films, calcium carbonate products, life & general insurance, power generation, real estate and corn starch.



# **Vision**

Position ourselves to be a regional player of quality packaging and consumer products

Improve on contemporary measures including cost, quality, service, speed of delivery and mobilization

Keep investing in technology, systems and human resource to effectively meet the challenges every new dawn brings

Develop relationships with all our stakeholders based on sustainable cooperation, upholding ethical values, which the shareholders, management and employees represent and continuously strive for

# Mission Statement

To be a leader in the markets we serve by providing quality products and superior service to our customers, while learning from their feedback to set even higher standards for our products

To be a Company that continuously enhances its superior technological competence to provide innovative solutions to customer needs

To be a Company that attracts and retains outstanding people by creating a culture that fosters openness and innovation, promotes individual growth and rewards initiative and performance

To be a Company which combines its people, technology, management systems and market opportunities to achieve profitable growth while providing fair returns to its investors

To be a Company that endeavors to set the highest standards in corporate ethics in serving the society

# CODE OF CODE OF CONDUCT

The way we do business.



#### **VALUE**

# PEOPLE EXPECTATIONS

# LEADERSHIP EXPECTATIONS



CARE



**RESPECT** 



LEAD



HONESTY



COURAGE



We expect our leaders to maximize our present and seize the future; the underlying leadership philosophy for us is the "Care & Growth" model.



re-gain the business we loose, if we keep the trust.



forms core of the Packages group, which is the foundation of our success along with care, respect, leadership and courage.



To be honest, sincere and truthful towards the organization and your colleagues in adversity, even if it is detrimental to your personal agenda.



In today's
times, business
strategy and
business ethics
cannot be separated
from each other. We
must emphasize on
ethics rather
than rules.





Syeda Henna Babar Ali

Khurram Raza Bakhtayari

# Our Values

Values are reasons which we regard as higher than our self-interests.



# Code of Conduct

Packages Group has built a reputation for conducting its business with integrity, in accordance with highest standards of ethical behavior and in compliance with the laws and regulations that govern our business. This reputation is among our most valuable assets and ultimately depends upon the individual actions of each of our employees.

Packages Group's Code of Conduct has been prepared to assist each of us in our efforts to not only maintain but enhance this reputation. It provides guidance for business conduct in a number of areas and refers to more detailed corporate policies for further direction.

The adherence of all employees to highest standards of integrity and ethical behavior is mandatory and benefits all stakeholders which includes customers, communities, shareholders and ourselves.

All Group Companies carefully checks for compliance with the Code of Conduct by providing suitable information, prevention and control tools and ensuring transparency in all transactions and behaviors by taking corrective measures, if and as required.

Packages Code of Conduct applies to all Packages Group companies, employees, business partners, suppliers, vendors, financial advisers, agents, affiliates, and others who act for us within all sectors, regions, areas and functions.

#### **CARE**

Fairness and Consideration are integral to our Culture

- We provide care through empathy, fairness, trust and openness.
- We care for the communities in which we exist; we are conscious of the impact of our activities on our environment.
- We strive to improve our lives and the lives of others; we care for and grow people.
- We care for all our customers; we succeed when our customer succeeds!

#### **Environment, Health and Safety**

We continually improve our environmental performance. To achieve continual improvements in our environmental performance, we need to understand the potential environmental impacts of all our operations and activities, set improvement targets, take the necessary steps to reach these targets and monitor our progress. It is important that everyone should understand their own roles and responsibilities with respect to environmental issues, in order to make the right decisions. All employees

should promote resource conservation and minimize waste of paper and other resources.

#### **HONESTY**

Truthfulness, integrity and trust form the backbone of all our activities.

Our actions are ethical and credible. We ensure transparency and fairness in all our dealings.

- We are respectful in our interactions with others and maintain the highest moral standards even in the most difficult situations.
- Our commitment to honesty is evident in our appreciation and welcoming attitude towards candid feedback.
- We remain truthful with ourselves, our people, our organization, our customers and our community in all of our dealings.

#### **Responsible Business**

We comply with all applicable local, national and international laws, regulations and voluntary commitments wherever we do business.

- We conduct business transactions with the best interests of Packages Group and community in mind.
- We show zero tolerance for corrupt activities of any kind, either in our own operations or when we work with partners.
- We support free and fair competition by never becoming involved in price-fixing, market sharing or other anti-competitive practices.
- We take care of the company's valuable property and safeguard confidential information.
- We communicate with our stakeholders in a clear manner.
- We listen to all our stakeholders and seek to engage with them constructively.

# Ethics, Transparency, Fairness and Professionalism

In conducting business, Packages Group is inspired by and complies with the principles of loyalty, fairness, transparency and efficiency.

Any action, transaction and negotiation performed and generally, the conduct of all employees in the performance of their duties is inspired by the highest principles of fairness, completeness and transparency of information, clarity and truthfulness of all accounting documents, in compliance with the applicable laws in force and internal regulations.

Bribes, illegitimate favors, request for personal benefits of oneself or others, either directly or through third parties, are prohibited without any exception.

#### Conflict of Interest

Packages Group expects all employees to be free from actual or potential conflicts of interest.

A conflict of interest occurs whenever the prospect of direct or indirect personal gain may influence or appear to influence an employee judgment or actions while conducting the business in which employee has a prime responsibility towards the Company and is expected to avoid activities or transactions that clash directly with the interest of the Company. Such situations could arise in a number of ways.

#### Confidentiality

Employees shall not keep or make copies of correspondence, documents, records, list of clients or customers without prior approval of the Head of Department. An employee shall not disclose or reveal any information on behalf of the Company to print or electronic media as well as any other information medium, unless he/she is authorized to do so.

All copies of correspondence, documents, records, list of clients or customers, shall be surrendered to the Company when an individual leaves the Company's employment or is no longer affiliated or connected with the Company.

The Company information and records should be kept within the Company premises and on approved company devices e.g. laptops. Unpublished information may be disclosed to external organization or individual only on "need-to-know" basis upon explicit management approval.

#### Corruption

We show zero tolerance for any kind of corrupt activities.

Taking or giving bribes is strictly prohibited in our Group companies. We comply vigorously, with the relevant anti-bribery laws. It is also our policy to require all our stake holders working for, or representing, any of the Packages Group Companies, in any capacity, including business partner, suppliers, vendors, consultants, financial advisers, agents, to comply with these laws and practices.

It is also important to remember that offering or accepting gifts, hospitality, or expense payments is prohibited if they are of unreasonably high value more than Rs 5,000 (this amount to be reviewed every year) or could inappropriately affect business transactions

Any gift or hospitality which is of greater value and can potentially impact the business dealings, should be immediately reported to supervisor, Head of internal audit and surrendered to HR for appropriate action.

#### **Professional Relationships**

Every employee of Packages Group needs to maintain a professional relationship with suppliers, customers and other stakeholders. They need to ensure that Packages Group inculcates the value of professionalism in all its subsidiaries and among its employees. So, all employees working in the Packages Group dealing directly with suppliers and customers need to make sure that professional relationship is prior to any personal interest of employee. Being in business everyone has to ensure their professional commitment and reputation of the group.

#### **Anti-Fraud Policy**

Packages Group is committed to the highest possible standards of openness, transparency and accountability in all its affairs. The intent is to promote a culture of honesty and opposition to fraud in all its forms.

Fraud in all its forms is wrong and is unacceptable to the Group. All stakeholders must carry out their activities/business in such a way that it prevents fraud from occurring.

All reported instances of fraud including the identity of those providing information will be kept confidential in order to conduct an appropriate, fair and thorough investigation.

Packages Internal Audit department is authorized to blacklist any vendor, service provider, customer, contractor, agency, distributor etc. who are convicted of fraud under this policy.

#### Responsibility for Prevention and Detection

All employees are responsible for prevention and detection of fraud, misappropriation and other irregularities.

# Dealings in Securities/Shares and Insider Trading

Packages Group employee shall not trade or pass on inside information at any time to any other person, inside or outside Packages Group. Inside information refers to the information about Packages Group, its business, or other companies with which Packages Group is doing business or negotiating, that is not generally known to the public, but would likely, if known generally, affect the price of a company's shares or influence a person's investment decisions.

Packages Group employee should not pass on inside information at any time to any other person or encourage another person to deal in shares of its listed group companies on the basis of such information, even if the employee does not gain directly from the arrangement.

Packages Group employee should be aware of and comply with any local laws and regulations governing share dealings.

#### **COURAGE**

#### Whistle blow

Packages Group is committed to highest standards of ethical, moral and legal business conduct. In line with this commitment and the Group's commitment to open communication, there is a whistle blowing policy which aims to provide an avenue for employees to raise concerns with reassurance that they will be protected from reprisals or victimization for whistle blowing.

The types of issues which can be reported under this policy include but are not limited to:

- Breach of the Code of Conduct;
- Corruption and bribery;
- Harassment;
- Misappropriation of financial data/reports;
- Misuse of company's assets;
- Violation of applicable laws and regulations;
- Actions raising safety, security, and environmental concerns;
- Damage to company's reputation or business; and
- Disrespect and/or discrimination of employees on the basis of race, color, gender, ethnicity, age, nationality, ancestry, religion, physical/ mental disability or marital status.

**Note:** Complainants have the right to raise complaint anonymously but they are encouraged to include contact information which would be useful during investigation. Confidentiality and protection of complainant's identity would be ensured. Internal Audit Department may involve/consult relevant departments for investigation of the complaint.

#### Complaint Reporting and Investigation Procedure

 Any employee, contractor or stakeholder who believes that he/she has been a victim of discrimination, harassment, or becomes aware of any activity which is not in the best interests of the company or breaches the Code of Conduct or law should immediately report the issue. Confidentiality of all complaints would be ensured and appropriate remedial action would be taken after thorough verification/investigation of underlying facts and details.

- All personnel reporting must ensure confidentiality of the information and must not share or spread any unsubstantiated/false claims. Spreading false claims could result in disciplinary action against such personnel.
- Whistle blowing complaints can be raised through communication means mentioned in the respective whistle blowing policy or by directly approaching the Head of Internal Audit of respective company or send email to respective company whistle blowing email address.

#### **RESPECT**

#### **Equal Opportunity Employer**

Packages Group recognizes the value of striving for a balanced work force and is committed to the principles of equal opportunity, equality of treatment and creating a dynamic environment where diversity is valued as a source of enrichment and opportunity. All phases of the employment relationship including recruitment, hiring, training, promotion, compensation, benefits, transfers, layoffs and leaves of absence will be carried out by all managers without regard to any race, color, religion, gender, age, ethnicity, national origin or disability.

#### Abuse of Alcohol or Drugs and Gambling

All employees shall personally contribute to promoting and maintaining a climate of common respect in the workplace. Particular attention should be paid to respect the feelings of others.

No employee in Packages Group shall work under the effect of alcohol or drugs, or substances with similar effect.

#### **Workplace Harassment**

We believe that it is the right of every employee at Packages Group to work in a dignified environment. To achieve this and to promote a harmonized work culture, we provide equal opportunities for development and growth regardless of gender, race, color, creed or religion.

'Harassment' means any unwelcome sexual advance, request for sexual favors or other verbal or written communication or physical conduct of a sexual nature, or sexually demeaning attitudes, causing interference with work performance or creating an intimidating, hostile or offensive work environment, or an attempt to punish the complainant for refusal to comply to such a request or is made a condition for employment. Its scope covers both male and female employees.



# There are three significant manifestations of harassment in the work environment

#### a) Abuse of Authority:

A demand by a person in authority, such as a supervisor, for sexual favors in order for the complainant to keep or obtain certain job benefits, be it a wage increase, a promotion, training opportunity, a transfer or the job itself.

#### b) Creating a Hostile Environment

Any unwelcome sexual advance, request for sexual favors or other verbal or physical conduct of a sexual nature, which interferes with an individual's work performance or creates an intimidating, hostile, abusive or offensive work environment. The typical hostile environment claim, in general, requires finding of a pattern of offensive conduct, however, in cases where the harassment is particularly severe, such as in cases involving physical contact, a single offensive incident will constitute a violation.

#### c) Retaliation

The refusal to grant a sexual favor can result in retaliation, which may include limiting the employee's options for future promotions or training, distorting the evaluation reports, generating gossip against the employee or other ways of limiting access to his/her rights. Such behavior is also a part of the harassment.

#### Process for filing a complaint

- The employee (the victim) shall raise complaint in accordance with the Anti-Harassment Policy of the respective group company. The complainant may wish to discuss the case with immediate supervisor for guidance in this regard.
- 2. The Chief Anti-Harassment Officer (CAHO), usually HR Head of respective company, will study the complaint in detail and determine if the complaint comes under the purview of the Anti-Harassment Policy. In case if the complaint is outside the purview of the Anti-Harassment Policy, the complainant would be informed accordingly by giving reason(s). In case the complaint is found to be under the purview of the Anti-Harassment Policy, the CAHO will then forward the compliant to Special Inquiry Committee established for this purpose. During this course, the CAHO may contact the complainant by phone or may require the complainant to meet in person, so that the details of the complaint can be further clarified.
- 3. In order to block the implication of the misuse of this Policy, the basic requirement for the implementation of its clauses and for formal undertaking of an inquiry, the following two conditions are hereby kept as pre-requisites:

- All allegations must either have at least one witness, or in case of no witness, any other written or recorded or pictorial evidence or in case of no such evidence to support the allegations, at least circumstantial evidence or an inference based on incidental logic and reasoning.
- The complainant shall declare and disclose her/his full name and correct identity, at the time of filing of the complaint, which will be kept confidential at all times.
- 4. No anonymous or conditional complaint shall be entertained.
- All complaints shall be reported and investigated in accordance with this policy and any other applicable laws and regulations on harassment.

# Furthermore, harassment can occur in a variety of circumstances such as

- Advances, propositions, suggestions or pressure for social activities outside of work, where it has been made clear that these are unwelcome.
- Conduct which is discriminatory, intimidatory, physically or verbally abusive, including the display of explicit material, humor or comments of a sexual or racial nature or related to a person's abilities or disabilities whether directed specifically at any particular individual or not.
- Spreading malicious rumors or insulting someone by word or behavior (particularly on the grounds of age, race, sex, disability, sexual orientation and religion or belief).
- · Unfair treatment or misuse of power and position.
- Making threats or comments about job security without foundation.

#### **Email, Computers and Network Security**

All employees must follow the Group's policy to limit internet access to official business during work.

Activities that compromise network security are strictly forbidden. The disclosure of system IDs, passwords or information which can cause penetration into our network and security framework, is also not allowed. Employees shall not place Company material (copyrighted software, internal correspondence, etc.) on any publicly accessible computer without prior permission.

The Company reserves the right to inspect the computer system of any employee of Packages Group for violations of this policy.

## Protection of Company's Assets and Proprietary Information

Packages Group's physical and intangible assets, as well as its proprietary information are the key to the Packages Group's success. They should be used only to achieve business goals and should be protected to preserve their value. Any use of Group Company's assets or proprietary information by any employee in other business or personal activities is forbidden.

All Group employees are responsible for the security and proper use of the Company's physical and intangible assets under their control and of thirdparty assets in their care.

#### **LEAD**

# Public Activities and Relationships with Stakeholders

Agreements with all our stake holders working for any of Packages Group Company in any capacity including business partner, suppliers, vendors, financial adviser, agents or consultants shall clearly specify the services to be performed for the Company, the amount to be paid, and all other relevant terms and conditions. All payments and transactions shall be supported by documents.

Relationships and dealings with Government officials, external agencies, parties and individuals at all times should be such that the Company's integrity and its reputation shall not be damaged, if details of the relationships or dealings were to become public knowledge. Payment of any nature to government officials for any reason whatsoever is strictly prohibited. Furthermore, no employee of Packages Group shall support any political party or contribute to the funds of the groups whose activities are intended to promote any party interests.

Due care should be taken while discussing the Company performances or plans with outsiders. Any Group employee having questions on how to comply with this requirement should seek guidance and advice from the respective supervisor.

#### **Code of Conduct Compliance**

Packages Group enforces its Code of Conduct by investigating any reports of mis-conduct or rules being broken. Where infringements are proven, actions will be taken to prevent this happening again.

This process will be full and fair for everyone involved. We will ensure confidentiality for anyone reporting violations. Those reporting potential wrongdoings in good faith will not be fired, suspended or discriminated against. Correspondingly, action will not be taken against anyone accused of wrongdoing before an accusation has been duly investigated.

If it is established that the Code of Conduct has been broken, Packages Group may take disciplinary action and in serious cases even terminate employment agreements.

#### **Code of Conduct for Partners**

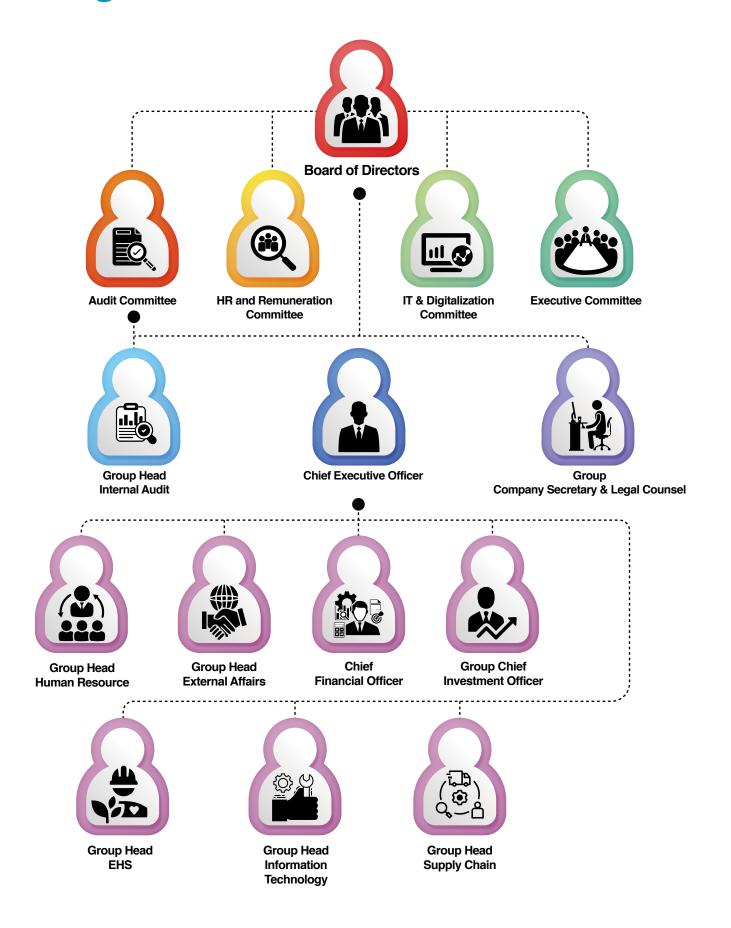
We also require all agents, consultants, vendors and business partners who work on behalf of Packages Group to comply with the same laws and practices that defines our conduct and how we do business (including Packages Group sustainability requirements for suppliers).

#### Whom to Report

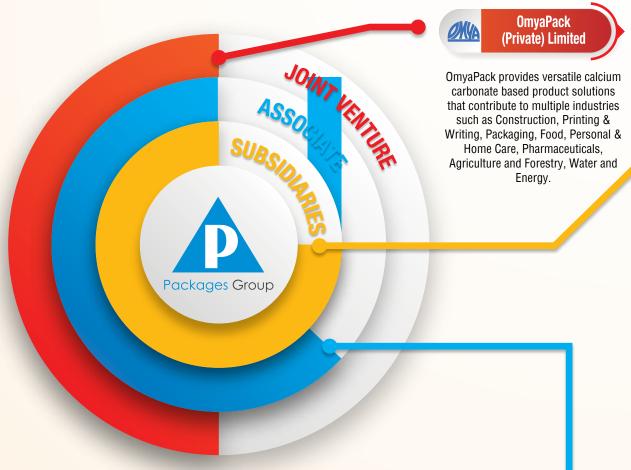
If you see or suspect misconduct, make a report immediately. We encourage you to speak directly to your own supervisor. You can also report your concerns anonymously in confidentiality through whistle blowing channel.



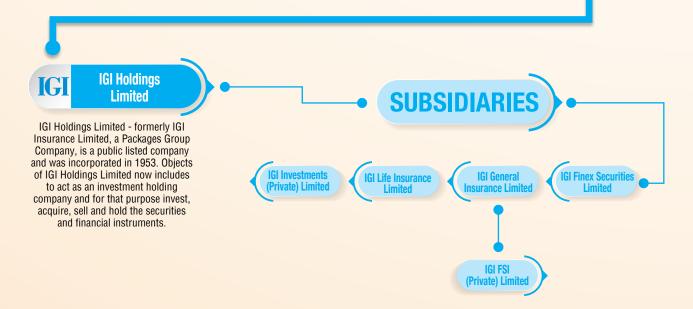
# Organizational Structure



# **Group Structure**



Packages Limited was established in 1956 as a joint venture between Ali Group of Pakistan and Akerlund & Rausing of Sweden, to convert paper and paperboard into packaging for consumer industry. Over the years, Packages Limited continued to enhance its facilities to meet the growing demand of packaging products and in the year 2019, its BOD approved the internal restructuring to develop operating synergies across businesses and managing operations in a focused manner while streamlining the ownership structure. Since then it is operating as a holding investment company, managing its investments in numerous subsidiaries, associates and joint ventures, engaged in various businesses.





#### Packages Convertors Limited

Subsequent to internal restructuring in 2019-20, Packages Limited transferred its manufacturing businesses including folding cartons, flexible packaging, consumer product etc. to Packages Convertors Limited (PCL), its wholly owned subsidiary. PCL is principally engaged in the manufacture and sale of packaging materials, tissue and personal hygiene products.



#### Bulleh-Shah Packaging (Private) Limited

Bulleh Shah Packaging (BSP), aims to provide responsible packaging solutions for brands in Pakistan. BSP is leading the market of corrugated packaging together with being the largest renewable packaging facility and the only liquid packaging board providing facility throughout the nation.



#### Hoechst Pakistan Limited

Hoechst Pakistan Limited is a public limited Company incorporated in Pakistan under the repealed Companies Act, 1913 (Now the Companies Act, 2017). The Company is engaged in the manufacturing, selling, and trading of pharmaceuticals and related products. The Company has changed its name from Sanofi-Aventis Pakistan Limited to Hoechst Pakistan Limited.



#### Packages Real Estate (Private) Limited

Packages Mall is one of the latest ventures of Packages Real Estate. The Mall has been designed on international standards by a team of foreign and local professionals. Packages Mall has rapidly risen since its inception in 2017 to become the new home of entertainment where Lahore comes to shop.



#### Tri-Pack Films Limited

Tri-Pack Films Limited (Tri-Pack) was a joint venture between Packages Limited and Mitsubishi Corporation of Japan. In 2022, Packages Limited acquired 19.33% equity of Tri-Pack from Mitsubishi Corporation and now holds 69.26% shareholding. It is principally engaged in the manufacturing and sale of Biaxially Oriented Polypropylene and Cast Polypropylene films.



#### Starch Pack (Private) Limited

Starch Pack (Private) Limited is a wholly owned subsidiary of Packages Limited and is principally engaged in the manufacture and sale of corn based starch products, its derivatives, by-products and trading of corn.

#### Packages Investments Limited

Packages Investments Limited is in setup phase and will start its operation whereby the principal activity of the company will be to hold investments in various companies.



# Packages Power (Private) Limited

Packages Power (Private) Limited is a wholly owned subsidiary of Packages Limited formed for the purpose of setting up a 3.1 MW hydropower project as advertised by the Punjab Power Development Board (PPDB).

# Packages Trading FZCO

Packages Trading FZCO has been incorporated under the Dubai Integrated Economic Zones Authority Implementing Regulations, 2022, and registered with Dubai Integrated Economic Zones Authority. It is a wholly-owned subsidiary of Packages Limited and is primarily engaged in commercial trading with import, export, distribution, and warehousing as its ancillary activities.

#### **DIC Pakistan Limited**

DIC Pakistan Limited is the leading

manufacturer of quality printing inks

in Pakistan as a joint venture company

between Packages and DIC Asia

Pacific (Formerly Dainippon Ink &

Chemicals) of Singapore.



# PIL

# Packages Lanka (Private) Limited

Established in 1998 as a subsidiary of Packages Ltd, Pakistan, Packages Lanka (Pvt) Ltd is a leading manufacturer of laminated, printed/unprinted flexible packaging for consumer products by placing it as a market leader in Sri Lanka. Since its inception it has grown to become one of the leading packaging companies in Sri Lanka equipped with latest state-of-the-art European machinery.

#### Anemone Holdings Limited

Anemone Holdings Limited, Mauritius is a special purpose vehicle established in 2015 for the acquisition of operations of a flexible packaging company in South Africa.



#### **Chantler Packages Inc.**

Chantler Packaging Inc. is a subsidiary of Packages Lanka (Private) Limited. It has a joint venture with Chantler Packaging Canada and it represents the joining together of a major packaging company with a global footprint and a long established Canadian enterprise with a history of innovation. **Linnaea Holdings Inc.** 

It is the intermediate holding company of Chantler Packages Inc.



# Group Leadership



Syed Babar Ali

Advisor to the Board of Directors Packages Limited



Syed Hyder Ali

CEO – Packages Limited,
Packages Convertors Limited
& IGI Holdings Limited



Advisor – Consumer Products Division

**Syeda Henna Babar Ali** 



Asghar Abbas

CEO – Bulleh Shah Packaging
(Private) Limited and Packages
Power (Private) Limited



Nasir Jamal
CEO – Tri-Pack Films Limited



Khurram Raza Bakhtayari
CEO - Packages Real Estate
(Private) Limited
CFO - Packages Limited



Sajjad Iftikhar

CEO – Hoechst Pakistan
Limited & IGI Investments
(Private) Limited



Faisal Khan
CEO – IGI General Insurance
Limited



Fazeel Rehman
CEO – StarchPack
(Private) Limited



S. M. Ismail Hussain Naqvi
CEO – DIC Pakistan Limited



Ahmed Ramzan
CEO – Packages Lanka
(Private) Limited



Ahmad Raza
CEO – OmyaPack
(Private) Limited



S. Raza Hussain Rizvi CEO – IGI Finex Securities Limited



Ali Nadim

CEO – IGI Life Insurance
Limited



Syed Aslam Mehdi
Group Head External Affairs



Waqas Munir
Group Chief
Investment Officer



Iqra Sajjad
Group Company Secretary
& Legal Counsel



Jawad Gilani Group Head Human Resource



Amir Janjua
Group Head Supply Chain



Soban Waqar Group Head Internal Audit




Muhammad Ali Sheikh Group Head EHS



Group Head Information Technology

**Faizan Mahmood** 

### FROM THE PAST



# **Historical Overview**

Packages Limited was established in 1956 as a joint venture between Ali Group of Pakistan and Akerlund & Rausing of Sweden, to convert paper and paperboard into packaging for consumer industry. Over the years, Packages has continued to enhance its facilities to meet the growing demand of packaging products.

In 1968, with IFC participation, Packages integrated upstream by establishing a Pulp and Paper Mill with a capacity of 24,000 tons per year based on waste paper and agricultural by-products i.e. wheat straw and river grass. With growing demand, the capacity was increased periodically.

In 1982, Packages modified a paper machine to produce tissue paper in response to growing awareness and demand for hygienic and disposable tissues. The "Rose Petal" brand name was launched with facial tissues and was later expanded to include toilet paper, kitchen roll, and table napkins.

In 1986, the Company established a flexible packaging unit to cater to the increasing demand from consumers for sophisticated packaging used primarily in the food industry.

In 1993, a joint venture agreement was signed with Mitsubishi Corporation of Japan for the manufacture of Polypropylene films at the Industrial Estate in Hattar, Khyber Pakhtunkhwa. This project, Tri-Pack Films Limited, commenced production in June 1995 with equity participation by Packages Limited, Mitsubishi Corporation, Al-Tawfeek Company for Investment Funds, Saudi Arabia and general public.

In July 1994, Coates Lorilleux Pakistan Limited (currently DIC Pakistan Limited), in which Packages Limited has 54.98% ownership, commenced production and sale of printing inks. During the same year, the Company initiated the capacity expansion of its Paper and Board Mill to 65,000 tons per year and conversion capacity to 56,000 tons per year. At the same time, the Company also upgraded the quality of Packages' products and substantially improved pollution control to meet the World Bank environmental guidelines. The said expansion was completed in 1998 at a cost of PKR 2.7 billion.

In 1996, Packages entered into a joint venture agreement with Printcare (Ceylon) Limited for the production of flexible packaging materials in Sri Lanka. The project, Packages Lanka (Private) Limited, in which Packages Limited has 79.07% ownership, commenced production in 1998.

During 1999-2002, Packages successfully completed the expansion of the flexible packaging line by installing a new rotogravure printing machine and enhancing the carton line by putting up a new lemanic rotogravure inline printing and cutting creasing machine. In addition, a new 8-color flexographic printing machine was also installed in the flexible packaging line in 2001. Packages commenced production of corrugated boxes from its plant in Karachi in 2002.

In 2005, the Company embarked upon its Paper & Board expansion plan at a new site in Kasur by the name 'Bulleh Shah Paper Mills' (currently Bulleh Shah Packaging (Private) Limited), almost tripling its capacity from 100,000 tons per annum to 300,000 tons per annum. Capacity expansion at Bulleh Shah Paper Mills was completed in two phases. In the first phase, Brown Board Machine (PM-6) along-with high yield straw pulping & OCC plants and its back processes such as 11 MW Power House, Gas Turbine and Primary Effluent Treatment Plant were capitalized and commercial operations commenced during the year 2007. Second phase comprising of Writing and Printing Paper Machine (PM-7), De-inking Pulp Plant, 41MW Power House, Steam Turbine and Secondary Effluent Treatment Plant was completed in the year 2009.

In 2008, the Company embarked upon capacity expansion in its tissue division through installation of a new tissue paper manufacturing machine (PM-9) with production capacity of 33,000 tons per annum.

During 2011, a lamination machine was installed in the flexible department at a cost of PKR 96 million. This was Pakistan's first high speed solvent-less automatic lamination machine. It has turret winders for automatic reel and a capacity of 450 meters per minute.

The rebuild project of Paper Machine (PM-6), installed at Bulleh Shah Paper Mills, was completed in the second quarter of 2011 leading to capacity expansion of 30,000 tons. The machine started commercial operations with enhanced capability of producing high value added liquid packaging and bleached board. Moreover, the Corrugator Machine in Kasur Plant was upgraded in 2011 to improve efficiency, reliability, enhance capacity and reduce waste. This upgrade activity resulted in increased capacity of 14%.

In 2012, the Company invested in a rotogravure machine for its Flexible Packaging business with a total estimated project cost of PKR 326 million as part of the Company's efforts to remain abreast of improved technological developments in the packaging business. In the same year, to enable continuous growth and technical development in the Paper & Board segment, Packages signed a 50/50 joint venture agreement with Stora Enso OYJ Group of Finland in its 100% wholly owned subsidiary, Bulleh Shah Packaging (Private) Limited. The joint venture included Paper & Board and Corrugated business operations at Kasur and Karachi. The Agreement signed in 2012, was implemented in 2013 and Packages completed the transfer of assets and related obligations of Paper & Board and Corrugated business operations to Bulleh Shah Packaging (Private) Limited along with cash equity injection for a 65% stake.

During 2014, the Company invested in an Offset Printing Line in continuation of its efforts to remain abreast of improved technological developments in the packaging business. The Offset Printing Line commenced its commercial operations during the first quarter of 2014 and had made available additional capacity to meet growing customer demands in the Folding Carton business. In May 2014, as part of its asset and income diversification strategy, the Company initiated development of a high-quality retail mall at its Lahore land through its subsidiary, Packages Real Estate (Private) Limited [formerly Packages Construction (Private) Limited]. The Company currently holds 75.16% equity in Packages Real Estate (Private) Limited.

In 2015, as a part of its continuing efforts towards technological upgradation, the Company invested in a new toilet roll line to cater to the growing demand. A new brand by the name of "Maxob" produced on this machine was launched. In line with strategy to diversify and enter into new high growth markets, in June 2015, the Company completed the acquisition of 55% share in the operation of a flexible packaging company in South Africa. Further, during 2015, the Board of Directors resolved to start a 50/50 joint venture with Omya Group of Switzerland with an intent to set up a production facility to supply a range of high-quality ground calcium carbonate products.

In 2016, as a part of Company's continuing efforts towards technological up gradation, the Company invested Rs 292 million in a new offset printing line having double coating capability to cater to the growing demand in the folding cartons business. The Company also made an investment of Rs 122 million in the pre-press department for a state of art engraving machine and cylinder making line. This investment was in line with the Company's efforts to provide its customers with the highest quality of printing. Further, the Company made strategic investments of Rs 82 million including a new facial line, toilet roll line and a fully automated party pack machine to meet growing customer demand.

In line with strategy to diversify, the Company incorporated a wholly-owned subsidiary, Packages Power (Private) Limited, for the purpose of setting up a 3.1 MW hydropower project with an initial equity injection of Rs 25 million.

The Company also made an additional investment of Rs 309.5 million in the equity of Omya Pack (Private) Limited [formerly Calcipack (Private) Limited.

In 2017, the Company invested Rs 540 million in upgradation of the flexible packaging line that includes wide-web Flexo Printing Press as well as a state of the art 7-layer blown film extruder which not only boasts of higher production capabilities but also adds dept to the packaging solutions. Further investments to the tune of Rs 105 million was made in the downstream operations of lamination, slitting and bag making to complement the additional capacity brought in. All these investments were in line with the Company's efforts to provide its customers with the highest quality of packaging solutions for Flexible Packaging line and to grow the market share despite ever growing competition by staying ahead of the technological curve.


Packages Mall was inaugurated on April 20, 2017 and the customer response since then has been very encouraging. The mall has been designed on international standards by a team of foreign and local professionals. Packages Mall offers over 180 brands, a multiplex cinema, food court, play area and grocery solution all under one roof.

During the year 2017, the Company acquired 35% shares held by Stora Enso in Bulleh Shah Packaging (Private) Limited and hence BSPL became the fully owned subsidiary of the Company from September 18, 2017.

In 2018, investment was made for upgradation of flexible packaging line that includes wide-web Flexo Printing Press as well as a state of the art 7-layer blown film Extruder which was successfully completed and made fully operational. This packaging line has not only boosted of higher production capabilities but also given the Company a competitive edge over its competitors. The Company has yet again proven itself to be a pioneer in Flexible Packaging by investing Rs 230 Million to bring in the first ever Extrusion Lamination machine in Pakistan. The Company has invested an approximate Rs 400 Million in enhancing and upgrading its Rotogravure printing capabilities by bringing in a new wide web Roto Printing Press. Further, the Company invested Rs 581 million on installation of a new offset packaging line that includes a 7 color printing press with 2 coating units and cutting creasing machine as well as a state of the art folding gluing machine with speed wave technology which has not only boosted of higher production capabilities but also added depth to the packaging solutions.

During the year 2019, the Company made investment to enhance the capability of one of its Rotogravure presses installed in its folding cartons business unit. This expansion not only boosted the Company's production capability but also gave the Company a competitive edge over its competitors. The Company yet again proved itself to be a pioneer in Packaging industry and the only one to have a 10 colour Rotogravure press with an additional UV unit in Pakistan.

The Company also invested in a bag making machine during the year to get into new markets including growing E-Commerce Market. New inroads were developed to further grow the label printing business. In line with Company's environmental sustainability initiatives, an Energy Monitoring System was installed to monitor/improve power consumption.



In 2020, Packages Limited transferred its manufacturing businesses to a wholly-owned subsidiary, Packages Convertors Limited ('PCL') after securing all applicable regulatory approvals. Packages Limited now operates as an investment holding Company and derives income from dividends, rentals, and technical fee from its investee companies. The performance of the Company is determined by the financial performance of its portfolio investments & group companies which are operating within and outside Pakistan. The Company makes investment in line with the overall objective to improve shareholder's value by increasing and diversifying revenue streams, expanding existing customer base and through prospects in new technology.

In 2021, the Board of Directors of Packages Limited approved the formation and funding of a new company called StarchPack (Private) Limited to engage in the business of manufacturing and distributing corn-based starch and its derivative products.

Packages Limited also entered into an agreement with Mitsubishi Corporation to purchase its stake of 19.33% in the shareholding of Tri-Pack Films Limited. On December 31, 2021, the Company concluded the transaction and acquired a further 16.59% of shareholding in Tri-Pack Films Limited from the public following the conclusion of the public offer. Packages Limited now has a total shareholding of 69.26% in Tri-Pack Films Limited.

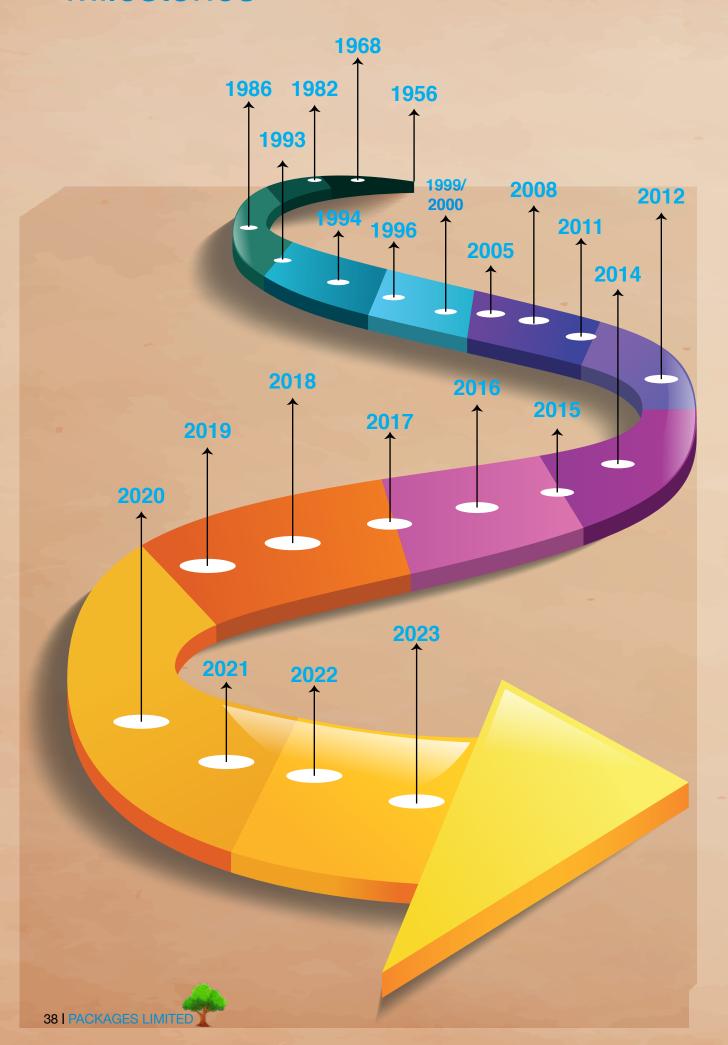
In 2022 subsequent to the approval of the Board, the Company, as part of Investor Consortium, entered into Share Purchase Agreement with Sanofi Foreign Participations B.V. on April 29, 2022 for acquisition of its 52.87% shareholding in Sanofi Pakistan.

Board of Directors of the Company in a meeting held on April 27, 2022 accorded its approval for incorporation of a wholly owned foreign subsidiary in the UAE, subject to all applicable regulatory approvals. This subsidiary has been incorporated under Dubai Integrated Economic Zones Authority Implementing Regulations, 2022 and registered with Dubai Integrated Economic Zones Authority under the name Packages Trading FZCO. The subsidiary will be primarily engaged in commercial trading with import, export, distribution and warehousing as its ancillary activities.

In 2023, subsequent to the share purchase agreement with Sanofi, Packages Limited further acquired 35% shareholding in Sanofi Pakistan at a negotiated purchase price of Rs 940 per share. In September 2023, the name of Sanofi Pakistan was changed to Hoechst Pakistan Limited (HPL). Sanofi-Aventis has been present in Pakistan for over half a century and was incorporated in 1967 as Hoechst Pakistan Limited, started manufacturing pharmaceuticals and specialty chemicals in 1972 and went public in 1977. The name 'Hoechst' encapsulates the rich legacy of the Company since making its footprint in Pakistan and embodies its vision in enhancing value for the community and its stakeholders. Packages Limited now has a total shareholding of 41.07% in HPL and it is one of its subsidiaries.



# Milestones



1956

Established as a Joint Venture between Ali Group of Pakistan and Akerlund and Rausing of Sweden

1993

Signing of Joint Venture Agreement between Packages Limited and Mitsubishi Corporation

2005

Paper and Board Expansion Plan (Bulleh Shah Packaging (Private) Limited)

2015

Brand 'Maxob' launching, Acquisition of Flexible Packaging Company in South Africa & Joint Venture Agreement with Omya Pack (Private) Limited

2019

Enhance investment through Rotogravure Press

2023

Acquisition of 35% shares of Sanofi Aventis Pakistan Limited under share purchase agreement. Change of name of Sanofi Aventis Pakistan Limited to Hoechst Pakistan Limited and it became a subsidiary of Packages Limited.

1968

Established a Pulp and Paper Mill

1994

DIC Production and Sale of Commencement & Packages Limited upgraded capacity expansion

2008

Installation of PM-9

2014

Development of Retail Mall ("Packages Mall")

2016

Incorporation of Packages Power (Private) Limited & Investment of Equity in Omya Pack (Private) Limited

2020

Transferring of Manufacturing Business of the Company ('Packages') to Packages Convertors Limited 1982

Production of Tissue Paper ("Rose Petal")

1996

Joint Venture Agreement with Printcare (Ceylon) Limited

2011

Installation of Lamination Machine & Rebuilding and Upgrading to enhance the capacity

2017

Inauguration of Packages Mall & the Company ('Packages') acquired 35% shares of Bulleh Shah Packaging (Private) Limited, which Stora Enso held

2021

Formation of StarchPack (Private) Limited & acquisition of shares of Tri-Pack Films Limited from Mitsubishi Corporation 1986

Established Flexible Packaging Unit

1999/2000

Expansion of Flexible Packaging Line

2012

Signing of Joint Venture Agreement with Stora Enso OJY of Finland

2018

Investment for upgrading of Flexible Packaging Printing Press

2022

Acquisition of share of Tri-Pack, completed obligations under Takeover Regulations in relation to the public offer to acquire 6.07% of capital of Sanofi Aventis Pakistan Limited & incorporation of Packages Trading FZCO in Dubai

# Products of our Group Companies



























## Manufacturing

Packaging Materials | Tissue | Femcare and Consumer Products
Pharmaceutical Products | Industrial Inks | Papers & Paperboard Products
Biaxially Oriented Polypropylene Films | Cast Polypropylene Films
Ground Calcium Carbonate Products | Corn Starch

### Financial Services

General Insurance | Life Insurance | Brokerage

### Others

Real Estate | Power Generation



# Significant Changes From Prior Year

### **Hoechst Pakistan Limited (formerly Sanofi Aventis Pakistan Limited)**

In December 2021, the Board of Directors of Packages Limited accorded its in-principle approval to become part of the Investor Consortium to evaluate and conduct a due diligence for a potential transaction for the purchase of entire 52.87% shareholding of Sanofi Foreign Participants B.V (Sanofi) held in then named Sanofi Aventis Pakistan Limited (Sanofi Pakistan). The Investor Consortium comprises of Packages Limited, IGI Investments (Private) Limited and affiliates of Arshad Ali Gohar Group along with acquisition of such number of ordinary shares of Sanofi Pakistan as may be offered and acquired in accordance with the provisions of Part IX of the Securities Act, 2015 and Listed Companies (Substantial Acquisition of Voting Shares and Takeovers) Regulations, 2017. Accordingly, under a mandatory Public Announcement of Offer (PAO) made in 2022 by a Manager to the Offer, Packages Limited fulfilled all its obligations under the Takeover Regulations and acquired 585,254 shares of Sanofi Pakistan from the shareholders who tendered their shares in response to the PAO.

On April 28, 2023, subsequent to the share purchase agreement with Sanofi, Packages further acquired 35% shareholding in Sanofi Pakistan at a negotiated purchase price of Rs 940 per share. In September 2023, the name of Sanofi Pakistan was changed to Hoechst Pakistan Limited (HPL). Sanofi-Aventis has been present in Pakistan for over half a century and was incorporated in 1967 as Hoechst Pakistan Limited, started manufacturing pharmaceuticals and specialty chemicals in 1972 and went public in 1977. The name 'Hoechst' encapsulates the rich legacy of the Company since making its footprint in Pakistan and embodies its vision in enhancing value for the community and its stakeholders. Packages Limited now has a total shareholding of 41.07% in HPL and it is one of its subsidiaries.



# Significant Factors Effecting the External Environment













### **POLITICAL**

Political factors pertain to the extent to which government policies and actions impact the economy, a specific industry and an organization.

### **ECONOMIC**

Economic factors take into account the various aspects of financial state of the economy and are generally measured and reported by the Central Bank.

### SOCIAL

Social factors include the cultural and demographic trends of the society. They form the norms, customs, culture and values within which the

Political uncertainty may disrupt the overall business and operations environment including demand.

During the year the Country faced unprecedented challenges such as rising interest rates, devalued currency and impacts of climate changes, increased POL prices, and political uncertainty. In addition, global instability strained the demand-supply balance which led to a slow-down of the global economic growth. Besides, fiscal deficit, mounting public debt, and circular debt situation have also added to the economic challenges. Inflation being on an unprecedented higher side, reduced the purchasing power of end consumers significantly.

These challenges are expected to mount pressure on the economy in the coming year and policy makers would have to bring reforms to ensure a sustained economic environment.

An array of social factors such as cultural norms, values, trends, as cultural norms, values, trends, demographics and societal attitudes towards diversity and inclusion affect corporate landscape. Societal expectations regarding ethical business practices, environmental sustainability, and community involvement can also be factors influencing the external environment.

The Company remains vigilant of the ever changing political landscape of the country.

These economic factors are regularly being monitored by the Management taking proactive measures to consolidate on positive economic indicators while countering the negative ones.

Packages as a company as well as the Group understand its social responsibility to operate in a manner that benefits society, the environment, and the economy. This report contains information about the Group's elements of social responsibility which covers its ethical business practices, environmental and community involvement and drives for diversity and inclusion.

**ORGANIZATION'S RESPONSE** 

FACTORS AFFECTING EXTERNAL ENVIRONMENT





**TECHNOLOGICAL** 



## **ENVIRONMENTAL**





LEGAL

Technological factors form link to innovations in technology that may affect the operations of the industry and the market favorably or unfavorably.

Environmental factors refer to the ecological conditions and climate changes that affect the Company. Every company has its impact on the environment.

Legal factors include current and impending legislation that may affect the industry in areas such as employment, competition, and health and safety.

Technological factors profoundly influence the external operating environment by driving innovation, improving efficiency, shaping <u>en</u>hancing market dynamics, customer engagement, optimizing supply chains, managing risks, and transforming the workforce. Embracing and leveraging technology effectively is essential for corporations to remain competitive and sustainable in today's rapidly evolving business landscape.

Increasing frequency and intensity of extreme weather events, shifts in temperature and precipitation patterns, and rising sea levels are posing risks to corporate infrastructure, supply chains, and operations, leading to increased costs and business disruptions. This coupled with resource scarcity growing consumer demand for environmentally sustainable products and services, as well as investor pressure for responsible corporate practices, can drive companies to adopt more sustainable business models, including renewable energy usage, waste reduction, and eco-friendly packaging. Considering and addressing these environmental factors is essential for corporate entities to effectively manage risks, seize opportunities, and demonstrate commitment to sustainability and corporate social responsibility.

At Packages Group, the focus remains on maximum utilization technological advancements. We believe that technology can be leveraged to adapt and pivot strategies to remain competitive, research intensive and result driven while assisting the overall development. Our ERP ensures effective planning and robust internal controls. We have a dedicated Group team who constantly strives to give out of the box solutions to all stakeholders and in turn help the Group companies to achieve their respective ambition to enhance operational efficiency, deliver quality and reporting accuracy. During the year, the Group has embarked on 'Project Burag' for upgrading its ERP systems.

Packages Group remains is always committed to have a positive impact on the environment. To operate sustainably and responsibly in our business and yield greater social impact, we have aligned our environmental and social obligations with United Nations Sustainable Development Goals (SDGs). This report also contains list of our activities which play a pivotal role in our concious efforts to remain environmentally responsible.

Packages Group abides by all the 2001, SECP Act, Code of Corporate part of this Annual Report.



# Geographical Presence



# **Key Performance Indicators**



# Awards and Certifications •



Packages Group 'Climate 2 Equal' project in collaboration with IFC - International Finance Corporation and CERB won a recognition award in the category of Climate Resilience at the 1st Sustainability Investment Expo and 26th Sustainable Development Conference organized by SDPI



Packages Group has been acknowledged as one of the ten winners of Recycling Heroes 2023 by the Global Recycling Foundation.



20th Annual Environmental Excellence Awards by the NFEH



Awarded "Responsible Partner" award from Total PARCO Pakistan Limited



The IFC and PBC's Employer of Choice Gender **Diversity Awards** 



11th Annual CSR Summit & Awards by Professionals Network for Community Impact



14th Annual Women Empowerment & CSR Awards by NFEH for Sustainability Initiatives



3rd Living the Global Compact Best Sustainability Initiatives Awards



2nd ICE Conference and Exhibition by World Bank and EPA



12th Annual CSR Summit & Awards by Professionals Network for Responsible Supply Chain Initiatives



4th Living the Global Compact Best Sustainability Initiatives Awards



Recognition by UN Women for Women's Economic Empowerment through Community
Initiatives



15th Annual CSR Awards by NFEH for Green Energy Initiatives













# Major Events

## **JANUARY - JUNE**

- × Board Meeting Budget 2023
- Human Resource and Remuneration Committee Meeting
- × Audit Committee Meeting for Year Ended 31 December 2022
- X Human Resource and Remuneration Committee Meeting
- Board Meeting for Year Ended 31 December 2022
- × Audit Committee Meeting for Quarter Ended 31 March 2023
- Board Meeting for the Quarter Ended 31 March 2023
- × 68th Annual General Meeting

## JULY - DECEMBER

- Audit Committee Meeting for Quarter Ended 30 June 2023
- Human Resource and Remuneration Committee Meeting
- Board Meeting for the Quarter Ended 30 June 2023
- × IT & Digitalization Committee Meeting
- Human Resource and Remuneration Committee Meeting
- × Audit Committee Meeting for the Quarter Ended 30 September 2023















- × IT and Digitalization Committee Meeting
- × Election of Directors
- ★ Corporate Briefing Session-2023
- Acquisition of equity of Hoechst Pakistan Limited (formerly known as Sanofi Aventis Pakistan Limited)
- Syed Babar Ali's talk with the Leadership of the Group
- X Career Fairs and Recruitment Drives 2023
- × WWF Green Office Training
- × Workshop on ESG Implementation
- VIN International Campaigns at Packages Group
- Board Meeting for the Quarter Ended 30 September 2023
- ★ MTO and FTO Program 2023
- × Project Buraq Kicked Off!

- Independence Day Celebrated Across the Packages Group
- × IFC: In Conversation with Women Climate Leaders COP28

# Risks and Opportunities

Risk Description	Classification	Key risk indicators	Mitigating Controls
Cyber security threat/ password hacking or information integrity compromise/ information leakage.	Operational	- Number of system outages (application, network and hardware) - Number of system backup failures - Discrepancy in IT's actual spending vs budget - Average time to resolve IT support requests - Average time between employee termination and disabling of access to all systems - Frequency of review of privileged access rights	- IT Policy defines and ensures that security protocols are in place Antivirus softwares, updated security patches are in place ERP access is restricted to authorized personnel only Remote access through VPN only.
Non-sustainability of the overall paper, board and packaging business.	Strategic	Number of up to date sustainability certifications and audits     General Public image of the Company regarding environment sustainability.	- Consistent efforts to make the packaging and consumer business fully recyclable or reusable - Procurement form sustainable and responsible sources - Considerable increase in use of recycled component as raw material - Robust sustainability certifications, audits and compliance - Publishing of annual sustainability report - Shifting to solar power through MOU with Zero Carbon
Delays in expected/ inadequate returns from subsidiaries and new projects due to losses, operational difficulties or variations from expected payback periods or materialization of any other business risk faced by the subsidiaries.	Strategic	- Proposed investment outside of the core group business - Number of dormant companies operating within the group - Highly competitive environment in the proposed investment market Average rates of dividend from subsidiary companies - Key financial ratios of subsidiaries	- Investment committee and Investment Function is in place to appraise every investment opportunity on predefined criteria and BOD approval is required for new investments Various company's senior officials are on the board of subsidiaries and their progress against budget is monitored monthly and quarterly Regular monitoring of investment income stream - Experienced and qualified board of directors and executive management to oversee subsidiary operations.
Adverse law & order situation in the operating environment disrupting normal business operations (Terrorism, security threats, strikes, riots etc.).	Operational	- Number of days a premises has remained dysfunctional due to security concerns - Absenteeism of employees due to reasons of such nature	- Dedicated Site Security Manager in place - Appropriate number of security guards equipped with weapons Security briefings through circulars/ emails and alerts shared with employees and company officials Effective and efficient relationship management with the Labour Union.
Adverse movements in the Macro- economic factors such as: - political instability - global fuel prices - monetary and fiscal policies overing mainly high import duties and taxes (including potential ban/limit on imports), higher interest rates, uncertainty in exchange rates, repatriation from countries of investment	Financial	<ul> <li>Inflation rate</li> <li>Interest rates</li> <li>Trade deficit</li> <li>Market borrowing rate</li> <li>GDP growth</li> <li>Exchange rate parity</li> <li>Unemployment levels</li> </ul>	- Market tracking by the Investment Function to gauge the macro economic factors, consider them in budgeting and respond appropriately Financial management measures by finance and investment team for monitoring and countering these factors.

Risk Description	Classification	Key risk indicators	Mitigating Controls
<ul> <li>Impact of CPEC on local industry</li> <li>global economic conditions</li> <li>particularly Sri Lanka and Canada</li> <li>foreign business relationships</li> <li>particularly with the countries of investments and suppliers and customers.</li> </ul>		- Adverse Proposed Changes in regulations affecting competitive Position in Local Market	- Monthly evaluation of foreign currency exposure on imports for appropriate hedging arrangement Interactions with Government departments and bodies to protect Group's interests by highlighting common industry issues
Lack of disaster recovery/ business continuity planning in case of a natural disaster (earthquake, fire, flood, smog etc.) causing loss or damage to life & property.	Operational	Number of safety drills conducted     Number of employee trainings     conducted     Number of safety incidents reported     Level of employee awareness	- Insurance requirement is calculated once a year on a general basis. This working is reconciled with accounts and signed off by CFO.  - Safety committee and emergency response teams have been formed.  - Safety training and emergency evacuation drills are conducted.  - Back up and off site storage of company data.  - External bodies like 1122 and Civil defense etc. are also in liaison to support in case of disasters (earthquake, flood, smog etc.)
Failure of IT infrastructure (hardware/ software/ ERP/ Networks/ Access controls	Operational	- Number of application not integrated with ERP - Number of system outages application, network and hardware) - Number of system backup failures - Discrepancy in IT's actual spending vs budget - Average time to resolve IT support requests - Average time for hardware replacement	<ul> <li>Disaster recovery plan is in place.</li> <li>Presence of a cold site.</li> <li>Disaster insurance plans are in place.</li> <li>Regular data back ups onsite and offsite.</li> </ul>
Non-compliance with health and safety standards in the plant resulting in fire, infestation, injuries, casualties, unsatisfactory certification/ customer audits, damage to materials, health hazards, rejections etc. in group companies.	Operational	- Number of incidents reported	- Dedicated Manufacturing Excellence (EHS) department responsible for health & safety of employees Regular reminders and continuous improvement by the EHS department through emails Complete occupational Health and Safety infrastructure is in place which is audited internally as well as externally Emergency numbers have been displayed Smoke detectors have been installed Inspection at department level as well as by Civil team to ensure health of structure.



# Risk Management Policy

### 1. Purpose

- The purpose of this policy is to define and identify strategic, operational, financial or compliance risks which may compromise the achievement of business objectives and implementing appropriate controls against such risks.
- Listed Companies (Code of Corporate Governance) Regulations, 2019 issued by the Securities and Exchange Commission of Pakistan requires that the Board is responsible for the governance of risk and for determining the company's level of risk tolerance by establishing risk management policies and for this purpose the Board is encouraged to undertake at least annually, an overall review of business risks to ensure that the management maintains a sound system of risk identification, risk management and related systemic and internal controls to safeguard assets, resources, reputation and interest of the company and shareholders.
- Currently senior management frequently meets to identify the key risks affecting the business with an objective to mitigate the risks and to ensure that the targets are achieved.

## 2. Scope

- The Policy forms part of the internal controls and corporate governance structure of the company and outlines a set of minimum requirements/standards, which shall be adopted across the company. The Policy addresses the areas of key risks which comprises of strategic, operational, compliance and financial in nature and applies to all facets of the company. This policy will ensure the formal documentation of risks and mitigation strategy to reduce the risk to an acceptable level.
- Group Heads will be designated risk managers for their respective department and would be responsible
  to identify the risks within their divisions and report them on an ongoing basis. They will report it onwards
  to Chief Risk Officer for consolidation to have a common view on the top risks faced by the company
  and design risk mitigation strategy.
- To focus on the achievement of critical business objectives, the management will ensure that key risks are continuously monitored through periodic meetings.





# Related Party Transactions Policy

## 1. Purpose

The purpose of this policy is to ensure the timely approval of related party transactions that are not conducted in the normal course of business and to define the minimum parameters that should be kept into consideration before executing such related party transactions. This policy is defined to govern the approval process to ensure transparency in the conduct of Related Party Transactions in the best interest of the Company and its shareholders and to comply with the statutory provisions as amended from time to time.

## 2. Scope

This policy applies to all the transactions executed by the Company outside the normal course of its business with its related parties as defined in section 208 of the Companies Act, 2017. These transactions may include:

- sale, purchase or supply of any goods or materials;
- selling or otherwise disposing of, or buying, property of any kind;
- · leasing of property of any kind;
- · availing or rendering of any services;
- · appointment of any agent for purchase or sale of goods, materials, services or property; and
- such related party appointment to any office or place of profit in the company, its subsidiary company or associated company.

#### 3. Related Parties

Related parties include all the persons or parties that are related to the company. As defined in section 208 of the Companies Act, 2017 related party includes:

- a director or his relative;
- a key managerial personnel or his relative;
- a firm, in which a director, manager or his relative is a partner;
- · a private company in which a director or manager is a member or director;
- a public company in which a director or manager is a director or holds along with his relatives, any shares of its paid-up share capital;
- any body corporate whose chief executive or manager is accustomed to act in accordance with the advice, directions or instructions of a director or manager;
- any person on whose advice, directions or instructions a director or manager is accustomed to act;

Provided that nothing in sub-clauses (f) and (g) shall apply to the advice, directions or instructions given in a professional capacity;

- · any company which is
  - i. a holding, subsidiary or an associated company of such company; or
  - ii. a subsidiary of a holding company to which it is also a subsidiary;
- · such other person as may be specified.

#### 4. Potential Risks

The related party transactions are a common feature of business but they may give rise to specific risks depending upon the nature of relationships. The major risks associated with these transactions are listed down:

- related parties may operate through an extensive and complex range of relationships and structures, with a corresponding increase in the complexity of related party transactions;
- information systems may be ineffective at identifying or summarizing transactions and outstanding balances between an entity and its related parties;
- · related party transactions may not be conducted under normal market terms and conditions;
- related party transactions executed by the company may be non-complied with the relevant laws and regulations as amended from time to time;
- related party transactions may be motivated solely or by and large to engage in fraudulent financial reporting or conceal misappropriation of assets.

## 5. Mitigating Controls

The following mitigating controls are in place to mitigate the potential risks stated in section 4:

- all related parties are identified by the Secretarial and Finance departments and an updated list is being maintained;
- balances and other transactions with the related parties are reported and disclosed separately in the financial statements of the Company;
- all the related party transactions are being approved by the Board of Directors;
- transactions with related parties are captured in separate ledgers and reported along with the mode of cost determination to BOD for approval.



### 6. Pricing Policy

Company executes all the transactions with its related parties at arm's length. The term arm's length transactions mean any transaction carried out in a way, as if:

- the parties to the transaction were unrelated in any way;
- the parties were free from any undue influence, control or pressure;
- through its relevant decision-makers, each party was sufficiently knowledgeable about the circumstances
  of the transaction, sufficiently experienced in business and sufficiently well advised to be able to form a
  sound judgement as to what was in its interests; and
- each party was concerned only to achieve the best available commercial result for itself in all the circumstances.

### 7. Approval of Related Party Transactions

The Board shall approve all related party transactions and the following minimum information shall be circulated and disclosed to the directors along with agenda item for board's meeting called for approval of related party transaction:

- name of the related party;
- names of the interested or concerned persons or directors;
- nature of relationship, interest or concern along with complete information of financial or other interest or concern of directors, managers or key managerial personnel in the related party;
- detail, description, terms and conditions of transactions;
- · amount of transactions;
- timeframe or duration of the transactions or contracts or arrangements;
- pricing policy;
- · recommendations to the audit committee, where applicable; and
- any other relevant and material information that is necessary for the board to make a well-informed decision regarding the approval of related party transactions.

## 8. Responsibility of Board

The Board of Directors shall ensure:

- to educate and train directors and relevant employees so that they can identify and report the related party transactions to the board or other authorized persons;
- to provide direction as to whom a director or employee can consult should they be uncertain if a transaction is a related party transaction;
- for setting general criteria to approve transactions or agreement with related parties at various levels;
- for identifying and determining whether a related party transaction requires members' approval;
- to ensure that any related party transactions that require the board's approval are put before the board;
- to ensure that any related party transactions that require members' approval are put before members;
- · to fix the responsibility for identification and disclosure of related party transactions; and
- to ensure the company meets its legal and regulatory obligations in relation to related party transactions.

#### 9. Records to be maintained

The Company shall maintain a register containing information of transactions carried out with the related parties. The register shall contain the information that is required to be maintained as per the relevant provisions of law.



# Information and Technology Policy

#### 1. Introduction

The purpose of this policy is to outline the acceptable use of IT equipment at Packages. These rules are in place to protect the employee and Packages. Inappropriate use exposes Packages to risks including virus attacks, compromise of network systems and services, and legal issues. Effective security is a team effort involving the participation and support of every Packages employee and affiliate who deals with information and/or information systems. It is the responsibility of every computer user to know these guidelines, and to conduct their activities accordingly. This policy apply to employees, and an employee is defined as permanent, temporary employee, contractors, consultants, and other workers at Packages Limited, including all personnel affiliated with third parties. This policy applies to all computer resources that are owned or leased by Packages Limited. All the systems, including but not limited to, computer equipments, software, operating system, storage media, network accounts providing electronic mail, Internet browsing, File transfer services, etc., are the property of Packages Limited.

## 2. General Use and Ownership

- While Packages' network administration desires to provide a reasonable level of privacy, users should be aware that the data they create on the corporate systems remains the property of Packages.
- Employees are responsible for exercising good judgment regarding the reasonableness of personal use. If there is any uncertainty, employees should consult their supervisor or manager.
- For security and network maintenance purposes, authorized individuals within Packages may monitor equipment, systems and network traffic at any time, as per IT Audit Policy.



- Packages reserve the right to audit networks and systems on a periodic basis to ensure compliance with this policy.
- Installing / uninstalling of all software will be done by ERP Department.

### 3. Unacceptable Use

Under no circumstances is an employee of Packages authorized to engage in any activity that is illegal under local, state, federal or international law while utilizing Packages-owned resources.

### 4. Security and Proprietary Information

- The user interface for information contained on Internet/Intranet systems should be classified as either
  confidential or not confidential, as defined by corporate confidentiality guidelines, details of which can
  be found in Human Resources policies. Examples of confidential information include but are not limited
  to: company private, corporate strategies, competitor sensitive, trade secrets, specifications, customer
  lists, and research data. Employees should take all necessary steps to prevent unauthorized access to
  this information.
- Keep passwords secure and do not share accounts. Authorized users are responsible for the security of their passwords and accounts. Passwords should be changed every three months.
- All PCs, laptops and workstations should be secured with a password-protected screensaver with the
  automatic activation feature set at 10 minutes or less, or by logging-off (control-alt-delete for Win2K
  users) when the host will be unattended, all users are advised to lock their systems if they are to remain
  unattended for longer period.
- Registration of company email addresses on social sites and subscription of packages email addresses on different sites is not allowed.
- All hosts used by the employee that are connected to the Packages Internet/Intranet, whether owned
  by the employee or Packages, shall be continually executing approved virus-scanning software with a
  current virus database.
- Employees must use extreme caution when opening e-mail attachments received from unknown senders, which may contain viruses, e-mail bombs or Trojan horse code.
- Postings on newsgroups should not be allowed from a Packages email unless it is solely for official purpose.

Packages email addresses should not be used for personal correspondence.

## **DISASTER RECOVERY PLAN (DRP)**

Disaster Recovery Plan (DRP) is a part of overall business continuity plan (BCP) at Packages Limited. As a result of this reliance, ERP/IT services are considered a critical component in the daily operations at Packages Limited, requiring a comprehensive Disaster Recovery Plan (DRP) to assure that these services can be re-established quickly and completely in the event of a disaster of any magnitude. Response to and recovery from a disaster at Packages Limited is managed by the Emergency Response Team and the Contingency Operations staff. Their activities are governed by the Packages Limited Emergency Response Plan. The ERP/IT DRP presents the requirements, and the steps that will be taken in the event of any disaster affecting IT services at Packages Limited, with the fundamental goal of allowing basic business functions to resume and continue until such time as all systems can be restored to pre-disaster functionality.

# Sustainability Policy

### 1. Scope and Philosophy

This Policy applies to all employees and third parties who undertake activity for and on behalf of Packages Limited. It applies to all goods and services we procure, our direct operations and services we provide to our customers. At Packages Group we are committed to creating a sustainable society, managing our operations in a way that covers the social, environmental, and economic objectives throughout the value chain, with human rights integrated into all that we do. We are guided by our Core Values — Lead, Care, Respect, Honesty and Courage.

Our Sustainability Agenda is based on the Triple Bottom Line approach of People, Planet and Prosperity, supporting the UN Global Compact on human rights, labor, environment and anti-corruption aiming to follow and promote good sustainability practices where we have influence.

All business activities are carried out under this philosophy and aspire for sustainable results for stakeholders' benefits and acceptance. To do this, sustainability considerations are woven throughout a suite of interdependent policies and procedures, which are implemented collectively to deliver the objectives of our Sustainability Policy.

We are committed to accountability and transparency in our sustainability performance.

### 2. Objectives

- To promote an ethical company culture that goes beyond complying with regulations.
- To integrate sustainability into all our business models and decisions.
- To ensure employees are fully aware of our Sustainability Policy and are committed and empowered to implementing and improving it.
- To minimize the impact of our activities and products on the environment.
- To ensure our products and services respond to a growing awareness of sustainability.
- To make partners aware of our Sustainability Policy and encourage them to adopt sound sustainable management practices.

To review, annually report, and to continually strive to improve our sustainability performance.

#### 3. Policy

Packages Group is committed to contributing to a more sustainable society and to continually improve the positive impacts by:

- Complying with and exceeding where practicable, applicable legislations, regulations, codes of practices and ethical standards.
- Ensuring the human rights of everyone under the influence of the organization are provided as per the United Nations Guiding Principles.
- Ensuring a safe and rewarding workplace for all employees, free of discrimination and harassment while aiming to contribute to the vitality of the communities around our operations.
- Utilizing natural resources with care by creating and seeking approaches and methods of optimized consumption, waste reduction and resource efficiency measures.
- Ensuring our systems and procedures prevent pollution, and minimize resource consumption.
- We ensure responsible sourcing of goods and services.

We articulate our shared values, and wherever possible, establish clear metrics and use them to track our sustainability performance.

#### 4. Compliance

Packages Group as part of its sustainability objectives is committed to communicating these objectives to its suppliers, employees and other stakeholders and to support, promote and conform with this Policy.

This Policy and the actions arising from it will be annually reviewed as part of the business strategy.





# Sustainability Actions and Drives

Packages Limited was founded in 1956 with a promise! The promise to create a better tomorrow for our people, our planet and prosperity for everyone. Inspired by these principles, today Packages Group is one of Pakistan's leading business conglomerates. Given the extent of our businesses, ensuring a sustainable operating environment is a top priority. All Packages Group's subsidiaries are aligned with the core values of Care, Respect, Lead, Honesty and Courage and have come together to create one of the leading examples of sustainability sensitivity in Pakistan.

To ensure that our processes and products comply with the best global standards and are aligned with the United Nations Global Compact, we comply to the various certifications & voluntary commitments we are proud of.

Our people are the most valued asset and we aim to provide a safe and rewarding workplace with equal opportunities of growth for everyone. A robust training and development function caters to the capacity building needs of our people. Aspiring to become a "zero-accident" workplace. We treat safety as a shared responsibility. We provide transportation and a state-of-the-art daycare facility to our female workforce. So that they have the support needed to grow and excel in their professional and personal endeavors. A strong network for women is present in the form of ACTS (Actively Caring Through Sharing) which is our internal platform providing a safe space for mentorship, guidance and capacity building.

Almost 50% of our Group's energy needs in Pakistan are met through renewable energy sources including solar and biomass. A 6.14 Mega Watt Solar installation in Lahore, a biomass boiler with 30 Mega Watt capacity, and an OCC recycling plant in Kasur which recycles approximately 1100 tons of waste paper per day, are just a few examples of our commitment to protect the planet.

We have recently installed Pakistan's first Solvent Recovery Plant which recovers up to 80% of the solvents evaporated during printing and lamination process.

Wheat straw, an agricultural waste is being utilized as a raw material for making paper as well as a fuel for biomass boiler. The ash from the biomass boiler is also utilized for making pavement tiles replacing 50% of sand. To further utilize this ash, we have partnered with a leading specialty fertilizer manufacturer in Pakistan for the extraction and conversion of potash-based fertilizer for farmers.

Besides working extensively to reduce our fresh water consumption, we have installed an effluent treatment plant in Kasur, one of the largest in the Country, which can treat up to 19,000 cubic meters of water per day.

Packages Group's Quality Management System undergoes strict internal and external audits to ensure compliance to the best global standards of quality and food safety to meet our customers' requirements and expectations.

We help in capacity building of our suppliers, and ensure that we take care of our supply chain communities by helping address major issues of healthcare and education. Our primary wellbeing program, Sehat Mobile provides quality healthcare services to the communities in our supply chain that have limited or no access to medical facilities. To date, over 12,000 patients have benefitted from this project. LSK schools target children of the wastepicking communities and facilitate their transition into an education driven mindset. Now they have a school to attend, free books, tuition-free classes, food and transport, and absolutely no reason to not go to school. The women from these communities are also provided skills that can give them decent livelihood opportunities.

The sponsors of Packages Group have a rich history of educational enablement with examples including the LUMS, Ali Institute of Education and Naqsh School of Arts to name a few. The Syedanwala Schools in Kasur, were established to provide quality education to more than 500 children from 19 different villages.

Packages Group has come a long way in its sustainability journey. We at Packages Group will only work harder, smarter and faster in our mission to serve the planet and its people in pursuit of sustainable prosperity.

Packages Group: "Creating a better tomorrow"



# INTEGRATED MANAGEMENT SYSTEMS POLICY



Packages Limited is committed to producing quality products through responsible sourcing conforming to customers' requirements by creating value for the customers through our products and services.

The Organization is committed to achieving these goals by proactively:

- Exhibiting leadership and commitment towards implementing this policy across all our operations.
- Allocating appropriate sustainable resources for compliance with applicable management standards and establishing individual accountability to comply with these requirements.
- Developing an effective Management System to prevent customer complaints, incidents/accidents, ill-health and pollution, while reducing waste, eliminating hazards and mitigating environmental and social impacts.
- Creating a safe and work-friendly environment for all stakeholders with due participation and commitment from everyone. Safety shall always take the highest priority in all situations.
- Improving our Product Quality continually through innovations, process optimizations, and risk identification.
- Ensuring that all food-related packaging material is produced, stored, and delivered in safe and hygienic
  conditions as per relevant requirements. Where applicable, we will ensure supply of Halal Packaging
  material and consumer products with effective communication on Halal/food issues with suppliers,
  customers, and relevant interested parties in the food chain.
- Improving our energy performance by avoiding energy and utilities' wastage, optimum consumption, supporting the purchase of energy-efficient products, services, and designing for improvement in energy performance where applicable.
- Leading by example and committing to reducing our carbon and water footprint to an optimum level where possible.
- Setting objectives and targets that are monitored regularly to review our Management Systems and ensure that these objectives are aligned with organizational context.
- Ensuring the needs and expectations of our customers and other interested parties are met.
- Ensuring compliance with all applicable legal, statutory and regulatory requirements.
- Ensuring continual improvement as a result of formal internal/external audits and management reviews, which are conducted at least once a year for applicable standards.
- Improving the competency and skills of our people at all levels through adequate information sharing, training and supervision provided to ensure that all organizational needs are met.
- Ensuring all stakeholders have access and understanding of the IMS policy (made publicly available), relevant procedures and supporting documentation, through training and provision of information.

This is our long-term commitment and we shall continually strive to improve our policies, procedures, programs, systems and standards.

Syed Hyder Ali

Spedlyderfol

Chief Executive & Managing Director







#### **Our Approach to Sustainability**

At Packages Group, our commitment to sustainability is deeply ingrained in our corporate ethos and aligns with our renewed sustainability strategy that embraces ESG principles. Our mission, "Creating a Better Tomorrow," embodies our dedication to global collaboration, striving to enhance our positive impact while diligently minimizing any adverse effects.

Throughout our history, sustainability principles and actions have been integral to our company's strategy, culture, and daily operations. Guided by our Founder, Syed Babar Ali, we have a proud tradition of giving back to our communities, underpinned by values such as innovation, entrepreneurship, humanity, and a people-centric ethos. We ensure that our achievements translate into socio-economic advancements for the communities we engage with, providing our customers, employees, and communities with every opportunity to prosper.

For Packages Group, sustainability transcends being a mere means to reduce negative externalities and manage risks. Instead, we view it as a profound opportunity for innovation, growth, and the pursuit of purpose-driven, impact-oriented, and enduring value creation. Our renewed sustainability strategy, pivoting from People, Planet, Prosperity to Trust, Stewardship, and Excellence, is fortified by our Green Vantage and Sustain Right approaches, amplifying our commitment to fostering a sustainable future.



Our dedication to creating social value reflects our core mission: to provide products and services essential for society's transition towards a more sustainable future. We are committed to fulfilling this role responsibly. We recognize that our stakeholders and partners are placing increasing emphasis on our sustainability performance, considering it a vital factor in evaluating our industry. Our aim is to consistently enhance and surpass these expectations.

As we navigate the path towards a resilient future, Packages Group is formulating a comprehensive sustainability approach that revolves around the concept of "Creating harmony between people, planet, and prosperity." Our mission is to contribute to a better tomorrow by going beyond mere environmental compliance and embracing long-term social and environmental responsibility, ensuring the sustainable growth of our business.

At the core of our corporate culture lies the commitment to shape and fortify the economic, social, and financial well-being of communities. Packages Group's sustainability journey is evident in our adherence to the United Nations Global Compact and our alignment with numerous national and international standards.

#### Our ESG Philosophy

At Packages, our ESG philosophy is not just a statement; it's a guiding principle that shapes our daily operations, influences our strategic decisions, and reflects our dedication to creating a more sustainable, responsible, and ethical future for our Group and the world. We are committed to creating sustainable, responsible, and ethical packaging materials that benefit our customers, employees, suppliers, and the environment while contributing to a better future for all.

#### "Building resilience through sustainable growth"

We are committed to continuing the growth of an impactful business, grounding our actions on sustainability principles to protect our planet and future. This means embedding social responsibility in each product and process towards preserving a greener and livable environment. Our entire value chain and all processes are anchored upon sustainable resilience and an unwavering commitment to fundamental business principles without compromising our growth and expansion.

#### **Our Aspiration**

At Packages Group, our aim is to leverage ESG principles as a competitive advantage in comparison to our business rivals and other boutique firms. We recognize that companies with successful ESG initiatives tend to enhance their market position and bolster their brand strength relative to competitors.

We aim to be more appealing to ESG-focused stakeholders, as ESG consciousness and investing have become integral parts of our markets. Packages Group aspires to be the preferred choice and a shining example for Green and Sustainable investments and business practices.

#### **Our Refreshed ESG Strategy**

#### GreenVantage | SustainRight

Creating a better and sustainable tomorrow by turning environmentally conscious practices into our competitive advantage and our commitment to ethical and responsible business.

#### GreenVantage

Emphasizes our competitive advantage in sustainability and environmentally conscious practices.



#### SustainRight

A play on "sustainability" and "doing what's right," conveying our commitment to ethical and responsible practices.

At Packages, sustainability is woven into our business model, and we can have the most significant positive impact by helping to create a low-carbon, circular economy. It's not a sojourn but a transformation, we alone cannot make happen. We need our people, customers, suppliers and other stakeholders to work with us in shaping our collective better and sustainable tomorrow.

We are refreshing our strategy with our GreenVantage and SustainRight Sustainability Strategy and set ambitious near and long-term targets that confirm our commitment to the circular economy and our purpose of redefining packaging for a more-thanever-evolving world.

Our GreenVantage and SustainRight Strategy sets and communicates our aspirations, focusing on the sustainability challenges we face today and those that will impact our joint tomorrow. This allows us to be the front-runner for a sustainable, low-carbon, circular economy in Pakistan.

#### Our Sustainability Policy

Our Sustainability Policy describes our overall approach to sustainability. At the same time, our code of conduct and other policies and guidelines on specific sustainability topics further elaborate our approach, while also guiding our employees in their everyday work.

# Packages Group Sustainability Policy





This Policy applies to all employees and third parties who undertake activity for and on behalf of Packages Limited. It applies to all goods and services we procure, our direct operations and services we provide to our customers. At Packages Group we are committed to creating a sustainable society, managing our operations in a way that covers the social, environmental, and economic objectives throughout the value chain, with human rights integrated into all that we do. We are guided by our Core Values - Lead, Care, Respect, Honesty and Courage

Our Sustainability Agenda is based on the Triple Bottom Line approach of People, Planet and Prosperity, supporting the UN Global Compact on human rights, labor, environment and anti-corruption aiming to follow and promote good sustainability

All business activities are carried out under this philosophy and aspire for sustainable results for stakeholders" benefits and acceptance. To do this, sustainability considerations are woven throughout a suite of interdependent policies and procedures, which are implemented collectively to deliver the objectives of our Sustainability Policy.

We are committed to accountability and transparency in our sustainability performance

#### 2.0 Objectives

- To promote an ethical company culture that goes beyond complying with regulations
- To integrate sustainability into all our business models and decisi
- To ensure employees are fully aware of our Sustainability Policy and are committed and empowered to implementing and improving it
- To minimize the impact of our activities and products on the environme
- To ensure our products and services respond to a growing awareness of sustainability
- To make partners aware of our Sustainability Policy and encourage them to adopt sound sustainable management practices.
- To review, annually report, and to continually strive to improve our sustainability performance

Packages Group is committed to contributing to a more sustainable society and to continually improve the positive impacts by: Complying with and exceeding where practicable, applicable legislations, regulations, codes of practices and ethical

- Ensuring the human rights of everyone under the influence of the organization are provided as per the United Nations
- Ensuring a safe and rewarding workplace for all employees, free of discrimination and harassment while aiming to contribute to the vitality of the communities around our operations Utilizing natural resources with care by creating and seeking approaches and methods of optimized consumption, waste
- reduction and resource efficiency measures. Ensuring our systems and procedures prevent pollution, and minimize
- We ensure responsible sourcing of goods and services.

  We articulate our shared values, and wherever possible, establish clear metrics and use them to track our sustainability performance.

Packages Group as part of its sustainability objectives is committed to communicating these objectives to its suppliers. employees and other stakeholders and to support, promote and conform with this Policy

This Policy and the actions arising from it will be annually reviewed as part of the business strategy





#### Packages Group SEMA (Stakeholder Engagement and Materiality Assessment) Policy

Packages Limited being cognizant of the significance of responsible and transparent corporate practices and in alignment with the adopted reporting standards including Global Reporting Initiative (GRI) standards, the IFRS, the UN SDGs defines the Stakeholder Engagement and Materiality Assessment [SEMA] Policy through this document.

This SEMA Policy outlines the Company's approach to engaging with stakeholders and identifying Material Topics for the purpose of planning our ESG initiatives and later reporting on the progress of our initiatives to demonstrate the achievement of our sustainability-related business commitments.

#### **Key Sustainability Milestones 2023**



#### **UN Global Compact Commitment**

## The impact on our people...

- 776 employees got free Diabetes screening
- 539 employees got free Hepatitis B and C screening
- 137 employees got free general health check up
- 1,859 employees engaged in Environment related trainings
- 325 employees engaged in 5 focused events on Women's issues including health and wellbeing, workplace harassment, digital safety
- ullet 110 free mammography's since 2017 through collaboration with Cancer Care Hospital
- 2,134 employees engaged in social campaigns including Mental health, inclusion of disabilities, prevention of child labor, values and code of conduct
- 117 suppliers trained on environmental, social and governance
- 7,003 people from supply chain communities served through medical camps

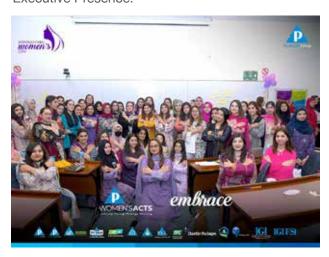




## International Campaigns and Employee Engagement

#### **International Women's Day 2023**

International Women's Day was celebrated at the Packages Group in collaboration with our new brand Embrace. Female employees from across the Group representing Packages Limited, Packages Convertors Limited, Bulleh Shah Packaging Pvt. Ltd., DIC Pakistan Limited, Tri Pack Films Ltd., Packages Mall, OmyaPack, Starch Pack, and IGI participated in the event in addition to our senior management represented by the Group CEO & MD, Syed Hyder Ali, Syeda Henna Babar Ali, Mr. Jawad Gilani, Mr. Waqas Munir, Mr. Ahsan Cheema and Mr. Tariq Ikram were also present to support the women of the Packages Group and endorse the Group's commitment towards gender equality and sustainable development. A half-day workshop on unconscious bias was conducted by Ms. Medeeha J. Khan from the Center of Advanced HR and Executive Presence.



#### **ACTS 6th Anniversary**

The 6th Anniversary of our women's platform ACTS was celebrated with a discussion on an important issue prevalent in Pakistan - Domestic Violence and Abuse. ILO's new convention C-190 also addresses this issue as a part of the impact on employee health and wellbeing due to domestic violence and abuse. Our esteemed panel included Ms. Massarat Misbah from Smile Again Foundation, Dr. Noreen Zafar, renowned gynecologist, and social activist, Ms. Medeeha J. Khan from CHREP, Dr. Qurat-ul-Ain, a clinical psychologist from Pheonix Foundation for Research and Development, and last but not the least Ms. Sidra Humayun from UN Women Pakistan. Syeda Henna Babar Ali shared her views on the subject and how to address it effectively. Dr. Haiga Nasir a renowned self-defense trainer also conducted a talk on how to protect yourself if faced with such circumstances. The event was attended by more than 70 women from different companies including Packages Limited, Packages Convertors, Bulleh Shah Packaging, DIC Pakistan Limited, OmyaPack, Starch Pack, and Packages Mall. The event concluded with a cake-cutting ceremony to celebrate the 6-year journey of Actively Caring through Sharing.



#### **Mother's Day**

Packages organized a Women's ACTS (a forum for women at Packages Group) session on account of Mother's Day in Lahore. Working women in general and working mothers specifically face a lot of challenges while balancing their responsibilities with their careers. An interactive discussion on how to overcome those challenges and what improvements can be made to our policies was led by the Group Sustainability Team, along with valuable insights from Syeda Henna Babar Ali, Chairperson of DIC Pakistan Limited, and Advisor Consumer Division at Packages Limited. Former CEO of Starch Pack Ms. Humaira Shazia, the founding member of the ACTS platform also shared her experience over a long career. Ms. Afia Mansoor from Maria B. Cares was the guest speaker at the event. We also took the opportunity to thank and acknowledge our dear colleague Ms. Robina Aziz, who has served the Packages Group for over three decades before she retired the following month.



#### **Elimination of Violence against Women**

The International 16 Days Campaign is a global initiative aimed at combating violence directed towards women and girls. This annual campaign





## INTERNATIONAL DAY

# FOR THE ELIMINATION OF VIOLENCE AGAINST WOMEN

NOVEMBER 25

spans from November 25th, observed as the International Day for the Elimination of Violence against Women, to December 10th, recognized as Human Rights Day.

Aligned with our Core Values of Care, Respect, Lead, Honesty, and Courage, and in adherence to our commitment to achieving the Sustainable Development Goals, we actively participate in the 16 Days of Activism endorsed by the United Nations.

As part of our ongoing efforts and in continuation of our annual campaign on the Prevention of Sexual Harassment in the Workplace, we organized a dynamic and interactive session on "Respectful Workplaces" at Irshad Hall, Packages Limited, Lahore.

This initiative reflects our dedication to fostering a work environment that upholds the principles of dignity and safety for all. 45 people representing PL, PCL, BSP, DIC, PREPL, OmyaPack and Starch Pack participated in this training with a total of 90 manhours invested.

#### **Code of Conduct**

Code of conduct serves as a framework for promoting ethical behavior, fostering a positive and inclusive environment, and ensuring accountability. Packages Group conducted several COC trainings across the Group to empower its employees to handle ethical issues they face in everyday work, aligned with our Core Values of Care, Respect, Lead, Honesty, and Courage. A total of 87 employees participated in the training.





# Environment, Health & Safety

# Successful Food Safety Audit - BRC Hi-Hygiene Audit for Packaging Material With AA Grade

During the year, we had a successful completion of a Food Safety Audit – BRC Hi-Hygiene Audit with AA Grade, focusing on packaging material. This audit is crucial in ensuring that Packages maintains the highest standards of food safety throughout its operations. The successful completion of the BRC Hi-Hygiene Audit signifies Packages Group's dedication to ensure the highest level of safety and quality in packaging materials. It also highlights the Group's ongoing commitment to provide customers with products that meet or exceed industry standards for food safety.

# Successful FSSC 22000 V5.1 Recertification - Food Safety System Certification (Extension to Scope Audit)

We are pleased to announce that during the year we achieved successful recertification of Packages' Food Safety System Certification (FSSC) 22000 V5.1. This recertification includes an extension to the scope audit for Paper Straw Material, ensuring continued compliance with the highest standards of food safety. During the recertification and extension to scope audit, Packages underwent a thorough evaluation of its food safety management system. The audit team meticulously examined all aspects of the Packages' operations to assess compliance with the FSSC 22000 V5.1 requirement.



#### **Mock Drills Conducted at Packages Lahore**

In a dedicated effort to fortify our commitment to employee safety, we have conducted comprehensive mock drills across our entire factory. From fire-fighting to snake mock drills, these simulations tested the mettle of our emergency response teams and showcased the collective preparedness of our workforce. The active engagement of every team member, coupled with realistic scenarios, and thorough debriefings, has not only strengthened our safety protocols, but also boosted confidence across the Group in our ability to navigate unforeseen

challenges. These mock drills underscore our utmost dedication to maintaining a secure, and resilient workplace for all.



# Group EHS Trainings – Awareness Session on ERP, Fire Safety, Risk Assessment, PTW, Rescue, First Aid, Food Safety and Halal Certification

Management and shop floor training is a pivotal element in enhancing the skills, knowledge, and morale of all employees working in manufacturing or production environments. A positive and effective training program not only contributes to increased productivity, but also fosters a safer and collaborative workplace. Workers were trained on key strategies to maximize the positive effectiveness of fire safety, ERP, first aid, CPR, risk assessment, PTW, social compliance, food safety, and Halal Certification.

#### **Successful Customer Audits**

During the customer audits, team's professionalism, attention to detail, and adherence to industry standards were evident throughout. The constructive feedback provided during the review has been invaluable in helping us identify areas for improvement, and further enhance our processes across the Group. Customer audits are a very important part of validating management system implementation. Customer audits including Pepsi-Cola, Nestle, Ismail Industries, Qarshi, and, Yums were conducted successfully.

#### **Dengue Control and Awareness Campaign**

The EHS dengue team developed a comprehensive approach through effective work, and collaborative efforts to control the risk of dengue among employees. In line with this initiative, the team did an awareness campaign to educate people about the prevention of dengue fever. This plan included different aspects like making people aware, watching for larvae, finding cases early, and doing research. All the departments worked together to control dengue and aware masses about it.



# 2nd Safety Awareness Week Celebrations at Packages Group

The 2nd Safety Awareness Week was celebrated at Packages Group with active participation from all the Group Companies. The week-long event featured multiple safety activities aimed at promoting awareness, knowledge, and skills related to workplace safety. Some of the activities conducted during the Safety Awareness Week included work-related quizzes, hazard-hunting activities, fire safety & ERP mock drill, basic life support and first aid training. Additionally, awards & recognition were given to acknowledge outstanding contributions to safety. This recognition aimed to motivate employees, and teams to maintain high safety standards, and actively participate in safety initiatives.

## Smog Awareness Session - EHS Collaboration with WWF

Packages EHS team, in collaboration with WWF, conducted a smog awareness session which focused on addressing the issue of smog. In addition to the session, several other smog awareness initiatives were implemented to further promote safety, and awareness among the employees. These initiatives included an awareness campaign, environmental monitoring, HTV fitness audits, and raising awareness through employee notifications & alerts.

#### **Road Safety Awareness Training**

A Road Safety awareness campaign was conducted in August 2023 with the main theme focusing on safe driving. Various topics were covered including preride checkups, misconceptions and good practices of driving. The training was very well received by the employees.

# **Behaviour-Based Safety Training for Senior Management**

Behavior-Based Safety Training was tailored for our senior management within the Group. This specialized initiative was designed to cultivate a safety-first mindset among our leadership, emphasizing the pivotal role that behavior plays in creating a secure workplace. Through interactive sessions and practical activities, our senior management gained insights into identifying and mitigating potential risks. The enthusiastic participation underscores our leadership's commitment to setting and promoting a culture of safety.

# Basic Lift Support Awareness Training in Collaboration with Rescue 1122 Team

This targeted initiative focused on equipping our workforce with essential knowledge and skills related to basic lifesaving practices. The training, comprising practical demonstrations, and expert

guidance, emphasized the importance of proper lifesaving techniques to prevent injuries and promote a culture of well-being.



# **Building Safety Measures Certificate from Rescue 1122**

Packages Group received a "Building Safety Measure Certificate" from the Rescue 1122 Team as the first high-rise building in Punjab i.e. Packages Mall and others being extruder hall (BUFP) and tissue manufacturing hall (BUCP). The collaborative efforts between our team have resulted in the recognition of our buildings' safety standards.

#### **Appreciating our Fire Heroes**

Certificates of Appreciation were given to the best fire officers in the factory for their exceptional dedication, skill, and commitment to maintain topnotch fire safety protocols. These individuals have gone above and beyond to ensure the safety of our workplace. Their expertise is not only commendable but also instrumental in upholding the highest standards of fire safety.



# Awareness Session on Basic Life Support - By First Response Initiative of Pakistan

EHS is thrilled to highlight the impactful Awareness Session on Basic Life Support conducted by the First Response Initiative of Pakistan. This session not only equipped participants with essential life-saving skills, but also forecasted a culture of preparedness within BSP and DIC Pakistan. The main topics covered were CPR, basic bleeding control and safe mobility. This feature serves as a testament to the power of education in saving lives, and building resilient communities.



# Stakeholders' Relationship & Engagement

## Stakeholders' Relationship & Engagement

Packages understand listening to stakeholders is vital to our success. That's why your Company is an active participant in identifying and engaging its stakeholders to stay adaptable. The management of your Company believes in having open communication with its stakeholders and ensuring that all information is disclosed to promote transparency and visibility.

The Company engages with a wide range of stakeholders through day-to-day interactions with its partners, regulators, and government bodies; regular dialogue with stakeholders, employees, and investors to follow its business priorities of Innovation, Performance, and Trust in letter and spirit.

In the performance of its legal duty to promote the success of the Company, we have regard to a number of factors, including listening to and considering the views of shareholders and other key stakeholders and are familiar with the potential impacts of decisions it makes on our stakeholders, the environment and the communities in which we operate.

We try to engage with shareholders in several ways. This includes regular communications, the general meetings, corporate briefing sessions and other investor relations activities. We announce our financial results on a quarterly basis and our annual results are included in our Annual Report. All shareholders receive Annual Report and Notice of our Annual General Meeting. We strive to make full disclosure of all material information to all stakeholders by various announcements on our website, to the Stock Exchange and other sources available to help investors to make informed

decisions.

Dialogues with stakeholders enable the Company to identify and prioritize significant issues and develop responses that are in the best interests of society, as well as shareholders. Engagement with the Company's main stakeholder groups, including shareholders, investors and employees, at all levels of the organization and across the enterprise is summarized below:

#### Shareholders and Investors

- · General meetings of shareholders
- · Corporate briefing sessions
- Annual reports
- Quarterly financial statements and directors' reports thereon
- · Company's website
- Dedicated email address for managing shareholders relations

#### **Employees**

- Employee surveys
- Sessions with leadership teams across the Group
- · Conferences and other engagement activities
- · Employee portal
- Trainings
- · Several other engagement initiatives

#### Government and Regulators

- Scheduled meetings
- · Industry conferences
- Trade associations
- · Written communication
- · Facility visits
- Training session



Timely submission of data for review and compliance

#### **Banks**

- Continuous engagement for a mutually beneficial relationship
- · Arranging formal and informal meetings

#### **Local Community**

· CSR initiatives

The frequency of aforementioned engagements is based on business needs and corporate requirements as specified by the Listed Companies (Code of Corporate Governance) Regulations, 2019, Companies Act, 2017 and / or PSX Rule Book or as stipulated and required under defined procedures.

## Investors' Grievance / Redressal of Investors' Complaints

Packages Limited is committed to ensure that grievances notified by the shareholders are handled and resolved efficiently at an appropriate level within shortest possible time.

The Company is also committed to provide equal and fair treatment to all shareholders through transparent investor relations, increased awareness, effective communication and prompt resolution of shareholders' complaints. Further, the Company maintains a record of all such grievances along with actions taken for resolution.

Company's ethics for the Shareholders Grievance are as follow:

- All the Shareholders are always treated fairly and equally.
- Complaints raised by shareholders are dealt with courtesy and in a timely manner.
- The Management works in good faith and without prejudice towards the interests of any of the shareholders.

The Company has internally established a mechanism for shareholder grievances handling. The Company has a dedicated Shares Department and appointed an independent Share Registrar (FAMCO Share Registration Services Pvt. Limited) to provide share related services and to resolve issues of the shareholders.

Complaints are initially lodged with the Shares Department and Share Registrar of the Company who expeditiously takes necessary actions. The Share Registrar forwards the complaints to the Company if these fall outside their domain.

The shareholders can submit a complaint through a dedicated email address (share.desk@packages. com.pk) which is also available at the Company's website in line with directives of SECP. The grievances can also be notified through phone call or post to the Company.

#### Issues Raised at the last General Meeting

No significant issues were raised by the shareholders during the General Meeting, however an interactive Q&A session took place amongst the shareholders and the Management and the queries were answered to the satisfaction of the former by the latter.

#### Investors' Section on Website

In order to provide ease of access to information, Company's latest information for investors and other stakeholders is available on our website, under the "Investors" section and can be accessed at https://www.packages.com.pk/investor-relations/

This page is updated in order to provide transparent, adequate and updated information to all investors and stakeholders in compliance with the rules and regulations of SECP.

## Reasonable opportunity to the shareholders for participation in the General Meetings

Keeping in line with the rules and laws, Packages circulates the notice(s) for its general meetings in widely circulated English and Urdu newspapers across Pakistan along with due publication using PUCARS, the automated system of the Pakistan Stock Exchange. In addition to the above, general meetings are held at a convenient location in order to facilitate the attendance of the shareholders. Also in line with requirements of the SECP, the meetings are held on a hybrid model i.e. in-person and via video conferencing arrangements to ensure maximum participation while being socially responsible in context of holding large public gatherings.





## Leadership Structure



MR. TOWFIQ HABIB CHINOY (Since 21 May 2008)

Mr. Towfiq Habib Chinoy, Non-Executive Director, has been associated with the Company as the Chairman of its Board of Directors since 2008. He was the Managing Director of International Industries Limited (IIL) for 37 years until 2011. He was also the founding Managing Director of International Steels Limited (ISL) and served for 8 years until 2015. Currently, he is the Chairman of Yaqin Steels Limited and Director of Standard Chartered Bank (Pakistan) Limited. He is a Trustee of the Mohatta Palace Gallery Trust. Amongst the positions he has previously held are Chairman of the International Steels Limited, Board of Governors at Indus Valley School of Art & Architecture for two terms, Chairman of Jubilee General Insurance Company Limited for 23 years, Chairman of Pakistan Cables Limited for 14 years and Chairman of PICIC Commercial Bank Limited for 3 years. He has also been a Director of National Refinery Limited, Linde Pakistan Limited, Jubilee Life Insurance Company Limited and Pakistan Centre for Philanthropy. Mr. Chinoy has also served on the Advisory Boards of the Ministry of Communications, Engineering Development Board and Port Qasim Authority – Government of Pakistan and has also been the Vice-Chairman of Pakistan Business Council. He is also a certified director from the Institute of Directors.



SYED HYDER ALI Since 25 August 1994

Syed Hyder Ali joined Packages Limited in July 1987 and presently holds the position of Managing Director and CEO of the Company and IGI Holdings Limited. He has done his Masters in Sciences from Institute of Paper Chemistry and has also served as Mill Manager of Paper and Board operations of the Company.

He is also the CEO/Deemed Director of Packages Convertors Limited and holds directorship in several companies including IGI Life Insurance Company Limited, IGI General Insurance Limited, Babar Ali Foundation, IGI Investments (Private) Limited, Nestle Pakistan Limited, Packages Real Estate (Private) Limited, Flexible Packages Convertors (Pty.) Limited, Packages Lanka (Private) Limited, Hoechst Pakistan Limited, Bulleh Shah Packaging (Private) Limited, Packages Trading FZCO, National Management Foundation, Pakistan Centre for Philanthropy, Tri-Pack Films Limited and Syed Maratib Ali Religious & Charitable Trust Society. He also serves on the boards of several philanthropic, educational, charitable and business support organizations including Ali Institute of Education, International Chamber of Commerce, Lahore University of Management Sciences and World-Wide Fund for Nature – Member Advisory Council. He is also serving on the Board of Trustee of Packages Foundation.



SYED SHAHID ALI Since 25 May 2005

Syed Shahid Ali is currently associated with the Company as Non-Executive Director. He is the Chairman of Treet Corporation Limited and Gulab Devi Chest Hospital. He also holds directorship of several other companies including First Treet Manufacturing Modaraba, Global Assets (Private) Limited, Hi-Tech Alloy Wheels Limited, IGI Holdings Limited, Loads Limited, Multiple Autoparts Industries (Private) Limited, Renacon Pharma Limited, Specialized Autoparts Industries (Private) Limited, Specialized Motorcycles (Private) Limited, Treet Battery Limited, Treet Holdings Limited and Treet Power Limited. He is also actively involved in social and cultural activities and holds senior positions on the governing boards of several hospitals and philanthropic organizations, including Presidentship of Liaquat National Hospital.



MR. HASAN ASKARI Since 29 May 2020

Mr. Hasan Askari is an Independent Director on the Board of Packages Limited. He has a rich background in investment banking, principally on the advisory side as well as in debt capital markets.

At Old Mutual, his last executive position, he ran the Group's business in the UK, Europe, and Asia. He was one of the five executives who ran the Group worldwide. Old Mutual plc, which now has its regional businesses listed separately, was listed on the London Stock Exchange with a market capitalization in excess of £20 billion. Mr. Askari also holds a directorship in a philanthropic organization namely The Hasan A. Foundation and is also a trustee of Packages Foundation. He is also a certified director from Pakistan Institute of Corporate Governance.



MR. ATIF ASLAM BAJWA Since 26 August 2022

Mr. Atif Bajwa is the CEO and Director of Bank Alfalah Limited. He has an extensive international career spanning more than 40 years of executive leadership roles in banking and of multiple boards and public interest positions. He started his professional journey with Citibank in 1982, and has since held numerous senior positions in large local and multinational banks, including President/CEO of MCB Bank and Soneri Bank, Regional Head of Citigroup for Central and Eastern Europe, Head of Consumer Banking of ABN AMRO's Asia Pacific Region, and Country Manager of ABN AMRO Pakistan. Mr. Bajwa has been active in business, social and public interest areas and has led key advocacy institutions to impact economic and social sectors. In this regard, he has served as the Chairman of Pakistan Business Council (PBC) and the President of Overseas Investors Chamber of Commerce and Industry (OICCI). He has also served as Director on boards of various private and public sector companies. Mr. Bajwa received his education from Columbia University, New York.

Mr. Bajwa currently holds directorship in Alfalah Insurance Company Limited, Avant Hotels (Pvt.) Limited, Karachi Education Initiative, Minhal Finance S.A., Pakistan International Airlines Corporation Limited, PIA Investment Limited, Roosevelt Hotel Corporation N.V., and the Institute of Bankers in Pakistan. He is also a certified director from Pakistan Institute of Corporate Governance.



MS. SABA KAMAL Since 29 May 2020

Ms. Saba Kamal has extensive experience working for IBM Corporation in Pakistan and internationally including 20 years in senior leadership roles. She started her career as a System Engineer and rose to client-facing and leadership positions such as Banking, Finance & Securities Leader, South Territory Manager, and Products Manager and established and led IBM Software Group in Pakistan.

From 2010 to 2019, Ms. Saba Kamal held regional roles and was promoted to Executive in IBM Middle East & Africa. She led the Web Sphere and Middleware teams in the region comprising the Middle East, Pakistan, all of Africa and Turkey. She was also the Executive Strategic Projects and responsible for key projects, geographical expansion of operations and special initiatives.

Ms. Saba Kamal is an MBA from IBA Karachi and has done various courses within IBM's education centers as well as from Insead, Boston University and China Europe International Business School. She is also a certified director from Pakistan Institute of Corporate Governance.

She is associated with the Company as an Independent Director and also holds directorship in Habib Bank Limited and is a Member of the Governing Body of Institute of Business Administration.





MR. TARIQ IQBAL KHAN
Since 22 October 2001

Mr. Tariq Iqbal Khan is associated with the Company as a Non-Executive Director. He is a Fellow member of the Institute of Chartered Accountants of Pakistan with a diversified and rich experience of more than 45 years. He has held leading policy-making positions in various associations and institutions in the country, including being a Founding Director and President of Islamabad Stock Exchange, Commissioner and Acting Chairman Securities and Exchange Commission of Pakistan and Managing Director/Chairman at Investment Corporation of Pakistan/National Investment Trust.

He holds Chairmanship in Interloop Asset Management Limited and Packages Convertors Limited and directorship of Attock Refinery Limited, Pakistan Oilfields Limited, Shifa Medical Center Islamabad (Pvt.) Limited, and KIA Lucky Limited. He is also serving on the Board of Trustees of High-Altitude Sustainability Trust, Human Element Foundation, Islamic International Medical Trust and Pakistan Academy of Engineering Endowment Fund. Moreover, he is also a member of Audit Oversight Board and Society for the Promotion of Engineering Sciences and Technology in Pakistan. He is also a certified director from Pakistan Institute of Corporate Governance.



SYED ASLAM MEHDI Since 23 August 2007

Syed Aslam Mehdi, Non-Executive Director and Group Head External Affairs has a Masters' degree in Business Administration from Institute of Business Administration, Karachi and has been associated with different companies of the Packages Group in various capacities over the years. He also served as the General Manager of Packages Limited from September 2008 to September 2014.

Currently, he holds directorships on the Board of Directors of Bulleh Shah Packaging (Private) Limited, DIC Pakistan Limited, Packages Real Estate (Private) Limited, Packages Lanka (Private) Limited and Packages Convertors Limited. He is also a member of the Board of Governors of the National Management Foundation (LUMS), Ali Institute of Education and Babar Ali Foundation. He is also serving on the Board of Trustees of Packages Foundation. He is also a certified director from the Institute of Chartered Accountants of Pakistan.



MR. JOSEF MEINRAD MUELLER Since 21 April 2014

Mr. Josef Meinrad Mueller is associated with the Company as a Non-Executive Director. He was born in Switzerland where he obtained his education including MBA from IMD (formerly IMEDE) in Lausanne where he also served as an Executive-in-Residence. He has over 40 years of senior international management experience at the Nestle Group in developed and emerging markets. He is familiar with Pakistan where he served as Managing Director of Nestle Pakistan Limited during 1992-1995. Throughout his international career, he was entrusted with several senior leadership positions in different countries, including his important role as CEO and Chairman of Nestle in the Greater China Region. Following his retirement from the Nestle Group, Mr. Mueller continues to remain very active in the international business world as an independent business advisor.



MR. OSMAN KHALID WAHEED (Since 30 October 2023)

Mr. Osman Khalid Waheed is the Chief Executive Officer and Director of Ferozsons Laboratories Limited which he joined in 1993 after obtaining his undergraduate degree from Harvard University, USA. He has worked in logistics, sales and marketing before assuming the role of Company President in 1999.

During this period, Ferozsons expanded its portfolio of medical solutions for critical diseases by forging alliances with a number of leading international partners including the Boston Scientific Inc., USA the world's leading manufacturer of medical devices, a joint venture with the Bago Group of Argentina to establish BF Biosciences Limited, Pakistan's first biotech pharmaceutical manufacturing company and Gilead Sciences, Inc. USA for their range of Hepatitis C and anti-viral therapies, to name a few.

Mr. Waheed is currently serving on the boards of a number of other companies including Packages Limited, and BF Biosciences Limited, and is also a Trustee of Lahore University of Management Sciences and has previously served on the boards of Murree Brewery, Nestle Pakistan Limited, Trade Development Authority of Pakistan (TDAP), Pakistan Industrial Development Corporation (PIDC), and as President of the Rawalpindi Chamber of Commerce and Industries.



## **Principal Board Committees**

#### **Audit Committee**

(Non-Executive Director)

Mr. Hasan Askari Chairman (Independent Director)

Syed Shahid Ali Member

Mr. Atif Aslam Bajwa Member (Non-Executive Director)

Mr. Tariq Iqbal Khan Member (Non-Executive Director)

Mr. Osman Khalid Waheed Member (Independent Director)

Mr. Soban Waqar Secretary

#### **Terms of Reference of Audit Committee**

The terms of reference of the Audit Committee include the following:

- a) Determination of appropriate measures to safeguard the Company's assets;
- Review of annual and interim financial statements of the Company prior to their approval by the Board of Directors, focusing on
- · Major judgmental areas;
- · Significant adjustments resulting from the audit;
- · Going-concern assumption;
- Any changes in accounting policies and practices;
- · Compliance with applicable accounting standards;
- Compliance with regulations and other statutory and regulatory requirements; and
- All related party transactions.
- Review of preliminary announcements of results prior to external communication and publication;
- d) Facilitating the external audit and discussion with external auditors of major observations arising from interim and final audits and any matter that the auditors may wish to highlight (in the absence of management, where necessary);
- e) Review of management letter issued by external auditors and management's response thereto;
- f) Ensuring coordination between the internal and external auditors of the Company;
- g) Review of the scope and extent of internal audit, audit plan, reporting framework and procedures and ensuring that the internal audit function has adequate resources and is appropriately placed within the Company;
- h) Consideration of major findings of internal investigations of activities characterized by fraud, corruption and abuse of power and management's response thereto;

- Ascertaining that the internal control system including financial and operational controls, accounting system for timely and appropriate recording of purchases and sales, receipts and payments, assets and liabilities and the reporting structure are adequate and effective;
- j) Review of the Company's statement on internal control systems prior to endorsement by the Board of Directors and internal audit reports;
- k) Instituting special projects, value for money studies or other investigations on any matter specified by the Board of Directors, in consultation with the Chief Executive Officer and to consider remittance of any matter to the external auditors or to any other external body;
- Determination of compliance with relevant statutory requirements;
- m) Monitoring compliance with the best practices of corporate governance and identification of significant violations thereof;
- n) Review of arrangement for staff and management to report to Audit Committee in confidence, concerns, if any, about actual or potential improprieties in financial and other matters and recommend instituting remedial and mitigating measures;
- o) Recommend to the Board of Directors the appointment of external auditors, their removal, audit fees, the provision of any service permissible to be rendered to the Company by the external auditors in addition to audit of its financial statements, measures for redressal and rectification of non-compliances with the Code of Corporate Governance. The Board of Directors shall give due consideration to the recommendations of the Audit Committee and where it acts otherwise, it shall record the reasons thereof;
- p) Ensuring that risk mitigation measures are robust;
- q) Ensuring that appropriate extent of disclosure of company's risk framework and internal control system is given in the Directors Report; and
- r) Consideration of any other issue or matter as may be assigned by the Board of Directors.

## Human Resource and Remuneration (HR&R) Committee

Ms. Saba Kamal Chairperson (Independent Director)

Syed Hyder Ali Member (Chief Executive Officer & MD)

Mr. Hasan Askari Member (Independent Director)



Mr. Atif Aslam Bajwa
(Non-Executive Director)

Mr. Towfiq Habib Chinoy
(Non-Executive Director)

Mr. Josef Meinrad Mueller
(Non-Executive Director)

Mr. Jawad Gilani

Member
Secretary

## Terms of Reference of Human Resource And Remuneration (HR&R) Committee

The terms of reference of the Human Resource and Remuneration (HR&R) Committee include the following:

- a) Recommendation to the Board for consideration and approval a policy framework for determining remuneration of Directors (both Executive and Non-Executive Directors and members of senior management). The definition of senior management will be determined by the Board which shall normally include the first layer of management below the Chief Executive Officer level;
- b) Undertaking annually a formal process of evaluation of performance of the Board as a whole and its Committees either directly or by engaging external independent consultant and if so appointed, a statement to that effect shall be made in the Directors" Report disclosing therein name and qualifications of such consultant and major terms of his/its appointment;
- Recommending Human Resource Management Policies to the Board;
- d) Recommending to the Board the selection, evaluation, development, compensation (including retirement benefits) of Chief Executive Officer, Chief Financial Officer, Company Secretary and Head of Internal Audit;
- e) Consideration and approval on recommendations of Chief Executive Officer on such matters for key management positions who report directly to Chief Executive Officer;
- f) Where human resource and remuneration consultants are appointed, they shall disclose to the Committee their credentials as to whether they have any other connection with the Company;
- g) Considering and making recommendations to the Board in respect of the Board's Committees and the chairmanship of the Board Committees; and
- Keeping the structure, size and composition of the Board under regular review and for making recommendations to the Board with regard to any changes necessary.

## Information Technology & Digitalization Committee

Ms. Saba Kamal (Independent Director)	Chairperson
Mr. Atif Aslam Bajwa (Non-Executive Director)	Member
Mr. Osman Khalid Waheed (Independent Director)	Member

## Terms of Reference of IT And Digitalization Committee

IT and Digitalization Committee shall:

Mr. Faizan Mahmood

a) Review and approve IT and Digitalization Strategy;

Secretary

- b) Review and approve IT Security and Governance Policy;
- Review and monitor on-going projects related to business/IT relevant to the company's policy and goals;
- d) Guide to prioritize new digitalization and ongoing IT projects of the company to achieve company's goals where IT is working as an enabler;
- e) Review All Key Performance Indicators and delivery of the KPIs of Group CIO;
- f) Review and approve capex for acquisition of hardware, software and services as per IT strategy;
- g) Review key aspects of IT such as Business Continuity, integrity and availability of data, cybersecurity, access control and physical control arrangements are in place; and
- h) Review information security/data risks identified by Audit and security systems assessed and monitor their management in line with standard frameworks and recommend actions:

#### **Executive Committee**

Syed Hyder Ali (Executive Director)	Chairman
Syed Aslam Mehdi (Executive Director)	Member
Ms. Iqra Sajjad	Secretary

### **Terms of Reference Of Executive Committee**

Executive Committee is involved in day-to-day operations of the Company and is authorized to conduct every business except the businesses to be carried out by the Board as required by section 183 of the Companies Act, 2017. The Executive Committee meets periodically to review operating performance of the Company against pre-defined objectives, commercial business decisions and investment and funding requirements. The Executive Committee is also responsible for formulation of business strategy, review of risks and their mitigation plan.



## Attendance at Board and Board Committee Meeting- FY 2023

Sr. No.	Name of Director	Board of Directors Meeting	Audit Committee Meeting	HR and Remuneration Committee Meeting	IT & Digitalization Committee Meeting
1	Mr. Towfiq Habib Chinoy	5/5	-	4/4	-
2	Syed Hyder Ali	5/5	-	4/4	-
3	Syed Shahid Ali	1/5	2/4	-	-
4	Mr. Hasan Askari	5/5	4/4	-	-
5	Mr. Atif Aslam Bajwa	3/5	3/4	3/4	2/2
6	Ms. Saba Kamal	5/5	-	4/4	2/2
7	Mr. Tariq Iqbal Khan	5/5	4/4	-	-
8	Syed Aslam Mehdi	5/5	3/4	-	-
9	Mr. Josef Meinrad Mueller	3/5	-	4/4	-
10	Mr. Irfan Mustafa*	2/3	-	1/4	1/2
11	Mr. Osman Khalid Waheed*	0/1	-	-	-

Ω/	Board of Directors Metting held on			Audit Committee Meetings held on		HR&R Committee Meetings held on		IT & Digitalization Committee Meetin held on			
0-	4-Jan-23			22	2-Mar-2	3	05	-Jan-2	23	2	5-May-23
24	4-Mar-23			26	6-Apr-23	3	22	-Mar-2	23	1	9-Oct-23
26	6-Apr-23			24	l-Aug-2	3	24	-Aug-2	23		
25	5-Aug-23			25	5-Oct-23	3	20	-Oct-2	23		
	6-Oct-23										
10.00											7.00
9.00			_			_					
8.00		_									6,00
7.00											5.00
6.00		_		_							4,00
5.00											-2.
4.00											3.00
3.00								-			2.00
2.00											1.00
1.00											77.77
		Hyder Syed Aslam Ali Mehdi	Mr. Hasan Askari	Mr. Josef Meinrad Mueller	Syed Shahid Ali	Mr. Tariq Iqbal Khan leeting Attent	Ms. Saba Kamal	Mr. Irfan Mustafa	Mr. Azif Aslam Bajwa See Meeting At	Mr. Osman Khalid Waheed	-

<sup>\*</sup>Mr. Irfan Mustafa resigned on 25 August 2023 and Mr. Osman Khalid Waheed joined the Board of Directors of the Company on 30 October 2023 as an Independent Director in his place.

## List of Directorships —

DIRECTORS	ORGANIZATIONS
Towfiq Habib Chinoy	Chairman Packages Limited Yaqin Steels Limited
	Director Standard Chartered Bank (Pakistan) Limited
	<b>Trustee</b> Mohatta Palace Gallery Trust
Syed Hyder Ali	CEO & Director Packages Limited IGI Holdings Limited
	CEO - Deemed Director Packages Convertors Limited
	Director Babar Ali Foundation Bulleh Shah Packaging (Private) Limited Flexible Packages Convertors (Pty) Limited Hoechst Pakistan Limited (formerly Sanofi-Aventis Paksitan Limited) IGI General Insurance Limited IGI Investments (Private) Limited IGI Life Insurance Company Limited National Management Foundation Nestle Pakistan Limited Packages Real Estate (Private) Limited Packages Lanka (Pvt) Limited Packages Trading FZCO Pakistan Centre for Philanthropy Syed Maratib Ali Religious & Charitable Trust Society Tri-Pack Films Limited
	Member Ali Institute of Education International Chamber of Commerce, Pakistan Lahore University of Management Sciences World Wide Fund for Nature – Member Advisory Council
	<b>Trustee</b> Packages Foundation
Syed Aslam Mehdi	Director Packages Limited Bulleh Shah Packaging (Private) Limited DIC Pakistan Limited Packages Real Estate (Private) Limited Packages Lanka (Pvt) Limited Packages Convertors Limited
	Member - Board of Governors Babar Ali Foundation Ali Institute of Education National Management Foundation - LUMS
	Trustee

Packages Foundation



DIRECTORS	ORGANIZATIONS
Syed Shahid Ali	Chairman Gulab Devi Chest Hospital Treet Corporation Limited
	Packages Limited First Treet Manufacturing Modaraba Global Assets (Private) Limited Hi-Tech Alloy Wheels Limited IGI Holdings Limited Loads Limited Multiple Autoparts Industries (Private) Limited Renacon Pharma Limited Specialized Autoparts Industries (Private) Limited Specialized Motorcycles (Private) Limited Treet Battery Limited Treet Holdings Limited Treet Power Limited
	<b>President</b> Liaquat National Hospital

### Mr. Tariq Iqbal Khan

#### Chairman

Packages Convertors Limited Interloop Asset Management Limited

#### **Director**

Packages Limited
Attock Refinery Limited
KIA Lucky Limited
Pakistan Oilfields Limited
Shifa Medical Centre Islamabad (Pvt.) Limited

#### Trustee

High Altitude Sustainability Trust Human Element Foundation Islamic International Medical Trust Pakistan Academy of Engineering Endowment Fund

#### Member

Audit Oversight Board Society for the Promotion of Engineering Sciences and Technology in Pakistan

DIRECTORS	ORGANIZATIONS
Mr. Atif Aslam Bajwa	<b>CEO</b> Bank Alfalah Limited
	Director Packages Limited Alfalah Insurance Company Limited Avant Hotels (Pvt.) Limited Karachi Education Initiative Minhal Finance S.A. Pakistan International Airlines Corporation Limited PIA Investment Limited Roosevelt Hotel Corporation N.V. The Institute of Bankers Pakistan
Mr. Josef Meinrad Mueller	<b>Director</b> Packages Limited
Mr. Hasan Askari	<b>Director</b> Packages Limited The Hasan A. Foundation
	<b>Trustee</b> Packages Foundation
Ms. Saba Kamal	<b>Director</b> Packages Limited Habib Bank Limited
	Member Governing Body Institute of Business Administration
Mr. Osman Khalid Waheed	<b>Director</b> Packages Limited
	CEO & Director Ferozsons Laboratories Limited
	Director and President BF Biosciences Limited
	Member Board of Trustees Lahore University of Management Sciences

# Brief Roles and Responsibilities of the Chairman and Chief Executive Officer

The Board of Directors has appointed a Chairman from among the non-executive directors. The Chairman and the Chief Executive have separate and distinct roles. The Board has defined the respective roles and responsibilities of the Chairman and Chief Executive Officer.

The Chairman has all the powers vested in him under the Code of Corporate Governance and presides over all Board meetings. The primary role of the Chairman is to ensure that the Board of Directors remains effective in its tasks of setting and implementing the Company's direction and strategy, entrusted with the overall supervision and direction of the Board's proceedings, and has the power to set the agenda, give directions and sign the minutes of the Board meetings. He is also responsible to ensure that the Board plays an effective role in fulfilling its responsibilities, besides assessing and making recommendations on the efficiency of the Committees and individual directors in fulfilling their responsibilities and avoidance of conflicts of interests.

The Chief Executive Officer performs his duties under the powers vested by the law and the Board, recommends and implements the business plans and is responsible for overall control and operation of the Company. The CEO of the Company is to whom all business and functional heads report.

### The responsibilities of the Chief Executive Officer include:

- Plan, develop, implement and direct the organization's operational and fiscal function and performance.
- · Act as a strategic partner by developing and implementing the company's plans and programs.

#### Decisions taken by the Board

The Board operates as stewards on behalf of shareholders for the governance of the Company. The Board performs its duties by giving guidelines to the Management, setting performance targets and monitoring their achievements.

As the leaders who oversee the governance of the Company, the Board of Directors' key responsibility is to ensure the Company's prosperity, by collectively monitoring and directing the Company's affairs, whilst protecting the appropriate interests of its shareholders and stakeholders. The Board of Packages is responsible for the Company's system of internal controls, policy frameworks, corporate governance, risk assessments and ultimately accountable for reviewing its effectiveness. The Board is also accountable to the shareholders for ensuring that the Company is appropriately managed and achieves business objectives. The Board remains committed to the highest standards of corporate governance and integrity.

The Board of Directors of the Company meets on quarterly basis, as minimum, as required by the Companies Act, 2017. Moreover, Board meetings can also be convened to approve significant matters such as approval of revenue and capital budget of the Company, to review significant changes in the operations of the Company including plans for expansion, capital and operational restructuring, approval of new policies & procedures and significant amendments to current policies & procedures etc. Due communication is made of all such meetings and their outcome as required by the PSX Rule Book and Securities and Exchange Commission of Pakistan.

In order to adequately delegate, the Board has constituted Board Committees. Each Committee has its own charter along with goals and responsibilities. The Committees report on their activities and results to the Board.

For effective and smooth operations of the Company, the Board has delegated the executive and operational management of the Company to the Chief Executive Officer and the Management team.

## Annual evaluation of performance of the Board including CEO, Chairman and Board's Committees

In accordance with the Listed Companies (Code of Corporate Governance) Regulations, 2019 (the Regulations), the Board has opted for an in-house assessment with the support of the Company Secretary to carry out an evaluation of its own performance as well as of its individual members and committees.

On yearly basis, Board evaluation process is conducted internally by the Company Secretary who prepares an Evaluation Assessment Questionnaire which is circulated amongst the Board Members to provide their feedback and further insights and perspectives on the performance of the Board.

The salient features of the Board self-evaluation criteria are given below:

- Board composition and quality
- · Understanding the business including risks
- Strategic planning
- Board's overall scope of responsibilities, processes and procedures
- The effectiveness and efficiency of the operation of the Board, CEO and its committees
- · Oversight of the financial reporting process, including internal controls
- · Ethics and compliance
- Evaluating the flow of information

The Company Secretary then draws all the responses together from the information gathered. A strict level of confidentiality is practiced upon receiving of filled questionnaire and Directors' comments by the Company Secretary. Results from performance evaluations are then discussed in detail in the subsequent Board meeting to address the highlighted areas and improve the Board's performance.

In alignment with the statutory requirements, it has been determined that the Board Performance Evaluation will now be conducted by external consultants once every 3 years. This strategic approach aims to enhance the effectiveness and governance of our Board through independent and expert evaluation.

#### Board Induction and Orientation

The Company Secretary plays a pivotal role in collaborating with the Chairman to design and facilitate individual induction programs for new Board members. These programs are meticulously crafted to orient and familiarize new Directors with the industry in which the Company operates, its organizational structure, governance framework, and overarching objectives. All new Directors receive a comprehensive induction to ensure a smooth transition and alignment with the Company's vision, strategic direction and code of conduct.

#### Directors' Training Program

As per the requirements of the Regulations, the directors on the Board are required to be trained from SECP's approved institutions.

All the Directors on the Board of Packages Limited have either acquired the Directors' Training Program and hence are certified as such or are exempt from the requirements of Directors' Training Program based on the criteria stipulated in the Regulations.

#### Significant Changes in Objectives and Strategies

Objectives and strategies are in line with the mission statement and corporate strategy of the Company and there is no material change in Company's objectives and strategies from the prior years.

#### **External Oversight**

The Board Audit Committee has ensured safeguarding of the assets of the Company as well as shareholders' wealth through effective operational and compliance controls and risk management.

Policies and procedures are in place for all the areas of the organization. These policies are strictly followed. Further, these are also regularly reviewed and updated for changes.

The Company's Internal Audit function is being looked after by the Head of Internal Audit in compliance with the Code of Corporate Governance, The Head of Internal Audit, who has the required qualifications as prescribed under the Regulations, reports directly to the Chairman of the Board Audit Committee.

#### Conflict of Interest

The Board has been constituted in compliance with the provisions of the Companies Act, 2017. The members of the Board, including Non-Executive and Independent Directors, exercise full independence and are expected to highlight and recuse themselves in case of any possible conflict of interest. All observations / suggestions of Board members during their proceedings are accordingly recorded and made part of the minutes.

The Company has a clear policy on conflict of interests and the same is contained in the Code of Conduct duly approved by the Board of Directors. As per the Regulations, every Director is required to bring to the attention of the Board complete details regarding any material transaction which has a conflict of interest for prior approval of the Board. The interested Directors neither participate in discussions nor vote on such matters.

#### Remuneration of Directors

Packages Limited has implemented a policy purpose of which is to have a transparent procedure for fixing the remuneration of individual directors for attending meetings of the board and its committees.

Keeping in view the Company's objectives, Packages operates an independent and transparent method in order to fix Independent/Non-Executive directors' remuneration. The key element of determining the remuneration is by market benchmarking against other key players of the industry and remuneration is not at a level that could be perceived to compromise the independence of the directors. For the purposes of clarity, no director is involved in deciding own remuneration.

Independent/Non-Executive Directors are only entitled to receive fixed fees in lieu of remuneration for attendance of the Board and Committee Meetings together with travelling and lodging costs borne by the Company.

In light of Directors' Remuneration Policy, executive directors are not paid any fee for attending the Board, committee or general meetings. Further, the policy does not restrict to executive directors from retaining meeting fee earned for the services as non-executive director to other companies.

Chief Executive Officer of the Company is an executive director on Packages Board and holds position as Non-Executive director on the Boards of various other companies. The fee remunerated by these companies are in line with their respective Board remuneration policy, approved by their Board of Directors.

#### Security Clearance of Foreign Directors

Foreign directors on the Board of Packages are required to submit relevant documents, including declarations and/or undertaking and any document required to facilitate security clearance undertaken by the Ministry of Interior and required by the SECP. During the year, no new foreign director was appointed.

#### Board Meetings Outside Pakistan

No Board of Directors meeting was held outside Pakistan during the year 2023.

#### Human Resource Management and Succession Planning

The Company takes great pride in not only recognizing its people as its key asset, but also ensures that this belief is translated into a working environment that provides growth opportunities, respect, empowerment and inspiration. As a company that is geared towards helping people to 'create a better tomorrow', we ensure that our employees are not only committed to this vision with the utmost passion and sincerity, but are also well equipped to perform and deliver at their best potential.

The Human Resource department engages and develops policies including competitive remuneration, performance management and succession planning. This includes exposure to a wide range of development opportunities as well as international assignments.

In addition to this, we prioritize the highest standards of individual accountability, and are constantly trying to evolve in terms of our ability to recognize and reward the deserving talent that demonstrate the right mix of commitment and dedication.

Through implementation of an internal talent development system that helps provide leaders with the data needed for strategic alignment and decision making. Along with this, it carries out continuous feedback, evaluation and communication programme, through which we ensure that our employees are well aligned with, and really believe in, our core values **care**, **honesty**, **courage**, **respect**, **lead**.

#### Safeguarding of Records of the Company

In line with regulatory requirements and our Code of Conduct, we ensure documentation practices meet our requirements for design, management and control of instructions, reports and master documents. We also have checks in place that cover archive requirement for all our stored data, both physical and electronic. Under records retention requirements all staff in all business units, regions, areas and functions must follow approved retention periods in managing their records.

We implement the highest standards of record safeguarding through our document management and control systems. We have strict data lifecycle management guidelines in place which are implemented across all our activities and processes. These guidelines outline procedures for our data approvals, use, access and retention as well as the use of third-party archive service. This helps ensure document accuracy, consistency integrity, availability and legibility.

#### **Business Continuity Plan**

The Company has established a comprehensive business continuity plan to ensure that it is able to continue operations in the event of a shutdown or other emergency. This plan includes detailed procedures for addressing potential disruptions, identifying critical functions and resources, and maintaining essential services and operations. The Company has also developed a comprehensive risk management program including risk assessment, mitigation, and response strategies, as well as plans for the orderly resumption of operations. The Company is committed to ensuring that the business continuity plan is regularly reviewed and updated to meet changing needs, and is compliant with relevant government regulations.

We use effective crisis management and business continuity planning to provide for the health and safety of our people and to minimize impact to us, by maintaining functional operations following a natural or manmade disaster, or a public health emergency. A corporate policy requires each business and functional area head to ensure effective crisis management and business continuity plans are in place that include authorised response and recovery strategies, key areas of responsibility and clear communication routes, before any business disruption occurs.

#### Compliance with the Best Practices of Code of Corporate Governance

The Company is compliant with all the mandatory applicable regulations and requirements.

#### Attendance at the General Meeting

In view of Packages' priority of being transparent with all its shareholders and stakeholders, Chairman of the Board of Directors, members of the Board, Chairman of the Audit Committee and members of senior management attended the last General meeting of the Company.

#### External Search Consultancy - Appointment Of Directors

No external search consultancy has been used in the appointment of the Chairperson or a non-Executive Director.

#### Chairman's Significant Commitments and any Changes Thereto

Mr. Towfiq H. Chinoy is serving Packages Limited as the Chairman of the Board. Details of his other commitments are mentioned on the page no. 84.

#### Governance Practices Exceeding Legal Requirements

Package Limited strives to ensure transparent, consistent and timely compliance with all prevailing laws and regulations of Pakistan. We take pride in proactively and voluntarily complying with many additional legal requirements which are not mandatory. In line with this strategy, the Company has complied with all mandatory legal compliances under the Code of Corporate Governance, the Companies Act, 2017 and other applicable rules, regulations and standards.

#### Diversity & Inclusion

We take a progressive approach to inclusion and diversity because we want everyone to be themselves and bring their own perspectives to our business. Together, these unique perspectives and wide variety of personal experiences make our business stronger, enhancing our ability to innovate and respond to the diverse needs of patients and consumers around the world.

We believe that everyone has a part to play in creating a fair and inclusive work environment that respects human rights and the diversity of the cultures we operate in. When we embrace diversity and individuality, we can support and inspire each other to achieve great things.

We do not tolerate harassment, unwelcome, unreasonable or offensive behavior, or discrimination of any kind. We included a module in our mandatory Code of Conduct training to reinforce our zero-tolerance approach. This emphasised the importance of bystander intervention to empower our employees to intervene if they see harassment occurring.

To achieve its diversity and inclusion aspirations, the Company has:

- I. Ensured that the Board's composition considers the right balance of skills, experience, knowledge, perspectives and gender in alignment with the strategic needs of the Company.
- II. Fostered a culture that promotes and values diversity among staff at all levels.
- III. Integrated diversity and inclusion objectives in line with this Policy in its strategic plan.
- IV. Reviewed the gender pay gap analysis within the Company, its retention and development of skills of the female employees, provision of a conducive work environment including provision of daycare facilities, better maternity leaves, anti-harassment and speak up policies and forums, with a specialized committee overseeing harassment complaints.
- V. Set concrete targets and review its implementation progress annually.
- VI. Ensured that diversity objectives are a part of Key Performance Indicators (KPIs) of Senior Management.
- VII. Encouraged the female members who hold management positions to move into senior management or executive level positions and take up additional responsibilities based on their performance. This will help reinforce the Company's culture and public image of diversity and inclusion, thus allowing Company to retain and cultivate their best talent at all levels

## Report of the Audit Committee

The members of the Audit Committee are pleased to present their report to the shareholders for the year ended December 31, 2023.

We would like to make the following submissions on adherence to the Listed Companies (Code of Corporate Governance) Regulations 2019 that the Board Audit Committee ('BAC') has concluded its annual review of the conduct and operations of the Company for the year ended December 31, 2023 and reports that:

- The Company has adhered in full, without any material departure, with both the mandatory and voluntary
  provisions of the listing regulations of the Pakistan Stock Exchange, Code of Corporate Governance,
  Company's Code of Conduct and Values and the international best practices of governance throughout
  the year.
- The Company has issued a "Statement of Compliance with the Code of Corporate Governance" which has also been reviewed and certified by the auditors of the company.
- All members of the BAC are financially literate and Chairman of the Audit Committee is an independent director.
- The financial statements comply with the requirements of the Fourth Schedule to the Companies Act, 2017 and applicable International Accounting Standards and International Financial Reporting Standards notified by the SECP. The BAC has exercised its oversight over the significant matters as communicated by the external auditors, the issues highlighted by the Internal Audit Department through their reports and focus areas as presented in the Audit Committee as require under the Listed Companies (Code of Corporate Governance) Regulations, 2019 Under Chapter IX, Regulation 27(4)(II).
- Appropriate accounting policies have been consistently applied except those disclosed in financial statements. Applicable accounting standards were followed in preparation of the financial statements of the company on a going concern basis for the financial year ended December 31, 2023, which present fairly the state of affairs, results of operations, profits, cash flows and changes in equity of the Company for the year under review.
- The Chief Executive Officer and the Chief Financial Officer have reviewed the financial statements of the Company and the Chairman & Board of Directors Report. They acknowledge their responsibility for true and fair presentation of the financial statements, accuracy of reporting, compliance with regulations and applicable accounting standards and establishment and maintenance of internal controls and systems of the Company.
- Accounting estimates are based on reasonable and prudent judgment. Proper, accurate and adequate
  accounting records have been maintained by the Company in accordance with the Companies Act, 2017.
   The BAC periodically reviews the Risk Management Policy of the Company. Further, the risk register as
  maintained by the Company is also periodically reviewed by the BAC.
- A proper whistleblowing policy is adopted by the Company, through which the procedure and forum for lodging such complaints is clearly defined. These complaints are also presented before the BAC quarterly after investigation and proper redressal is ensured.
- All direct and indirect trading in and holdings of the Company's shares by Directors and executives or their spouses were notified in writing to the Company Secretary along with the price, number of shares, form of share certificates and nature of transaction. All such transactions have been disclosed.

#### **INTERNAL AUDIT FUNCTION**

 The internal control framework was effectively implemented through the Internal Audit Department, for the last many years. Presently the Company's Internal Audit function is being looked after by the Head of Internal Audit (HOIA) in compliance of the Code of Corporate Governance, who is assisted by in house staff. The Head of Internal Audit reports directly to the Chairman of the BAC. HOIA has the required qualifications as prescribed under the Regulations.



- The Company's system of internal control is sound in design and has been continually evaluated for effectiveness and control.
- The BAC has ensured the achievement of operational, compliance and financial reporting objectives, safeguarding of the assets of the Company and the shareholder's wealth through effective financial, operational and compliance controls and risk management at all levels within the Company. Risk based internal audit practice is in place and internal audit department updates the risk assessment periodically to account for any changes in the risks associated with the business.
- Coordination between the external and internal auditors was facilitated to ensure efficiency and contribution to the Company's objectives, including a reliable financial reporting system and compliance with laws and regulations.
- The Key Performance Indicators ('KPI') of the Internal Audit Function are developed in consultation with the BAC and functional management. Annual performance reviews carried out against these KPIs by the functional leadership. Further, quarterly assessments of the Internal Audit Function is also performed by the BAC.
- The Audit committee has carried out its self-evaluation and areas of improvement have been addressed.

#### **EXTERNAL AUDITORS**

- The statutory auditors of the Company, A.F. Ferguson & Co, Chartered Accountants, have completed their audit of the Company's financial statements and the Statement of Compliance with the Code of Corporate Governance for the financial year ended December 31, 2023 and shall retire on the conclusion of the 69th Annual General Meeting.
- The final Management Letter is required to be submitted within forty-five (45) days of the date of the Auditors' Report on the financial statements under the listing regulations and shall therefore accordingly be discussed in the next BAC meeting.
- The external auditors were allowed direct access to the Audit Committee and also met the Audit Committee
  once a year without the presence of the management.
- The Audit firm has been given a satisfactory rating under the Quality Control Review Programme of the Institute of Chartered Accountants of Pakistan (ICAP) and the firm is fully compliant with the International Federation of Accountants (IFAC) Guidelines on Code of Ethics, as adopted by ICAP. The auditors have indicated their willingness to continue as auditors.
- The Company also obtains taxation related services from M/s A.F. Ferguson & Co, Chartered Accountants. The firm has sound policies and procedures to ensure compliance of independence which includes separate engagement partners and separate teams for both audit and taxation work
- Being eligible for reappointment under the listing regulations, the BAC recommends their reappointment for the financial year ending December 31, 2024 on terms & remuneration negotiated by the Chief Executive Officer.

No whistle-blow complaint during the year has been received.

Mr. Hasan Askari Chairman - BAC





#### INDEPENDENT AUDITOR'S REVIEW REPORT

#### TO THE MEMBERS OF PACKAGES LIMITED

REVIEW REPORT ON THE STATEMENT OF COMPLIANCE CONTAINED IN LISTED COMPANIES (CODE OF CORPORATE GOVERNANCE) REGULATIONS, 2019

We have reviewed the enclosed Statement of Compliance with the Listed Companies (Code of Corporate Governance) Regulations, 2019 (the Regulations) prepared by the Board of Directors of Packages Limited for the year ended December 31, 2023 in accordance with the requirements of regulation 36 of the Regulations.

The responsibility for compliance with the Regulations is that of the Board of Directors of the Company. Our responsibility is to review whether the Statement of Compliance reflects the status of the Company's compliance with the provisions of the Regulations and report if it does not and to highlight any non-compliance with the requirements of the Regulations. A review is limited primarily to inquiries of the Company's personnel and review of various documents prepared by the Company to comply with the Regulations.

As a part of our audit of the financial statements, we are required to obtain an understanding of the accounting and internal control systems sufficient to plan the audit and develop an effective audit approach. We are not required to consider whether the Board of Directors' statement on internal control covers all risks and controls or to form an opinion on the effectiveness of such internal controls, the Company's corporate governance procedures and risks.

The Regulations require the Company to place before the Audit Committee, and upon recommendation of the Audit Committee, place before the Board of Directors for their review and approval, its related party transactions. We are only required and have ensured compliance of this requirement to the extent of the approval of the related party transactions by the Board of Directors upon recommendation of the Audit Committee.

Based on our review, nothing has come to our attention which causes us to believe that the Statement of Compliance does not appropriately reflect the Company's compliance, in all material respects, with the requirements contained in the Regulations as applicable to the Company for the year ended December 31, 2023.

A.F. Ferguson & Co. Chartered Accountants

Place: Lahore

Date: April 5, 2024

UDIN: CR202310070B5eHksNTM

A. F. FERGUSON & CO., Chartered Accountants, a member firm of the PwC network 308-Upper Mall, Shahrah-e-Quaid-e-Azam, P.O. Box 39, Lahore-54000, Pakistan. Tel: +92 (42) 3519 9343-50 / Fax: +92 (42) 3519 9351 www.pwc.com/pk

\*KARACHI\*LAHORE \*ISLAMABAD



## Statement of Compliance

### with the Listed Companies (Code of Corporate Governance) Regulations, 2019

#### For the Year Ended December 31, 2023

Packages Limited (the Company) has complied with the requirements of the Listed Companies (Code of Corporate Governance) Regulations, 2019 (the Regulations) in the following manner:

1. The total number of directors is 10 as per the following:

a. Male:b. Female:

2. The composition of the Board is as follows:

Category	No.	Names
Independent Director (Female)	1	Ms. Saba Kamal
Independent Directors (Male)	2	Mr. Hasan Askari
		Mr. Osman Khalid Waheed*
Non-Executive Directors	5	Mr. Towfiq Habib Chinoy
		Syed Shahid Ali
		Mr. Atif Aslam Bajwa
		Mr. Tariq Iqbal Khan
		Mr. Josef Meinrad Mueller
Executive Directors	2	Syed Hyder Ali
		Syed Aslam Mehdi

Determination of number of independent directors under Regulation 6 arrives at 3.33 (rounded to 3) which is based on ten elected directors. The fraction is not rounded up since the three (3) elected independent directors possess requisite competencies, skills, knowledge and experience to hold the office as such and discharge and execute their responsibilities as per applicable laws and regulations.

\*During the year, Mr. Osman Khalid Waheed joined the Board of Directors of the Company on 30 October 2023 as an Independent Director in place of Mr. Irfan Mustafa.

- The Directors have confirmed that none of them is serving as a director on more than seven listed companies, including this Company;
- The Company has prepared a code of conduct and has ensured that appropriate steps have been taken to disseminate it throughout the Company along with its supporting policies and procedures;
- The Board has developed a vision/mission statement, overall corporate strategy and significant policies of the Company. The Board has ensured that complete record of particulars of significant policies along with their date of approval or update is maintained by the Company;
- All the powers of the Board have been duly exercised and decisions on relevant matters have been taken by the Board/shareholders as empowered by the relevant provisions of the Companies Act, 2017 (the 'Act') and these Regulations;
- The meetings of the Board were presided over by the Chairman and, in his absence, by a director elected by the Board for this purpose. The Board has complied

with the requirements of the Act and the Regulations with respect to frequency, recording and circulating minutes of meeting of the Board;

- 8. The Board has a formal policy and transparent procedures for remuneration of directors in accordance with the Act and these Regulations;
- All Directors have either acquired the Directors' Training Program certificates or are exempt from the requirements of Directors' Training Program;
- 10. The Board has approved appointment of chief financial officer, company secretary and head of internal audit, including their remuneration and terms and conditions of employment and complied with relevant requirements of the Regulations;

During the year Mr. Soban Waqar was appointed as Head of Internal Audit in place of Mr. Hammad Ahmed Butt.

- Chief financial officer and chief executive officer duly endorsed the financial statements before approval of the Board;
- The Board has formed committees comprising of members given below:

#### a) Audit Committee:

Mr. Hasan Askari
(Independent Director)

Syed Shahid Ali
(Non-Executive Director)

Mr. Atif Aslam Bajwa
(Non-Executive Director)

Mr. Tariq Iqbal Khan
(Non-Executive Director)

Mr. Osman Khalid Waheed
(Independent Director)

#### b) Human Resource and Remuneration Committee:

Ms. Saba Kamal Chairperson (Independent Director) Mr. Hasan Askari Member (Independent Director) Syed Hyder Ali Member (Executive Director) Mr. Atif Aslam Bajwa Member (Non-Executive Director) Mr. Towfiq Habib Chinoy Member (Non-Executive Director) Mr. Josef Meinrad Mueller Member (Non-Executive Director)

Since there are no Nomination and Risk Management Committees in place (required under non-mandatory provisions of Regulations 29 & 30), their respective terms of reference, as enumerated in the Regulations, have been incorporated in the terms of reference of Human Resource and Remuneration Committee and Audit Committee respectively.

- 13. The terms of reference of the aforesaid committees have been formed, documented and advised to the committee for compliance.
- 14. The frequency of meetings of the committees was as per following:

4

- a) Audit Committee
- b) Human Resource and Remuneration Committee
- 15. The Board has set up an effective internal audit function which is considered suitably qualified and experienced for the purpose and is conversant with the policies and procedures of the Company.
- 16. The statutory auditors of the Company have confirmed that they have been given a satisfactory rating under the Quality Control Review program of the Institute of Chartered Accountants of Pakistan and registered

- with Audit Oversight Board of Pakistan, that they and all their partners are in compliance with International Federation of Accountants (IFAC) guidelines on code of ethics as adopted by the Institute of Chartered Accountants of Pakistan and that they and the partners of the firm involved in the audit are not a close relative (spouse, parent, dependent and non-dependent children) of the chief executive officer, chief financial officer, head of internal audit, company secretary or director of the Company.
- 17. The statutory auditors or the persons associated with them have not been appointed to provide other services except in accordance with the Act, these Regulations or any other regulatory requirement and the auditors have confirmed that they have observed IFAC guidelines in this regard;
- 18. We confirm that all requirements of regulations 3, 6, 7, 8, 27, 32, 33 and 36 of the Regulations have been complied with.
- 19. Explanation for non-compliance with requirements, other than regulations 3, 6, 7, 8, 27, 32, 33 and 36 of the Listed Companies (Code of Corporate Governance) Regulations, 2019 is stated in clause 12.

**Towfiq Habib Chinoy** Chairman

Mh not

March 26, 2024 Lahore

Chief Executive Officer

## Six Years at a Glance

(Rupees in million)

	2023	2022	2021	2020	2019	2018
Assets Employed:						
Fixed Assets at Cost	2,681	2,495	2,286	2,175	14,736	13,184
Accumulated Depreciation/Amortization	766	692	639	586	6,835	6,459
Net Fixed Assets	1,915	1,804	1,647	1,589	7,902	6, <b>726</b>
Other Non-Current Assets	61,801	50,580	46,928	46,454	47,722	51,334
Current Assets	4,662	3,834	4,565	5,125	11,203	10,116
			4,505 1.744			
Current Liabilities	1,917	1,379	,	2,194	9,811	9,492
Net Current and Other Non-Current Assets	. ,	53,035	49,748	49,385	49,114	51,958
Net Assets Employed	66,462	54,839	51,396	50,974	57,015	58,683
Financed By:						
Paid up Capital	894	894	894	894	894	894
Reserves	57,154	48,448	46,658	48,191	51,422	54,934
Preference Shares/Convertible						
Stock Reserve	606	606	606	606	606	606
Shareholder's Equity	58,654	49,948	48,158	49,691	52,922	56,434
Deferred Liabilities	1,033	826	747	342	1,261	1,229
Lease Liabilities	-	-	-	-	41	-
Long Term Finances	6,751	4,045	2,483	933	2,733	933
Long Term Advances	24	19	8	8	59	87
Total Non-Current Liabilities	7,808	4,891	3,237	1,283	4,093	2,249
Total Funds Invested	66,462	54,839	51,396	50,974	57,015	58,683
Dividend Income	5,840	4,862	4,196	1,917	1,934	3,029
Rental Income	553	487	424	261	151	140
Employees Remuneration	390	266	182	1,594	2,699	2,520
Profit/(Loss) from Operations	4,526	4,841	4,881	1,701	1,287	941
Profit Before Tax	3,088	4,177	4,664	2,836	2,166	3,445
Profit/(Loss) After Tax	2,778	3,868	4,122	2,820	1,346	2,736
Key Ratios:						
Liquidity	0.40					
Current Ratio	2.43	2.78	2.62	2.34	1.14	1.07
Quick Ratio	2.42	2.76	2.60	0.08	0.72	0.67
Gearing:						
Debt : Equity Ratio	11:89	8:92	5:95	2:98	5:95	4:96
Return on Equity (%)	4.74	7.74	8.56	5.67	2.54	4.85
Investment						
Investment:	04.00	40.07	40.40	04 55	45.00	00.00
Basic EPS (Rs.)	31.08	43.27	46.12	31.55	15.06	29.69
Diluted EPS (Rs.)	30.07	41.24	43.84	30.48	14.93	29.18
Price - Earning Ratio	17.06	8.55	10.78	18.92	23.64	13.03
Interest Cover Ratio	3.16	7.53	23.89	4.72	3.08	7.87
Dividend Yield (%)	5.19	7.43	5.53	3.77	3.37	3.88
Dividend Cover Ratio	1.13	1.57	1.68	1.40	1.26	2.04
Cash Dividend %	275.00	275.00	275.00	225.00	120.00	150.00
Break-up Value per Ordinary Share (Rs.)	649.45	552.05	532.03	549.17	585.32	624.62
Market Value per Ordinary	F00.00	070.40	407.07	E00.00	050.00	000.00
Share - Year End (Rs.)	530.09	370.16	497.27	596.92	356.00	386.82
Cash Dividend per Share	27.50	27.50	27.50	22.50	12.00	15.00

# Horizontal & Vertical Analysis Balance Sheet

HORIZONTAL ANALYSIS	2023 Rs	23 vs 22 %	2022 Rs	22 vs 21
(Rupees in Million) EQUITY & LIABILITIES	ns	76	ns	76
SHARE CAPITAL & RESERVES				
Issued, subscribed and paid up capital	894	-	894	-
Preference shares/convertible stock of Rs 190 each	606	-	606	-
Reserves	54,146	22.70	44,128	4.20
Un-appropriated profit / (loss)	3,008	(30.38)	4,320	0.29
NON-CURRENT LIABILITIES				
Long term finances	6,751	66.90	4,045	62.94
Lease liabilities	-	-	-	-
Long term advances	24	22.42	19	150.68
Deferred taxation	-	-	-	-
Retirement benefits	947	24.84	759	26.30
Deferred liabilities	86	27.74	68	29.77
CURRENT LIABILITIES				
Current portion of long-term finances	688	27.91	538	5,921.06
Finances under mark up arrangements - secured	3	-	-	-
Trade and other payables	697	29.35	539	(64.02)
Unclaimed dividend	81	36.41	60	1.47
Accrued finance cost	448	84.25	243	54.23
TOTAL	68,379	21.63	56,218	5.79

VERTICAL ANALYSIS	202	2	202	22
(Rupees in Million)	Rs	<u>23</u> %	Rs	<u> </u>
EQUITY & LIABILITIES		,,		,,
SHARE CAPITAL & RESERVES Issued, subscribed and paid up capital Preference shares/convertible stock of Rs 190 each Reserves Un-appropriated profit / (loss)	894 606 54,146 3,008	1.31 0.89 79.19 4.40	894 606 44,128 4,320	1.59 1.08 78.50 7.68
NON-CURRENT LIABILITIES Long term finances Lease liabilities Long term advances Deferred taxation Retirement benefits Deferred liabilities	6,751 - 24 - 947 86	9.87 - 0.03 - 1.38 0.13	4,045 - 19 - 759 68	7.20 - 0.03 - 1.35 0.12
CURRENT LIABILITIES Current portion of long-term finances Finances under mark up arrangements - secured Trade and other payables Unclaimed dividend Accrued finance cost	688 3 697 81 448	1.01 0.00 1.02 0.12 0.65	538 - 539 60 243	0.96 0.96 0.11 0.43
TOTAL	68,379	100	56,218	100



2021	21 vs 20	2020	20 vs 19	2019	19 vs 18	2018
Rs	%	Rs	%	Rs	%	Rs
004		004		00.4		004
894	-	894	-	894	-	894
606	- /F 0F)	606	(0.00)	606	- (4.70)	606
42,351	(5.95)	45,029	(8.26)	49,084	(4.79)	51,550
4,308	36.24	3,162	35.21	2,338	(30.90)	3,384
2,483	166.19	933	(65.87)	2,733	193.00	933
-	-	_	. ,	41	_	_
8	(5.64)	8	(86.14)	59	(32.51)	87
94	-	-	· -	462	27.76	362
601	98.41	303	(51.22)	621	21.30	512
52	32.15	39	(77.93)	178	(49.89)	356
		_				
9	310.81	2	(99.02)	221	(83.34)	1,329
21	(95.34)	453	(92.07)	5,713	29.43	4,414
1,498	(0.88)	1,511	(56.65)	3,486	1.39	3,438
59	7.53	55	(0.82)	55	(11.01)	62
157	(8.75)	173	(48.51)	335	34.43	249
53,140	(0.05)	53,168	(20.44)	66,827	(1.98)	68,176

20	21	20	20	20	2019		18
Rs	%	Rs	%	Rs	%	Rs	%
894	1.68	894	1.68	894	1.34	894	1.31
606	1.14	606	1.14	606	0.91	606	0.89
42,351	79.70	45,029	84.69	49,084	73.45	51,550	75.61
4,308	8.11	3,162	5.95	2,338	3.50	3,384	4.96
,		-, -		,		-,	
2,483	4.67	933	1.75	2,733	4.09	933	1.37
-	-	-	-	41	0.06	-	-
8	0.01	8	0.02	59	0.09	87	0.13
94	0.18	-	-	462	0.69	362	0.53
601	1.13	303	0.57	621	0.93	512	0.75
52	0.10	39	0.07	178	0.27	356	0.52
9	0.02	2	0.00	221	0.33	1,329	1.95
21	0.04	453	0.85	5,713	8.55	4,414	6.47
1,498	2.82	1,511	2.84	3,486	5.22	3,438	5.04
59	0.11	55	0.10	55	0.08	62	0.09
157	0.30	173	0.32	335	0.50	249	0.37
53,140	100	53,168	100	66,827	100	68,176	100

# Horizontal & Vertical Analysis Balance Sheet

HORIZONTAL ANALYSIS (Rupees in Million)	2023 Rs	23 vs 22 %	2022 Rs	22 vs 21 %
ASSETS				
NON-CURRENT ASSETS Property, plant and equipment Right-of-use assets	357	5.37	339	80.84
Investment property	1,557	6.42	1,463	0.36
Intangible assets Investments	1 61,517	(21.73) 21.64	2 50,572	(24.48) 7.78
Long term security deposits	3	(3.34)	3	(47.47)
Long term loan to subsidiary company Long term loans	250 -	-	-	-
Deferred taxation	31.8	579.64	4.7	-
CURRENT ASSETS Stores and spares	-	-	-	-
Stock-in-trade Current portion of long term investment	-	-	-	-
Short term investments	390	160.24	150	-
Trade debts Loans, advances, deposits, prepayments and other receivables	- 1,923	- 42.02	- 1,354	30.45
Income tax receivable	2,218	2.21	2,170	(25.50)
Cash and bank balances	130	(18.55)	160	(56.55)
TOTAL	68,379	21.63	56,218	5.79

VERTICAL ANALYSIS	202	23	202	22
(Rupees in Million)	Rs	%	Rs	%
ASSETS				
NON-CURRENT ASSETS				
Property, plant and equipment	357	0.52	339	0.60
Right-of-use assets	-	-	-	-
Investment property	1,557	2.28	1,463	2.60
Intangible assets	1	0.00	2	0.00
Investments	61,517	89.97	50,572	89.96
Long term security deposits	3	0.00	3	0.00
Long term loan to subsidiary company	250	0.37	-	-
Long term loans		-		-
Deferred taxation	31.8	0.05	4.7	0.01
CURRENT ASSETS				
Stores and spares	-	-	-	-
Stock-in-trade	-	-	-	-
Current portion of long term investment	-	-	-	-
Short term investments	390	0.57	150	0.27
Trade debts	-	-	-	-
Loans, advances, deposits, prepayments and other receivables	1,923	2.81	1,354	2.41
Income tax receivable	2,218	3.24	2,170	3.86
Cash and bank balances	130	0.19	160	0.28
TOTAL	68,379	100	56,218	100

2021	21 vs 20	2020	20 vs 19	2019	19 vs 18	2018
Rs	%	Rs	%	Rs	%	Rs
187	13.77	165	(97.74)	7,286	11.30	6,546
-	-	-	-	63	-	-
1,458	2.55	1,422	191.66	487	336.73	112
2	(19.72)	3	(95.99)	65	(3.42)	67
46,923	1.59	46,186	(3.20)	47,714	(7.03)	51,323
5	(4.10)	5	(31.23)	8	(8.94)	9
-	-	-	-	-	-	-
-	-	-	-	0.3	(88.09)	2
-	-	262.5	-	-	-	-
				252	00.40	400
-	-	-	-	658	32.12	498
-	-	-	-	3,439	10.04	3,125
-	-	-	-	-	-	10
235	-	-	-	80	-	-
10	(85.93)	74	(97.56)	3,045	18.54	2,569
1,038	(46.13)	1,927	124.60	858	2.77	835
2,913	(2.79)	2,997	3.76	2,888	(4.28)	3,017
368	190.63	127	(46.12)	235	276.11	63
53,140	(0.05)	53,168	(20.44)	66,827	(1.98)	68,176

20	21	202	20	201	19	20 <sup>-</sup>	18
Rs	%	Rs	%	Rs	%	Rs	%
187	0.35	165	0.31	7,286	10.90	6,546	9.60
-	-	-	-	63	0.09	-	-
1,458	2.74	1,422	2.67	487	0.73	112	0.16
2	0.00	3	0.00	65	0.10	67	0.10
46,923	88.30	46,186	86.87	47,714	71.40	51,323	75.28
5	0.01	5	0.01	8	0.01	9	0.01
-	-	-	-	-	-	-	-
-	-	-	-	0.3	0.00	2	0.00
-	-	262.5	0.49	-	-	-	-
_	-	-	-	658	0.98	498	0.73
-	-	-	-	3,439	5.15	3,125	4.58
-	-	-	-	, <u>-</u>	-	10	0.01
235	0.44	-	-	80	0.12	-	-
10	0.02	74	0.14	3,045	4.56	2,569	3.77
1,038	1.95	1,927	3.62	858	1.28	835	1.22
2,913	5.48	2,997	5.64	2,888	4.32	3,017	4.43
368	0.69	127	0.24	235	0.35	63	0.09
53,140	100	53,168	100	66,827	100	68,176	100

	2023	2022	2021	2020	2019	2018
Share capital & reserves	58,654	49,948	48,158	49,691	52,922	56,434
%	86%	89%	91%	93%	79%	83%
Non-Current Liabilties	7,808	4,891	3,237	1,283	4,093	2,249
%	11%	9%	6%	3%	6%	3%
Current Liabilities	1,917	1,379	1,744	2,194	9,811	9,492
%	3%	2%	3%	4%	15%	14%

#### **EQUITY AND LIABILITIES**

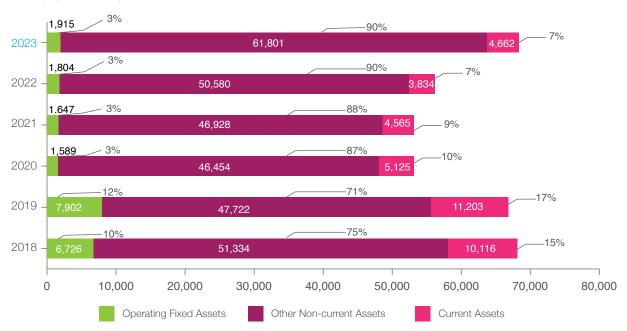
(Rupees in Million)



	2023	2022	2021	2020	2019	2018
Operating Fixed Assets	1,915	1,804	1,647	1,589	7,902	6,726
%	3%	3%	3%	3%	12%	10%
Other Non-current Assets	61,801	50,580	46,928	46,454	47,722	51,334
%	90%	90%	88%	87%	71%	75%
Current Assets	4,662	3,834	4,565	5,125	11,203	10,116
%	7%	7%	9%	10%	17%	15%

#### **ASSETS**

(Rupees in Million)



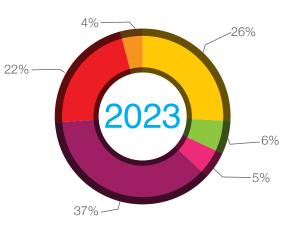


## Value Added & its Distribution

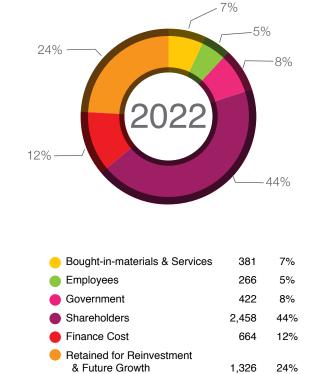
The statement below shows value added by the operations of the Company and its distribution to the stakeholders

	2023	%	2022	%	2021	%
			(Rupees in the	ousand)		
WEALTH GENERATED Dividend Income Other Income	5,839,827 768,249		4,862,333 655,184		4,195,733 1,269,725	
	6,608,076	100%	5,517,517	100%	5,465,458	100%
WEALTH DISTRIBUTED Bought-In-Materials & Services	1,732,610	26%	381,103	7%	830,185	15%
<b>To Employees</b> Remuneration, Benefits And Facilities	389,500	6%	266,392	5%	181,528	3%
To Government Income Tax, Sales Tax, Custom & Excise Duties, Workers' Funds, EOBI & Social Security Contribution, Professional & Local Taxes	338,126	5%	422,169	8%	303,557	6%
To Providers Of Capital Cash Dividend to the Ordinary Shareholders	2,457,936	37%	2,457,936	44%	2,457,936	45%
Finance Costs	1,438,441	22%	663,730	12%	217,074	4%
Retained For Reinvestment & Future Growth / (Utilized From Reserves)	251,463	4%	1,326,187	24%	1,475,178	27%
	6,608,076	100%	5,517,517	100%	5,465,458	100%

## **WEALTH GENERATED & DISTRIBUTED** (Percentage)







5,518

100%

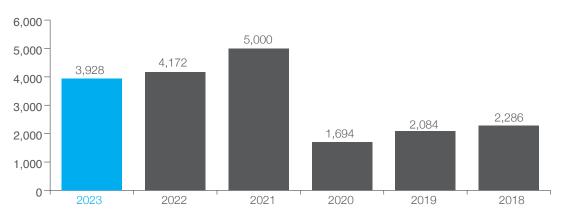
# Sources & Application of Funds Over the last six years

	2023	2022	2021	2020	2019	2018
Cash flow from operating activities						
Cash generated from operations	742,693	271,533	214,748	2,312,377	1,844,199	825,675
Finance cost paid	(1,229,695)	(575,140)	(230,904)	(913,524)	(963,463)	(465,034)
Taxes paid & refund - net	(397,871)	(390,184)	(275,401)	(456,940)	(575,521)	(975,744)
Long term loans - net	-	-	-	379	2,563	1,190
Long term security deposits - net	90	2,433	220	2,288	763	(6,230)
Payments for accumulating						
compensated absences	(5,436)	(1,325)	(1,248)	(4,130)	(226,947)	(33,490)
Retirement benefits paid	(10,783)	(7,164)	(5,972)	(72,287)	(25,679)	(23,739)
Long term advances - net	22,847	9,447	10,765	663	3,336	20,680
Dividends received	4,806,173	4,862,333	5,287,607	825,024	2,025,215	2,942,799
Net cash inflow						
from operating activities	3,928,018	4,171,933	4,999,815	1,693,850	2,084,466	2,286,107
Cash flow from investing activities						
Fixed capital expenditure	(249,239)	(260,827)	(141,369)	(699,639)	(1,995,235)	(2,215,130)
Investments made in equity securities	(3,628,552)	(3,809,348)	(3,488,151)	(443,811)	(614,538)	(289,614)
Loan given to subsidiary company	(250,000)	-	-	-	-	-
Proceeds from disposal of property,						
plant and equipment	50,833	46,215	21,391	42,396	77,281	60,846
Proceeds from disposal of investments	-	-	-	-	10,000	-
Net cash used in investing activities	(4,076,958)	(4,023,960)	(3,608,129)	(1,101,054)	(2,522,492)	(2,443,898)
Cash flow from financing activities						
Repayment of long term finances	(343,750)	-	-	-	(1,321,450)	(1,321,420)
Proceeds from long-term finances	3,200,000	2,100,000	1,550,000	2,243,333	2,000,000	-
Repayment of liabilities against						
assets subject to finance lease - net	-	-	-	-	-	(13,730)
Repayment of lease liabilities	-	-	-	(11,588)	(19,519)	-
Participating dividend on preference						
shares paid	-	-	-	-	-	(82,499)
Dividend paid	(2,499,937)	(2,520,820)	(2,033,175)	(1,073,007)	(1,347,518)	(2,658,674)
Net cash (used in) / generated from						
financing activities	356,313	(420,820)	(483,175)	1,158,738	(688,487)	(4,076,323)
Net increase / (decrease) in cash						
and cash equivalents	207,373	(272,847)	908,511	1,751,534	(1,126,513)	(4,234,114)
Short term borrowings transferred						
to Packages Convertors Limited	-	-	-	3,400,000	-	-
Cash and cash equivalents at the						
beginning of the year	309,959	582,029	(326,482)	(5,478,016)	(4,351,503)	(117,389)
Effect of exchange rate changes	•	-	, ,			, , ,
on cash and cash equivalents	55	777	-	-	-	-
Cash and cash equivalents						
at the end of the year	517,387	309,959	582,029	(326,482)	(5,478,016)	(4,351,503)

	2023	2022	2021	2020	2019	2018
Operating	3,928	4,172	5,000	1,694	2,084	2,286
Investing	(4,077)	(4,024)	(3,608)	(1,101)	(2,522)	(2,444)
Financing	356	(421)	(483)	1,159	(688)	(4,076)

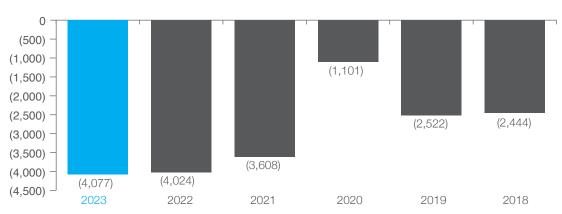
### Operating Activities

(Rupees in Million)



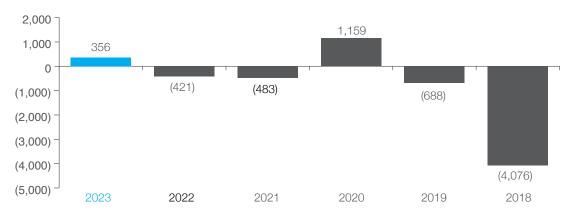
#### **Investing Activities**

(Rupees in Million)



### Financing Activities

(Rupees in Million)









## Chairman's Review

I am pleased by the performance of Packages Limited for the year ended December 31, 2023. Packages Limited is operating as an investment holding company and derives value for its shareholders from its equity participation in Nestle Pakistan Limited and group companies, namely, Packages Convertors Limited, Tri-Pack Films Limited, Bulleh Shah Packaging (Private) Limited, DIC Pakistan Limited, Packages Real Estate (Private) Limited, Packages Lanka (Private) Limited, StarchPack (Private) Limited, Packages Trading FZCO, Hoechst Pakistan Limited (formerly Sanofi-Aventis Pakistan Limited), Anemone Holdings (Private) Limited and other strategic investments.

Dividend income constitutes the major source of income of the Company and as a result, its income pattern follows the dividend distribution pattern of the Group companies.

The Board is responsible for overall management of the Company and to carry out its fiduciary duties with a sense of objective judgement in the best interest of the Company and its stakeholders.

The Board has ten (10) directors including five (5) non-executive, three (3) independent including one (1) female director and two (2) executive directors. The Directors have rich and varied experience in the fields of business, finance, banking and regulations. The Board provides strategic direction as well as guidance to the Management.

The Board evaluated its own performance and its committees in order to facilitate and enable the Board members to play an effective role as a coordinated team for the ongoing success of the Company.

During the year, five (5) board meetings were held in which the Board fulfilled all of their responsibilities including:

- Reviewing the operating results and approving the quarterly and annual financial statements of the Company;
- · Approving related party transactions;
- Approving budgets including capital expenditure;
- Reviewing and approving revised terms of reference of Audit and Human Resource & Remuneration Committee which have been brought in line with Code of Corporate Governance, 2019;
- Approving investments in subsidiaries and joint ventures;
- Reviewing and approving bank borrowings; and
- · Recommending appointment of external auditors.

The Board ensured that all the legal and regulatory requirements have been complied with by the Management of the Company.

I pray to Allah that the Company and its subsidiaries continue to maintain their momentum of growth in the future.

Towfiq Habib Chinoy (Chairman)

Mhmod

March 26, 2024 Lahore



## Directors' Report to the Shareholders

The Directors of the Company take pleasure in presenting the Annual Report of your Company, together with the financial statements for the year ended December 31, 2023.

#### FINANCIAL AND OPERATIONAL PERFORMANCE

Summarized financial performance is as follows:

	2023	2022
	(Rupees in million)	
Dividend income	5,840	4,862
Rental income	553	488
<b>Net Operating Revenue</b>	6,393	5,350
EBIT	5,517	4,477
Finance costs	(1,438)	(664)
Other income – net	210	121
Impairment loss		
on investment	(1,202)	(687)
WPPF provision written back	-	929
Earnings before tax	3,087	4,176
Taxation	(309)	(309)
Earnings after tax	2,778	3,867
Basic Earnings per Share – Rupees	31.08	43.27

Packages Limited is operating as an investment holding company and its performance is determined by the financial performance of its group companies located within & outside Pakistan, which in turn, would be influenced by the general economic environment.

Dividend income constitutes the major source of income of Packages Limited. As a result, its income pattern will follow the dividend distribution pattern of the group companies. The Management believes that this corporate structure is conducive to focused management of the group companies and leading to better operating performance.

#### **FINANCE COSTS**

Finance cost of the Company has increased by Rs 774 million during 2023 over 2022 mainly due to increase in interest rates and long-term loan which was obtained to finance acquisition of 35% shareholding in Hoechst Pakistan Limited (formerly Sanofi-Aventis Pakistan Limited) as mentioned in the notes below.

#### **INVESTMENTS IN GROUP COMPANIES**

Your Company contributed Rs 3,628.5 million as equity investment in Hoechst Pakistan Limited (formerly Sanofi-Aventis Pakistan Limited), Packages

Investments Limited ('PIL'), Packages Trading FZCO ('FZCO') and StarchPack (Private) Limited ('SPAC').

## COMPLETION OF ACQUISITION OF SHAREHOLDING IN HOECHST PAKISTAN LIMITED (FORMERLY SANOFI-AVENTIS PAKISTAN LIMITED) ('HPL')

Pursuant to the share purchase agreement with Sanofi Foreign Participations B.V., the Company has acquired 35% shareholding in Hoechst Pakistan Limited (formerly Sanofi-Aventis Pakistan Limited) ('HPL') on April 28, 2023 at a negotiated purchase price of Rs 940 per share. The Company now has a total shareholding of 41.07% in HPL. The management of the Company has made a detailed assessment under IFRS 10 and considers HPL to be its subsidiary as it has de-facto control over it.

## IMPAIRMENT LOSS ON EQUITY INSTRUMENTS OF ANEMONE HOLDINGS LIMITED, MAURITIUS

The principal business of Anemone Holdings Limited ('AHL') is to manage the investment in Flexible Packages Convertors (Proprietary) Limited ('FPCPL'), a subsidiary of AHL based in South Africa. FPCPL was experiencing deteriorating financial performance and was suffering from operating losses. Based on its unaudited financial statements for the year ended December 31, 2022, it incurred a loss before tax of South African Rand ('ZAR') 99 million (Rs 1.155.330 million approximately). Resultantly, the Company carried out an estimate of the recoverable amount of this investment and determined it to be lower than the carrying amount, therefore, an impairment loss of Rs 687.121 million was recognized in the unconsolidated financial statements for the year ended December 31, 2022.

During the year, based on its unaudited financial information, FPCPL has incurred a loss before tax of ZAR 26 million for the period from January 1, 2023 to April 13, 2023 (Rs 389.649 million approximately) which, coupled with the capping of outflow of remittances outside Pakistan on account of national economic scenario and hence non-remittance of investment proceeds to FPCPL, pushed it into further financial distress.

The deteriorating financial performance and tough economic conditions coupled with low sales to key customers, unfavorable product mix and higher than anticipated variable and fixed costs furthered the cash burden on the working capital of FPCPL which started restraining the production capacity.

Consequently, FPCPL was put under a legally mandated restructuring process under the laws of South Africa to assess its profitability prospects and viability of operations. This restructuring assessment

has been completed recently whereby the legally appointed Business Rescue Practitioner ('BRP') ascertained that FPCPL is unable to meet its liabilities towards its creditors. The BRP, in accordance with the applicable laws, called for a meeting of the creditors to evaluate either to liquidate FPCPL or to sell the assets of the Company to repay outstanding creditors. The creditors have collectively voted in favor of the sale of assets to a third party to partly settle their outstanding debts, subject to applicable regulatory approvals. Consequently, the Company does not expect any future inflow from this investment since the recoverable amount has been determined to be nil. Under these circumstances, the Company has fully impaired its investment and has recognized a loss of Rs 1,201.648 million as disclosed in note 29 to the unconsolidated financial statements.

## EQUITY INJECTION IN PACKAGES TRADING FZCO, DUBAI, UNITED ARAB EMIRATES

During the year, the Company made an investment of Arab Emirates Dirham ('AED') 2.670 million equivalent to Rs 202.928 million on the date of translation (2022: nil) as equity in Packages Trading FZCO. The entity has been incorporated during the year as a wholly owned subsidiary, with an aim to increase exports of finished goods offered by the group entities and to identify and implement cost-saving initiatives to reduce import bill at group level.

## **EQUITY INJECTION IN STARCHPACK (PRIVATE) LIMITED**

The investee has issued 10,500,000 shares during the year against the Rs 800 million of share deposit money of last year and Rs 250 million share deposit money given during the year.

## RENT OF LAND ON LEASE FROM GOVERNMENT OF PUNJAB (GoPB)

A portion of the land on which the Company's buildings are situated (as mentioned in note 17 of the accompanying financial statements), measuring 231 kanals and 19 marlas, was leased out to the Company by GoPb from December 1955 till November 2015 after which the lease has not been renewed. The matter was elevated to the Honorable Supreme Court, and in accordance with its directions the Company deposited Rs 500 million and subsequently two surveyors were appointed to calculate the rent of the land for industrial usage. The surveyor reports were submitted and henceforth the matter is pending for further action as of the date of the authorization for issue of these unconsolidated financial statements. Moreover, the Court has decided that the land shall be sold as industrial land through an open auction with the Company getting the first right of refusal.

The management has, on the basis of assessment of fair value of the said portion of land by independent

valuers, recognised an expense of Rs 90 million (2022: Rs 115.998 million) in respect of rent for the year ended December 2023.

Furthermore, the management intends to acquire the title of the said portion of land when the matter is decided by the court.

#### **FINANCIAL MANAGEMENT**

Sound business strategies, operating efficiencies and cost savings across the organization, helped generate positive cash flows.

The Company has an effective cash flow management system in place whereby cash inflows and outflows are projected on regular basis and rigorously monitored.

Capital expenditure is managed carefully through evaluation of profitability and risk. Large capital expenditure is further backed by long-term contracts so as to minimize cash flow risk to the business. Capital expenditure during 2023 was at Rs 249.2 million.

The investment portfolio of the Company is fairly diversified, as reflected by equity participation in Nestle Pakistan Limited, Packages Convertors Limited, Tri-Pack Films Limited, Bulleh Shah Packaging (Private) Limited, DIC Pakistan Limited, Packages Real Estate (Private) Limited, Packages Lanka (Private) Limited, StarchPack (Private) Limited, Packages Trading FZCO, Hoechst Pakistan Limited (formerly Sanofi-Aventis Pakistan Limited), Anemone Holdings (Private) Limited and other strategic investments.

The Board is satisfied that there are no short-term or long-term financial constraints including access to credit and a strong balance sheet with net debt:equity ratio at 11:89 on 31 December 2023.

#### **RISK MANAGEMENT**

The Board of Directors and the Audit Committee of the Board regularly review risk matrix in terms of impact and probability of occurrence. The senior management team, led by the Chief Executive Officer is responsible for risk mitigation measures. The Company's ability to continuously assess market conditions and its timely response enables the Company to manage risks effectively.

#### **CREDIT RISK**

All financial assets of the Company, except cash in hand, are subject to credit risk. The Company believes that it is not exposed to major concentration of credit risk and continues to evaluate the impact on financial assets through 'Expected Credit Losses' (ECL) approach. Exposure is also managed through diversification of its investment portfolio, placed with 'A' ranked banks and financial institutions.



#### **LIQUIDITY RISK**

Prudent liquidity risk management implies availability of sufficient funds for meeting contractual commitments. The Company's fund management strategy aims at managing liquidity risk through internal cash generation and committed credit line from a financial institution.

#### **INTEREST RATE RISK**

Variable rate long-term financing is hedged against interest rate risk by holding "prepayment option", which can be exercised upon any adverse movement in the underlying interest rates. The Company's interest rate risk arises from long-term financing and short-term borrowings. Financial instruments at fixed rates expose the Company to fair value interest rate risk. Financial instruments at variable rates expose the Company to cash flow interest rate risk. Our organization actively monitors and manages interest rate exposure to mitigate potential impacts on financial outcomes.

#### **FOREIGN EXCHANGE RISK**

Foreign currency risk arises mainly where receivables and payables exist due to transactions in foreign currencies.

#### **CAPITAL MANAGEMENT**

The Company's policy is to maintain a strong capital base so as to maintain investor, creditor and market confidence and to sustain future development of the business. There were no changes in the Company's approach to capital management during the year.

#### CONTRIBUTION TO NATIONAL EXCHEQUER

Your Company is a significant contributor to the national economy and has paid Rs 338 million during the year 2023 to the national exchequer on account of sales tax, income tax, import duties and statutory levies.

#### **RETIREMENT FUNDS**

There are three retirement funds currently being operated by the Company namely Provident Fund, Gratuity Fund and Pension Fund. The value of investment of these funds based on their audited accounts as on December 31, 2023 was as follows:

Provident Fund	Rs 3,495.46 million
Gratuity Fund	Rs 684.85 million
Pension Fund	Rs 2,605.51 million

#### **APPROPRIATION**

In view of the financial results of the Company for the year 2023, the Board of Directors of the Company has recommended cash dividend of 275 percent (i.e. Rs 27.50 per share). Accordingly, the following appropriations have been made:

Total Comprehensive Income	Rupees in thousand
for the year 2023 after appropriation of preference dividend / return	2,709,399
Un-appropriated profit brought forward	298,316
Available for appropriation	3,007,715
Participating Dividend – Preference	
Shareholders	(63,749)
Cash Dividend	(2,457,937)
To be carried forward to 2024	486,029

Excluding the impact of one-time impairment loss booked on the Company's investment in South Africa, the above payout recommendation represents 62% of normalized EPS for the year 2023.

#### **AUDITORS**

The present auditor M/s A.F Ferguson & Co., Chartered Accountants retire and have offered themselves for reappointment. They have confirmed having achieved satisfactory rating by the Institute of Chartered Accountants of Pakistan (ICAP) as well as compliance with the Guidelines on the Code of Ethics of the International Federation of Accountants (IFAC) as adopted by ICAP.

As suggested by the Audit Committee, the Board of Directors has recommended their reappointment as Auditors of the Company for the year ending December 31, 2024, at a fee to be mutually agreed.

## IMPACT OF COMPANY'S BUSINESS ON ENVIRONMENT AND CORPORATE SOCIAL RESPONSIBILITY

Steps taken by your Company with respect to Company's business impact on environment and towards corporate social responsibility are mentioned on page 60 in the Annual Report.

## COMPLIANCE WITH THE CODE OF CORPORATE GOVERNANCE

The Listed Companies (Code of Corporate Governance) Regulations, 2019 have been adopted by the Company and have been duly complied with. A Statement to this effect is annexed to the Report, please refer page 95.

#### **MATERIAL CHANGES**

There have been no material changes since December 31, 2022 and the Company has not entered into any commitment, which would affect its financial position at the date except for those mentioned in the audited financial statements of the Company for the year ended December 31, 2023.

#### **NUMBER OF DIRECTORS**

(a)	Male	9
(b)	Female	1

#### **COMPOSITION OF THE BOARD**

	Number
Independent Directors	3
Non-Executive Directors	5
Executive Directors	2
Female (included in Independent Directors)	1

	Percentage
Independent Directors	30%
Non-Executive Directors	50%
Executive Directors	20%

## CHANGES IN THE COMPOSITION OF THE BOARD

During the year, Mr. Irfan Mustafa resigned on 25 August 2023 and Mr. Osman Khalid Waheed joined the Board of the Company on 30 October 2023 as an Independent Director.

Name of Direct	rs No. of Meetings attended
During the year 2023 fir	e (5) Board meetings were

During the year 2023, five (5) Board meetings were held and the number of meetings attended by each Director is given hereunder:

Director is given hereunder.	
Mr. Towfiq Habib Chinoy (Chairman)	5
Syed Hyder Ali	5
Syed Shahid Ali	1
Mr. Hasan Askari	5
Mr. Atif Aslam Bajwa	3
Ms. Saba Kamal	5
Mr. Tariq Iqbal Khan	5
Syed Aslam Mehdi	5
Mr. Josef Meinrad Mueller	3
Mr. Irfan Mustafa (Resigned on 25 August 2023)	2
Mr. Osman Khalid Waheed (Appointed on 30 October 2023)	-

Leave of absence was granted to the Directors who could not attend the Board meetings.

#### **AUDIT COMMITTEE**

An Audit Committee of the Board has been in existence since the enforcement of the Code of Corporate Governance. It comprises of three (3) Non-Executive Directors and two (2) Independent Directors including the Chairman.

Four (4) meetings of the Audit Committee were held during the year. Attendance of each Member is given hereunder:

Name of Member	No. of Meetings attended
Mr. Hasan Askari (Chairman)	4
Syed Shahid Ali	2
Mr. Atif Aslam Bajwa	3
Mr. Tariq Iqbal Khan	4
Syed Aslam Mehdi*	3
Mr. Osman Khalid Waheed* *Committee reconstituted w.e.f. 30 October 2023	- 3

Leave of absence was granted to the Members who could not attend the meetings of the Audit Committee.

The Audit Committee has adopted its terms of reference as provided in the Listed Companies (Code of Corporate Governance) Regulations, 2019.

## HUMAN RESOURCE AND REMUNERATION COMMITTEE

The Human Resource and Remuneration Committee comprises of six (6) members, which includes three (3) Non-Executive Directors, one (1) Executive Director and two (2) Independent Directors including Chairperson.

Four (4) meetings of the Human Resource and Remuneration Committee were held during the year. Attendance of each Member is given hereunder:

Name of Member	No. of Meetings attended
Ms. Saba Kamal (Chairperson)	4
Syed Hyder Ali	4
Mr. Hasan Askari*	-
Mr. Atif Aslam Bajwa	3
Mr. Towfiq Habib Chinoy	4
Mr. Josef Meinrad Mueller	4
Mr. Irfan Mustafa (Resigned on 25 August 2023)	1
*Committee reconstituted w.e.f. 30 October 2023	3

Leave of absence was granted to the Members who could not attend the meetings of the Human Resource and Remuneration Committee.

The Human Resource and Remuneration Committee has adopted its terms of reference as provided in the Listed Companies (Code of Corporate Governance) Regulations, 2019.



#### **RELATED PARTY TRANSACTIONS**

In accordance with Section 208 of the Companies Act, 2017 and the Companies (Related Party Transactions and Maintenance of Related Records) Regulations, 2018, the Company has:

- (a) established a policy of related party transactions which has been duly approved by the Board.
- (b) set up conditions for transactions with related parties to be characterized as "arm's length transactions."
- (c) circulated and disclosed to the Directors in the Board papers minimum information required for approval of related party transactions.

#### **DIRECTORS' REMUNERATION**

The purpose of this policy is to have a transparent procedure for fixing the remuneration packages of individual directors for attending meetings of the board and its committees.

The remuneration of the Directors for attending meetings of the Board or Committees of Directors shall from time to time be determined by the Board based on market trend.

Nominee directors of Packages from other group companies shall not be entitled to receive board/committee meeting fees. If a director is resident out of the place at which any board meeting is held, and who shall come to that place for the purpose of attending board/committee meetings, the director shall be entitled to be reimbursed at actual.

Further details of aggregate amount of remuneration to executive and non-executive director is mentioned in the financial statements note 33, page 171 of this Annual Report.

### CORPORATE AND FINANCIAL REPORTING FRAMEWORK

The Directors of your Company state that:

- (a) The financial statements, prepared by the management of the Company fairly presents the state of affairs, the result of its operations, cash flows and changes in equity;
- (b) Proper books of accounts of the Company have been maintained:
- (c) Appropriate accounting policies have been applied in preparation of financial statements and accounting estimates are based on reasonable and prudent judgement;

- (d) The financial statements have been prepared in conformity with the Companies Act, 2017 and International Financial Reporting Standards, as applicable in Pakistan. Any departures therefrom have been adequately disclosed and explained;
- (e) Internal control system including financial and operational controls, accounting system for timely and appropriate recording of purchases and sales, receipts and payments, assets and liabilities and the reporting structure is sound in design and has been effectively implemented and monitored;
- (f) There are no doubts about the Company's ability to continue as a going concern;
- (g) There has been no material departure from the best practices of the Corporate Governance as detailed in the Listing Regulations;
- (h) Significant deviations from last year's operating results of the Company has been highlighted and reasons have been explained in the Directors report;
- (i) Key operating and financial data of last six years is annexed on page 97;
- (j) Where any statutory payment on account of taxes, duties, levies and charges is outstanding, the amount together with a brief description and reasons for the same is disclosed in the financial statements;
- (k) Significant plans and decisions, such as corporate restructuring, business expansion and discontinuance of operations, has been outlined along with future prospects, risks and uncertainties, if any;
- The number of board and committees' meetings held during the year and attendance by each director is annexed;
- (m) The details of training programs attended by directors is annexed on page 88;
- (n) The pattern of shareholding is annexed on page 306; and
- (o) All trades in the shares of the Company, carried out by its directors, executives and their spouses and minor children is annexed.

## TRADING OF SHARES BY CEO / DIRECTORS / SPONSORS / SPOUSES AND EXECUTIVES

The details of trading of shares by Directors, Chief Executive Officer, Chief Financial Officer, Company Secretary, Head of Internal Audit, Other Executives, their spouses/sponsors and minor children are as under:

Purchase/Transmission of Shares	No. of shares
Director(s)	1,000
Chief Executive Officer	NIL
Chief Financial Officer	NIL
Company Secretary	NIL
Head of Internal Audit	NIL
Other Executive(s)	NIL
Spouse/Sponsor(s)	203,867
Minor children	NIL

Sale/Donation/Gift of Shares	No. of shares
Donation of shares by an	
Executive(s)	1,214,172
Gift of shares by an Executive(s)	2,849,491

#### PATTERN OF SHAREHOLDING

A statement of the pattern of shareholding of certain class of shareholders as at December 31, 2023, whose disclosure is required under the reporting framework, is annexed in the Report, please refer page 306.

The Directors, CEO, CFO, Company Secretary, Head of Internal Audit and their spouses or minor children did not carry out any trade in the shares of the Company during the year, except as noted above.

## ANNUAL EVALUATION OF THE BOARD AND ITS COMMITTEES

In accordance with the Listed Companies (Code of Corporate Governance) Regulations, 2019, the Board has carried out an evaluation of the performance of its individual members, the Board and the performance of its Committees.

Board evaluation process was conducted internally by the Company Secretary who prepared an Annual Evaluation Assessment Questionnaire which is circulated amongst the Board Members to provide clarifications and further insights and perspectives on the performance of the Board.

The Company Secretary then draws all the responses together from the information gathered. Strict level of confidentiality is practiced upon receiving of filled questionnaire and Directors' comments by the Company Secretary.

#### **COMPANY'S STAFF AND CUSTOMERS**

The management is thankful to the Company's stakeholders especially its customers for their continuing confidence in its products and services.

The management also wishes to express its gratitude to all the Company's employees who have worked tirelessly. We appreciate their hard work, loyalty and dedication.

#### **FUTURE OUTLOOK**

The Company expects that the economic outlook of the country will improve by the continued implementation of reforms aimed to restore fiscal discipline, political stability, economic assistance from friendly nations alongside achieving key indicators of the IMF programme. However, these measures will keep the consumer demand in check and high inflation in the short term. The above factors will continue to impact overall industrial growth.

Given all these challenges, your Company remains focused on minimizing the negative impacts of the same, serving its stakeholders by delivering value and leveraging its diversified portfolio to keep pursuing its profitable growth aspirations.

Towfiq Habib Chinoy (Chairman)

Mhmod

March 26, 2024 Lahore Syed Hyder Ali

(Chief Executive Officer & Managing Director)







#### INDEPENDENT AUDITOR'S REPORT

To the members of Packages Limited

#### Report on the Audit of the Unconsolidated Financial Statements

#### Opinion

We have audited the annexed unconsolidated financial statements of Packages Limited (the Company), which comprise the unconsolidated statement of financial position as at December 31, 2023, and the unconsolidated statement of profit or loss, the unconsolidated statement of comprehensive income, the unconsolidated statement of changes in equity, the unconsolidated statement of cash flows for the year then ended, and notes to the unconsolidated financial statements, including a summary of material accounting policies and other explanatory information, and we state that we have obtained all the information and explanations which, to the best of our knowledge and belief, were necessary for the purposes of the audit.

In our opinion and to the best of our information and according to the explanations given to us, the unconsolidated statement of financial position, the unconsolidated statement of profit or loss, the unconsolidated statement of comprehensive income, the unconsolidated statement of changes in equity and the unconsolidated statement of cash flows together with the notes forming part thereof conform with the accounting and reporting standards as applicable in Pakistan and give the information required by the Companies Act, 2017 (XIX of 2017), in the manner so required and respectively give a true and fair view of the state of the Company's affairs as at December 31, 2023 and of the profit and other comprehensive income, the changes in equity and its cash flows for the year then ended.

#### **Basis for Opinion**

We conducted our audit in accordance with International Standards on Auditing (ISAs) as applicable in Pakistan. Our responsibilities under those standards are further described in the Auditor's Responsibilities for the Audit of the Unconsolidated Financial Statements section of our report. We are independent of the Company in accordance with the International Ethics Standards Board for Accountants' Code of Ethics for Professional Accountants as adopted by the Institute of Chartered Accountants of Pakistan (the Code) and we have fulfilled our other ethical responsibilities in accordance with the Code. We believe that the audit evidence we have obtained is sufficient and appropriate to provide a basis for our opinion.

#### **Key Audit Matter**

Key audit matters are those matters that, in our professional judgment, were of most significance in our audit of the unconsolidated financial statements of the current period. These matters were addressed in the context of our audit of the unconsolidated financial statements as a whole, and in forming our opinion thereon, and we do not provide a separate opinion on these matters.

A. F. FERGUSON & CO., Chartered Accountants, a member firm of the PwC network 308-Upper Mall, Shahrah-e-Quaid-e-Azam, P.O. Box 39, Lahore-54000, Pakistan. Tel: +92 (42) 3519 9343-50 / Fax: +92 (42) 3519 9351 www.pwc.com/pk

\*KARACHI\*LAHORE \*ISLAMABAD





## A·F·FERGUSON&CO.

Following is the Key audit matter:

S. No.	Key audit matter	How the matter was addressed in our audit			
	Impairment of investment in subsidiary (Refer notes 4.7, 19.1.1 and 29 to the annexed unconsolidated financial statements)  As disclosed in note 19.1.1, due to the deteriorating financial performance and continuing operating losses of Flexible Packages Convertors (Proprietary) Limited ('FPCPL'), an indirect subsidiary of the Company through Anemone Holdings Limited ('AHL'), the management tested the Company's investment in its subsidiary, AHL, for impairment. Resultantly, the investment has been fully impaired due to the recoverable amount being nil. The determination of the investment's recoverable amount involved judgements and estimation by the management.  Based on the high level of judgment and estimation involved in the abovementioned testing, we consider it to be a key audit matter.	<ul> <li>Our audit procedures included the following:</li> <li>Considered management's process for identifying the existence of impairment indicators in respect of the Company's investment;</li> <li>Assessed the methodology used by the management to calculate the recoverable amount;</li> <li>Obtained an understanding of the work performed by the management for the purpose of computing the recoverable amount;</li> <li>Assessed the professional qualification, competence and experience of the management's personnel in the field;</li> <li>Obtained the Business Rescue Plan made available by the Business Rescue Practitioner and considered the restructuring plan of FPCPL;</li> <li>Obtained representation from the management that the Company does not expect any future inflows from the investment;</li> <li>Checked the carrying amount of investment in FPCPL in the books of AHL; and</li> <li>Checked the adequacy of the disclosures made by the Company regarding applicable accounting and reporting standards.</li> </ul>			

Information Other than the Unconsolidated and Consolidated Financial Statements and Auditor's Reports Thereon

Management is responsible for the other information. The other information comprises the information included in the annual report, but does not include the unconsolidated and consolidated financial statements and our auditor's reports thereon.







Our opinion on the unconsolidated financial statements does not cover the other information and we do not express any form of assurance conclusion thereon.

In connection with our audit of the unconsolidated financial statements, our responsibility is to read the other information and, in doing so, consider whether the other information is materially inconsistent with the unconsolidated financial statements or our knowledge obtained in the audit, or otherwise appears to be materially misstated. If, based on the work we have performed, we conclude that there is a material misstatement of this other information, we are required to report that fact. We have nothing to report in this regard.

## Responsibilities of Management and Board of Directors for the Unconsolidated Financial Statements

Management is responsible for the preparation and fair presentation of the unconsolidated financial statements in accordance with the accounting and reporting standards as applicable in Pakistan and the requirements of Companies Act, 2017 (XIX of 2017) and for such internal control as management determines is necessary to enable the preparation of unconsolidated financial statements that are free from material misstatement, whether due to fraud or error.

In preparing the unconsolidated financial statements, management is responsible for assessing the Company's ability to continue as a going concern, disclosing, as applicable, matters related to going concern and using the going concern basis of accounting unless management either intends to liquidate the Company or to cease operations, or has no realistic alternative but to do so.

Board of directors are responsible for overseeing the Company's financial reporting process.

#### Auditor's Responsibilities for the Audit of the Unconsolidated Financial Statements

Our objectives are to obtain reasonable assurance about whether the unconsolidated financial statements as a whole are free from material misstatement, whether due to fraud or error, and to issue an auditor's report that includes our opinion. Reasonable assurance is a high level of assurance, but is not a guarantee that an audit conducted in accordance with ISAs as applicable in Pakistan will always detect a material misstatement when it exists. Misstatements can arise from fraud or error and are considered material if, individually or in the aggregate, they could reasonably be expected to influence the economic decisions of users taken on the basis of these unconsolidated financial statements.

As part of an audit in accordance with ISAs as applicable in Pakistan, we exercise professional judgement and maintain professional skepticism throughout the audit. We also:

- Identify and assess the risks of material misstatement of the unconsolidated financial statements, whether due to fraud or error, design and perform audit procedures responsive to those risks, and obtain audit evidence that is sufficient and appropriate to provide a basis for our opinion. The risk of not detecting a material misstatement resulting from fraud is higher than for one resulting from error, as fraud may involve collusion, forgery, intentional omissions, misrepresentations, or the override of internal control.
- Obtain an understanding of internal control relevant to the audit in order to design audit
  procedures that are appropriate in the circumstances, but not for the purpose of expressing
  an opinion on the effectiveness of the Company's internal control.





- Evaluate the appropriateness of accounting policies used and the reasonableness of accounting estimates and related disclosures made by management.
- Conclude on the appropriateness of management's use of the going concern basis of accounting and, based on the audit evidence obtained, whether a material uncertainty exists related to events or conditions that may cast significant doubt on the Company's ability to continue as a going concern. If we conclude that a material uncertainty exists, we are required to draw attention in our auditor's report to the related disclosures in the unconsolidated financial statements or, if such disclosures are inadequate, to modify our opinion. Our conclusions are based on the audit evidence obtained up to the date of our auditor's report. However, future events or conditions may cause the Company to cease to continue as a going concern.
- Evaluate the overall presentation, structure and content of the unconsolidated financial statements, including the disclosures, and whether the unconsolidated financial statements represent the underlying transactions and events in a manner that achieves fair presentation.

We communicate with the board of directors regarding, among other matters, the planned scope and timing of the audit and significant audit findings, including any significant deficiencies in internal control that we identify during our audit.

We also provide the board of directors with a statement that we have complied with relevant ethical requirements regarding independence, and to communicate with them all relationships and other matters that may reasonably be thought to bear on our independence, and where applicable, related safeguards.

From the matters communicated with the board of directors, we determine those matters that were of most significance in the audit of the unconsolidated financial statements of the current period and are therefore the key audit matters. We describe these matters in our auditor's report unless law or regulation precludes public disclosure about the matter or when, in extremely rare circumstances, we determine that a matter should not be communicated in our report because the adverse consequences of doing so would reasonably be expected to outweigh the public interest benefits of such communication.

#### Report on Other Legal and Regulatory Requirements

Based on our audit, we further report that in our opinion:

- a) proper books of account have been kept by the Company as required by the Companies Act, 2017 (XIX of 2017);
- b) the unconsolidated statement of financial position, the unconsolidated statement of profit or loss, the unconsolidated statement of comprehensive income, the unconsolidated statement of changes in equity and the unconsolidated statement of cash flows together with the notes thereon have been drawn up in conformity with the Companies Act, 2017 (XIX of 2017) and are in agreement with the books of account and returns;
- c) investments made, expenditure incurred and guarantees extended during the year were for the purpose of the Company's business; and







d) zakat deductible at source under the Zakat and Ushr Ordinance, 1980 (XVIII of 1980), was deducted by the Company and deposited in the Central Zakat Fund established under section 7 of that Ordinance.

The engagement partner on the audit resulting in this independent auditor's report is Khurram Akbar Khan.

A.F. Ferguson & Co. Chartered Accountants

Lahore

Date: April 5, 2024

UDIN: AR2023100709wvGfuPNo

## Unconsolidated Statement of Financial Position —

as at December 31, 2023

EQUITY AND LIABILITIES	Note	2023 (Rupees in	2022 thousand)
CAPITAL AND RESERVES			
Authorized share capital			
- 150,000,000 (2022: 150,000,000) ordinary shares of Rs 10 each - 22,000,000 (2022: 22,000,000) 10% non-voting preference		1,500,000	1,500,000
shares / convertible stock of Rs 190 each		4,180,000	4,180,000
Shares / convertible stock of his 100 cach		5,680,000	5,680,000
Issued, subscribed and paid up share capital		3,000,000	
- 89,379,504 (2022: 89,379,504) ordinary shares of Rs 10 each	5	893,795	893,795
- 8,186,842 (2022: 8,186,842) 10% non-voting preference shares /		333,:33	333,: 33
convertible stock of Rs 190 each	7.1	606,222	606,222
Other reserves	6	54,145,803	44,128,251
Revenue reserve: Un-appropriated profits		3,007,715	4,320,002
Total equity		58,653,535	49,948,270
NON-CURRENT LIABILITIES			
Long term finances from financial institutions	7	6,751,400	4,045,150
Long term advances	8	23,639	19,310
Employee benefit obligations	9	946,925	758,526
Accumulating compensated absences	10	86,265	67,534
		7,808,229	4,890,520
CURRENT LIABILITIES			
Current portion of non - current liabilities	11	687,500	537,500
Short term borrowings from financial institutions - secured	12	3,250	-
Trade and other payables	13	697,038	538,893
Unclaimed dividend		81,490	59,741
Accrued finance cost	14	447,546	242,901
		1,916,824	1,379,035
CONTINGENCIES AND COMMITMENTS	15		
		68,378,588	56,217,825

	Note	2023	2022
ASSETS		(Rupees in	thousand)
NON-CURRENT ASSETS			
Property, plant and equipment	16	357,060	338,873
Investment properties	17	1,557,118	1,463,166
Intangible assets	18	1,239	1,583
Long term investments	19	61,516,912	50,572,456
Long term loan to subsidiary company	20	250,000	-
Long term security deposits		2,602	2,692
Deferred taxation	21	31,780	4,676
		63,716,711	52,383,446
CURRENT ASSETS			
Loans, advances, deposits, prepayments and			
other receivables	22	1,922,985	1,354,050
Income tax receivable	23	2,218,255	2,170,370
Short term investments	24	390,356	150,000
Cash and bank balances	25	130,281	159,959
		4,661,877	3,834,379
		68,378,588	56,217,825

The annexed notes 1 to 43 form an integral part of these unconsolidated financial statements.

Chief Executive Officer

S. a. whoh.

Augus

Chief Financial Officer

## Unconsolidated Statement of Profit Or Loss

For the Year Ended December 31, 2023

	Note	2023	2022
		(Rupees in	thousand)
Dividend income Rental income	26 27	5,839,827 553,478	4,862,333 487,448
Operating revenue		6,393,305	5,349,781
Administrative expenses  Net impairment loss on financial assets	28 22.5	(860,049) (15,588)	(683,942) (188,314)
Other expenses	29	(1,206,410)	(734,175)
Other income	30	214,771	1,097,155
Operating profit		4,526,029	4,840,505
Finance costs  Profit before taxation	31	(1,438,441)	(663,730) 4,176,775
Profit before taxation		3,007,300	4,170,775
Taxation	32	(309,557)	(309,017)
Profit for the year		2,778,031	3,867,758
Earnings per share		(Rup	ees)
- Basic - Diluted	39.1 39.2	31.08 30.07	43.27 41.24

The annexed notes 1 to 43 form an integral part of these unconsolidated financial statements.

Chief Executive Officer

S. a. who

Chief Financial Officer

# Unconsolidated Statement of Comprehensive Income

For the Year Ended December 31, 2023

	Note	2023	2022
		(Rupees in	thousand)
Profit for the year		2,778,031	3,867,758
Other comprehensive income for the year - net of tax			
Items that may be reclassified subsequently to profit or loss:		-	-
Items that will not be subsequently reclassified to profit or loss	:		
Change in fair value of investments held at fair value through other comprehensive income ('FVOCI') Remeasurements of retirement benefits obligation	19.3	8,517,552 (68,632) 8,448,920	527,353 (83,635) 443,718
Other comprehensive income for the year		8,448,920	443,718
Total comprehensive income for the year		11,226,951	4,311,476

The annexed notes 1 to 43 form an integral part of these unconsolidated financial statements.

Chief Executive Officer

S. a. who

Chief Financial Officer

Chief Financial Officer

ANNUAL REPORT 2023 L123

## Unconsolidated Statement of Changes in Equity

For the Year Ended December 31, 2023

		scribed and are capital	Reserves				Capital and reserves	
	Ordinary	Preference	Capital reserves		Revenue	reserves	10001100	
	share capital	shares/ convertible stock	Share premium	FVOCI reserve	Capital redemption reserve	General reserve	Un-ap- propriated profits	Total
				(Rupees in	thousand)			
Balance as on January 1, 2022	893,795	606,222	3,766,738	16,908,827	1,615,000	20,060,333	4,307,565	48,158,480
Appropriation of reserves Transfer to general reserve		-	-	-	-	1,250,000	(1,250,000)	-
Transaction with preference shareholders Participating dividend on preference shares/convertible stock	-	-		-	-		(63,749)	(63,749)
Transaction with owners in their capacity as owners, recognised directly in equity Final dividend for the year ended December 31, 2021 of Rs 27.50 per share	_		_	_	_	_	(2.457,937)	(2.457,937)
Total comprehensive income for the year							(2,107,007)	(2,101,001)
Profit for the year	-	-	-	-	-	-	3,867,758	3,867,758
Other comprehensive income/(loss) for the year	-	-	-	527,353	-	-	(83,635)	443,718
	-	-	-	527,353	-	-	3,784,123	4,311,476
Balance as on December 31, 2022	893,795	606,222	3,766,738	17,436,180	1,615,000	21,310,333	4,320,002	49,948,270
Appropriation of reserves Transfer to general reserve	-		-		-	1,500,000	(1,500,000)	
<b>Transaction with preference shareholders</b> Participating dividend on preference shares/convertible stock - note 7.1.1	-	-	-	-	-	-	(63,749)	(63,749)
Transaction with owners in their capacity as owners, recognized directly in equity Final dividend for the year ended	-							
December 31, 2022 of Rs 27.50 per share	-		-	-	-	-	(2,457,937)	(2,457,937)
Total comprehensive income for the year							0.770.004	0.770.004
Profit for the year Other comprehensive income/(loss) for the year			-	- 8,517,552	-	-	2,778,031 (68,632)	2,778,031 8,448,920
Sales comprehensive income/(ioss) for the year	-	-	-	8,517,552	-	-	2,709,399	11,226,951
Balance as on December 31, 2023	893,795	606,222	3,766,738	25,953,732	1,615,000	22,810,333	3,007,715	58,653,535

The annexed notes 1 to 43 form an integral part of these unconsolidated financial statements.

Chief Executive Officer

124 | PACKAGES LIMITED

S. a. why.

Chief Financial Officer

Augus

## Unconsolidated Statement of Cash Flows

For the Year Ended December 31, 2023

Note	•	2023	2022
		(Rupees in	thousand)
Cash flows from operating activities			
Cash generated from operations  Finance cost paid Income tax paid Long term security deposits - net Employee benefits obligations paid Payment for accumulating compensated absences Dividends received Long term advances - net		742,693 (1,229,695) (397,871) 90 (10,783) (5,436) 4,806,173 22,847	271,533 (575,140) (390,184) 2,433 (7,164) (1,325) 4,862,333 9,447
Net cash inflow from operating activities		3,928,018	4,171,933
Cash flows from investing activities			
Payments for property, plant and equipment Payments for investment properties Investments made in equity instruments Loan given to subsidiary company Proceeds from disposal of property, plant and equipment		(166,727) (82,512) (3,628,552) (250,000) 50,833	(208,468) (52,359) (3,809,348) - 46,215
Net cash outflow from investing activities		(4,076,958)	(4,023,960)
Cash flows from financing activities			
Proceeds from long term finances Repayments of long term finances Dividend paid		3,200,000 (343,750) (2,499,937)	2,100,000 - (2,520,820)
Net cash inflow/(outflow) from financing activities		356,313	(420,820)
Net increase/(decrease) in cash and cash equivalents		207,373	(272,847)
Cash and cash equivalents at the beginning of the year		309,959	582,029
Effect of exchange rate changes on cash and cash equivalents		55	777
Cash and cash equivalents at the end of the year 36.2		517,387	309,959

Refer note 7 for reconciliation of liabilities arising from financing activities.

The annexed notes 1 to 43 form an integral part of these unconsolidated financial statements.

Chief Executive Officer

Alternation



## Notes to and Forming Part of the Unconsolidated Financial Statements

For the Year Ended December 31, 2023

#### 1. The Company and its operations

Packages Limited (the 'Company') is a public company limited by shares incorporated in Pakistan in 1956 under the repealed Companies Act, 1913 (now, the Companies Act, 2017). The Company's ordinary shares are listed on the Pakistan Stock Exchange Limited. The registered office of the Company is situated at 4th floor, the Forum, Suite No. 416 - 422, G-20, Block 9, Khayaban-e-Jami, Clifton, Karachi, Pakistan. Head office is located at Shahrah-e-Roomi, P.O. Amer Sidhu, Lahore, Pakistan.

The principal activities of the Company are to rent out its land and buildings and to manage investments in subsidiary companies, associates and joint ventures, which are engaged in various businesses including manufacturing of packaging materials, tissue, consumer products, industrial inks, paper, paperboard products and corrugated boxes, biaxially oriented polypropylene ('BOPP') and cast polypropylene ('CPP') films, biopharmaceutical products, ground calcium carbonate products, cornbased starch products, insurance, power generation and real estate.

These financial statements (hereinafter may be referred to as 'unconsolidated financial statements') are the separate financial statements of the Company in which investments in subsidiaries have been accounted for at cost less accumulated impairment losses, if any. The consolidated financial statements of the Company and its subsidiaries are presented separately. Details of investments held by the Company in its subsidiaries have been presented in note 19.

#### 2. Basis of preparation

#### 2.1 Statement of compliance

These unconsolidated financial statements have been prepared in accordance with the accounting and reporting standards as applicable in Pakistan. The accounting and reporting standards applicable in Pakistan comprise of:

- i) International Financial Reporting Standards ('IFRS') issued by the International Accounting Standards Board (IASB) as notified under the Companies Act, 2017; and
- ii) Provisions of and directives issued under the Companies Act, 2017 ('Act').

Where provisions of and directives issued under the Companies Act, 2017 differ from the IFRS, the provisions of and directives issued under the Companies Act, 2017 have been followed.

#### 2.2 Initial application of standard, amendments or an interpretation to existing standards

The following amendments to existing standards have been published that are applicable to the Company's unconsolidated financial statements covering annual periods, beginning on or after the following dates:

## 2.2.1 Standards, amendments and interpretations to accounting standards that are effective in current year

Certain standards, amendments and interpretations to IFRS are effective for accounting period beginning on January 1, 2023 but are considered not to be relevant or to have any significant effect on the Company's operations (although they may affect the accounting for future transactions and events) and are, therefore, not detailed in these unconsolidated financial statements, except for the following:

a) Narrow scope amendments to International Accounting Standard (IAS) 1, IFRS Practice Statement 2 and IAS 8



The IASB amended IAS 1 to require entities to disclose their 'material' rather than their significant accounting policies. The amendments define what is 'material accounting policy information' and explain how to identify when accounting policy information is material. They further clarify that immaterial accounting policy information does not need to be disclosed. If it is disclosed, it should not obscure material accounting information.

To support this amendment, the IASB also amended IFRS Practice Statement 2 'Making Materiality Judgements' to provide guidance on how to apply the concept of materiality to accounting policy disclosures.

The Company adopted Disclosure of Accounting Policies (Amendments to IAS 1 and IFRS Practice Statements 2 'Making Materiality Judgements') from January 1, 2023. Although the amendments did not result in any changes to the accounting policies themselves, they impact the accounting policy information disclosed in note 4 to the financial statements.

## 2.2.2 Standards, amendments and interpretations to existing standards that are not yet effective and have not been early adopted by the Company

There are certain standards, amendments to the accounting standards and interpretations that are mandatory for the Company's accounting periods beginning on or after January 1, 2024 but are considered not to be relevant or to have any significant effect on the Company's operations and are, therefore, not detailed in these unconsolidated financial statements, except for the following:

## (a) Amendment to International Accounting Standard (IAS) 1, 'Non-current liabilities with covenants' (effective for annual period beginning on January 1, 2024)

The new amendments aim to improve the information an entity provides when its right to defer settlement of a liability is subject to compliance with covenants within twelve months after the reporting period. Covenants of loan arrangements which an entity must comply with only after the reporting date would not affect classification of a liability as current or non-current at the reporting date. However, those covenants that an entity is required to comply with on or before the reporting date would affect classification as current or non-current, even if the covenant is only assessed after the entity's reporting date.

The amendments also introduce additional disclosure requirements. When an entity classifies a liability arising from a loan arrangement as non-current and that liability is subject to the covenants which an entity is required to comply with within twelve months of the reporting date, the entity shall disclose information in the notes that enables users of financial statements to understand the risk that the liability could become repayable within twelve months of the reporting period. Such facts and circumstances could also include the fact that the entity would not have complied with the covenants based on its circumstances at the end of the reporting period.

The Company is yet to assess the impact of this amendment on its financial statements.

# (b) International Financial Reporting Standard (IFRS) S1, 'General requirements for disclosure of sustainability-related financial information' and 'International Financial Reporting Standard (IFRS) S2, 'Climate-related disclosures' (effective for annual period beginning on January 1, 2024)

The International Sustainability Standards Board (ISSB) issued its first two sustainability reporting standards on June 26, 2023, applicable on reporting periods beginning on or after January 01, 2024, subject to endorsement of the standards by local jurisdictions. These standards include the core framework for the disclosure of material information about sustainability-related risks, opportunities across an entity's value chain and set out the requirements for entities to disclose information about climate-related risks and opportunities.

IFRS S1 requires entities to disclose information about its sustainability-related risks and opportunities that is useful to primary users of general purpose financial reporting in making decisions relating to providing resources to the entity. The standards provide guidance on identifying sustainability-related risks and opportunities, and the relevant disclosures to be made in respect of those sustainability-related risks and opportunities.

IFRS S2 is a thematic standard that builds on the requirements of IFRS S1 and is focussed on climate-related disclosures. IFRS S2 requires an entity to identify and disclose climate-related risks and opportunities that could affect the entity's prospects over the short, medium and long term. In addition, IFRS S2 requires entities to consider other industry-based metrics and seven cross-industry metrics when disclosing qualitative and quantitative components on how the entity uses metrics and targets to measure, monitor and manage the identified material climate-related risks and opportunities. The cross-industry metrics include disclosures on greenhouse gas (GHG) emissions, transition risks, physical risks, climate-related opportunities, capital deployment, internal carbon prices and remuneration.

The aforementioned standards have not been notified locally or declared exempt, in relation to the Company, by the Securities and Exchange Commission of Pakistan (SECP) as at December 31, 2023.

#### 3. Basis of measurement

- **3.1** These unconsolidated financial statements have been prepared under the historical cost convention except for the following:
  - certain financial instruments and plan assets of defined benefit plans at fair value; and
  - certain employee benefit obligations, provisions and long term advances at present value.

#### 3.2 Critical accounting estimates and judgements

The preparation of unconsolidated financial statements requires the use of accounting estimates which, by definition, will seldom equal the actual results. Management also needs to exercise judgement in applying the Company's accounting policies.

This note provides an overview of the areas that involved a higher degree of judgement or complexity, and of items which are more likely to be materially adjusted due to the estimates and assumptions turning out to be wrong. Detailed information about each of these estimates and judgements is included in other notes together with information about the basis of calculation for each affected line item in the unconsolidated financial statements.

- i) Useful lives and residual values of property, plant and equipment and investment properties notes 4.2, 4.4, 16 and 17
- ii) Employee benefit obligations and accumulating compensated absences notes 4.11, 9 and 10
- iii) Provision for taxation and recognition of deferred tax notes 4.1, 23 and 32
- iv) Impairment of financial assets (other than investments in equity instruments) notes 4.8.4, 19, 20 and 22
- v) Impairment of investment in subsidiaries, associates and joint ventures notes 4.7 and 19
- vi) Other provisions and contingent liabilities notes 4.22, 4.25 and 13

Estimates and judgements are continually evaluated. They are based on historical experience and other factors, including expectations of future events that may have a financial impact on the Company and that are believed to be reasonable under the circumstances.

#### 4. Summary of material accounting policies

The material accounting policies adopted in the preparation of these unconsolidated financial statements are set out below. These policies have been consistently applied to all the years presented, unless otherwise stated.



#### 4.1 Taxation

Income tax comprises current and deferred tax. Income tax is recognised in profit or loss except to the extent that it relates to items recognised directly in equity or other comprehensive income, in which case it is recognised directly in equity or other comprehensive income.

#### Current

The charge for current tax is calculated using prevailing tax rates or tax rates expected to apply to profit for the year if enacted or substantively enacted at the end of the reporting period in accordance with the prevailing law for taxation of income, after taking into account tax credits, rebates and exemptions, if any. Management periodically evaluates position taken in tax returns with respect to situations in which applicable tax regulation is subject to interpretation and considers whether it is probable that the tax authorities will accept an uncertain tax treatment. The charge for current tax also includes adjustments, where considered necessary, to provision for tax made in previous years arising from assessments framed during the year for such years. The Company measures its tax balances either based on the most likely amount or the expected value, depending on which method provides a better prediction of the resolution of the uncertainty. Current tax assets and tax liabilities are offset where the Company has a legally enforceable right to offset and intends either to settle on a net basis, or to realise the asset and settle the liability simultaneously.

#### Deferred

Deferred income tax is provided in full using the liability method, on temporary differences arising between the carrying amount of assets and liabilities in the unconsolidated financial statements and the corresponding tax bases used in the computation of the taxable profit. Deferred income tax is not accounted for if it arises from initial recognition of an asset or liability in a transaction other than a business combination that, at the time of the transaction, affects neither accounting nor taxable profit or loss. Deferred income tax is determined using tax rates (and laws) that have been enacted or substantively enacted by the end of the reporting period and are expected to apply when the related deferred income tax asset is realised or the deferred income tax liability is settled.

Deferred tax liabilities are generally recognised for all taxable temporary differences and deferred tax assets are recognised to the extent that it is probable that taxable profits will be available against which the deductible temporary differences, unused tax losses and tax credits can be utilised. Deferred tax assets and liabilities are offset where there is a legally enforceable right to offset current tax assets and liabilities and where the deferred tax balances relate to the same taxation authority.

#### **Group taxation**

The Securities and Exchange Commission of Pakistan ('SECP') vide its certificate dated March 1, 2023, has registered the Company, Bulleh Shah Packaging (Private) Limited ('BSPPL'), Packages Investments Limited ('PIL'), Packages Convertors Limited ('PCL'), StarchPack (Private) Limited ('SPL') and Packages Power (Private) Limited ('PPPL') (together the 'Group') as a Group for the purpose of group taxation under Section 59AA of the Income Tax Ordinance, 2001. Consequently, the Group will be taxed as one fiscal unit from the tax year 2024 and onwards.

Current tax is based on the consolidated results of the Group and allocated within the Group on the basis of separate return method. Deferred tax asset is recognised in the unconsolidated financial statements to the extent future economic benefit will flow to the Company. Realizability of tax credits and tax losses are assessed at Group level and taxable profits of all entities in the Group are taken into account in assessing whether a deferred tax asset should be recognised in consolidated financial statements. Any adjustments in the taxation of the Company on account of group taxation are credited or charged to the unconsolidated statement of profit or loss in the year in which they arise.

#### 4.2 Property, plant and equipment

#### 4.2.1 Operating fixed assets

Operating fixed assets, except freehold land and leasehold land, are stated at cost less accumulated depreciation and any identified impairment loss. Leasehold land is stated at cost less accumulated amortisation and any identified impairment loss. Freehold land is stated at cost less any identified impairment loss. Cost of leasehold land is amortised using the straight line method over the period of lease term. An item of property, plant and equipment is recognised as an asset if it is probable that future economic benefits associated with the item will flow to the entity and the cost of the item can be measured reliably. Cost includes expenditure that is directly attributable to the acquisition of the asset.

Depreciation on all operating fixed assets is charged to the unconsolidated statement of profit or loss on straight-line method so as to write off the depreciable amount of an asset over its estimated useful life at the following annual rates:

- Leasehold land

- Buildings

- Other equipment
- Furniture and fixtures

- Vehicles

Rates per annum 6.67% to 10.00% 2.50% to 20.00% 20.00% to 33.33% 10.00% to 33.33% 16.67% to 20.00%

The assets' residual values and useful lives are reviewed, at each financial year end, and adjusted if impact on depreciation is significant. The Company's estimate of the residual values and useful lives of its operating fixed assets as at December 31, 2023 has not required any adjustment as its impact is considered insignificant.

An asset's carrying amount is written down immediately to its recoverable amount if the asset's carrying amount is greater than its estimated recoverable amount as fully explained in note 4.3 to these unconsolidated financial statements.

Subsequent costs are included in the asset's carrying amount or recognised as a separate asset, as appropriate, only when it is probable that future economic benefits associated with the item will flow to the Company and the cost of the item can be measured reliably. All other repairs and maintenance costs are charged to the profit or loss during the financial year in which they are incurred.

The gain or loss on disposal or retirement of an asset represented by the difference between the sale proceeds and the carrying amount of the asset is recognized as an income or expense.

#### 4.2.2 Capital work-in-progress

Capital work-in-progress is stated at cost less any identified impairment loss. All expenditure connected with specific assets incurred during installation and construction period are carried under capital work-in-progress. These are transferred to operating fixed assets as and when these are available for use

#### 4.3 Impairment of non-financial assets

Goodwill and intangible assets that have an indefinite useful life are not subject to amortisation and are tested annually for impairment, or more frequently if events or changes in circumstances indicate that they might be impaired. Other assets are tested for impairment whenever events or changes in circumstances indicate that the carrying amount may not be recoverable. An impairment loss is recognised for the amount by which the asset's carrying amount exceeds its recoverable amount. The recoverable amount is the higher of an asset's fair value less costs of disposal and value in use. For the purposes of assessing impairment, assets are grouped at the lowest levels for which there are separately identifiable cash inflows which are largely independent of the cash inflows from other assets or groups of assets (cash-generating units). Non-financial assets other than goodwill that suffered an impairment are reviewed for possible reversal of the impairment at the end of each reporting period.

An impairment loss is reversed if there is a change in the estimates used to determine the recoverable amount. An impairment loss is reversed only to the extent that the asset's carrying amount does not exceed the carrying amount that would have been determined, net of depreciation or amortization, if no impairment loss had been recognised.

#### 4.4 Investment properties

Property that is held for long-term rental yields or for capital appreciation or both, and that is not occupied by the Company, is classified as investment property. Land held for an undetermined future use is also classified as investment property. Investment property also includes property that is being constructed or developed for future use as investment property. Investment properties are leased to tenants with rentals payable monthly. The investment properties of the Company comprise of land and buildings. The investment properties, except freehold land, are stated at cost less accumulated depreciation and any identified impairment losses. Freehold land is stated at cost less any identified impairment loss.

Depreciation on buildings is charged to unconsolidated statement of profit or loss on a straight-line method so as to write off the depreciable amount of buildings over its estimated useful life at the rates ranging from 2.50% to 14.29% per annum.

The assets' residual values and useful lives are reviewed, at each financial year end, and adjusted if impact on depreciation is significant. The Company's estimate of the residual values and useful lives of its investment properties as at December 31, 2023 has not required any adjustment as its impact is considered insignificant.

An asset's carrying amount is written down immediately to its recoverable amount if the asset's carrying amount is greater than its estimated recoverable amount as fully explained in note 4.3 to these unconsolidated financial statements.

The gain or loss on disposal or retirement of an asset represented by the difference between the sale proceeds and the carrying amount of the asset is recognised as an income or expense.

If an investment property becomes owner-occupied, it is reclassified as property, plant and equipment, and its carrying value at the date of reclassification becomes its cost for subsequent accounting at the date of change in use.

#### 4.5 Intangible assets

Expenditure incurred to acquire computer software, SAP Enterprise Resource Planning ('ERP') System and developed websites are capitalised as intangible assets and stated at cost less accumulated amortisation and any identified impairment loss. Intangible assets having a finite life are amortised using the straight-line method over their estimated useful lives at the rates ranging from 10.00% to 20.00% per annum.

Costs associated with maintaining computer software programmes are recognised as an expense when incurred. However, costs that are directly attributable to identifiable software and have probable economic benefits exceeding one year, are recognised as an intangible asset. Direct costs include the purchase cost of software (license fee) and related overhead cost.

#### 4.6 Leases

The Company is the lessor and has leased out its lands and buildings on operating leases.

Leases where a significant portion of the risks and rewards of ownership are retained by the lessor are classified as operating leases. Rental income received under operating leases (net of any incentives given to the lessee) is recognised as income on a straight-line basis over the lease term, except where an alternative basis is more representative of the pattern of benefits to be derived from the leased asset. The respective leased assets are included in the unconsolidated statement of financial position as investment property.

#### 4.7 Investments

Investments intended to be held for less than twelve months from the reporting date or to be sold to raise operating capital, are included in current assets. All other investments are classified as non-current. Management determines the appropriate classification of its investments at the time of the purchase and re-evaluates such designation on a regular basis.

#### 4.7.1 Investments in equity instruments of subsidiaries, associates and joint ventures

Investments in equity instrument of subsidiaries, associates and joint ventures are measured at cost as per the requirements of IAS-27 'Separate Financial Statements'. However, at subsequent reporting dates, the Company reviews the carrying amount of the investment and its recoverability to determine whether there is an indication that such investment has suffered an impairment loss. If any such indication exists, the carrying amount of the investment is adjusted to the extent of impairment loss. Impairment losses are recognised as an expense in the unconsolidated statement of profit or loss.

Cost in relation to investments made in foreign currency is determined by translating the consideration paid in foreign currency into Pak Rupees at exchange rate prevailing on the date of transaction. In case of an increase in the investment in a subsidiary, associate or joint venture, the accumulated cost represents the carrying value of the investment. This is also applicable if the additional investment results in an associate or joint venture becoming a subsidiary.

The Company assesses at the end of each reporting period whether there is any indication that a previously recognised impairment loss may no longer exist or may have decreased. It assesses whether there have been favourable events or changes in circumstances, since impairment loss was recognised. If any such indication exists, the Company estimates the recoverable amount of that investment and reverses the impairment loss. The amount of any reversal recognised is restricted to increasing the carrying value of investment to the carrying value that would have been recognised if the original impairment had not occurred. A reversal of impairment loss is recognised in the unconsolidated statement of profit or loss.

The Company is required to issue consolidated financial statements along with its separate financial statements in accordance with the requirements of IFRS 10, 'Consolidated Financial Statements' and IAS 27, 'Separate Financial Statements'.

#### 4.8 Financial assets

#### 4.8.1 Classification

The Company classifies its financial assets other than investments in subsidiaries in the following measurement categories:

- those to be measured subsequently at fair value [either through other comprehensive income ('OCI') or through profit or loss]; and
- those to be measured at amortised cost.

The classification depends on the Company's business model for managing the financial assets and the contractual terms of the cash flows.

For assets measured at fair value, gains and losses will either be recorded in profit or loss or OCI. For investments in equity instruments that are not held for trading, this will depend on whether the Company has made an irrevocable election at the time of initial recognition to account for the equity investment at fair value through other comprehensive income ('FVOCI').

The Company reclassifies debt instruments when and only when its business model for managing those assets changes.



#### 4.8.2 Recognition and derecognition

Regular way purchases and sales of financial assets are recognised on trade date, being the date on which the Company commits to purchase or sell the asset. Financial assets are derecognised when the rights to receive cash flows from the financial assets have expired or have been transferred and the Company has transferred substantially all the risks and rewards of ownership.

#### 4.8.3 Measurement

At initial recognition, the Company measures a financial asset at its fair value plus, in the case of a financial asset not at fair value through profit or loss ('FVPL'), transaction costs that are directly attributable to the acquisition of the financial asset. Transaction costs of financial assets carried at FVPL are expensed in profit or loss.

Financial assets with embedded derivatives are considered in their entirety when determining whether their cash flows are solely payments of principal and interest.

#### **Debt instruments**

Subsequent measurement of debt instruments depends on the Company's business model for managing the asset and the cash flow characteristics of the asset. There are three measurement categories into which the Company classifies its debt instruments:

- i) Amortised cost: Assets that are held for collection of contractual cash flows, where those cash flows represent solely payments of principal and interest, are measured at amortised cost. Interest income from these financial assets is included in other income using the effective interest method. Any gain or loss arising on derecognition is recognised directly in profit or loss. Impairment losses are presented as a separate line item in the statement of profit or loss.
- ii) FVOCI: Assets that are held for collection of contractual cash flows and for selling the financial assets, where the assets' cash flows represent solely payments of principal and interest, are measured at FVOCI. Movements in the carrying amount are taken through OCI, except for the recognition of impairment gains or losses, interest income and foreign exchange gains and losses, which are recognised in profit or loss. When the financial asset is derecognised, the cumulative gain or loss previously recognised in OCI is reclassified from equity to profit or loss. Interest income from these financial assets is included in other income using the effective interest method. Impairment expenses are presented as a separate line item in the unconsolidated statement of profit or loss.
- **iii) FVPL:** Assets that do not meet the criteria for amortised cost or FVOCI are measured at FVPL. A gain or loss on a debt investment that is subsequently measured at FVPL is recognised in profit or loss in the period in which it arises.

#### **Equity instruments**

The Company subsequently measures all equity investments except for investments in subsidiaries, associates and joint ventures at fair value through other comprehensive income. Where the Company's management has elected to present fair value gains and losses on equity investments in OCI, there is no subsequent reclassification of fair value gains and losses to profit or loss following the derecognition of the investment. Dividends are recognised in profit or loss when the right to receive payment is established. This applies even if they are paid out of pre-acquisition profits, unless the dividend clearly represents a recovery of part of the cost of an investment. In this case, the dividend is recognised in OCI if it relates to an investment measured at FVOCI.

Changes in the fair value of financial assets at FVPL are recognised in profit or loss. Impairment losses (and reversal of impairment losses) on equity investments measured at FVOCI are not reported separately from other changes in fair value.

#### 4.8.4 Impairment of financial assets other than investment in equity instruments

The Company assesses on a forward-looking basis, the expected credit losses ('ECL') associated with its financial assets. The impairment methodology applied depends on whether there has been a significant increase in credit risk. For trade debts and contract assets, the Company applies IFRS 9 simplified approach to measure the ECL ('loss allowance') which uses a life time expected loss allowance to be recognised from initial recognition, while general 3-stage approach is applied for deposits, other receivables, short term investments and bank balances i.e. to measure ECL through loss allowance at an amount equal to 12-month ECL if credit risk on a financial instrument or a group of financial instruments has not increased significantly since initial recognition.

Following are the financial assets that are subject to the ECL model:

- Long term loan to subsidiary company;
- Long term security deposits;
- Loans, deposits and other receivables;
- Bank balances; and
- Short term investments.

The measurement of expected credit losses is a function of the probability of default, loss given default (i.e. the magnitude of the loss if there is a default) and the exposure at default. The assessment of the probability of default and loss given default is based on historical data adjusted by forward-looking information (adjusted for factors that are specific to the counterparty, general economic conditions and an assessment of both the current as well as the forecast direction of conditions at the reporting date, including time value of money where appropriate). As for the exposure at default for financial assets, this is represented by the assets' gross carrying amount at the reporting date. Loss allowances are forward looking, based on 12 month expected credit losses where there has not been a significant increase in credit risk rating, otherwise allowances are based on lifetime expected losses. The Company considers that a financial asset is in default when a contractual payment is 90 days past due. The definition is based on the Company's internal credit risk management policy.

The measurement of ECL reflects:

- an unbiased and probability-weighted amount that is determined by evaluating a range of possible outcomes:
- the time value of money; and
- reasonable and supportable information that is available at the reporting date about past events, current conditions and forecasts of future economic conditions.

The Company recognizes an impairment gain or loss in the statement of profit or loss for financial assets with a corresponding adjustment to their carrying amount through a loss allowance account.

The Company writes off financial assets, in whole or in part, when it has exhausted all practical recovery efforts and has concluded that there is no reasonable expectation of recovery. The assessment of no reasonable expectation of recovery is based on unavailability of debtor's sources of income or assets to generate sufficient future cash flows to repay the amount. The Company may write-off financial assets that are still subject to enforcement activity. Subsequent recoveries of amounts previously written off will result in impairment gains.

#### 4.9 Financial liabilities

All financial liabilities are recognised at the time when the Company becomes a party to the contractual provisions of the instrument. Financial liabilities at amortised cost are initially measured at fair value less transaction costs. Financial liabilities at fair value through profit or loss are initially recognised at fair value and transaction costs are expensed in profit or loss.

Financial liabilities, other than those at fair value through profit or loss, are subsequently measured at amortised cost using the effective interest method. Gains and losses are recognised in the unconsolidated statement of profit or loss, when the liabilities are derecognised, as well as through effective interest rate amortization process.



A financial liability is derecognised when the obligation under the liability is discharged or cancelled or expired. Where an existing financial liability is replaced by another from the same lender on substantially different terms, or the terms of an existing liability are substantially modified, such an exchange or modification is treated as a derecognition of the original liability and the recognition of a new liability, and the difference in respective carrying amounts is recognised in the unconsolidated statement of profit or loss.

#### 4.10 Offsetting of financial assets and liabilities

Financial assets and liabilities are offset and the net amount is reported in the unconsolidated financial statements only when there is a legally enforceable right to set-off the recognised amount and the Company intends either to settle on a net basis or to realise the assets and to settle the liabilities simultaneously.

#### 4.11 Employee benefits

#### 4.11.1 Short term obligations

Liabilities for salaries, including non-monetary benefits and accumulating annual leaves that are expected to be settled wholly within twelve months after the end of the period in which the employees render the related service are recognised in respect of employees' services up to the end of the reporting period and are measured at the amounts expected to be paid when the liabilities are settled. The liabilities are presented as current employee benefit obligations in the unconsolidated statement of financial position.

#### 4.11.2 Post employment benefits

#### (i) Defined benefit plans

A defined benefit plan is a post-employment benefit plan other than the defined contribution plan. The Company's net obligation in respect of defined benefit plans is calculated by estimating the amount of future benefit that employees have earned in return for their service in current and prior periods; that benefit is discounted to determine its present value. The calculation is performed annually by a qualified actuary using the "Projected Unit Credit method". The most recent valuation was carried out as at December 31, 2023.

#### (a) Gratuity plan

There is an approved funded defined benefit gratuity plan for all permanent employees subject to attainment of service of prescribed minimum period. Monthly contributions are made to this fund on the basis of actuarial recommendations at the rate of 4.50% per annum of basic salaries. The latest actuarial valuation for the gratuity scheme was carried out as at December 31, 2023. The employees of the Company are entitled to gratuity payments on the basis of their service with the Company and in accordance with the Company policy.

The actual return on plan assets represents the difference between the fair value of plan assets at the beginning of the year and as at the end of the year after adjustments for contributions made by the Company as reduced by benefits paid during the year. The actual return on plan assets during the year was Rs 43.916 million (2022: Rs 12.043 million).

The amount recognized in statement of financial position represents the present value of the defined benefit obligation as reduced by the fair value of the plan assets.

Actuarial gains and losses arising from experience adjustments and changes in actuarial assumptions are charged or credited to equity in other comprehensive income in the year in which they arise. Past service costs are recognized immediately in the statement of profit or loss.

The future contribution rate of the plan includes allowances for deficit and surplus. Projected Unit Credit Method, using the following significant assumptions, is used for valuation of this scheme:

	2023	2022
Discount rate per annum	15.50%	14.50%
Expected rate of increase in salary level per annum	15.50%	14.50%
Expected mortality rate	SLIC 2001-2005	SLIC 2001-2005
	Setback 1 Year	Setback 1 Year
Expected rate of return per annum	15.50%	14.50%

Plan assets include long term government bonds, equity instruments of listed companies, units of mutual funds, izafa certificates, treasury bills, sukuk certificates and term deposits with banks.

The Company is expected to contribute Rs 12.454 million to the gratuity fund in the next fiscal year.

#### (b) Pension plan

Management and executive staff hired before January 1, 2016 participate in the pension fund of the Company. On December 26, 2012, the Board of Trustees of the pension fund, decided to convert the defined benefit plan to defined contribution plan for all its active employees with effect from January 1, 2013 with no impact on the pensioners appearing on the pensioners' list as of that date. The proposed scheme was approved for implementation by the Commissioner Inland Revenue on February 22, 2013 and employees' consent to the proposed scheme was sought and obtained. Management and executive staff who have joined on or after January 1, 2016, do not participate in the pension fund.

Consequently, the pension fund currently operates two different plans for its members:

- Defined contribution plan for active employees hired before January 1, 2016; and
- Defined benefit plan for pensioners who have retired on or before December 31, 2012.

In respect of the defined contribution plan, the Company contributes 20.00% of members' monthly basic salary to the scheme; whereas, an employee may or may not opt to contribute 6.00% of his/her monthly basic salary to the scheme.

The obligation in respect of the defined benefit plan is determined by the Company's actuary at each year end. Any funding gap identified by the Company's actuary is paid by the Company from time to time. The last actuarial valuation was carried out as at December 31, 2023, based on the following assumptions:

	2023	2022
Discount rate per annum	15.50%	14.50%
Expected rate of increase in pension level per annum	15.50%	14.50%
Expected mortality rate	SLIC 2001-2005	SLIC 2001-2005
	Setback 1 Year	Setback 1 Year
Expected rate of return per annum	15.50%	14.50%
Average duration of liability (years)	6	7

Plan assets include long term government bonds, equity instruments of listed companies, units of mutual funds, term finance certificates, izafa certificates, treasury bills, sukuk certificates and term deposits with banks.

The actual return on plan assets represents the difference between the fair value of plan assets at the beginning of the year and as at the end of the year after adjustments for contributions made by the Company as reduced by benefits paid during the year.



The amount recognised in unconsolidated statement of financial position represents the present value of the defined benefit obligation as reduced by the fair value of the plan assets.

Actuarial gains and losses arising from experience adjustments and changes in actuarial assumptions for the defined benefit plan are charged or credited to equity in other comprehensive income in the period in which they arise. Past service costs are recognised immediately in unconsolidated statement of profit or loss.

#### (ii) Defined contribution plans

A defined contribution plan is a post-employment benefit plan under which an entity pays fixed contribution into a separate entity and will have no legal or constructive obligation to pay further amounts. Obligations for contributions to defined contribution plans are recognised as an employee benefit expense in unconsolidated statement of profit or loss when they are due.

The Company operates a recognised/approved contributory provident fund for its permanent employees. Equal monthly contributions at the rate of 10.00% per annum of basic salaries plus dearness allowance and cost of living allowance are made by the Company and the employees to the fund. The Company has no further payment obligations once the contributions have been paid. Obligation for contributions to defined contribution plan is recognised as an expense in profit or loss as and when incurred. The nature of contributory pension fund has been explained in note 4.11.2(i)(b) above.

#### 4.11.3 Accumulating compensated absences

The Company provides for accumulating compensated absences when the employees render services that increase their entitlement to future compensated absences. The annual leaves can be encashed at the time the employee leaves the Company on the basis of the gross salary while no encashment is available for medical leaves. The employees of the Company are entitled to earned annual and medical leaves on the basis of their service with the Company and in accordance with the Company policy. These are classified as 'other long-term employee benefit obligations' under IAS 19.

As per the Company's leaves policy, employees are entitled to following earned leaves along with their maximum accumulation.

	Earned leaves entitlement per year (days)	Maximum accumulation of compensated leaves (days)		
Service up to 14 years	15	30		
Service from 15 to 21 years	21	42		
Service of 22 years or more	21	42		

Provisions are made annually to cover the obligation for accumulating compensated absences based on actuarial valuation and are charged to unconsolidated statement of profit or loss. The most recent valuation was carried out as at December 31, 2023 using the "Projected Unit Credit Method".

The amount recognised in the unconsolidated statement of financial position represents the present value of the defined benefit obligations. Actuarial gains and losses are charged to the unconsolidated statement of profit or loss immediately in the period when these occur.

Projected unit credit method, using the following significant assumptions, has been used for valuation of accumulating compensated absences:

Discount rate per annum
Expected rate of increase in salary level per annum
Expected mortality rate

Duration	of	the	plan	(years)
----------	----	-----	------	---------

2023	2022
15.50%	14.50%
15.50%	14.50%
SLIC 2001-2005	SLIC 2001-2005
Setback 1 Year	Setback 1 Year
5	8

#### 4.12 Other receivables

Other receivables are recognised initially at the amount of consideration that is unconditional, unless they contain significant financing component in which case such are recognised at fair value. The Company holds the other receivables with the objective of collecting the contractual cash flows and therefore measures the other receivables subsequently at amortised cost using the effective interest method less loss allowance. Refer note 4.8.4 to these unconsolidated financial statements for the Company's policy on the impairment of other receivables.

#### 4.13 Cash and cash equivalents

For the purpose of presentation in the unconsolidated statement of cash flows, cash and cash equivalents includes cash on hand, deposits held at call with financial institutions, other short-term, highly liquid investments with original maturities of three months or less that are readily convertible to known amounts of cash and which are subject to an insignificant risk of changes in value, short term borrowings and bank overdrafts. Bank overdrafts and short term borrowings are shown within borrowings in current liabilities in the unconsolidated statement of financial position.

#### 4.14 Borrowings

Borrowings are initially recognised at fair value, net of transaction costs incurred. Borrowings are subsequently accounted at amortised cost. Any difference between the proceeds (net of transaction costs) and the redemption amount is recognised in profit or loss over the period of the borrowings using the effective interest method.

Fees paid on the establishment of loan facilities are recognised as transaction costs of the loan to the extent that it is probable that some or all of the facility will be drawn down. In this case, the fee is deferred until the draw-down occurs. To the extent there is no evidence that it is probable that some or all of the facility will be drawn down, the fee is capitalised as a prepayment for liquidity services and amortised over the period of the facility to which it relates.

Borrowings are removed from the unconsolidated statement of financial position when the obligation specified in the contract is discharged, cancelled or expired. The difference between the carrying amount of a financial liability that has been extinguished or transferred to another party and the consideration paid, including any non-cash assets transferred or liabilities assumed, is recognised in profit or loss as other income or finance costs.

Where the terms of a financial liability are renegotiated and the entity issues equity instruments to a creditor to extinguish all or part of the liability (debt for equity swap), a gain or loss is recognised in profit or loss, which is measured as the difference between the carrying amount of the financial liability and the fair value of the equity instruments issued.

Borrowings are classified as current liabilities unless the Company has an unconditional right to defer settlement of the liability for at least 12 months after the reporting period.

#### 4.15 Trade and other payables

Trade and other payables are obligations to pay for goods or services that have been acquired in the ordinary course of business from suppliers. Trade and other payables are presented as current liabilities unless payment is not due within 12 months after the reporting period. Trade and other payables are recognised initially at fair value and subsequently measured at amortised cost using the effective interest method.

#### 4.16 Finance income

Finance income comprises interest income on funds invested (financial assets), gain on disposal of financial assets and changes in fair value of investments. Interest income is recognized as it accrues in profit or loss, using effective interest method.

#### 4.17 Revenue recognition

Revenue is recognised to the extent it is probable that the economic benefits will flow to the Company and the amount of revenue can be measured reliably. Revenue is measured at the fair value of the consideration received or receivable. Revenue is recognised on the following basis:

- Dividend income from investments is recognised when the Company's right to receive the payment has been established.
- Rental income arising from investment properties is recognized as stated in note 4.6.

#### 4.18 Foreign currency transactions and translation

#### a) Functional and presentation currency

Items included in these unconsolidated financial statements of the Company are measured using the currency of the primary economic environment in which the Company operates (the functional currency). The financial statements are presented in Pakistani Rupees ('Rupees' or 'Rs'), which is the Company's functional and presentation currency.

#### b) Transactions and balances

Foreign currency transactions are translated into the functional currency using the exchange rates at the dates of the transactions. Foreign exchange gains and losses resulting from the settlement of such transactions, and from the translation of monetary assets and liabilities denominated in foreign currencies at year end exchange rates, are generally recognised in profit or loss.

Foreign exchange gains and losses that relate to borrowings are presented in the statement of profit or loss, within finance costs. All other foreign exchange gains and losses are presented in the statement of profit or loss on a net basis within other gains/(losses).

Non-monetary items that are measured at fair value in a foreign currency are translated using the exchange rates at the date when the fair value was determined. Translation differences on assets and liabilities carried at fair value are reported as part of the fair value gain or loss. For example, translation differences on non-monetary assets and liabilities such as equities held at fair value through profit or loss are recognised in profit or loss as part of the fair value gain or loss, and translation differences on non-monetary assets such as equities classified as at fair value through other comprehensive income are recognised in other comprehensive income.

#### 4.19 Borrowing costs

General and specific borrowing costs directly attributable to the acquisition, construction or production of qualifying assets, which are assets that necessarily take a substantial period of time to get ready for their intended use or sale, are added to the cost of those assets, until such time as the assets are substantially ready for their intended use or sale. Qualifying assets are assets that necessarily take a substantial time to get ready for their intended use or sale.

Investment income earned on the temporary investment of specific borrowings pending their expenditure on qualifying assets is deducted from the borrowing costs eligible for capitalisation.

All other borrowing costs are recognised in statement of profit or loss in the period in which they are incurred.

#### 4.20 Dividends and appropriation to reserves

Dividend distribution to the Company's members and appropriations to reserves are recognised in the financial statements in the period in which these are approved.

#### 4.21 Compound financial instruments

Compound financial instruments issued by the Company represent preference shares/convertible stock that can be converted into ordinary shares or can be settled in cash.

The liability component of a compound financial instrument is recognised initially at the fair value of a similar liability that does not have an equity conversion option. The equity component is recognised initially at the difference between the fair value of the compound financial instrument as a whole and the fair value of the liability component. Any directly attributable transaction costs are allocated to the liability and equity components in proportion to their initial carrying amounts.

Subsequent to initial recognition, the liability component of a compound financial instrument is measured at amortised cost using the effective interest method. The equity component of a compound financial instrument is not remeasured subsequent to initial recognition.

#### 4.22 Provisions

Provisions for legal claims and make good obligations are recognised when the Company has a present legal or constructive obligation as a result of past events, it is probable that an outflow of resources will be required to settle the obligation, and the amount can be reliably estimated.

Provisions are not recognised for future operating losses. Where there are a number of similar obligations, the likelihood that an outflow will be required in settlement is determined by considering the class of obligations as a whole. A provision is recognised even if the likelihood of an outflow with respect to any one item included in the same class of obligations may be small.

Provisions are measured at the present value of management's best estimate of the expenditure required to settle the present obligation at the end of the reporting period taking in consideration the amount that the Company would rationally pay to settle the obligation. The discount rate used to determine the present value is a pre-tax rate that reflects current market assessments of the time value of money and the risks specific to the liability. The increase in the provision due to the passage of time is recognised as interest expense.

#### 4.23 Share capital

Ordinary shares are classified as equity and recognised at their face value. Incremental costs directly attributable to the issue of new shares are shown in equity as a deduction, net of tax, if any.

#### 4.24 Earnings per share

The Company presents basic and diluted earnings per share ('EPS') data for its ordinary shares.

Basic EPS is calculated by dividing:

- the profit attributable to owners of the Company, excluding any costs of servicing equity other than ordinary shares
- by the weighted average number of ordinary shares outstanding during the financial year, adjusted for bonus elements in ordinary shares issued during the year and excluding treasury shares.

Diluted EPS adjusts the figures used in the determination of basic earnings per share to take into account:

- the after-income tax effect of interest and other financing costs associated with dilutive potential ordinary shares, and
- the weighted average number of additional ordinary shares that would have been outstanding assuming the conversion of all dilutive potential ordinary shares.

#### 4.25 Contingent liabilities and assets

Contingent liability is disclosed when:

- there is a possible obligation that arises from past events and whose existence will be confirmed only by the occurrence or non occurrence of one or more uncertain future events not wholly within the control of the Company; or
- there is present obligation that arises from past events but it is not probable that an outflow of resources embodying economic benefits will be required to settle the obligation or the amount of the obligation cannot be measured with sufficient reliability.

Contingent liabilities are not recognised. A contingent liability is disclosed unless the possibility of an outflow is remote.

Contingent asset is disclosed when an inflow of economic benefits is probable. Contingent assets are not recognised in the financial statements since this may result in recognition of income that may never be realised.

Contingent liabilities and assets are generally estimated using:

- The single most likely outcome; or
- A weighted average of all the possible outcomes (the 'expected value' method). This is likely to be
  the most appropriate method for a large population of similar claims, but can also be applied to a
  single obligation with various possible outcomes.

#### 4.26 Rounding of amounts

All amounts disclosed in the financial statements and notes have been rounded off to the nearest thousand Rupees unless otherwise stated.

#### 5. Issued, subscribed and paid up share capital - ordinary share capital

2023 (Number	2022 of shares)		2023 (Rupees in	2022 h thousand)
33,603,295	33,603,295	Ordinary shares of Rs 10 each fully paid in cash	336,033	336,033
		Ordinary shares of Rs 10 each issued for consideration other than cash		
148,780	148,780	(property, plant and equipment) Ordinary shares of Rs 10 issued against conversion of preference	1,488	1,488
5,000,000	5,000,000	shares/convertible stock Ordinary shares of Rs 10 each	50,000	50,000
50,627,429	50,627,429	issued as fully paid bonus shares	506,274	506,274
89,379,504	89,379,504		893,795	893,795

**5.1** 26,707,201 (2022: 26,707,201) ordinary shares of the Company are held by the Company's associate, IGI Investments (Private) Limited.

#### 6. Other reserves

Movement in and composition of other reserves is as follows:

	Note	2023	2022
Capital reserves		(Rupees in thousand)	
- Share premium	6.1	3,766,738	3,766,738
- FVOCI reserve	6.2	25,953,732	17,436,180
- Capital redemption reserve	6.3	1,615,000	1,615,000
		31,335,470	22,817,918
Revenue reserve			
- General reserve		22,810,333	21,310,333
		54,145,803	44,128,251

- **6.1** This reserve can be utilised by the Company only for the purposes specified in section 81 of the Act.
- **6.2** This represents unrealised gain on remeasurement of equity investments at FVOCI and is not available for distribution.
- **6.3** This reserve was created on account of redemption of 8.5 million preference shares/convertible stock of Rs 190 each in 2016 as per the requirements of section 85 of the repealed Companies Ordinance, 1984.

#### 7. Long term finances from financial institutions

	Note	2023	2022
		(Rupees in thousand)	
Preference shares/convertible stock - unsecured	7.1	932,650	932,650
Long term loans - secured	7.2	6,506,250	3,650,000
		7,438,900	4,582,650
Current portion shown under current liabilities	11	(687,500)	(537,500)
		6,751,400	4,045,150



#### 7.1 Preference shares/convertible stock - unsecured

During the year 2009, the Company issued 10.00% local currency non-voting preference shares/convertible stock at the rate of Rs 190 per share amounting to USD 50 million equivalent to Rs 4,120.50 million under "Subscription Agreement" dated March 25, 2009 with International Finance Corporation ('IFC').

#### Terms of redemption/conversion

Each holder of preference shares/convertible stock shall have a right to settle at any time, at the option of holder, either in the form of fixed number of ordinary shares, one ordinary share for one preference share/convertible stock, or cash. The Company may, on its discretion, refuse to purchase the preference shares/convertible stock offered to it for purchase in cash. In case of refusal by the Company, preference shareholders shall have the right to either retain the preference shares/convertible stock or to convert them into ordinary shares. The preference shares/convertible stock can be held till perpetuity if preference shareholders do not opt for the conversion or cash settlement.

#### Rate of return

The preference share/convertible stock holders have a preferred right of return at the rate of 10.00% per annum on a non-cumulative basis till the date of settlement of preference shares/convertible stock either in cash or ordinary shares. In case the amount of dividend paid to an ordinary shareholder exceeds that paid to a preference shareholder, the preference shareholders have the right to share the excess amount with the ordinary shareholders on an as-converted basis.

Preference shares/convertible stock are recognised in the unconsolidated statement of financial position as follows:

	Note	2023 \	2022
		(Rupees in	thousand)
Face value of preference shares/convertible stock			
[8,186,842 (2022: 8,186,842) shares of Rs 190 each]		1,555,500	1,555,500
Transaction costs		(16,628)	(16,628)
		1,538,872	1,538,872
Equity component - classified under equity		(606,222)	(606,222)
Liability component - classified under long term finances		932,650	932,650
Accrued return on preference shares/convertible stock			
- classified under accrued finance cost	14	155,550	155,550

The fair value of the liability component of the preference shares/convertible stock is calculated by discounting cash flows at a rate of approximately 16.50% per annum till perpetuity which represents the rate of similar instrument with no associated equity component. The residual amount, representing the value of the equity conversion component, is included in shareholders' equity as preference shares/convertible stock.

#### 7.1.1 Transactions with preference shareholders

This represents the additional entitlement of the preference shareholders as mentioned in note 7.1. In addition to the preferred right of return at the rate of 10 percent per annum, either in cash or ordinary shares on a non-cumulative basis till the date of settlement of preference shares/convertible stock, the preference shareholders also have the right to share the excess amount with the ordinary shareholders on an as-converted basis in case the amount of dividend per share paid to an ordinary shareholder exceeds the amount paid to a preference shareholder. Since ordinary dividend of Rs 27.50 per share was approved for the year ended December 31, 2022, which exceeded the preferred return for that year, the additional preference dividend to be paid to the preference shareholders has been distributed to the preference shareholders as participating dividend and charged directly to the equity.

### 7.2 Long term loans - secured

		(Rupees in	thousand)
Long term finance facility - I	7.2.1	700,000	800,000
Long term finance facility - II	7.2.2	656,250	750,000
Long term finance facility - III	7.2.3	1,050,000	1,200,000
Long term finance facility - IV	7.2.4	900,000	900,000
Long term finance facility - V	7.2.5	3,200,000	-
		6,506,250	3,650,000

Note

2023

2022

#### 7.2.1 Long term finance facility - I

This represents a Term Finance Facility (the 'Facility') of Rs 800 million, which has been obtained from Allied Bank Limited to finance the acquisition of Tri-Pack Films Limited by the Company. The Facility is secured against pledge of Nestle Pakistan Limited's shares owned by the Company. During the year 2021, the Company made a drawdown of Rs 800 million on December 28, 2021. The facility carries mark-up at the rate of six-month Karachi Inter-Bank Offered Rate ('KIBOR'), payable quarterly. The outstanding loan is repayable in 7 equal semi-annual instalments ending on January 4, 2027. The mark-up rate charged during the year on the outstanding balance ranged from 17.05% to 22.97% per annum.

#### 7.2.2 Long term finance facility - II

This represents a Term Finance Facility (the 'Facility') of Rs 750 million, which has been obtained from Allied Bank Limited to finance equity investment in StarchPack (Private) Limited by the Company. The Facility is secured against pledge of Nestle Pakistan Limited's shares owned by the Company. The outstanding loan is repayable in 7 equal semi-annual instalments ending on January 4, 2027. The outstanding loan carries mark-up at the rate of six-month KIBOR, payable quarterly. The mark-up rate charged during the year on the outstanding balance ranged from 17.06% to 22.97% per annum.

#### 7.2.3 Long term finance facility - III

This represents a Term Finance Facility (the 'Facility') of Rs 1,200 million, which has been obtained from Allied Bank Limited to finance equity investment in Tri-Pack Films Limited by the Company through public offer. The Facility is secured against pledge of Nestle Pakistan Limited's shares owned by the Company. The outstanding loan is repayable in 7 equal semi-annual instalments ending on January 11, 2027. The outstanding loan carries mark-up at the rate of six-month KIBOR, payable quarterly. The mark-up rate charged during the year on the outstanding balance ranged from 15.52% to 23.02% per annum.

# 7.2.4 Long term finance facility - IV

This represents a Term Finance Facility (the 'Facility') of Rs 900 million, which has been obtained from Allied Bank Limited to finance equity investment in Hoechst Pakistan Limited (formerly Sanofi-Aventis Pakistan Limited) by the Company. The Facility is secured against pledge of Nestle Pakistan Limited's shares owned by the Company. This loan is repayable in 8 equal semi-annual instalments in 6 years, including a grace period of 2 years with instalments starting in January 2025. The loan carries mark-up at the rate of six-month KIBOR, payable quarterly. The mark-up rate charged during the year on the outstanding balance ranged from 16.07% to 24.67% per annum.

### 7.2.5 Long term finance facility - V

This represents a Term Finance Facility (the 'Facility') of Rs 3,200 million, which has been obtained from Allied Bank Limited to finance equity investment in Hoechst Pakistan Limited (formerly Sanofi-Aventis Pakistan Limited) by the Company. The Facility is secured against pledge of Nestle Pakistan Limited's shares owned by the Company. This loan is repayable in in 8 equal semi-annual instalments in 6 years, including a grace period of 2 years with instalments starting in April 2025. The loan carries mark-up at the rate of six-month KIBOR per annum. The mark-up rate charged during the year on the outstanding balance ranged from 22.02% to 22.09% per annum.



# 7.3 The reconciliation of the carrying amount is as follows:

	Note	2023	2022
		(Rupees in	thousand)
Opening balance		4,582,650	2,482,650
Disbursements during the year		3,200,000	2,100,000
Repayments during the year		(343,750)	-
Closing balance		7,438,900	4,582,650
Current portion shown under current liabilities	11	(687,500)	(537,500)
		6,751,400	4,045,150

7.4 The Company entered into a loan agreement with International Finance Corporation ('IFC') on June 12, 2020 for a five-year loan of USD 25 million for future funding. This loan facility carries a commitment fee of 1% per annum payable on the total amount of the loan facility. No disbursement has been made from the said facility till the date of authorization of these unconsolidated financial statements.

### 8. Long term advances

9.

This represents contributions made by employees for purchase of the Company vehicles. The vehicles are transferred to employees at the end of six years as per the Company's policy. These have been carried at amortized cost using market interest rates ranging from 7.50% to 22.09% (2022: 7.05% to 15.35%) per annum for similar instruments. The reconciliation of the carrying amount is as follows:

Note	2023	2022
	(Rupees in	n thousand)
Opening balance	19,310	16,630
Additions during the year	34,952	18,149
Adjustments during the year	(12,105)	(8,702)
Discounting adjustment of long term advances	(22,619)	(9,952)
Unwinding of discount on liability 31	4,101	3,185
Closing balance	23,639	19,310_
Employee benefit obligations		
This represents:		
Pension 9.1	741,722	612,108
Gratuity 9.2	205,203	146,418
	946,925	758,526

# 9.1 Amounts recognised in unconsolidated statement of financial position

The amounts recognised in the unconsolidated statement of financial position are as follows:

		Pension lund		Gratui	ty fund
		2023	2022	2023	2022
Present value of defined		(Rupees in	thousand)	(Rupees in	thousand)
benefit obligation	9.3	885,716	817,174	381,867	304,691
Less: fair value of plan assets	9.4	143,994	205,066	176,664	158,273
Liability as at year end		741,722	612,108	205,203	146,418

# 9.2 Movement in net liability for employee benefit obligations

	Pension fund		Gratuity fund	
	2023	2022	2023	2022
	(Rupees in	thousand)	(Rupees in	thousand)
Net liability at beginning of the year	612,108	495,707	146,418	104,863
Charged to unconsolidated	00.755	E0 044	41 705	00.040
statement of profit or loss  Net remeasurement for	88,755	58,244	41,795	23,240
the year charged to OCI	40,859	58,157	27,773	25,478
Contribution made by				
the Company during the year	-	-	(10,783)	(7,163)
Net liability at end of the year	741,722	612,108	205,203	146,418

# 9.3 Movement in present value of defined benefit obligation

		Pension fund		Gratuity fund	
		2023	2022	2023	2022
	Present value of defined benefit obligation	(Rupees in	n thousand)	(Rupees in	thousand)
	at beginning of the year	817,174	792,827	304,691	238,147
	Current service cost	-	-	17,053	11,340
	Interest cost	111,961	87,846	43,618	27,972
	Benefits paid during the year	(90,045)	(90,390)	(36,308)	-
	Past service cost	-	-	4,294	-
	Liability transferred from group companies	-	-	-	5,958
	Benefits due but not paid	-	-	-	(175)
	Remeasurements - OCI:				
	Actuarial losses from change				
	in financial assumptions	25,862	20,835	250	540
	Experience adjustments	20,764	6,056	48,269	20,909
	Exponence adjustments	46,626	26,891	48,519	21,449
	Present value of defined benefit	ŕ	,	ŕ	,
	obligation at end of the year	885,716	817,174	381,867	304,691
9.4	Movement in fair value of plan assets				
• • • • • • • • • • • • • • • • • • • •	motomont in tail taile of plan access				
	Fair value as at beginning of the year	205,066	297,120	158,273	133,284
	Interest income on plan assets	23,206	29,602	23,170	16,072
	Company contributions	-	-	10,783	7,163
	Benefits paid during the year	(90,045)	(90,390)	(36,308)	-
	Plan assets transferred				5.050
	from group companies	-	-	-	5,958
	Benefits due but not paid Return on plan assets, excluding	_	-	-	(175)
	interest income - OCI	5,767	(31,266)	20,746	(4,029)
	Fair value as at end of the year	143,994	205,066	176,664	158,273
	. a value de de end en ene year	1 10,004		170,004	100,210

# 9.5 Amounts recognised in the unconsolidated statement of profit or loss

	Pension fund		Gratur	ty fund
	2023	2022	2023	2022
	(Rupees in	thousand)	(Rupees in	thousand)
Current service cost	-	-	17,053	11,340
Interest cost	111,961	87,846	43,618	27,972
Interest income on plan assets	(23,206)	(29,602)	(23,170)	(16,072)
Past service cost	-	-	4,294	-
Net expense for the year charged to				
unconsolidated statement of profit or loss	88,755	58,244	41,795	23,240



#### 9.6 Total remeasurements charged to OCI

Actuarial losses from change in financial assumptions
Experience adjustments
Remeasurement in plan assets, excluding interest income
Total remeasurements charged to OCI

Pensio	on fund	Gratuity fund		
2023	2022	2023	2022	
(Rupees in	thousand)	(Rupees in	thousand)	
25,862	20,835	250	540	
20,764	6,056	48,269	20,909	
(5,767)	31,266	(20,746)	4,029	
40,859	58,157	27,773	25,478	

#### 9.7 Plan assets

Plan assets are comprised as follows: Debt instruments Equity investments Cash at banks

112.024	129.913	137.091	5,698
31,250	57,084	36,393	29,281
720	18,069	3,180	123,294
143,994	205,066	176,664	158,273

**9.8** For the principal actuarial assumptions used in the actuarial valuation, please refer note 4.11.2 to these unconsolidated financial statements.

### 9.9 Risks faced by the Company on account of gratuity and pension funds

- (i) Final salary risk (linked to inflation risk) the risk that the final salary at the time of cessation of service is greater than the assumed salary. Since the benefit is calculated on the Final salary (which will closely reflect inflation and other macroeconomic factors), the benefit amount increases as salary increases.
- (ii) Asset volatility Most assets are invested in risk free investments of 3, 5 or 10 year Pakistan Investment Bonds or treasury bills. However, investments in equity instruments is subject to adverse fluctuations as a result of change in the market price.
- (iii) Discount rate fluctuation The plan liabilities are calculated using a discount rate set with reference to corporate bond yields. A decrease in corporate bond yields will increase plan liabilities, although this will be partially offset by an increase in the value of the current plans' bond holdings.
- (iv) Investment risks The risk of the investment underperforming and not being sufficient to meet the liabilities. This risk is mitigated by closely monitoring the performance of investments.
- (v) Risk of insufficiency of assets This is managed by making regular contribution to the fund as per the trust deed.

### (vi) Demographic risks:

- **Mortality risk** the risk that the actual mortality experience is different than the assumed mortality. This effect is more pronounced in schemes where the age and service distribution is on the higher side.
- **Withdrawal risk** the risk of actual withdrawals experience is different from assumed withdrawal probability. The significance of the withdrawal risk varies with the age, service and the entitled benefits of the beneficiary.

# 9.10 Sensitivity analysis

Year end sensitivity analysis on defined benefit obligations are as follows:

	20:	23
	Pension fund	Gratuity fund
	(Rupees in	thousand)
Discount rate + 100 bps Discount rate - 100 bps Salary growth rate + 100 bps	832,191 946,036 954.086	1,261,868 1,444,955 1,444,992
Salary growth rate - 100 bps	793,563	1,260,332
	202	22
	Pension fund	Gratuity fund
	(Rupees in	thousand)
Discount rate + 100 bps Discount rate - 100 bps Salary growth rate + 100 bps Salary growth rate - 100 bps	767,028 873,795 881,512 759,656	984,395 1,138,722 1,138,677 983,164

# 10. Accumulating compensated absences

	This represents provision made to cover the obligation for accumulating compensated absences				
	Note	2023	2022		
	11010	(Rupees in			
	Opening liability Charged to unconsolidated statement of profit or loss 10.2	67,534 24,167	52,043 16,816		
	Payments made during the year Liability transferred out to group companies Liability transferred in from group companies Liability as at year end  10.1	91,701 (7,094) (1,357) 3,015 86,265	68,859 (1,823) (1,109) 1,607 67,534		
	Liability as at year end	00,200	07,304		
10.1	Movement in liability for accumulating compensated absences				
	Present value as at beginning of the year	67,534	52,043		
	Current service cost Interest cost	6,927 9,278	5,409 6,007		
	Remeasurement in respect of experience adjustments	7,962	5,400		
	Tromododiomoni in reopeat of expensioned dajustinomo	24,167	16,816		
	Benefits paid during the year	(7,094)	(1,823)		
	Liability transferred out to group companies	(1,357)	(1,109)		
	Liability transferred in from group companies	3,015	1,607		
	Present value of as at year end	86,265	67,534		
10.2	Charge for the year				
	Current service cost	6,927	5,409		
	Interest cost	9,278	6,007		
	Remeasurement during the year	7,962	5,400		
	Total expense for the year	24,167	16,816		
10.3	Sensitivity analysis				
	Year end sensitivity analysis (+/- 100 bps) on defined benefit obligation:				
	Discount rate + 100 bps	81,960	63,974		
	Discount rate - 100 bps	91,194	70,450		
	Salary growth rate + 100 bps	91,195	70,460		
	Salary growth rate - 100 bps	81,880	63,908		



- **10.4** For the principal actuarial assumptions used in the actuarial valuation please refer the note 4.11.3 to these unconsolidated financial statements.
- 10.5 The Company faces the following risks on account of accumulating compensated absences:
  - (i) Final salary risk (linked to inflation risk) the risk that the final salary at the time of cessation of service is greater than the assumed salary. Since the benefit is calculated on the final salary (which will closely reflect inflation and other macroeconomic factors), the benefit amount increases as salary increases.

### (ii) Demographic risks:

- Mortality Risk the risk that the actual mortality experience is different than the assumed mortality. This effect is more pronounced in schemes where the age and service distribution is on the higher side.
- Withdrawal Risk the risk of actual withdrawals experience is different from assumed withdrawal probability. The significance of the withdrawal risk varies with the age, service and the entitled benefits of the beneficiary.

11.		Note	2023 (Rupees in	thousand)
	Current portion of long term finances	7	687,500	537,500
12.	Short term borrowings from financial institutions - secured			

# 12.1 Running finances - secured

Short term running finances from

financial institutions - secured

Short term running finances available from commercial banks under mark-up arrangements aggregate Rs 2,000 million (2022: Rs 2,000 million). The rates of mark-up are based on 1 month KIBOR and range from 16.4% to 22.77% (2022: 10.63% to 16.61%) per annum or part thereof on the balances outstanding. The aggregate running finances are secured against pledge of Nestle Pakistan Limited's shares owned by the Company under a 'Share Pledge Agreement'.

# 12.2 Letters of credit and bank guarantees

Of the aggregate facilities of nil (2022: Rs 1,300 million) for opening letters of credit (a sublimit of running finance facilities) and Rs 260 million (2022: Rs 200 million) for guarantees, the amounts utilised at December 31, 2023 were nil (2022: Rs 11.545 million) and Rs 116.680 million (2022: Rs 118.680 million) respectively.

13.	Trade and other payables	Note	2023	2022
	The same same payables		(Rupees ir	thousand)
-	Trade creditors	13.1	105,399	83,538
/	Accrued liabilities	13.2 & 13.3	540,790	412,722
	Sales tax payable		3,431	1,407
1	Withholding income tax payable		18,374	3,644
I	Payable to retirement funds	13.4	9,233	7,747
I	Deposits	13.5	7,198	7,248
I	Profit payable on Term Finance Certificates ('TFCs')		1,387	1,387
(	Others		11,226	11,200
			697,038	538,893

3,250

12.1

13.1 Includes amounts due to the following related parties against expenses borne on behalf of the

Company:

Bulleh Shah Packaging (Private) Limited Packages Convertors Limited IGI General Insurance Limited IGI Life Insurance Limited StarchPack (Private) Limited

2023	2022
(Rupees ir	n thousand)
518	4,848
29,031	6,281
44	3
806	2,118
_	2,187
30,399	15,437

**13.2** Includes amounts due to the following related parties in respect of goods and services purchased:

IGI Life Insurance Limited
IGI General Insurance Limited
Bulleh Shah Packaging (Private) Limited
Packages Real Estate (Private) Limited
Josef Meinrad Mueller

2023	2022
(Rupees in	thousand)
1,619	407
4,769	4,556
4,061	1,709
-	3
3,131	1,934
13,580	8,609

**13.3** This includes provision amounting to Rs 400 million (2022: Rs 310 million) in respect of rent of land on lease from the Government of the Punjab ('GoPb') for the period from December 2015 to December 2023.

A portion of the land on which the Company's buildings are situated (note 17), measuring 231 kanals and 19 marlas, was leased out to the Company by GoPb from December 1955 till November 2015 after which the lease has not been renewed. During the year 2015, the Company approached the Board of Revenue ('BoR'), GoPb to renew the lease, however, adequate response was not received. On January 5, 2019, the Supreme Court of Pakistan ('Court'), summoned BoR, to which the BoR stated that the new policy of the GoPb is not to lease state land but to sell it through open auction. Consequently, the Company was directed to deposit Rs 500 million with the BoR as security to the payment of outstanding amount of rent to be determined, with such amount being adjustable against final amount of rent. The Company deposited such amount in compliance with the direction on January 10, 2019. The Court further directed Additional Advocate General, Punjab on January 16, 2019 that subject to the Court's approval, two surveyors be appointed for determination of rent based on industrial usage of the land for the period from December 2015 till date. The surveyors were appointed, who submitted their independent valuation reports to BoR and the Court. The matter is pending for further action as of the date of the authorization for issue of unconsolidated financial statements. Moreover, the Court has further decided that the land shall be sold as industrial land through an open auction with the Company getting the first right of refusal.

The Management has, on the basis of assessment of fair value of the said portion of land by independent valuers, as appointed by the Court, and its understanding of the prevalent market terms relating to rent of such properties in the vicinity of the said portion of land, recognised an expense of Rs 90 million (2022: Rs 115.998 million) in respect of rent for the year ended December 31, 2023. The management is confident that the final amount of rent will be in congruence with the provision made in these unconsolidated financial statements, inter alia based on the fair value determined by the independent valuers and the relevant facts and circumstances.

Furthermore, the Management also intends to acquire the title of the said portion of land when the open auction takes place and is confident that it will be able to meet the highest bid.

### 13.4 Payable to retirement funds

Employees' provident fund Employees' gratuity fund Management staff pension fund

2023	2022
(Rupees ir	thousand)
4,527	4,005
949	757
3,757	2,985
9,233	7,747
	(Rupees ir 4,527 949 3,757

#### 13.4.1 Employees' provident and management staff pension fund related disclosure

All investments in collective investment schemes, listed equity, and listed debt securities out of provident fund and management staff pension fund (defined contribution plan) have been made in accordance with the provisions of Section 218 of the Act and the conditions specified thereunder as applicable at the time of making such investments. All fresh investments are now being made in accordance with the newly introduced Employees Contributory Funds (Investment in Listed Securities) Regulations, 2018.

13.5 This represents interest free amounts received from suppliers and truckers as per the respective agreements and kept in separate bank account maintained for that purpose as required under Section 217(2) of the Act and are repayable on demand. These deposits have not been utilized by the Company.

Note

7.1

#### 14. Accrued finance cost

Accrued mark-up/interest on:

- Long term loans from financial institutions secured
- Preference shares/convertible stock unsecured
- Short term borrowings from financial institutions secured

2023	2022
(Rupees ir	thousand)
289,857 155,550	86,999 155,550
2,139	352
447,546	242,901

### 15. Contingencies and commitments

# 15.1 Contingencies:

- (i) Claims against the Company by ex-employees not acknowledged as liabilities amounting to Rs 13 million (2022: Rs 11.620 million).
- (ii) Post dated cheque issued in favour of Commissioner Inland Revenue amounting to nil (2022: Rs 50.408 million) in respect of super tax liability for the tax year 2022.
- (iii) Guarantees issued to the following parties:
  - Shell Pakistan Limited against fuel cards issued to employees amounting to nil (2022: Rs 2 million).
  - Pakistan State Oil Limited against fuel cards issued to employees amounting to Rs 7 million (2022: Rs 7 million).
  - Sui Northern Gas Pipelines Limited against supply of gas amounting to Rs 7.5 million (2022: Rs 7.5 million).
  - Lahore Electricity Supply Company Limited against supply of electricity amounting to Rs 35.600 million (2022: Rs 35.600 million).
  - Director of Excise and Taxation Department in respect of petition pending in Sindh High Court regarding Infrastructure Development Cess amounting to Rs 54 million (2022: Rs 54 million).
  - Nazir High Court Sindh against order passed by Customs Appellate Tribunal amounting to Rs 12.580 million (2022: Rs 12.580 million).
- (iv) For contingencies relating to sales tax and income tax, refer notes 22.3 and 23 respectively.

### 15.2 Commitments in respect of:

(i) Letters of credit and contracts for other than for capital expenditure is nil (2022: Rs 11.559 million).

### 16. Property, plant and equipment

Operating fixed assets Capital work-in-progress

Note	2023	2022
	(Rupees ir	thousand)
10.1	0.40.001	220 000
16.1	343,881	330,660
16.2	13,179	8,213
	357,060	338,873



# 16.1 Operating fixed assets

					2023				
	Cost as at January 1, 2023	Additions / (deletions)	Transfer out to investment property	Cost as at December 31, 2023	Accumulated depreciation as at January 1, 2023	Depreciation charge / (deletions) for the year	Transfer out to investment property	Accumulated depreciation as at December 31, 2023	Book value as at December 31, 2023
				(Ru	pees in thousa	and)			
Leasehold land - note 16.1.2	90,076	-	(88,684)	1,392	29,771	777	(30,138)	410	982
Buildings on freehold land	28,347	15,599	-	43,946	7,030	1,675	-	8,705	35,241
Buildings on leasehold land	4,154	-	-	4,154	4,154	-	-	4,154	-
Other equipment (computers, lab									
equipment and other office equipment)	39,339	18,177	-	54,664	16,108	9,197	-	23,966	30,698
		(2,852)				(1,339)			
Furniture and fixtures	73	217	-	290	33	45	-	78	212
Vehicles	252,170	127,768	-	319,654	26,403	26,021	-	42,906	276,748
		(60,284)				(9,518)			
	414,159	161,761	(88,684)	424,100	83,499	37,715	(30,138)	80,219	343,881
		(63,136)				(10,857)			

		2022							
	Cost as at January 1, 2022	Additions / (deletions)	Cost as at December 31, 2022	Accumulated depreciation as at January 1, 2022	Depreciation charge / (deletions) for the year	Accumulated depreciation as at December 31, 2022	Book value as at December 31, 2022		
			(F	Rupees in thousan	d)				
Leasehold land - note 16.1.2	90,076	-	90,076	27,926	1,845	29,771	60,305		
Buildings on freehold land	28,347	-	28,347	5,615	1,415	7,030	21,317		
Buildings on leasehold land	4,154	-	4,154	4,154	-	4,154	-		
Other equipment (computers, lab									
equipment and other office equipment)	19,075	21,073	39,339	10,009	6,862	16,108	23,231		
		(809)			(763)				
Furniture and fixtures	26	47	73	9	24	33	40		
Vehicles	103,732	199,386	252,170	30,559	16,502	26,403	225,767		
		(50,948)			(20,658)				
	245,410	220,506	414,159	78,272	26,648	83,499	330,660		
		(51,757)			(21,421)				

- **16.1.1** Leasehold land comprises of lands situated in Karachi and Haripur which were obtained by the Company on lease and are being amortized over the term of 36.5 years and 73 years respectively. The title of lands remains with the lessor at end of the lease term. However, leasehold lands have been included in property, plant and equipment in accordance with clarification issued by the Institute of Chartered Accountants of Pakistan through selected opinion.
- 16.1.2 Depreciation charged on operating fixed assets has been allocated to 'Administrative expenses'.

# 16.1.3 Sale of operating fixed assets

Detail of operating fixed assets sold during the year, having book value of Rs 500,000 and more, is as follows:

			2	2023			
Particulars of assets	Sold to	Cost	Accumulated depreciation	Book value	Sale proceeds	Gain / (loss) on sale	Mode of sale
			(Rupees	in thousand)			
Vehicles	Employees						
	Anis Ahmed	1,987	1,070	917	1,387	470	As per Company policy
	Mansoor Ahmed Mirza	1,766	714	1,052	1,035	(17)	- do -
	Mobin Javed	1,900	785	1,115	1,151	36	- do -
	Ahsan Riaz	1,335	200	1,135	1,142	7	- do -
	Usman Rehman	1,546	155	1,391	1,323	(68)	- do -
	Naveed Ahmad	1,730	332	1,398	1,324	(74)	- do -
	Taimour Nasir	1,815	408	1,407	1,132	(275)	- do -
	Tayyab Mustafa	1,764	239	1,525	1,513	(12)	- do -
	Fakhar Abbas	2,371	277	2,094	2,085	(9)	- do -
	Zain Najam ul Tariq	2,490	353	2,137	2,179	42	- do -
	Shahzeb Haider	5,117	384	4,733	4,598	(135)	- do -
	Ahsan Riaz	4,866	122	4,744	4,866	122	- do -
	Soban Waqar	5,403	450	4,953	4,680	(273)	- do -
	Imran Fazal	6,883	860	6,023	6,046	23	- do -
	Samar Khosa	7,860	524	7,336	7,281	(55)	- do -
	Related parties						
	Packages Convertors Limited IGI Life Insurance Limited	3,584	1,335	2,249	2,249	-	Negotiation
	and IGI Holdings (Private) Limited	7,866	1,311	6,555	5,244	(1,311)	Negotiation
Other Equipme	nt Related parties						
	IGI Life Insurance Limited and IGI Holding (Private) Limited	1,906	603	1,303	1,042	(261)	Negotiation

				2022			
Particulars of assets	Sold to	Cost	Accumulated depreciation	Book value	Sale proceeds	Gain / (loss) on sale	Mode of sale
			(Rupees	in thousand)			
/ehicles	Employees						
	Jazib Faizi	2,503	1,422	1,081	1,371	290	As per Company policy
	Suleman Javed	2,353	1,351	1,002	1,437	435	- do -
	Adeel Qayyum	1,530	858	672	759	87	- do -
	Sajjad Hussain Malik	1,527	886	641	1,008	367	- do -
	Sajjad Iftikhar	2,146	1,288	858	2,400	1,542	- do -
	Shahzeb Haider	2,043	846	1,197	1,341	144	- do -
	Abdullah Akhlaq	1,515	561	954	851	(103)	- do -
	Faizan Suhail	2,315	600	1,715	1,588	(127)	- do -
	Nauman Rashid	4,111	377	3,734	3,823	89	- do -
	Shah Bakht	1,589	159	1,430	1,380	(50)	- do -
	Ali Nazeer	1,335	67	1,268	1,224	(44)	- do -
	Farwa Zahra	1,747	44	1,703	1,747	44	- do -
	Related parties						
	Packages Convertors Limited	2,054	188	1,866	1,866	-	Negotiation
	Outsiders						
	Asghar Abbas	1,696	1,018	678	1,900	1,222	Negotiation
	- do -	4,404	147	4,257	4,404	147	- do -
	Car Deals	18,079	10,847	7,232	19,000	11,768	- do -

## 16.2 Capital work-in-progress

This represents advances to suppliers. The reconciliation of the carrying amount is as follows:

		Note	2023	2022
			(Rupees in	thousand)
	Balance as at January 1		8,213	20,250
	Advances given during the year		16,626	7,605
	Transferred to operating fixed assets		(11,660)	(19,642)
	Balance as at December 31		13,179	8,213
17.	Investment properties			
			4 400 070	
	Investment properties	17.1	1,466,273	1,446,221
	Capital work in progress	17.2	90,845	16,945
			1,557,118	1,463,166

### 17.1 Investment properties

Freehold land - notes 17.1.2 and 17.1.3	3
Leasehold land	
Buildings on freehold land	
Buildings on leasehold land - note 13.3	3

				2023				
Cost as at January 1, 2023	Additions	Transfer in from operating fixed assets	Cost as at December 31, 2023	Accumulated depreciation as at January 1, 2023	Depreciation charge for the year	Transfer in from operating fixed assets	Accumulated depreciation as at December 31, 2023	Book value as at December 31, 2023
			(Ru	ipees in thousa	ınd)			
1,054,185	8,612	-	1,062,797	-	-	-	-	1,062,797
-	-	88,684	88,684	-	1,067	30,138	31,205	57,479
958,139	-	-	958,139	578,680	44,164	-	622,844	335,295
39,575	-	-	39,575	26,998	1,875	-	28,873	10,702
2,051,899	8,612	88,684	2,149,195	605,678	47,106	30,138	682,922	1,466,273

	2022					
Cost as at January 1, 2022	Additions	Cost as at December 31, 2022	Accumulated depreciation as at January 1, 2022	charne	Accumulated depreciation as at December 31, 2022	Book value as at December 31, 2022
		(F	Rupees in thousan	d)		
1,010,291	43,894	1,054,185	-	-	-	1,054,185
958,139	-	958,139	533,396	45,284	578,680	379,459
39,575	-	39,575	25,123	1,875	26,998	12,577
2,008,005	43,894	2,051,899	558,519	47,159	605,678	1,446,221

Freehold land - notes 17.1.2 and 17.1.3 Buildings on freehold land Buildings on leasehold land - note 13.3

- 17.1.1 Depreciation charge for the year has been allocated to administrative expenses (note 28).
- 17.1.2 Land of the Company measuring 119 kanals, 15 marlas and 62.25 sq.ft situated at Lahore with a book value of Rs 6.149 million (2022: Rs 6.149 million) (the 'Mortgaged Security'), has been mortgaged under a first exclusive equitable charge of Rs 7,800 million (2022: Rs 7,800 million) in favour of MCB Bank Limited against a term finance facility of upto Rs 4,500 million (2022: Rs 4,500 million) and a running finance facility of upto Rs 2,000 million (2022: Rs 2,000 million) provided to Packages Real Estate (Private) Limited ('PREPL') by MCB Bank Limited under a tri-partite agreement between the Company, MCB Bank Limited and PREPL. The Mortgaged Security has also been mortgaged under a first pari passu charge in favour of Allied Bank Limited against a term finance facility of upto Rs 4,667 million (2022: Rs 4,667 million) provided to PREPL by Allied Bank Limited under a tri-partite agreement between the Company, Allied Bank Limited and PREPL.

**17.1.3** Following are the particulars of the Company's immovable investment properties:

Location	Usage of immovable property	Total area (in Acres)
Shahrah-e-Roomi, Lahore, Punjab - note 17.1.4 Lakho Baryar, Kasur, Punjab - note 17.1.5 Herdo Sehari, Kasur, Punjab Depalpur, Punjab Pakpattan, Punjab Dullu Kalan, Lahore, Punjab Faizabad, Punjab Hujra, Punjab Korangi Industrial Area, Karachi, Sindh Port Qasim, Karachi, Sindh	Rented out Rented out Rented out Rented out Rented out Rented out Kept for capital appreciation Kept for capital appreciation Rented out Rented out Rented out	107.77 82.67 35.18 16.04 21.07 16.84 8.78 9.86 4.83 8.00
Tore gasiiri, raraorii, oiriair	Horiton out	311.04

- 17.1.4 Included within this owned land is a land measuring 51.14 acres that is licensed and rented out to Packages Real Estate (Private) Limited ('PREPL') for its commercial activities and is not included within the leased land as mentioned in note 13.3. A piece of this land has been given as a security against a long term finance facility obtained by PREPL.
- 17.1.5 Included within this owned land is a land measuring 25 acres situated in Kasur with a book value of Rs 72.356 million (2022: nil), rented out to StarchPack (Private) Limited ('SPL') for its industrial activities, which has been mortgaged in favour of Faysal Bank Limited and Meezan Bank Limited against term finance facilities of Rs 1,500 million each (2022: nil) and in favour of Habib Bank Limited against term finance facility of Rs 1,900 million (2022: Rs 1,900 million) provided to SPL. This charge will be up-graded to joint pari passu charge in due course.
- **17.1.6** Fair value of the investment properties, based on the valuation carried out by an independent valuer, as at December 31, 2023 is Rs 45,236.236 million (2022: Rs 41,295.057 million). The valuation is considered to be level 2 in the fair value hierarchy due to significant observable inputs used in the valuation. The different levels have been defined in note 40.4.

#### Valuation techniques used to derive level 2 fair values

Level 2 fair value of investment property has been derived using a sales comparison approach. Sales prices of comparable land and buildings in close proximity are adjusted for differences in key attributes such as location and size of the property. The most significant input into this valuation approach is price per square foot.

**17.1.7** Amounts recognised in statement of profit or loss for investment properties:

	2023	2022
	(Rupees in	n thousand)
Rental income from operating leases Direct operating expenses from property	553,478	487,448
that generated rental income	1,021	1,248
17.2 Capital work in progress - investment properties		
Advance against purchase of land	80,832	-
Buildings on freehold land	10,011	16,945
	90,843	16,945

2023						
Balance as at January 1, 2023	Capital expenditure Transfer t incurred Investmer during the Property year		Balance as at December 31, 2023			
	(Rupees in	thousand)				
10,534	70,298	-	80,832			
6,411	3,600	-	10,011			
16,945	73,898	_	90,843			

Advance against purchase of land Buildings on freehold land

2022					
Balance as at January 1, 2022	Capital expenditure incurred during the year	Transfer to Investment Property	Balance as at December 31, 2022		
	(Rupees in	thousand)			
4,500	49,928	(43,894)	10,534		
3,980	2,431		6,411		
8,480	52,359	(43,894)	16,945		

Advance against purchase of land Buildings on freehold land

# 17.3 Leasing arrangements

The investment properties are leased out under operating leases with rentals payable monthly, as referred in note 27.1. Minimum undiscounted lease payments receivable on leases of investment properties are as follows:

	From 1 year to 2 years	Total
(1	Rupees in thousand	d)
257,036	59,615	316,651
131,517	2,008	133,525

# 18. Intangible assets

This represents computer software, website development costs and Enterprise Resource Planning ('ERP') system.

	(Litti / System.			
		Note	2023	2022
			(Rupees in	thousand)
	Cost as at year end		4,123	4,123
	Accumulated amortisation			
	As at January 1		(2,540)	(2,027)
	Amortisation for the year	18.1	(344)	(513)
	As at December 31		(2,884)	(2,540)
	Book value as at year end		1,239	1,583
18.1	The amortisation charge for the year has been allocated as	follows:		
	Administrative expenses	28	344	513
19.	Long term investments			
	These represent the investments in:			
	- Related parties - at cost	19.1	31,557,601	29,130,697
	- Others	19.2	29,959,311	21,441,759
		19.3	61,516,912	50,572,456



Note	2023 (Rupees in	2022 thousand)
19.1 Related parties - at cost		
Subsidiary - quoted:		
<b>Tri-Pack Films Limited, Karachi, Pakistan</b> Registered Office: 4th Floor, The Forum, Suite No. 416-422, G-20, Block No. 9, Khayaban-e-Jami, Clifton, Karachi, Pakistan		
26,871,931 (2022: 26,871,931) fully paid ordinary shares of Rs 10 each Equity held 69.26% (2022: 69.26%)	5,246,294	5,246,294
Hoechst Pakistan Limited, Karachi, Pakistan (formerly Sanofi-Aventis Pakistan Limited) Registered Office: Plot 23, Sector 22, Korangi Industrial Area, Karachi.		
3,960,919 (2022: 585,254) fully paid ordinary shares of Rs 10 each Equity held 41.07% (2022: 6.07%)	4,170,398	-
Subsidiaries - unquoted:		
DIC Pakistan Limited, Lahore, Pakistan Registered Office: 4th Floor, The Forum, Suite No. 416-422, G-20, Block No. 9, Khayaban-e-Jami, Clifton, Karachi, Pakistan		
3,377,248 (2022: 3,377,248) fully paid ordinary shares of Rs 10 each Equity held 54.98% (2022: 54.98%)	15,010	15,010
Packages Real Estate (Private) Limited, Lahore, Pakistan Registered Office: 4th Floor, The Forum, Suite No. 416-422, G-20, Block No. 9, Khayaban-e-Jami, Clifton, Karachi, Pakistan		
302,500,000 (2022: 302,500,000) fully paid ordinary shares of Rs 10 each Equity held 75.16% (2022: 75.16%)	3,019,090	3,019,090
Packages Lanka (Private) Limited, Ja-Ela, Sri Lanka 44,698,120 (2022: 44,698,120) shares of Sri Lankan Rupees 10 each		
Equity held 79.07% (2022: 79.07%)	442,938	442,938
Anemone Holdings Limited, Ebene, Mauritius 12,558,451 (2022: 12,558,451) shares of US Dollar 1 each Equity held 100.00% (2022: 100.00%) Cost - Rs 1,888.769 million (2022: Rs 1,888.769 million) 19.1.1	-	1,201,649
Packages Power (Private) Limited, Lahore, Pakistan Registered Office: 4th Floor, The Forum, Suite No. 416-422, G-20, Block No. 9, Khayaban-e-Jami, Clifton, Karachi, Pakistan		
2,500,000 (2022: 2,500,000) fully paid ordinary shares of Rs 10 each Equity held 100.00% (2022: 100.00%)	25,000	25,000
C.F	12,918,730	9,949,981



	Note	2023 (Rupees in	2022 thousand)
	B.F.	12,918,730	9,949,981
Packages Convertors Limited, Lahore, Pakistan Registered Office: 4th Floor, The Forum, Suite No. 416-422, Block No. 9, Khayaban-e-Jami, Clifton, Karachi, Pakistan	G-20,		, ,
30,839,021 (2022: 30,839,021) fully paid ordinary shares of Rs 100 each Equity held 100.00% (2022: 100.00%)		3,083,903	3,083,903
Packages Investments Limited, Lahore, Pakistan Registered Office: 4th Floor, The Forum, Suite No. 416-422, Block No. 9, Khayaban-e-Jami, Clifton, Karachi, Pakistan	G-20,		
35,000 (2022: 10,000) fully paid ordinary shares of Rs 100 ea Equity held 100.00% (2022: 100.00%)	ach	3,500	1,000
Bulleh Shah Packaging (Private) Limited, Lahore, Pakista Registered Office: 4th Floor, The Forum, Suite No. 416-422, Block No. 9, Khayaban-e-Jami, Clifton, Karachi, Pakistan			
1,091,873,871 (2022: 1,091,873,871) fully paid ordinary shares of Rs 10 each Equity held 100.00% (2022: 100.00%)		10,807,230	10,807,230
Equity field 100.0070 (2022, 100.0070)		10,007,200	10,001,200
Packages Trading FZCO, Dubai, United Arab Emirates 50 (2022: nil) shares of AED 1,000 each Equity held 100.00% (2022: nil)			
Cost - Rs 202.928 million (2022: nil) Share deposit money	19.1.2	13,634 189,294	-
chare deposit money		202,928	_
StarchPack (Private) Limited, Lahore, Pakistan Registered Office: 4th Floor, The Forum, Suite No. 416-422, Block No. 9, Khayaban-e-Jami, Clifton, Karachi, Pakistan	G-20,		
31,500,000 (2022: 21,000,000) fully paid ordinary shares of Rs 100 each			
Equity held 100.00% (2022: 100.00%) Share deposit money	19.1.3	3,150,000	2,100,000 800,000
Joint venture - unquoted:		3,150,000	2,900,000
OmyaPack (Private) Limited, Lahore, Pakistan 49,500,000 (2022: 49,500,000) fully paid ordinary shares of Rs 10 each		405.000	405.000
Equity held 50.00% (2022: 50.00%)		495,000	495,000
Associates - quoted: IGI Holdings Limited, Karachi, Pakistan 15,033,041 (2022: 15,033,041) fully paid ordinary shares of Rs 10 each Equity held 10.54% (2022: 10.54%)	19.1.4	896,310	896,310
Hoechst Pakistan Limited, Karachi, Pakistan 3,960,919 (2022: 585,254) fully paid ordinary shares of Rs 10 each			
Equity held 41.07% (2022: 6.07%)	19.1.5	-	997,273
		896,310 31,557,601	1,893,583 29,130,697
		31,007,001	29,130,097



19.1.1 The principal business of Anemone Holdings Limited ('AHL') is to manage the investment in Flexible Packages Convertors (Proprietary) Limited ('FPCPL'), a subsidiary of AHL based in South Africa. FPCPL was experiencing deteriorating financial performance, and was suffering from operating losses. Based on its unaudited financial statements for the year ended December 31, 2022, it incurred a loss before tax of South African Rand ('ZAR') 99 million (Rs 1,155.330 million approximately). Resultantly, the Company carried out an estimate of the recoverable amount of this investment and determined it to be lower than the carrying amount, therefore, an impairment loss of Rs 687.121 million was recognized in the unconsolidated financial statements for the year ended December 31, 2022.

During the year, based on its unaudited financial information, FPCPL has incurred a loss before tax of ZAR 26 million (Rs 389.649 million approximately) for the period from January 1, 2023 to April 13, 2023 (the date of appointment of the Business Rescue Practitioner as stated below) which, coupled with the capping of outflow of remittances outside Pakistan on account of national economic scenario and hence non-remittance of investment proceeds to FPCPL, pushed it into further financial distress.

The deteriorating financial performance and tough economic conditions coupled with low sales to key customers, unfavorable product mix and higher than anticipated variable and fixed costs furthered the cash burden on the working capital of FPCPL which started restraining the production capacity.

Consequently, FPCPL was put under a legally mandated restructuring process under the laws of South Africa to assess its profitability prospects and viability of operations. This restructuring assessment has been completed recently whereby the legally appointed Business Rescue Practitioner ('BRP') ascertained that FPCPL is unable to meet its liabilities towards its creditors. The BRP, in accordance with the applicable laws, called for a meeting of the creditors to evaluate either to liquidate FPCPL or to sell the assets of the Company to repay outstanding creditors. The creditors have collectively voted in favor of the sale of assets to a third party to partly settle their outstanding debts, subject to applicable regulatory approvals. Consequently, the Company does not expect any future inflow from this investment, hence, the recoverable amount has been determined to be nil. Under these circumstances, the Company has fully impaired its investment and has recognized a loss of Rs 1,201.648 million as disclosed in note 29 to these unconsolidated financial statements.

- 19.1.2 During the year, the Company made an investment of Arab Emirates Dirham ('AED') 2.670 million equivalent to Rs 202.928 million on the date of translation (2022: nil) as equity in Packages Trading FZCO. The entity has been incorporated during the year as a wholly owned subsidiary, with an aim to increase exports of finished goods offered by the group entities and to identify and implement cost saving initiatives to reduce import bill at group level.
- **19.1.3** The investee has issued 10,500,000 shares during the year against the Rs 800 million of share deposit money of last year and Rs 250 million share deposit money given during the year.
- 19.1.4 The Company's investment in IGI Holdings Limited ('IGIHL') is less than 20%, however, it is considered to be an associate as per IAS 28, 'Investments in Associates and Joint Ventures' because the Company has significant influence over the financial and operating policies through representation on the board of directors of IGIHL. Consequently, following subsidiaries of IGIHL have also been considered as associates of the Company:
  - IGI General Insurance Limited
  - IGI Life Insurance Limited
  - IGI Investments (Private) Limited
  - IGI Finex Securities Limited
- 19.1.5 Pursuant to the share purchase agreement with Sanofi Foreign Participations B.V., Packages Limited has acquired 35% shareholding in Hoechst Pakistan Limited (formerly Sanofi Aventis Pakistan Limited) ('HPL') on April 28, 2023 at a negotiated purchase price of Rs 940 per share. Packages Limited now has a total shareholding of 41.07% in HPL. The management of Packages Limited has made a detailed assessment under IFRS 10 and considers HPL to be its subsidiary as it has de-facto control over it.

#### 19.2 Others - FVOCI

	Note	2023	2022
Quoted:		(Rupees in	thousand)
Nestle Pakistan Limited 3,649,248 (2022: 3,649,248) fully paid ordinary shares of Rs 10 each Equity held 8.05% (2022: 8.05%) Cost - Rs 5,778.896 million (2022: Rs 5,778.896 million)	19.2.1	29,934,781	21,421,086
<b>Systems Limited</b> 46,050 (2022: 46,050) fully paid ordinary shares of Rs 10 each Equity held 0.0159% (2022: 0.0159%)		19,505 29,954,286	15,648 21,436,734
Unquoted:		20,001,200	21,100,701
Coca-Cola Beverages Pakistan Limited 500,000 (2022: 500,000) fully paid ordinary shares of Rs 10 each Equity held 0.0185% (2022: 0.0185%)	19.2.2	5,000	5,000
Pakistan Tourism Development Corporation Limited 2,500 (2022: 2,500) fully paid ordinary shares of Rs 10 each		25 5,025 29,959,311	25 5,025 21,441,759

**19.2.1** As of December 31, 2023, an aggregate of 2,620,000 (2022: 2,620,000) shares of Nestle Pakistan Limited having market value of Rs 21,491.860 million (2022: Rs 15,379.400 million) have been pledged in favour of Habib Bank Limited ('HBL'), Pakistan and Allied Bank Limited.

The details of shares pledged are as follows:

London	No. of shar	res pledged	Divinos	
Lender	2023	2022	Purpose	
Allied Bank Limited	1,090,000	1,090,000	Shares are pledged against the long term financing obtained to finance the acquisition of Tri-Pack Films Limited.	
Allied Bank Limited	700,000	700,000	Shares are pledged against the long term financing obtained to finance the acquisition of Hoechst Pakistan Limited (Formerly Sanofi-Aventis Pakistan Limited).	
Allied Bank Limited	230,000	230,000	Shares are pledged against the long term financing obtained to finance equity investment in StarchPack (Private) Limited.	
Habib Bank Limited	600,000	600,000	Shares are pledged against the short term borrowing facility obtained.	
	2,620,000	2,620,000		

19.2.2 This represents investment in the ordinary shares of Coca-Cola Beverages Pakistan Limited ('CCBPL') that is principally engaged in the production, distribution and sale of sparkling and still beverages. CCBPL is currently classified as a Level 3 financial asset and is measured at fair value on the reporting date using income approach. Fair value of investment in the ordinary shares of CCBPL has been determined at the reporting date, however, the fair value change was not recorded in these unconsolidated financial statements as the impact was immaterial.



Reconciliation of carrying amount			
riodonomation of darrying amount	Note	2023	2022
		(Rupees in	thousand)
Balance as at beginning of the year	19.1.2, 19.1.3	50,572,456	46,922,876
Investments made during the year	& 19.1.5	3,628,552	3,809,348
Fair value gain recognised in other comprehensive income		8,517,552	527,353
Impairment loss on equity instruments of Anemone Holdings Limited, Ebene, Mauritius	19.1.1 and 29	(1,201,648)	(687,121)
Balance as at end of the year		61,516,912	50,572,456

## 20. Long term loan to subsidiary

During the current year, the Company entered into an unsecured interest bearing long-term loan facility agreement of Rs 750 million with its wholly owned subsidiary, StarchPack (Private) Limited ('SPL') to finance the fixed capital expenditure of SPL. The facility carries mark-up at the rate of six-month KIBOR plus a spread of 0.15% per annum. Out of the total facility, the Company has disbursed Rs 250 million during the year which is receivable in five equal semi-annual instalments including a grace period of 2 years with repayments starting in March 2026.

### 21. Deferred taxation

19.3

The net asset for deferred taxation comprises taxable/(deductible) temporary differences relating to:

	Note	2020	2022
Deferred tax asset		(Rupees in	thousand)
Provision for accumulating compensated absences		8,627	2,695
Loss allowance on financial assets		8,205	3,032
Accelerated accounting depreciation		14,874	-
Others		1,082	_
		32,788	5,727
Deferred tax liability			
Accelerated tax depreciation		-	(648)
Others		(1,008)	(403)
		(1,008)	(1,051)
Deferred tax asset	21.1	31,780	4,676

**21.1** The gross movement in net deferred tax asset during the year is as follows:

	Note	2023	2022
		(Rupees in	thousand)
Opening balance		4,676	(94,483)
Credited to unconsolidated statement of profit or loss	32	27,104	99,159
Closing balance		31,780	4,676

21.2 The Company has incurred impairment loss of Rs 1,888.769 million (2022: Rs 687.121 million) on investment in subsidiary. Deferred tax asset has not been recognized on such loss. A capital loss under the Income Tax Ordinance, 2001, will arise once the shares in subsidiary are disposed off that will be available for set off against future capital gains under the income tax laws.

# 22. Loans, advances, deposits, prepayments and other receivables

		Note	2023	2022
	Advances		(Rupees in t	thousand)
	- To employees		147	210
	- To suppliers		24,843	3,151
			24,990	3,361
	Due from related parties	22.1	659,233	1,133,195
	Dividend receivable from subsidiaries	22.2	1,033,654	-
	Profit receivable on bank deposits		7,516	5,359
	Trade deposits		5,252	5,252
	Prepayments	22.3	20,555	24,260
	Balances with statutory authorities:		0.000	0.050
	- Customs duty paid in advance		2,892	3,359
	<ul><li>Sales tax receivable</li><li>Sales tax recoverable</li></ul>	22.4	55,905	55,905
	- Sales lax recoverable	22.4	345,775 404,572	345,775 405,039
			404,572	403,039
	Other receivables		46,921	41,704
			2,202,693	1,618,170
	Loss allowance on due from related parties			
	and other receivables	22.5	(279,708)	(264,120)
			1,922,985	1,354,050
22.1	Due from related parties - unsecured			
	Packages Convertors Limited		71,097	379,323
	DIC Pakistan Limited		10,393	5,122
	Packages Real Estate (Private) Limited		95,874	60,772
	Bulleh Shah Packaging (Private) Limited		34,477	369,614
	OmyaPack (Private) Limited Tri-Pack Films Limited		1,229	6,828
	Hoechst Pakistan Limited		7,267 3,603	4,447
	IGI General Insurance Limited		6,219	2,869
	IGI Life Insurance Limited		15,071	6,835
	IGI Finex Securities Limited		444	37
	IGI Holdings Limited		3,790	1,474
	IGI Investments (Private) Limited		3,432	3,623
	Flexible Packages Convertors (Pty) Ltd		134,863	125,515
	Packages Lanka (Private) Limited		237,205	162,868
	Chantler Packages Inc.		266	266
	Packages Trading FZCO		531	-
	S.C. Johnson & Son of Pakistan (Private) Limited		1,501	908
	IGI FSI (Private) Limited		246	-
	Packages Investments Limited		4	-
	Packages Power (Private) Limited Packages Foundation		3 4	-
	StarchPack (Private) Limited		31,714	2,694
	otatom don (i invato) Elimited	22.1.1 & 22.1.2	659,233	1,133,195
		22.1.1 Q 22.1.2	000,200	1,100,100

**22.1.1** Balances that are less than 30 days old are neither past due nor impaired. The loss allowance recognised against balances which are either past due or impaired is as follows:

December 31, 2023		
Expected loss rate		
(%)	(Rupees in	thousand)
22.5	68,266	15,361
85.0	286,702	244,786
	354,968	260,147



	D	December 31, 2022		
	Expected loss rate	Due from related parties	Loss allowance	
	(%)	(Rupees in	thousand)	
180 days	22.5	11,427	2,571	
days and above	100	235,219	235,219	
		246,646	237,790	

- **22.1.2** The maximum aggregate amount due from these related parties at the end of any month during the year was Rs 1,359.233 million (2022: Rs 1,133.195 million).
- 22.2 This represents dividend receivable from the following subsidiary companies:

	Note	2023	2022
		(Rupees in	thousand)
Packages Convertors Limited		700,000	-
Bulleh Shah Packaging (Private) Limited		300,000	-
Packages Lanka (Private) Limited		33,654	-
	22.2.1 & 22.2.2	1,033,654	_

- **22.2.1** This dividend receivable is neither past due nor impaired and has been subsequently received in January 2024.
- **22.2.2** The maximum aggregate amount of dividend receivable from these subsidiaries at the end of any month during the year was Rs 1,033.654 million (2022: nil).
- **22.3** Prepayments include Rs 11.037 million (2022: Rs 8.010 million) made to IGI Life Insurance Limited, a related party.

## 22.4 Sales tax recoverable

0 to 180

(a) The Deputy Commissioner Inland Revenue ('DCIR') through order dated June 24, 2015 alleged that in respect of tax periods from 2008 to 2012, the Company had incorrectly adjusted input sales tax credit amounting to Rs 146.107 million on purchases of raw materials from certain suppliers who were subsequently blacklisted / suspended and disallowed the same along with levy of default surcharge and penalty thereon with the total demand aggregating to Rs 292.214 million. In 2016, the taxation authorities adjusted an amount of Rs 292.214 million from income tax refunds of the Company against the said demand.

However, the Appellate Tribunal Inland Revenue ('ATIR'), through order dated August 28, 2017, decided the case in favour of the Company. The Company filed an application before the respective authorities to give effect to the order, the outcome of which is still pending. The tax authorities filed an appeal in Sindh High Court in the year 2018 against the decision of the ATIR and the case is pending adjudication. Since the case has been decided in the Company's favour on merits by ATIR, no provision for the above amount of Rs 292.214 million has been made in these unconsolidated financial statements.

- (b) In respect of tax periods from 2014 to 2016, the Additional Commissioner, Punjab Revenue Authority, through an order dated August 8, 2018 created a demand of Rs 757.841 million in respect of alleged default on withholding of Punjab Sales Tax on various heads of accounts along with penalty thereon. The Company filed an appeal against the above order with the Commissioner Inland Revenue (Appeals) ('CIR-A') on December 13, 2018 on the basis of following major grounds:
  - the relevant section of the Punjab Sales Tax on Services Act, 2012 has been wrongly applied retrospectively to the alleged period of default;
  - the heads of accounts include multiple line items on which Punjab Sales Tax is not applicable; and



- it has been wrongly assumed that all the expenses disclosed in the unconsolidated financial statements under the identified heads have actually been paid during the said tax periods.

During the year 2020, Commissioner (Appeals) ordered an inquiry under section 64(5) of The Punjab Sales Tax on Services Act, 2012 which was conducted by Additional Commissioner Enforcement-III and the inquiry report was submitted to Commissioner (Appeals) on May 27, 2019 whereby the demand was reduced to Rs 457.570 million upon verification of the documents provided by the Company. The final outcome of the appeal is still awaited.

During the year, the recovery proceedings were reinitiated and the Additional Commissioner, Punjab Revenue Authority, through an order dated December 18, 2023 again created a demand of Rs 757.841 million whereby the Company was required to deposit the amount of tax along with default surcharge and penalty by December 26, 2023. The Company has obtained stay from recovery proceedings until March 15, 2024.

The Company has not made any provision against the above demand as the management is confident that the ultimate outcome of the appeal would be in favour of the Company, inter alia on the basis of the advice of the tax consultant and the relevant law and facts.

(c) In respect of tax periods from January 2016 to December 2016, the DCIR through an order dated December 28, 2018 created a demand of Rs 493.391 million in respect of disallowance of input tax claimed by the Company, alleged default on charging of output sales tax and default on withholding of sales tax along with penalty thereon. The Company appealed against the order before the Commissioner Inland Revenue (Appeals) ['CIR(A)'] dated January 26, 2019 and the appeal was decided partially in favour of the Company dated September 18, 2019 and an amount of Rs 311 million was waived, therefore, reducing the demand to Rs 182.391 million. The department and the Company, both, have filed an appeal before the ATIR against CIR(A)'s order, the final outcome of which is still awaited.

The Company has not made any provision against the above demand as the management is confident that the ultimate outcome of the appeal would be in favour of the Company, inter alia on the basis of the advice of the tax consultant and the relevant law and facts.

(d) In respect of sales tax periods from January 2019 to December 2019, the DCIR, through his order No. 3/146/2021-22 dated February 28, 2022 created a demand of Rs 515.70 million in respect of disallowance of input tax claimed by the Company, alleged default on charging of output sales tax and default on withholding of sales tax along with penalty and default surcharge thereon.

Being aggrieved by the order of DCIR, the Company filed an appeal before CIR(A) on various grounds including that the order of the DCIR erred due to not considering the correct facts of the proceedings for the conduct of the audit despite the identification of the submissions available on record at various occasions during the proceedings and due to wrong applicability of various provisions of the Sales Tax Act, 1990.

During the year, the CIR(A) through his order dated April 18, 2023 has accepted all of the contentions of the Company and has set aside all of the demands created except for an input tax claim amounting to Rs 211.900 million. CIR(A) has directed the DCIR to reconsider the demand in light of the documentary evidence that has been provided by the Company.

Being aggrieved by the decision of the CIR(A), the DCIR has filed an appeal before the ATIR that the order of the CIR(A) be set aside and the order of DCIR be restored.

The Company has not made any provision against the above demand as the management is confident that the ultimate outcome of the appeal would be in favor of the Company, inter alia on the basis of the advice of the tax consultant and the relevant law and facts.



(e) In respect of sales tax periods from January 2018 to December 2018, the DCIR through his order No. 4/146 dated April 27, 2022 created a recovery demand of Rs 1,170 million in respect of disallowance of input tax claimed by the Company, alleged default on charging of output sales tax and default on claiming input sales tax along with penalty thereon.

Being aggrieved by the order of DCIR, the Company filed an appeal before the CIR(A) on the grounds that various sections of input tax have been erroneously applied in disallowing the input tax. Furthermore, input tax related to specific suppliers has been disallowed more than once and alleged as inadmissible. DCIR has also held that sales tax along with further tax be recoverable on categories of fixed assets that were scrapped during the period.

During the year, CIR(A) through his order dated April 26, 2023 has accepted all of the contentions of the Company and has set aside all of the demands created except for an input tax claim amounting to Rs 641.931 million. CIR(A) has directed the DCIR to confront the Company under specific provisions of the law and inference is to be drawn after duly rebutting each and every argument of the Company.

Being aggrieved by the decision of the CIR(A), the DCIR has filed an appeal before the ATIR that the order of the CIR(A) be set aside and the order of DCIR be restored.

The Company has not made any provision against the above demand as the management is confident that the ultimate outcome of the appeal would be in favor of the Company, inter alia on the basis of the advice of the tax consultant and the relevant law and facts.

(f) In respect of tax periods from 2015 to 2020, the Additional Commissioner, Punjab Revenue Authority, through his order dated January 11, 2023 has created a demand of Rs 62.33 million in respect of alleged default on withholding of Punjab Sales Tax on various heads of accounts along with penalty thereon. The Company being aggrieved, has filed an appeal against the above order with the Commissioner (Appeals), Punjab Revenue Authority, on December 21, 2023. As of the reporting date, the date of hearing has not been fixed.

The Company has not made any provision against the above demand as the management is confident that the ultimate outcome of the appeal would be in favor of the Company, inter alia on the basis of the advice of the tax consultant and the relevant law and facts.

**22.5** This represents loss allowance on the following:

Due from related parties - unsecured 22.5.1
Other receivables

The reconciliation of loss allowance during the year is as follows:

Opening balance Impairment loss during the year Balance as at end of the year

(Rupees in	(Rupees in thousand)			
260,147	237,790			
19,561	26,330			
279,708	264,120			
264,120	75,806			
15,588	188,314			
279,708	264,120			

2022

**22.5.1** Includes loss allowance of Rs 242.932 million (2022: Rs 233.584 million) recognised in relation to amounts due from Packages Lanka (Private) Limited and Flexible Packages Converters (Proprietary) Limited in respect of management fee/technical fee receivable.

#### 23. Income tax receivable

Income tax refundable Income tax recoverable

Note

Note

2023	2022
(Rupees in	thousand)
2,182,242	2,134,357
36,013	36,013
2,218,255	2,170,370



- 23.1 In respect of tax year 2007, the department rejected the Company's claim for interest / additional payment for delayed refunds for the tax years from 1983-84 to 2003 amounting to Rs 64.616 million and adjusted the Company's tax liability for the said year accordingly. The Company being aggrieved of the said order filed an appeal with Commissioner Inland Revenue (Appeals) ['CIR(A)']. CIR(A) through his order dated January 26, 2009 maintained the rejection. An appeal against the said order was filed by the Company with ATIR. ATIR through its order dated February 23, 2010 maintained the rejection. The Company filed an appeal in the High Court of Sindh against ATIR's order on June 28, 2010, the outcome of which is still pending. However, the Company has not made any provision against the above recoverable as the management is confident that the ultimate outcome of the appeal would be in favor of the Company, inter alia on the basis of the advices of the tax consultant and legal counsel, the relevant law and facts.
- 23.2 In respect of tax year 2014, the department amended the deemed assessment for the year raising a tax demand of Rs 606.328 million. In this order, among other issues, the department did not accept the Company's contention for non-taxation of the transfer of paper and paperboard and corrugated business segments to BSPPL under section 97 of the Income Tax Ordinance, 2001. Such transfer has been taxed as capital gain on the value of assets transferred.

Further, certain other disallowances inter alia including on account of allocation of various expenses towards dividend and other incomes, effectively reducing the available tax losses by approximately Rs 1,200 million, were also made by the department in respect of previous tax years.

The Company being aggrieved of the above order filed an appeal before the CIR(A), who through order dated March 2, 2018, has accepted all the contentions of the Company except non-taxation of the transfer of paper and paperboard and corrugated business segments to BSPPL and taxation of provision for retirement benefits on accrual basis thereby reducing the tax refundable claimed by the Company from Rs 352.953 million to Rs 273.986 million and also reducing the original demand to Rs 78.967 million. The Company has filed an appeal against the above order before ATIR on May 4, 2018, the outcome of which is still pending. The ATIR through order No. ITA 723/KB/2018 issued on July 01, 2021 decided the main issue of transfer of assets in between wholly owned subsidiary subject to tax under capital gain in favour of the Company. However, ATIR upheld the decision of CIR(A) on account of claim of provisions for approved staff retirement benefit funds as inadmissible amounting to Rs 259.4 million. Further, being aggrieved by the unfavourable decision of ATIR against inadmissibility of provision against retirement funds, the Company filed an appeal before the Sindh High Court (SHC) on September 24, 2021. The department being aggrieved by the unfavourable decision of ATIR against deletion of output tax, penalty and default surcharge also filed an appeal before the SHC. The Company has not made any provision against the above demand and disallowance as the management is confident that the ultimate outcome of the appeal would be in the Company's favour, inter alia on the basis of the advice of the tax consultant and the relevant law and facts.

- 23.3 In respect of tax year 2016, the department amended the assessment for the year raising a tax demand of Rs 464.187 million. The Company being aggrieved of the said order filed an appeal before the CIR(A), who through order dated December 11, 2017, accepted all the contentions of the Company except the allowability of provision for Workers' Profit Participation Fund on payment rather than accrual basis and remanded back credit for minimum tax, thereby, reducing the tax demand to Rs 86.864 million. The Company filed an appeal against the above order before ATIR on January 9, 2018, the outcome of which is still pending. No provision for this amount has been made in the financial statements as according to the management of the Company, there are meritorious grounds that the ultimate decision would be in its favour.
- 23.4 In respect of tax year 2017, the Deputy Commissioner Inland Revenue ('DCIR') raised a demand through an order dated April 29, 2021, amounting to Rs 1,520 million under section 137(2) of the Income Tax Ordinance, 2001 primarily by disallowing certain expenses and also including certain additions in the taxable income. Management believes that the action taken by the DCIR is, in an adhoc and arbitrary manner, despite all matters concluded in the audit for tax year 2014 on similar issues as well as the data provided during the monitoring proceedings for that year have been finalized without providing an adequate opportunity of being heard to the Company and the

above mentioned additions / disallowances are made on an 'exparte basis'. Being aggrieved, the Company filed an appeal before the CIR(A) dated May 28, 2021 against this impugned order, and at the same time, the Company also filed an application for stay against any coercive action taken by Federal Board of Revenue in Sindh High Court dated June 1, 2021. The stay is valid till the decision of CIR(A).

Based on the advice of the Company's tax advisor, the management believes that there are meritorious grounds to support the Company's stance in respect of this matter. Consequently, no provision for this amount has been made in these unconsolidated financial statements.

23.5 In respect of tax year 2021, a demand amounting to Rs 307.80 million was raised under sections 161, 205 and 182 of the Income Tax Ordinance, 2001 by the Deputy Commissioner Inland Revenue ('DCIR') through an order dated March 31, 2022. The tax authorities raised the demand primarily on account of non-withholding of the income tax.

Being aggrieved by the order of the DCIR, the Company filed an appeal before CIR(A) on the grounds that the order of the DCIR is erred in holding the Company as "Assessee-In-Default" for not withholding tax on payments of salaries which are below taxable slabs and pertains to the reimbursements for employees travelling and conveyance expenses, and professional taxes etc. The outcome of the appeal is still awaited.

Based on the advice of the Company's tax advisor, the management believes that there are meritorious grounds to support the Company's stance in respect of this matter. Consequently, no provision for this amount has been made in these unconsolidated financial statements.

#### 24. **Short term investments**

Investment in term deposit receipts - at amortised cost Investment in mutual funds - at FVPL

Note	2023	2022
	(Rupees in	thousand)
24.1	150,000	150,000
24.2	240,356	-
	390,356	150,000

- 24.1 These represent investment in Term Deposit Receipts issued by a banking company having maturity of one to six months carrying markup rate of 14.20% to 20.70% per annum (2022: 7.12% to 14.50% per annum).
- 24.2 This represents investment in units of mutual funds of MCB Investment Management Limited that is classified as fair value through profit or loss.

#### 25. Cash and bank balances

At banks: - Savings accounts - Current accounts

In hand [including USD 3,798 (2022: USD 2,270) and Euro 10,300 (2022: 10,000)

Note	2023	2022
	(Rupees in	thousand)
25.1 and		
25.2	103,458	127,923
25.3	19,620	24,730
	123,078	152,653
	7,203	7,306
	130,281	159,959

- 25.1 The balances in savings accounts bear mark-up at 14.5% to 20.50% per annum (2022: 8.25% to 14.50% per annum).
- 25.2 Included in these are restricted funds of Rs 7.198 million (2022: Rs 7.248 million) in respect of deposits that are repayable on demand as referred to in note 13.5.
- 25.3 Included in these are restricted funds of Rs 1.387 million (2022: Rs 1.387 million) held as payable to TFC holders as referred to in note 13.

# 26. Dividend income

	This represents dividend income from the following:	Note	2023	2022
	,		(Rupees in	thousand)
	Related parties	26.1	4,842,054	3,658,081
	Others		997,773	1,204,252
			5,839,827	4,862,333
26.1	Dividend income from related parties			
	DIC Pakistan Limited		274,908	274,908
	Packages Real Estate (Private) Limited		113,438	75,625
	Bulleh Shah Packaging (Private) Limited		1,750,000	1,500,796
	IGI Holdings Limited		63,890	82,682
	Tri-Pack Films Limited		134,360	349,335
	OmyaPack (Private) Limited		74,750	24,750
	Packages Convertors Limited		2,300,000	1,349,985
	Packages Lanka (Private) Limited		130,708	
			4,842,054	3,658,081
27.	Rental income			
	This represents rental income from the following:			
	Related parties	27.1	544,057	479,997
	Others	21.1	9,421	7,451
			553,478	487,448
		!		
27.1	Rental income from related parties			
	Packages Real Estate (Private) Limited		65,761	55,248
	DIC Pakistan Limited		33,285	31,604
	Bulleh Shah Packaging (Private) Limited		112,199	79,162
	StarchPack (Private) Limited		4,102	1,628
	Packages Convertors Limited		322,047	308,425
	OmyaPack (Private) Limited		2,270	-
	S.C. Johnson & Son of Pakistan (Private) Limited		4,393	3,930
			544,057	479,997
28.	Administrative expenses			
	Coloring and amonities	00 1 0 00 0	000 500	000 000
	Salaries and amenities Travelling and conveyance	28.1 & 28.2	389,500 88,597	266,392 33,977
	Rent, rates and taxes		136,995	151,896
	Insurance		15,506	6,395
	Printing, stationery and periodicals		6,426	4,618
	Postage, telephone and telex		3,057	3,088
	Motor vehicles running		15,723	29,284
	Computer charges		4,892	2,412
	Professional services	28.3	54,757	74,121
	Repairs and maintenance		6,785	1,774
	Depreciation on operating fixed assets	16.1	37,715	26,648
	Depreciation on investment properties	17.1	47,106	47,159
	Amortization of intangible assets	18.1	344	513
	Others		52,646 860,049	35,665 683,942
			000,049	000,942

# **28.1** Salaries and amenities include following in respect of retirement benefits:

	2023	2022
Defined benefit plans	(Rupees in	thousand)
- Gratuity fund	41,795	23,240
- Pension fund	88,755	58,244
Defined contribution plans		
- Provident fund	25,911	17,081
- Pension fund	35,480	28,347
Other benefit plan		
- Accumulating compensated absences	24,167	16,816
	216,108	143,728

28.2 Salaries and amenities include Rs 0.251 million (2022: Rs 0.647 million) in respect of services rendered by manpower contractors during the year.

# 28.3 Professional services

2023 2022 The charges for professional services include the following Note (Rupees in thousand) in respect of auditors' remuneration (excluding sales tax) for: - Statutory audits 3,508 3,155 - Half-yearly review 809 700 - Tax services 1,980 9,202 - Advisory services 3,407 8,688 - Workers' profit participation fund audit, management staff employees gratuity funds audits and certifications required under various regulations 1,448 1,532 - Other assurance services 5,000 Out of pocket expenses 1,003 1,961 17,239 25,154 **Other expenses** Exchange loss - net 30,051 **Donations** 17,003 29.1 3,316 Impairment loss on investment in subsidiary 19.1.1 1,201,648 687,121 Loss on disposal of operating fixed assets 1,446

**29.1** This represents donation to a related party, Packages Foundation.

Following is the interest of the Directors of the Company in the donee:

Name of donee	Directors of the Company	Interest in donee
Packages Foundation	Syed Hyder Ali (Chief Executive)	Trustee
	Hasan Askari	Trustee
	Syed Aslam Mehdi	Trustee

Note

No other directors or their spouses had any interest in any of the donees during the year.

#### 30. Other income

**29.** 

Income on bank deposits
Profit on disposal of operating fixed assets
Technical fee from Packages Lanka (Private) Limited
Liabilities no longer payable written back
Profit on long term loan to subsidiary company
Exchange gain - net
Reversal of provision for Workers' Profit Participation Fund 30.1
Others

2023	2022
(Rupees in	thousand)
54,554	62,184
-	15,879
69,144	54,402
18,843	24,043
17,191	-
31,084	-
-	929,419
23,955	11,228
214,771	1,097,155
	· — · · · · · · · · · · · · · · · · · ·

1,206,410

734,175



30.1 Based on a legal opinion, the Company had reversed the provision in respect of WPPF provided on dividend income for the years from 2015 to 2019 on the basis that dividend income does not form part of 'profits' under section 2(d) of Sindh Companies Profits (Worker's Participation) Act, 2015 ('2015 Act') for the purposes of calculating liability of the Company under section 3(1)(b) of the 2015 Act.

#### 31. Finance cost

	Note	2023	2022
Interest and mark-up including commitment charges on:		(Rupees in	thousand)
<ul> <li>Long term finances from financial institutions</li> <li>Short term borrowings from financial institutions - secure</li> <li>Return on preference shares/convertible stock</li> <li>Bank charges</li> </ul>	31.1 d 7.1	1,260,024 17,088 155,550 1,678	457,575 26,800 155,550 20,620
Unwinding of discount on long term advances	8	4,101	3,185
		1,438,441	663,730

31.1 This includes an amount of Rs 73.781 million (2022: Rs 51.290 million) as annual commitment fee on the undisbursed amount of facility from IFC as referred to in note 7.4.

2023	2022
(Rupees in	thousand)
266,893	357,768
69,768	50,408
336,661	408,176
(27,104)	(99,159)
309,557	309,017
	(Rupees in 266,893 69,768 336,661 (27,104)

**32.1** As explained in note 4.1, the Company's provision for taxation is based on the consolidated results of the Group.

# 32.2 Tax charge reconciliation

Numerical reconciliation between the average effective tax rate and the applicable tax rate Applicable tax rate as per Income Tax Ordinance, 2001 Tax effect of:

- Amounts that are not deductible/(not offered) for tax purposes
- Deferred tax asset not recognised as referred to in note 21.2
- Super tax current year
- Super tax prior year
- Amounts that are exempt for tax purposes
- Amounts that are chargeable to tax at different rates
- Group taxation as explained in note 4.1
- Change in prior years' tax

Average effective tax rate charged to unconsolidated statement of profit or loss

2023	2022
(Perce	entage)
29.00	29.00
0.20	(4.33)
11.33	4.77
-	1.33
(0.63)	-
(1.03)	(0.09)
(8.51)	(7.69)
(22.31)	(14.85)
1.98	(0.74)
(18.97)	(21.60)
10.03	7.40

### 33. Remuneration of Chief Executive, Directors and Executives

33.1 The aggregate amount charged in the financial statements for the year for remuneration, including certain benefits, to the Chief Executive, Executive and Non-Executive Directors and Executives of the Company are as follows:

	Chief Executive Executive Director		Non-Executive Directors		Executives-Note 33.4			
	2023	2022	2023	2022	2023	2022	2023	2022
Short term employee benefits				(Rupees in	thousand)			
Managerial remuneration	15,627	10,770	1,157	894	-	-	56,062	35,292
Housing	9,396	7,411	315	270	-	-	19,415	13,311
Utilities	3,831	3,303	70	60	-	-	8,355	2,236
Bonus and incentives	4,196	3,103	204	175	-	-	22,026	9,805
Leave passage	1,199	886	-	-	-	-	2,433	823
Reimbursement of medical expenses	18,847	10,508	-	71	-	-	-	1,803
Directors' meeting fees	-	-	-	-	11,600	7,550	-	-
Other allowances and expenses	-	-	98	85	-	-	-	-
Other perquisites and benefits	14,332	11,293					18,497	2,702
	67,428	47,274	1,844	1,555	11,600	7,550	126,788	65,972
Post employment benefits								
Contribution to provident,								
gratuity and pension funds	4,905	3,650	-	-	-	-	6,974	4,421
	72,333	50,924	1,844	1,555	11,600	7,550	133,762	70,393
Number of persons	1	1	1	1	8	8	18	14

- 33.2 The Company also provides the Chief Executive and some of the directors and executives with Company maintained cars, free transport and utilities.
- 33.3 Premium charged in the financial statements in respect of directors' indemnity insurance policy, purchased by the Company during the year, amounted to Rs 0.847 million (2022: Rs 0.844 million).
- 33.4 Certain executives of the Company are providing services to group companies and hence, their proportionate remuneration is accordingly charged to such companies.

#### 34. Transactions with related parties

The related parties comprise of subsidiaries, joint venture, associates, related parties on the basis of common directorship, group companies, key management personnel including directors and post-employment staff retirement plans. Key management personnel are those persons having authority and responsibility for planning, directing and controlling the activities of the company, directly or indirectly, including any director (whether executive or otherwise) of that Company. The Company in the normal course of business carries out transactions with various related parties. Amounts due from and to related parties are shown under receivables and payables. Significant related party transactions have been disclosed in respective notes in these unconsolidated financial statements, other than the following:

Relationship with	Notice of transcribers	2023	2022
the Company	Nature of transactions	(Rupees in	thousand)
i. Subsidiary companies	Purchase of goods and services Investment in equity instruments Reimbursement of salaries to Company Reimbursement of salaries by Company	381 3,628,552 681,192 26,280	604 2,796,429 449,916 3,000
ii. Associates	Purchase of goods and services Insurance premium expense Insurance claims received Investment in equity instruments Dividend paid Reimbursement of salaries to Company	5,378 54,964 - 734,448 100,041	2,100 36,292 4,305 997,273 734,448 86,605
iii. Joint ventures	Reimbursement of salaries to Company	17,612	11,895
iv. Retirement funds	Expense charged in respect of retirement plans Dividend paid	191,941 77,892	126,914 77,892
v. Key management personnel	Salaries and other employee benefits - note 34.1 Dividend paid	128,495 88,396	63,736 87,651

- 34.1 This represents remuneration of the Chief Executive, executive and non-executive directors and some of the executives that are included in the remuneration disclosed in note 33 to these unconsolidated financial statements.
- 34.2 All transactions with related parties have been carried out on mutually agreed terms and conditions.
- 34.3 The related parties with whom the Company had entered into transactions or had arrangements/ agreements in place during the year have been disclosed below along with their basis of relationship:

Name	Relationship	% age of shareholding in the Company
Packages Lanka (Private) Limited	Subsidiary	None
Bulleh Shah Packaging (Private) Limited	Subsidiary	None
Tri-Pack Films Limited	Subsidiary	None
Packages Real Estate (Private) Limited	Subsidiary	None
Flexible Packages Convertors (Proprietory) Limited	Subsidiary	None
Chantler Packages Inc.	Subsidiary	None
Packages Convertors Limited	Subsidiary	None
Packages Investments Limited	Subsidiary	None
Packages Power (Private) Limited	Subsidiary	None
Anemone Holdings Limited	Subsidiary	None
DIC Pakistan Limited	Subsidiary	None
StarchPack (Private) Limited	Subsidiary	None
Hoechst Pakistan Limited		
(Formerly Sanofi-Aventis Pakistan Limited)	Subsidiary	None
IGI Life Insurance Limited	Associate	None
IGI Insurance Limited	Associate	None
IGI Holdings Limited	Associate	None
IGI Finex Securities Limited	Associate	None
IGI FSI (Private) Limited	Associate	None
IGI General Insurance Limited	Associate	None
IGI Investment (Private) Limited	Associate Joint Venture	29.88%
Omya Pack (Private) Limited		None
Packages Foundation	Common Director/Governor	None 0.109/
Packages Limited Employees Gratuity Fund	Post Employment Benefit Plan	0.12%
Packages Limited Management Staff Pension Fund Packages Limited Employees Provident Fund	Post Employment Benefit Plan Post Employment Contribution Plan	0.74% 2.31%
S.C Johnson & Son of Pakistan (Private) Limited	Common directorship	2.3170
Babar Ali Foundation	Common director/Trustee	7.49%
Syed Maratib Ali Trust	Common director/Trustee	None
Syed Hyder Ali	Chief Executive Officer	2.94%
Towfig Habib Chinoy	Director	0.11%
Tariq Iqbal Khan	Director	0.01%
Syed Shahid Ali	Director	0.17%
Josef Meinrad Mueller	Director	0.00%
Hasan Askari	Director	0.00%
Saba Kamal	Director	0.00%
Irfan Mustafa	Ex-Director	0.00%
Atif Aslam Bajwa	Director	0.00%
Syed Aslam Mehdi	Director	0.01%
Osman Khalid Waheed	Director	0.00%
Syed Babar Ali	Key Management Personnel	3.39%
Khurram Raza Bakhtayari	Key Management Personnel	None
Hammad Ahmed Butt	Ex-Key Management Personnel	None
Kaifee Siddigui	Key Management Personnel	None
Sajjad Iftikhar	Key Management Personnel	None
Soban Waqar	Key Management Personnel	None

# 35. Subsidiaries incorporated outside Pakistan

	Anemone Holdings Limited	Packages Trading FZCO	Packages Lanka (Private) Limited	Chantler Packages Inc.
Basis of association	Subsidiary	Subsidiary	Subsidiary	Subsidiary
Country of incorporation / jurisdiction	Republic of Mauritius	UAE	Sri Lanka	Canada
Registered address	2nd floor, The AXIS, 26 Cyber city, Ebene, Republic of Mauritius	6 WB, 541, 5th floor, Building 6 West B, P.O box 54598, Dubai Airport Free Zone Authority.	148, Minuwandoga Road, Ekala, Ja-Ela	880 Lakeshore Road East, Mississauga, Ontario
Effective percentage of shareholding	100.00%	100.00%	79.07%	72.07%
Company's shareholding	Direct	Direct	Direct	Through Packages Lanka (Private) Limited
Amount of investment - foreign currency	USD 12.558 million	AED 2.67 million	SL Rupees 451.417 million	No direct investment
Amount of investment at cost - local currency	Rs 1,888.770 million	Rs 202.928 million	Rs 442.938 million	No direct investment
Terms and conditions for which investment has been made	Unconditional equity investment	Unconditional equity investment	Unconditional equity investment	No direct investment
Litigations against the investee	None	None	None	None
Default / breach relating to foreign investment	None	None	None	None

# 36. Cash flow information

36.1	Cash generated from operations	Note	2023 (Rupees in	2022 thousand)
	Profit before tax		3,087,588	4,176,775
	Adjustments for:			
	<ul> <li>Provision for retirement benefits</li> <li>Exchange (gain)/loss</li> <li>Provision for accumulating compensated absences</li> <li>Reversal of workers' profit participation fund</li> <li>Provision for rent in respect of land leased from GoPb</li> <li>Depreciation on operating fixed assets</li> <li>Depreciation on investment properties</li> <li>Amortisation on intangible assets</li> <li>Impairment loss on equity investment</li> <li>Net impairment loss on financial assets</li> <li>Dividend income</li> <li>Liabilities no longer payable written back</li> <li>Loss/(profit) on disposal of operating fixed assets</li> <li>Discounting adjustment of long term advances</li> <li>Profit on long term loan to subsidiary company</li> <li>Finance cost</li> <li>Profit before working capital changes</li> </ul> Effect on cash flow due to working capital changes:	9 30 10 16.1 17.1 18 19 22.5 26 30 29 8 30 31	130,550 (31,029) 24,167 90,000 37,715 47,106 344 1,201,648 15,588 (5,839,827) (18,843) 1,446 (22,619) (17,191) 1,438,441 145,084	81,485 29,274 16,816 (929,419) 115,997 26,648 47,159 513 687,121 188,314 (4,862,333) (24,043) (15,879) (9,952) - 663,730 192,206
	<ul> <li>Decrease in loans, advances, deposits, prepayments and other receivables</li> <li>Increase/(decrease) in trade and other payables</li> </ul>		528,722 68,887 597,609 742,693	230,832 (151,505) 79,327 271,533

# 36.2 Cash and cash equivalents

Cash and bank balances	24
Short term borrowings from financial institutions - secured	12
Short term investments	

2022
thousand)
159,959
-
150,000
309,959

**36.3** Reconciliation of liabilities arising from financing activities

Opening balance as at January 1, 2023	Cash flows	Other changes*	Closing balance as at December 31, 2023
	(Rupees in	thousand)	
59,741	(2,499,937)	2,521,686	81,490

Note

Unclaimed dividend

Opening balance as at January 1, 2022		Cash flows	Other changes*	Closing balance as at December 31, 2022
		(Rupees in	thousand)	
	58,875	(2,520,820)	2,521,686	59,741

Unclaimed dividend

# 37. Number of employees

Total number of employees as at December 31 Average number of employees during the year

2023	2022
151	127
139	109

# 38. Rates of exchange

Following exchange rates have been applied for translating material transactions/balances in foreign currency:

	Avera	Average rate		rate
	2023	2022	2023	2022
USD 1	282.806	205.215	281.861	226.900
EURO 1	306.410	215.830	311.498	242.330

# 39. Earnings per share

39.1	Basic earnings per share		2023	2022
	Profit for the year Weighted average number	Rupees in thousand	2,778,031	3,867,758
	of ordinary shares	Number	89,379,504	89,379,504
	Basic earnings per share	Rupees	31.08	43.27
39.2	Diluted earnings per share			
	Profit for the year Return on preference shares /	Rupees in thousand	2,778,031	3,867,758
	convertible stock	Rupees in thousand	155,550	155,550
		•	2,933,581	4,023,308
	Weighted average number of ordinary shares Weighted average number of notionally converted preference shares	Number	89,379,504	89,379,504
	/ convertible stock	Number	8,186,842	8,186,842
			97,566,346	97,566,346
	Diluted earnings per share	Rupees	30.07	41.24



#### 40. Financial risk management

#### 40.1 Financial risk factors

The Company's activities expose it to a variety of financial risks: market risk (including currency risk, interest rate risk and other price risk), credit risk and liquidity risk. The Company's overall risk management programme focuses on the unpredictability of financial markets and seeks to minimise potential adverse effects on the Company's financial performance.

Risk management is carried out by the Company's finance department under policies approved by the Board of Directors. The Company's finance department evaluates and hedges financial risks. The Board of Directors provides written principles for overall risk management, as well as written policies covering specific areas, such as currency risk, interest rate risk, credit risk, and investment of excess liquidity.

The Company's overall risk management procedures to minimize the potential adverse effects of financial market on the Company's performance are as follows:

#### (a) Market risk

### (i) Currency risk

Currency risk is the risk that the fair value of future cash flows of a financial instrument shall fluctuate because of changes in foreign exchange rates.

The Company operates internationally and is exposed to currency risk arising from various currency exposures, primarily with respect to the USD and the Euro. Currency risk arises from future commercial transactions and recognised assets and liabilities. Currency risk arises when future commercial transactions or recognised assets or liabilities or net investments in foreign operations that are denominated in a currency that is not the Company's functional currency. Currently, the Company's currency risk is restricted to cash in hand, amounts receivable and amounts payable to foreign entities.

Impact on profit or loss of currency risk is not considered material as at December 31, 2023 and as at December 31, 2022, hence, not disclosed.

# (ii) Price risk

Price risk represents the risk that the fair value or future cash flows of a financial instrument will fluctuate because of changes in market prices (other than those arising from interest rate risk or currency risk), whether those changes are caused by factors specific to the individual financial instrument or its issuer, or factors affecting all similar financial instruments traded in the market.

The Company is exposed to equity securities price risk because of investments held by the Company and classified as fair value through other comprehensive income. Material investments within the portfolio are managed on an individual basis and all buy and sell decisions are approved by the Board. The primary goal of the Company's investment strategy is to maximise investment returns.

The Company's certain investments in equity instruments are publicly traded on the Pakistan Stock Exchange Limited.

The table below summarises the impact of increases/decreases of the KSE-100 index on the Company's pre-tax profit for the year and on equity. The analysis is based on the assumption that the KSE-100 index had increased/decreased by 10% with all other variables held constant and all the Company's equity investments moved in line with the index:

Impact on other than post-tax profit components of equity					
2023	2022				
(Rupees ir	thousand)				
2,993,478	2.142.109				

Pakistan Stock Exchange Limited

The Company has short term investment in mutual fund that is carried at fair value through profit or loss ('FVPL'). Therefore, the Company is exposed to other price risk due to macroeconomic factors.

As at December 31, 2023, if the market value of Company's investment in units held in mutual fund had been 10% higher/lower, with all other variables held constant, the impact would have been as follows:

Impact on profit for the year					
2023	2022				
(Rupees in	thousand)				
24,036	_				

(6,259,500)

(3,650,000)

Short term investment

### (iii) Cash flow and fair value interest rate risk

Interest rate risk represents the risk that the fair value or future cash flows of a financial instrument will fluctuate because of changes in market interest rates.

The Company's interest rate risk arises mainly from short term and long-term borrowings, bank balances and preference shares. These borrowings issued at variable rates expose the Company to cash flow interest rate risk.

The Company analyses its interest rate exposure on a dynamic basis. Various scenarios are simulated taking into consideration refinancing, renewal of existing positions, alternative financing and hedging. Based on these scenarios, the Company calculates the impact on profit or loss of a defined interest rate shift. The scenarios are run only for liabilities that represent the major interest-bearing positions.

#### **Fixed rate instruments:**

	2020	2022
Financial assets	(Rupees in	thousand)
Bank balances - savings accounts	103,458	127,923
Short term investments	150,000	150,000
	253,458	277,923
Financial liabilities		
Preference shares/convertible stock	(932,650)	(932,650)
Net exposure	(679,192)	(654,727)
Floating rate instruments:		
Financial assets		
Long term loan to subsidiary company	250,000	_
Financial liabilities		
Short term borrowings from financial institutions - secured	(3,250)	-
Long term finances from financial institutions	(6,506,250)	(3,650,000)
	(6,509,500)	(3,650,000)



Net exposure

### Fair value sensitivity analysis for fixed rate instruments

The Company does not account for any fixed rate financial assets and liabilities at fair value through profit or loss. Therefore, a change in interest rate at the reporting date would not affect profit or loss of the Company.

#### Cash flow sensitivity analysis for variable rate instruments

At December 31, 2023, if interest rates on floating rate borrowings had been 3% higher/lower with all other variables held constant, post-tax profit for the year would have been Rs 164.957 million (2022: Rs 100.800 million) lower/higher, mainly as a result of higher/lower interest expense on floating rate borrowings.

#### (b) Credit risk

Credit risk represents the risk of financial loss being caused if counter party fails to discharge an obligation.

Credit risk of the Company arises from deposits with banks and financial institutions, as well as outstanding receivables and committed transactions. The management assesses the credit quality of the debtors, taking into account their financial position, past experience and other factors. Individual risk limits are set based on internal or external ratings in accordance with limits set by the Board of Directors. The utilisation of credit limits is regularly monitored. For banks and financial institutions, only independently rated parties with a strong credit rating are accepted.

### (i) Exposure to credit risk

The Company monitors the credit quality of its financial assets with reference to historical performance of such assets and available external credit ratings. The gross carrying values of financial assets exposed to credit risk are as under:

Long term security deposits
Long term loan to subsidiary company
Short term investments
Loans, deposits and other receivables
Balances with banks

2023	2022
(Rupees in	thousand)
2,602	2,692
250,000	-
390,356	150,000
1,497,711	924,541
123,078	152,653
2,263,747	1,229,886

#### (ii) Impairment of financial assets

The Company's bank balances, deposits and other receivables are subject to the impairment requirements of IFRS 9. The identified impairment loss on other receivables was material and therefore, has been recognised in these unconsolidated financial statements as referred to in note 22.5. The balances were due for more than 365 days.

# (iii) Credit quality of financial assets

The credit quality of Company's financial assets that are neither past due nor impaired (mainly bank balances) can be assessed with reference to external credit ratings (if available) or to historical information about counterparty default rate:

	Rating		Rating	2023	2022	
	Short	Long	Agency			
	term	term		(Rupees ir	thousand)	
Bank balances:						
Allied Bank Limited	A1+	AAA	PACRA	434	829	
Bank Al-Habib Limited	A1+	AAA	PACRA	10	85	
Citibank N.A.	F1	A+	Fitch Ratings	711	11	
Habib Bank Limited	A1+	AAA	PACRA	1,150	2,111	
Habib Metropolitan Bank Limited	I A1+	AA+	PACRA	84,670	65,362	
JS Bank Limited	A1+	AA-	PACRA	10,604	20	
MCB Bank Limited	A1+	AAA	PACRA	6,723	23,372	
Standard Chartered Bank						
(Pakistan) Limited	A1+	AAA	PACRA	18,776	60,863	
•				123,078	152,653	
Short term investments:						
MCB Pakistan Cash						
Management Fund		AM1	PACRA	240,356	_	
Allied Bank Limited -						
Term Deposit Receipt	A1+	AAA	PACRA	40,000	40,000	
Habib Bank Limited -						
Term Deposit Receipt	A1+	AAA	PACRA	110,000	110,000	
				390,356	150,000	

# (c) Liquidity risk

Liquidity risk represents the risk that the Company shall encounter difficulties in meeting obligations associated with financial liabilities.

Prudent liquidity risk management implies maintaining sufficient cash and marketable securities, the availability of funding through an adequate amount of committed credit facilities. The Company's finance department maintains flexibility in funding by maintaining availability under committed credit lines. At December 31, 2023, the Company had Rs 2,000 million (2022: Rs 2,000 million) available borrowing limits from financial institutions under mark up arrangements and Rs 130.281 million (2022: Rs 159.959 million) in cash and bank balances.

Management monitors the forecasts of the Company's cash and cash equivalents (note 36.2) on the basis of expected cash flow. This is generally carried out in accordance with practice and limits set by the Company. These limits vary by location to take into account the liquidity of the market in which the entity operates. In addition, the Company's liquidity management policy involves projecting cash flows in each quarter and considering the level of liquid assets necessary to meet its liabilities, monitoring unconsolidated statement of financial position liquidity ratios against internal and external regulatory requirements and maintaining debt financing plans.

The table below analyses the Company's financial liabilities into relevant maturity groupings based on the remaining period at the unconsolidated statement of financial position to the contractual maturity date.

	Carrying value	Total contractual cashflows	Less than 1 year	Between 1 and 2 years	2 to 5 years	Over 5 years
			(Rupees in	thousand)		
At December 31, 2023						
Long term finances						
from financial institutions	7,438,900	7,438,900	687,500	1,712,500	4,106,250	932,650
Short term borrowings from						
financial institutions - secured	3,250	3,250	3,250	-	-	-
Long term advances	23,639	43,404	-	8,723	1,822	32,859
Trade and other payables	664,007	663,709	663,709	-	-	-
Unclaimed dividend	81,490	81,490	81,490	-	-	-
Accrued finance cost	447,546	447,546	447,546	-	-	-
	8,658,832	8,678,299	1,883,495	1,721,223	4,108,072	965,509



	Carrying value	Total contractual cashflows	Less than 1 year	Between 1 and 2 years	2 to 5 years	Over 5 years
At Danambar 04 0000		(Rupees in thousand)				
At December 31, 2022						
Long term finances						
from financial institutions	4,582,650	4,582,650	537,500	687,500	2,200,000	1,157,650
Long term advances	19,310	29,261	-	9,729	4,239	15,293
Trade and other payables	523,842	523,842	523,842	-	-	-
Unclaimed dividend	59,741	59,741	59,741	-	-	-
Accrued finance cost	242,901	242,901	242,901	-	-	-
	5,428,444	5,438,395	1,363,984	697,229	2,204,239	1,172,943

The carrying values of following financial assets and liabilities reflected in the unconsolidated financial statements approximate their fair values. Fair value is determined on the basis of objective evidence at reporting date.

# Assets as per unconsolidated statement of financial position as at December 31, 2023

	At fair value through profit or loss	At fair value through other com- prehensive income	At amortised cost	Total
		(Rupees in	thousand)	
Long term investments	-	29,959,311	31,557,601	61,516,912
Long term security deposits	-	-	2,602	2,602
Long term loan to subsidiary	-	-	250,000	250,000
Short term investments	240,356	-	150,000	390,356
Loans, deposits and other receivables	-	-	1,497,711	1,497,711
Cash and bank balances	-	-	130,281	130,281
	240,356	29,959,311	33,588,195	63,787,862

# Assets as per unconsolidated statement of financial position as at December 31, 2022

	At fair value through other com- prehensive income	At amortised cost	Total
	(F	Rupees in thousand	)
Long term investments	21,441,759	29,130,697	50,572,456
Long term security deposits	-	2,692	2,692
Short term investments	-	150,000	150,000
Loans, deposits and other receivables	-	924,541	924,541
Cash and bank balances	-	159,959	159,959
	21,441,759	30,367,889	51,809,648

# Liabilities as per unconsolidated statement of financial position

Long term finances from financial institutions
Long term advances
Short term borrowings from financial institutions - secured
Trade and other payables
Unclaimed dividend
Accrued finance cost

Financial liabilities at at amortised cost				
2023	2022			
(Rupees in thousand)				
7,438,900	4,582,650			
43,404	29,261			
3,250	-			
663,709	523,842			
81,490	59,741			
447,546	242,901			
8,678,299	5,438,395			



### 40.2 Offsetting financial assets and financial liabilities

There are no significant financial assets and financial liabilities that are subject to offsetting, enforceable master netting arrangements and similar agreements.

### 40.3 Capital management

The Company's objectives when managing capital are to safeguard the Company's ability to continue as a going concern in order to provide returns for shareholders and benefits for other stakeholders and to maintain an optimal capital structure to reduce the cost of capital.

The Company manages its capital structure and makes adjustments to it in the light of changes in economic conditions. In order to maintain or adjust the capital structure, the Company may adjust the amount of dividends paid to shareholders or issue new shares.

Consistent with others in the industry and the requirements of the lenders, the Company monitors the capital structure on the basis of gearing ratio. This ratio is calculated as net debt divided by total equity (as shown in the unconsolidated statement of financial position). Net debt is calculated as total borrowings (including current and non-current borrowings) including bank overdraft less cash and bank balances.

The gearing ratios as at December 31, 2023 and 2022 were as follows:

	Note	2023	2022
		(Rupees in	thousand)
Borrowings Less : Cash and bank balances	7 & 12 25	7,442,150 130,281	4,582,650 159,959
Net debt	20	7,311,869	4,422,691
		<u> </u>	
Total equity		58,653,535	49,948,270
		Perce	ntage
Gearing ratio		11.08%	8.13%

In accordance with the terms of agreements for long term finances, (as disclosed in note 7.1 to these unconsolidated financial statements), the Company has complied with all the covenants throughout the year.

In accordance with the terms of agreement for preference shares with IFC, (as disclosed in note 7.1 to these unconsolidated financial statements), the Company is required to comply with the following financial covenants:

- the debt service coverage ratio, calculated according to the terms of the above mentioned agreement shall not be less than 1.30.
- the current ratio shall not be less than 1:1. Current assets for the purpose of computing current ratio, as per the terms of the above mentioned agreement, do not include prepayments.
- the debt to equity ratio, as calculated under the terms of the said agreement, must be not more than 60%.

The Company has complied with these covenants throughout the reporting period. As at December 31, 2023, the debt service coverage ratio was 15.49 (2022: 23.09), the current ratio was 2.43:1 (2022: 2.76:1) and the debt to equity ratio was 11.11% (2022: 7.53%).

### 40.4 Fair value estimation

Fair value is the price that would be received to sell an asset or paid to transfer a liability in an orderly transaction in the principal (or most advantageous) market at the measurement date under



current market conditions (i.e. an exit price) regardless of whether that price is directly observable or estimated using another valuation technique.

The table below analyses the financial instruments carried at fair value, by valuation method. The different levels have been defined as follows:

- Quoted prices (unadjusted) in active markets for identical assets or liabilities (level 1).
- Inputs other than quoted prices included within level 1 that are observable for the asset or liability, either directly (that is, as prices) or indirectly (that is, derived from prices) (level 2).
- Inputs for the asset or liability that are not based on observable market data (that is, unobservable inputs) (level 3).

The following table presents the Company's assets that are measured at fair value:

### **At December 31, 2023**

### Recurring fair value measurements Assets

Short term investment - FVPL Long term investments - FVOCI

Level 1	Level 2	Level 3	Total
	(Rupees in	thousand)	
240,356	-	-	240,356
29,954,286	-	5,025	29,959,311
30,194,642	_	5,025	30,199,667

### At December 31, 2022

# Recurring fair value measurements Assets

Investments - FVOCI

Level 1	Level 2	Level 3	Total
	(Rupees in	thousand)	
21,436,734	_	5,025	21,441,759

Movement in the above mentioned assets has been disclosed in note 19 to these unconsolidated financial statements and movement in fair value reserve has been disclosed in the unconsolidated statement of changes in equity. There were no transfers between Levels 1 and 2 & Levels 2 and 3 during the year and there were no changes in valuation techniques during the year. Since the ordinary shares of Coca-Cola Beverages Pakistan Limited and Pakistan Tourism Development Corporation Limited are not listed, therefore these are included in Level 3. The Company's policy is to recognise transfers into and transfers out of fair value hierarchy levels as at the end of the reporting period. Changes in level 2 and 3 fair values are analysed at the end of each reporting period during the annual valuation discussion between the Chief Financial Officer and the investment advisor. As part of this discussion, the investment advisor presents a report that explains the reason for the fair value movements.

The fair value of financial instruments traded in active markets is based on quoted market prices at the reporting date. A market is regarded as active if quoted prices are readily and regularly available from an exchange, dealer, broker, industry group, pricing service, or regulatory agency, and those prices represent actual and regularly occurring market transactions on an arm's length basis. The quoted market price used for financial assets held by the Company is the current bid price. These instruments are included in Level 1

The fair value of financial instruments that are not traded in an active market is determined by using valuation techniques. These valuation techniques maximise the use of observable market data where it is available and rely as little as possible on entity specific estimates. If all significant inputs required to fair value an instrument are observable, the instrument is included in Level 2.

If one or more of the significant inputs is not based on observable market data, the instrument is included in Level 3.

The carrying values of all financial assets and liabilities reflected in the financial statements approximate their fair values.

### 41. Date of authorisation for issue of financial statements

These unconsolidated financial statements were authorised for issue on March 26, 2024 by the Board of Directors of the Company.

### 42. Event after the reporting period

The Board of Directors have proposed a dividend of Rupee 27.50 per share, amounting to Rs 2,457.937 million at their meeting held on March 26, 2024 for approval of the members at the Annual General Meeting to be held on April 29, 2024. These financial statements do not include the effect of the above dividend that will be accounted for in the period in which it is approved.

### 43. Corresponding figures

Corresponding figures have been re-arranged and reclassified, wherever necessary, for the purposes of comparison and better presentation as per reporting framework. However, no significant rearrangements have been made.

Chief Executive Officer

S. a. why.

Chief Financial Officer

Alton



# Directors' Report On Consolidated Financial Statements

For the Year Ended December 31, 2023

The Directors of the Parent Company take pleasure in presenting the consolidated financial statements of the Group for the year ended December 31, 2023. Comparison of consolidated results for the year 2023 as against year 2022 is as follows:

	2023	2022
	(Rupees	in million)
Sales – net	156,972	121,894
Profit from operations – EBIT	23,507	15,837
Share of profit in associates and joint venture Bargain purchase gain on acquisition of Hoechst Pakistan Limited (2023) / Tri-Pack Films Limited (2022)	289 4,136	252 1,875
Investment income	998	1,204
Finance cost	(13,534)	(7,258)
Profit before tax	15,396	11,910

We are pleased to report that the core manufacturing operations of the Group have shown significantly improved performance in a challenging and competitive environment. During the year 2023, the Group achieved net sales of Rs 156,972 million against net sales of Rs 121,894 million achieved during last year representing sales growth of 29% with a profit before tax of Rs 15,396 million as compared to 11,910 million generated during last year representing growth of 29%, mainly on account of revenue growth, cost controls and recording of one-time net bargain purchase gain under business combination on acquisition of Hoechst Pakistan Limited (formerly Sanofi-Aventis Pakistan Limited) ('HPL') in the group.

On April 28, 2023, the transaction of acquiring 3,375,665 shares (representing 35% shareholding at a negotiated purchase price of Rs 940 per share) of HPL from Sanofi Foreign Participants B.V. was completed resulting in the Group now owning a total shareholding of 41.07% in HPL. The Management of the Group has made a detailed assessment under IFRS 10 and considers HPL to be its subsidiary as it has de facto control over it and is therefore included within the consolidated financial statements. Identified assets acquired, liabilities assumed or incurred of HPL have been carried at fair value at acquisition date i.e., April 28, 2023, and the investment in associate has been deemed disposed at its fair value at the acquisition date. This has resulted in a one-time bargain purchase gain under business combination amounting to Rs 4,136 million being recognised in the financial statements of the Group. In the year 2022, the Group also recorded a one-time bargain purchase gain under business combination of Rs 1,875 million recorded on the acquisition of increased shareholding of Tri-Pack Films Limited.

Included in the above, for the current year, is a 248-day revenue of Rs 15,241 million after intra-group adjustments which has also impacted the bottom-line with the inclusion of profit from HPL of Rs 957 million.

The Group's finance cost has increased by Rs 6,276 million which is mainly attributable to increased benchmark interest rates and loans availed for the purpose of making capital expenditure and new strategic investments in Hoechst Pakistan Limited, StarchPack (Private) Limited and Packages Trading FZCO.

A brief review of the operational performance of the Group subsidiaries is as follows:

### PACKAGES CONVERTORS LIMITED

Packages Convertors Limited ('PCL') is an un-listed public limited wholly owned subsidiary of the Group. It is principally engaged in the manufacture and sale of packaging materials, tissue products and sanitary napkins. PCL has achieved net sales of Rs 49,379 million during the year 2023 as compared to Rs 41,585 million during 2022, representing sales growth of 19%. PCL has generated profit before tax of Rs 5,387 million during the year 2023 as compared to Rs 2,587 million during 2022, representing growth of 108%. The improved performance of PCL relates to timely passing of the inflationary cost increases to customers, improved cost control measures and effective working capital management.

### **BULLEH SHAH PACKAGING (PRIVATE) LIMITED**

Bulleh Shah Packaging (Private) Limited ('BSPL') is a wholly owned subsidiary of the Group, which is principally engaged in the manufacturing and conversion of paper and paper board and corrugated boxes. BSPL has achieved sales of Rs 59,074 million during the year 2023 as compared to Rs 47,589 million during 2022, representing sales growth of 24%. BSPL has recorded profit before tax of Rs 1,452 million during the year 2023 as compared to Rs 5,485 million during 2022. The decreased profitability is mainly on account of increased finance cost, decreased volumetric sales and exchange losses due to volatility in exchange rates. Moving forward, BSPL will focus on improving operating results through volume growth, tighter cost control and effective working capital management.



### **DIC PAKISTAN LIMITED**

DIC Pakistan Limited ('DIC') is an un-listed public limited subsidiary of the Group, which is principally engaged in the manufacturing, processing and selling of industrial inks. DIC has achieved net sales of Rs 10,632 million during the year 2023 as compared to Rs 9,365 million last year, representing sales growth of 14%. DIC has generated profit before tax of Rs 1,876 million during the year 2023 as against Rs 1,070 million in 2022, representing growth of 75%. This improved performance relates to timely passing of the inflationary cost increases to customers, improved cost control measures and effective working capital management.

### **PACKAGES LANKA (PRIVATE) LIMITED**

Packages Lanka (Private) Limited ('PLL') is a Sri Lanka based subsidiary of the Group, which is primarily engaged in the production and sale of flexible packaging. PLL has achieved sales of SLR 4,659 million during 2023 as compared to SLR 4,987 million in 2022, representing decrease of 7%. PLL has generated profit before tax of SLR 818 million in the year 2023 as compared to profit before tax of SLR 849 million of 2022, representing decrease of 4%. The declining results are mainly due to decreased volumes. Going forward, PLL will focus on improving operating results through volume growth.

### PACKAGES REAL ESTATE (PRIVATE) LIMITED

Packages Real Estate (Private) Limited ('PREPL') is a subsidiary of the Group, which is primarily engaged in business of construction activities and development of real estate. It is currently operating a real estate project titled 'Packages Mall' and leases office space to corporate customers. PREPL has achieved net revenue of Rs 5,311 during the year 2023 as compared to Rs 4,569 million during 2022, representing growth of 16%. PREPL has recorded operating profit of Rs 2,131 million during the year 2023 as compared to Rs 1,507 million in 2022, representing growth of 41%.

### STARCHPACK (PRIVATE) LIMITED

StarchPack (Private) Limited ('SPL') is a wholly owned subsidiary of the Group, which is principally engaged in the manufacture and sale of corn-based starch products, its derivates, by-products and trading of corn. During the current period, being its first year of operations, SPL achieved net revenue of Rs 52 million and a loss before tax of Rs 364 million after achieving commercial production from 1st of December 2023.

### TRI-PACK FILMS LIMITED

Tri-Pack Films Limited ('TPFL') is a listed public limited subsidiary of the Group, which is principally engaged in the manufacturing and sale of Biaxially Oriented Polypropylene (BOPP) film and Cast Polypropylene

(CPP) film. TPFL has achieved net sales of Rs 24,842 million during the year 2023 as compared to sales of Rs 24,120 million achieved during 2022, representing sales growth of 3%. TPFL has recorded a profit before tax of Rs 1,708 million as against Rs 1,382 million achieved during last year representing 24% increase mainly on account of timely passing on the inflationary cost increases to customers and effective working capital management.

### PACKAGES TRADING FZCO, DUBAI, UAE

Packages Trading FZCO ('FZCO') is a wholly owned subsidiary of the Group, which is incorporated under Dubai Integrated Economic Zones Authority Implementing Regulations, 2022 and registered with Dubai Integrated Economic Zones Authority. The subsidiary is primarily engaged in commercial trading with import, export, distribution and warehousing as its ancillary activities. During the current period, being its first year of operations, the Parent Company made an investment of AED 2.670 million as equity therein and FZCO achieved net revenue of AED 5.5 million and a loss of AED 0.8 million.

# FLEXIBLE PACKAGES CONVERTORS (PTY) LIMITED

Flexible Packages Convertors (Proprietary) Limited, South Africa ('FPC') was an entity based in South Africa principally engaged in the manufacture & sale of flexible packaging material. Packages Limited, through its wholly owned subsidiary, Anemone Holdings Limited, Mauritius ('AHL'), controlled 63.5% of the shareholding of FPC. FPC was experiencing deteriorating financial performance and was suffering from operating losses. Based on its unaudited financial statements for the year ended December 31, 2022, it incurred a loss before tax of South African Rand ('ZAR') 99 million (Rs 1,155.330 million approximately). Resultantly, the Parent Company carried out an estimate of the recoverable amount of this investment and determined it to be lower than the carrying amount, therefore, an impairment loss of Rs 1,056 million was recognized in the consolidated financial statements for the year ended December 31, 2022.

During the current year, based on its unaudited financial information, FPC has incurred a loss before tax of ZAR 26 million for the period from January 1, 2023 to April 13, 2023 (Rs 389.649 million approximately) which, coupled with the capping of outflow of remittances outside Pakistan on account of national economic scenario and hence non-remittance of investment proceeds to FPC, pushed it into further financial distress.

The deteriorating financial performance and tough economic conditions coupled with low sales to key customers, unfavorable product mix and higher than anticipated variable and fixed costs furthered the cash burden on the working capital of FPC which started restraining the production capacity.

Consequently, FPC was put under a legally mandated restructuring process under the laws of South Africa to assess its profitability prospects and viability of operations. This restructuring assessment has been completed recently whereby the legally appointed Business Rescue Practitioner ('BRP'), on April 13, 2023, ascertained that FPC is unable to meet its liabilities towards its creditors. The BRP, in accordance with the applicable laws, called for a meeting of the creditors to evaluate either to liquidate FPC or to sell its assets to repay outstanding creditors. The creditors have collectively voted in favor of the sale of assets to a third party to partly settle their outstanding debts, subject to applicable regulatory approvals. Consequently, the Parent Company does not expect any future inflow from this investment and the recoverable amount has been determined to be nil as the liabilities of FPC exceeded its assets and cannot meet its obligations.

These circumstances resulted in loss of control in the subsidiary and the Parent Company deconsolidated its subsidiary on that date in accordance with the International Financial Reporting Standard (IFRS) 10 'Consolidated Financial Statements' and has recognized a gain on discontinued operations of FPC to the tune of Rs 96.281 million. This is presented as profit from discontinued operations on face of the consolidated statement of profit or loss in accordance with the requirements of IFRS 5 'Non-current Assets Held for Sale and Discontinued Operations'.

# HOECHST PAKISTAN LIMITED (FORMERLY SANOFI-AVENTIS PAKISTAN LIMITED)

Hoechst Pakistan Limited (formerly Sanofi-Aventis Pakistan Limited) ('HPL') is principally engaged in the manufacturing, selling and trading of pharmaceutical and related products. HPL has achieved net revenue of Rs 21,369 million during 2023 as compared to Rs 18,560 million during 2022, representing revenue growth of 15%. HPL has generated profit before tax of Rs 916 million during the current year as compared to profit before tax of Rs 724 million during 2022, representing 27% increase, mainly achieved through enhanced focus on operating cost control and efficient working capital and treasury management.

### **FUTURE OUTLOOK**

The Group expects that the economic outlook of the country will improve by the continued implementation of reforms aimed to restore fiscal discipline, political stability, economic assistance from friendly nations alongside achieving key indicators of the IMF programme. However, these measures will keep the consumer demand in check and high inflation in the short term. The above factors will continue to impact overall industrial growth.

Given all these challenges, the Group's Management remains focused on minimizing the negative impacts of the same, serving its stakeholders by delivering value and leveraging its diversified portfolio to keep pursuing its profitable growth aspirations.

**Towfiq Habib Chinoy** 

Mhmos

(Chairman)

March 26, 2024 Lahore Syed Hyder Ali

(Chief Executive Officer & Managing Director)





### INDEPENDENT AUDITOR'S REPORT

### To the members of Packages Limited

### Report on the Audit of the Consolidated Financial Statements

### Opinion

We have audited the annexed consolidated financial statements of Packages Limited and its subsidiaries (the Group), which comprise the consolidated statement of financial position as at December 31, 2023, and the consolidated statement of profit or loss, the consolidated statement of comprehensive income, the consolidated statement of changes in equity and the consolidated statement of cash flows for the year then ended, and notes to the consolidated financial statements, including a summary of material accounting policies and other explanatory information.

In our opinion, consolidated financial statements give a true and fair view of the consolidated financial position of the Group as at December 31, 2023, and of its consolidated financial performance and its consolidated cash flows for the year then ended in accordance with the accounting and reporting standards as applicable in Pakistan.

### **Basis for Opinion**

We conducted our audit in accordance with International Standards on Auditing (ISAs) as applicable in Pakistan. Our responsibilities under those standards are further described in the Auditor's Responsibilities for the Audit of the Consolidated Financial Statements section of our report. We are independent of the Group in accordance with the International Ethics Standards Board for Accountants' Code of Ethics for Professional Accountants as adopted by the Institute of Chartered Accountants of Pakistan (the Code), and we have fulfilled our other ethical responsibilities in accordance with the Code. We believe that the audit evidence we have obtained is sufficient and appropriate to provide a basis for our opinion.

### **Key Audit Matters**

Key audit matters are those matters that, in our professional judgment, were of most significance in our audit of the consolidated financial statements of the current period. These matters were addressed in the context of our audit of the consolidated financial statements as a whole, and in forming our opinion thereon, and we do not provide a separate opinion on these matters.

Following are the Key audit matters:

S. No.	Key audit matters	How the matter was addressed in our audit
1.	(Refer notes 4.3.4 and 46 to the annexed consolidated financial statements)  Due to the deteriorating financial performance and continuing operating losses of the Group's subsidiary, Flexible Packages Convertors (Proprietary) Limited ('FPCPL'), identified as a cash-generating unit ('CGU'), the management tested it for impairment and the recoverable amount was determined to be	impairment indicators in respect of the CGU;

A. F. FERGUSON & CO., Chartered Accountants, a member firm of the PwC network 308-Upper Mall, Shahrah-e-Quaid-e-Azam, P.O. Box 39, Lahore-54000, Pakistan. Tel: +92 (42) 3519 9343-50 / Fax: +92 (42) 3519 9351 www.pwc.com/pk

\*KARACHI\*LAHORE \*ISLAMABAD





# A·F·FERGUSON&CO.

S. No.	Key audit matters	How the matter was addressed in our audit
	nil. Concurrently, the Board of Directors of FPCPL placed it in Business Rescue leading to loss of Group's control in FPCPL. Under these circumstances, the Group deconsolidated its subsidiary in accordance with the International Financial Reporting Standard (IFRS) 10 'Consolidated Financial Statements' and recognized a gain on disposal of Rs 96.281 million. The fair value of consideration receivable against disposal was assessed to be nil.  The disposal of subsidiary is a significant event during the year and judgements and estimation are involved in determining the recoverable amount, therefore, we consider it to be a key audit matter.	<ul> <li>Assessed the methodology used by the management to calculate the recoverable amount;</li> <li>Obtained an understanding of the work performed by the management for the purpose of computing the recoverable amount;</li> <li>Assessed the professional qualification, competence and experience of the management's personnel in the field;</li> <li>Obtained the Business Rescue Plan made available by the Business Rescue Practitioner and considered the restructuring plan of the CGU;</li> <li>Recalculated the gain on disposal of subsidiary in accordance with IFRS 10;</li> <li>Obtained representation from the management that the Group does not expect any consideration from the disposal of the CGU; and</li> <li>Reviewed the adequacy of the disclosures made by the Group regarding applicable accounting and</li> </ul>
2.	Acquisition of subsidiary (Refer notes 4.7 and 57 to the annexed consolidated financial statements)  The Group previously held 6.07% shareholding of Hoechst Pakistan Limited ('HPL') (formerly Sanofi-Aventis Pakistan Limited). On April 28, 2023, the Group acquired 3,375,665 shares from Sanofi Foreign Participations B.V., pursuant to the Share Purchase Agreement, which represents 35% of shareholding in HPL. Consequently, the Group now holds 41.07% of shareholding in HPL that has been accounted for as a business combination under International Financial Reporting Standard (IFRS) 3 'Business Combinations'.  The fair value of the equity interest held as at acquisition date was determined to be Rs 409.678 million which was treated as the purchase consideration for acquisition date accounting. The Group's proportionate share of net assets acquired was determined to be	reporting standards.  Our audit procedures included the following:  Examined the public announcement, approval of the Board and members of the Group for acquisition of additional shares in HPL;  Understood and evaluated the accounting policies with respect to the business combinations;  Traced the amount paid to Sanofi Foreign Participations B.V. from the bank statement;  Traced the shares acquired from the Account Balance Report of Central Depository Company of Pakistan Limited;  Obtained an understanding of the work performed by the management for determining the fair values of net assets acquired including the





## A·F·FERGUSON&CO.

S. No.	Key audit matters	How the matter was addressed in our audit
	purchase gain of Rs 4,710.194 million recognised in the consolidated statement of profit or loss.  The acquisition is a significant transaction during the year and judgements and estimation are involved in determining the fair value of the net assets acquired, therefore, we consider it to be a key audit matter.	involvement of management's experts;  Evaluated the professional qualification of management's experts and assessed their independence, competence, and experience in the field;  Involved auditor's expert to assess the adequacy of the work performed by the management's expert;  Involved internal expert to assess the methodology adopted by management's expert for identifying and calculating the fair values of intangible assets recognised, and to assess the reasonableness of the discount rates;  Validated key assumptions used including the respective cashflows with reference to the underlying intangibles;  Matched the underlying carrying values and fair values with the financial information of HPL and management's experts' reports respectively;  Recalculated the bargain purchase gain in accordance with IFRS 3; and  Checked the adequacy of the disclosures made by the Group with regards to applicable accounting and reporting standards.

# Information Other than the Unconsolidated and Consolidated Financial Statements and Auditor's Reports Thereon

Management is responsible for the other information. The other information comprises the information included in the annual report but does not include the unconsolidated and consolidated financial statements and our auditor's reports thereon.

Our opinion on the consolidated financial statements does not cover the other information and we do not express any form of assurance conclusion thereon.

In connection with our audit of the consolidated financial statements, our responsibility is to read the other information and, in doing so, consider whether the other information is materially inconsistent with the consolidated financial statements or our knowledge obtained in the audit or otherwise appears to be materially misstated. If, based on the work we have performed, we conclude that there is a material





misstatement of this other information, we are required to report that fact. We have nothing to report in this regard.

### Responsibilities of Management and the Board of Directors for the Consolidated Financial Statements

Management is responsible for the preparation and fair presentation of the consolidated financial statements in accordance with accounting and reporting standards as applicable in Pakistan and the Companies Act, 2017 and for such internal control as management determines is necessary to enable the preparation of consolidated financial statements that are free from material misstatement, whether due to fraud or error.

In preparing the consolidated financial statements, management is responsible for assessing the Group's ability to continue as a going concern, disclosing, as applicable, matters related to going concern and using the going concern basis of accounting unless management either intends to liquidate the Group or to cease operations, or has no realistic alternative but to do so.

The Board of Directors is responsible for overseeing the Group's financial reporting process.

### Auditor's Responsibilities for the Audit of the Consolidated Financial Statements

Our objectives are to obtain reasonable assurance about whether the consolidated financial statements as a whole are free from material misstatement, whether due to fraud or error, and to issue an auditor's report that includes our opinion. Reasonable assurance is a high level of assurance but is not a guarantee that an audit conducted in accordance with ISAs as applicable in Pakistan will always detect a material misstatement when it exists. Misstatements can arise from fraud or error and are considered material if, individually or in the aggregate, they could reasonably be expected to influence the economic decisions of users taken on the basis of these consolidated financial statements.

As part of an audit in accordance with ISAs as applicable in Pakistan, we exercise professional judgment and maintain professional skepticism throughout the audit. We also:

- Identify and assess the risks of material misstatement of the consolidated financial statements, whether due to fraud or error, design and perform audit procedures responsive to those risks, and obtain audit evidence that is sufficient and appropriate to provide a basis for our opinion. The risk of not detecting a material misstatement resulting from fraud is higher than for one resulting from error, as fraud may involve collusion, forgery, intentional omissions, misrepresentations, or the override of internal control.
- Obtain an understanding of internal control relevant to the audit in order to design audit procedures that are appropriate in the circumstances, but not for the purpose of expressing an opinion on the effectiveness of the Group's internal control.
- Evaluate the appropriateness of accounting policies used and the reasonableness of accounting estimates and related disclosures made by management.
- Conclude on the appropriateness of management's use of the going concern basis of accounting and, based on the audit evidence obtained, whether a material uncertainty exists related to events or conditions that may cast significant doubt on the Group's ability to continue as a going concern. If we conclude that a material uncertainty exists, we are required to draw attention in our auditor's report to the related disclosures in the consolidated financial statements or, if such disclosures are inadequate, to modify our opinion. Our conclusions are based on the audit evidence obtained up to the date of our auditor's report. However, future events or conditions may cause the Group to cease to continue as a going concern.
- Evaluate the overall presentation, structure and content of the consolidated financial statements, including the disclosures, and whether the consolidated financial statements represent the underlying transactions and events in a manner that achieves fair presentation.







 Obtain sufficient appropriate audit evidence regarding the financial information of the entities or business activities within the Group to express an opinion on the consolidated financial statements.
 We are responsible for the direction, supervision and performance of the group audit. We remain solely responsible for our audit opinion.

We communicate with the Board of Directors regarding, among other matters, the planned scope and timing of the audit and significant audit findings, including any significant deficiencies in internal control that we identify during our audit.

We also provide the Board of Directors with a statement that we have complied with relevant ethical requirements regarding independence, and to communicate with them all relationships and other matters that may reasonably be thought to bear on our independence, and where applicable, related safeguards.

From the matters communicated with the Board of Directors, we determine those matters that were of most significance in the audit of the consolidated financial statements of the current period and are therefore the key audit matters. We describe these matters in our auditor's report unless law or regulation precludes public disclosure about the matter or when, in extremely rare circumstances, we determine that a matter should not be communicated in our report because the adverse consequences of doing so would reasonably be expected to outweigh the public interest benefits of such communication.

The engagement partner on the audit resulting in this independent auditor's report is Khurram Akbar Khan.

A. F. Ferguson & Co. Chartered Accountants

Lahore

Date: April 5, 2024

UDIN: AR2023100703DFC7frz0

# Consolidated Statement of Financial Position

as at December 31, 2023

EQUITY AND LIABILITIES	Note	2023 (Rupees in	2022 thousand)
CAPITAL AND RESERVES			
Authorised share capital			
-150,000,000 (2022: 150,000,000) ordinary shares of Rs 10 each		1,500,000	1,500,000
- 22,000,000 (2022: 22,000,000) 10% non-voting preference			
shares / convertible stock of Rs 190 each		4,180,000	4,180,000
		5,680,000	5,680,000
Issued, subscribed and paid up share capital			
- 89,379,504 (2022: 89,379,504) ordinary shares of Rs 10 each	5	893,795	893,795
- 8,186,842 (2022: 8,186,842) 10% non-voting preference shares /			
convertible stock of Rs 190 each		606,222	606,222
Other reserves	6	58,003,253	46,591,959
Equity portion of loan from shareholder of the Parent Company	7	277,219	277,219
Revenue reserve: Un-appropriated profits		18,679,148	13,492,287
Attributable to owners of the Parent Company		78,459,637	61,861,482
Non-controlling interests		17,928,035	4,847,940
Total equity		96,387,672	66,709,422
NON-CURRENT LIABILITIES			
Long term finances from financial institutions	8	48,199,149	29,455,752
Lease liabilities	9	140,307	279,789
Security deposits	10	466,582	395,309
Deferred income	11	341,495	380,169
Deferred government grant	12	983,829	1,195,487
Deferred taxation	13	8,294,414	5,489,139
Long term advances	14	248,993	215,404
Employee benefit obligations	15	2,030,895	1,627,639
Accumulating compensated absences	16	563,060	470,408
		61,268,724	39,509,096
CURRENT LIABILITIES			
Current portion of non-current liabilities	17	6,538,748	7,149,479
Short term borrowings from financial institutions - secured	18	40,021,257	35,662,097
Trade and other payables	19	25,491,372	20,863,580
Unclaimed dividend		113,141	82,041
Unpaid dividend	20	228,014	-
Accrued finance cost	21	4,771,233	2,513,568
		77,163,765	66,270,765
CONTINGENCIES AND COMMITMENTS	22		
		234,820,161	172,489,283

	Note	2023	2022
ASSETS		(Rupees ir	n thousand)
NON-CURRENT ASSETS			
Property, plant and equipment	23	94,998,052	60,951,299
Right-of-use assets	24	131,478	287,999
Investment properties	25	12,920,531	12,022,002
Intangible assets	26	5,736,846	150,024
Investments accounted for using the equity method	27	5,986,073	5,817,480
Other long term investments	28	29,959,311	21,441,759
Long term security deposits		206,382	191,152
Long term loans	29	4,265	316
		149,942,938	100,862,031
CURRENT ASSETS			
Stores and spares	30	5,536,557	3,810,529
Stock-in-trade	31	45,031,802	37,180,876
Short term investments	32	1,434,438	521,695
Trade debts	33	14,412,037	16,083,009
Loans, advances, deposits, prepayments and			
other receivables	34	9,268,977	7,161,541
Income tax receivable	35	6,269,511	4,680,025
Cash and bank balances	36	2,923,901	2,189,577
Sac. S. S. Saint Salarioo		84,877,223	71,627,252
		04,077,220	11,021,202
		234,820,161	172,489,283
		204,020,101	112,403,200

The annexed notes 1 to 60 form an integral part of these consolidated financial statements.

Chief Executive Officer

S. a. menol. Director

Augus

Chief Financial Officer

# Consolidated Statement of Profit Or Loss

For the Year Ended December 31, 2023

	Note	2023	2022
		(Rupees ir	thousand)
Continuing operations			
Revenue	37	156,972,082	121,893,589
Cost of sales and services	38	(120,048,016)	(96,546,304)
Gross profit		36,924,066	25,347,285
Administrative expenses	39	(5,150,083)	(3,968,767)
Distribution and marketing costs	40	(7,010,391)	(4,648,181)
Net impairment loss on financial assets		(239,437)	(184,287)
Other expenses	41	(2,968,711)	(3,420,479)
Other income	42	6,087,732	4,586,833
Investment income	43	997,773	1,204,252
Share of net profit of associates and joint ventures accounted for using equity method		289,177	251,656
Operating profit		28,930,126	19,168,312
		20,000,120	13,100,012
Finance cost	44	(13,533,933)	(7,258,173)
Profit before taxation		15,396,193	11,910,139
Taxation	45	(5,003,209)	(4,930,310)
Buditon and the formation		10 000 001	
Profit from continuing operations		10,392,984	6,979,829
Profit from discontinued operations	46	96,281	_
Tront from alcoontinuou oporationo	10	00,201	
Profit for the year		10,489,265	6,979,829
Profit is attributable to:			
Equity holders of the Parent Company		9,277,467	6,925,585
Non-controlling interests		1,211,798	54,244
Formings now shows for profit from continuing		10,489,265	6,979,829
Earnings per share for profit from continuing operations attributable to equity holders of the			
Parent Company during the year		(Rup	pees)
- Basic	53.1	102.72	77.49
- Diluted	53.2	95.24	72.12
Earnings per share for profit attributable to		(Rup	pees)
equity holders of the Parent Company during the year	F0 /	400.00	46
- Basic	53.1	103.80	77.49
- Diluted	53.2	96.32	72.12

The annexed notes 1 to 60 form an integral part of these consolidated financial statements.

Chief Executive Officer

194 | PACKAGES LIMITED

S. a. whole.

Director

Chief Financial Officer

# Consolidated Statement of Comprehensive Income

For the Year Ended December 31, 2023

Note	2023	2022
	(Rupees ir	thousand)
Profit for the year	10,489,265	6,979,829
Other comprehensive income for the year - net of tax		
Items that will not be subsequently reclassified to profit or loss:		
Change in fair value of investments at fair value through other comprehensive income (FVOCI) Remeasurements of retirement benefits Tax effect of remeasurements of retirement benefits	8,517,552 (30,662) (248) 8,486,642	527,353 (162,444) 23,118 388,027
Items that may be reclassified subsequently to profit or loss:		
Net exchange differences on translation of foreign operations Share of other comprehensive income of associates and joint venture accounted for using the equity method - net of tax 27.3	230,540 1,035,530	(77,873) 102,472
	1,266,070	24,599
Other comprehensive income for the year	9,752,712	412,626
Total comprehensive income for the year	20,241,977	7,392,455
Total comprehensive income for the year attributable to: Owners of the Parent Company Non-controlling interests	18,953,656 1,288,321 20,241,977	7,382,447 10,008 7,392,455
Total comprehensive income for the year attributable to owners of the Parent Company		
Continuing operations Discontinued operations	18,694,180 259,476	7,382,447
	18,953,656	7,382,447

The annexed notes 1 to 60 form an integral part of these consolidated financial statements.

Chief Executive Officer

S. a. who





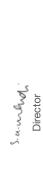
# Consolidated Statement of Changes in Equity I For the Year Ended December 31, 2023

Balance as on January 1, 2022 Appropriation of reserves Transfer to general reserve Transactions with preference shareholders Participating dividend on preference shares/convertible	Issued, subscribed and paid up share capital	ribed and capital					Reserves							
	ld up snare	capital										Capital and		
ō w s						Capital reserves				Revenue reserves	eserves	reserves	<u>.</u>	
		Preference shares / convertible stock reserve	Share	Exchange differences on translation of foreign operations	FVOCI	Other reserves relating to associates and rejoint ventures	Transaction with non-controlling interests	Equity portion of loan from shareholder of the Parent Company	Capital redemption reserve	General	Un- appropriated profits	Total	Non- controlling interests	Total equity
							(Rupees in thousand)	nousand)						
Appropriation of reserves Transfer to general reserve Transactions with preference shareholders Participating dividend on preference shares/convertible	893,795	606,222	3,766,738	(136,089)	16,908,826	2,453,119	80,653	277,219	1,615,000	20,060,333	10,474,905	57,000,721	2,025,433	59,026,154
Transactions with preference shareholders Participating dividend on preference shares/convertible										1,250,000	(1,250,000)			
stock - note 8.45.1											(63.749)	(63.749)		(63.749)
Total transactions with owners in their capacity as owners reconnised directly in equity														
Final dividend for the year ended December 31, 2021 of Re 27 for service											(7 457 937)	(9.457.937)		(9 457 937)
Dividends relating to 2021 paid to non-controlling interests												- (106,104,2)	(405,148)	(405,148)
	].										(2,457,937)	(2,457,937)	(405,148)	(2,863,085)
Acquisition of Subsidiary													3,217,647	3,217,647
Otal Completientsive income/loss) for the year Photi for the year Photi for the year Photi for the year Photosocial (new year)				- '06 446)	- 2020	- 400 470	•	•	•		6,925,585	6,925,585	54,244	6,979,829
Outer comprehensive (ussy/miconne tot trie year				(36,446)	527,353	102,472					6,789,068	7,382,447	10,008	7,392,455
Balance as on December 31, 2022 893,7	893,795	606,222	3,766,738	(172,535)	17,436,179	2,555,591	80,653	277,219	1,615,000	21,310,333	13,492,287	61,861,482	4,847,940	66,709,422
Appropriation of reserves Transfer to general reserve										1,500,000	(1,500,000)			
Transactions with preference shareholders Participating dividend on preference shares/convertible stock - note 8.45.1					•				•		(63,749)	(63,749)		(63,749)
Total transactions with owners in their capacity as owners, recognised directly in equity														
Final dividend for the year ended December 31, 2022 Rs 27.50 per share Dividend in programmed to non controlling intermedia							•	·			(2,457,937)	(2,457,937)	- (070 636)	(2,457,937)
Dividend refamily to 2022 paid to not rounding interests											(2,457,937)	(2,457,937)	(363,840)	(2,821,777)
Acquisition of Subsidiary - note 57			•	•	•	•			•	٠			11,899,731	11,899,731
necasalicatori to profit of ross of disposal of subsidiary - note 46		٠	٠	166,185	٠	٠	٠		٠	٠	٠	166,185	255,883	422,068
Total comprehensive income for the year				,							737 770 0	737 770 0	1 911 700	10 480 965
Profit for the year Other comprehensive income/(loss) for the year				192,027	8,517,552	1,035,530					(68,920)	9,277,467	76,523	9,752,712
				192,027	8,517,552	1,035,530					9,208,547	18,953,656	1,288,321	20,241,977
Balance as on December 31, 2023 893,7	893,795	606,222	3,766,738	185,677	25,953,731	3,591,121	80,653	277,219	1,615,000	22,810,333	18,679,148	78,459,637	17,928,035	96,387,672

The annexed notes 1 to 60 form an integral part of these consolidated financial statements.



Chief Executive Officer





# Consolidated Statement of Cash Flows

For the Year Ended December 31, 2023

	Note	2023	2022
		(Rupees ir	thousand)
Cash flows from operating activities			
Cash generated from operations Finance cost paid Income tax paid Payments for accumulating compensated absences Long term advances - net Long term loans and deposits - net Employee benefit obligations paid	52.1	28,993,892 (11,245,243) (5,120,740) (32,315) 75,470 (19,179) (66,713)	2,931,058 (5,626,377) (2,591,206) (26,080) 96,212 (47,061) (51,588)
Net cash inflow/(outflow) from operating activities		12,585,172	(5,315,042)
Cash flows from investing activities			
Payments for property, plant and equipment and investment properties Payment for acquisition of subsidiary - net of cash acquired Investments made in equity instruments Insurance claim received Proceeds from disposal of property, plant and equipment Dividends from joint venture and associate Other dividends	57.7	(28,258,720) (3,650,640) - - 326,487 138,640 997,773	(22,748,687) (6,386,137) (1,012,921) 5,205,417 987,367 107,432 1,204,252
Net cash outflow from investing activities		(30,446,460)	(22,643,277)
Cash flows from financing activities			
Proceeds from long term finances Repayment of long term finances Repayment of short term finances - net Participating dividend on preference shares Payment of lease liabilities Dividend paid to equity holders of the Parent Company Dividend paid to non-controlling interests		24,699,238 (6,806,894) (3,960,491) (63,749) (66,246) (2,209,369) (363,840)	19,180,958 (5,627,046) (969,094) (63,749) (217,747) (2,452,908) (405,148)
Net cash inflow from financing activities		11,228,649	9,445,266
Net decrease in cash and cash equivalents		(6,632,639)	(18,513,053)
Cash and cash equivalents at the beginning of the year		(22,785,795)	(4,273,519)
Effect of exchange rate changes on cash and cash equivalents		55	777
Cash and cash equivalents at the end of the year	52.2	(29,418,379)	(22,785,795)

Refer note 52.3 for reconciliation of liabilities arising from financing activities.

The annexed notes 1 to 60 form an integral part of these consolidated financial statements.

Chief Executive Officer

S.a.mend

August

Chief Financial Officer



# Notes to and Forming Part of the Consolidated Financial Statements

### For the Year Ended December 31, 2023

### 1. The Group and its operations

Packages Limited (the 'Parent Company') and its subsidiaries, Packages Convertors Limited ('PCL'), Packages Investments Limited ('PIL'), DIC Pakistan Limited ('DIC'), Bulleh Shah Packaging (Private) Limited ('BSPPL'), Packages Lanka (Private) Limited ('PLL'), Linnaea Holdings Inc. ('LHI'), Chantler Packages Inc. ('CPI'), Tri-Pack Films Limited ('TRPFL'), Packages Real Estate (Private) Limited ('PREPL'), Packages Power (Private) Limited ('PPPL'), Anemone Holdings Limited ('AHL'), StarchPack (Private) Limited ('SPAC'), Hoechst Pakistan Limited ('HPL') (formerly Sanofi-Aventis Pakistan Limited) and Packages Trading FZCO (together, the 'Group') are engaged in the following businesses:

- Packaging: Representing manufacture and sale of packaging materials and tissue products.
- Inks: Representing manufacture and sale of finished and semi finished inks.
- Real estate: Representing all types of construction activities and development of real estate.
- Power generation: Representing the development and management of hydropower project.
- Paper and paperboard: Representing manufacture and sale of paper and paperboard of all kinds.
- Plastic: Representing manufacture and sale of biaxially oriented polypropylene (BoPP) films and cast polypropylene (CPP) films.
- Pharmaceutical products: Representing manufacture, sale and trading of pharmaceutical and related products.
- Corn based starch products: Representing manufacture and sale of corn based starch products, its derivatives, by-products and trading of corn.

The Group also holds investments in companies engaged in insurance business and production and sale of ground calcium carbonate products.

The registered office of the Parent Company is situated at 4th Floor, the Forum, Suite No. 416 - 422, G-20, Block 9, Khayaban-e-Jami, Clifton, Karachi, Pakistan. Head office is located at Shahrah-e-Roomi, P.O. Amer Sidhu, Lahore, Pakistan. For further details of addresses of all business units of the Group, refer note 56.

### 2. Basis of preparation

### 2.1 Statement of compliance

These consolidated financial statements have been prepared in accordance with the accounting and reporting standards as applicable in Pakistan. The accounting and reporting standards applicable in Pakistan comprise of:

- i) International Financial Reporting Standards ('IFRS') issued by the International Accounting Standards Board ('IASB') as notified under the Companies Act, 2017 (the 'Act'); and
- ii) Provisions of and directives issued under the Act.

Where provisions of and directives issued under the Act differ from the IFRS, the provisions of and directives issued under the Act have been followed.

### 2.2 Initial application of standard, amendments or an interpretation to existing standards

The following amendments to existing standards have been published that are applicable to the Group's consolidated financial statements covering annual periods, beginning on or after the following dates:



# 2.2.1 Standards, amendments to published standards and interpretations that are effective in the current year

Certain standards, amendments and interpretations to IFRS are effective for accounting period beginning on January 1, 2023 but are considered not to be relevant or to have any significant effect on the Group's operations (although they may affect the accounting for future transactions and events) and are, therefore, not detailed in these consolidated financial statements, except for the following:

# a) Narrow scope amendments to International Accounting Standard (IAS) 1, IFRS Practice Statement 2 and IAS 8

The IASB amended IAS 1 to require entities to disclose their 'material' rather than their significant accounting policies. The amendments define what is 'material accounting policy information' and explain how to identify when accounting policy information is material. They further clarify that immaterial accounting policy information does not need to be disclosed. If it is disclosed, it should not obscure material accounting information.

To support this amendment, the IASB also amended IFRS Practice Statement 2 'Making Materiality Judgements' to provide guidance on how to apply the concept of materiality to accounting policy disclosures.

The Group adopted Disclosure of Accounting Policies (Amendments to IAS 1 and IFRS Practice Statements 2 'Making Materiality Judgements') from January 1, 2023. Although the amendments did not result in any changes to the accounting policies themselves, they impact the accounting policy information disclosed in note 4 to the financial statements.

# 2.2.2 Standards, amendments and interpretations to existing standards that are not yet effective and have not been early adopted by the Group

There are certain standards, amendments to the accounting standards and interpretations that are mandatory for the Group's accounting periods beginning on or after January 1, 2024 but are considered not to be relevant or to have any significant effect on the Group's operations and are, therefore, not detailed in these consolidated financial statements, except for the following:

# (a) Amendment to International Accounting Standard (IAS) 1, 'Non-current liabilities with covenants' (effective for annual period beginning on January 1, 2024)

The new amendments aim to improve the information an entity provides when its right to defer settlement of a liability is subject to compliance with covenants within twelve months after the reporting period. Covenants of loan arrangements which an entity must comply with only after the reporting date would not affect classification of a liability as current or non-current at the reporting date. However, those covenants that an entity is required to comply with on or before the reporting date would affect classification as current or non-current, even if the covenant is only assessed after the entity's reporting date.

The amendments also introduce additional disclosure requirements. When an entity classifies a liability arising from a loan arrangement as non-current and that liability is subject to the covenants which an entity is required to comply with within twelve months of the reporting date, the entity shall disclose information in the notes that enables users of financial statements to understand the risk that the liability could become repayable within twelve months of the reporting period. Such facts and circumstances could also include the fact that the entity would not have complied with the covenants based on its circumstances at the end of the reporting period.

The Group is yet to assess the impact of this amendment on its financial statements.

(b) International Financial Reporting Standard (IFRS) S1, 'General requirements for disclosure of sustainability-related financial information' and 'International Financial Reporting Standard (IFRS) S2, 'Climate-related disclosures' (effective for annual period beginning on January 1, 2024)



The International Sustainability Standards Board (ISSB) issued its first two sustainability reporting standards on June 26, 2023, applicable on reporting periods beginning on or after January 01, 2024, subject to endorsement of the standards by local jurisdictions. These standards include the core framework for the disclosure of material information about sustainability-related risks, opportunities across an entity's value chain and set out the requirements for entities to disclose information about climate-related risks and opportunities.

IFRS S1 requires entities to disclose information about its sustainability-related risks and opportunities that is useful to primary users of general purpose financial reporting in making decisions relating to providing resources to the entity. The standards provide guidance on identifying sustainability-related risks and opportunities, and the relevant disclosures to be made in respect of those sustainability-related risks and opportunities.

IFRS S2 is a thematic standard that builds on the requirements of IFRS S1 and is focussed on climate-related disclosures. IFRS S2 requires an entity to identify and disclose climate-related risks and opportunities that could affect the entity's prospects over the short, medium and long term. In addition, IFRS S2 requires entities to consider other industry-based metrics and seven cross-industry metrics when disclosing qualitative and quantitative components on how the entity uses metrics and targets to measure, monitor and manage the identified material climate-related risks and opportunities. The cross-industry metrics include disclosures on greenhouse gas (GHG) emissions, transition risks, physical risks, climate-related opportunities, capital deployment, internal carbon prices and remuneration.

The aforementioned standards have not been notified locally or declared exempt, in relation to the Group, by the Securities and Exchange Commission of Pakistan (SECP) as at December 31, 2023.

### 3. Basis of measurement

- **3.1** These consolidated financial statements have been prepared under the historical cost convention except for the following:
  - certain financial instruments and plan assets of defined benefit plans at fair value; and
  - certain employee benefit obligations, provisions, security deposits and long term advances at present value.

### 3.2 Critical accounting estimates and judgements

The preparation of consolidated financial statements requires the use of accounting estimates which, by definition, will seldom equal the actual results. Management also needs to exercise judgement in applying the Group's accounting policies.

This note provides an overview of the areas that involved a higher degree of judgement or complexity, and of items which are more likely to be materially adjusted due to the estimates and assumptions turning out to be wrong. Detailed information about each of these estimates and judgements is included in other notes together with information about the basis of calculation for each affected line item in the consolidated financial statements.

- i) Useful lives and residual values of property, plant and equipment, investment properties and intangible assets notes 4.3, 4.4, 4.5.3, 23, 25 and 26
- ii) Employee benefit obligations and accumulating compensated absences notes 4.8, 15 and 16
- iii) Provision for taxation and recognition of deferred tax notes 4.2, 13, 35 and 45
- iv) Impairment of financial assets (other than investments in equity instruments) notes 4.13 and 33
- v) Lease term and discount rate for leases notes 4.6 and 9
- vi) Provision for obsolescence of stores, spare parts and stock in trade notes 4.9, 4.10, 30 and 31



- vii) Provisions, contingent assets and contingent liabilities notes 4.29 and 22
- viii) Fair value of purchase consideration, assets acquired and liabilities assumed in a business combination and the resulting goodwill/gain on bargain purchase note 4.7 and note 57

Estimates and judgements are continually evaluated. They are based on historical experience and other factors, including expectations of future events that may have a financial impact on the Group and that are believed to be reasonable under the circumstances.

### 4. Summary of material accounting policies

The summary of material accounting policies adopted in the preparation of these consolidated financial statements are set out below. These policies have been consistently applied to all the years presented, unless otherwise stated.

### 4.1 Principles of consolidation and equity accounting

### a) Subsidiaries

Subsidiaries are all entities (including structured entities) over which the Group has control. The Group controls an entity when the Group is exposed to, or has rights to, variable returns from its involvement with the entity and has the ability to affect those returns through its power to direct the activities of the entity. Subsidiaries are fully consolidated from the date on which control is transferred to the Group. They are deconsolidated from the date that control ceases.

The acquisition method of accounting is used to account for business combinations by the Group (refer to note 4.7).

Intercompany transactions, balances and unrealized gains on transactions between group companies are eliminated. Unrealized losses are also eliminated unless the transaction provides evidence of an impairment of the transferred asset. Accounting policies of subsidiaries have been changed where necessary to ensure consistency with the policies adopted by the Group.

Non-controlling interests ('NCI') in the results and equity of subsidiaries are shown separately in the consolidated statement of profit or loss, consolidated statement of comprehensive income, consolidated statement of changes in equity and consolidated statement of financial position respectively.

When control of subsidiary ceases, non-controlling interests in the equity of subsidiary is measured and disposed of at its proportionate share of the fair value of the net assets of the subsidiary.

### b) Associates

Associates are all entities over which the Group has significant influence but not control or joint control. This is generally the case where the Group holds between 20% and 50% of the voting rights. Investments in associates are accounted for using the equity method of accounting (refer to note 4.1 (d)), after initially being recognised at cost in the consolidated statement of financial position.

If the fair value of the consideration paid is less than the fair value of the net identifiable assets of the associate acquired, the difference is recognised directly in the consolidated statement of profit or loss as a bargain purchase.

### c) Joint arrangements

Under IFRS 11, Joint Arrangements, investments in joint arrangements are classified as either joint operations or joint ventures. The classification depends on the contractual rights and obligations of each investor, rather than the legal structure of the joint arrangement. The Group has investments in joint ventures.

### Joint ventures

Interests in joint ventures are accounted for using the equity method (refer to note 4.1 (d)), after initially being recognised at cost in the consolidated statement of financial position.

### d) Equity method

Under the equity method of accounting, the investments are initially recognised at cost and adjusted thereafter to recognise the Group's share of the post-acquisition profits or losses of the investee in profit or loss, and the Group's share of movements in other comprehensive income of the investee in other comprehensive income. Dividends received or receivable from associates and joint ventures are recognised as a reduction in the carrying amount of the investment.

When the Group's share of losses in an equity-accounted investment equals or exceeds its interest in the entity, including any other unsecured long-term receivables, the Group does not recognise further losses, unless it has incurred obligations or made payments on behalf of the other entity.

Unrealized gains on transactions between the Group and its associates and joint ventures are eliminated to the extent of the Group's interest in these entities. Unrealized losses are also eliminated unless the transaction provides evidence of an impairment of the asset transferred. Accounting policies of equity accounted investees have been changed where necessary to ensure consistency with the policies adopted by the Group.

The Group determines at each reporting date whether there is any objective evidence that the investment in the associate is impaired. If this is the case, the Group calculates the amount of impairment as the difference between the recoverable amount of the associate and its carrying value and recognises the amount in the consolidated statement of profit or loss.

### e) Changes in ownership interests

The Group treats transactions with non-controlling interests that do not result in a loss of control as transactions with equity owners of the Group. A change in ownership interest results in an adjustment between the carrying amounts of the controlling and non-controlling interests to reflect their relative interests in the subsidiary. Any difference between the amount of the adjustment to non-controlling interests and any consideration paid or received is recognised in a separate reserve within equity attributable to owners of the Group.

When the Group ceases to consolidate or equity account for an investment because of a loss of control, joint control or significant influence, any retained interest in the entity is remeasured to its fair value with the change in carrying amount recognised in the consolidated statement of profit or loss. This fair value becomes the initial carrying amount for the purposes of subsequently accounting for the retained interest as an associate, joint venture or financial asset. In addition, any amounts previously recognised in other comprehensive income in respect of that entity are accounted for as if the Group had directly disposed of the related assets or liabilities. This may mean that amounts previously recognised in other comprehensive income are reclassified to the consolidated statement of profit or loss.

If the ownership interest in a joint venture or an associate is reduced but joint control or significant influence is retained, only a proportionate share of the amounts previously recognised in other comprehensive income are reclassified to the consolidated statement of profit or loss where appropriate.

### 4.2 Taxation

Income tax expense is recognized in the consolidated statement of profit or loss except to the extent that relates to items recognised directly in consolidated statement of changes in equity or consolidated statement of comprehensive income in which it is recognized directly in equity or in consolidated statements of comprehensive income.



### Current

The charge for current tax is calculated using prevailing tax rates or tax rates expected to apply to profit for the year if enacted or substantively enacted at the end of the reporting period in accordance with the prevailing law for taxation of income, after taking into account tax credits, rebates and exemptions, if any. Management periodically evaluates position taken in tax returns with respect to situations in which applicable tax regulation is subject to interpretation and considers whether it is probable that the tax authorities will accept an uncertain tax treatment. The charge for current tax also includes adjustments, where considered necessary, to provision for tax made in previous years arising from assessments framed during the year for such years. The Group measures its tax balances either based on the most likely amount or the expected value, depending on which method provides a better prediction of the resolution of the uncertainty. Current tax assets and tax liabilities are offset where the Group has a legally enforceable right to offset and intends either to settle on a net basis, or to realise the asset and settle the liability simultaneously.

### **Deferred**

Deferred income tax is provided in full using the liability method on temporary differences arising between the carrying amount of assets and liabilities in the consolidated statement of financial position and the corresponding tax bases used in the computation of the taxable profit. Deferred tax is not accounted for if it arises from initial recognition of an asset or liability in a transaction other than a business combination that at the time of transaction neither affects accounting nor taxable profit or loss. Deferred tax liabilities are generally recognised for all taxable temporary differences and deferred tax assets are recognised to the extent that it is probable that taxable profits will be available against which the deductible temporary differences, unused tax losses and tax credits can be utilised.

Deferred tax is calculated at the rates that are expected to apply to the period when the differences reverse, based on tax rates that have been enacted or substantively enacted by the reporting date. Deferred tax is charged or credited in the consolidated statement of profit or loss, except in the case of items credited or charged to other comprehensive income or equity in which case it is included in other comprehensive income or equity, in which case it is included in the consolidated statement of other comprehensive income or consolidated statement of changes in equity.

Deferred tax liability is not recognized in respect of taxable temporary differences associated with undistributed reserves and exchange translation reserves of subsidiaries, where the timing of the reversal of the temporary difference can be controlled and it is probable that the temporary differences will not reverse in the foreseeable future. Deferred tax liability is recognised in respect of taxable temporary differences associated with undistributed reserves of associates and joint ventures.

### **Group taxation adjustments**

The Securities and Exchange Commission of Pakistan ('SECP') vide its certificate dated March 1, 2023, has registered the Company, Bulleh Shah Packaging (Private) Limited ('BSPPL'), Packages Investments Limited ('PIL'), Packages Convertors Limited ('PCL'), StarchPack (Private) Limited ('SPL') and Packages Power (Private) Limited ('PPPL') (together the 'Group') as a Group for the purpose of group taxation under Section 59AA of the Income Tax Ordinance, 2001. Consequently, the Group will be taxed as one fiscal unit from the tax year 2024 and onwards.

Any adjustments in the current and deferred taxes of the Taxation Group on account of group taxation are credited or charged to consolidated statement of profit or loss in the year in which they arise.

### 4.3 Property, plant and equipment

### 4.3.1 Operating fixed assets

Operating fixed assets, except freehold land and leasehold land, are stated at cost less accumulated depreciation and any identified impairment loss. Leasehold land is stated at cost less accumulated amortisation less any identified impairment loss and freehold land is stated at cost less any identified

impairment loss. Cost of leasehold land is amortised using the straight line method over the period of lease term. An item of property, plant and equipment is recognised as an asset if it is probable that future economic benefits associated with the item will flow to the entity and the cost of the item can be measured reliably. Cost includes expenditure that is directly attributable to the acquisition of the asset.

Depreciation on all owned assets is charged to consolidated statement of profit or loss on straightline method so as to write off the depreciable amount of an asset over its estimated useful life at the following annual rates:

- Leasehold land	1.01% to 10%
- Buildings	2.50% to 33.33%
- Plant and machinery	3.33% to 50.00%
- Other equipment	5.00% to 50.00%
- Furniture and fixtures	10.00% to 50.00%
- Vehicles	10.00% to 33.33%

The assets' residual values and useful lives are reviewed, at each financial year end, and adjusted if impact on depreciation is significant. The Group's estimate of the residual values and useful lives of its operating fixed assets as at December 31, 2023 has not required any adjustment as its impact is considered insignificant.

An asset's carrying amount is written down immediately to its recoverable amount if the asset's carrying amount is greater than its estimated recoverable amount as fully explained in note 4.3.4 to these consolidated financial statements.

Subsequent costs are included in the asset's carrying amount or recognised as a separate asset, as appropriate, only when it is probable that future economic benefits associated with the item shall flow to the Group and the cost of the item can be measured reliably. All other repair and maintenance costs are charged to consolidated statement of profit or loss during the period in which they are incurred.

The gain or loss on disposal or retirement of an asset represented by the difference between the sale proceeds and the carrying amount of the asset is recognised as an income or expense.

### 4.3.2 Capital work-in-progress

Capital work-in-progress is stated at cost less any identified impairment loss. All expenditure connected with specific assets incurred during installation and construction period are carried under capital work-in-progress. These are transferred to owned assets as and when these are available for use.

### 4.3.3 Major spare parts and stand-by equipment

Major spare parts and stand-by equipment qualify as property, plant and equipment when the Group expects to use them for more than one year. Transfers are made to relevant owned assets category as and when such items are available for use.

### 4.3.4 Impairment of non-financial assets

Goodwill and intangible assets that have an indefinite useful life are not subject to amortisation and are tested annually for impairment, or more frequently if events or changes in circumstances indicate that they might be impaired. Other assets are tested for impairment whenever events or changes in circumstances indicate that the carrying amount may not be recoverable. An impairment loss is recognised for the amount by which the asset's carrying amount exceeds its recoverable amount. The recoverable amount is the higher of an asset's fair value less costs of disposal and value in use. For the purposes of assessing impairment, assets are grouped at the lowest levels for which there are separately identifiable cash inflows which are largely independent of the cash inflows from other assets or groups of assets (cash-generating units). Non-financial assets other than goodwill that suffered an impairment are reviewed for possible reversal of the impairment at the end of each reporting period.



An impairment loss is reversed if there is a change in the estimates used to determine the recoverable amount. An impairment loss is reversed only to the extent that the asset's carrying amount does not exceed the carrying amount that would have been determined, net of depreciation or amortization, if no impairment loss had been recognised.

### 4.4 Investment properties

Property that is held for long-term rental yields or for capital appreciation or both, and that is not occupied by the Group, is classified as investment property. Land held for an undetermined future use is also classified as investment property. Investment property also includes property that is being constructed or developed for future use as investment property. Some of the investment properties are leased to tenants under long term operating leases with rentals, payable monthly. The investment properties of the Group comprise land, buildings and other equipment. The investment properties, except freehold land, are stated at cost less accumulated depreciation and any identified impairment losses. Freehold land is stated at cost less any identified impairment loss.

Depreciation on buildings and equipments is charged to consolidated statement of profit or loss on straight-line method so as to write off the depreciable amount of investment property over its estimated useful life at the rates ranging from 2.50% to 20.00% per annum.

The assets' residual values and useful lives are reviewed, at each financial year end, and adjusted if impact on depreciation is significant. The Group's estimate of the residual values and useful lives of its investment properties as at December 31, 2023 has not required any adjustment as its impact is considered insignificant.

An asset's carrying amount is written down immediately to its recoverable amount if the asset's carrying amount is greater than its estimated recoverable amount as fully explained in note 4.3.4 to these consolidated financial statements.

The gain or loss on disposal or retirement of an asset represented by the difference between the sale proceeds and the carrying amount of the asset is recognised as an income or expense.

If an investment property becomes owner-occupied, it is reclassified as property, plant and equipment, and its carrying value at the date of reclassification becomes its cost for subsequent accounting at the date of change in use.

### 4.5 Intangible assets

### 4.5.1 Goodwill

Goodwill arises through acquisitions of subsidiaries and represents the excess of the consideration transferred over the net fair value of the net identifiable assets, liabilities and contingent liabilities of the acquiree and the fair value of the non-controlling interests in the acquiree. Goodwill on acquisition of subsidiaries is included in 'intangible assets'. Goodwill on acquisitions of associates and joint ventures is included in 'investments in associates' and 'investments in joint ventures' respectively and is tested for impairment as part of the overall balance. Separately recognised goodwill is tested annually for impairment and carried at cost less accumulated impairment losses. Impairment losses on goodwill are not reversed. Gains and losses on the disposal of an entity include the carrying amount of goodwill relating to the entity sold.

Goodwill is allocated to cash-generating units for the purpose of impairment testing. The allocation is made to those cash-generating units or groups of cash-generating units that are expected to benefit.

### 4.5.2 Software

Expenditure incurred to acquire computer software's and SAP Enterprise Resource Planning ('ERP') System and develop websites are capitalised as intangible assets and stated at cost less accumulated amortisation and any identified impairment loss.

Costs associated with maintaining computer software programmes are recognised as an expense when incurred. However, costs that are directly attributable to identifiable software and have probable economic benefits exceeding one year, are recognised as an intangible asset. Direct costs include the purchase cost of software (license fee) and related overhead cost.

### 4.5.3 Trademarks

Trademarks represent brand names of medicines being distributed as intangible assets. These are considered to have indefinite useful lives since they are expected to generate net cashflows indefinitely and have minimum renewal cost. These are tested for impairment annually at each reporting date.

### 4.5.4 Research and development

Research expenditure and development expenditure that do not meet the criteria in 4.5.2 above are recognised as an expense as incurred. Development costs previously recognised as an expense are not recognised as an asset in a subsequent period.

### 4.5.5 Amortisation methods and periods

Intangible assets are amortised using the straight line method over the estimated useful lives at the annual rates ranging from 10.00% to 20.00%. Goodwill and intangible assets that have an indefinite useful life are not subject to amortisation and are tested annually for impairment, or more frequently if events or changes in circumstances indicate that they might be impaired. Useful lives of intangible assets are reviewed, at each statement of financial position date and adjusted if the impact of on amortisation is significant. The Group's estimate of the useful lives of its intangible assets as at December 31, 2023 has not required any adjustment as its impact is considered insignificant.

An asset's carrying amount is written down immediately to its recoverable amount if the asset's carrying amount is greater than its estimated recoverable amount as fully explained in note 4.3.4 to these consolidated financial statements.

### 4.6 Leases

### (1) The Group is the lessee:

At inception of a contract, the Group assesses whether a contract is, or contains, a lease based on whether the contract conveys the right to control the use of an identified asset for a period of time in exchange for consideration. Lease terms are negotiated on an individual basis and contain a wide range of different terms and conditions.

Leases are recognised as a right-of-use asset and a corresponding liability at the date at which the leased asset is available for use by the Group.

The lease liability is initially measured at the present value of the lease payments that are not paid at the commencement date, discounted using the interest rate implicit in the lease, or if that rate cannot be readily determined, the Group's incremental borrowing rate.

Lease payments include fixed payments, variable lease payments that are based on an index or a rate, amounts expected to be payable by the lessee under residual value guarantees, the exercise price of a purchase option if the lessee is reasonably certain to exercise that option, payments of penalties for terminating the lease, if the lease term reflects the lessee exercising that option, less any lease incentives receivable. The extension and termination options are incorporated in determination of lease term only when the Group is reasonably certain to exercise these options.

The lease liability is subsequently measured at amortised cost using the effective interest rate method. It is remeasured when there is a change in future lease payments arising from a change in fixed lease payments or an index or rate, change in the Group's estimate of the amount expected to be payable under a residual value guarantee, or if the Group changes its assessment of whether it will exercise



a purchase, extension or termination option. The corresponding adjustment is made to the carrying amount of the right-of-use asset, or is recorded in the statement of profit or loss if the carrying amount of right-of-use asset has been reduced to zero.

The right-of-use asset is initially measured based on the initial amount of the lease liability adjusted for any lease payments made at or before the commencement date, plus any initial direct costs incurred and an estimate of costs to dismantle and remove the underlying asset or to restore the underlying asset or the site on which it is located, less any lease incentive received. The right-of-use asset is depreciated on a straight line method over the lease term as this method most closely reflects the expected pattern of consumption of future economic benefits. The right-of-use asset is reduced by impairment losses, if any, and adjusted for certain remeasurements of the lease liability.

Payments associated with short-term leases and all leases of low-value assets are recognised on a straight-line basis as an expense in profit or loss. Short-term leases are leases with a lease term of 12 months or less without a purchase option.

When there is a change in scope of a lease, or the consideration for a lease, that was not part of the original terms and conditions of the lease, it is accounted for as a lease modification. The lease modification is accounted for as a separate lease if modification increases the scope of lease by adding the right to use one or more underlying assets and the consideration for lease increases by an amount that is commensurate with the stand-alone price for the increase in scope adjusted to reflect the circumstances of the particular contracts, if any. When the lease modification is not accounted for as a separate lease, the lease liability is remeasured and corresponding adjustment is made to right-of-use asset.

### (2) The Group is the lessor:

### **Operating leases**

Leases where a significant portion of the risks and rewards of ownership are retained by the lessor are classified as operating leases. Rental income received under operating leases (net of any incentives given to the lessee) is recognised as income on a straight-line basis over the lease term, except where an alternative basis is more representative of the pattern of benefits to be derived from the leased asset. The respective leased assets are included in the consolidated statement of financial position as investment properties.

### 4.7 Business combinations

The acquisition method of accounting is used to account for all business combinations, regardless of whether equity instruments or other assets are acquired. The consideration transferred for the acquisition of a subsidiary comprises the following:

- fair values of the assets transferred;
- liabilities incurred to the former owners of the acquired business;
- equity interests issued by the Group;
- fair value of any asset or liability resulting from a contingent consideration arrangement; and
- fair value of any pre-existing equity interest in the subsidiary.

Identifiable assets acquired and liabilities and contingent liabilities assumed in a business combination are, with limited exceptions, measured initially at their fair values at the acquisition date. The Group recognises any non-controlling interests in the acquired entity on an acquisition-by-acquisition basis either at fair value or at the non-controlling interest's proportionate share of the acquired entity's net identifiable assets.

Acquisition-related costs are expensed as incurred.

### The excess of the:

- consideration transferred;
- amount of any non-controlling interest in the acquired entity; and
- acquisition-date fair value of any previous equity interest in the acquired entity

over the fair value of the net identifiable assets acquired is recorded as goodwill. If those amounts are less than the fair value of the net identifiable assets of the subsidiary acquired, the difference is recognised directly in the consolidated statement of profit or loss as a bargain purchase.

Where settlement of any part of cash consideration is deferred, the amounts payable in the future are discounted to their present value as at the date of exchange. The discount rate used is the entity's incremental borrowing rate, being the rate at which a similar borrowing could be obtained from an independent financier under comparable terms and conditions.

Contingent consideration is classified either as equity or a financial liability. Amounts classified as a financial liability are subsequently remeasured to fair value with changes in fair value recognised in the consolidated statement of profit or loss.

If the business combination is achieved in stages, the acquisition date carrying value of the acquirer's previously held equity interest in the acquiree is remeasured to fair value at the acquisition date. Any gains or losses arising from such remeasurement are recognised in the consolidated statement of profit or loss. During the year, the Group acquired Hoechst Pakistan Limited ('HPL') (formerly Sanofi-Aventis Pakistan Limited) as detailed in note 57 to these consolidated financial statements.

### 4.8 Employee benefits

### 4.8.1 Short term obligations

Liabilities for wages and salaries, including non-monetary benefits and accumulating annual leaves that are expected to be settled wholly within twelve months after the end of the period in which the employees render the related service are recognised in respect of employees' services up to the end of the reporting period and are measured at the amounts expected to be paid when the liabilities are settled. The liabilities are presented as current employee benefit obligations in the statement of financial position.

### 4.8.2 Post employment benefits

### (i) Defined benefit plans

A defined benefit plan is a post-employment benefit plan other than the defined contribution plan. The Group's net obligation in respect of defined benefit plans is calculated by estimating the amount of future benefit that employees have earned in return for their service in current and prior periods; that benefit is discounted to determine its present value. The calculation is performed annually by a qualified actuary using the Projected Unit Credit method.

### (a) Gratuity plan

There are approved funded defined benefit gratuity plans for all permanent employees of the Parent Company, BSPPL, DIC, PCL, PREPL, TPFL and HPL subject to attainment of service of prescribed minimum period. Monthly contributions are made to the funds on the basis of actuarial recommendations at the rate of 4.50 percent per annum of basic salaries. The latest actuarial valuation for the gratuity scheme was carried out as at December 31, 2023. The eligible employees are entitled to gratuity payments on the basis of their service with the Group and in accordance with the Group policy.

The actual return on plan assets represents the difference between the fair value of plan assets at the beginning of the year and as at the end of the year after adjustments for contributions made by the Group as reduced by benefits paid during the year. The actual return on plan assets during the year was Rs 192.310 million (2022: Rs 73.996 million).

The amount recognized in statement of financial position represents the present value of the defined benefit obligation as reduced by the fair value of the plan assets.



Actuarial gains and losses arising from experience adjustments and changes in actuarial assumptions are charged or credited to equity in other comprehensive income in the year in which they arise. Past service costs are recognized immediately in the statement of profit or loss.

The future contribution rates of these plans include allowances for deficit and surplus. Projected Unit Credit Method, using the following significant assumptions, is used for valuation of this scheme:

2023
2022

Discount rate per annum	14.50% - 15.50%	11.75% - 14.50%
Expected rate per annum of increase in salary level	15.50%	14.50%
Expected mortality rate	SLIC 2001 - 2005	SLIC 2001 - 2005
	Setback 1 Year	Setback 1 Year
Expected rate of return per annum	14.50% - 15.50%	11.75% - 14.50%

Plan assets include long term government bonds, equity instruments of listed companies, units of mutual funds, izafa certificates, treasury bills, sukuk and term deposits with banks.

The Group is expected to contribute Rs 144.459 million to the gratuity funds in the next financial year.

Actuarial gains and losses arising from experience adjustments and changes in actuarial assumptions are charged or credited to equity through other comprehensive income in the period in which they arise. Past service costs are recognised immediately in consolidated statement of profit or loss.

### (b) Pension plan

Management and executive staff hired before January 1, 2016 participate in the pension fund of the Parent Company. On December 26, 2012, the Board of Trustees of the pension fund, decided to convert the defined benefit plan to defined contribution plan for all its active employees with effect from January 1, 2013 with no impact on the pensioners appearing on the pensioners' list as of that date. The proposed scheme was approved for implementation by the Commissioner Inland Revenue on February 22, 2013 and employees' consent to the proposed scheme was sought and obtained. Management and executive staff who have joined on or after January 1, 2016, do not participate in the pension fund.

Consequently, the pension fund currently operates two different plans for its members:

- Defined contribution plan for active employees hired before January 1, 2016; and
- Defined benefit plan for pensioners who have retired on or before December 31, 2012.

In respect of the defined contribution plan, the Group contributes 20.00% of members' monthly basic salary to the scheme; whereas, an employee may or may not opt to contribute 6.00% of his monthly basic salary to the scheme.

The obligation in respect of the defined benefit plans are determined by the funds' actuary at each year end. Any funding gap identified by the funds' actuary is paid by the Group from time to time. The last actuarial valuation was carried out as at December 31, 2023, based on the following assumptions:

	2020	EULL
Discount rate per annum	15.50%	14.50%
Expected rate of increase in pension level per annum	15.50%	14.50%
Expected mortality rate	SLIC 2001-2005	SLIC 2001-2005
	Setback 1 Year	Setback 1 Year
Expected rate of return per annum	15.50%	14.50%

Plan assets include long term government bonds, equity instruments of listed companies, units of mutual funds, term finance certificates, izafa certificates, treasury bills, sukuk and term deposits with banks.

The actual return on plan assets represents the difference between the fair value of plan assets at the beginning of the year and as at the end of the year after adjustments for contributions made by the Group as reduced by benefits paid during the year.

The amount recognised in consolidated statement of financial position represents the present value of the defined benefit obligation as reduced by the fair value of the plan assets.

Actuarial gains and losses arising from experience adjustments and changes in actuarial assumptions for the defined benefit plan are charged or credited to equity in other comprehensive income in the period in which they arise. Past service costs are recognised immediately in consolidated statement of profit or loss.

### (ii) Defined contribution plans

A defined contribution plan is a post-employment benefit plan under which an entity pays fixed contribution into a separate entity and will have no legal or constructive obligation to pay further amounts. Obligations for contributions to defined contribution plans are recognised as an employee benefit expense in consolidated statement of profit or loss when they are due. Prepaid contributions are recognised as an asset to the extent that a cash refund or a reduction in future payments is available.

The Parent Company, BSPPL, DIC, PCL, PREPL, TPFL and HPL operate a recognised/approved contributory provident fund for its permanent employees. Equal monthly contributions at the rate of 10.00% per annum of basic salaries plus dearness allowance and cost of living allowance are made by the Group and the employees to the fund. The nature of contributory pension fund has been explained in note 4.8.2 (b) above.

Employees of Packages Lanka (Private) Limited, a subsidiary incorporated in Sri Lanka, are eligible for Employees' Provident Fund Contributions and Employees' Trust Fund Contributions in line with the respective statutes and regulations. The contributions are made at the rate of 12.00% and 3.00% per annum of gross emoluments of employees to Employees' Provident Fund and Employees' Trust Fund, respectively.

### 4.8.3 Accumulating compensated absences

The Group provides for accumulating compensated absences when the employees render services that increase their entitlement to future compensated absences. The annual leaves can be encashed at the time the employee leaves the Group on the basis of gross salary while no encashment is available for medical leaves. The employees of the Group are entitled to earned annual and medical leaves on basis of their service with the Group and in accordance with the Group policy.

As per the Group's leaves policy, employees are entitled to following earned leaves along with their maximum accumulation.

	Leaves entitlement per year	Maximum accumulation of compensated leaves
Service up to 14 years	15	30
Service from 15 to 21 years	21	42
Service of 22 years or more	21	42

Provisions are made annually to cover the obligation for accumulating compensated absences based on actuarial valuation and are charged to consolidated statement of profit or loss. The most recent valuation was carried out as at December 31, 2023 using the Projected Unit Credit Method.

The amount recognised in the consolidated statement of financial position represents the present value of the defined benefit obligations. Actuarial gains and losses are charged to the consolidated statement of profit or loss immediately in the period when these occur.



Projected Unit Credit Method, using the following significant assumptions, has been used for valuation of accumulating compensated absences:

Discount rate per annum Expected rate of increase in salary level per annum Expected mortality rate

2023	2022
14.5% - 15.5%	14.50%
15.50%	14.50%
SLIC 2001-2005	SLIC 2001-2005
Setback 1 Year	Setback 1 Year

### 4.9 Stores and spares

Stores and spares are valued at moving weighted average cost except for items in transit which are stated at invoice value plus other charges paid thereon till the reporting date. For items which are slow-moving and/or identified as obsolete, adequate provision is made for any excess book value over estimated realisable value on a regular basis. The Group reviews the carrying amount of stores and spares on a regular basis and provision is made for obsolescence.

### 4.10 Stock-in-trade

Stock of raw materials (except for those in transit), work-in-process and finished goods are valued principally at the lower of weighted average cost and net realisable value ('NRV'). Stock of packing material is valued principally at moving average cost. Cost of work-in-process and finished goods comprises cost of direct materials, labour and related production overheads (based on normal operating capacity). It excludes borrowing cost.

Materials in transit are stated at cost comprising invoice value plus other charges paid thereon.

Net realisable value is determined on the basis of estimated selling price of the product in the ordinary course of business less estimated costs of completion and the estimated costs necessary to make the sale.

If the expected net realisable value is lower than the carrying amount, a write-down is recognised for the amount by which the carrying amount exceeds its net realisable value. Provision is made in the consolidated financial statements for obsolete and slow moving stock-in-trade based on management estimate.

### 4.11 Investments

Investments intended to be held for less than twelve months from the statement of financial position date or to be sold to raise operating capital, are included in current assets, all other investments are classified as non-current. Management determines the appropriate classification of its investments at the time of the purchase and re-evaluates such designation on a regular basis.

### 4.11.1 Investments in equity instruments of associates and joint ventures

Investments in equity instruments of associates and joint ventures are accounted for using the equity method of accounting as referred to in note 4.1 (d).

### 4.12 Financial assets

### 4.12.1 Classification

The Group classifies its financial assets other than investments in subsidiaries in the following measurement categories:

- those to be measured subsequently at fair value [either through other comprehensive income ('OCI') or through profit or loss]; and
- those to be measured at amortised cost.

The classification depends on the Group's business model for managing the financial assets and the contractual terms of the cash flows.

For assets measured at fair value, gains and losses will either be recorded in profit or loss or OCI. For investments in equity instruments that are not held for trading, this will depend on whether the Group has made an irrevocable election at the time of initial recognition to account for the equity investment at fair value through other comprehensive income.

The Group reclassifies debt investments when and only when its business model for managing those assets changes.

### 4.12.2 Recognition and derecognition

Regular way purchases and sales of financial assets are recognised on trade date, being the date on which the Group commits to purchase or sell the asset. Financial assets are derecognised when the rights to receive cash flows from the financial assets have expired or have been transferred and the Group has transferred substantially all the risks and rewards of ownership.

### 4.12.3 Measurement

At initial recognition, the Group measures a financial asset at its fair value plus, in the case of a financial asset not at fair value through profit or loss (FVPL), transaction costs that are directly attributable to the acquisition of the financial asset. Transaction costs of financial assets carried at FVPL are expensed in profit or loss.

Financial assets with embedded derivatives are considered in their entirety when determining whether their cash flows are solely payments of principal and interest.

### **Debt instruments**

Subsequent measurement of debt instruments depends on the Group's business model for managing the asset and the cash flow characteristics of the asset. There are three measurement categories into which the Group classifies its debt instruments:

- i) Amortised cost: Assets that are held for collection of contractual cash flows, where those cash flows represent solely payments of principal and interest, are measured at amortised cost. Interest income from these financial assets is included in other income using the effective interest rate method. Any gain or loss arising on derecognition is recognised directly in profit or loss. Impairment losses are presented as a separate line item in the consolidated statement of profit or loss.
- ii) FVOCI: Assets that are held for collection of contractual cash flows and for selling the financial assets, where the assets' cash flows represent solely payments of principal and interest, are measured at FVOCI. Movements in the carrying amount are taken through OCI, except for the recognition of impairment gains or losses, interest income and foreign exchange gains and losses, which are recognised in profit or loss. When the financial asset is derecognised, the cumulative gain or loss previously recognised in OCI is reclassified from equity to profit or loss. Interest income from these financial assets is included in other income using the effective interest rate method. Impairment expenses are presented as a separate line item in the consolidated statement of profit or loss.
- iii) FVPL: Assets that do not meet the criteria for amortised cost or FVOCI are measured at FVPL. A gain or loss on a debt investment that is subsequently measured at FVPL is recognised in profit or loss in the period in which it arises.

### **Equity instruments**

The Group subsequently measures all equity investments at fair value other than investments in associates and joint ventures. Where the Group's management has elected to present fair value gains and losses on equity investments in OCI, there is no subsequent reclassification of fair value gains and losses to profit or loss following the derecognition of the investment. Dividends from such investments continue to be recognised in profit or loss as other income when the Group's right to receive payments is established.



Changes in the fair value of financial assets at FVPL are recognised in the consolidated statement of profit or loss. Impairment losses (and reversal of impairment losses) on equity investments measured at FVOCI are not reported separately from other changes in fair value.

### 4.13 Impairment of financial assets other than investment in equity instruments

The Group assesses on a forward-looking basis, the expected credit losses ('ECL') associated with its financial assets. The impairment methodology applied depends on whether there has been a significant increase in credit risk. For trade debts and contract assets, the Group applies IFRS 9 simplified approach to measure the ECL ('loss allowance') which uses a life time expected loss allowance to be recognised from initial recognition, while general 3-stage approach is applied for deposits, loans, other receivables, short term investments and bank balances i.e. to measure ECL through loss allowance at an amount equal to 12-month ECL if credit risk on a financial instrument or a group of financial instruments has not increased significantly since initial recognition.

Following are the financial assets that are subject to the ECL model:

- Trade debts;
- Loans, deposits and other receivables;
- Long term security deposits and loans;
- Bank balances; and
- Short term investments.

The measurement of expected credit losses is a function of the probability of default, loss given default (i.e. the magnitude of the loss if there is a default) and the exposure at default. The assessment of the probability of default and loss given default is based on historical data adjusted by forward-looking information (adjusted for factors that are specific to the counterparty, general economic conditions and an assessment of both the current as well as the forecast direction of conditions at the reporting date, including time value of money where appropriate). As for the exposure at default for financial assets, this is represented by the assets' gross carrying amount at the reporting date. Loss allowances are forward looking, based on 12 month expected credit losses where there has not been a significant increase in credit risk rating, otherwise allowances are based on lifetime expected losses. The Group considers that a financial asset is in default when a contractual payment is 90 days past due. The definition is based on the Group's internal credit risk management policy.

The measurement of ECL reflects:

- an unbiased and probability-weighted amount that is determined by evaluating a range of possible outcomes;
- the time value of money; and
- reasonable and supportable information that is available at the reporting date about past events, current conditions and forecasts of future economic conditions.

The Group recognizes an impairment gain or loss in the statement of profit or loss for financial assets with a corresponding adjustment to their carrying amount through a loss allowance account.

The Group writes off financial assets, in whole or in part, when it has exhausted all practical recovery efforts and has concluded that there is no reasonable expectation of recovery. The assessment of no reasonable expectation of recovery is based on unavailability of debtor's sources of income or assets to generate sufficient future cash flows to repay the amount. The Group may write-off financial assets that are still subject to enforcement activity. Subsequent recoveries of amounts previously written off will result in impairment gains.

### 4.14 Financial liabilities

All financial liabilities are recognized at the time when the Group becomes a party to the contractual provisions of the instrument. Financial liabilities at amortised cost are initially measured at fair value less transaction costs. Financial liabilities at fair value through profit or loss are initially recognised at fair value and transaction costs are expensed in profit or loss.

Financial liabilities, other than those at fair value through profit or loss, are subsequently measured at amortised cost using the effective yield method. Gains and losses are recognised in the consolidated statement of profit or loss, when the liabilities are derecognised, as well as through effective interest rate amortization process.

A financial liability is derecognized when the obligation under the liability is discharged or cancelled or expired. Where an existing financial liability is replaced by another from the same lender on substantially different terms, or the terms of an existing liability are substantially modified, such an exchange or modification is treated as a derecognition of the original liability and the recognition of a new liability, and the difference in respective carrying amounts is recognized in the consolidated statement of profit or loss.

### 4.15 Offsetting of financial assets and liabilities

Financial assets and liabilities are offset and the net amount is reported in the consolidated financial statements only when there is a legally enforceable right to set off the recognised amount and the Group intends either to settle on a net basis or to realize the assets and to settle the liabilities simultaneously.

### 4.16 Trade debts and other receivables

Trade debts and other receivables are recognised initially at the amount of consideration that is unconditional, unless they contain significant financing component in which case such are recognised at fair value. The Group holds the trade debts with the objective of collecting the contractual cash flows and therefore measures the trade debts subsequently at amortised cost using the effective interest rate method, less loss allowance.

### 4.17 Cash and cash equivalents

For the purpose of presentation in the statement of cash flows, cash and cash equivalents includes cash on hand, deposits held at call with financial institutions, other short-term, highly liquid investments with original maturities of three months or less that are readily convertible to known amounts of cash and which are subject to an insignificant risk of changes in value, short term borrowings and bank overdrafts. Bank overdrafts and short term borrowings are shown within borrowings in current liabilities in the statement of financial position.

### 4.18 Borrowings

Borrowings are recognised initially at fair value (proceeds received), net of transaction costs incurred. Borrowings are subsequently accounted at amortised cost; any difference between the proceeds (net of transaction costs) and the redemption value is recognised in the consolidated statement of profit or loss over the period of the borrowings using the effective interest method.

Fees paid on the establishment of loan facilities are recognised as transaction costs of the loan to the extent that it is probable that some or all of the facility will be drawn down. In this case, the fee is deferred until the draw-down occurs. To the extent there is no evidence that it is probable that some or all of the facility will be drawn down, the fee is capitalised as a pre-payment for liquidity services and amortised over the period of the facility to which it relates.

Borrowings are classified as current liabilities unless the Group has an unconditional right to defer settlement of the liability for at least twelve months after the statement of financial position date.

Borrowings are removed from the consolidated statement of financial position when the obligation specified in the contract is discharged, cancelled or expired. The difference between the carrying amount of a financial liability that has been extinguished or transferred to another party and the consideration paid, including any non-cash assets transferred or liabilities assumed, is recognised in consolidated statement of profit or loss as other income or finance costs.

Where the terms of a financial liability are renegotiated and the entity issues equity instruments to a creditor to extinguish all or part of the liability (debt for equity swap), a gain or loss is recognised in profit or loss, which is measured as the difference between the carrying amount of the financial liability and the fair value of the equity instruments issued.

Borrowings are classified as current liabilities unless the Group has an unconditional right to defer settlement of the liability for at least 12 months after the reporting period.



### 4.19 Trade and other payables

Trade and other payables are obligations to pay for goods or services that have been acquired in the ordinary course of business from suppliers. Trade and other payables are classified as current liabilities if payment is due within one year or less (or in the normal operating cycle of the business if longer).

Trade and other payables are recognised initially at fair value and subsequently measured at amortised cost using the effective interest method.

### 4.20 Revenue recognition

Revenue is recognised when or as performance obligations are satisfied by transferring control of a promised good or service to a customer, and control either transfers over time or at a point in time. Revenue is measured at fair value of the consideration received or receivable, excluding discounts, commissions and government levies. Revenue is recognised upon satisfaction of performance obligations and specific criteria has been met for each of the Group's activities as described below:

- (i) Sales revenue is recognised when or as performance obligations are satisfied by transferring control of a promised good or service to a customer. In case of local sales, revenue is recognized at the time of delivery of goods to the customer. In case of export sales, revenue is recognized at the time of delivery of goods at the port of destination.
  - No significant element of financing is deemed present as the sales are generally made with a credit term of 30 days, which is consistent with market practice. The Group has no obligation to repair or replace faulty products.
- (ii) License fee from operating leases/license is recognized as stated in note 4.6(2). When the Group provides incentives to its tenants, the cost of incentives is recognized over the lease/license term, on a straight-line basis, as a reduction of rental income.
- (iii) Service and management charges are recognized in the period in which the services are rendered. When the Group is acting as an agent, the commission rather than gross income is recorded as revenue.
- (iv) Ancillary and marketing income is recognized when the event is performed.
- (v) Returns on bank deposits are accrued on a time proportion basis by reference to the principal outstanding amount and the applicable rate of return.
- (vi Dividend income from investments is recognised when the Group's right to receive the payment has been established; and
- (vii) Rental income arising from investment properties is recognized as stated in note 4.6(2).

### 4.21 Foreign currency transactions and translation

### a) Functional and presentation currency

Items included in the consolidated financial statements of the each of the Group's entities are measured using the currency of the primary economic environment in which the entity operates (the 'functional currency'). The consolidated financial statements are presented in Pakistani Rupees ('Rupees' or 'Rs'), which is the Group's functional and presentation currency.

### b) Transactions and balances

Foreign currency transactions are translated into the functional currency using the exchange rates at the dates of the transactions. Foreign exchange gains and losses resulting from the settlement of such transactions, and from the translation of monetary assets and liabilities denominated in foreign currencies at year end exchange rates, are generally recognised in profit or loss.

Foreign exchange gains and losses that relate to borrowings are presented in the statement of profit or loss, within finance costs. All other foreign exchange gains and losses are presented in the statement of profit or loss on a net basis within other gains/(losses).

Non-monetary items that are measured at fair value in a foreign currency are translated using the exchange rates at the date when the fair value was determined. Translation differences on assets and liabilities carried at fair value are reported as part of the fair value gain or loss. For example, translation differences on non-monetary assets and liabilities such as equities held at fair value through profit or loss are recognised in profit or loss as part of the fair value gain or loss, and translation differences on non-monetary assets such as equities classified as at fair value through other comprehensive income are recognised in other comprehensive income.

# c) Group companies

The results and financial position of all the group entities (none of which has the currency of a hyper-inflationary economy) that have a functional currency different from the presentation currency are translated into the presentation currency as follows:

- (i) assets and liabilities for each consolidated statement of financial position item presented are translated at the closing rate at the date of that consolidated statement of financial position;
- (ii) income and expenses for each item of consolidated statement of profit or loss are translated at average exchange rates (unless this average is not a reasonable approximation of the cumulative effect of the rates prevailing on the transaction dates, in which case income and expenses are translated at the rate on the dates of the transactions); and
- (iii) all resulting exchange differences are recognised in consolidated other comprehensive income.

Goodwill and fair value adjustments arising on the acquisition of a foreign entity are treated as assets and liabilities of the foreign entity and translated at the closing rate. Exchange differences arising are recognised in consolidated other comprehensive income.

# 4.22 Borrowing costs

General and specific borrowing costs directly attributable to the acquisition, construction or production of qualifying assets, which are assets that necessarily take a substantial period of time to get ready for their intended use or sale, are added to the cost of those assets, until such time as the assets are substantially ready for their intended use or sale. Qualifying assets are assets that necessarily take a substantial time to get ready for their intended use or sale.

Investment income earned on the temporary investment of specific borrowings pending their expenditure on qualifying assets is deducted from the borrowing costs eligible for capitalisation.

All other borrowing/finance costs are recognised in consolidated statement profit or loss in the period in which they are incurred.

# 4.23 Dividend and appropriation to reserves

Dividend distribution to the members and appropriations to reserves are recognised in the financial statements in the period in which these are approved.

# 4.24 Compound financial instruments

Compound financial instruments issued by the Group represent preference shares/convertible stock that can be converted into ordinary shares or can be settled in cash.

The liability component of a compound financial instrument is recognised initially at the fair value of a similar liability that does not have an equity conversion option. The equity component is recognised initially at the difference between the fair value of the compound financial instrument as a whole and the fair value of the liability component. Any directly attributable transaction costs are allocated to the liability and equity components in proportion to their initial carrying amounts.

Subsequent to initial recognition, the liability component of a compound financial instrument is measured at amortised cost using the effective interest method. The equity component of a compound financial instrument is not remeasured subsequent to initial recognition.



# 4.25 Segment reporting

Segment reporting is based on the operating (business) segments of the Group. An operating segment is a component of the Group that engages in business activities from which it may earn revenues and incur expenses, including revenues and expenses that relate to transactions with any of the Group's other components. An operating segment's operating results are reviewed regularly by the Chief Operating Decision Makers ('the CODMs') to make decisions about resources to be allocated to the segment and assess its performance, and for which discrete financial information is available. The CODM, who is responsible for allocating resources and assessing performance of the operating segments, has been identified as the Board of Directors of the Parent Company.

Segment results that are reported to the CODMs include items directly attributable to a segment as well as those that can be allocated on a reasonable basis. Unallocated items comprise mainly corporate assets, income tax assets, liabilities and related income and expenses. Segment capital expenditure is the total cost incurred during the year to acquire property, plant and equipment and investment property.

The business segments are engaged in providing products or services which are subject to risks and rewards which differ from the risk and rewards of other segments.

The Group's strategic steering committee, consisting of the Board of Directors of the Parent Company, examines the Group's performance, both from a product and geographic perspective, and has identified the following reportable segments of its business:

Types of Segments	Nature of business
Packaging	Manufacture and market packing products
Consumer Products	Manufacture and market consumer/tissue products
Ink	Manufacture and market industrial and commercial ink products
Real Estate	Construction and development of real estate
Paper and Board	Manufacture and market paper and board products
Plastic	Manufacture and market biaxially oriented polypropylene (BoPP) film and cast polypropylene (CPP) films
Pharmaceutical Products	Manufacture, sale and trading of pharmaceutical and related products
Corn Starch Products	Manufacture and sale of corn based starch products, its derivatives, by-products and trading of corn
Unallocated	Workshop and other general business

#### 4.26 Provisions

Provisions for legal claims and make good obligations are recognised when the Group has a present legal or constructive obligation as a result of past events, it is probable that an outflow of resources will be required to settle the obligation, and the amount can be reliably estimated.

Provisions are not recognised for future operating losses. Where there are a number of similar obligations, the likelihood that an outflow will be required in settlement is determined by considering the class of obligations as a whole. A provision is recognised even if the likelihood of an outflow with respect to any one item included in the same class of obligations may be small.

Provisions are measured at the present value of management's best estimate of the expenditure required to settle the present obligation at the end of the reporting period. The discount rate used to determine the present value is a pre-tax rate that reflects current market assessments of the time value of money and the risks specific to the liability. The increase in the provision due to the passage of time is recognised as interest expense.

# 4.27 Share capital

Ordinary shares are classified as equity and recognised at their face value. Incremental costs directly attributable to the issue of new shares are shown in equity as a deduction, net of tax, if any.

#### 4.28 Earnings per share

The Group presents basic and diluted earnings per share ('EPS') data for its ordinary shares.

Basic EPS is calculated by dividing:

- the profit attributable to owners of the Group, excluding any costs of servicing equity other than ordinary shares.
- by the weighted average number of ordinary shares outstanding during the financial year, adjusted for bonus elements in ordinary shares issued during the year and excluding treasury shares.

Diluted EPS adjusts the figures used in the determination of basic earnings per share to take into account:

- the after-income tax effect of interest and other financing costs associated with dilutive potential ordinary shares, and
- the weighted average number of additional ordinary shares that would have been outstanding assuming the conversion of all dilutive potential ordinary shares.

# 4.29 Contingent liabilities and assets

Contingent liability is disclosed when:

- there is a possible obligation that arises from past events and whose existence will be confirmed only by the occurrence or non-occurrence of one or more uncertain future events not wholly within the control of the Group; or
- there is present obligation that arises from past events but it is not probable that an outflow of resources embodying economic benefits will be required to settle the obligation or the amount of the obligation cannot be measured with sufficient reliability.

Contingent liabilities are not recognised. A contingent liability is disclosed unless the possibility of an outflow is remote.

Contingent asset is disclosed when an inflow of economic benefits is probable. Contingent assets are not recognised in the financial statements since this may result in recognition of income that may never be realised.

Contingent liabilities and assets are generally estimated using:

- The single most likely outcome; or
- A weighted average of all the possible outcomes (the 'expected value' method). This is likely to be the most appropriate method for a large population of similar claims, but can also be applied to a single obligation with various possible outcomes.

# 4.30 Contract asset and contract liability

A contract asset is recognised for the Group's right to consideration in exchange for goods or services that it has transferred to a customer. If the Group performs by transferring goods or services to a customer before the customer pays consideration or before payment is due, the Group presents the amount as a contract asset, excluding any amounts presented as a receivable.

A contract liability is recognised for the Group's obligation to transfer goods or services to a customer for which the Group has received consideration (or an amount of consideration is due) from the customer. If a customer pays consideration, or the Group has a right to an amount of consideration that is unconditional (i.e. a receivable), before the Group transfers a good or service to the customer, the entity shall present the contract as a contract liability when the payment is made or the payment is due (whichever is earlier).

#### 4.31 Finance income

Finance income comprises interest income on funds invested (financial assets), gain on disposal of financial assets and changes in fair value of investments. Interest income is recognized as it accrues in profit or loss, using effective interest method.



#### 4.32 Rounding of amounts

All amounts disclosed in the consolidated financial statements and notes have been rounded off to the nearest thousand Rupees unless otherwise stated.

# 5. Issued, subscribed and paid up share capital - ordinary share capital

2023	2022		2023	2022
(Number	of Shares)		(Rupees ir	thousand)
33,603,295	33,603,295	Ordinary shares of Rs 10 each fully paid in cash	336,033	336,033
		Ordinary shares of Rs 10 each issued for consideration other than cash		
148,780	148,780	(property, plant and equipment) Ordinary shares of Rs 10 each issued	1,488	1,488
5,000,000	5,000,000	against shares/convertible stock Ordinary shares of Rs 10 each	50,000	50,000
50,627,429	50,627,429	issued as bonus shares	506,274	506,274
89,379,504	89,379,504		893,795	893,795

**5.1** 26,707,201 (2022: 26,707,201) ordinary shares of the Parent Company are held by the Group's associate, IGI Investments (Private) Limited.

#### 6. Other reserves

Composition of other reserves is as follows:

	Note	2023	2022
Capital reserves		(Rupees ir	thousand)
- Share premium	6.1	3,766,738	3,766,738
- Exchange differences on translation of foreign operations	6.2	185,677	(172,535)
- FVOCI reserve	6.3	25,953,731	17,436,179
- Other reserves relating to associates and joint ventures	6.4	3,591,121	2,555,591
- Transaction with non-controlling interests	6.5	80,653	80,653
- Capital redemption reserve	6.6	1,615,000	1,615,000
		35,192,920	25,281,626
Revenue reserve			
- General reserve		22,810,333	21,310,333
		58,003,253	46,591,959

- **6.1** This reserve can be utilised by the Group only for the purposes specified in section 81 of the Act.
- **6.2** This represents exchange differences arising on translation of the foreign controlled entities that are recognised in other comprehensive income as described in note 4.21. The cumulative amount is reclassified to consolidated statement of profit or loss when the net investment is disposed off.
- **6.3** This represents the unrealized gain on remeasurement of investments at FVOCI and is not available for distribution.
- **6.4** This represents Group's share of net other comprehensive income of the associates and joint ventures. The amount shall be transferred to consolidated statement of profit or loss on subsequent reclassification.
- 6.5 This reserve is used to record the differences described in note 4.1 (e) which may arise as a result of transactions with non-controlling interests that do not result in a loss of control.
- 6.6 This reserve was created on account of redemption of 8.5 million preference shares/convertible stock of Rs 190 each in 2016 as per the requirements of section 85 of the repealed Companies Ordinance, 1984.

# 7. Equity portion of loan from shareholder of the Parent Company

8.

This represents equity portion of interest free loan from shareholder of the Parent Company. The loan was initially payable to the shareholder, however, it was assigned to Babar Ali Foundation ('BAF') on May 07, 2018. The entire amount of the outstanding balance of loan (debt portion) was repaid to BAF on December 31, 2021.

Long term finances			
Long term indices	Note	2023	2022
These are composed of:		(Rupees in	thousand)
- Local currency loans from financial institutions - secured			
- Long term finance facility I	8.1	-	1,679,431
- Long term finance facility II	8.2	1,500,000	1,500,000
- Long term finance facility III	8.3	1,050,000	200,000
- Long term finance facility IV	8.4	499,852	1,498,460
- Long term finance facility V	8.5	750,000	750,000
- Long term finance facility VI	8.6	1,400,000	900,000
- Long term finance facility VII	8.7	328,060	322,463
<ul> <li>Long term finance facility VIII</li> <li>Long term finance facility IX</li> </ul>	8.8 8.9	993,449	1,170,535
- Long term finance facility X - Long term finance facility X	8.10	333,333	250,000 1,000,000
- Long term finance facility XI	8.11	2,000,000	2,000,000
- Long term finance facility XII	8.12	3,000,000	3,000,000
- Long term finance facility XIII	8.13	2,000,000	-
- Long term finance facility XIV	8.14	2,000,000	_
- Long term finance facility XV	8.15	333,333	666,667
- Long term finance facility XVI	8.16	1,200,000	1,600,000
- Long term finance facility XVII	8.17	2,000,000	_
- Long term finance facility XVIII	8.18	4,331,076	2,498,519
- Long term finance facility XIX	8.19	700,000	800,000
- Long term finance facility XX	8.20	656,250	750,000
- Long term finance facility XXI	8.21	1,050,000	1,200,000
<ul> <li>Long term finance facility XXII</li> </ul>	8.22	900,000	900,000
<ul> <li>Long term finance facility XXIII</li> </ul>	8.23	3,200,000	-
<ul> <li>Long term finance facility XXIV</li> </ul>	8.24	600,000	1,000,000
- Long term finance facility XXV	8.25	1,250,000	1,750,000
- Long term finance facility XXVI	8.26	2,000,000	2,000,000
- Long term finance facility XXVII	8.27	2,000,000	2,000,000
- Long term finance facility XXVIII	8.28	894,758	924,938
- Long term finance facility XXIX	8.29	200,000	200,000
- Long term finance facility XXX	8.30 8.31	300,000 2,500,000	300,000
<ul> <li>Long term finance facility XXXI</li> <li>Long term finance facility XXXII</li> </ul>	8.32	333,333	666,667
- Long term finance facility XXXIII	8.33	-	493,920
- Long term finance facility XXXIIV	8.34	940,000	1,000,000
- Long term finance facility XXXV	8.35	150,403	160,775
- Long term finance facility XXXVI	8.36	2,493,666	1,189,672
- Long term finance facility XXXVII	8.37	3,393,390	32,168
- Long term finance facility XXXVIII	8.38	1,099,094	-,
- Long term finance facility XXXIX	8.39	994,000	_
- Long term finance facility XXXX	8.40	1,823,033	1,627,095
- Long term finance facility XXXXI	8.41	1,410,406	-
- Long term finance facility XXXXII	8.42	1,500,000	
		54,107,436	36,031,310
<ul> <li>Foreign currency loans from financial institutions - secure</li> </ul>			
- Term finance loan I	8.43	-	184,351
- Term finance loan II	8.44	-	18,195
		-	202,546
- Preference shares/convertible stock - unsecured	8.45	932,650	932,650
- Preference strates/convertible stock - disecuted	0.43	55,040,086	37,166,506
		55,040,000	57,100,500
Deferred government grant		(770,697)	(1,087,187)
		54,269,389	36,079,319
Current portion shown under current liabilities	17	(6,070,240)	(6,623,567)
•	8.46	48,199,149	29,455,752

# The summary of facilities obtained is as follows:

Long term finance facilities	Note	Markup/profit per annum	Profit payment	Number of instal- ments outstanding	Commencment date/ final repayment date*
- Long term finance facility I	8.1	6 months KIBOR	Semi-Annual	Settled	Settled
- Long term finance facility II	8.2	6 months KIBOR	Semi-Annual	8 Half Yearly	January-26
- Long term finance facility III	8.3	6 months KIBOR	Semi-Annual	7 Half Yearly	June-26
- Long term finance facility IV	8.4	6 months KIBOR	Semi-Annual	1 Half Yearly	February-24
- Long term finance facility V	8.5	6 months KIBOR	Semi-Annual	8 Half Yearly	February-25
- Long term finance facility VI	8.6	6 months KIBOR	Semi-Annual	2 Half Yearly	Grace period of 3 years from first draw down
- Long term finance facility VII	8.7	SBP rate	Quarterly	16 Quarterly	January-24
- Long term finance facility VIII	8.8	SBP rate + 0.47%	Semi-Annual	16 Half Yearly	January-25
- Long term finance facility IX	8.9	3 months KIBOR+0.1%	Quarterly	Settled	Settled
- Long term finance facility X	8.10	6 months KIBOR + 0.10%	Semi-Annual	1 Half Yearly	March-24
- Long term finance facility XI	8.11	6 months KIBOR	Semi-Annual	8 Half Yearly	September-24
- Long term finance facility XII	8.12	3 months KIBOR	Quarterly	12 Quarterly	August-24
- Long term finance facility XIII	8.13	6 months KIBOR	Quarterly	16 Quarterly	June-25
- Long term finance facility XIV	8.14	6 months KIBOR	Quarterly	16 Quarterly	July-25
- Long term finance facility XV	8.15	6 months KIBOR + 0.20%	Quarterly	2 Half Yearly	September-24
- Long term finance facility XVI	8.16	6 months KIBOR + 0.10%	Semi-Annual	6 Half Yearly	September-26
- Long term finance facility XVII	8.17	6 months KIBOR	Quarterly	10 Half Yearly	January-26
- Long term finance facility XVIII	8.18	SBP rate + 0.5%	Semi-Annual	16 Half Yearly	Grace period of 2 years from date of disbursements
- Long term finance facility XIX	8.19	6 months KIBOR	Quarterly	7 Half Yearly	January-27
- Long term finance facility XX	8.20	6 months KIBOR	Quarterly	7 Half Yearly	January-27
- Long term finance facility XXI	8.21	6 months KIBOR	Quarterly	7 Half Yearly	January-27
- Long term finance facility XXII	8.22	6 months KIBOR	Quarterly	8 Half Yearly	January-25
- Long term finance facility XXIII	8.23	6 months KIBOR	Semi-Annual	8 Half Yearly	April-25
- Long term finance facility XXIV	8.24	6 months KIBOR + 0.10%	Semi-Annual	3 Half Yearly	March-25
- Long term finance facility XXV	8.25	6 months KIBOR + 0.10%	Semi-Annual	5 Half Yearly	May-26
- Long term finance facility XXVI	8.26	6 months KIBOR	Quarterly	12 Quarterly	November-24
- Long term finance facility XXVII	8.27	6 months KIBOR	Semi-Annual	10 Half Yearly	April-24
- Long term finance facility XXVIII	8.28	SBP rate + 3%	Quarterly	16 Half Yearly	April-24
- Long term finance facility XXIX	8.29	SBP rate + 2%	Semi-Annual	16 Half Yearly	January-25
- Long term finance facility XXX	8.30	SBP rate + 4%	Quarterly	32 Quarterly	August-24
- Long term finance facility XXXI	8.31	6 months KIBOR	Semi-Annual	10 Half Yearly	July-26
- Long term finance facility XXXII	8.32	6 months KIBOR + 0.1%	Quarterly	4 Quarterly	November-24
- Long term finance facility XXXIII	8.33	3 months KIBOR + 0.15%	Quarterly	Settled	Settled
- Long term finance facility XXXIV	8.34	3 months KIBOR + 0.75%	Quarterly	10 Half Yearly	December-28
- Long term finance facility XXXV	8.35	SBP rate + 0.75%	Quarterly	30 Quarterly	April-31
- Long term finance facility XXXVI	8.36	SBP rate + 1.4%			October-24
- Long term finance facility XXXVII	8.37	3 months KIBOR + 0.45%	Quarterly Quarterly	32 Quarterly 32 Quarterly	December-24
- Long term finance facility XXXVIII	8.38	3 months KIBOR + 0.43%		32 Quarterly	October-24
,			Quarterly	ŕ	
- Long term finance facility XXXIX	8.39	3 months KIBOR + 0.75%	Semi-Annual	10 Half Yearly	March-26
- Long term finance facility XXXX	8.40	6 months KIBOR	Semi-Annual	8 Half Yearly	February-26
- Long term finance facility XXXXI	8.41	6 months KIBOR + 0.15%	Semi-Annual	6 Half Yearly	September-25
- Long term finance facility XXXXII	8.42	6 months KIBOR + 0.10%	Semi-Annual	8 Half Yearly	April-26

 $<sup>^{\</sup>star}$  where repayments are yet to start, commencement month has been mentioned.

# 8.1 Long term finance facility I

The loan is secured to the extent of Rs 7,800 million against the following:

- First pari passu over all present and future movable fixed assets of the Real Estate segment including but not limited to plant, machinery, equipment, fixtures and other installations and such movables of whatsoever nature installed or to be installed at the premises of the Real Estate segment located anywhere in Pakistan.
- First pari passu charge on all that piece and parcel of property owned by the Parent Company, measuring 119 kanals 15 marlas and 62.25 Sq. fts in aggregate, situated at Moza Amar Saddhu, Tehsil/District Lahore together with all present and future construction thereon, and present & future fixtures and fittings attached thereto, that are presently and/or in future the property of the Parent Company.

# 8.2 Long term finance facility II

The loan is secured to the extent of Rs 2,000 million against the following:

- First pari passu over all present and future movable fixed assets (both imported and local components) of the Real Estate segment including but not limited to plant, machinery, equipment, fixtures and other installations and such movables of whatsoever nature installed or to be installed at the premises of the Real Estate segment located anywhere in Pakistan.
- First pari passu charge on all that piece and parcel of property owned by the Parent Company, measuring 127 kanals 28 marlas and 283.25 Sq. fts in aggregate, situated at Moza Amer Sidhu, Tehsil/District Lahore together with all present and future construction thereon, and present & future fixtures and fittings attached thereto, that are presently and/or in future the property of the Parent Company.

# 8.3 Long term finance facility III

The loan is secured to the extent of Rs 7,800 million against the following:

- First pari passu over all present and future movable fixed assets of the Real Estate segment including but not limited to plant, machinery, equipment, fixtures and other installations and such movables of whatsoever nature installed or to be installed at the premises of the Real Estate segment located anywhere in Pakistan.
- First pari passu charge on all that piece and parcel of property owned by the Parent Company, measuring 119 kanals 15 marlas and 62.25 Sq. fts in aggregate, situated at Moza Amer Sidhu, Tehsil/District Lahore together with all present and future construction thereon, and present & future fixtures and fittings attached thereto, that are presently and/or in future the property of the Parent Company.

# 8.4 Long term finance facility IV

The loan is secured to the extent of Rs 4,666.67 million against the following:

- First pari passu charge over all present and future movable fixed assets of the Real Estate segment including but not limited to plant, machinery, equipment, machinery in transit, tools, spares, fittings and fixtures and other installations installed or to be installed, stored and kept at the premises of customer located anywhere in Pakistan.
- First pari passu charge on all that piece and parcel of property owned by the Parent Company, measuring 119 kanals 15 marlas and 62.25 Sq. fts in aggregate, situated at Moza Amer Sidhu, Tehsil/District Lahore together with all present and future construction thereon, and present & future fixtures and fittings attached thereto, that are presently and/or in future the property of the Parent Company.



# 8.5 Long term finance facility V

The loan is secured to the extent of Rs 1,000 million against the following:

- First pari passu over all present and future movable fixed assets of the Real Estate segment including but not limited to plant, machinery, equipment, fixtures and other installations and such movables of whatsoever nature installed or to be installed at the premises of the Real Estate segment located anywhere in Pakistan.
- First pari passu charge on all that piece and parcel of property owned by the Parent Company, measuring 127 kanals 28 marlas and 283.25 Sq. fts in aggregate, situated at Moza Amer Sidhu, Tehsil/District Lahore together with all present and future construction thereon, and present & future fixtures and fittings attached thereto, that are presently and/or in future the property of the Parent Company.

# 8.6 Long term finance facility VI

The loan is secured to the extent of Rs 4,666.67 million against the following:

- First pari passu over all present and future movable fixed assets of the Real Estate segment including but not limited to plant, machinery, equipment, fixtures and other installations and such movables of whatsoever nature installed or to be installed at the premises of the Real Estate segment located anywhere in Pakistan.
- First pari passu charge on all that piece and parcel of property owned by the Parent Company, measuring 119 kanals 15 marlas and 62.25 Sq. fts in aggregate, situated at Moza Amer Sidhu, Tehsil/District Lahore together with all present and future construction thereon, and present & future fixtures and fittings attached thereto, that are presently and/or in future the property of the Parent Company.

#### 8.7 Long term finance facility VII

This loan has been obtained from Allied Bank Limited to meet Balancing, Modernising and Replacement (BMR) of their plant to increase its capacity and efficiency. It is secured by a joint pari passu charge over plant and machinery of Packaging segment and Paper and Board segment with 25% margin.

# 8.8 Long term finance facility VIII

This loan has been obtained from MCB Bank to meet Balancing, Modernising and Replacement (BMR) of their plant to increase its capacity and efficiency. The last repayment date of this loan is July 20, 2032. It is secured by a joint pari passu charge over plant and machinery of Packaging segment and Paper and Board segment with 25% margin.

# 8.9 Long term finance facility IX

This loan was obtained from MCB Islamic Bank Limited against diminishing musharaka agreement to meet the capital expenditure requirements already incurred by the Group from own sources. The loan has been fully repaid during the year. It was secured by a joint pari passu charge over plant and machinery of Packaging segment and Paper and Board segment with 25% margin.

# 8.10 Long term finance facility X

This loan has been obtained from Habib Bank Limited against diminishing musharaka agreement to meet the capital expenditure requirements already incurred by the Group from own sources. It is secured by a joint parri passu charge over plant and machinery of Packaging segment and Paper and Board segment with 25% margin.

#### 8.11 Long term finance facility XI

This loan has been obtained from Meezan Bank Limited against diminishing musharaka agreement for the purpose of re-profiling of statement of financial position. It is secured by a joint parri passu charge over plant and machinery of Packaging segment and Paper and Board segment with 25% margin.

# 8.12 Long term finance facility XII

This loan has been obtained from Faysal Bank Limited against diminishing musharaka agreement for the purpose of re-profiling of statement of financial position. It is secured by a joint parri passu charge over plant and machinery of Packaging segment and Paper and Board segment with 25% margin.

#### 8.13 Long term finance facility XIII

This loan has been obtained from Meezan Bank Limited against diminishing musharaka agreement for balance sheet re-profiling. It is secured by a joint parri passu charge over plant and machinery of Packaging segment and Paper and Board segment with 25% margin.

# 8.14 Long term finance facility XIV

This loan has been obtained from Meezan Bank Limited against diminishing musharaka agreement for balance sheet re-profiling. It is secured by a joint parri passu charge over plant and machinery of Packaging segment and Paper and Board segment with 25% margin.

# 8.15 Long term finance facility XV

This loan has been obtained from Allied Bank Limited for the purpose of re-profiling of statement of financial position and meeting capital expenditure requirements of the Group. It is secured by a joint pari passu charge over plant and machinery of Packaging segment and Paper and Board segment with 25% margin.

# 8.16 Long term finance facility XVI

This loan has been obtained from Allied Bank Limited for the purpose of re-profiling of statement of financial position and meeting capital expenditure requirements of the Group. It is secured by a joint pari passu charge over plant and machinery of Packaging segment and Paper and Board segment with 25% margin.

#### 8.17 Long term finance facility XVII

This loan has been obtained from Allied Bank Limited for the purpose of re-profiling of statement of financial position and meeting capital expenditure requirements of the Group. It is secured by a joint pari passu charge over plant and machinery of Packaging segment and Paper and Board segment with 25% margin.

# 8.18 Long term finance facility XVIII

This loan has been obtained from MCB Bank to meet Balancing, Modernising and Replacement (BMR) of their plant to increase its capacity and efficiency. The aggregate loan amount of this facility is Rs 5,000 million. There have been eight disbursements worth Rs 1,832.56 million in the financial year. It carries markup semi-annually at SBP rate plus 0.5% and six month KIBOR before the State Bank of Pakistan gives approval to a disbursement. If the LC's are not approved by SBP, the bank charges interest accordingly. This loan is repayable in 16 equal semi-annual installments in 10 years including a grace period of 2 years from the date of disbursement. It is secured by a joint pari passu charge over plant and machinery of Packaging segment and Paper and Board segment with 25% margin.

# 8.19 Long term finance facility XIX

This facility has been obtained from Allied Bank Limited to finance the acquisition of Tri-Pack Films Limited by the Group. The Facility is secured against pledge of Nestle Pakistan Limited's shares owned by the Group.

# 8.20 Long term finance facility XX

This facility has been obtained from Allied Bank Limited to finance equity investment in StarchPack (Private) Limited by the Group. The Facility is secured against pledge of Nestle Pakistan Limited's shares owned by the Group.

# 8.21 Long term finance facility XXI

This facility has been obtained from Allied Bank Limited to finance equity investment in Tri-Pack Films Limited by the Group through public offer. The Facility is secured against pledge of Nestle Pakistan Limited's shares owned by the Group.

# 8.22 Long term finance facility XXII

This facility has been obtained from Allied Bank Limited to finance equity investment in Hoechst Pakistan Limited (formerly Sanofi-Aventis Pakistan Limited) by the Group. The Facility is secured against pledge of Nestle Pakistan Limited's shares owned by the Group.

# 8.23 Long term finance facility XXIII

This facility has been obtained from Allied Bank Limited to finance equity investment in Hoechst Pakistan Limited (formerly Sanofi-Aventis Pakistan Limited) by the Group. The Facility is secured against pledge of Nestle Pakistan Limited's shares owned by the Group.

# 8.24 Long term finance facility XXIV

This facility has been obtained from Habib Bank Limited to finance the fixed capital expenditure requirements of the Group. The facility is secured against ranking charge on Plant & Machinery of the Consumer Product segment (excluding D-Tech Sanitary Napkins F5S and Amica Matrix 600mpm) with the collateral on this loan of Rs 2,000 million.

# 8.25 Long term finance facility XXV

This facility has been obtained from Habib Bank Limited to finance the fixed capital expenditure requirements of the Group. The Facility is secured against ranking charge on Plant & Machinery of the Consumer Product segment (excluding D-Tech Sanitary Napkins F5S and Amica Matrix 600mpm)) with the collateral on this loan of Rs 2,000 million.

# 8.26 Long term finance facility XXVI

This facility has been obtained from Faysal Bank Limited to finance the fixed capital expenditure requirements of the Group. The Facility is secured against ranking charge on Plant & Machinery of the Consumer Product segment (excluding D-Tech Sanitary Napkins F5S and Amica Matrix 600mpm) with 25% margin, the collateral for this loan is Rs 2,667 million.

# 8.27 Long term finance facility XXVII

This facility has been obtained from Meezan Bank Limited to finance the fixed capital expenditure requirements of the Group. The Facility is secured against ranking charge on Plant & Machinery of the Consumer Product segment (excluding D-Tech Sanitary Napkins F5S and Amica Matrix 600mpm) with 25% margin, the collateral for this loan is Rs 2,667 million.

# 8.28 Long term finance facility XXVIII

This facility has been obtained from Askari Bank Limited under State Bank of Pakistan's ('SBP') Refinance Scheme for Temporary Economic Refinance Facility ('TERF') obtained by the Group. The facility is secured against ranking charge on Plant & Machinery of the Consumer Product segment (excluding D-Tech Sanitary Napkins F5S and Amica Matrix 600mpm) with 25% margin, the collateral for this loan is Rs 1,267 million.

# 8.29 Long term finance facility XXIX

This facility has been obtained from Bank Islami Limited under State Bank of Pakistan's ('SBP') Refinance Scheme for Temporary Economic Refinance Facility ('TERF') obtained by the Group. The facility is secured against ranking charge on Plant & Machinery of the Consumer Product segment (excluding D-Tech Sanitary Napkins F5S and Amica Matrix 600mpm) and the collateral for this loan is Rs 378 million.

# 8.30 Long term finance facility XXX

This facility has been obtained from JS Bank Limited under State Bank of Pakistan's ('SBP') Refinance Scheme for Temporary Economic Refinance Facility ('TERF') obtained by the Group. The facility is secured against ranking charge on Plant & Machinery of the Consumer Product segment (excluding D-Tech Sanitary Napkins F5S and Amica Matrix 600mpm) and the collateral for this loan is Rs. 400 million.

# 8.31 Long term finance facility XXXI

This facility has been obtained from Allied Bank Limited to finance the fixed capital expenditure requirements of the Group. The Facility is secured against ranking charge on Plant & Machinery of the Consumer Product segment (excluding D-Tech Sanitary Napkins F5S and Amica Matrix 600mpm) with the collateral on this loan of Rs 2,500 million.

# 8.32 Long term finance facility XXXII

This loan has been obtained from MCB Bank Limited. The Facility has been secured against first pari passu hypothecation/mortgage charges on the Plastic segment's present and future fixed assets including but not limited to land, building, plant and machinery, equipment, furniture and fixtures etc.

# 8.33 Long term finance facility XXXIII

The Facility has been secured against first pari passu hypothecation/mortgage charges on the Plastic segment's present and future fixed assets including but not limited to land, building, plant and machinery, equipment, furniture and fixtures etc.

# 8.34 Long term finance facility XXXIV

This facility has been obtained from MCB Bank Limited. The facility has been secured against first pari passu hypothecation/mortgage charges on the Plastic segment's present and future fixed assets including but not limited to land, building, plant and machinery, equipment, furniture and fixtures etc.

#### 8.35 Long term finance facility XXXV

This represents a syndicate long term loan agreement under the Temporary Economic Refinance Facility by the State Bank of Pakistan. The facility has been secured against first pari passu hypothecation/mortgage charges on the Plastic segment's present and future fixed assets including but not limited to land, building, plant and machinery, equipment, furniture and fixtures etc.



#### 8.36 Long term finance facility XXXVI

This facility has been secured against first pari passu hypothecation / mortgage charges on the Plastic segment's present and future fixed assets including but not limited to land, building, plant, machinery and equipment.

# 8.37 Long term finance facility XXXVII

This facility has been secured against first pari passu hypothecation / mortgage charges on the Plastic segment's present and future fixed assets including but not limited to land, building, plant, machinery and equipment.

#### 8.38 Long term finance facility XXXVIII

This facility has been secured against first pari passu hypothecation / mortgage charges on the Plastic segment's present and future fixed assets including but not limited to land, building, plant, machinery and equipment.

# 8.39 Long term finance facility XXXIX

This facility has been secured against first pari passu hypothecation / mortgage charges on the Plastic segment's present and future fixed assets including but not limited to land, building, plant, machinery and equipment.

# 8.40 Long term finance facility XXXX

This loan has been obtained from Habib Bank Limited to finance the fixed capital expenditure of the Group. The facility is secured against land and building out of which land is owned by the Parent Company and leased to the Corn based starch products segment, and plant and machinery of the Corn based starch products segment.

# 8.41 Long term finance facility XXXXI

This loan is secured against registration of ranking charge over land and building, out of which land is owned by the Parent Company and leased to the Corn based starch products segment, and plant and machinery of the Corn-based starch products segment. This charge will be up-graded to joint pari passu charge before the financial closure of the Corn based starch products segment's project which is expected by the end of March 2024.

# 8.42 Long term finance facility XXXXII

This loan is secured against registration of ranking charge over land and building, out of which land is owned by the Parent Company and leased to the Corn based starch products segment, and building, plant and machinery of the Corn based starch products segment. This charge will be up-graded to joint pari passu charge before the financial closure of the Corn based starch products segment's project which is expected by the end of March 2024.

#### 8.43 Term finance loan I

This represented a term loan from First National Bank South Africa at a prime rate with a sixty month fixed repayment period, against the security of a portion of plant and machinery of the Packaging Segment located in South Africa. The Packaging segment has been disposed of during the year as referred to in note 46.

#### 8.44 Term finance loan II

This represented loan obtained from MCB Bank Limited, Sri Lanka and was repayable in bi-annual instalments within two years. The loan has been fully repaid during the year. The loan carried markup at Average Weighted Prime Lending Rate ('AWPLR') and is secured against plant and machinery and land and buildings of Group's Subsidiary namely Packages Lanka (Private) Limited.

#### 8.45 Preference shares/convertible stock - unsecured

During the year 2009, the Parent Company issued 10.00% local currency non-voting preference shares/convertible stock at the rate of Rs 190 per share amounting to USD 50 million equivalent to Rs 4,120.50 million under "Subscription Agreement" dated March 25, 2009 with International Finance Corporation ('IFC').

# Terms of redemption/conversion

Each holder of preference shares/convertible stock shall have a right to settle at any time, at the option of holder, either in the form of fixed number of ordinary shares, one ordinary share for one preference share/convertible stock, or cash. The Group may, on its discretion, refuse to purchase the preference shares/convertible stock offered to it for purchase in cash. In case of refusal by the Group, preference shareholders shall have the right to either retain the preference shares/convertible stock or to convert them into ordinary shares. The preference shares/convertible stock can be held till perpetuity if preference shareholders do not opt for the conversion or cash settlement.

#### Rate of return

The preference share/convertible stock holders have a preferred right of return at the rate of 10.00% per annum on a non-cumulative basis till the date of settlement of preference shares/convertible stock either in cash or ordinary shares. In case the amount of dividend paid to an ordinary shareholder exceeds that paid to a preference shareholder, the preference shareholders have the right to share the excess amount with the ordinary shareholders on an as-converted basis.

Preference shares/convertible stock are recognised in the consolidated statement of financial position as follows:

Note	2023	2022
	(Rupees in	thousand)
	1,555,500	1,555,500
	(16,628)	(16,628)
	1,538,872	1,538,872
	(606,222)	(606,222)
8	932,650	932,650
21	155,550	155,550
	8	(Rupees in 1,555,500 (16,628) 1,538,872 (606,222) 8 932,650

The fair value of the liability component of the preference shares/convertible stock is calculated by discounting cash flows at a rate of approximately 16.50% till perpetuity which represents the rate of similar instrument with no associated equity component. The residual amount, representing the value of the equity conversion component, is included in shareholders' equity as preference shares/convertible stock.

# 8.45.1 Transactions with preference shareholders

This represents the additional entitlement of the preference share holders. In addition to the preferred right of return at the rate of 10 percent per annum, either in cash or ordinary shares on a non-cumulative basis till the date of settlement of preference shares/convertible stock, the preference shareholders also have the right to share the excess amount with the ordinary shareholders on an as-converted basis in case the amount of dividend per share paid to an ordinary shareholder exceeds that paid to



a preference shareholder. Since ordinary dividend of Rs 27.50 per share was approved for the year ended December 31, 2022 (December 31, 2021: Rs 27.50 per share), which exceeded the preferred return for that year, the additional preference dividend to be paid to the preference shareholders has been distributed to the preference shareholders as participating dividend and charged directly to the equity.

# **8.46** The reconciliation of the carrying amount of long term finances is as follows:

Note	2023	2022
	(Rupees in	thousand)
Balance as at beginning of the year	36,079,319	21,001,174
Acquisition of TPFL	-	3,137,114
Disposal of FPCPL	(203,186)	-
Disbursements during the year	24,699,238	19,180,958
Repayments during the year	(6,806,894)	(5,627,046)
Exchange adjustment	25,824	(53,206)
	53,794,301	37,638,994
Discounting adjustment for recognition at		
fair value - deferred government grant	(132,829)	(1,790,385)
Unwinding of discount on liability	647,817	232,404
Transaction cost	(39,900)	(1,694)
Balance as at end of the year	54,269,389	36,079,319
Current portion shown under current liabilities	(6,070,240)	(6,623,567)
	48,199,149	29,455,752

# 9. Lease liabilities

The Group has obtained vehicles, plant and machinery, equipment, land and buildings on lease from different parties. Reconciliation of the carrying amount is as follows:

		Note	2023	2022
			(Rupees in	thousand)
	Opening balance		476,691	461,296
	Acquisition of TPFL - lease liability acquired		-	37,178
	Liability recognised during the year		265,965	98,694
	Remeasurement of lease liability		26,870	(24,870)
	Liability derecognised during the year		(5,412)	(12,412)
	Disposal of FPCPL		(347,026)	-
	Modification of lease liability		(166,554)	-
	Interest on lease liability	44	28,735	63,432
	Exchange rate effect		1,270	71,118
	Payments made during the year		(94,981)	(217,745)
	Closing balance		185,558	476,691
	Current portion shown under current liabilities	17	(45,251)	(196,902)
			140,307	279,789
9.1	Maturity analysis			
	Gross lease liabilities - minimum lease payments:			
	Not later than 1 year		104,833	257,021
	Later than 1 year but not later than 5 years		157,428	314,302
	,		262,261	571,323
	Future finance charge		(76,703)	(79,237)
	Present value of finance lease liabilities		185,558	476,691

# 10. Security deposits

These represent interest free security deposits from tenants and are repayable on cancellation / withdrawal of the license / lease agreement or on cessation of business with the Group. Gross value received from tenants as at December 31, 2023 is Rs 791.536 million (December 31, 2022: Rs 674.912 million). These have been carried at amortized cost using a market interest rate of 10% - 14% (2022: 10% - 14%) for a similar instrument. The gain on initial recognition is recognised as deferred income (note 11) and would spread over the license / lease term. These are not kept in a separate bank account as the Group can utilize the amount for any purpose in accordance with the agreements with tenants

teriarits.	Note	2023	2022
		(Rupees in	thousand)
Cumulative security deposits from tenants Less: cumulative income arising on initial recognition		791,536	674,912
deferred over the lease term		(316,354)	(304,011)
Security deposits recognized		475,182	370,901
Add: Expense/(Income) recognised in profit or loss on unwinding of present value adjustment			
- Prior years		50,019	126,399
- Adjustment of renewals and leavers		(27,182)	(119,688)
- For the year	44	56,671	43,308
		79,508	50,019
Less: current portion of rental security deposits	17	(88,108)	(25,611)
		466,582	395,309

#### 11. Deferred income

This represents advance received from a customer against installation of plant and machinery at the premises of the Group. The income is being recognised over the useful life of the plant and machinery capitalised. Reconciliation of the carrying amount is as follows:

	Note	2023	2022
		(Rupees in thousand)	
Opening balance		476,195	293,912
Recognised during the year		39,904	263,533
Transferred to consolidated statement of profit or loss	42	(102,187)	(81,250)
Closing balance		413,912	476,195
Income to be recognised in the following year			
classified under current liabilities	17	(72,417)	(96,026)
		341,495	380,169

#### 12. **Deferred government grant**

This represents deferred government grant recognised in respect of the benefit of below-market interest rate on the facilities availed as explained in note 8.

	Note	2023	2022
		(Rupees in thousand)	
Opening balance		1,378,055	280,253
Capitalised in capital work-in-progress		-	(26,712)
Deducted from borrowing cost		(48,327)	(17,086)
Recognition on acquisition of TPFL		-	149,223
Deferred grant recognised during the year		51,348	1,127,110
Credited to consolidated statement of profit or loss	42	(171,339)	(134,733)
Closing balance		1,209,737	1,378,055
Current portion shown under current liabilities	17	(225,908)	(182,568)
		983,829	1,195,487
	-		

There are no unfulfilled conditions or other contingencies attached to these grants.



# 13. Deferred taxation

The liability for deferred taxation comprises taxable/(deductible) temporary differences relating to:

	Note	2023	2022
Deferred tax liability		(Rupees in	thousand)
Accelerated tax depreciation		7,658,916	3,827,662
Fair value gain on acquisition of subsidiary		3,111,437	2,441,343
Investments in associates and joint ventures		351,094	340,000
Unrealised profit on stock-in-trade		17,356	-
Capital allowances for tax purposes		82,202	64,999
Intangible assets		44	96
Right-of-use assets		337,401	6,039
Defermed by accept		11,558,450	6,680,139
Deferred tax asset Unused tax losses	13.1 and 13.2	(022.004)	(022.204)
Unrealised profit on stock-in-trade	13.1 and 13.2	(933,294)	(933,294) (42,308)
Provision for slow moving stock and stores		(272,182)	(13,293)
Lease liabilities		(350,093)	(2,246)
Provision against GIDC		(204,793)	(2,210)
Provision for unfunded defined benefit plan		(=0 :,: 00)	(9,982)
Provision for accumulating compensated absences		(201,144)	(61,637)
Loss allowance on financial assets		(359,255)	(40,454)
Employee benefit obligations		-	(44,574)
Minimum tax available for carry forward	13.3	(903,402)	-
Long term advances - Staff credit balances		-	(18,376)
Others		(39,873)	(24,836)
		(3,264,036)	(1,191,000)
	13.5	8,294,414	5,489,139

- **13.1** The unabsorbed depreciation loss of Rs 3,218.255 million (2022: Rs 3,218.255 million) is available for set off against income of BSPPL under separate return for indefinite period, but not available under the group taxation model.
- **13.2** For the purpose of current taxation, unused tax losses available for carry forward to the Group are Rs 1,422.28 million (2022: Rs 1,422.28 million). The Group has not recognized any related deferred tax asset due to certain unsettled tax positions.
- 13.3 Deferred tax asset on tax credit represents minimum tax available for carry forward under section 113 of the Income Tax Ordinance, 2001 related to the Taxation Group as referred to in note 4.2. This tax credit has been recognised to the extent that the realisation of related tax benefits through future taxable profits of the Taxation Group is probable. These have been recognised on the basis of approved business plan.
- 13.4 Deferred tax is recoginsed for tax losses, minimum tax, alternative corporate tax and depreciation available for carry forward to the extent that realisation of the related tax benefit through future taxable profits, based on projections, is probable. As of reporting date, deferred tax asset amounting to Rs 29.928 million (2022: Rs. 16.23 million), in respect of minimum tax credits, has not been recognised in these financial statements
- **13.5** The gross movement in net deferred tax liability during the year is as follows:

	Note	2023	2022
		(Rupees ir	thousand)
Opening balance		5,489,139	2,267,881
Acquisition of HPL		3,111,437	-
Acquisition of TPFL		-	2,671,187
(Credited)/charged to consolidated statement			
of profit or loss	45	(725,429)	486,690
Charged to consolidated other comprehensive income		359,292	99,083
Exchange gain/(loss)		59,975	(35,702)
Closing balance		8,294,414	5,489,139

# 14. Long term advances

This represents contributions made by employees for purchase of the Group's vehicles. The vehicles are transferred to employees at the end of six years as per Group policy. The interest free long term advances have been carried at amortized cost using market interest rates ranging from 7.05% to 22.09% (2022: 7.05% to 17.04%) per annum to arrive at the present value. The reconciliation of the carrying amount is as follows:

		Note	2023	2022
			(Rupees in	thousand)
	Opening balance		240,209	185,250
	Additions during the year		145,435	133,475
	Deletions during the year		(66,946)	(43,646)
	Discounting adjustment	42	(73,580)	(49,000)
	Unwinding of finance cost of present value - net	44	31,699	14,130
	Closing balance		276,817	240,209
	Current portion shown under current liabilities	17	(27,824)	(24,805)
			248,993	215,404
15.	Employee benefit obligations			
	Funded			
	- Pension funds		796,011	659,590
	- Gratuity funds		1,176,333	934,771
		15.1	1,972,344	1,594,361
	Unfunded			
	- Staff gratuity	15.2	58,551	33,278
			2,030,895	1,627,639

# 15.1 Amounts recognised in consolidated statement of financial position

The amounts recognised in the consolidated statement of financial position are as follows:

	Pension fund		Gratuity fund	
	2023	2022	2023	2022
	(Rupees in	thousand)	(Rupees in	thousand)
Present value of defined benefit obligation Fair value of plan assets	957,563 (161,552)	886,150 (226,560)	2,806,652 (1,630,319)	1,741,313 (806,542)
Liability as at December 31	796,011	659,590	1,176,333	934,771

Pension fund

**Gratuity fund** 

# 15.1.1 Movement in net liability for employee benefit obligations

	2023	2022	2023	2022
	(Rupees in	thousand)	(Rupees in	thousand)
Net liability as at January 1	659,590	495,706	934,771	674,841
Acquisition of HPL	-	-	32,844	-
Acquisition of TPFL	-	39,370	-	43,928
Charged to consolidated statement				
of profit or loss	92,696	62,568	343,250	184,305
Net remeasurement for the year recorded				
in consolidated statement of				
comprehensive income ('OCI')	43,725	61,946	(13,063)	105,120
Contribution by the Group	-	-	(125,073)	(73,423)
Benefits due but not paid	-	-	489	-
Net transfers	-		3,115	
Net liability as at December 31	796,011	659,590	1,176,333	934,771



# 15.1.2 Movement in present value of defined benefit obligation

Present value of defined benefit obligation as at January 1 Acquisition of HPL Acquisition of TPFL Current Service cost Past Service cost Interest cost Benefits paid Benefits due but not paid Remeasurements: Actuarial (gains)/losses from change in
financial assumptions
Experience adjustments
Liability transferred to group companies Present value of defined benefit obligation as at December 31

Pensio	on fund	Gratuity fund		
2023	2022	2023	2022	
(Rupees ir	n thousand)	(Rupees in	thousand)	
886,150	792,827	1,741,313	1,326,858	
6,736 -	- 66,620	642,106 -	- 183,986	
-	-	181,973	102,803	
-	-	30,287	-	
118,498 (103,958)	94,981 (97,045)	329,336 (248,821)	170,017 (61,754)	
-	-	(489)	1,097	
27,959	22,538	(40,887)	9,242	
22,178	6,229	140,484	54,252	
50,137	28,767	99,597	63,494	
-	-	31,350	(45,188)	
957,563	886,150	2,806,652	1,741,313	

# 15.1.3 Movement in fair value of plan assets

Fair value as at January 1 Acquisition of HPL Acquisition of TPFL Interest income on plan assets Group contributions Benefits paid Benefits due but not paid Expected return on plan assets Return on plan assets Return on plan assets, excluding interest income
Plan assets transferred from related parties Remeasurement of plan assets
Fair value as at December 31

	Pension fund Gratu		ty fund	
	2023	2022	2023	2022
	(Rupees in	thousand)	(Rupees in	thousand)
	(226,560)	(297,121)	(806,542)	(652,017)
	(29,315)	_	(609,262)	-
		(27,250)	_	(144,490)
	(25,802)	(32,413)	(114,862)	(88,515)
	-	-	(125,073)	(70,853)
	126,537	97,045	251,182	62,344
	-	-	-	175
	-	-	(83,484)	-
	(6,412)	33,179	(77,448)	14,518
S	-	-	(30,510)	45,188
	-		(34,320)	27,108
	(161,552)	(226,560)	(1,630,319)	(806,542)

# 15.1.4 Risks faced by the Group on account of gratuity and pension funds

- (i) Final salary risk (linked to inflation risk) the risk that the final salary at the time of cessation of service is greater than the assumed salary. Since the benefit is calculated on the final salary (which will closely reflect inflation and other macroeconomic factors), the benefit amount increases as salary increases.
- (ii) Asset volatility Most assets are invested in risk free investments of 3, 5 or 10 year Pakistan investment bonds or treasury bills. However, investments in equity instruments is subject to adverse fluctuations as a result of change in the market price.
- (iii) **Discount rate fluctuation -** The plan liabilities are calculated using a discount rate set with reference to corporate bond yields. A decrease in corporate bond yields will increase plan liabilities, although this will be partially offset by an increase in the value of the current plans bond holdings.
- (iv) Investment risks The risk of the investment underperforming and not being sufficient to meet the liabilities. This risk is mitigated by closely monitoring the performance of investments.

(v) Risk of insufficiency of assets - This is managed by making regular contribution to the fund as per the trust deed.

# (vi) Demographic risks:

- Mortality risk the risk that the actual mortality experience is different than the assumed mortality.
   This effect is more pronounced in schemes where the age and service distribution is on the higher side.
- **Withdrawal risk** the risk of actual withdrawals experience is different from assumed withdrawal probability. The significance of the withdrawal risk varies with the age, service and the entitled benefits of the beneficiary.

# 15.1.5 Amounts recognised in the consolidated statement of profit or loss

Pension fund		Gratuity fund	
2023	2022	2023	2022
(Rupees in	n thousand)	(Rupees in	thousand)
-	-	181,973	102,803
-	-	30,287	-
118,498	94,981	329,336	170,017
(25,802)	(32,413)	(114,862)	(88,515)
-	-	(83,484)	-
92,696	62,568	343,250	184,305
	2023 (Rupees ir 118,498 (25,802)	2023 2022 (Rupees in thousand)  118,498 94,981 (25,802) (32,413)	2023 2022 2023 (Rupees in thousand) (Rupees in 181,973 30,287 118,498 94,981 329,336 (25,802) (32,413) (114,862) - (83,484)

# 15.1.6 Remeasurements charged to consolidated OCI

Pensio	on fund	Gratuity fund		
2023	2022	2023	2022	
(Rupees ir	thousand)	(Rupees in	thousand)	
27,959	22,538	(40,887)	9,242	
-	-	(892)	-	
22,178	6,229	140,484	54,252	
-	-	(34,320)	27,108	
(6,412)	33,179	(77,448)	14,518	
43,725	61,946	(13,063)	105,120	

#### 15.1.7 Plan assets

Plan assets are comprised as follows:

Debt instruments Shares and units of mutual funds Cash at banks Others

101.000	4.45.0.40	077.000	007.507
124,630	145,346	977,239	337,537
36,166	63,102	455,747	303,436
756	18,112	196,959	165,568
-		374	
161,552	226,560	1,630,319	806,541

# 15.2 Unfunded retirement benefits - staff gratuity

	ees in thousand)
Interest cost 9, Charge for the year 4, Payments made during the year (2, Actuarial gain	278 43,670 671 3,660 965 3,104 151) (608) 892) (3,437) 680 (13,111) 551 33,278

# 15.3 Sensitivity analysis

Year end sensitivity analysis on defined benefit obligation:

	2023		2022		
	Pension Fund	Gratuity Fund	Pension Fund	Gratuity Fund	
	(Rupees in	thousand)	(Rupees in	thousand)	
Discount rate + 100 bps Discount rate - 100 bps Salary growth rate + 100 bps Salary growth rate - 100 bps	899,704 1,022,752 1,031,452 857,947	5,223,384 5,998,053 6,000,692 5,323,587	829,300 944,862 953,210 812,325	3,664,470 4,271,657 4,271,938 3,659,254	

# 16. Accumulating compensated absences

This represents provision made to cover the obligation for accumulating compensated absences

	This represents provision made to cover the obligation for accumulating compensated absences			
	Note	2023	2022	
		(Rupees in	thousand)	
	Opening balance	470,408	378,686	
	Additions due to acquisition of TPFL Charged to consolidated statement of profit or loss 16.1	124,967	31,452 83,264	
		595,375	493,402	
	Payments made during the year	(32,315)	(22,994)	
	Closing balance 16.2	563,060	470,408	
16.1	Charge during the year			
	Current service cost	63,491	48,286	
	Interest cost	58,959	42,714	
	Experience loss/(gain)	4,399	(6,048)	
	Remeasurements during the year	(1,882)	(1,688)	
	Expense charged to the consolidated statement of profit or loss	124,967	83,264	
16.2	Movement in liability for accumulating compensated absences			
	Present value of obligation as at January 1	470,408	378,686	
	Additions due to acquisition of TPFL	-	31,452	
	Current service cost	63,491	48,286	
	Interest cost on defined benefit obligation	58,959	42,714	
	Benefits paid during the year	(38,402)	(23,826)	
	Remeasurement during the year	(1,882)	(1,688)	
	Experience losses/(gains)	4,399	(6,048)	
	Net liability transferred from related parties	6,087	832	
	Present value of obligation as at December 31	563,060	470,408	

		Note	2023	2022
			Accumulating abse	
			(Rupees in	thousand)
	Discount rate + 100 bps		468,107	389,719
	Discount rate - 100 bps		333,063	456,454
	Salary increases + 100 bps		504,703	456,421
	Salary increases - 100 bps		272,861	385,841
17.	Current portion of non-current liabilities	Mata	2023	2022
	•	Note	(Rupees in	
		0	0.070.040	0.000.507
	Current portion of long term finances	8	6,070,240	6,623,567
	Current portion of lease liabilities	9 14	45,251	196,902
	Current portion of long term advances	14	27,824	24,805
	Current portion of deferred government great	12	72,417 225,908	96,026 182,568
	Current portion of deferred government grant Current portion of rental security deposits	10	88,108	25,611
	Current portion of deferred capital grant	10	9,000	25,011
	ourient portion of deferred capital grant		6,538,748	7,149,479
			0,550,746	7,149,479
18.	Short term borrowings from financial institutions - secured	ı		
		40.4	00 770 740	05 457 067
	Running finances from financial institutions - secured	18.1	33,776,718	25,457,067
	Short term finances from financial institutions - secured	18.2	6,244,539	10,205,030
			40,021,257	35,662,097

#### 18.1 Running finances from financial institutions - secured

Short term running finances available from commercial banks under mark-up arrangements amount to Rs 64,210 million (2022: Rs 51,300 million). The rates of mark-up are based on KIBOR plus spread and range from 16.3% to 24.06% (2022: 8.22% to 17.36%) per annum or part thereof on the balances outstanding. In the event the Group fails to pay the balances on the expiry of the quarter, year or earlier demand, mark-up is to be computed at the rate 20% to 30% (2022: 20% to 22%) per annum or part thereof on the balances unpaid. The aggregate running finances are secured by hypothecation of stores, spares, stock-in-trade and trade debts of the Group.

#### 18.2 Short term finances from financial institutions - secured

Facilities for obtaining short term finances of Rs 27,910 million (2022: Rs 22,154 million) are available to the Group as a sub-limit of the running finance facilities referred to in note 18.1. The rates of markup are based on KIBOR plus spread ranging from 7.79% to 23.18% (2022: 7.79% to 17.10%) per annum or part thereof on the balances outstanding. The aggregate short term finances are secured by hypothecation of current assets of the Group including stores, spares, stock-in-trade and trade debts, and also pledge of Nestle Pakistan Limited's shares owned by the Group under a "Share Pledge Agreement".

# 18.3 Letters of credit and bank guarantees

Of the aggregate facilities of Rs 74,184 million (2022: Rs 25,400 million) for opening letters of credit (including Rs 16,100 million available to Group as sub-limit of the running finance facilities referred to in note 18.1) and Rs 7,362 million (2022: Rs 1,175 million) for guarantees, the amounts utilised at December 31, 2023 were Rs 17,948.39 million (2022: Rs 7,497.546 million) and Rs 3,048.77 million (2022: Rs 1,146.780 million) respectively. The facilities for guarantees are secured by second hypothecation charge over stores, spares, stock-in-trade and trade debts.



# 19. Trade and other payables

	Note	2023	2022
		(Rupees in	thousand)
Trade creditors Accrued liabilities	19.1 19.2, 19.3,	11,592,223	11,156,087
	19.4 & 19.5	8,364,976	6,841,790
Bills payable		3,348,689	418,578
Retention money payable		53,134	94,538
Sales tax withholding payable		299,790	168,272
Withholding income tax payable		48,550	51,572
Contract liabilities	19.6	1,025,587	1,111,300
Payable to retirement funds	19.7	59,160	53,352
Excise duty payable		47,475	-
Deposit from customers		54,078	52,241
Security deposits - interest free repayable			
on demand - unsecured		22,604	21,454
Rebate payable against export		-	27,712
Deposits - interest free repayable on demand	19.8	5,666	4,866
Profit payable on term finance certificate ('TFC')		1,387	1,387
Workers' profit participation fund	19.9	17,618	52,592
Workers' welfare fund	19.10	412,485	289,692
Others		137,950	518,147
		25,491,372	20,863,580

# **19.1** Trade creditors include amount due to related parties as follows:

Benda Lutz	5,793	4,765
PT Pardic Jaya Chemicals	-	268,695
DIC Asia Pacific Pte Limited	133,314	61,652
DIC Graphics (Thailand) Company Limited	969	27,645
DIC Graphics Corporation	-	18,149
DIC Malaysia SDN. BHD	4,705	27,029
DIC Corporation Tokyo	-	14,299
DIC Performance Resins Gmbh	-	-
DIC Lanka (Pvt) Ltd	-	-
Nantong DIC Color Company Limited	-	157,992
PT DIC Graphics	-	726
IGI General Insurance Limited	48,655	71,548
IGI Life Insurance Limited	5,231	14,598
IGI FSI (Private) Limited	-	1,202
Nivi Investment Pty Limited	-	6,031
Bopa Moruo Private Equity Fund 1 (RF) Pty	-	5,796
OmyaPack (Private) Limited	78,262	70,938
Sun Chemical AB	16,374	8,707
Sun Chemical AG	4,314	5,426
Sun Chemical N.V/S.A	25,717	8,196
Sun Chemical SA	104	4,742
Sun Chemical Group	740	_
S.C. Johnson & Son of Pakistan (Private) Limited	227,316	_
Ali Gohar & Co (Private) Limited	2,700	_
	554,194	778,136

**19.2** Accrued liabilities include amounts in respect of related parties as follows:

IGI Life Insurance Limited
IGI General Insurance Limited
IGI FSI (Private) Limited
Packages Foundation
Josef Meinrad Mueller

2023	2022
(Rupees in	thousand)
5,703 7,145 2,250	407 13,986 - 16,691 1,934
15,098	33,018

19.3 On August 13, 2020, the Honourable Supreme Court announced the order relating to the levy imposed under Gas Infrastructure Development Cess Act, 2015 whereby all arrears of Gas Infrastructure Development Cess ('GIDC') that have become due up to July 31, 2020 and have not been recovered so far shall be recovered from the gas consumers in twenty-four equal monthly instalments starting from August 01, 2020 without the component of late payment surcharge ('LPS') on the outstanding balance of GIDC. The LPS shall only become payable for the delays that may occur in the payment of any of the twenty-four instalments. Accrued liabilities include an amount of Rs 86.865 million (2022: Rs 86.865 million) in respect of GIDC prior to the promulgation date of GIDC Act, 2015 related to the paper and paperboard segment.

However, on September 18, 2020, the Group obtained a stay order from Honourable Lahore High Court ('LHC') against payment of this GIDC to Sui Northern Gas Pipelines Limited ('SNGPL') on the premise that the matter of the Group is still unresolved at the end of High Level Committee of SNGPL to be formed under Writ Petition No. 31491 of 2016. Therefore, till the time High Level Committee of SNGPL resolves the exact liability of the Group, SNGPL cannot recover the same from the Group. The matter was decided in the favor of the Group on June 17, 2021 by the LHC, while SNGPL filed a review petition against the decision.

The Honourable Lahore High Court ('LHC') disposed of the review petition by an order dated September 21, 2022 by stating the fact that High powered committee already constituted by Government of Pakistan is directed to be activated within a period of two months and thereafter, upon scrutiny and evaluation of the record and documents, the matter of recovery of Cess may commence as per recommendation and directions of the committee.

It also includes a provision of Rs 594.636 million (2022: Rs 594.636 million), in respect of GIDC provided by Plastic segment. During the previous year, the Plastic segment stopped making payments of installments as stay order has been obtained by the Group from Honorable High Court of Sindh.

**19.4** This includes provision amounting to Rs 400 million (2022: Rs 310 million) in respect of rent of land on lease from the Government of the Punjab ('GoPb') for the period from December 2015 to December 2023.

A portion of the land on which the Group's buildings are situated (note 25), measuring 231 kanals and 19 marlas, was leased out to the Group by GoPb from December 1955 till November 2015 after which the lease has not been renewed. During the year 2015, the Group approached the Board of Revenue ('BoR'), GoPb to renew the lease, however, adequate response was not received. On January 5, 2019, the Supreme Court of Pakistan ('Court'), summoned BoR, to which the BoR stated that the new policy of the GoPb is not to lease state land but to sell it through open auction. Consequently, the Group was directed to deposit Rs 500 million with the BoR as security to the payment of outstanding amount of rent to be determined, with such amount being adjustable against final amount of rent. The Group deposited such amount in compliance with the direction on January 10, 2019. The Court further directed Additional Advocate General, Punjab on January 16, 2019 that subject to the Court's approval, two surveyors be appointed for determination of rent based on industrial usage of the land for the period from December 2015 till date. The surveyors were appointed, who submitted their independent valuation reports to BoR and the Court. The matter is pending for further action as of the date of the authorization for issue of consolidated financial statements. Moreover, the Court has further decided that the land shall be sold as industrial land through an open auction with the Group getting the first right of refusal.



The management has, on the basis of assessment of fair value of the said portion of land by independent valuers, as appointed by the Court, and its understanding of the prevalent market terms relating to rent of such properties in the vicinity of the said portion of land, recognised an expense of Rs 90 million (2022: Rs 115.998 million) in respect of rent for the year ended December 31, 2023. The management is confident that the final amount of rent will be in congruence with the provision made in these consolidated financial statements, inter alia based on the fair value determined by the independent valuers and the relevant facts and circumstances.

Furthermore, the management also intends to acquire the title of the said portion of land when the open auction takes place and is confident that it will be able to meet the highest bid.

- **19.5** These include Rs 762.44 million (2022: Rs 566.34 million) levied through The Sindh Development and Maintenance of Infrastructure Cess Act, 2017, which superseded the previous levy under Sindh Finance Act, 1994. As per order dated September 1, 2021, the Honourable Supreme Court of Pakistan has directed the petitioners to provide 100% bank guarantees towards the Cess liability.
- **19.6** This represents contract liabilities of the Group towards various parties. Revenue recognized in the current year that was included in the contract liability balance at the beginning of the year amounts to Rs 992.495 million (2022: Rs 2.628 million).

# 19.7 Employees' provident and management staff pension fund related disclosure

All investments in collective investment schemes, listed equity, and listed debt securities out of provident fund and management staff pension fund (defined contribution plan) have been made in accordance with the provisions of Section 218 of the Act and the conditions specified thereunder as applicable at the time of making such investments. All fresh investments are now being made in accordance with the newly introduced Employees Contributory Funds (Investment in Listed Securities) Regulations, 2018.

**19.8** This represents amounts received from suppliers and truckers as per the respective agreements and kept in separate bank account maintained for that purpose as required under Section 217(2) of the Act. These deposits have not been utilized by the Group.

# 19.9 Workers' profit participation fund

The state of the s	Note	2023	2022
		(Rupees in thousand)	
Opening balance		52,592	924,437
Acquisition of HPL		43,253	-
Acquisition of TPFL		-	13,277
Refund claimed		2,774	947
Reversal of provision	19.9.1	-	(929,419)
Provision for the year	41	643,474	585,483
		742,093	594,725
Payments made during the year		(724,475)	(542,133)
Closing balance		17,618	52,592

19.9.1 Based on a legal opinion, the Group had reversed the provision in respect of WPPF provided on dividend income for the years from 2015 to 2019 on the basis that dividend income does not form part of 'profits' under section 2(d) of Sindh Companies Profits (Worker's Participation) Act, 2015 ('2015 Act') for the purposes of calculating liability of the Group under section 3(1)(b) of the 2015 Act.

Note

# 19.10 Workers' welfare fund

	11010
Opening balance Acquisition of HPL Acquisition of TPFL Reversal during the year Provision for the year	41
Payments made during the year Closing balance	

2023	2022
(Rupees in	thousand)
289,692	188,101
96,813	-
-	80,278
(18,244)	-
239,455	189,407
607,716	457,786
(195,231)	(168,094)
412,485	289,692

# 20. This includes dividend payable of Rs 225.731 million (2022: nil) to DIC Asia Pacific Pte. Limited, a related party.

21.	Accrued finance cost Note	2023	2022
		(Rupees in	thousand)
	Accrued mark-up/interest on:		
	- Long term finances from financial institutions	2,454,423	1,139,135
	- Preference shares/convertible stock 44	155,550	155,550
	- Short term borrowings from financial institutions	2,161,260	1,218,883
		4,771,233	2,513,568

# 22. Contingencies and commitments

# 22.1 Contingencies other than disclosed elsewhere, in respect of:

- (i) Claims against the Group by ex-employees not acknowledged as liabilities amounting to Rs 13 million (2022: Rs 11.620 million).
- (ii) Post dated cheque issued in favour of Commissioner Inland Revenue amounting to Rs 95.697 million (2022: nil) in respect of super tax liability for the tax year 2022.
- (iii) Letters of guarantee issued to various parties aggregating to Rs 6,714.221 million (2022: Rs 2,126.837 million).
- (vii) For contingencies relating to sales tax and income tax, refer to notes 34 and 35 respectively.

# 22.2 Commitments

- (i) Letters of credit and contracts for capital expenditure Rs 6,147.975 million (2022: Rs 5,559.52 million).
- (ii) Letters of credit and contracts other than for capital expenditure Rs 10,041.472 million (2022: Rs 4,792.232 million).

There are no commitments with related parties.

Note	2023	2022
	(Rupees in	thousand)
23.1 23.2 23.3	69,546,349 24,689,554 762,149	43,124,512 17,325,877 500,910 60,951,299
	23.1 23.2	(Rupees in 23.1 69,546,349 23.2 24,689,554

# 23.1 Operating fixed assets

						2	2023					
	Cost as at January 1, 2023	Exchange differences	Acquisition of HPL	Additions / (deletions)	Disposal of Subsidiary	Cost as at December 31, 2023	Accumulated depreciation as at January 1, 2023	Exchange differences	Depreciation charge / (deletions) for the year	Disposal of Subsidiary	Accumulated depreciation and impairment as at December 31, 2023	Book value as at December 31, 2023
						(Rupees	(Rupees in thousand)					
Freehold land - 23.1.1 and 23.1.2	858,658	125,839		28,256		1,012,753						1,012,753
Leasehold land - note 23.1.3	3,223,337	•	10,000,000		•	13,223,337	156,705	•	208,650	•	365,355	12,857,982
Buildings on freehold land	5,065,839	37,414	595,692	3,792,450		9,457,726	1,369,374	6,962	387,163		1,730,116	7,727,610
-		0		(33,669)	(				(33,383)			
Buildings on leasehold land - note 23.1.3	448,361	2,280	- 000 002 0	18,096	(73,369)	395,368	283,969		88,703	(60,146)	312,144	83,224
rialit alid illacilliely - ilote 20.1.4	32,020,000	322,301	2,703,022	(24,629)	(4,000,009)	04,233,334	19,000,013	170,040	4,506,169 (20,106)	(190,000,00)	21,440,203	42,010,331
Other equipment (computers, lab	0.078 604	100 77	400 607	1 400 475	(400 000)	A 720 000	1 045 040	20 406	070 901	(470 504)	0 440 746	0 647 469
פלמוטווופוו מווס סוופן סוווכפ פלמוטוופווו)	4,970,504	1,004	490,097	(17,569)	(199,202)	4,700,909	0,010,049	30,420	(14,286)	(176,271)	2,113,740	2,017,105
Furniture and fixtures	340,734	8,850	21,103	28,577	(83,718)	312,611	199,232	5,722	32,237	(51,469)	183,034	129,577
Vehicles	1,540,097	3,474	643,770	1,075,956	(74,062)	2,760,585	294,078	1,912	331,174	(58,786)	457,876	2,302,709
	67,082,333	577,162	14,460,884	19,626,396	(5,090,440)	96,148,883	23,957,820	243,288	5,980,394	(3,398,003)	26,602,534	69,546,349
	Į	ı	ı	ı	ı	2	2022	ı	ı	ı	ı	I
	200						Accumulated	H	Depreciation	-	Accumulated	Book value
	January 1, 2022	Exchange differences	Acquisition of TPFL	n Additions / (deletions)	s / Cost as at December is) 31, 2022		depreciation E) as at January dif	Exchange differences		Impairment charge a for the year a	depreciation and impairment as at December 31, 2022	as at December 31, 2022
						(Rupees	(Rupees in thousand)					
Freehold land	823,382	(95,151)		- 130,427					1		1	829,658
Leasehold land - note 23.1.3	144,926	3,411		0	- 3,223,337		78,012	72	78,621	•	156,705	3,066,632
Buildings on freehold land	3,809,448	(35,662)	1,307,100	0 371,462 (386,509)	462 5,065,839 509)		1,148,125	(5,916)	395,963 (168.798)		1,369,374	3,696,465
Buildings on leasehold land - note 23.1.3	442,815	•		- 5,4		448,361 20	264,364	,	14,546	5,059	283,969	164,392
Plant and machinery - note 23.1.4	35,041,151	147,537	9,449,864	∞	556 52,628,803		15,990,143	(260,242)	3,962,308	080,080	19,838,613	32,790,189
Other equipment (computers, lab				(792,405)	405)				(5/9,6/5)			
equipment and other office equipment)	2,500,950	(69,088)	77,599	ų, –	35,943 2,976,504 (68,900)		1,644,662	(61,810)	286,809 (59,830)	6,018	1,815,849	1,160,655
Furniture and fixtures	252,307	(52)	53,012			340,734 1!	153,887	(6,356)	39,470	12,871	199,232	141,502
									(640)			
Vehicles	942,584	673	6,792	2 856,530 (266,482)	530 1,540,097 482)		306,686	(2,432)	117,906 (133,986)	5,904	294,078	1,246,019
	43,957,563	(48,335)	13,969,367	7 10,718,910 (1,515,172)	910 67,082,333 172)	 	19,585,879	(336,684)	4,895,623 (902,929)	715,932	23,957,820	43,124,512
					\ \ \ \							

- 23.1.1 Land of the Group measuring 119 kanals, 15 marlas and 62.25 sq.ft situated at Lahore with a book value of Rs 6.149 million (2022: Rs 6.149 million) (the 'Mortgaged Security'), has been mortgaged under a first exclusive equitable charge of Rs 7,800 million (2022: Rs 7,800 million) in favour of MCB Bank Limited against a term finance facility of upto Rs 4,500 million (2022: Rs 4,500 million) and a running finance facility of upto Rs 2,000 million (2022: Rs 2,000 million) provided to Real estate segment by MCB Bank Limited under a tri-partite agreement between the Parent Company, MCB Bank Limited and the Real Estate segment. The Mortgaged Security has also been mortgaged under a first pari passu charge in favour of Allied Bank Limited against a term finance facility of upto Rs 4,667 million (2022: Rs 4,667 million) provided to Real Estate segment by Allied Bank Limited under a tri-partite agreement between the Parent Company, Allied Bank Limited and the Real Estate Segment.
- 23.1.2 Included within this owned land is a land measuring 25 acres situated in Kasur with a book value of Rs 72.356 million (2022: nil), rented out to Corn Starch segment for its industrial activities, which has been mortgaged in favour of Faysal Bank Limited and Meezan Bank Limited against term finance facilities of Rs 1,500 million each (2022: nil) and in favour of Habib Bank Limited against term finance facility of Rs 1,900 million (2022: Rs 1,900 million) provided to Corn Starch segment. This charge will be up-graded to joint pari passu charge in due course.
- **23.1.** Leasehold land comprises of lands situated in Karachi and Haripur which were obtained by the Group on lease and are being amortized over the term of 36.5 years to 81.3 years. The title of lands remains with the lessor at end of the lease term. However, leasehold lands have been included in property, plant and equipment in accordance with clarification issued by the Institute of Chartered Accountants of Pakistan through selected opinion.
- **23.1.4** Plant and machinery and Land and Buildings of Group's subsidiary namely PLL amounting to Rs 658.012 million (2022: Rs 658.012 million) has been encumbered as security against long term borrowings as disclosed in note 8.
- **23.1.5** The depreciation charge for the year has been allocated as follows:

	Note	2023	2022
		(Rupees in	thousand)
Cost of sales and services Administrative expenses Distribution and marketing costs	38 39 40	5,485,945 323,827 170,622 5,980,394	4,540,825 272,357 82,441 4,895,623
		0,000,001	

**23.1.6** Following are the particulars of the Group's immovable fixed assets:

Location	Usage of immovable property	Total area (in Acres)
Kot Radha Kishan Road,		
District Kasur, Punjab	Factory site and offices	239.73
Depalpur, Pakpatan Road,		
District Okara, Punjab	Purchase center for biomass fuel	13
Shahrah-e-Roomi, Lahore, Punjab	Plant site and administrative offices	107.702
Herdo Sehari, Kasur, Punjab	Administrative offices	35.18
Lakho Baryar, Kasur, Punjab	Administrative offices	82.67
148 Minuwangoda Road Ekala,		
Ja-Ela, 11350, Sri Lanka	Freehold land	7.65
Plot 23, Sector 22 Korangi Industrial		
Area, Karachi	Factory site and offices	23.76
Northwestern Industrial Zone,		
Port Qasim	Factory site	8

# 23.1.7 Sale of operating fixed assets

Detail of operating fixed assets sold during the year, having book value of Rs 500,000 and more, is as follows:

		2023				
Particulars of assets	Sold to	Cost	Book value	Sale proceeds	Gain / (loss) on sale	Mode of sale
			(Rupees II	n thousand)		
Vehicles	<b>Employees</b> Anis Ahmed	1,987	917	1,387	470	As per Group
						policy
	Mansoor Ahmed Mirza	1,766	1,052	1,035	(17)	- do -
	Mobin Javed	1,900	1,115	1,151	36	- do -
	Ahsan Riaz	1,335	1,135	1,142	7	- do -
	Usman Rehman	1,546	1,391	1,323	(68)	- do -
	Naveed Ahmad	1,730	1,398	1,324	(74)	- do -
	Taimour Nasir	1,815	1,407	1,132	(275)	- do -
	Tayyab Mustafa Fakhar Abbas	1,764 2,371	1,525	1,513	(12)	- do - - do -
		,	2,094 2,137	2,085 2,179	(9) 42	- do -
	Zain Najam ul Tariq Shahzeb Haider	2,490 5,117	4,733	4,598	(135)	- do -
	Ahsan Riaz	4,866	4,744	4,866	122	- do -
	Soban Waqar	5,403	4,953	4,680	(273)	- do -
	Imran Fazal	6,883	6,023	6,046	23	- do -
	Samar Khosa	7,860	7,336	7,281	(55)	- do -
	Ubaid Allaudin	1,537	617	955	338	- do -
	Imran Aziz Salari	1,810	745	1,027	282	- do -
	Tahira Yasmeen	2,150	907	1,216	309	- do -
	Shafaqat Saleem	1,250	500	704	204	- do -
	Babar Jehangir Khan	1,650	660	1,035	375	- do -
	Abdul Rehman	1,270	542	707	165	- do -
	Abdul Razzaq	2,297	1,114	1,202	88	- do -
	Muhammad Akmal	2,753	1,298	1,610	312	- do -
	Mamoona Syed	1,213	578	688	110	- do -
	Omer Javed	1,780	935	941	6	- do -
	Ghulam Mustafa	1,267	802	672	(130)	- do -
	Umar Farooq	1,429	893	886	(7)	- do -
	Hadi Ahmad	2,823	1,953	2,079	126	- do -
	Anam Anwar	2,645	1,962	2,170	208	- do -
	Naubahar Ali Khan	2,072	1,537	1,640	103	- do -
	Muhammad Umar	3,098	2,349	2,416	67	- do -
	Hafiz M. Bilal	2,952	2,435	2,663	228	- do -
	Waqas Ahmad	3,022	2,569	2,691	122	- do -
	Mazahir Hussain	2,651	2,364	2,321	(43)	- do -
	Tuba Ajmal	6,474	5,773	5,866	93	- do -
	Numan Noor	7,142	6,666	6,408	(258)	- do -
	Ubaidullah Arif	1,768	1,635	1,552	(83)	- do - - do -
	Manahill Iftikhar	1,988	1,872	1,988	116 117	- do -
	Abdul Rauf Sifat Ahmad Khan	2,014 1,430	1,897 572	2,014 853	281	- do -
	Muhammad Abbas	1,114	529	644	115	- do -
	Nasir Mehmood But	1,714	806	1,160	354	- do -
	Abdur Rehman Nasir	1,733	666	824	158	- do -
	Syed Imran Adil	2,825	1,441	2,183	742	- do -
	Mansoor Ehsan	2,988	2,291	2,444	153	- do -
	Muhammad Tahir	1,780	1,335	1,211	(124)	- do -

		2023				
Particulars of assets	Sold to	Cost	Book value	Sale proceeds	Gain / (loss) on sale	Mode of sale
			(Rupees ii	n thousand)		
Vehicles	Employees					
	Misbah Masood	2,705	1,938	2,048	110	As per Group policy
	Yasir Bhatti	1,589	1,245	1,194	(51)	- do -
	Shahzad Hussain	2,684	2,102	2,228	126	- do -
	Hafiz Nabeel	1,830	1,464	1,366	(98)	- do -
	Arslan Akram	2,149	1,719	1,712	(7)	- do -
	Syed Asim Shamim	2,603	1,228	4,200	2,972	- do -
	Ayaz Mahmood	5,566	4,870	5,244	374	- do -
	Rushana Khan	3,066	2,836	2,785	(51)	- do -
	Syed Hassan Iqbal	1,809	724	2,550	1,826	- do -
	Jhanzeb Athar	1,250	500 550	704 575	204 25	- do - - do -
	Umar Farooq Zain Ul Abadin	1,375 1,250	527	575 555	25 28	- do -
	Syed Muhammad Umair	1,733	881	964	83	- do -
	Tooba Shahid	2,048	1,130	1,453	323	- do -
	Waqas Ahmed Nasir	1,144	545	630	85	- do -
	Gulsher Ali	1,684	968	984	16	- do -
	Syed Awais Haider	1,964	933	1,207	274	- do -
	Muhammad Qasim	1,467	892	776	(116)	- do -
	Muhammad Ali	1,253	839	660	(179)	- do -
	Rizwan Zafar	1,334	849	705	(144)	- do -
	Muhammad Yaseen	1,518	1,004	865	(139)	- do -
	Khadim Hussain	1,450	916	905	(11)	- do -
	Asad Ali Khan	1,440	1,008	896	(112) 130	- do - - do -
	Ammar Farooq Hira Khan	2,559 1,598	1,685 1,238	1,815 1,054	(184)	- do - - do -
	Khurram Mannan	2,683	1,268	2,081	113	- do -
	Shaheen Sadiq	3,743	2,901	2,901	-	- do -
	Mazz Shahid	1,335	1,179	1,094	(85)	- do -
	Saad Munawar	4,535	3,893	4,198	305	- do -
	Ismail Zuberi	1,866	1,555	1,586	31	- do -
	M. Ahsan Iftikhar	1,546	1,353	1,323	(30)	- do -
	Awais Ibrahim	3,063	2,833	2,869	36	- do -
	Taseer Raza Hassan	3,859	3,441	3,447	6	- do -
	Asma Shahzad	4,311	4,131	4,195	64	- do -
	Ahsan Irfan Ali Raza	1,768 1,733	1,606	1,527 1,516	(79) (87)	- do - - do -
	Shumaila	1,733	1,603 1,877	1,784	(93)	- do - - do -
	Osama Bin Haroon	4,469	4,283	4,469	186	- do -
	Shanzeh Butt	2,014	1,863	2,014	151	- do -
	Abdullah Akhlaq	5,699	5,367	5,245	(122)	- do -
	Rafiq Shahid	2,510	1,004	3,205	2,201	- do -
	Mohsin Ali	1,464	1,147	1,064	(83)	- do -
	Muzammil Ahmad Khan	3,427	3,255	3,236	(19)	- do -
	Saeed Ahmad	2,799	2,543	2,384	(159)	- do -
	Amina Ghafoor	3,810	3,524	3,005	(519)	- do -
	Zohaib Khan Durrani	2,433	1,472	3,645	2,173	- do -
	Hamza Suleman	1,565	1,435	1,332	(103)	- do -
	Amir Ijaz Khan	1,900	1,425	1,318	(107)	- do -
	Sufian Irfan Amin Akhtar	1,782 4,374	1,650 4,265	1,541 4,259	(109)	- do - - do -
	Zain Asif	2,792	2,489	2,325	(164)	- do - - do -
		,	,	,	( - ')	

		2023				
Particulars of assets	Sold to	Cost	Book value	Sale proceeds	Gain / (loss) on sale	Mode of sale
			(Rupees ir	n thousand)		
Vehicles	Employees					
	Talha Umar	1,398	979	864	(115)	As per
						Group
						policy
	Khalid Quddus	2,259	904	2,060	1,156	- do -
	Nouman Tahir	2,835	2,599	2,509	(90	- do -
	Qasim Hamid	2,933	2,444	2,544	100	- do -
	M Jahangir	1,830	1,586	1,618	32	- do -
	Munir Ahmed	1,830	1,510	1,429	(81)	- do -
	Ali Mustafa Junaid Zafar	1,922	1,455	1,494	39 150	- do - - do -
	Sohrab Kiyani	3,485 1,806	2,469 722	2,628 996	159 274	- do - - do -
	Zunair Talat	3,369	3,116	3,057	(59)	- do -
	Umair Mustaq	1,138	509	625	116	- do -
	Tahir Majeed	4,019	3,516	3,380	(136)	- do -
	Sarosh Sohail	3,025	2,470	2,485	15	- do -
	Shoaib Riasat	2,589	1,798	2,131	333	- do -
	Arif Hussain	1,780	1,350	1,363	13	- do -
	Mohsin Pervaiz	1,633	1,266	1,116	(150)	- do -
	Yousaf Color	4,930	3,574	3,975	401	- do -
	Hamza Riaz	1,780	1,380	1,382	2	- do -
	Saqib Amin	1,433	1,027	886	(141)	- do -
	Muhammad Ashraf	1,398	979	859	(120)	- do -
	Muhammad Sanaullah	1,398	990	859	(131)	- do -
	Muhammad Hamza	1,279	640	806	166	- do -
	Muhammad Awais	1,410	691	926	235	- do -
	Ammar Ahmad	2,059	968	1,490	522	- do -
	Kamran Bhatti	1,900	836	1,053	217	- do -
	Owais Chhipa	2,506	1,153	1,583	430	- do -
	Muhammad Hussaan	1,274	561	740	179	- do -
	Zohaib Nasir Ahsan Anwar	2,540	1,143	1,945	802 222	- do -
	Uffan Sharif	1,270 2,638	546 1,055	768 1,508	453	- do - - do -
	Muhammad Imran	1,543	617	714	97	- do -
	Ihtasham Ashraf	1,603	641	763	122	- do -
	Ali Raza Khan	1,678	671	1,058	387	- do -
	Khushi Muhammad	1,987	795	1,086	291	- do -
	Jahanzeb Khan	2,593	1,037	1,426	389	- do -
	Faisal Hanif	2,598	1,039	1,107	68	- do -
	Faisal Amjad	2,590	1,037	1,473	436	- do -
	Abdus Samad Basit	1,807	723	807	84	- do -
	Muhammad Nauman Khan	2,735	2,051	2,051	-	- do -
	Rehan Ahmed	1,939	776	776	-	- do -
	Zuhair Ashfaq Ansari	1,745	1,064	1,064	-	- do -
	Sajida Iqbal	1,476	856	856	-	- do -
	Mohsin Raza	1,250	500	500	-	- do -
	Imran Alam Khan	1,250	500	500	-	- do -
	Hayat Muhammad	1,300	624	637	13	- do -
	Atif Hayat	1,250	500	500	-	- do -
	Abdul Shakoor	1,250	500	500	-	- do -
	Shoaib Ahmed Siddiqui	1,780	1,282	1,282	-	- do -
	Salman Shamim Tariq Khurshaidi	3,997 2,993	3,078 2,603	3,078 2,602	(1)	- do - - do -
	Shariq Ali	2,993	2,003	2,002	26	- do -
	Ondrig / til	۷,001	۷,040	2,012	20	uo -

		2023				
Particulars of assets	Sold to	Cost	Book value	Sale proceeds a thousand)	Gain / (loss) on sale	Mode of sale
Vehicles	Employees		` '	,		
Vernoico	Umar Akram	1,340	683	683	_	As per
						Group
	0 17 1 40	4.040	0.5.7	0.53		policy
	Syed Zeeshan Ali	1,340	657	657	-	- do -
	Marium Illahi Asad Mirza	2,904 2,379	1,452 1,166	1,452 1,166	-	- do - - do -
	Muhammad Nazir Banduka	4,206	3,659	3,659	_	- do -
	Muhammad Irfan	1,745	1,047	1,047	_	- do -
	Zubair Shahzad	1,780	1,246	1,246	_	- do -
	Asim Jamal	24,700	15,561	15,561	-	- do -
	M Murtaza	1,250	500	500	-	- do -
	Mumtaz Qureshi	1,250	500	500	-	- do -
	Anas Siddiqui	1,969	788	788	-	- do -
	Ghufran Akhtar	2,804	1,178	1,178	-	- do -
	Saba Zubair Abbasi	2,009	1,005	1,005	-	- do -
	Tayyeb Hadi	1,250	500	500 740	-	- do -
	Kanwar Kashif Siraj Naheed Anwar	1,440 1,440	749 763	749 763	_	- do - - do -
	Muhammad Arif Usman	2,379	1,166	1,166	_	- do -
	Rizwan Hussain	1,300	546	546	_	- do -
	Adil Zain	1,745	1,152	1,152	_	- do -
	Syed Muhammad Ali Hasani	5,820	5,005	5,005	-	- do -
	Abbas ali Ghumro	2,967	2,374	2,374	-	- do -
	Naeem Sabir	2,967	2,374	2,374	-	- do -
	Ather Hussain	2,304	922	922	-	- do -
	Muhammad Talha Rana	1,999	800	800	-	- do -
	Usman Ul Haq	1,745	907	907	-	- do -
	Nudrat Adil	1,745	1,030	1,030	-	- do -
	Asim Shahzad	1,745	1,099	1,099	-	- do -
	Muhammad Amjad Javed Mohammad Saeed Zafar	3,108 1,745	1,243 1,047	1,243 1,047	-	- do - - do -
	Related parties	1,7 40	1,047	1,047		do
	IGI Life Insurance Limited					
	and IGI Holdings Limited	7,866	6,555	5,244	(1,311)	Negotiation
	IGI General Insurance Limited	2,304	991	3,100	2,109	- do -
er Equipment						
	Related parties IGI Life Insurance Limited					
	and IGI Holdings Limited	1,906	1,303	1,042	(261)	Negotiation
	Outsiders	1 510	COF	0.600	0015	Nogotistis-
	Asim Mumtaz Muhammad Shahbaz	1,512 2,353	605 941	2,620 3,715	2015 2774	Negotiation Negotiation
	Naveed Ahmed	2,353 1,743	712	3,715 3,271	2559	Negotiation
	Muhammad Shahbaz	928	928	3,555	2627	Negotiation
	Muhammad Saeed	3,856	2,774	4,725	1951	Negotiation
		,	, -	, -		0 2



		2022	-		-	-
Particulars of assets	Sold to	Cost	Book value	Sale proceeds	Gain / (loss) on sale	Mode of sale
			(Rupees ir	i triousariu)		
Vehicles	<b>Employees</b> Jazib Faizi	2,503	1,081	1,371	290	As per Group
	Suleman Javed Adeel Qayyum Sajjad Hussain Malik Sajjad Iftikhar Shahzeb Haider Abdullah Akhlaq Faizan Suhail Nauman Rashid Shah Bakht Ali Nazeer Farwa Zahra Arslan Shahid Khalid Abdul Quddus Asif Ali Sibat Usman Moghees Afzal Ahsan Shahzad Hassan Ali Hawaisa Waheed Khurram Ali Muhammad Abu Bakar Shafiqu Muhammad Parhan Muhammad Naseer Iqbal Muhammad Vzair Hashmi Shahid Imran Ch. Hammas Saleem Muhammad Ali Wajid Muhammad Nauman Zafar Sharjil Naushad Usman Dodhy Emad Ud Din Ahmed Moiz Hassan Akbar Khan Ali Ahmad Khan Armaghan Ahmad Asghar Abbas Asma Omer Awan Ateeq Ashraf Awais Ibrahim Behram Nazir Danyal Naeem Faizan Hanif Faraz Alam Fareha Fatima Farhan Jamil Israr Ahmad Madiha Younas Maheen Khan Muaz Hashmi	2,353 1,530 1,527 2,146 2,043 1,515 2,315 4,111 1,589 1,335 1,747 1,811 3,039 2,151 1,655 1,430 1,695 1,788 2,395 1,433	1,002 672 641 858 1,197 954 1,715 3,734 1,430 1,268 1,703 960 1,884 1,334 1,558 572 1,342 715 1,936 1,266 1,230 648 1,371 1,467 801 1,523 2,889 1,470 1,523 2,889 1,470 1,266 671 633 533 798 1,214 914 660 898 713 745 2,035 1,132 830 1,209 860 519 990 915 1,143	1,437 759 1,008 2,400 1,341 851 1,588 3,823 1,380 1,224 1,747 1,140 2,074 1,528 1,471 915 1,290 1,159 1,928 1,226 1,226 839 1,231 1,300 1,090 1,441 2,788 1,777 1,828 1,777 1,828 1,777 1,828 1,777 1,828 1,747 1,136 2,200 763 901 1,214 2,710 1,120 760 923 848 2,104 1,019 2,000 1,293 734 764 1,089 1,250 1,039	435 87 367 1,542 144 (103) (127) 89 (50) (44) 44 180 190 194 (87) 343 (52) 444 (8) (40) (14) (140) (167) 289 (82) (101) 307 562 403 465 1,567 230 103 69 (113) 1,170 84 (126) 245 99 335 (104)	
	Muhammad Ali	1,668	667	629	(38)	- do -

		2222				
		2022				
Particulars of assets	Sold to	Cost	Book value	Sale proceeds	Gain / (loss) on sale	Mode of sale
			(Rupees ir	thousand)		
Vehicles	Employees					
	Muhammad Bin Shahzad	3,985	3,520	3,698	178	As per Group
	Muhammad Usman	1,873	940	1,301	361	policy - do -
	Muhammad Usman	851	587	617	30	- do -
	Mustansar Bashir	2,578	1,199	1,998	799	- do -
	Naheed Malik	2,553	1,864	1,907	43	- do -
	Najam us Saqib	1,456	1,004	899	(193)	- do -
	Nasir Islam	2,033	1,084	1,504	420	- do -
	Nazish Siddique	1,780	1,439	1,295	(144)	- do -
	Noor-ule	1,335	1,246	1,187	(59)	- do -
	Rizwan Ahmad	1,728	870	1,068	198	- do -
	Saghir Ahmad	1,800	720	981	261	- do -
	Sahar Najam	1,250	642	555	(87)	- do -
	Sarah Zubair	1,882	794	1,049	255	- do -
	Sehr Javed	1,512	880	1,022	142	- do -
	Sheikh Asif	1,795	1,705	1,721	16	- do -
	Soban Waqar	1,903	1,012	1,014	2	- do -
	Syed Hassan Mehdi	5,485	4,617	5,233	616	- do -
	Syed Tariq Hussain	2,107	1,334	1,637	303	- do -
	Syeda Aliza Imam	1,340	862	873	11	- do -
	Syeda Zehra Qaiser	1,425	734	911	177	- do -
	Taseer Raza Hassan	1,375	685	869	184	- do -
	Tuba Ajmal	1,527	648	756	108	- do -
	Usman Ghalib	1,733	1,051	1,214	163	- do -
	Waqar Gohar	1,334	961	826	(135)	- do -
	Wasik Ali Syed	1,978	1,203	1,069	(134)	- do -
	Former Employee					
	Salman Bari	1,395	558	796	238	- do -
	Muzzamil Khan	1,014	406	530	124	- do -
	Khurram Shahzad	688	275	259	(16)	- do -
	Muhammad Ali	742	393	387	(6)	- do -
	Ayesha Naveed	1,308	968	803	(165)	- do -
	Muhammad Haider	1,270	647	839	192	- do -
	Qasim Ali	1,398	1,049	1,011	(38)	- do -
	Muhammad Salman	1,428	630	2,255	1,625	- do -
	Nayhan Khan	732	293	325	32	- do -
	Jazib Pirzada	1,611	806	1,107	301	- do -
	Tauseef Amjad	1,400	560	848	288	- do -
	Muaaz Munir	1,592	636	1,181	545	- do -
	Haris Javed	1,900	1,672	1,671	(1)	- do -
	Related Party IGI General Insurance Limited	3,219	3,058	3,219	161	Insurance claim
	Outsiders Muhammad Umer	1,823	729	1,900	1,171	As per Group
	Diaz Huccoin	1 000	1 000	0.600	1 507	policy
	Riaz Hussain	1,023	1,023	2,620	1,597	Negotiation
	Aslam Jutt Adeel Ahmed	2,195	878 870	2,180	1,302	- do -
	Adeel Aliffied	2,176	870	2,315	1,445	- do -

# 23.2 Capital work-in-progress

						2023					
	Cost as at January 1, 2023	Exchange differences	Acquisition of HPL	Capital expenditure incurred during the year	Advances given during the year	Transfers within capital work- in-progress	Impairment reversed during the year - note 23.2.1	Charged off during the year	Transfers to operating fixed assets	Disposal of FPCPL	Balance as at December 31, 2023
					(Ru	pees in thousa	and)				
Civil works	1,865,723	-	69,243	4,147,150		263,955	-	(38,870)	(2,231,308)	-	4,075,893
Plant and machinery	12,163,161	27,989	166,022	21,947,868		363,089	533,091		(15,559,522)	(156,116)	19,485,582
Advances to suppliers	3,296,993	-	-		811,970	(627,793)	-	(17,754)	(2,519,588)	-	943,828
Other	-	-	44,484	236,110		749	-	-	(97,091)	-	184,252
	17,325,877	27,989	279,749	26,331,128	811,970	-	533,091	(56,624)	(20,407,509)	(156,116)	24,689,554

					20	)22				
	Cost as at January 1, 2022	Exchange differences	Acquisition of TPFL	Capital expenditure incurred during the year	Advances given during the year	Transfers within capital work- in-progress	Charged off during the year	Transfers to operating fixed assets	Transfer to investment properties	Balance as at December 31, 2022
					(Rupees in	thousand)				
Civil works	483,802	(1,726)	25,468	1,840,303	-	224	(15,257)	(467,091)	-	1,865,723
Plant and machinery	5,870,957	-	135,401	14,153,365	-	975,631	(25,283)	(8,946,910)	-	12,163,161
Advances to suppliers	558,215	-	504,769	2,327,038	988,142	(975,855)	(4,292)	(101,024)	-	3,296,993
Other	26,750	-	-	2,845	12,303	-	(3,835)	(18,421)	(19,642)	-
	6,939,724	(1,726)	665,638	18,323,551	1,000,445	-	(48,667)	(9,533,446)	(19,642)	17,325,877

23.2.1 During the year, the Management re-evaluated the recoverable amount of previously impaired equipment of coating section and coating kitchen with accumulated carrying value of Rs 330 million of paper and paper board segment. This component is utilized on the rebuild of Paper Machine – 6 after which the management has reversed the previously recognized impairment loss of Rs 550 million as the circumstances that caused the impairment in the first place are favourably resolved. This has resulted in reversal of impairment amounting to Rs. 550 million which is recognized in other income.

# 23.3 Major spare parts and stand-by equipment

Balance at the beginning of the year Acquisition of TPFL Additions during the year Transfers made during the year Balance at the end of the year Note

2023	2022
(Rupees in	thousand)
500,910	180,518
-	112,434
317,200	320,619
(55,961)	(112,661)
762,149	500,910

# 24. Right-of-use assets

						X	2023					
	Cost as at January 1, 2023	Exchange differences	Lease modification	Additions / (deletions)	Disposal of FPCPL	Cost as at December 31, 2023	Accumulated depreciation as at January 1, 2023	Exchange differences	Depreciation charge / (deletions) for the year	Disposal of FPCPL	Accumulated depreciation and impairment as at December 31, 2023	Book value as at December 31, 2023
						(Rupees ir	(Rupees in thousand)					
Plant and equipment	41,035	10,420	•	•	•	51,455	18,978	4,867	5,098	•	28,943	22,510
Land and buildings	763,808	130,980	(158,378)	228,057	(807,799)	156,668	511,128	98,953	42,333	(591,450)	60,964	95,704
Equipment	26,211					26,211	12,947	•			12,947	13,264
	831,054	141,400	(158,378)	228,057	(807,799)	234,334	543,053	103,820	47,431	(591,450)	102,854	131,478
							2022					
		Cost as at January 1, 2022	Exchange differences	Lease reassessment	Additions / (deletions)	Cost as at December 31, 2022	Accumulated depreciation as at January 1, 2022	Exchange differences	Depreciation charge / (deletions) for the year	Impairment charge for the year	Accumulated depreciation and impairment as at December 31, 2022	Book value as at December 31, 2022
							(Rupees in thousand)	(F)				
Plant and equipment		34,082	6,953	•	•	41,035	12,354	2,647	3,977	•	18,978	22,055
Land and buildings		788,182		(39,097)	38,883 (24,160)	763,808	419,648	,	27,147 (9,685)	74,018	511,128	252,680
Equipment		26,211	1	•	•	26,211	12,947	1	•		12,947	13,264
		848,475	6,953	(39,097)	38,883 (24,160)	831,054	444,949	2,647	31,124 (9,685)	74,018	543,053	287,999

# **24.1** Depreciation charge for the year has been allocated as follows:

	,	Note	2023	2022
			(Rupees in	thousand)
	Cost of sales and services	38	22,304	1,514
	Administrative expenses	39	18,661	20,558
	Distribution and marketing costs	40	6,466	9,052
			47,431	31,124
<b>25.</b>	Investment properties			
	Developed	25.1	11,932,411	12,005,057
	Under construction		988,120	16,945
			12,920,531	12,022,002

# 25.1 Investment property - developed

				20	)23			
	Cost as at January 1, 2023	Additions	Acquisition of HPL	Cost as at December 31, 2023	Accumulated depreciation as at January 1, 2023	Depreciation charge for the year	Accumulated depreciation as at December 31, 2023	Book value as at December 31, 2023
				(Rupees ir	thousand)			
Freehold land	738,285	8,612	-	746,897	-	-	-	746,897
Leasehold land	-	-	14	14	-	-	-	14
Buildings on freehold land	9,526,884	122,476	-	9,649,360	1,677,436	317,632	1,995,068	7,654,292
Buildings on leasehold land	5,966	-	601,108	607,074	5,619	19,053	24,672	582,402
Mall equipment	52,343	10,488	-	62,831	42,009	3,254	45,263	17,568
External development	1,599,334	383	-	1,599,717	231,176	53,440	284,616	1,315,101
HVAC system	1,987,225	86,126	-	2,073,351	1,090,739	215,415	1,306,154	767,197
Electrical system	2,927,523	40,647	-	2,968,170	1,785,524	333,706	2,119,230	848,940
	16,837,560	268,732	601,122	17,707,414	4,832,503	942,500	5,775,003	11,932,411

				20	)22			
	Cost as at January 1, 2022	Additions	Transfer in from capital work in progress	Cost as at December 31, 2022	Accumulated depreciation as at January 1, 2022	Depreciation charge for the year	Accumulated depreciation as at December 31, 2022	Book value as at December 31, 2022
				(Rupees ir	n thousand)			
Freehold land	715,982	22,303	-	738,285	-	-	-	738,285
Buildings on freehold land	7,969,303	8,741	1,548,840	9,526,884	1,377,561	299,875	1,677,436	7,849,448
Buildings on leasehold land	5,966	-	-	5,966	5,589	30	5,619	347
Mall equipment	41,183	169	10,991	52,343	37,433	4,576	42,009	10,334
External development	1,202,217	2,258	394,859	1,599,334	184,389	46,787	231,176	1,368,158
HVAC system	1,395,810	579	590,836	1,987,225	859,866	230,873	1,090,739	896,486
Electrical system	2,699,165	4,638	223,720	2,927,523	1,456,619	328,905	1,785,524	1,141,999
	14,029,626	38,688	2,769,246	16,837,560	3,921,457	911,046	4,832,503	12,005,057

# 25.1.1 Depreciation charge for the year has been allocated as follows:

,	Note	2023	2022
		(Rupees in	thousand)
Cost of sales and services	38	939,049	908,760
Administrative expenses	39	3,451	2,286
		942,500	911,046

# 25.1.2 Following are the particulars of the Group's investment properties

Usage of immovable property	Total area (in Acres)
Kept for capital appreciation	16.04
Kept for capital appreciation	21.07
Kept for capital appreciation	8.78
Kept for capital appreciation	9.86
Rented out - note 25.1.4	0.068
Rented out	16.84
Ih Rented out	5.49
	78.148
	Kept for capital appreciation Kept for capital appreciation Kept for capital appreciation Kept for capital appreciation Rented out - note 25.1.4 Rented out

#### 25.1.3 Leasing arrangements

These investment properties are leased out under operating leases with rentals receivable monthly. Minimum undiscounted lease payments receivable on leases of investment properties are as follows:

Within 1 year	From 1 year to 2 years	Total
(1	Rupees in thousand)	
9,319	3,617	12,936
8,031	2,008	10,039

December 31, 2023

December 31, 2022

## 25.1.4 Fair value of investment properties

#### Level 2 fair values

Fair value of certain investment properties, based on the valuation carried out by an independent valuer, as at December 31, 2023 is Rs 567.462 million (2022: Rs 482.200 million). The valuation is considered to be level 2 in the fair value hierarchy due to significant observable inputs used in the valuation. The different levels have been defined in note 55.5.

#### Valuation techniques used to derive level 2 fair values

Level 2 fair value of investment property has been derived using a sales comparison approach. Sale prices of comparable land and buildings in close proximity are adjusted for differences in key attributes such as location and size of the property. The most significant input into this valuation approach is price per square foot.

#### Level 3 fair values

In the absence of current prices in an active market, the fair value is determined by considering the aggregate of the estimated cash flows expected to be received from licensing / leasing out the property less the costs to complete and the estimated operating expenses. The valuation is considered to be level 3 in the fair value hierarchy due to significant unobservable inputs used in the valuation. The different levels have been defined in note 55.5. Fair value of such investment properties has been determined to be Rs 15,761 million (2022: Rs 15,857 million).

# Valuation techniques used to derive level 3 fair values

The Group has determined the fair value of investment properties of the Real Estate segment as on December 31, 2023 by internally generated valuation model instead of involving independent, professionally qualified valuer. The valuation is considered to be level 3 in the fair value hierarchy due to unobservable inputs used in the valuation. The major assumptions used in valuation model and valuation result at reporting date are as follows:

Gross rentable area (sq. ft) Rent rates assumed per sq. ft (Rs) Inflation in rent and operating costs Discount rate (%) Fair value (Rs in million)

2023	2022
670,030	670,030
77 - 1610	65 - 1514
6% - 15%	6% - 15%
20.31%	19.73%
15,761	15,857

The Group has determined the fair value of investment properties of pharmaceutical segment by involving an accredited independent valuer. As at December 31, 2023, the fair value and forced sales value of leasehold land amounts to Rs 750 million and Rs 564.5 million, respectively, and of buildings on leasehold land amounts to Rs 52.3 million and Rs 39.04 million, respectively. The fair values of these properties have been determined under level 3 with reference to market-based evidence after making adjustments for size, location, time, amenities and other relevant factors by comparing the subject asset with identical or similar assets for which price information is available. Valuation techniques used to derive the fair values of the investment properties have been summarised in the table below:

	2023				
	Fair Value	Valuation Technique	Key unobserv- able Input	Rate per square meter	
		(Rupees in thousand)			
Leasehold land	750,000	Market comparable approach	Price per square meter	151,210	
Buildings on leasehold land	52,325 802,325	- do -	<b>-</b> do -	19,698	



Intangible assets	Note	Trademarks	Goodwill	Computer software and ERP Systems	Total	
Year ended December 31, 2023			(Rupees in thousand)			
Cost						
As at January 1, 2023		_	266,363	604,058	870,421	
Acquisition of HPL	57.5	5,554,000	_	27,234	5,581,234	
Additions during the year		-	-	75,600	75,600	
Disposal of FPCPL		-	(266,363)	-	(266,363	
Exchange differences		-	-	-		
As at December 31, 2023		5,554,000	-	706,892	6,260,892	
Accumulated amortisation and impairment				_		
As at January 1, 2023		-	(266,363)	(454,034)	(720,397	
Disposal of FPCPL		-	266,363	-	266,363	
Amortisation for the year	26.1	-	-	(70,012)	(70,012	
As at December 31, 2023		-	-	(524,046)	(524,046	
Book value as						
at December 31, 2023		5,554,000	-	182,846	5,736,846	
Year ended December 31, 2022						
Cost						
As at January 1, 2022		_	222,928	503,739	726,667	
Acquisition of TPFL		_	_	77,867	77,867	
Additions during the year		_	-	22,452	22,452	
Exchange differences		-	43,435	-	43,435	
As at December 31, 2022			266,363	604,058	870,421	
Accumulated amortisation						
As at January 1, 2022		_	_	(343,513)	(343,513	
Acquisition of TPFL		_	_	(72,096)	(72,096	
Impairment during the year		_	(266,363)	-	(266,363	
Amortisation for the year	26.1	_	_	(38,425)	(38,425	
As at December 31, 2022		-	(266,363)	(454,034)	(720,397	
Book value as						
at December 31, 2022		_	_	150,024	150,024	
			-	_		

# **26.1** The amortisation charge for the year has been allocated as follows:

26.

Note	2023	2022
	(Rupees in	thousand)
38	27,312	22,239
39	38,833	14,161
40	3,867	2,025
	70,012	38,425
	38 39	(Rupees ir 38 27,312 39 38,833 40 3,867

# 27. Investments accounted for using the equity method

# 27.1 Amounts recognised in consolidated statement of financial position

21.1	Amounts recognised in consolidated statement of infancial	position		
		Note	2023	2022
			(Rupees in	thousand)
	Investments in associates	27.4	5,422,305	5,229,326
	Investment in joint ventures	27.5	563,768	588,154
			5,986,073	5,817,480
27.2	Amounts recognised in consolidated statement of profit or	loss		
	Investments in associates	27.4	122,027	110,053
	Investment in joint ventures	27.5	28,510	34,171
			150,537	144,224
27.3	Amounts recognised in consolidated statement of other con	mprehen	sive income	
		Note	2023	2022
			(Rupees in	thousand)
	Investments in associates	27.4	1,035,397	96,225
	Investment in joint ventures	27.5	133	6,247
			1,035,530	102,472
27.4	Investments in associates - equity method			
	IGI Holdings Limited, Pakistan			
	Balance at the beginning		4,229,505	4,089,597
	Share of profit for the year		221,293	123,166
	Share of OCI for the year		1,035,397	99,424
	Dividends received during the year		(63,890)	(82,682)
	Closing balance		5,422,305	4,229,505
	Tri-Pack Films Limited, Pakistan			
	Balance at the beginning		-	4,149,998
	Share of profit for the year		-	63,822
	Acquisition of control		-	(4,213,820)
	Closing balance		-	_
	Hoechst Pakistan Limited, Pakistan			
	Balance at the beginning		999,821	_
	Investment made during the year		-	997,273
	Share of (loss)/profit for the year		(35,374)	5,747
	Share of OCI for the year		-	(3,199)
	Acquisition of control	57	(964,447)	- 000 001
	Closing balance		5,422,305	999,821 5,229,326
			5,422,005	3,223,020
27.4.	1 The reconciliation of carrying amount is as follows:			
	Cost		840,456	1,875,651
	Post acquisition share of profits and reserves net of impairment	losses		
	Opening balance		3,353,675	3,274,573
	Share of profit from TPFL adjusted on acquisition		-	(63,354)
	Share of loss from HPL adjusted on acquisition		35,374	100 010
	Share of profit from associates - net of tax Share of other comprehensive income - net of tax		221,293 1,035,397	128,913 96,225
	Dividends received during the year		(63,890)	(82,682)
	Closing balance		4,581,849	3,353,675
	Dalaman and Danamahan 01		F 400 00F	F 000 000

5,422,305

5,229,326



Balance as on December 31

#### 27.4.2Investments in equity instruments of associates - Quoted

	Note	2023	2022
IGI Holdings Limited, Pakistan		(Rupees in	thousand)
15,033,041 (2022: 15,033,041) fully paid ordinary shares of Rs 10 each Equity held 10.54% (2022: 10.54%) Market value - Rs 1,658.896 million (2022: Rs 1,428.139 million)	27.4.2.1	5,422,305	4,229,505
Hoechst Pakistan Limited, Pakistan (formerly Sanofi-Aventis Pakistan Limited) 3,960,919 (2022: 585,254) fully paid ordinary shares of Rs 10 each Equity held 41.07% (2022: 6.07%) Market value - Rs 4,753.103 million			
(2022: Rs 575.305 million)	27.4.2.2	-	999,821
		5,422,305	5,229,326

- 27.4.2.1The Group's investment in IGIHL is less than 20.00% but it is considered to be an associate as per the requirement of IAS 28, 'Investments in Associates' because the Group has significant influence over the financial and operating policies through representation on the board of directors of IGIHL. Consequently, following subsidiaries of IGIHL have also been considered as associates of the Group:
  - IGI General Insurance Limited
  - IGI Life Insurance Limited
  - IGI Investments (Private) Limited
  - IGI Finex Securities Limited
- 27.4.2.2 Pursuant to the share purchase agreement with Sanofi Foreign Participations B.V., the Group has acquired 35% shareholding in Hoechst Pakistan Limited (formerly Sanofi Aventis Pakistan Limited) ('HPL') on April 28, 2023 at a negotiated purchase price of Rs 940 per share. The Group now has a total shareholding of 41.07% in HPL. The Group management has made a detailed assessment under IFRS 10 and considers HPL to be its subsidiary as it has de-facto control over it. The business combination accounting for HPL is explained in note 57.

## 27.5 Investment in joint ventures

	Note	2023	2022
The breakup of investment in joint ventures is as follows:		(Rupees in	thousand)
Cost Post acquisition share of profit and reserves		1,478,641	1,531,670
Opening balance		(943,516)	(983,934)
Share of profit from joint ventures - net of tax		103,260	58,921
Share of other comprehensive income from			
joint ventures - net of tax		133	6,247
Dividends received during the year		(74,750)	(24,750)
Closing balance		(914,873)	(943,516)
Balance as on December 31	27.5.1	563,768	588,154

# 27.5.1 Investments in equity instruments of joint ventures - Unquoted

	Note	2023	2022
Plastic Extrusions (Proprietary) Limited, South Africa		thousand)	
nil (2022: 500) fully paid ordinary shares of ZAR 1 each Equity held nil (2022: 50.00%)	27.5.1.1	-	53,029
OmyaPack (Private) Limited, Pakistan 49,500,000 (2022: 49,500,000) fully paid ordinary shares of Rs 10 each			
Equity held 50.00% (2022: 50.00%)		563,768	535,125
		563,768	588,154

# 27.5.1.1 Joint venture incorporated outside Pakistan

Default/breach relating to foreign investment

	Plastic Extrusions (Proprietary) Limited
Basis of association	Joint Venture
Country of incorporation/jurisdiction	South Africa
Effective percentage of shareholding	31.75%
Group's shareholding	Through Flexible Packages Convertors
	(Proprietary) Limited
Amount of investment - foreign currency	USD 1.37 million
Amount of investment - local currency	Rs 10.799 million
Terms and conditions for which	
investment has been made	Unconditional equity investment
Litigations against the investee	None
Buffer Hills and a large and a few days for a standard	N.L

The investment in Plastic Extrusions (Proprietary) Limited, South Africa, has been disposed of during the year against consideration of one million South African Rand ('ZAR').

None

27.5.2Investment in joint ventures - equity method  Not  Plastic Extrusions (Proprietary) Limited, South Africa	e	2023 (Rupees in	2022 n thousand)
Balance at the beginning Share of profit for the year		53,029	38,909 6,239
Share of OCI for the year Disposal of Joint Venture		(53,029)	7,881
Closing balance		-	53,029
OmyaPack (Private) Limited, Pakistan  Balance at the beginning  Share of profit for the year		535,125 103,260	508,827 52,682
Share of OCI for the year  Dividend received during the year		133 (74,750)	(1,634) (24,750)
Closing balance		563,768 563,768	535,125 588,154



#### 28. Other long term investments

Quoted Nestle Pakistan Limited 3,649,248 (2022: 3,649,248) fully paid ordinary	Note	2023 (Rupees in	2022 thousand)	
shares of Rs 10 each Equity held 8.05% (2022: 8.05%) Cost - Rs 5,778.896 million (2022: Rs 5,778.896 million)	28.1	29,934,781	21,421,086	
Systems Limited 46,050 (2022: 46,050) fully paid ordinary shares of Rs 10 each				
Equity held 0.0159% (2022: 0.0159%)	00.0	19,505	15,648	
	28.2	29,954,286	21,436,734	
Unquoted				
Coca-Cola Beverages Pakistan Limited 500,000 (2022: 500,000) fully paid ordinary shares of Rs 10 each				
Equity held 0.0185% (2022: 0.0185%)	28.3	5,000	5,000	
Pakistan Tourism Development Corporation Limited				
2,500 (2022: 2,500) fully paid ordinary shares of Rs 10 each		25	25	
		5,025	5,025	
		29,959,311	21,441,759	

**28.1** As of December 31, 2023, an aggregate of 2,620,000 (2022: 2,620,000) shares of Nestle Pakistan Limited having market value of Rs 21,491.860 million (2022: Rs 15,379.400 million) have been pledged in favour of Habib Bank Limited ('HBL') Pakistan and Allied Bank Limited.

The details of shares pledged are as follows:

Lender	No. of shar	es pledged 2022	Purpose
Allied Bank Limited	1,090,000	1,090,000	Shares are pledged against the long term financing obtained to finance the acquisition of Tri-Pack Films Limited.
Allied Bank Limited	700,000	700,000	Shares are pledged against the long term financing obtained to finance the acquisition of Sanofi-Aventis Pakistan Limited.
Allied Bank Limited	230,000	230,000	Shares are pledged against the long term financing obtained to finance equity investment in StarchPack (Private) Limited.
Habib Bank Limited	600,000	600,000	Shares are pledged against the short term borrowing facility obtained.
	2,620,000	2,620,000	5

# 28.2 Cumulative fair value gain on FVOCI financial assets

Balance as at beginning of the year Changes in FVOCI Balance as at end of the year

2023	2022
(Rupees in	thousand)
17,436,179	16,908,826
8,517,552	527,353
25,953,731	17,436,179



28.3 This represents investment in the ordinary shares of Coca-Cola Beverages Pakistan Limited (CCBPL) that is principally engaged in the production, distribution and sale of sparkling and still beverages. CCBPL is currently classified as a Level 3 financial asset and is measured at fair value on the reporting date using income approach. Fair value of investment in the ordinary shares of CCBPL has been determined at the reporting date, however, it was not recorded in these consolidated financial statements as the impact was immaterial.

### 29. Long term loans

Long term loans	Note	2023	2022
		(Rupees in	thousand)
Loans to employees - considered good	29.1	6,628	438
Current portion shown under current assets	34	(2,363)	(122)
		4,265	316

29.1 These include loans for the purchase of motor cars, motorcycles and capital goods repayable in monthly instalments over a period of 60 to 260 months, in accordance with the Group's policy. Loans for the purchase of motor cars and motorcycles are interest free, whereas loans for purchase of capital goods carry interest at the rate of 9% (2022: 9%) per annum. These are repayable within five years in equal monthly instalments, except for loans for purchase of capital goods which are repayable over a period of three years.

Interest free long term loans have not been carried at amortised cost since the effect of discounting is immaterial in the context of these consolidated financial statements.

#### 30. Stores and spares

	Note	2023	2022
Stores [including in transit Rs 106.278 million		(Rupees in	thousand)
(2022: Rs 136.748 million)] Spares [including in transit Rs 132.283 million		2,120,116	1,578,187
(2022: Rs 66.611 million)]		3,549,656	2,323,862
	30.1	5,669,772	3,902,049
Provision for obsolete/slow-moving stores and spares	30.2	(133,215)	(91,520)
		5,536,557	3,810,529

- 30.1 Stores and spares include items which may result in fixed capital expenditure but are not distinguishable.
- **30.2** The movement in provision for obsolete/slow-moving stores and spares during the year is as follows:

Note	2023	2022
	(Rupees ir	n thousand)
Balance as at January 1	91,520	158
Acquisition of HPL	763	-
Acquisition of TPFL	-	89,020
Provision for the year	40,932	2,342
Balance as at December 31	133,215	91,520

#### 31. Stock-in-trade

Raw materials [including in transit Rs 6,812.914 million			
(2022: Rs 5,595.905 million)]	31.1	31,133,749	26,900,246
Work-in-process	31.2	2,440,149	2,997,264
Finished goods	31.3 & 31.4	11,780,688	7,182,820
Goods purchased for resale	31.5	322,353	321,802
		45,676,939	37,402,132
Provision for obsolete/slow-moving stock-in-trade	31.6	(645,137)	(221,256)
		45,031,802	37,180,876



- **31.1** Raw materials amounting to Rs 918.545 million (2022: Rs 520.868 million) are in the possession of various vendors of the Group for further processing into semi-finished and finished goods to be supplied to the Group. Further, raw materials with a cost of Rs 27.1 million (2022: Nil) are being valued at net realizable value ('NRV') of Rs 23.2 million (2022: Nil).
- **31.2** Work-in-process amounting to Rs 17.192 million (2022: Rs 13.213 million) is in the possession of various vendors of the Group for further processing into other semi-finished and finished goods to be supplied to the Group.
- **31.3** Finished goods amounting to Rs 1.37 million (2022: Rs 1.198 million) are in the possession of various customers of the Group that are yet to be sold by the Group to these customers. Further, finished goods amounting to Rs 9.067 million (2022: Nil) are in possession of various vendors of the Group for further processing into semi-finished and finished goods to be supplied to the Group.
- **31.4** Finished goods with a cost of Rs 4,991.25 million (2022: Rs 1,233.461 million) are being valued at net realizable value ('NRV') of Rs 4,496.882 million (2022: Rs 1,165.700 million).
- **31.5** Goods purchased for resale amounting to Rs 199.909 million (2022: Rs 145.691 million) are in the possession of third parties. Furthermore, goods purchased for resale costing Rs 47.098 million (2022: Rs 35.140 million) are carried at their NRV amounting to Rs 45.096 million (2022: Rs 34.391 million) and the resulting NRV write down expense amounting to Rs 2.002 million (2022: Rs 0.749 million) has been charged to cost of sales.
- 31.6 The movement in provision for obsolete/slow-moving stock-in-trade during the year is as follows:

		Note	2023	2022
			(Rupees in	thousand)
	Opening balance		221,256	84,712
	Acquisition of HPL		369,207	-
	Acquisition of TPFL		-	72,665
	Disposal of FPCPL		(44,431)	-
	Provision for the year	38.1	178,288	65,670
	Stock-in-trade written off against provision		(79,183)	(1,791)
	Closing balance		645,137	221,256
<b>32</b> .	Short term investments			
	Investments in Term Deposit Receipts - at amortized cost	32.1	305,000	521,695
	Investments in mutual funds at - FVPL	32.2	1,129,438	
			1,434,438	521,695

- **32.1** These represent investments in Term Deposit Receipts issued by the banking companies having maturity of one to six months carrying markup rate of 14.20% to 20.70% per annum (2022: 6.75% to 15.10% per annum).
- **32.2** These represent investments in units of mutual funds of Bank Al Habib Money Market Fund, National Bank of Pakistan Income Fund and MCB Investment Management Limited that are classified as fair value through profit or loss ('FVPL').

33.	Trade debts	Note	2023	2022
			(Rupees ir	thousand)
	Related parties - unsecured	33.1 & 33.2	149,234	113,347
	Others	33.3	15,048,242	16,279,323
			15,197,476	16,392,670
	Loss allowance	33.4	(785,439)	(309,661)
			14,412,037	16,083,009

### 33.1 Related parties - unsecured

N	ote 2023	2022
This represents balance due from the following:	(Rupees	in thousand)
Plastic Extrusions (Proprietary) Limited		72,661
Hoechst Pakistan Limited (formerly Sanofi-Aventis Pakistan Limited)		10.610
OmyaPack (Private) Limited	442	- /
Tetra Pak Pakistan Limited	264	-
IGI Life Insurance Limited	133	
Flexible Packages Convertors (Proprietary) Limited	122,091	-
Dilmah Ceylon Tea Company PLC	22,250	14,441
IGI General Insurance Limited	176	154
S.C. Johnson & Son of Pakistan (Private) Limited	3,878	15,347
33	3.1.1 149,234	113,347

**33.1.1** The maximum aggregate amount due from these related parties at the end of any month during the year was Rs 174.29 million (2022: Rs 146.507 million).

**33.2** The aging analysis of trade receivables from related parties as at statement of financial position date is as follows:

Neither past due nor impaired
Past due but not impaired:
Up to 90 days
90 to 180 days
181 to 365 days

365 days and above

2023	2022			
(Rupees in thousand)				
27,143	48,968			
-	52,414			
-	8,028			
-	3,937			
-	64,379			
122,091	-			
149,234	113,347			
	·			

**33.3** Includes trade debts of Rs 369.064 million (2022: Rs 625.677 million) which are secured by way of inland letters of credit.

**33.4** The reconciliation of loss allowance during the year is as follows:

Opening balance
Acquisition of TPFL
Acquisition of HPL
Impairment loss recognised during the year
Bad debts written off
Exchange gain
Closing balance

2023	2022				
(Rupees in	(Rupees in thousand)				
309,661	188,338				
-	67,505				
254,213	-				
235,462	84,283				
(14,308)	(69,050)				
411	38,585				
785,439	309,661				

#### 34. Loans, advances, deposits, prepayments and other receivables

	Note	2023	2022
		(Rupees in	thousand)
Current portion of loans to employees	29	2,363	122
Advances			
- To employees	34.1	145,034	93,657
- To suppliers		1,250,824	359,383
		1,395,858	453,040
Due from related parties	34.2 & 34.3	258,867	134,573
Trade deposits		600,796	245,293
Profit receivable on deposits		12,161	8,375
Security deposits		6,581	37,286
Prepayments	34.4	1,234,647	1,400,356
Balances with statutory authorities		, ,	, ,
- Customs duty		284,077	112,945
- Import rebate receivable		74,458	72,981
- Export rebate receivable		17,690	15,824
- Sales tax receivable	34.5	1,961,243	_
- Sales tax recoverable	34.6	2,957,312	3,055,864
		5,294,780	3,257,614
Other receivables	34.7	635,077	1,624,882
Loss allowance on due from related parties		(172,153)	-
		9,268,977	7,161,541

**34.1** Included in advances to employees are amounts due from executives of Rs 6.182 million (2022: Rs 2.553 million).

# 34.2 Due from related parties - unsecured

This represents belongs due from the following:	2023	2022	
This represents balance due from the following:	(Rupees in thousand)		
OmyaPack (Private) Limited	65,787	103,830	
IGI Finex Securities Limited	645	193	
IGI Holdings Limited	5,453	1,474	
IGI General Insurance Limited	11,408	4,735	
IGI Investments (Private) Limited	3,432	3,623	
Flexible Packages Convertors (Proprietary) Ltd	135,377	-	
IGI Life Insurance Limited	33,280	19,126	
Industrial, Technical and Educational Institute	35	-	
Babar Ali Foundation	387	-	
S.C. Johnson & Son of Pakistan (Private) Limited	1,501	908	
IGI FSI (Private) Limited	246	-	
Packages Foundation	1,316	684	
	258,867	134,573	

These are in the normal course of business and are interest free.

- **34.3** The maximum aggregate amount due from these related parties at the end of any month during the year was Rs 258.867 million (2022: Rs 198.305 million).
- **34.4** Prepayments include Rs 61.047 million (2022: Rs 48.543 million) made to IGI Life Insurance Limited, a related party (associate).
- **34.5** This includes sales tax amounting to Rs 1,468.13 million (2022: Nil) relating to sales tax on the import of plant and machinery.

#### 34.6 Sales tax recoverable

(a) The Deputy Commissioner Inland Revenue ('DCIR') through order dated June 24, 2015 alleged that in respect of tax periods from 2008 to 2012, the Group had incorrectly adjusted input sales tax credit amounting to Rs 146.107 million on purchases of raw materials from certain suppliers who were subsequently blacklisted / suspended and disallowed the same along with levy of default surcharge and penalty thereon with the total demand aggregating to Rs 292.214 million. In 2016, the taxation authorities adjusted an amount of Rs 292.214 million from income tax refunds of the Group against the said demand.

However, the Appellate Tribunal Inland Revenue ('ATIR'), through order dated August 28, 2017, has decided the case in favour of the Group. The Group has filed an application before the respective authorities to give effect to the order, the outcome of which is still pending. The tax authorities have filed an appeal in High Court of Sindh in the year 2018 against the decision of the ATIR and the case is pending adjudication. Since the case has been decided in the Group's favour on merits by ATIR, no provision for the above amount of Rs 292.214 million has been made in these consolidated financial statements. The case is pending before Sindh High Court.

- (b) In respect of tax periods from 2014 to 2016, the Additional Commissioner, Punjab Revenue Authority, through his order dated August 8, 2018 has created a demand of Rs 757.841 million in respect of alleged default on withholding of Punjab Sales Tax on various heads of accounts along with penalty thereon. The Group filed an appeal against the above order with the Commissioner (Appeals) on December 13, 2018. The appeal against the impugned order has been filed on the basis of following major grounds:
  - the relevant section of the Punjab Sales Tax on Services Act, 2012 has been wrongly applied retrospectively to the alleged period of default;
  - the heads of accounts include multiple line items on which Punjab Sales Tax is not applicable; and
  - it has been wrongly assumed that all the expenses disclosed in the consolidated financial statements under the identified heads have actually been paid during the said tax periods.

During the year 2020, Commissioner (Appeals) ordered an inquiry under section 64(5) of The Punjab Sales Tax on Services Act, 2012 which was conducted by Additional Commissioner Enforcement-III and the inquiry report was submitted to Commissioner (Appeals) on May 27, 2019 whereby the demand was reduced to Rs 457.570 million upon verification of the documents provided by the Group. The final outcome of the appeal is still awaited.

During the year, the recovery proceedings were reinitiated and the Additional Commissioner, Punjab Revenue Authority, through an order dated December 18, 2023 again created a demand of Rs 757.841 million whereby the Group was required to deposit the amount of tax along with default surcharge and penalty by December 26, 2023. The Group has obtained stay from recovery proceedings.

The Group has not made any provision against the above demand as the management is confident that the ultimate outcome of the appeal would be in favour of the Group, inter alia on the basis of the advice of the tax consultant and the relevant law and facts.

(c) In respect of tax periods from January 2016 to December 2016, the DCIR through an order dated December 28, 2018 created a demand of Rs 493.391 million in respect of disallowance of input tax claimed by the Group, alleged default on charging of output sales tax and default on withholding of sales tax along with penalty thereon. The Group appealed against the order before the Commissioner Inland Revenue (Appeals) ['CIR(A)'] dated January 26, 2019 and the appeal was decided partially in favour of the Group dated September 18, 2019 and an amount of Rs 311 million was waived, therefore, reducing the demand to Rs 182.391 million. The department and the Group, both, have filed an appeal before the ATIR against CIR(A)'s order, the final outcome of which is still awaited.

The Group has not made any provision against the above demand as the management is confident that the ultimate outcome of the appeal would be in favour of the Group, inter alia on the basis of the advice of the tax consultant and the relevant law and facts.



(d) In respect of sales tax periods from January 2019 to December 2019, the DCIR, through his order No. 3/146/2021-22 dated February 28, 2022 created a demand of Rs 515.70 million in respect of disallowance of input tax claimed by the Group, alleged default on charging of output sales tax and default on withholding of sales tax along with penalty and default surcharge thereon.

Being aggrieved by the order of DCIR, the Group filed an appeal before CIR(A) on various grounds including that the order of the DCIR erred due to not considering the correct facts of the proceedings for the conduct of the audit despite the identification of the submissions available on record at various occasions during the proceedings and due to wrong applicability of various provisions of the Sales Tax Act, 1990.

During the year, the CIR(A) through his order dated April 18, 2023 has accepted all of the contentions of the Group and has set aside all of the demands created except for an input tax claim amounting to Rs 211.900 million. CIR(A) has directed the DCIR to reconsider the demand in light of the documentary evidence that has been provided by the Group.

Being aggrieved by the decision of the CIR(A), the DCIR has filed an appeal before the ATIR that the order of the CIR(A) be set aside and the order of DCIR be restored.

The Group has not made any provision against the above demand as the management is confident that the ultimate outcome of the appeal would be in favour of the Group, inter alia on the basis of the advice of the tax consultant and the relevant law and facts.

(e) In respect of sales tax periods from January 2018 to December 2018, the DCIR through his order 4/146 dated April 27, 2022 has created a recovery demand of Rs 1,170 million in respect of disallowance of input tax claimed by the Group, alleged default on charging of output sales tax and default on claiming input sales tax along with penalty thereon.

Being aggrieved by the order of DCIR, the Group filed an appeal before the CIR(A) on the grounds that various sections of input tax have been erroneously applied in disallowing the input tax. Furthermore, input tax related to specific suppliers has been disallowed more than once and alleged as inadmissible. DCIR has also held that sales tax along with further tax be recoverable on categories of fixed assets that were scrapped during the period.

During the year, CIR(A) through his order dated April 26, 2023 has accepted all of the contentions of the Group and has set aside all of the demands created except for an input tax claim amounting to Rs 641.931 million. CIR(A) has directed the DCIR to confront the Group under specific provisions of the law and inference is to be drawn after duly rebutting each and every argument of the Group.

Being aggrieved by the decision of the CIR(A), the DCIR has filed an appeal before the ATIR that the order of the CIR(A) be set aside and the order of DCIR be restored.

The Group has not made any provision against the above demand as the management is confident that the ultimate outcome of the appeal would be in favour of the Group, inter alia on the basis of the advice of the tax consultant and the relevant law and facts.

(f) In respect of tax periods from 2015 to 2020, the Additional Commissioner, Punjab Revenue Authority, through his order dated January 11, 2023 has created a demand of Rs 62.33 million in respect of alleged default on withholding of Punjab Sales Tax on various heads of accounts along with penalty thereon. The Group being aggrieved, has filed an appeal against the above order with the Commissioner (Appeals), Punjab Revenue Authority, on December 21, 2023. As of the reporting date, the date of hearing has not been fixed.

The Group has not made any provision against the above demand as the management is confident that the ultimate outcome of the appeal would be in favor of the Group, inter alia on the basis of the advice of the tax consultant and the relevant law and facts.

(g) For the sales tax periods July 2017 to June 2018, the Deputy Commissioner Inland Revenue ['DCIR'], Unit-3, Audit-III, Large Taxpayers Office, through order dated October 28, 2020 raised

an additional sales tax demand of Rs 239.48 million (2022: Rs 239.48 million) along with default surcharge and penalty. The sales tax demand primarily pertains to disallowance of input tax claimed by the Group. The matter was appealed by the Group before the Commissioner Inland Revenue (Appeals) which is currently pending adjudication. Further, the DCIR has not allowed credit of Rs 2,046,122 being voluntarily paid input tax. In this regard, the Group filed appeal before the Commissioner (Appeals) which has been heard and the order is awaited. After the refusal by the Commissioner Appeals to grant further stay, the Group through its legal counsel approached the High Court of Sindh, who vide order in C.P.No. D-2927 of 2021 dated April 28, 2021 granted further stay. The management, in consultation with their legal advisor, is of the view that these sales tax matters will eventually be decided in the favor of the Group, therefore no provision has been made in these consolidated financial statements.

- (h) For the sales tax periods January 2019 to December 2019, the DCIR, Unit-3, Audit-III, Large Taxpayers Office, issued a notice dated January 17, 2022 under section 25 of Sales Tax Act, 1990. Through the said notice, the DCIR required certain details and information in connection with the audit proceedings for the above tax periods. The said notice was duly complied by the Group. Thereafter the DCIR through assessment order dated December 31, 2022 raised sales tax demand of Rs 661.697 million along with default surcharge and penalty. The sales tax demand primarily pertains to disallowance of input tax claimed on import and local purchased items which are not allowed under section 8 with SRO 490(I)/2004 as amended by SRO 450(I)/2013. The DCIR has also raised demand in respect of various other issues. However, an appeal dated March 1, 2023 has been filed against the assessment order by the Group before the Commissioner Inland Revenue (Appeals), which is currently pending adjudication. The case was remanded back to DCIR by order no. STA/220/LTO/2023/27 dated 28 April 2023. DCIR has fixed the hearing on August 25, 2023. The DCIR has issued notice bearing No. DCIR/Remand Back-STA-220/Zone-I/LTO/ KHI/202 July 26, 2023. The said notice has been issued to initiate proceedings for re-adjudication of the matters remanded back through the appellate order No. STA/220/LTP/2023/27 dated April 28, 2023 passed by the Commissioner Inland Revenue (Appeals-I), Karachi. The compliance of the said notice is under process by the Group. The management, in consultation with their legal advisor, is of the view that these sales tax matters will eventually be decided in the favor of the Group; therefore no provision has been made in these financial statements.
- **34.7** Other receivables include nil (2022: Rs 585.833 million) from IGI General Insurance Limited, an associate. It is neither past due, nor impaired.

#### 35. Income tax receivable

	MOLE	LULU	LULL
		(Rupees in thousand)	
Income tax refundable Income tax recoverable	35.1 35.2	3,727,076 2,542,435 6,269,511	4,644,012 36,013 4,680,025

Noto

2023 2022

- 35.1 In respect of tax year 2007, the department rejected the Group's claim for interest / additional payment for delayed refunds for the tax years from 1983-84 to 2003 amounting to Rs 64.616 million and adjusted the Group's tax liability for the said year accordingly. The Group being aggrieved of the said order filed an appeal with Commissioner Inland Revenue (Appeals) ['CIR(A)']. CIR(A) through his order dated January 26, 2009 maintained the rejection. An appeal against the said order was filed by the Group with ATIR. ATIR through its order dated February 23, 2010 maintained the rejection. The Group has now filed an appeal in the High Court of Sindh against ATIR's order on June 28, 2010, the outcome of which is still pending. However, the Group has not made any provision against the above recoverable as the management is confident that the ultimate outcome of the appeal would be in favor of the Group, inter alia on the basis of the advices of the tax consultant and legal counsel, the relevant law and facts.
- **35.2** In respect of tax year 2014, the department amended the deemed assessment for the year raising a tax demand of Rs 606.328 million. In this order, among other issues, the department did not accept the Group's contention for non-taxation of the transfer of paper and paperboard and corrugated business segments to BSPPL under section 97 of the Income Tax Ordinance, 2001. Such transfer has been taxed as capital gain on the value of assets transferred.



Further, certain other disallowances inter alia including on account of allocation of various expenses towards dividend and other incomes, effectively reducing the available tax losses by approximately Rs 1,200 million, were also made by the department in respect of previous tax years.

The Group being aggrieved of the above order filed an appeal before the CIR(A), who through order dated March 2, 2018, has accepted all the contentions of the Group except non-taxation of the transfer of paper and paperboard and corrugated business segments to BSPPL and taxation of provision for retirement benefits on accrual basis thereby reducing the tax refundable claimed by the Group from Rs 352.953 million to Rs 273.986 million and also reducing the original demand to Rs 78.967 million. The Group has filed an appeal against the above order before ATIR on May 4, 2018, the outcome of which is still pending. The ATIR through order No. ITA 723/KB/2018 issued on July 01, 2021 decided the main issue of transfer of assets in between wholly owned subsidiary subject to tax under capital gain in favour of the Group. However, ATIR upheld the decision of CIR(A) on account of claim of provisions for approved staff retirement benefit funds as inadmissible amounting to Rs 259.4 million. Further, being aggrieved by the unfavourable decision of ATIR against inadmissibility of provision against retirement funds, the Group filed an appeal before the Sindh High Court (SHC) on September 24, 2021. The department being aggrieved by the unfavourable decision of ATIR against deleting of output tax, penalty and default surcharge also filed an appeal before the SHC. The Group has not made any provision against the above demand and disallowance as the management is confident that the ultimate outcome of the appeal would be in the Group's favour, inter alia on the basis of the advice of the tax consultant and the relevant law and facts.

#### Contingencies related to income tax:

Based on the advice of the Group's tax advisor, the management believes that there are meritorious grounds to support the Group's stance in respect of the matters disclosed below. Consequently, no provision for these amounts have been made in these consolidated financial statements.

- 35.3 In respect of tax year 2016, the department amended the assessment for the year raising a tax demand of Rs 464.187 million. The Group being aggrieved of the said order filed an appeal before the CIR(A), who through order dated December 11, 2017, accepted all the contentions of the Group except the allowability of provision for Workers' Profit Participation Fund on payment rather than accrual basis and remanded back credit for minimum tax, thereby, reducing the tax demand to Rs 86.864 million. The Group filed an appeal against the above order before ATIR on January 9, 2018, the outcome of which is still pending.
- 35.4 In respect of tax year 2017, the Deputy Commissioner Inland Revenue ('DCIR') raised a demand through an order dated April 29, 2021, amounting to Rs 1,520 million under section 137(2) of the Income Tax Ordinance 2001, primarily by disallowing certain expenses and also including certain additions in the taxable income. Management believes that the action taken by DCIR is, in an adhoc and arbitrary manner, despite all matters concluded in the audit for tax year 2014 on similar issues as well as the data provided during the monitoring proceedings for that year have been finalized without providing an adequate opportunity of being heard to the Group and the above mentioned additions/ disallowances are made on an 'exparte basis'. Being aggrieved, the Group filed an appeal before the CIR(A) dated May 28, 2021 against this impugned order, and at the same time, the Group also filed an application for stay against any coercive action taken by Federal Board of Revenue in Sindh High Court dated June 1, 2021. The stay is valid till the decision of CIR(A).
- **35.5** In respect of tax year 2021, a demand amounting to Rs 307.80 million raised under sections 161, 205 and 182 of the Income Tax Ordinance 2001 by the Deputy Commissioner Inland Revenue ('DCIR') through an order dated March 31, 2022. The tax authorities raised the demand primarily on account of non-withholding of the income tax.

Being aggrieved by the order of the DCIR, the Group filed an appeal before Commissioner Inland Revenue (Appeals) (CIR-A) on the grounds that the order of the DCIR is erred in holding the Group as "Assessee-In-Default" for not withholding tax on payments of salaries which are below taxable slabs and pertains to the reimbursements for employees travelling and conveyance expenses, and professional taxes etc. The outcome of the appeal is still awaited.

Based on the advice of the Group's tax advisor, the management believes that there are meritorious grounds to support the Group's stance in respect of this matter. Consequently, no provision for this amount has been made in these consolidated financial statements.

- 35.6 In respect of tax year 2017, the DCIR issued notice dated March 11, 2020 under section 177(1) of the Income Tax Ordinance, 2001 in which the DCIR intimated that the Group had been selected for audit under the provisions of Clause 72B of Part-IV of the Second Schedule to the Income Tax Ordinance, 2001 for the above tax year and required the Group to furnish information and documents. The above notice was fully complied by the Group. Based on submissions and explanations, the DCIR vide his notice dated December 22, 2021 issued under section 122(9) of the Ordinance identified some discrepancies and intend to amend the deemed assessment order under section 120 of the Ordinance. In this regard, the Group duly furnished and complied the said notice. In response to the reply to the aforesaid notice, the DCIR passed an order dated April 28, 2022, in which the DCIR worked out tax demand amounting to Rs. 428.944 million. Being aggrieved of the order the Group filed an appeal before the CIR(A). The CIR(A) vide its appellate order dated January 26, 2023 deleted or remanded back the majority disallowances except carry forward of minimum tax paid under section 113(2)(c) of the Ordinance amounting to Rs 426.274 million which is brought forward from tax years 2014, 2015 and 2016. Being aggrieved of the above appellate order to the extent of carry forward of the minimum tax, the Group has filed an appeal before the Appellate Tribunal Inland Revenue however the hearing thereof is pending.
- 35.7 The Deputy Commissioner Inland Revenue (DCIR), initiated monitoring proceedings u/s 156/161 of Income Tax Ordinance, 2001 (the Ordinance) for Tax Year 2009 vide letter dated November 12, 2010. The Group filed constitutional petition before the High Court of Sindh who remanded back the matter vide order dated December 24, 2012. After disposal of constitutional petition, the proceedings were reinitiated by DCIR vide his letter dated December 26, 2012 requiring the Group to explain its position on advertisement and sales promotion expenses amounting to Rs 203.963 million.

In the order dated April 29, 2013, issued under section 161/205 of the Ordinance, the DCIR had imposed tax under section 161 of the Ordinance amounting to Rs. 11.663 million for non deduction of tax under section 156 of the Ordinance from certain payments under the head 'Advertisement and Sales Promotion'.

The Group filed constitutional petition before the High Court of Sindh ('HCS') who restrained the tax department from any coercive recovery measure in respect of the impugned demand till disposal of the petition. The department, however, later adjusted this outstanding demand without issuance of any recovery notice to the Group, against refunds pertaining to Tax Year 2012. The HCS dismissed the petition on May 25, 2013 and directed the petitioner to pursue departmental hierarchy.

The Group then filed an appeal before the Commissioner Inland Revenue (Appeals) [CIR(A)] against the impugned order. The CIR(A) disposed-off the appeal vide order dated August 25, 2015 remanding back the matter to the department. The Group filed an appeal against the CIR(A)'s order before the Appellate Tribunal Inland Revenue (ATIR) dated October 05, 2015. The ATIR passed an order on December 24, 2021 against the Group and dismissed the appeal. The Group filed a reference before the HCS in March 2022, hearing of which is still pending.

The Group also filed a rectification application before the ATIR who allowed the application vide order dated July 29, 2022 and remanded back the matter to the tax officer. The remand back proceedings are still pending.

35.8 The Group's case was selected in the Parametric balloting done for selection of cases for audit for the Tax Year 2011 on February 25, 2013 by the Federal Board of Revenue (FBR) under section 214C of the Ordinance. The Group filed a representation against the said selection before the review panel of the FBR in terms of circular dated February 25, 2013. Without prejudice to the representation against the audit selection, the Group made complete compliance to the Information Document Request (IDR) notice dated April 04, 2013. Later, the DCIR issued the show cause notice under section 122(9) of the Ordinance to which the Group made compliance. However, the DCIR issued amended order dated June 17, 2014 and made additions of Rs. 124.115 million on various expenses. The Group filed



an appeal against the DCIR order before the CIR-A, who vide order dated September 10, 2015 had disposed-off the appeal but upheld additions of sundry promotional expenses of Rs. 36.973 million. Accordingly, the Group filed appeal before the ATIR which maintained the disallowance of Rs. 36.973 million vide order dated July 14, 2021. The Group filed a constitutional petition against the ATIR order and rectification application was also filed with the ATIR by the Group dated September 06, 2021.

The ATIR passed order in favor of the Group and allowed the aforementioned expenses through order dated November 29, 2021. Further, the department's appeal for Tax Year 2011 challenging Commissioner Appeal's verdict to delete the disallowances at Rs. 87.142 million has been dismissed by the ATIR vide order dated July 06, 2022. The Department has filed an appeal before the HCS against the ATIR order, hearing of which is still pending.

- 35.9 The DCIR, amended the deemed assessment vide order dated December 28, 2017, for Tax Year 2014 increasing the tax liability by Rs. 275.6 million due to disallowance of certain expenses, hence, adjusting the tax refundable as assessed by the Group in the tax return. The Group was required to pay an amount of Rs.110.6 million being the short payment on account of reassessed tax liability. The Group paid the said amount under protest and filed an appeal with the CIR(A) against the said order. The CIR(A) decided on the above issue against the Group vide order dated May 6, 2019. The Group filed an appeal dated through July 12, 2019 thereagainst with the ATIR, which is pending to be heard.
- 35.10 In March 2022, DCIR raised demand under section 122(1) of the Ordinance against disallowance / addition from and to the taxable income mainly on account of non-furnishing of details and documentary evidence. Being aggrieved of the said order, the Group filled an appeal before the Commissioner (Appeals) vide letter CT 1476 dated April 29, 2022. The Commissioner (Appeals) has granted stay against the recovery of tax demand and no appellate order in this regard has yet been passed. The maximum exposure as at December 31, 2022 is approximately Rs 217.186 million. The management and their tax advisors are of the opinion that the position of the Group is sound on a technical basis and eventual outcome is expected to be in favour of the Group.
- **35.11** In August 2023, the ADCIR passed an order under section 122(5A) of the Ordinance for the tax year 2019, thereby disallowing certain deductions. The ADCIR also levied the super tax under section 4B and disallowed deductible allowance under section 60A. Being aggrieved, the Group has filed appeal before the Commissioner (Appeals). The same has been heard and order is being awaited. The maximum exposure as at December 31, 2023 is approximately Rs 94.037 million. The management and their tax advisors are of the opinion that the position of the Group is sound on a technical basis and eventual outcome is expected to be in favour of the Group.
- **35.12**In respect of tax years 2015, 2018 and 2019, the Commissioner Inland Revenue (Appeals) through order dated August 31, 2020, levied super tax u/s 4B on exparte basis. The Group filed an appeal before CIRA against which a rectified order was issued dated October 23, 2020 reducing the levy of Super tax for 2015 to nil. Subsequently, the Group received a combined Appellate order dated December 31, 2021 for tax years 2018 and 2019 demanding a levy of super tax u/s 4B of Rs. 17.7 million and Rs. 35.13 million respectively. During the previous year, the Group filed an appeal on the basis of the rectified order which is pending before ATIR. Based on the advise of its tax consultants, the Group is confident that the ultimate decision in respect of the aforementioned matter shall be made in its favour.
- **35.13** The matters of adjustments of tax credits for tax years 2014 and 2015 amounting to Rs. 119.62 and Rs. 68.86 million respectively, adjustment of brought forward losses of Rs. 1,683 million and calculation of levy of Workers' Welfare Fund have been directed to be rectified. The Group has filed an appeal before the Appellate Tribunal Inland Revenue in respect of the matters maintained. During the previous year, an order dated June 29, 2022 was received on the basis of which a demand of Rs. 9.64 million was raised. In relation to this, the Group has filed an appeal before CIR(A) which is still pending. The management of the Group, based on the advise of its tax consultants, is confident that the ultimate decision in respect of the aforementioned matter shall be made in its favour.

- **35.14** In respect of tax year 2022, the Commissioner Inland Revenue (Appeals) through appeals order (under section 170(4)) dated July 13, 2023 short allowed the credit of taxes claimed by Rs. 37.451 million pertaining to tax credit under section 61, taxes deducted under various sections and casting errors amounting to Rs. 6.04 million, Rs. 31.42 million and (Rs. 9.2 million) respectively. Consistent with the previous refund orders issued at the time of seeking exemption certificates, refund has been restricted to the extent of the adjustments required for issuance. Accordingly, during the year on August 10, 2023, the Group filed rectification order. The Group based on the advise of its tax consultant did not file the appeal as they consider that consistent with the previous years, matter can be resolved by way of rectification.
- **35.15** During the year on October 26, 2023, notices for Sindh Workers' Welfare Fund for the tax years 2018, 2019, 2021, 2022 and 2023 respectively were received by the Group. No further correspondence has been received till year end for the notices pertaining to tax year 2018 & 2019. However, for the notices for the tax year 2021, 2022 and 2023 demands amounting to Rs. 23.8 million, Rs. 38.2 million and Rs. 34.4 million respectively were raised through Order-in-Original. The Group is trans-provincial and is liable to pay workers' welfare fund to Federal Board of Revenue. Therefore, an appeal has been filed by the Group before CIR(SRB). The Group, based on the advise of its tax consultants, is confident that the ultimate decision in respect of the aforementioned matter shall be made in its favor.
- **35.16** In respect of tax year 2020, the Commissioner Inland Revenue (Appeals) through appeals order (under section 170(4)) dated March 31, 2021 short allowed the credit of taxes claimed by Rs. 235.42 million pertaining to tax credit under section 61, taxes deducted under various sections and adjustments from tax year 2015 amounting to Rs. 17.98 million, Rs. 3.23 million and Rs. 214 million respectively. Group filed an appeal before CIR(A) against the order dated March 31, 2023. During the year on August 29, 2023, appellate order was passed on 'ex-parte' basis which disposed off the appeal filed by the Group in CIR(A) against the order dated March 31, 2021. On August 30, 2023, rectification was filed before CIR(A) against the appellate order dated August 29, 2023. Subsequent to the year end on January 20, 2024, CIR(A) through appellate order has rectified the appellate order dated August 29, 2023 and remanded back the matter to the officer.

# 36. Cash and bank balances

#### At banks:

- Deposit accounts [including USD 120,984 2022: USD 318,264)]
- Savings accounts
- Current accounts

In hand [including USD 3,798 (2022: USD 2,270) and EURO 10,300 (2022: EURO 10,300)]

2023	2022
(Rupees ir	thousand)
106,000	50,093
596,320	1,424,327
2,195,915	702,520
2,898,235	2,176,940
25,666	12,637
2,923,901	2,189,577
	(Rupees in 106,000 596,320 2,195,915 2,898,235 25,666

- **36.1** This represents 100% cash margin against bank guarantee booked under TDR carrying profit at 14.75% to 18% per annum (2022: 14.5% per annum).
- **36.2** The balances in saving accounts bear mark-up which ranges from 8.02% to 20.05% (2022: 6.25% to 14.50%) per annum.
- **36.3** Included in these are restricted funds of Rs 12.864 million (2022: Rs 12.113 million) in respect of deposits that are repayable on demand.
- **36.4** Included in these are restricted funds of Rs 1.387 million (2022: Rs 1.387 million) held as payable to TFC holders.

### 37. Revenue

	The Group derives the following types of revenue:	Note	2023 (Rupees in	2022 thousand)
	Sale of goods Services	37.1 37.2	151,732,246 5,239,836 156,972,082	117,324,916 4,568,673 121,893,589
37.1	Sale of goods	Note	2023	2022
	Local sales - Own manufactured - Purchased for resale  Export sales Toll manufacturing  - Sales tax - Trade discount - Sales return - Commission		(Rupees in 172,712,185 580,442 173,292,627 5,735,158 104,160 179,131,945 (23,992,787) (3,156,581) (233,822) (16,509) (27,399,699) 151,732,246	136,063,841 1,207,841 137,271,682 723,659 
37.2	Services			
	License fee Service and management charges Advertisements and parking income	37.2.1 37.2.2	3,146,678 1,744,160 348,998 5,239,836	2,786,408 1,458,343 323,922 4,568,673

37.2.1 The future aggregate minimum rentals/license receivable under non-cancellable operating leases are as follows:

2023
2022

	(Rupees in thousand)	
<ul><li>Not later than one year</li><li>Later than one year and not later than five years</li></ul>	2,838,582 14,397,431	2,379,745 12,148,835
	17,236,013	14,528,580

**37.2.2**This revenue is chargeable to sales tax and it is exclusive of sales tax of Rs 300.850 million (2022: Rs 242.690 million).

# 38. Cost of sales and services

Cost of sales and services	Note	2023	2022
		(Rupees in	thousand)
Cost of sales - own manufactured	38.1	113,846,905	93,087,230
Cost of sales - purchased for resale	38.2	3,379,418	814,253
Cost of services	38.3	2,821,693	2,644,821
		120,048,016	96,546,304

38.1	Cost of sales - own manufactured	Note	2023	2022
			(Rupees in	tnousand)
	Materials consumed	38.1.1	79,391,626	64,361,611
	Salaries, wages and amenities Travelling and conveyance Fuel and power Production supplies consumed Rent, rates and taxes Insurance Repairs and maintenance Packing expenses Depreciation on operating fixed assets Depreciation on right-of-use assets Amortisation of intangible assets Safety equipment Technical fee and royalty Provision for obsolete/slow-moving stock-in-trade Material handling charges Medical expenses	38.1.3 38.1.3 23.1.5 24.1 26.1 38.1.4 31.6	7,420,347 240,623 11,048,970 1,783,299 235,886 998,552 2,404,294 2,462,508 5,447,298 22,304 27,312 119,305 278,633 178,288 501,042 97,200	6,505,494 159,200 10,584,070 1,643,176 142,112 340,920 2,320,661 1,968,405 4,502,573 1,514 22,239 91,678 260,045 65,670 416,348 70,330
	Other expenses		1,709,019 114,366,506	1,178,036 94,634,082
	Opening work-in-process Opening work in process - Disposal of FPCPL Opening work in process - Acquisition of HPL Opening work in process - Acquisition of TPFL Closing work-in-process Cost of goods manufactured Opening stock of finished goods Disposal of FPCPL Opening stock of finished goods - Acquisition of HPL Opening stock of finished goods - Acquisition of TPFL	38.1.5	2,872,461 (58,173) 101,522 - (2,424,822) 114,857,494 7,139,688 (255,604) 3,820,406 - 125,561,984	1,073,285 - 405,375 (2,872,461) 93,240,281 6,313,816 - 672,821 100,226,918
	Closing stock of finished goods		(11,715,079) 113,846,905	(7,139,688) 93,087,230

# 38.1.1 Salaries, wages and amenities

Salaries, wages and amenities include following in respect of retirement benefits:

	2023	2022		
Defined benefit plan	(Rupees in	(Rupees in thousand)		
- Gratuity fund	152,966	112,776		
Defined contribution plans				
- Provident fund	126,127	85,848		
- Pension fund	128,743	103,197		
Other benefit plan				
- Accumulating compensated absences	70,900	41,800		
	478,736	343,621		

**38.1.2** Salaries, wages and amenities include Rs 635.133 million (2022: Rs 523.029 million) in respect of services rendered by manpower contractors during the year.



- **38.1.3** This includes expense of Rs 22.604 million (2022: Rs 17.832 million) charged by IGI Insurance Limited, a related party.
- **38.1.4** This represents royalty charged by a related party, DIC Corporation, Japan (having its registered office at DIC Building, 7-20, Nihonbashi 3-chome, Chuo-ku, Tokyo 103-8233, Japan).
- **38.1.5**Cost of goods manufactured includes an amount of Rs 6,191.12 million (2022: Rs 6,976.17 million) for stores and spares consumed. It also include amounts of Rs 25.09 million (2022: Rs 65.93 million), Rs 4.049 million (2022: Rs 0.42 million) and Rs 174.07 million (2022: Rs 113.36 million) for raw material, stores and spares and finished goods written off respectively.

38.2	Cost of sales - purchased for resale			
00.2	parenassa isi issais	Note	2023	2022
			(Rupees in	thousand)
	Purchases		3,379,969	823,455
	Opening stock of goods purchased for resale		321,802	312,600
	Closing stock of goods purchased for resale		(322,353)	(321,802)
			3,379,418	814,253
38.3	Cost of services			
	Salaries, wages and benefits		143,613	125,043
	Depreciation on investment properties	25.1.1	939,049	908,760
	Depreciation on operating fixed assets	23.1.5	38,647	38,252
	Fuel and power		947,966	880,516
	Rent, rates and taxes		264,940	221,872
	Insurance		43,032	37,739
	Consultancy		739	3,414
	Mall operating expenses		443,707	429,225
			2,821,693	2,644,821
39.	Administrative expenses			
	Salaries, wages and amenities	39.1 & 39.2	2,762,192	2,227,991
	Fuel and power		40,542	-
	Travelling and conveyance		255,262	112,372
	Rent, rates and taxes		195,179	186,663
	Professional services	39.3	440,447	107,371
	Insurance	39.4	47,098	40,480
	Printing, stationery and periodicals		71,398	55,438
	Postage, telephone and telex		46,602	55,697
	Motor vehicles running		91,185	61,108
	Computer charges		126,253	116,002
	Consultancy and transaction advisory fee		-	261,753
	Repairs and maintenance	00.4.5	122,108	66,545
	Depreciation on operating fixed assets	23.1.5	323,827	272,357
	Depreciation on right-of-use assets	24.1	18,661	20,558
	Amortisation of intangible assets	26.2	38,833	14,161
	Depreciation on investment properties	25.1.1	3,451	2,286
	Communication Security and maintenance		8,287	-
			13,267	-
	Publication and subscription Software license / maintenance fee		7,204 116,974	-
				-
	Training expenses Electricity		9,946 10,476	-
	Amenities			-
	Demurrage charges		14,386 12,990	-
	Shared staff cost		8,896	-
	Other expenses		364,619	367,985
	Other expenses	39.5	5,150,083	3,968,767
		55.5	0,100,000	0,000,707

# 39.1 Salaries, wages and amenities include following:

No	ote	2023	2022
Defined benefit plans		(Rupees in	n thousand)
- Gratuity funds		95,297	51,716
- Pension funds		88,755	58,244
Defined contribution plans			
- Provident funds		53,472	41,923
- Pension funds		97,463	61,298
Other benefit plan			
- Accumulating compensated absences		40,731	30,043
		375,718	243,224

**39.2** Salaries, wages and amenities include Rs 121.812 million (2022: Rs 222.38 million) in respect of services rendered by manpower contractors during the year.

39.3 Professional services Note	2023 (Rupees ir	<b>2022</b> In thousand)
The charges for professional services include the following in respect of auditors' services (excluding sales tax) for:		,
- Statutory audit	40,393	46,139
- Half yearly review	8,348	6,740
- Tax services	41,808	30,843
- Advisory services	-	9,557
- Other assurance services	6,000	-
<ul> <li>Workers' profit participation fund audit, management</li> </ul>		
staff pension and gratuity fund audit, audit of		
consolidated financial statements and		
other certification charges	7,438	8,003
- Out of pocket expenses	6,487	6,089
	110,474	107,371

- **39.4** This includes the expense charged by IGI Insurance Limited, a related party.
- **39.5** Administrative expenses include Rs 136.567 million (2022: Rs 123.785 million) for stores and spares consumed.

#### 40. Distribution and marketing costs

Distribution and marketing costs	Note	2023	2022
	More		thousand)
		(nupees ii	i tilousariu)
Salaries, wages and amenities	40.1 & 40.2	2,141,955	1,282,800
Travelling and conveyance		459,412	162,009
Rent, rates and taxes		42,608	19,270
Freight and distribution		2,275,498	1,937,841
Insurance	40.3	122,714	78,337
Electricity		3,351	3,853
Postage, telephone and telex		25,266	-
Advertisement and sales promotion		1,076,090	703,967
Depreciation on operating fixed assets	23.1.5	170,622	82,441
Amortisation on intangible assets	26.1	3,867	2,025
Depreciation on right-of-use assets	24.1	6,466	9,052
Repairs and maintenance		26,427	2,747
Bad debts written off		-	24,835
Training expense		163,463	-
Pharmaceutical miscellaneous expenses		124,638	-
Sales commission		173,015	-
Other expenses		194,999	339,004
	40.4	7,010,391	4,648,181



**40.1** Salaries, wages and amenities include following:

Defined benefit plans - Gratuity funds
Defined contribution plans - Provident funds - Pension funds
Other benefit plan - Accumulating compensated absences

2023	2022
(Rupees ir	thousand)
45,751	18,582
24,425 67,049	15,967 19,994
13,336	8,360
150,561	62,903

2023

- **40.2** Salaries, wages and amenities include Rs 62.715 million (2022: Rs 57.20 million) in respect of labour contractors for services rendered during the year.
- **40.3** This includes Rs 0.580 million (2022: nil) in respect of expense charged by IGI Insurance Limited, a related party.
- **40.4** Distribution and marketing costs include Rs 11.424 million (2022: Rs 12.48 million) for stores and spares consumed.

Note

# 41. Other expenses

	11010		
		(Rupees in	thousand)
Worker's profit participation fund	19.9	643,474	585,483
Workers' welfare fund	19.10	239,455	189,407
Loss on disposal of operating fixed assets		1,568	-
Impairment on assets of FPCPL		-	1,056,313
Exchange loss - net		1,963,418	1,387,965
Donations	41.1	110,930	176,832
Central research fund		9,866	-
Miscellaneous		-	24,479
		2,968,711	3,420,479

**41.1** The Group made a donation of Rs 83.844 million (2022: Rs 138.728 million) to its related party, Packages Foundation. Following is the interest of Directors of the Parent Company in the donee during the year:

Name of donee	Director of the Parent Company	Interest in donee
Packages Foundation	Syed Hyder Ali (Chief Executive Officer) Hasan Askari Syed Aslam Mehdi	Trustee Trustee Trustee

No other directors and their spouses had any interest in the donee during the year.

### 42. Other income

	Note	2023	2022
		(Rupees in	thousand)
Income on bank deposits		239,511	167,875
Reversal of impairment on property, plant and equipment		550,000	205,416
Rental income from investment properties	42.1	67,133	15,933
Profit on disposal of operating fixed assets		45,729	59,926
Scrap sales		181,702	470,265
Liabilities, no longer payable, written back		109,313	70,911
Management and technical fee	42.2	4,001	22,000
Amortization of deferred government grant	12	171,339	134,733
Amortization of deferred income	11	102,187	81,250
Deferred income on capital grant		9,000	-
Reversal of provision against stamp duty	42.3	96,664	-
Indent commission income		1,780	-
Insurance gain on assets destroyed by fire	42.4	99,337	331,933
Bargain purchase gain on acquisition of subsidiary	57.6	4,135,900	1,875,347
WPPF provision written back	19.9	-	929,419
Discounting adjustment on long term advances	14	73,580	49,000
Dividend income from mutual funds	42.5	27,390	-
Insurance claim		62,100	-
Gain on modification of lease		8,708	-
Others		102,358	172,825
		6,087,732	4,586,833

- **42.1** This includes rental income from OmyaPack (Private) Limited, a Joint Venture of the Group.
- 42.2 This represents management fee charged to SC Johnson & Son Pakistan (Pvt) Limited, a related party.
- 42.3 During the year, the Group has reversed provision recognised in prior years against stamp duty, upon payment of the demand raised by the relevant authorities amounting to Rs 29.20 million.
- 42.4 On October 3, 2022, a fire incident occurred at one of the Group's film manufacturing line sections at Port Qasim facility. The Group lodged the insurance claim with the insurance company and received the claim amounting to Rs 99.34 million during the year. The damaged items were carried in the Group's books at zero written down value.
- 42.5 This represents dividend income earned from investments in conventional mutual funds.

#### 43. This represents dividend income from other long term investments as referred to in note 28.

#### 44. Finance cost

Interest and mark-up including commitment charges on	Note	2023	2022
- Long term finances from financial institutions		(Rupees ir	thousand)
- Local currency	44.1	7,182,725	3,269,715
- Foreign currency		48,803	68,795
- Short term borrowings from financial institutions - secure	ed	5,815,060	3,516,159
- Lease liabilities	9	28,735	63,432
Return on preference shares/convertible stock	8.45 & 21	155,550	155,550
Interest on security deposits	10	56,671	43,308
Unwinding of finance cost on long term advances	14	31,699	14,130
Bank charges		214,690	127,084
		13,533,933	7,258,173

44.1 This includes an amount of Rs 73.781 million (2022: Rs 51.290 million) as annual commitment fee on the undisbursed amount of facility availed from International Finance Corporation ('IFC').

45.	Taxation	Note	2023	2022
			(Rupees in	thousand)
	Current			
	- Current year		5,086,284	4,048,266
	- Prior years		642,354	395,354
			5,728,638	4,443,620
	Deferred tax (income)/expense	13.5	(725,429)	486,690
			5,003,209	4,930,310

#### 45.1 Tax charge reconciliation

Numerical reconciliation between the average effective tax rate and the applicable tax rate Applicable tax rate as per Income Tax Ordinance, 2001 Tax effect of amounts that are:

- Associates and joint ventures results reported net of tax
- Not deductible for tax purposes
- Super tax current year
- Super tax prior year
- Exempt for tax purposes
- Chargeable to tax at different rates

Effect of change in prior years' tax

Group taxation as explained in note 4.2

Effect of changes in tax rate

Deferred tax asset recognised

Tax effect under presumptive tax regime and others

Tax credits and losses recognised during the year

Tax effect of impairment reversal in respect of which no deferred tax asset has been recognised

Deferred tax asset not recognized

Effect of tax credit under section 61

Minimum tax

Effect of allowance against property income

Others

Average effective tax rate charged to consolidated statement of profit or loss

#### 45.2 Unrecognised temporary differences

Temporary differences relating to investments in subsidiaries for which deferred tax liabilities/(assets) have not been recognised:

-	Foreign	currency	transl	ation	- P	LL
---	---------	----------	--------	-------	-----	----

- Foreign currency translation FPCPL
- Undistributed earnings

2023	2022
(%	age)
29.00	29.00
7.26 (3.99) 2.91 - (0.93) 1.22 (4.50) 1.31 - 0.10	0.24 12.05 3.66 2.27 (0.03) (0.68) 0.96 (5.21) (2.05) 2.96 0.06 (0.15)
(1.04) 5.16 (0.10) 0.22 (4.08)	(0.50) - 0.03 0.22 (1.36)
(0.04)	(0.07)
3.50	12.40
32.50	41.40

2023	2022
(Rupees ir	thousand)
193,540	157,930
-	(103,761)
10,549,963	14,010,920
10,743,503	14,065,089

Note

45.2.1

45.2.2

45.2.3

- **45.2.1** Temporary differences have arisen as a result of the translation of the financial statements of the Group's subsidiary in Sri Lanka. However, a deferred tax liability has not been recognised as the liability will only crystallise in the event of disposal of the subsidiary, and no such disposal is expected in the foreseeable future.
- **45.2.2**Temporary differences had arisen in previous years as a result of the translation of the financial statements of the Group's subsidiary in South Africa. However, the subsidiary has been disposed of in the current year as explained in note 46.
- **45.2.3**The Group's subsidiaries have undistributed earnings which, if paid out as dividends, would be subject to tax in the hands of the recipient. An assessable temporary difference exists, but no deferred tax liability has been recognised as the Parent Company is able to control the timing of distributions from the subsidiaries and is not expected to distribute these profits in the foreseeable future.

# 46. Discontinued operations

During the current year, the Group's former subsidiary, Flexible Packages Convertors (Proprietary) Limited ('FPCPL'), identified as a cash-generating unit ('CGU') continued to suffer deteriorating financial performance, operating losses, and cash distress. Based on its unaudited financial information, FPCPL incurred a loss before tax of South African Rand (ZAR) 26 million (Rs 447.111 million approximately) for the period from January 1, 2023 to April 13, 2023 (the date of appointment of the Business Rescue Practitioner as stated below). The deteriorating financial performance furthered the cash burden on the working capital of FPCPL which started restraining the production capacity. The management tested this CGU for impairment and the recoverable amount was determined to be nil.

Concurrently, the Board of Directors of FPCPL placed it in business rescue, leading to the appointment of a Business Rescue Practitioner ('BRP') and accordingly, the BRP took over full management control of FPCPL in substitution of its Board of Directors. These circumstances resulted in loss of control in subsidiary and hence, the Group deconsolidated its subsidiary on that date in accordance with IFRS 10 'Consolidated Financial Statements' and has recognized a gain on disposal amounting to Rs 96.281 million. The net assets as of April 13, 2023, and loss for the period from January 1, 2023 to April 13, 2023 are based on the unaudited results of FPCPL.

Also, the management has assessed nil fair value of the investment retained in the former subsidiary since no inflows are expected from such investment primarily because the liabilities of the former subsidiary exceeded its assets and is unlikely to meet its obligations. This was further substantiated by the restructuring assessment made by the BRP in which it ascertained that FPCPL is unable to meet its liabilities towards its creditors.

Also, the management has assessed that there are no separate obligations related to its ownership of the former subsidiary which would reduce the gain on deconsolidation. Further, the loss incurred by the CGU, as discussed above, has been presented as loss from discontinued operations on the face of the consolidated statement of profit or loss in accordance with the requirements of IFRS 5 'Non-current Assets Held for Sale and Discontinued Operations'.

Loss after tax of subsidiary for the period from January 01, 2023 to April 13, 2023 Gain on disposal of subsidiary

Note	2023	2022
	(Rupees in thousand)	
	(447,111)	_
46.3	543,392	-
	96,281	_



# 46.1 Financial performance and cash flow information

The financial performance and cash flow information presented are for the period from January 1, 2023 to April 13, 2023 and the year ended December 31, 2022.

	January 1, 2023 to April 13, 2023	January 1, 2022 to December 31, 2022
	(Rupees in	thousand)
Revenue Expenses Other income Loss before income tax	966,018 (1,417,620) 4,491 (447,111)	6,912,309 (8,309,931) 418,880 (978,742)
Income tax expense	(447 111)	(079 749)
Loss for the period/year from discontinued operations  Loss from discontinued operations attributable to equity holders of Parent Company  Loss from discontinued operations attributable to non controlling interest	(447,111) (283,915) (163,196) (447,111)	(978,742) (621,501) (357,241) (978,742)
Exchange differences on translation of discontinued operations	98,305	200,199
Other comprehensive loss from discontinued operations	98,305	200,199
Net cash (outflow)/inflow from operating activities Net cash outflow from investing activities Net cash outflow from financing activities Net (decrease)/increase in cash generated by the subsidiary	(43,808) (99,002) (723,813) (866,625)	579,957 (90,017) (261,515) 228,424

The above figures are based on un-audited financial statements of Flexible Packages Convertors (Proprietary) Limited.

# **46.2** The carrying amounts of assets and liabilities as at the date of loss of control were:

		2023
		(Rupees in thousand)
Property, plant and equipment		2,064,902
Stock-in-trade		325,739
Trade debts		941,556
Loans, advances and other receivables		88,039
	A	3,420,236
Lease liabilities and long term finances		549,912
Deferred tax		381,400
Finances under mark up arrangements - secured		178,831
Trade and other payables		3,297,815
I	3	4,407,958
The cash and cash equivalents as at the date of loss of control we	ere:	
Cash and bank balances		22,262
		,
Carrying amount of negative net assets		
at the date of disposal $D = A$	- B + C	965,460

April 13,

#### 46.3 Gain on disposal of subsidiary

Fair value of consideration against disposal

Carrying amount of negative net assets at the date of disposal Non controlling interest derecognized

- Amount of non-controlling interest as at January 1, 2023
- Exchange loss for the period
- Share of loss from discontinued operations for the period

Reclassification of foreign currency translation reserve

- Balance as at January 1, 2023
- Exchange differences for the period

Gain on disposal of subsidiary

2023
(Rupees in thousand)
965,460
56,807
35,881
163,195
255,883
103,761
62,424
166,185
543,392

#### 47. Remuneration of Chief Executive, Directors and Executives

**47.1** The aggregate amount charged in the consolidated financial statements for the year for remuneration, including certain benefits, to the Chief Executive, Executive and Non-Executive Directors of the Parent Company and Executives of the Group are as follows:

	Chief Ex	xecutive Executive Director		Non-Executive Directors		Executives		
	2023	2022	2023	2022	2023	2022	2023	2022
Short term employee benefits				(Rupees in	thousand)			
, ,,,,,,,,,,,,,,,,,,,,,,,,,,,,,,,,,,,,,								
Managerial remuneration	107,800	75,355	38,797	25,022	-	-	2,027,462	1,509,383
Housing	36,380	27,213	7,006	5,992	-	-	536,545	374,726
Utilities	9,776	7,694	1,557	1,332	-	-	379,331	264,821
Bonus and incentives	71,117	63,215	-	-	-	-	833,329	823,998
Leave passage	6,148	4,546	-	-	-	-	42,449	28,273
Reimbursement of medical expenses	19,962	9,418	159	-	-	-	66,957	32,452
Directors' meeting fees	-	-	-	-	12,350	8,300	-	-
Other allowances and expenses	24,294	22,353	769	775	-	-	-	78,354
Other perquisites and benefits	25,154				-		297,848	85,742
	300,631	209,794	48,288	33,121	12,350	8,300	4,183,921	3,197,749
Post employment benefits								
Contribution to provident,								
gratuity and pension funds	25,154	18,719					329,326	241,774
	325,785	228,513	48,288	33,121	12,350	8,300	4,513,247	3,439,523
							0.5-	
Number of persons	1	1	1	1	8	8	632	371

- **47.2** The Group also provides the Chief Executive and some of the directors and executives with Group maintained cars, free transport and utilities.
- **47.3** Premium charged in the consolidated financial statements in respect of directors' indemnity insurance policy, purchased by the Group during the year, amounting to Rs 0.847 million (2022: Rs 0.844 million).

## 48. Transactions with related parties

The related parties include the joint ventures, associates, group companies, directors, key management personnel, staff retirement plans and other related parties. Key management personnel are those persons having authority and responsibility for planning, directing and controlling the activities of the Group, directly or indirectly, including any director (whether executive or otherwise) of the Group. The Group in the normal course of business carries out transactions with various related parties. Amounts



due from and to related parties are shown under receivables and payables. Significant related party transactions have been disclosed in respective notes in these consolidated financial statements, other than the following:

Relationship with the Group	Nature of transactions	2023 (Rupees in th	<b>2022</b> ousand)
i. Joint ventures	Purchase of goods and services Sale of goods and services Rental income Dividend income Purchase of property, plant and equipment Reimbursement of salaries to Group	828,075 87,973 8,027 74,750 3,050 17,612	532,127 511,860 5,584 24,750 - 11,895
ii. Associates	Purchase of goods and services Sale of goods and services Dividend income Rental and other income Insurance claims Brokerage commission Insurance premium Management and technical fee Dividend paid Investment in equity investments Reimbursement of salaries to Group	367,036 9,445 63,890 19,044 680,116 5,378 1,894,972 4,001 771,948	35,742 42,606 82,682 18,132 3,115,493 - 889,003 22,000 808,203 997,273 86,605
iii. Other related parties	Purchase of goods and services Sale of goods and services Commission earned Commission expense Royalty and technical fee - expense Dividend paid Donations Rental and other income	1,196,980 481,081 1,780 - 128,012 57,813 74,906 2,436	1,737,381 358,894 1,569 1,629 111,891 247,448 143,932 2,033
iv. Retirement funds	Expense charged in respect of retirement plans Dividend paid	829,750 77,892	516,763 77,892
v. Key management personnel	Salaries and other employee benefits - note 48.1 Dividend paid Meeting fee	690,461 88,396 11,600	490,372 87,651 7,550

**48.1** This represents remuneration of the Chief Executive, executive director and some of the executives that are included in the remuneration disclosed in note 47 to these consolidated financial statements.

All transactions with related parties have been carried out on mutually agreed terms and conditions.

There are no transactions with key management personnel other than under the terms of employment.

**48.2** The related parties with whom the Group had entered into transactions or had arrangements/ agreements in place during the year have been disclosed below along with their basis of relationship:

Name	Basis of relationship	Aggregate % of shareholding in the Parent Company
Benda-Lutz Werke Gmbh	Group company	None
Ceylon Tea Services Limited	Group company	- do -
DIC Asia Pacific Pte Limited	Group company	- do -
DIC Australia Pty Limited	Group company	- do -
DIC Corporation Japan	Group company	- do -
DIC Graphics (Thailand) Company Limited	Group company	- do -
DIC Malaysia SDN. BHD	Group company	- do -
PT DIC Graphics	Group company	- do -
PT Pardic Jaya Chemicals, Indonesia	Group company	- do -
Sun Chemical AB	Group company	- do -

Name	Basis of relationship	Aggregate % of shareholding in the Parent Company
Sun Chemical AG	Group company	- do -
Sun Chemical N.V/S.A	Group company	- do -
Sun Chemical S.P.A	Group company	- do -
Sun Chemical SA	Group company	- do -
Sun Chemical Trading (Shanghai)	Group company	- do -
Sun Chemical Turkey	Group company	- do -
Sun Chemical advance material SA	Group company	- do -
Sun Chemical Group Gmbh	Group company	- do -
Nantong DIC Color Co. Ltd.	Group company	- do -
Pakistan-France Business Alliance	Group company	- do -
Ali Gohar & Co. (Private) Limited	Group company	- do -
Pakistan Petroleum Limited	Group company	- do -
S.C. Johnson & Son of Pakistan (Private) Limited	Associate	- do -
IGI Life Insurance Limited	Associate	- do -
	Associate	- do -
IGI Holding (Private) Limited	Associate	
IGI Finex Securities Limited		- do -
IGI General Insurance Limited	Associate	- do -
IGI Investments (Private) Limited	Associate	29.88%
IGI FSI (Private) Limited	Associate	None
OmyaPack (Private) Limited	Joint venture	- do -
Packages Limited Employees Gratuity Fund	Post Employment Benefit Plan	0.12%
Packages Limited Management Staff Pension Fund	Post Employment Benefit Plan	0.74%
Packages Limited Employees Provident Fund	Post Employment Benefit Plan	2.31%
Packages Foundation	Common directorship	None
Babar Ali Foundation	Common director/Trustee	7.49%
Syed Hyder Ali	Chief Executive Officer	2.94%
Towfiq Habib Chinoy	Chairman	0.11%
Tariq Iqbal Khan	Director	0.01%
Syed Aslam Mehdi	Director	0.01%
Syed Shahid Ali	Director	0.17%
Josef Meinrad Mueller	Director	0.00%
Atif Aslam Bajwa	Director	0.00%
Hasan Askari	Director	0.00%
Saba Kamal	Director	0.00%
Osman Khalid Waheed	Director	0.00%
Irfan Mustafa	Ex-Director	None
Syed Babar Ali	Key Management Personnel	3.39%
Khurram Raza Bakhtayari	Key Management Personnel	None
Shaheen Sadig	Ex-Key Management Personnel	- do -
Hammad Ahmed Butt	Ex-Key Management Personnel	- do -
Kaifee Siddigui	Key Management Personnel	- do -
Sajjad Iftikhar	Key Management Personnel	- do -
Muhammad Faizan Mahmood Khan	Key Management Personnel	- do -
Jawad Gilani	Key Management Personnel	- do -
Soban Waqar	Key Management Personnel	- do -
ουναίι γναγαί	Rey Management 1 6130111161	- uu -

49. C	apacity	and I	produ	ction
-------	---------	-------	-------	-------

Cap	acity	Actual p	roduction
2023	2022	2023	2022
369,200	309,200	236,106	253,419
76,326	71,877	40,154	47,378
29,978	31,453	17,653	22,981
16,826	16,762	8,929	10,761
83,800	83,800	42,788	41,894
_	15,600	-	12,300
104,000	96,000	84,590	93,444
91,250	-	863	-
	2023 369,200 76,326 29,978 16,826 83,800	369,200 309,200 76,326 71,877 29,978 31,453 16,826 16,762 83,800 83,800 - 15,600 104,000 96,000	2023     2022     2023       369,200     309,200     236,106       76,326     71,877     40,154       29,978     31,453     17,653       16,826     16,762     8,929       83,800     83,800     42,788       -     15,600     -       104,000     96,000     84,590



The variance of actual production from capacity is primarily on account of production planned as per market demand.

- **49.1** Production during the year ended December 31, 2023 was lower than operational capacity as the plant is not operating to its full capacity due to first year of operations.
- **49.2** The capacity and production of the Pharmaceutical segment is not determinable as it is a multiproduct plant facility involving varying processes of manufacture.

# 50. Number of employees

Note

2023	2022
4,051	3,264
3,658	3,268

Total number of employees as at December 31 Average number of employees during the year

# 51. Rates of exchange

Following exchange rates have been applied for translating material balances in foreign currency:

	Average rate		Spot rate	
	2023	2022	2023	2022
USD 1 EURO 1	279.981 302.741	205.215 215.83	281.861 311.498	226.900 242.330
ZAR 1	15.159	11.671	15.220	13.309
LKR 1	0.860	0.65	0.870	0.621
AED 1	76.65	-	77.910	-

#### 52. Cash flow information

<u></u>				
52.1	Cash generated from operations	Note	2023	2022
	денегата пот ороганено		(Rupees in	thousand)
	Profit before tax from:			
	Continuing operations		15,396,193	11,910,139
	Discontinued operations		96,281	-
	Profit before income tax including discontinued operation	ns	15,492,474	11,910,139
	Adjustments for:			
	- Depreciation on operating fixed assets	23.1.5	5,980,394	4,895,623
	- Depreciation on right-of-use assets	24	47,431	31,124
	- Gain on disposal of subsidiary		(96,281)	-
	- Depreciation on investment properties	25.1.1	942,500	911,046
	- Discounting adjustment on long term advances	14	(73,580)	(49,000)
	- Impairment loss on assets of subsidiary		-	1,056,314
	- Reversal of impairment on property, plant and equipment	42	(550,000)	-
	- Insurance gain on assets destroyed by fire	42	(99,337)	(331,933)
	- Reversal of provision against stamp duty	42	(96,664)	-
	- Gain on modification of lease	42	(8,708)	-
	- Deferred income on capital grant	42	(9,000)	-
	- Amortisation on intangible assets	26	70,012	36,560
	- Amortisation of deferred income	11	(102,187)	(81,248)
	- Amortisation of deferred government grant	12	(171,339)	(134,733)
	- Discounting adjustment of government grant		(132,829)	(460,506)
	- Government grant deducted from borrowing cost	12	(48,327)	-
	- Provision for accumulating compensated absences	16	124,967	86,350
	- Provision for employee benefit obligations	15	450,582	219,863
	- Bargain purchase gain on acquisition of subsidiary	57	(4,135,900)	(1,875,347)
	- Impairment losses on financial assets		239,437	184,287

	Note	2023 (Rupees in	2022 thousand)
<ul> <li>Exchange adjustments - net</li> <li>Profit on disposal of operating fixed assets</li> <li>Provisions and unclaimed balances written back</li> <li>WPPF provision written back</li> <li>Unwinding of finance cost of present value</li> <li>Unwinding of discount on liability</li> <li>Interest cost on lease liability</li> <li>Provision for obsolete/slow-moving stores and spares</li> <li>Provision made/(reversed) for obsolete/slow-moving stock-in-trade</li> <li>Finance cost</li> <li>Dividend income</li> <li>Share of profit of investments accounted for under equity method - net of tax</li> <li>Profit before working capital changes</li> </ul>	41 42 42 42 14 9 30.2 38.1 44 43	1,963,418 (45,729) (109,313) - 31,699 - 28,735 40,932 178,288 13,533,933 (997,773) (289,177) 32,158,658	865,923 (59,926) (1,005,421) (929,419) 14,130 65,996 63,432 1,924 (5,873) 7,266,106 (1,204,252) (251,656) 21,219,503
Effect on cash flow due to working capital changes: (Increase)/decrease in current assets - Stores and spares - Stock-in-trade - Trade debts - Loans, advances, deposits,     prepayments and other receivables - Rental security deposits - (Decrease)/increase in trade and other payables  52.2 Cash and cash equivalents  Cash and bank balances Short term running finances from financial institutions - secured Short term investments	36 18 32	(1,205,452) (2,128,516) 1,327,801 372,706 133,770 (1,499,691) (1,665,075) 28,993,892 2,923,901 (33,776,718) 1,434,438 (29,418,379)	(552,611) (12,220,664) (3,247,256) (9,125,580) 245,089 (24,901,022) 6,612,577 2,931,058 2,189,577 (25,457,067) 481,695 (22,785,795)

# 52.3 Reconciliation of liabilities arising from financing activities

	Opening balance as at January 1, 2023	Cash flows	Other changes*	Closing balance as at December 31, 2023
		(Rupees in	thousand)	
Long term finances from financial institutions Lease liabilities Unclaimed dividend	37,166,506 476,691 82,041 37,725,238 Opening balance as	17,892,344 (94,981) (2,573,209) 15,224,154	(18,764) (196,152) 2,832,323 2,617,407	55,040,086 185,558 341,155 55,566,799 Closing balance as
	at January 1, 2022	Cash flows	changes*	at December 31, 2022
		(Rupees in	thousand)	
Long term finances from financial institutions Lease liabilities Unclaimed dividend	21,281,427 461,296 59,238	13,553,912 (217,745) (2,858,056)	2,331,167 233,140 2,880,859	37,166,506 476,691 82,041
	21,801,961	10,478,111	5,445,166	37,725,238

<sup>\*</sup>Other changes represent non-cash movements.



# 53. Earnings per share

53.1	Basic earnings per share		2023	2022
	Profit for the year - from continuing operations Profit for the year - from	Rupees in thousand	9,181,186	6,925,585
	discontinued operations	Rupees in thousand	96,281	-
	Weighted average number of ordinary shares	Numbers	89,379,504	89,379,504
	Basic earnings per share - continuing operations Basic earnings per share -	Rupees	102.72	77.49
	discontinued operations  Total basic earnings per share	Rupees	1.08 103.80	77.49
53.2	Diluted earnings per share		100100	
	Profit for the year - from continuing operations Profit for the year - from	Rupees in thousand	9,181,186	6,925,585
discontinued operations Return on preference shares/ convertible stock - net of tax	discontinued operations	Rupees in thousand	96,281	-
	Rupees in thousand	110,833	110,833	
	Weighted average number of ordinary shares	Numbers	9,388,300	7,036,418 89,379,504
	Weighted average number of notionally converted preference shares/convertible stock	Numbers	8,186,842 97,566,346	8,186,842 97,566,346
	Diluted earnings per share - from continuing operations Diluted earnings per share -	Rupees	95.24	72.12
	from discontinued operations Total basic earnings per share	Rupees	1.08 96.32	72.12

# 54. Segment Information

A business segment is a group of assets and operations engaged in providing products that are subject to risk and returns that are different from those of other business segments. The Group's operation comprises of following main business segment types:

Types of segments	Nature of business
Packaging	Manufacture and market packing products
Consumer Products	Manufacture and market consumer/tissue products
Ink	Manufacture and market industrial and commercial ink products
Real Estate	Construction and development of real estate
Paper and Board	Manufacture and market paper and board products
Plastic	Manufacture and market biaxially oriented polypropylene (BoPP) film and cast polypropylene (CPP) films.
Pharmaceutical	Manufacture and sale of biopharmaceutical products
Corn starch	Manufacture and sale of corn based starch products, its derivatives, by-products and trading of corn
Unallocated	Workshop and other general business

	Packaging	Packaging Division	Consumer Pro	Consumer Products Division	Ink Division	ision	Real Estate	state	Paper and Board	d Board	Plastic	- ii	Pharmaceutical	utical	Corn Starch	_	Unallocated	ated	Total	=
	2023	2022	2023	2022	2023	2022	2023	2022	2023	2022	2023	202	2023	2022	2023	2022	2023	2022	2023	2022
										(Rupees in thousand)	thousand)									
Total revenue	56,769,288	55,498,880	14,739,261	10,620,524	10,631,936	9,365,316	5,239,836	4,518,895	42,328,005	33,651,937	24,842,373	20,633,686	15,240,941		52,427		242,789	519,701 17	170,086,856	134,808,939
Intersegment revenue	(880,052)	(1,039,533)	(543,976)	(376,231)	(1,644,502)	(1,704,036)			(7,303,040)	(7,057,253)	(1,964,792)	(2,428,680)			(43,987)		(734,425)	(1) (1)	(13,114,774)	(12,915,350)
Revenue from external customers	55,889,236	54,459,347	14,195,285	10,244,293	8,987,434	7,661,280	5,239,836	4,518,895	35,024,965	26,594,684	22,877,581	18,205,006	15,240,941		8,440		(491,636)	210,084 15	156,972,082	121,893,589
%age of revenue	36%	45%	%6	%8	%9	%9	3%	4%	22%	22%	15%	15%	10%	%0	%0	%0	%0	%0	100%	100%
Interest revenue			•		12,424	•	60,367	52,184	•		24,430		80,215		8,674		68,354	111,081	254,464	163,265
Interest expense	(3,372,789)	(2,154,439)	(885,793)	(465,424)	(211,765)	(211,765)	(1,459,297)	(915,261)	(5,179,809)	(1,827,667)	(861,347)	(1,012,461)	(60,224)		(155,819)		1,347,090)	(1) (858,598)	(13,533,933)	(7,245,615)
Depreciation and amortisation	(1,095,464)	(1,427,060)	(340,384)	(214,855)	(116,806)	(48,244)	(974,413)	(960,615)	(2,309,843)	(1,479,385)	(1,353,010)	(1,559,463)	(652,881)		(24,728)		(172,808)	(211,487)	(7,040,337)	(5,901,109)
Segment profit before tax	5,452,655	2,728,628	2,007,793	1,335,691	1,876,024	1,069,774	671,516	592,069	537,288	4,221,233	1,165,642	338,795	926,695		(363,509)		2,602,460	2,491,970	14,906,564	12,778,160
Segment taxation	(991,844)	(662,405)			(809,251)	(399,203)	(447,470)	(307,536)	(425,297)	(1,700,126)	(116,717)	(233,533)	(336,461)		79,688	9)	(2,793,657)	(1,271,146)	(5,841,009)	(4,573,949)
Segment profit after tax	4,460,811	2,066,223	2,007,793	1,335,691	1,066,773	670,571	224,046	284,533	111,991	2,521,107	1,048,925	105,262	620,234		(283,821)	٠	(191,197)	1,220,824	9,065,555	8,204,211
%age of profit/(loss) after tax	48%	25%	22%	.91	12%	88%	2%	3%	%	31%	12%	1%	7%	%0	-3%	%0	-5%	15%	100%	100%
Segment assets	32,055,110	30,891,577	9,980,091	7,606,161	5,750,953	4,802,406	13,448,641	13,532,066	60,543,631	53,157,169	34,790,243	23,727,077	28,478,256		9,198,025	.	41,553,975	38,733,938 23	235,798,925	172,450,394
Segment liabilities	18,739,733	9,720,959	1,550,469	1,183,564	3,358,138	2,978,994	9,758,107	9,916,178	41,158,250	9,059,409	23,880,172	13,664,429	7,596,282		6,767,265	,	30,803,513	63,548,662 14	143,611,929	110,072,195



# 54.1 Reconciliation of segment profit

Total profit for reportable segments
Net income from associates and joint ventures
Bargain purchase gain on acquisition of HPL/TPFL
Intercompany adjustment
Profit before tax as per consolidated statement of profit or loss

2023	2022
(Rupees in	thousand)
14,906,564	12,778,160
289,177	251,656
4,135,900	1,875,347
(3,935,448)	(2,995,024)
15,396,193	11,910,139

2023

2022

(Rupees in thousand)

#### 54.2 Reconciliation of segment assets

Total assets for reportable segments	194,244,950	133,716,456
Intersegment assets	(978,764)	(38,889)
Fair valuation gain on assets upon acquisition of subsidiaries	26,777,842	7,932,519
Other corporate assets	14,776,133	30,879,197
Total assets as per consolidated statement of financial position	234,820,161	172,489,283

Segment assets are measured in the same way as in the consolidated financial statements. These assets are allocated based on the operations of the segment and the physical location of the asset. Investment in shares (classified as FVOCI, amortised cost or financial assets at fair value through profit or loss) held by the Group are not considered to be segment assets, but are managed by the treasury function.

#### 54.3 Reconciliation of reportable segment liabilities

	(i tapood iii	inododina)
T - 18 188 - 6	110 000 110	40 500 500
Total liabilities for reportable segments	112,808,416	46,523,533
Intersegment liabilities	(5,179,440)	(4,292,334)
Deferred tax liability on fair valuation gain		
upon acquisition of subsidiaries	4,579,867	2,300,430
Unallocated liabilities	26,223,646	61,248,232
Total liabilities as per consolidated statement of financial position	138,432,489	105,779,861

Segment liabilities are measured in the same way as in the consolidated financial statements. These liabilities are allocated based on the operations of the segment. The Group's borrowings are not considered to be segment liabilities, but are managed by the treasury function.

# 54.4 Reconciliation of segment taxation

	(Rupees in	thousand)
Total tax expense for reportable segments Intercompany adjustment Tax as per consolidated statement of profit or loss	(5,841,009) 837,800 (5,003,209)	(4,573,949) (356,361) (4,930,310)
54.5 Reconciliation of segment profit after tax		
Total profit after tax for reportable segments Intercompany adjustment for loss before tax Intercompany adjustment for taxation	9,065,555 - (356,326)	8,128,002 (791,847) (356,326)
Profit as per consolidated statement of profit or loss	8,709,229	6,979,829

#### 54.6 Information by geographical area

normation by geograpmour area	Rev	enue	Non-curr	ent assets
	2023	2022	2023	2022
	(Rupees in	n thousand)	(Rupees in	thousand)
Afghanistan	458,542	101,198	-	_
Angola	-	19,266	-	_
Australia	-	31	-	_
Macedonia	67,348	_	-	_
Albania	10,024	-	-	-
Croatia	1,835	-	-	-
Bahrain	456,022	473,375	-	-
Botswana	-	4,821	-	-
Canada	72,858	418,382	80,231	79,302
Indonesia	5,907	-	-	_
Kenya	126,687	77,315	-	_
Mauritius	-	53,465	-	_
Mozambique	-	3,482	-	_
Namibia	-	11,036	-	-
Oman	92,401	16,281	-	-
Pakistan	146,897,290	108,086,465	149,291,173	98,190,542
Qatar	11,334	49,703	-	-
Saudi Arabia	153,870	5,594	-	-
South Africa	-	6,875,472	-	1,973,197
Singapore	2,396	-	-	-
Guatemala	6,157	-	-	-
Spain	9,663	-	-	-
Greece	107,537	-	-	-
Srilanka	4,822,290	4,009,453	570,764	618,990
Sweden	218,868	-	-	-
Swaziland	-	168,476	-	-
UAE	2,057,295	782,581	770	-
UK	396,092	51,515	-	-
USA	752,683	679,126	-	-
Turkey	228,197	-	-	-
Tanzania	16,786	-	-	-
Zimbabwe	_	6,552		
	156,972,082	121,893,589	149,942,938	100,862,031

Sales are allocated to geographical areas according to the country of receiving the goods or providing services.

#### 54.7 Information about major customers

Included in the total revenue is revenue from six (2022: six) customers of the Group from the Packaging, Paper & board and Corrugator (2022: Packaging, Paper & board and Corrugator) segment which represents approximately Rs 27,107.868 million (2022: Rs 40,109.167 million) of the Group's total revenue. The Group's revenue from other segments is earned from a large mix of customers.

#### 55. Financial risk management

#### 55.1 Financial risk factors

The Group's activities expose it to a variety of financial risks: market risk (including currency risk, interest rate risk and other price risk), credit risk and liquidity risk. The Group's overall risk management programme focuses on the unpredictability of financial markets and seeks to minimize potential adverse effects on the Group's financial performance.

Risk management is carried out by the Group's finance department under policies approved by the Board of Directors (the 'Board'). The Group's finance department evaluates and hedges financial risks. The Board provides written principles for overall risk management, as well as written policies covering specific areas, such as currency risk, interest rate risk, credit risk, use of derivative financial instruments and non-derivative financial instruments, and investment of excess liquidity.



The Group's overall risk management procedures to minimize the potential adverse effects of financial market on the Group's performance are as follows:

#### (a) Market risk

#### (i) Currency risk

Currency risk is the risk that the fair value of future cash flows of a financial instrument shall fluctuate because of changes in foreign exchange rates.

The Group operates internationally and is exposed to foreign exchange risk arising from various currency exposures, primarily with respect to the US dollar, the Euro, South African Rand and the Sri Lankan Rupee. Foreign exchange risk arises from future commercial transactions and recognised assets and liabilities. Foreign exchange risk arises when future commercial transactions or recognised assets or liabilities or net investments in foreign operations that are denominated in a currency that is not the Group's functional currency.

At December 31, 2023, if the Rupee had strengthened/weakened by 10% against the US dollar with all other variables held constant, profit for the year would have been Rs 70.931 million lower/higher (2022: Rs 118.007 million) higher/lower, mainly as a result of foreign exchange losses/gains on translation of US dollar-denominated financial assets and liabilities.

At December 31, 2023, if the Rupee had strengthened/weakened by 10% against the Euro with all other variables held constant, profit for the year would have been Rs 119.166 million lower/higher (2022: Rs 132.916 million) higher/lower, mainly as a result of foreign exchange losses/gains on translation of Euro-denominated financial assets and liabilities.

The impact of fluctuation in other currencies is not considered material in the current year, hence, not disclosed.

#### (ii) Price risk

Price risk represents the risk that the fair value or future cash flows of a financial instrument will fluctuate because of changes in market prices (other than those arising from interest rate risk or currency risk), whether those changes are caused by factors specific to the individual financial instrument or its issuer, or factors affecting all similar financial instruments traded in the market.

The Group is exposed to equity securities price risk because of investments held by the Group and classified as fair value through other comprehensive income. Material investments within the portfolio are managed on an individual basis and all buy and sell decisions are approved by the Board. The primary goal of the Group's investment strategy is to maximize investment returns. To manage its price risk arising from investments, the Group diversifies its portfolio. Diversification of the portfolio is done in accordance with the limits set by the Group.

The Group's certain investments in equity instruments of other entities are publicly traded on the Pakistan Stock Exchange Limited ('PSX').

The table below summarizes the impact of increases/decreases of the KSE-100 index on the Group's post-tax profit for the year and on equity. The analysis is based on the assumption that the Karachi Stock Exchange ('KSE') had increased/decreased by 10% with all other variables held constant and all the Group's equity instruments moved in line with the index:

Impact on other than post-tax profit components of equity

2023

(Rupees in thousand)

2,993,478

2,142,109

Pakistan Stock Exchange Limited

The Group has short term investment in mutual fund that is carried at fair value through profit or loss ('FVPL'). Therefore, the Group is exposed to other price risk due to macroeconomic factors.

As at December 31, 2023, if the market value of Group's investment in units held in mutual fund had been 10% higher/lower, with all other variables held constant, the impact would have been as follows:

Impact on pro	ofit for the year
2023	2022
(Rupees ir	n thousand)
112,944	-

Short term investments

# (iii) Cash flow and fair value interest rate risk

Interest rate risk represents the risk that the fair value or future cash flows of a financial instrument will fluctuate because of changes in market interest rates.

The Group's interest rate risk arises mainly from short term and long-term borrowings, lease liabilities, bank balances and preference shares. These borrowings issued at variable rates expose the Group to cash flow interest rate risk.

The Group analyses its interest rate exposure on a dynamic basis. Various scenarios are simulated taking into consideration refinancing, renewal of existing positions, alternative financing and hedging. Based on these scenarios, the Group calculates the impact on profit and loss of a defined interest rate shift. The scenarios are run only for liabilities that represent the major interest-bearing positions.

# **Fixed rate instruments:**

### Financial assets

Bank balances - savings accounts Short term investments

### Financial liabilities

Preference shares/convertible stock - unsecured Lease liabilities

# Net exposure

## Floating rate instruments:

# **Financial liabilities**

Long term finances from financial institutions Short term borrowings from financial institutions - secured

## Net exposure

# Fair value sensitivity analysis for fixed rate instruments

The Group does not account for any fixed rate financial assets and liabilities at fair value through profit or loss. Therefore, a change in interest rate at the reporting date would not affect profit or loss of the Group.

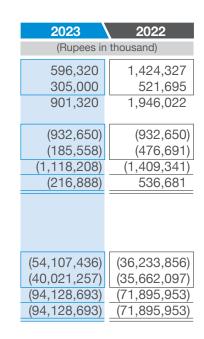
# Cash flow sensitivity analysis for variable rate instruments

At December 31, 2023, if interest rates on floating rate borrowings had been 2% higher/lower with all other variables held constant, profit for the year would have been Rs 1,148.370 million (2022: Rs 963.406 million) lower/higher, mainly as a result of higher/lower interest expense on floating rate borrowings.

# (b) Credit risk

Credit risk represents the risk of financial loss being caused if counter party fails to discharge an obligation.

Credit risk of the Group arises from cash and cash equivalents and deposits with banks and financial institutions, as well as credit exposures to distributors and customers, including outstanding receivables and committed transactions. The management assesses the credit quality of the customers, taking into account their financial position, past experience and other factors. Individual risk limits are set





based on internal or external ratings in accordance with limits set by the Board. The utilization of credit limits is regularly monitored. For banks and financial institutions, only independently rated parties with a strong credit rating are accepted.

# (i) Exposure to credit risk

The Group monitors the credit quality of its financial assets with reference to historical performance of such assets and available external credit ratings. The carrying values of financial assets exposed to credit risk are as under:

Long term loans
Long term security deposits
Trade debts
Short term investments
Loans, deposits and other receivables
Balances with banks

2023	2022
(Rupees in	thousand)
4,265	316
206,382	191,152
14,412,037	16,083,009
1,434,438	521,695
1,515,845	2,050,531
2,898,235	2,176,940
20,471,202	21,023,643

# (ii) Impairment of financial assets

The Group's trade debts against local and export sales are subject to the expected credit loss model. While bank balances and debt investments carried at amortised cost are also subject to the impairment requirements of IFRS 9, the identified impairment loss was immaterial.

### **Trade debts**

The Group applies the IFRS 9 simplified approach to measuring expected credit losses which uses a lifetime expected loss allowance for all trade debts.

To measure the expected credit losses, trade receivables have been grouped based on shared credit risk characteristics and the days past due.

The expected loss rates are based on the payment profiles of sales over a period of 24 months before December 31, 2023 and 24 months before January 01, 2023 respectively and the corresponding historical credit losses experienced within this period. The historical loss rates are adjusted to reflect current and forward-looking information on macroeconomic factors affecting the ability of the customers to settle the receivables. The Group has identified the Gross Domestic Product and the Consumer Price Index of the country in which it majorly sells its goods and services to be the most relevant factors, and accordingly adjusts the historical loss rates based on expected changes in these factors.

On that basis, the loss allowance as at December 31, 2023 and December 31, 2022 was determined as follows:

Current balances	Up to 90 days	91 to 180 days	181 to 365 days	365 days or more	Total
		(Rupees in	thousand)		
0.09%	2.07%	29.98%	75.34%	100.00%	
11,377,456	2,776,198	393,628	204,521	445,673	15,197,476
10,240	57,467	117,973	154,086	445,673	785,439
Current balances	Up to 90 days	91 to 180 days	181 to 365 days	365 days or more	Total
		(Rupees in	thousand)		
0.09%	2.07%	27.88%	65.636%	100.00%	
11,013,604	4,922,273	304,022	115,455	37,316	16,392,670
9,912	101,898	84,761	75,774	37,316	309,661
	0.09% 11,377,456 10,240 Current balances 0.09% 11,013,604	balances     days       0.09%     2.07%       11,377,456     2,776,198       10,240     57,467       Current balances     Up to 90 days       0.09%     2.07%       11,013,604     4,922,273	balances         days         days           (Rupees in         0.09%         2.07%         29.98%           11,377,456         2,776,198         393,628           10,240         57,467         117,973           Current balances         Up to 90 days         91 to 180 days           (Rupees in         0.09%         2.07%         27.88%           11,013,604         4,922,273         304,022	balances         days         days           (Rupees in thousand)           0.09%         2.07%         29.98%         75.34%           11,377,456         2,776,198         393,628         204,521           10,240         57,467         117,973         154,086           Current balances         Up to 90 days         91 to 180 days         181 to 365 days           (Rupees in thousand)           0.09%         2.07%         27.88%         65.636%           11,013,604         4,922,273         304,022         115,455	balances         days         days         or more           (Rupees in thousand)         (Rupees in thousand)           0.09%         2.07%         29.98%         75.34%         100.00%           11,377,456         2,776,198         393,628         204,521         445,673           10,240         57,467         117,973         154,086         445,673           Current balances         Up to 90 days         91 to 180 days         181 to 365 days or more           (Rupees in thousand)           0.09%         2.07%         27.88%         65.636%         100.00%           11,013,604         4,922,273         304,022         115,455         37,316

# (iii) Credit quality of financial assets

The credit quality of Group's financial assets that are neither past due nor impaired (mainly bank balances) can be assessed with reference to external credit ratings (if available) or to historical information about counterparty default rate:

	Ra	ting	Detion	2023	2022
	Şhort	Long	Rating Agency		, and the second
	term	term			thousand)
Allied Bank Limited	A1+	AAA	PACRA	74,429	77,499
Bank Al-Habib Limited	A1+	AAA	PACRA	43,324	14,243
Bank Islami	A1+	AA-	PACRA	968	1,808
Bank of Punjab	A1+	AA+	PACRA	178	17
Citibank N.A.	F1	A+	Fitch Ratings	711	11
Deutcsche Bank AG, Pakistan	A2	Α-	S&P	37,975	40
Faysal Bank Limited	A1+	AA-	PACRA	12,995	25,014
First National Bank Limited	-	BA1	PACRA	-	4,007
Habib Bank Limited	A1+	AAA	PACRA	581,161	783,871
Habib Metropolitan Bank Limited	A1+	AA+	PACRA	123,120	65,362
Hatton National Bank		AA-	Fitch Ratings	5,104	-
Industrial & Commercial					
Bank of China	F1+	Α	Fitch Ratings	69	87
Sri Lanka Industrial and					
Commercial Bank	-	AA-	Fitch Ratings	-	101,611
JS Bank Limited	A1+	AA-	PACRA	12,645	39
MCB Bank Limited	A1+	AAA	PACRA	1,167,667	125,432
MCB Islamic Bank Limited	A1	Α	PACRA	195	562
Meezan Bank Limited	A1+	AAA	VIS	4,045	1,074
Muslim Commercial Bank	A1+	A+	Fitch Ratings	182,110	_
Pan Asia Banking Corporation		BBB-	Fitch Ratings	656	_
National Bank of Pakistan	A1+	AAA	PACRA	12,355	10,915
National Development Bank		Α-	Fitch Ratings	58,585	_
TD bank	F1+	AA-	Fitch Ratings	19,491	_
Standard Chartered Bank					
(Pakistan) Limited	A1+	AAA	PACRA	166,140	60,863
United Bank Limited	A1+	AAA	PACRA	11,764	101
Commercial Bank of Ceylon PLC		AA-	Fitch Ratings	11	_
Bank of Montreal	F1+	AA-	Fitch Ratings	9,194	_
Bank of China Limited	F1+	A-	Fitch Ratings	120	_
Bank Alfalah Limited	A1+	AA+	PACRA	369,634	16
Askari Bank Limited	A1+	AA+	PACRA	313	_
Al Baraka Bank Limited	A1	A+	PACRA	661	_
Dubai Islamic Bank	A1+	AA	PACRA	2,431	_
AfrAsia Bank	_	F1+	Fitch Ratings	184	904,368
				2,898,235	2,176,940
				_,000,_00	

# (c) Liquidity risk

Liquidity risk represents the risk that the Group shall encounter difficulties in meeting obligations associated with financial liabilities.

Prudent liquidity risk management implies maintaining sufficient cash and marketable securities, the availability of funding through an adequate amount of committed credit facilities. Due to the dynamic nature of the Group's businesses, the Group's finance department maintains flexibility in funding by maintaining availability under committed credit lines.

Management monitors the forecasts of the Group's cash and cash equivalents (note 52.2) on the basis of expected cash flow. This is generally carried out in accordance with practice and limits set by the Group. These limits vary by location to take into account the liquidity of the market in which the entity operates. In addition, the Group's liquidity management policy involves projecting cash flows in each quarter and considering the level of liquid assets necessary to meet its liabilities, monitoring statement of financial position liquidity ratios against internal and external regulatory requirements and maintaining debt financing plans.



The table below analyses the Group's financial liabilities and net-settled derivative financial liabilities into relevant maturity groupings based on the remaining period at the consolidated statement of financial position to the contractual maturity date. The amounts disclosed in the table are the contractual undiscounted cash flows as the impact of discounting is not significant.

	Carrying value	Total contractual cashflows	Less than 1 year	Between 1 and 2 years	Between 2 and 5 years	Over 5 years
At December 31, 2023			(Rupees in	thousand)		
Long term finances from						
financial institutions	54,269,389	55,040,086	6,070,240	10,388,083	26,698,855	11,882,908
Security deposits	554,690	791,536	88,108	-	703,428	-
Short term borrowings from						
financial institutions - secured	40,021,257	40,021,257	40,021,257	-	-	-
Trade and other payables	23,639,867	23,639,867	23,639,867	-	-	-
Unclaimed dividend	113,141	113,141	113,141	-	-	-
Unpaid dividend	228,014	228,014	228,014	-	-	-
Accrued finance cost	4,771,233	4,771,233	4,771,233	-	-	-
Lease liabilities	185,558	262,260	104,833	57,128	100,299	-
	123,783,149	124,867,394	75,036,693	10,445,211	27,502,582	11,882,908
	Carrying value	Total contractual	Less than 1 year	Between 1 and 2	Between 2 and 5	Over 5 years
At December 31, 2022		cashflows	(Rupees in	years	years	,
Long term finances from			(nupees iii	iliousaliu)		
financial institutions	36,079,319	37,166,506	6,623,567	8,344,900	16,684,386	5,513,653
Security deposits	420,920	548,058	28,076	-	519,982	-
Short term borrowings from						
financial institutions - secured	35,662,097	35,662,097	35,662,097	-	-	-
Trade and other payables	19,190,152	19,190,152	19,190,152	-	-	-
	, ,					
Unclaimed dividend	82,041	82,041	82,041	-	-	-
Unclaimed dividend Accrued finance cost		82,041 2,513,568	82,041 2,513,568	-	-	-
	82,041	,	*	209,535	- 104,767	-

# 55.2 Financial instruments by categories

The carrying values of following financial assets and liabilities reflected in the consolidated financial statements approximate their fair values. Fair value is determined on the basis of objective evidence at reporting date.

At fair value

through

other com-

prehensive

At

amortised

cost

At fair value

through

profit and

loss

		IIICOIIIC		
		(Rupees in	thousand)	
Financial assets as at December 31,	2023			
Long term loans	-	-	6,628	6,628
Long term deposits	-	-	206,382	206,382
Trade debts	-	-	14,412,037	14,412,037
Loans, deposits and other receivables	-	-	1,515,845	1,515,845
Other long term investments	-	29,959,311	-	29,959,311
Short term investments	1,129,438	-	305,000	1,434,438
Cash and bank balances	-	-	2,923,901	2,923,901
	1,129,438	29,959,311	19,369,793	50,458,542

**Total** 

	At fair value through other com- prehensive income	At amortised cost	Total
		(Rupees in thousand)	
Financial assets as at December 31, 2022			
Long term loans	_	438	438
Long term deposits	_	191,152	191,152
Trade debts	-	16,083,009	16,083,009
Loans, deposits and other receivables	-	2,050,531	2,050,531
Other long term investments	21,441,759	-	21,441,759
Short term investments	-	521,695	521,695
Cash and bank balances	-	2,189,577	2,189,577
	21,441,759	21,036,402	42,478,161
	Note	2023	2022
		(Rupees in	thousand)
Financial liabilities at amortised cost			
Long term finances from financial institutions		54,269,389	36,079,319
Lease liabilities		185,558	476,691
Security deposits		554,690	420,920
Short term borrowings from financial institutions - secure	ed	40,021,257	35,662,097
Trade and other payables		23,639,867	19,190,152
Unclaimed dividend		113,141	82,041
Unpaid dividend		228,014	-
Accrued finance cost		4,771,233	2,513,568
		123,783,149	94,424,788

# 55.3 Offsetting financial assets and financial liabilities

There are no significant financial assets and financial liabilities that are subject to offsetting, enforceable master netting arrangements and similar agreements.

# 55.4 Capital management

The Group's objectives when managing capital are to safeguard the Group's ability to continue as a going concern in order to provide returns for shareholders and benefits for other stakeholders and to maintain an optimal capital structure to reduce the cost of capital.

The Group manages its capital structure and makes adjustments to it in the light of changes in economic conditions. In order to maintain or adjust the capital structure, the Group may adjust the amount of dividends paid to shareholders or issue new shares.

Consistent with others in the industry and the requirements of the lenders, the Group monitors the capital structure on the basis of gearing ratio. This ratio is calculated as net debt divided by total equity (as shown in the statement of financial position). Net debt is calculated as total borrowings (including current and non-current borrowings) including bank overdraft less cash and bank balances and liquid investments.

The gearing ratios as at December 31, 2023 and 2022 were as follows:

	Note	2023	2022
		(Rupees in	thousand)
Borrowings	8 & 18	95,061,343	72,828,603
Less: Cash and bank balances	36	2,923,901	2,189,577
Net debt		92,137,442	70,639,026
Total equity		96,387,672	66,709,422
Total capital		188,525,114	137,348,448
		Perce	entage
Gearing ratio		49%	51%

In accordance with the terms of agreement with the lenders of long term finance facilities (as disclosed in note 8 to these financial statements), the Group is required to comply with financial covenants. The Group has complied with these covenants throughout the reporting period.



## 55.5 Fair value estimation

Fair value is the price that would be received to sell an asset or paid to transfer a liability in an orderly transaction in the principal (or most advantageous) market at the measurement date under current market conditions (i.e. an exit price) regardless of whether that price is directly observable or estimated using another valuation technique.

The table below analyses the financial instruments carried at fair value, by valuation method. The different levels have been defined as follows:

- Quoted prices (unadjusted) in active markets for identical assets or liabilities (level 1).
- Inputs other than quoted prices included within level 1 that are observable for the asset or liability, either directly (that is, as prices) or indirectly (that is, derived from prices) (level 2).
- Inputs for the asset or liability that are not based on observable market data (that is, unobservable inputs) (level 3).

# **At December 31, 2023**

### Level 2 Level 1 Level 3 Total Recurring fair value measurements (Rupees in thousand) Assets Investments - FVPL 1,129,438 1,129,438 Investments - FVOCI 29,954,286 5,025 29,959,311

# **At December 31, 2022**

Recurring fair value measurements	Level 1	Level 2	Level 3	Total
Assets		(Rupees in	thousand)	
Investments - FVOCI	21,436,734	-	5,025	21,441,759

# Valuation techniques used to measure fair values

Fair valuation of investment properties for disclosure purposes has been disclosed in note 25.1.4 to these consolidated financial statements and movement in fair value reserve has been disclosed in the consolidated statement of changes in equity. There were no transfers between Levels 1 and 2 & Levels 2 and 3 during the year and there were no changes in valuation techniques during the year. Since the ordinary shares of Coca-Cola Beverages Pakistan Limited are not listed, therefore these are included in Level 3. The Group's policy is to recognise transfers into and transfers out of fair value hierarchy levels as at the end of the reporting period. Changes in Level 2 and 3 fair values are analysed at the end of each reporting period during the annual valuation discussion between the Chief Financial Officer and the investment advisor. As part of this discussion, the investment advisor presents a report that explains the reason for the fair value movements.

The fair value of financial instruments traded in active markets is based on quoted market prices at the reporting date. A market is regarded as active if quoted prices are readily and regularly available from an exchange, dealer, broker, industry group, pricing service, or regulatory agency, and those prices represent actual and regularly occurring market transactions on an arm's length basis. The quoted market price used for financial assets held by the Group is the current bid price. These instruments are included in Level 1.

The fair value of financial instruments that are not traded in an active market is determined by using valuation techniques. These valuation techniques maximize the use of observable market data where it is available and rely as little as possible on entity specific estimates. If all significant inputs required to fair value an instrument are observable, the instrument is included in Level 2.

If one or more of the significant inputs is not based on observable market data, the instrument is included in Level 3.

The carrying values of all financial assets and liabilities reflected in the consolidated financial statements approximate their fair values.

## Interests in other entities

# 56.1 Subsidiaries

The Group's subsidiaries at December 31, 2023 are set out below. Unless otherwise stated, they have share capital consisting solely of ordinary shares that are held directly by the Group, and the proportion of ownership interests held equals the voting rights held by the Group. The country of incorporation or registration is also their principal place of business.



Name of Entity	Place of business /	Ownership interest held by the Group	erest held roup	Ownership interest held by non-controlling interests	erest held by	ocitivitate legionical	Doroth benefit	Principal place of	Manufacturing
	country of incorporation	2023	2022	2023	2022		registered address	business	units and offices
			(%)						
Bulleh Shah Packaging (Private) Limited	Pakistan	100.00%	100.00%	듣	ïE	Manufacturing and sale of paper, paperboard and corrugated boxes.	4th floor, the Forum, G-20, Block 9, Khayaban-e-Jami, Clifton, Karachi, Pakistan	416-422, G-20, The Forum, Block - 9, Khayaban - e- Jami, Clifton Karachi and G.D. Arcade, 2nd Floor, 73-E, Fazal-ul-Haq Road, Blue Area,	7 km, Kot Radha Kishan Road, Off 4 km Kasur-Raiwind Road, District Kasur & Main Korangi Road, Sector 28, Landhi Town, Karachi
Anemone Holdings Limited	Mauritius	100.00%	100.00%	⋷	≡	Intermediate holding company of FPCPL	2nd floor, The AXIS, 26 Cyber city, Ebene, Republic of Mauritius	2nd floor, The AXIS, 26 Cyber city, Ebene, Republic of Mauritius	None
DIC Pakistan Limited	Pakistan	54.98%	54.98%	45.02%	45.02%	Manufacturing and sale of inks	4th floor, the Forum, G-20, Block 9, Khayaban-e-Jami, Clifton, Karachi, Pakistan	Shahrah-e-Roomi, P.O. Amer Sidhu, Lahore and Plot No. 6, Sector No. 28, Korangi Industrial Area, Karachi	Shahrah-e-Roomi, P.O. Amer Sidhu, Lahore and Plot No. 6, Sector No. 28, Korangi Industrial Area, Karachi
Tri-Pack Films Limited	Pakistan	69.26%	69.26%	30.74%	30.74%	Manufacture and sale of biaxially oriented polypropylene (BoPP) film and cast polypropylene (CPP) films.	4th Floor, The Forum, 4Suite No. 416-422, G-20, Block No. 9, Cliffon, Khayaban-e-Jami, Karachi	4th Floor, The Forum, Suite No. 416-422, G-20,Block No. 9, Clifton, Khayaban-e-Jami, Karachi	Plot No. D-9 to D-14 & G-1 to G-4 North Western Industrial Zone, Port Qasim Authority, Karachi Plot No. 68, 69, 78/1, Phase IV, Hattar Industrial Estate, Hattar, Khyber Pakhtunkhwa.
Flexible Packages Convertors (Proprietary) Limited	South Africa	63.50%	63.50%	36.50%	36.50%	Manufacturing and sale of flexible packaging	316 Marks Street, Watloo 0184, Pretoria South, Gauteng, RSA	316 Marks Street, Watloo 0184, Pretoria South, Gauteng, RSA	316 Marks Street, Watloo 0184, Pretoria South, Gauteng, RSA
Packages Lanka (Private) Limited	Sri Lanka	79.07%	79.07%	20.93%	20.93%	Manufacturing and sale of flexible packaging Holding company of Linnaea Holdings Inc.	148, Minuwandoga Road, Ekala, Ja-Ela	148, Minuwandoga Road, Ekala, Ja-Ela	148, Minuwandoga Road, Ekala, Ja-Ela

	Place of	Ownership inter	rest held	Ownership interest hel	d by				
Name of Entity	business /	by the Group	oup	non-controlling interests		Principal activities	Registered address	Principal place of	Manufacturing units and offices
	incorporation	2023	2022	2023 2022	01			COMPANY	
			(%)						
Linnaea Holdings Inc.	Canada	79.07%	%20.62	20.93% 20.9	20.93% Interme	Intermediate holding company of CPI	880 Lakeshore Road East, Mississauga, Ontario	880 Lakeshore Road East, Mississauga, Ontario	None
Chantler Packages Inc. ('CPI')	Canada	72.07%	72.07%	27.93% 27.9	27.93% Manufa sale of	Manufacturing and sale of flexible packaging	880 Lakeshore Road East, Mississauga. Ontario	880 Lakeshore Road East, Mississauda. Ontario	880 Lakeshore Road East, Mississauaa. Ontario"
Packages Real Estate (Private) Limited	Pakistan	75.16%	75.16%	24,84% 24,	24.84% Developme construction real estate	Development and construction of real estate	4th floor, the Forum, Suite No. 416-422, G-20, Block 9, Khayaban-e-Jami, Clifton, Karachi, Pakistan	Shahrah-e-Roomi, P.O. Amer Sidhu, Lahore	Shahrah-e-Roomi, P.O. Amer Sidhu, Lahore
Packages Power (Private) Limited	Pakistan	100.00%	100.00%	Ξ	nil Genera sale of	Generation and sale of electricity	4th floor, the Forum, Suite No. 416-422, G-20, Block 9, Khayaban-e-Jami, Clifton, Karachi, Pakistan	Shahrah-e-Roomi, P.O. Amer Sidhu, Lahore	None
Packages Convertors Limited	Pakistan	100.00%	100.00%	Ē	nil Manufactı sale of pa material a products	Manufacturing and sale of packaging material and tissue products	4th floor, the Forum, Suite No. 416-422, G-20, Block 9, Khayaban-e-Jami, Clifton, Karachi, Pakistan	Shahrah-e-Roomi, P.O. Amer Sidhu, Lahore	Shahrah-e-Roomi, P.O. Amer Sidhu, Lahore
StarchPack (Private) Limited	Pakistan	100.00%	100.00%	ē	nil Manufa sale of produc and by	Manufacturing and sale of corn based starch products, its derivatives and by products	4th floor, the Forum, Suite No. 416-422, G-20, Block 9, Khayaban-e-Jami, Clifton, Karachi, Pakistan	Shahrah-e-Roomi, P.O. Amer Sidhu, Lahore	Shahrah-e-Roomi, P.O. Amer Sidhu, Lahore Village Lakhu Baryar, 7 Km Kot Radha Kishan Road, Off 4-Km Kasur - Raiwind
Packages Investments Limited	Pakistan	100.00%	100.00%	Ξ	nil Holding in vari	Holding of investment in various companies	4th floor, the Forum, Suite No. 416-422, G-20, Block 9, Khayaban-e-Jami, Cliffon, Karachi, Pakistan	Shahrah-e-Roomi, P.O. Amer Sidhu, Lahore	Hodd, Kasur None
Hoechst Pakislan Limited (formerly Sanofi Aventis Pakislan Limited)	Pakistan	41.07%	(*)	58.93%	(*) Manufa trading and rel	Manufacturing, sale and trading of pharmaceutical and related products.	Plot 23, Sector 22, Korangi Industrial Area, Karachi	Plot 23, Sector 22, Korangi Industrial Area, Karachi	Plot 23, Sector 22, Korangi Industrial Area, Karachi
Packages Trading FZCO	United Arab Emirates	100.00%	100.00%	Ē	nil Trading of products	Trading of packaging products	6 WB, 541, 5th Floor, Building 6 West B, P.O box 54598, Dubai Airport Freezone Authority	6 WB, 541, 5th Floor, Building 6 West B, P.O box 54598, Dubal Airport Freezone Authority	None

(\*) Hoechst Pakistan Limited was acquired during the year as explained in note 56. In 2022, it was an associate.

# 56.1.1 In addition to the offices mentioned above, the Group has following sales offices:

- 2nd Floor, G.D. Arcade, 73-E, Fazal-ul-Haq Road, Blue Area, Islamabad, Pakistan
- C-2, Hassan Arcade Nusrat Road, Multan Cantt., Pakistan
- House No. 18-B, Sir Abdullah Haroon Road, Near Marriott Hotel, Karachi
- Unit No 4, 17 Aziz Avenue, Canal Bank, Lahore
- Jaspal Arcade, Plot No 5, I&T Center, Sector G-8/4, Islamabad
- New Building located at, 31/E-I, Gulberg III, Lahore
- 71A, Small industrial state, Kohat Road, Peshawar
- No 502, 5th Floor, Plot no 74-Abdali Road, Multan
- P-833 situated at State Life Building No.02, Faisalabad

# 56.2 Non-controlling interests ('NCI')

Set out below is summarized financial information for each subsidiary that has non-controlling interests that are material to the Group. The amounts disclosed for each subsidiary are before inter-company eliminations.

	merly Sanofi-A	tan Limited (for- Aventis Pakistan note 56.2.1	Tri-Pack Fi	lms Limited	DIC Pakis	tan Limited	tors (Proprie	kages Conver- etary)Limited 56.2.2		nka (Private) s subsidiaries		Real Estate Limited
	2023	2022	2023	2022	2023	2022	2023	2022	2023	2022	2023	2022
Summarized statement						(Rupees in	thousand)					
of financial position												
Current assets	7,790,750	-	13,405,169	9,051,363	4,533,189	4,269,105	-	2,078,159	1,962,210	1,926,463	1,782,064	2,107,880
Current liabilities	4,398,924		13,436,927	8,141,639	3,273,276	2,881,539	-	3,844,039	1,132,584	1,584,342	4,611,496	5,457,725
Current net assets/(liabilities)	3,391,826		(31,758)	909,724	1,259,913	1,387,566		(1,765,880)	829,626	342,121	(2,829,432)	(3,349,845)
Non-current assets	20,687,506	-	21,385,074	14,675,714	1,217,764	533,301	-	1,973,197	1,035,247		11,666,577	11,424,186
Non-current liabilities	3,206,358	-	10,443,245	5,522,790	84,862	97,455	-	587,737	277,979	185,689	5,146,611	4,443,456
Non-current net assets	17,481,148	-	10,941,829	9,152,924	1,132,902	435,846	-	1,385,460	757,268	512,605	6,519,966	6,980,730
Net assets	20,872,974	-	10,910,071	10,062,648	2,392,815	1,823,412	-	(380,420)	1,586,894	854,726	3,690,534	3,630,885
Accumulated NCI	12,305,852		3,326,032	3,072,945	1,068,288	739,802		278,403	323,541	154,309	916,903	852,919
Summarized statement of comprehensive income												
Revenue	16,698,943		24,842,373	25,523,952	10,621,425	9,365,316		6,912,309	5,209,207	4,204,342	5,310,551	4,568,673
Profit for the year	674,917	-	1,123,370	863,506	1,066,774	670,571	-	(2,035,056)	504,953	399,514	224,046	284,532
Other comprehensive income/(loss)	72,433		(20,307)	(5,615)	2,630	(3,243)		210,940	425,147	(318,423)	1,540	(1,670)
Total comprehensive income/(loss)	747,350	-	1,103,063	857,891	1,069,404	667,328	-	(1,824,116)	930,100	81,091	225,586	282,862
Total comprehensive income/(loss)	397,746		228.914	10,345	471,325	242,800		(359,099)	106.648	2,859	55.663	70.670
allocated to NCI	397,740	<u>_</u>	228,914	10,343	4/1,323	242,800	<u>_</u>	(339,099)	100,048	2,809	33,003	70,678
Dividends paid to NCI			59,634	155,047	225,107	225,107	-		41,608		37,491	24,994
Summarized cash flows												
Cash flows from operating activities	1,568,801	-	2,995,392	4,947,176	999,374	277,402	-	45,712	1,317,395		1,245,722	1,568,280
Cash flows from investing activities	(965,683)	-	(7,254,547)	(1,480,260)	(758,340)	(206,901)	-	(7,095)	(55,435)		(1,183,834)	(1,687,497)
Cash flows from financing activities  Net increase/(decrease)	(47)	-	1,296,374	(1,781,967)	(297,246)	(581,040)	-	(20,612)	(720,419)	351,757	(1,467,938)	(283,625)
in cash and cash equivalents	603,071	-	(2,962,781)	1,684,949	(56,212)	(510,539)	-	18,005	541,541	234,247	(1,406,050)	(402,842)

**56.2.1** Financial information of Hoechst Pakistan Limited is from April 29, 2023 to December 31, 2023 since the associate was acquired on April 28, 2023 and has been consolidated with effect from that date as explained in note 57.

**56.2.2** Flexible Packages Convertors (Proprietary) Limited has been disposed of during the year as referred to in note 46.

# 56.3 Interests in associates and joint ventures

Set out below are the associates and joint ventures of the Group as at December 31, 2023 which, in the opinion of the directors, are material to the Group. The entities listed below have share capital consisting solely of ordinary shares, which are held directly by the Group. The country of incorporation or registration is also their principal place of business, and the proportion of ownership interest is the same as the proportion of voting rights held.

	Place of business /	% of owner	ship interest	Nature of	Measurement	Quoted f	air value	Carrying	gamount
Name of Entity	country of incorporation	2023	2022	relationship	method	2023	2022	2023	2022
Hoechst Pakistan Limited							(Rupees in	thousand)	
(formerly Sanofi-Aventis Pakistan Limited)	Pakistan	(*)	6.07%	Associate	Equity method	(*)	560,673	(*)	999,821
IGI Holdings Limited	Pakistan	10.54%	10.54%	Associate	Equity method	1,658,896	1,428,139	5,422,305	4,229,505
Plastic Extrusions (Proprietary) Limited	South Africa	0.00%	50.00%	Joint venture	Equity method	(**)	(**)	(***)	53,029
OmyaPack (Private) Limited	Pakistan	50.00%	50.00%	Joint venture	Equity method	(**)	(**)	563,768	535,125
Total equity accounted investments								5,986,073	5,817,480

# Business activities of Group's associates and joint ventures

Sanofi-Aventis Pakistan Limited is in the business of manufacture and sale of pharmaceutical products.

IGI Holdings Limited (formerly IGI Insurance Limited) is engaged in investment business.

OmyaPack (Private) Limited is engaged in manufacture and sale of high quality ground calcium carbonate products.

- (\*) Hoechst Pakistan Limited (formerly Sanofi-Aventis Pakistan Limited) was acquired during the year and has been consolidated as referred to in note 57.
- (\*\*) These are privately held entities for which no quoted price is available.
- (\*\*\*) Plastic Extrusions (Proprietary) Limited was a joint venture of FPCPL and has been disposed of during the year.

56.3.1 There are no commitments and contingent liabilities of the Group in respect of associates and joint ventures.

## 56.3.2 Summarized financial information of associates

The table below provides summarized financial information of those associates that are material to the Group. The information disclosed reflects the amounts presented in the financial statements of the relevant associates and not the Group's share of those amounts:

Hoechst Pakistan Limited

	(formerly Sa Pakistan	(formerly Sanofi-Aventis Pakistan Limted)*		ngs Limited
	2023	2022	2023	2022
	(Rupees in	n thousand)	(Rupees in	n thousand)
Summarized statement of financial position				
Current assets	-	9,064,118	34,787,759	22,989,972
Non-current assets		1,932,272	82,313,858	65,877,798
Total assets	-	10,996,390	117,101,617	88,867,770
Current liabilities	-	5,946,779	26,228,050	18,016,983
Non-current liabilities		13,500	24,710,905	19,761,008
Total liabilities		5,960,279	50,938,955	37,777,991
Net assets		5,036,111	66,162,662	51,089,779
Reconciliation to carrying amounts:				
Opening net assets	-	5,218,521	51,089,779	47,982,017
Profit for the year	-	213,011	3,911,640	2,879,451
Other comprehensive income/(loss) for the year	-	(118,568)	11,777,093	1,012,780
Staff cost in relation to share-based payments	-	12,490	-	-
Repayment of advance against preference shares	-	(000.040)	(ene 100)	(70 / 400)
Dividends paid Closing net assets		(289,343) 5,036,111	(606,180) 66,172,332	(784,469) 51,089,779
Orosity tiet assets		5,030,111	00,172,332	51,008,778
Group's share - %	(*)	6.07%	10.54%	10.54%
Group's share	-	999,821	5,422,305	4,229,505
Carrying amount		999,821	5,422,305	4,229,505
Summarized statement of comprehensive income				
Revenue	6,128,008	1,404,528	17,492,304	9,906,517
Profit/(loss) before tax	(481,048)	833,836	5,753,735	3,987,013
Profit/(loss) after tax	(582,786)	213,012	3,911,640	2,648,397
Other comprehensive loss		(118,568)	(309,781)	(309,781)
Total comprehensive income	(582,786)	94,444	3,601,859	2,338,616
Dividends received from associates		17,563	63,890	82,683

\* Consequent to the business combination as explained in note 57 of these consolidated financial statements, HPL was acquired during the year therefore, only summarised statement of comprehensive income has been presented for the period January 1, 2023 to April 28, 2023.

# 56.3.3 Summarized financial information of joint ventures

The table below provides summarized financial information of joint ventures that is material to the Group. The information disclosed reflects the amounts presented in the financial statements of the joint venture and not the Group's share of those amounts. These have been amended to reflect adjustments made by the entity when using the equity method, including fair value adjustments and modifications for differences in accounting policy:

OmvaPack (Private) Limited

Summarized statement of financial position	OmyaPack (P	rivate) Limited
outilitialized statement of infancial position	2023	2022
Current assets	(Rupees in	thousand)
Cash and bank balances	116,448	171,431
Other current assets	783,289	476,799
Total current assets Non-current assets	899,737 1,015,828	648,230 1,098,146
Non-Current assets	1,013,020	1,090,140
Current liabilities		
Financial liabilities (excluding trade payables)	128,214	51,740
Other current liabilities  Total current liabilities	428,246 556,460	395,093 446,833
Total Current habilities	550,400	440,633
Non-current liabilities		
Financial liabilities	139,552	184,751
Other non-current liabilities Total non-current liabilities	91,992 231,544	<u>44,517</u> 229,268
Net assets	1,127,561	1,070,275
	.,,	
Reconciliation to carrying amounts:		
Opening net assets	1,070,275	1,017,679
Transaction with owners in their capacity as owners (dividend paid)	(149,500)	(49,500)
Profit for the year	206,520	105,363
Other comprehensive income	266	(3,267)
Closing net assets	1,127,561	1,070,275
Group's share - %	50.00%	50.00%
Group's share	563,768	561,423
Carrying amount	563,768	561,410
Cummarized statement of comprehensive income		
Summarized statement of comprehensive income		
Revenue	1,550,080	1,105,950
Interest income	40,743	1,547
Depreciation and amortisation	113,200	103,351
Interest expense	31,513	33,286
Income tax expense	(131,837)	(25,321)
Profit before tax	338,356	130,684
Profit after tax	206,520	105,363
Other comprehensive loss	266	(3,267)
Total comprehensive Income	206,786	102,096
Dividends received from joint ventures	74,750	24,750

# 56.3.3.1 Individually immaterial joint ventures

In addition to the interests in joint ventures disclosed above, the Group also had interest in individually immaterial joint venture, Plastic Extrusions (Proprietary) Limited. The financial information of this Joint Venture is not available, therefore, it has not been presented as this joint venture has been disposed of during the year:

Aggregate carrying value of individually immaterial associates and joint ventures
Aggregate amounts of the Group's share of:
Profit from continuing operations
Other comprehensive income
Total comprehensive income

2023	2022
(Rupees in	thousand)
-	53,029
	0.000
-	6,239 7,881
-	14,120

# 57. Business combination

# 57.1 Acquisition method of accounting - IFRS 3 "Business Combination

The acquisition method of accounting is used to account for all business combinations, as detailed in note 4.7.

# 57.2 Summary of acquisition - Hoechst Pakistan Limited (formerly Sanofi-Aventis Pakistan Limited)

The Board of Directors of the Parent Company in their meeting resolved to purchase 35% shareholding held by Sanofi Foreign Participations B.V ('Sanofi BV') in Hoechst Pakistan Limited ('HPL') (formerly Sanofi-Aventis Pakistan Limited), a company principally engaged in the manufacturing, selling and trading of pharmaceutical and related products. The transaction was approved by the shareholders through a special resolution at the Extraordinary General Meeting of the Parent Company. Consequently, a Share Purchase Agreement ('Agreement') was entered into between the Parent Company and Sanofi BV dated April 29, 2022 to purchase 3,375,665 shares of HPL representing a stake of 35% in the shareholding. However, this transfer of shares was to be executed after satisfaction of certain preconditions mentioned in the Agreement. The Parent Company, in accordance with Listed Companies (Substantial Acquisition of Shares and Takeovers) Regulations, 2017 read with the Securities Act 2015 (together 'the Regulations') purchased 585,254 shares of ordinary shares of HPL representing 6.07% of the shareholding from the public.

During the year, on April 28, 2023, pursuant to the share purchase agreement with Sanofi BV, the Group has acquired 35% shareholding represented by 3,375,665 shares of HPL at a negotiated purchase price of Rs 940 per share. The Group now has a total shareholding of 41.07% in HPL. The Group management has made a detailed assessment under International Financial Reporting Standard (IFRS) 10: "Consolidated Financial Statements" and considers HPL to be its subsidiary as it has de-facto control over it. The Group management has concluded that the Group controls HPL even though it holds less than half of the voting rights of this subsidiary. This is because the Group is the largest shareholder with a 41.07% equity interest, while the remaining shares are widely dispersed. Accordingly, HPL has been consolidated with effect from April 28, 2023.

## 57.3 Purchase consideration

In addition to the shares acquired on August 30, 2022, the Group on April 28, 2023, acquired 3,375,665 shares from Sanofi B.V pursuant to the Share Purchase Agreement at a negotiated purchase price of Rs 940 per share amounting to Rs 3,173.125 million (excluding transaction costs) which represents 35% of shareholding in HPL. Consequently, the total shareholding in HPL was increased to 41.07%.

# 57.4 Acquisition related costs

Acquisition-related costs amounting to Rs 19.513 million have been recognised in gains and losses relating to business combinations in the consolidated statement of profit or loss.

# 57.5 Identifiable assets acquired and liabilities assumed

International Financial Reporting Standard 3, (IFRS 3) 'Business Combinations', requires that all identified assets and liabilities acquired in a business combination should be carried at fair values in the acquirer's balance sheet and any intangible assets acquired in the business combination are required to be separately recognized at fair values.

The acquisition has been accounted for by applying the purchase method in accordance with the requirements of IFRS - 3. IFRS - 3 allows the acquirer a maximum period of one year from the date of acquisition to finalize the determination of fair value of the assets and liabilities and to determine the value of any intangible asset separately identified.

During the year, the Group carried out an exercise to firm up the fair values of net assets acquired, to complete the acquisition accounting within a period of twelve months from the date of acquisition in accordance with IFRS 3 'Business Combinations'. Accordingly, the fair values of net assets acquired and gain on bargain purchase are determined. The effect of these adjustments has been taken from the date of acquisition pursuant to the requirements of IFRS 3 'Business Combinations'.

Carrying

20,192,993

The recognised amounts of acquired net assets are as follows:

	values as at April 28, 2023	Fair value adjustment	Recognised values
	(F	Rupees in thousand	d)
Assets			
Property, plant and equipment	1,824,791	12,915,842	14,740,633
Investment property	32,378	568,744	601,122
Intangible assets	17,472	5,563,762	5,581,234
Long-term loans to employees	4,616	-	4,616
Long-term deposits	15,983	-	15,983
Deferred taxation - net	203,025	(203,025)	-
Stores and spares	96,695	-	96,695
Stock-in-trade	6,048,149	-	6,048,149
Trade debts	598,386	-	598,386
Loans and advances	239,371	-	239,371
Trade deposits and short-term prepayments	1,642,460	-	1,642,460
Other receivables	686,350	-	686,350
Taxation - net	1,396,717	-	1,396,717
Cash and bank balances	139,760	_	139,760
	12,946,153	18,845,323	31,791,476
Liabilities			
Deferred liabilities	9,000	-	9,000
Defined benefit plan - gratuity fund	50,049		50,049
Deferred taxation - net	-	3,111,437	3,111,437
Contract liabilities	276,889	-	276,889
Trade and other payables	7,487,048	-	7,487,048
Current maturity of deferred liabilities	18,937	-	18,937
Bank overdraft	617,275	-	617,275
Accrued mark-up	17,302	-	17,302
Unclaimed dividend	8,263	-	8,263
Unpaid dividend	2,283	_	2,283
	8,487,046	3,111,437	11,598,483

Fair value of net assets acquired

The fair value of acquired trade receivables is Rs 598.386 million which is equal to its carrying amount. The gross contractual amount for trade receivables due is Rs 598.386 million, of which an immaterial amount is expected to be uncollectible. The fair value of all other acquired receivables is also equal to their gross contractual amounts.

The acquired business contributed revenues of Rs 15,240.941 million and profit of Rs 956.695 million to the Group for the period from April 29, 2023 to December 31, 2023.

If the acquisition had occurred on January 1, 2023, consolidated pro-forma revenue and profit for the year ended December 31, 2023 would have been Rs 163,100.090 million and Rs 9,906.479 million respectively. These amounts have been calculated using HPL's revenues and HPL's net profit.

The carrying value of identifiable assets acquired and liabilities assumed, except leasehold land, buildings and plant and machinery, included in property, plant and equipment, and intangible assets approximate their fair values. The Group has carried out fair valuation exercise and incorporated fair value adjustments in these consolidated financial statements.

# 57.6 Gain on bargain purchase

At the acquisition date, Management determined that acquisition of HPL was a bargain purchase as the provisional fair value of net assets acquired exceeded the fair value of purchase consideration paid by the Group. Under IFRS 3: "Business Combinations", a bargain purchase represents an economic gain, which was immediately recognised by the acquirer in profit or loss. Gain on bargain purchase arising from the acquisition is as follows:

	values
	(Rupees in thousand)
Fair value of identifiable net assets Percentage of identifiable net assets acquired	20,192,993 41.07% 8,293,002
Purchase consideration paid in cash Fair value of equity interest held in HPL	3,173,125
held before the business combination	409,678
Total purchase consideration	3,582,803
Gain on bargain purchase	4,710,199

The Group recognised a loss of Rs 554.786 million as a result of measuring at fair value its 6.07% equity interest in HPL held before the business combination. The loss has been recognised in gains and losses relating to business combinations in the consolidated statement of profit or loss for the year ended December 31, 2023.

The reconciliation of bargain purchase gain recognised in 'other income' is as follows:

values
(Rupees in thousand)
4,710,199
554,786
19,513
574,299
4,135,900
(3,173,125)
139,760
(617,275)
(477,515)
(3,650,640)

Recognised

Recognised

### 57.8 Fair valuation

# i) Property, plant and equipment

## Level 2 fair values

Fair value of Property, plant and equipment is based on the valuation carried out by an independent valuer. The valuation is considered to be level 2 in the fair value hierarchy due to significant observable inputs used in the valuation. The different levels have been defined in note 55.5.

# Valuation techniques used to derive level 2 fair values

Market comparison technique and cost technique: The valuation model considers market prices of similar items when they are available, and depreciated replacement cost when appropriate. Depreciated replacement cost reflects adjustments for physical deterioration as well as functional and economic obsolescence.

# ii) Intangible assets

### Level 3 fair values

In the absence of current prices in an active market, the fair value is determined by an independent valuer using the income approach. The valuation is considered to be level 3 in the fair value hierarchy due to significant unobservable inputs used in the valuation. The different levels have been defined in note 55.5.

# Valuation techniques used to derive level 3 fair values

Relief-from-royalty method: The relief-from-royalty method considers the discounted estimated royalty payments that are expected to be avoided as a result of the trademarks being owned.

### Date of authorization for issue 58.

These consolidated financial statements were authorized for issue on March 26, 2024 by the Board of Directors.

### **59. Events after the reporting date**

The Board of Directors has proposed a final cash dividend for the year ended December 31, 2023 of Rs 27.50 per share (2022: Rs 27.50 per share), amounting to Rs 2,457.937 million (2022: Rs 2,457.937 million) at their meeting held on March 26, 2024 for approval of the members at the Annual General Meeting to be held on April 29, 2024.

### 60. **Corresponding figures**

Corresponding figures have been re-arranged and reclassified, wherever necessary, for the purposes of comparison and better presentation. However, no significant rearrangements have been made.

Chief Executive Officer

S.a. mend

Chief Financial Officer

A LANDON

# Shareholders' Information

# **Registered Office**

4<sup>th</sup> Floor, The Forum Suite # 416-422, G-20, Block 9 Khayaban-e-Jami, Clifton Karachi - 75600

Tel: (021) 35874047 - 49 Fax: (021) 35860251

## **Share Registrar**

FAMCO Share Registration Services (Pvt.) Limited 8-F, Next to Hotel Faran Nursery, Block 6, P.E.C.H.S. Shahrah-e-Faisal Karachi - 75400

Tel: (021) 34380101-2 Fax: (021) 34380106

### **OWNERSHIP**

On December 31, 2023, there were 3,976 members on the Company's ordinary share register.

## **DIVIDEND PAYMENT**

The Board of Directors of the Company has recommended a 275% (Rs 27.50) final dividend for the year ended 2023. The proposal shall be placed before the shareholders of the Company in the Annual General Meeting for their consideration and approval on Monday, April 29, 2024. The dividend shall be paid with in ten working days from the date of AGM, if approved by the shareholders, and the same will be directly credited to the designated bank accounts of the shareholders listed in the Company's share register at the close of business on Monday, April 22, 2024, and shall be subject to the Zakat and tax deductions as per applicable laws.

Financial Calendar					
RESULTS					
First quarter ended March 31, 2023	Approved and announced on	26-04-2023 27-04-2023			
Half year ended June 30, 2023	Approved and announced on	25-08-2023 28-08-2023			
Third quarter ended September 30, 2023	Approved and announced on	26-10-2023			
Year ended December 31, 2023	Approved and announced on	26-03-2024			
DIVIDEND					
Final – Cash (2022)	Approved on Statutory time limit up to which payable Paid on	28-04-2023 12-05-2023 10-05-2023			
69th Annual General Meeting to be held on		29-04-2024			

# **Listing on Stock Exchange**

The equity shares of Packages Limited (the "Company") are listed on the Pakistan Stock Exchange Limited (PSX).

## **Stock Code**

The trading symbol for dealing in equity shares of Packages Limited at the PSX is 'PKGS'.

# **Share Registrar**

The shares department of the Company is operated by FAMCO Share Registration Services (Pvt.) Limited and serves around 3,976 of its shareholders. It is managed by a well-experienced team of professionals and is equipped with the necessary infrastructure in terms of computer facilities and comprehensive set of systems and procedures for conducting the registration function.

The Share Registrar has online connectivity with the Central Depository Company of Pakistan Limited (CDC). It undertakes activities pertaining to dematerialization of shares, share transfers, transmissions, issue of duplicate/replaced share certificates, change of address and other related matters.



For assistance, shareholders may contact either the Registered Office or the Share Registrar at details appearing below:

# **Contact persons:**

**Mr. Ubaid Hussain/Ms. Suman Kishore** Tel. (021) 35874047-49 Ext: 237 & 233

Fax. (021) 35860251

Email: shares.desk@packages.com.pk

# Muhammad Taha

Tel. (021) 34380101-5 Fax. (021) 34380106

Email: info.shares@famcosrs.com.pk

# **Service Standards**

Packages Limited has always endeavored to provide its investors and shareholders with prompt services. Listed below are various services and the maximum time limits set for their execution, subject to receipt of the complete set of required documents:

	For requests received through post or over the counter
Transfer of shares	15 days after receipt
Transmission of shares	15 days after receipt
Issue of duplicate share certificates	30 days after receipt
Updating of IBAN	2 working days after receipt
Change of address	2 days after receipt

Well qualified personnel of Share Registrar have been entrusted with the responsibility of ensuring that services are rendered within the set time limits.

# **Statutory Compliance**

During the year, the Company has complied with all applicable provisions, filed all returns/forms and furnished all the relevant and prescribed information.

## **Dematerialization of Shares**

The equity shares of the Company are under the dematerialization category. As of date, 72.73% of the equity shares of the Company have been dematerialized by the shareholders.

Members holding shares in physical form are encouraged to convert their physical shares into Book-Entry-Form (CDC) pursuant to the requirements of Section 72 of the Companies Act, 2017.

# **Investors' Grievances**

To date none of the investors or shareholders has filed any letter of complaint against any service provided by the Company to its shareholders.

# **Legal Proceedings**

No case has ever been filed by shareholders against the Company for non-receipt of shares/refund.

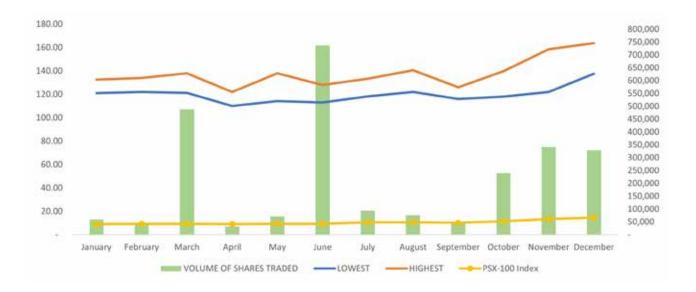
# **Web Presence**

Updated information regarding the Company can be accessed at its website, www.packages.com.pk. The website contains the latest financial results of the Company along with its profile and corporate philosophy.

# **Share Price/Volume**

The monthly high and low prices and the volume of shares traded on the Pakistan Stock Exchange during the financial year 2023 are as under:

Month	Share price on the PSX (Rs.)		Volume of Shares	PSX-100 Index
WOITH	Highest	Lowest	Traded	Close
January	385.00	331.18	84,100	41,007.52
February	390.00	340.00	46,000	42,466.59
March	369.00	333.00	248,300	41,874.04
April	340.00	311.00	212,100	41,580.85
May	410.00	322.00	1,756,700	42,241.98
June	399.95	367.55	50,824	42,142.71
July	400.00	366.00	1,383,960	48,034.59
August	394.99	345.00	852,783	48,764.55
September	379.99	316.00	77,831	46,421.15
October	433.00	367.00	788,075	51,920.27
November	480.00	420.00	314,068	60,730.26
December	575.00	457.10	5,788,393	66,426.78



# Pattern of Shareholding

The shareholding pattern of the equity share capital of the Company as of December 31, 2023 is as follows:

Sh	areholding	Newstand	<b>T</b>
From	То	Number of shareholders	Total shares held
1	100	1,919	44,963
101	500	776	221,506
501	1,000	350	277,560
1,001	5,000	538	1,282,118
5,001	10,000	145	1,091,157
10,001	15,000	43	543,337
15,001	20,000	27	482,594
20,001	25,000	22	490,853
25,001	30,000	25	692,282
30,001	35,000	18	587,529
35,001	40,000	7	260,831
40,001	45,000	7	298,430
45,001	50,000	5	238,391
50,001	55,000	5	260,562
55,001	60,000	4	225,695
60,001	65,000	5	312,607
65,001	70,000	4	263,259
70,001	75,000	3	217,028
75,001	80,000	5	391,971
85,001	90,000	2	176,999
95,001	100,000	1	94,351
100,001	105,000	2	199,700
110,001	115,000	2	208,494
130,001	135,000	1	113,800
135,001	140,000	1	135,037
140,001	145,000	2	283,951
150,001	155,000	2	297,828
155,001	160,000	3	458,305
170,001	175,000	1	157,806
180,001	185,000	1	165,461
190,001	195,000	1	186,825
195,001	200,000	2	385,966
220,001	225,000	2	398,800
240,001	245,000	1	210,005
245,001	250,000	1	221,210
255,001	260,000	1	241,975

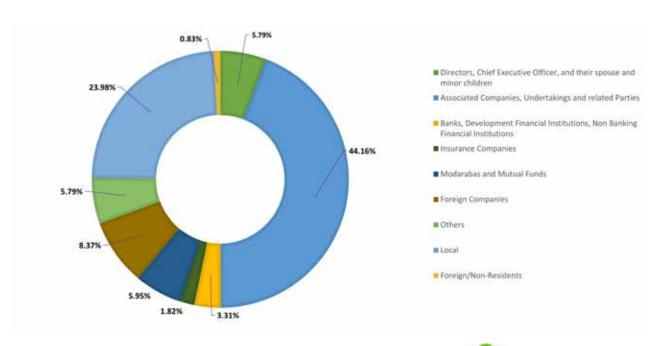
Shareholding		Number of shoreholders	Tatalahamadadd
From	То	Number of shareholders	Total shares held
260,001	265,000	1	250,000
270,001	275,000	1	264,239
275,001	280,000	1	281,500
280,001	285,000	1	287,290
285,001	290,000	1	293,377
300,001	305,000	2	607,668
305,001	310,000	1	316,135
320,001	325,000	1	322,842
345,001	350,000	1	345,987
365,001	370,000	1	361,366
380,001	385,000	1	403,055
400,001	405,000	1	421,300
420,001	425,000	1	467,000
465,001	470,000	1	478,967
595,001	600,000	1	600,000
640,001	645,000	1	628,925
660,001	665,000	1	660,036
755,001	760,000	1	757,482
820,001	825,000	1	819,400
890,001	895,000	1	821,714
975,001	980,000	1	892,479
985,001	990,000	1	975,237
990,001	995,000	1	986,600
1,070,001	1,075,000	1	990,641
1,195,001	1,200,000	1	1,198,668
1,955,001	1,960,000	1	1,250,457
2,065,001	2,070,000	1	1,450,390
2,285,001	2,290,000	1	1,874,970
2,530,001	2,535,000	1	2,000,000
2,845,001	2,850,000	1	2,067,893
3,500,001	3,505,000	1	2,287,175
3,610,001	3,615,000	1	2,533,529
3,915,001	3,920,000	1	2,577,184
4,545,001	4,550,000	1	2,784,429
5,395,001	5,400,000	1	3,299,993
26,705,001	26,710,000	1	3,504,115
		3,976	89,379,504

# **Details of Shareholdings**

Shareholders' category	Number of shareholders	Number of shares held
i. Associated Companies, Undertakings and Related Parties		
IGI Investments (Pvt.) Limited	1	26,707,201
Babar Ali Foundation	3	9,927,905
Trustees Packages Limited (Employees P.F.)	1	2,067,893
Trustees Packages Limited (Management Staff P.F)	1	660,036
Trustees Packages Limited (Employees G.F) IGI Finex Securities Limited	1 1	104,494
	8	20 467 520
Total:		39,467,530
ii. Modarabas & Mutual Funds		
CDC - Trustee National Investment (Unit) Trust	1	3,299,993
CDC - Trustee Meezan Islamic Fund	1	628,925
CDC - Trustee MCB Pakistan Stock Market Fund	1	272,214
CDC - Trustee NIT Equity Market Opportunity Fund	1	192,482
CDC - Trustee Atlas Stock Market Fund	1	186,825
CDC - Trustee Alhamra Islamic Stock Fund	1	165,461
CDC - Trustee Al Meezan Mutual Fund	1	149,178
CDC - Trustee Atlas Islamic Stock Fund	1	99,700
CDC - Trustee Meezan Tahaffuz Pension Fund - Equity Sub Fund	1	94,351
CDC - Trustee Alhamra Islamic Asset Allocation Fund	1	74,562
CDC - Trustee MCB Pakistan Asset Allocation Fund	1	33,300
CDC - Trustee Meezan Balanced Fund	1	26,473
CDC - Trustee Pakistan Capital Market Fund	1	18,400
CDC - Trustee APIF Equity Sub Fund	1	16,500
CDC - Trustee APF Equity Sub Fund	1	16,000
CDC - Trustee Meezan Dedicated Equity Fund	1	11,134
CDC - Trustee Atlas Islamic Dedicated Stock Fund CDC - Trustee AKD Index Tracker Fund	1	8,000 7,893
CDC - Trustee ARD Index Tracker Fund CDC - Trustee NIT Islamic Equity Fund	1	6,743
CDC - Trustee Meezan Asset Allocation Fund	1	5,518
CDC - Trustee NIT Asset Allocation Fund	1	5,000
CDC - Trustee First Capital Mutual Fund	1	1,750
First Tri-Star Modaraba	1	259
Total:	23	5,320,661
	:	
iii. Directors and their spouse(s) and minor children	0	4 964 950
Syed Hyder Ali	2	4,864,359
Syed Shahid Ali Towfiq H. Chinoy	1 1	153,145 113,800
Amina Hyder Ali	1	24,919
Syed Aslam Mehdi	1	10,081
Tarig Igbal Khan	1	6,000
Azra Tariq	1	4,100
Osman Khalid Waheed	1	1,000
Saba Kamal	1	300
Hasan Askari	1	100
Atif Aslam Bajwa	1	100
Total:	12	5,177,904
iv. Executives	5	3,785,378

Shareholders' category	Number of shareholders	Number of shares held
v. Banks, Development Financial Institutions and		
Non-Banking Financial Institutions	15	2,962,596
vi. Shareholders Holding 10% or more Voting Rights		
IGI Investments (Pvt.) Limited	1	26,707,201

S.No.	Shareholders' category	Number of shareholders	No. of shares	%
1	Directors, Chief Executive Officer, and their spouse and minor children	12	5,177,904	5.79
2	Associated Companies, Undertakings and Related Parties	8	39,467,530	44.16
3	Banks, Development Financial Institutions & Non-Banking Financial Institutions	15	2,962,596	3.31
4	Insurance Companies	11	1,622,329	1.82
5	Modarabas and Mutual Funds	23	5,320,661	5.95
6	Foreign Companies	14	7,479,461	8.37
7	General Public:			
	a. Local	3,594	21,434,448	23.98
	b. Foreign/Non-Resident	204	737,661	0.83
8	Others	95	5,176,914	5.79
	Total	3,976	89,379,504	100.00

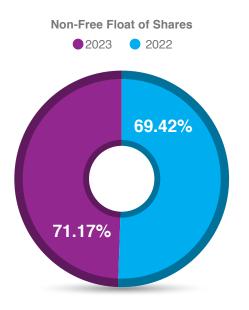


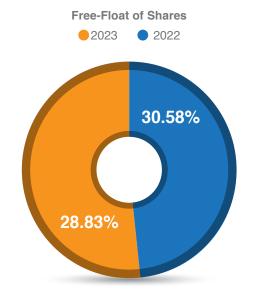
# Free Float and Non-Free Float of Shares

Free Float of shares Non-Free Float of shares

**Total No. of shares** 

2023	2022
25,768,498	27,332,716
63,611,006	62,046,788
89,379,504	89,379,504



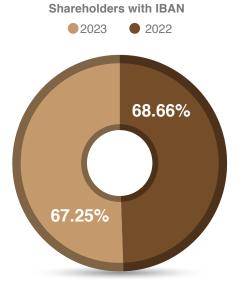


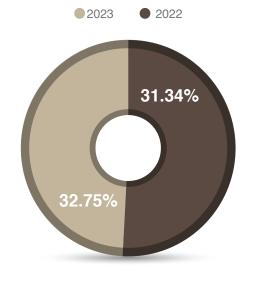
# Shareholders with IBAN & Non-IBAN

Shareholders with IBAN Shareholders with Non-IBAN

**Total No. of shareholders** 

2023	2022
2,674	2,885
1,302	1,317
3,976	4,202





**Shareholders with Non-IBAN** 

# Notice of 69th Annual General Meeting

Notice is hereby given that the 69th Annual General Meeting of the shareholders of Packages Limited will be held at the Institute of Chartered Accountants of Pakistan (ICAP), Chartered Accountants Avenue, Block 8 Clifton, Karachi, on Monday, April 29, 2024 at 04:00 p.m. and virtually via Zoom to transact the following business:

# **ORDINARY BUSINESS**

- 1) To confirm the minutes of the last Extra Ordinary General Meeting of the Company held on May 29, 2023.
- 2) To receive, consider and adopt the Audited Financial Statements of the Company together with the Directors' and Auditors' Report thereon for the year ended December 31, 2023.



www.packages.com.pk/financial-reports/

- 3) To consider, approve and declare the dividend on the ordinary and preference shares of the Company. The Directors have recommended a final cash dividend for the year ended December 31, 2023.
  - a) to the preference share/convertible stock holder (International Finance Corporation) at the rate of Rs. 26.787 (14.098%) per preference share/convertible stock of Rs. 190 proposed by the Board in terms of and as adjusted under the Subscription Agreement between Packages Limited and International Finance Corporation, totaling Rs. 219,298,977; and
  - b) to the ordinary shareholders at the rate of Rs. 27.50 (275%) per ordinary share of Rs. 10.
- 4) To appoint external auditors of the Company for the ensuing year and to fix their remuneration. The current auditors, M/s. A.F. Ferguson & Co. (Chartered Accountants), being eligible to do so, have consented to be appointed as auditors and the Board of Directors has recommended their appointment.

# **ANY OTHER BUSINESS**

1) To transact any other business with the permission of the Chair.

By Order of the Board

April 08, 2024 IQRA SAJJAD
Karachi Company Secretary

# **Participation in the AGM Proceedings Virtually**

The Securities and Exchange Commission of Pakistan ("SECP") has vide its circulars issued from time to time has directed the listed companies to hold general meetings virtually in addition to the requirements of holding physical meetings. The shareholders interested in attending the AGM virtually are requested to get themselves registered by sending their particulars at the designated email address **shares.desk@packages.com.pk** mentioning their name, folio number and email address by the close of business hours on April 25, 2024. The log-in credentials and link to participate in the AGM and would be provided to the registered shareholders via a response email. The shareholders are also encouraged to send their comments/suggestions, related to the agenda items of the AGM on the abovementioned email address by the same date.

## Notes:

1. In accordance with Section 223 of the Companies Act, 2017 and pursuant to SRO 389(1)/2023 dated 21 March 2023, the audited financial statements of the Company for the year ended December 31, 2023, along with the Directors', Auditors', and Chairman Report thereon, Notice of Annual General Meeting, and other related materials have been made available on the Company's website and published for sharing using a QR Code.

The Company has obtained shareholders' approval to do so in one of its General Meetings. Furthermore, members are hereby informed that pursuant to Section 223(6) and 473 of the Companies Act 2017, whereby circulation of Audited Financial Statements and Notice of the Meeting has been allowed in electronic format through email, the same has been circulated through email in cases where email address has been provided by the member to the Company and hence the consent of member to receive the copies through email is not required.

Members can request a hard copy of the same, which shall be provided free of cost, within one week, if a request has been made by the member on the standard request form available on the website of the Company.

- 2. The Share Transfer Books of the Company will be closed for determining the entitlement for the payment of final cash dividend from Tuesday, April 23, 2024 to Monday, April 29, 2024 (both days inclusive). Transfer requests received at the office of the Share Registrar of the Company at M/s FAMCO Shares Registration Services (Pvt.) Limited, 8-F, Next to Hotel Faran, Nursery, Block 6, P.E.C.H.S., Shahrah-e-Faisal, Karachi at the close of business on Monday, April 22, 2024 will be treated in time for the purposes of entitlement to the transferees.
- 3. A member entitled to attend and vote at the meeting may appoint another person as his/her proxy to attend, speak and vote at the meeting on his/her behalf. Instrument appointing proxy must be deposited at the Registered Office of the Company situated at 4<sup>th</sup> Floor, The Forum, Suite # 416-422, G-20, Block 9, Khayaban-e-Jami, Clifton, Karachi not less than 48 hours before the time of the meeting.
- 4. Shareholders holding physical shares are also required to bring their original Computerized National Identity Card CNIC and/or copy of CNIC of shareholder(s) of whom he/she/they hold proxy(ies) for. Such shareholder(s) shall not be allowed to attend and/or sign the Register of Shareholders/Members at the AGM without such CNIC(s).
- 5. The CDC Account Holders and Sub-Account Holders, whose registration details are available in the Share Book Details Report, shall be required to produce their respective original CNIC or original passport at the time of attending the Annual General Meeting to facilitate identification. Such Account Holders and Sub-Account Holders should also bring/know their respective participation I.D. No. and the CDC Account No. and in case of Proxy, he/she must enclose an attested copy of his/her CNIC or Passport. Representative(s) of corporate member(s) should bring attested copy of Board Resolution/Power of Attorney and/or all such documents that are required for such purpose and enumerated under Circular No. 1 dated 26 January 2000 issued by the SECP. Proxy form is also available on the Company's website and can be downloaded from www.packages.com.pk

# **Statutory Code of Conduct at AGM**

Members are requested to observe the Statutory Code of Conduct at the AGM in accordance with Section 215 of the Companies Act, 2017 and Regulation 28 of the Companies (General Provisions and Forms) Regulations, 2018, whereby shareholders are not permitted to exert influence or approach the Management directly for decisions which may lead to creation of hurdles in the smooth functioning of the Management. As mentioned in these provisions, shareholders shall not bring material that may cause threat to participants or premises where the AGM is being held, confine themselves to the agenda items covered in the notice of the AGM and shall not conduct themselves in a manner to disclose any political affiliation. Additionally, the Company is not permitted to distribute gifts in any form to its shareholders in its meetings as per Section 185 of Companies Act, 2017.



# Withholding Tax on Dividend Income

- a. Pursuant to Section 150 of the Income Tax Ordinance, 2001, withholding tax on dividend paid will be deducted for 'Filer' and 'Non-Filer' shareholders at 15% and 30% respectively. All members/shareholders whose names are not entered into the Active Tax-payers List (ATL) provided on the website of the Federal Board of Revenue (FBR), despite the fact that they are filers, are advised to make sure that their names along with their valid CNICs/NTNs (National Tax Numbers) are entered into ATL, before April 22, 2024; enabling the Company to make required tax deduction on the amount of cash dividend. Accordingly, shareholders are also advised to check and ensure their respective status as appearing in the ATL available at FBR's website http://www.fbr.gov.pk/ as well as to ensure that their CNIC/Passport number has been recorded by the Participant/Investor Account Services or by Share Registrar (in case of physical shareholding). Corporate bodies (non-individual shareholders) should ensure that their names and NTN are available in the ATL maintained on FBR website and recorded by respective Participant/Investor Account Services or in case of physical shareholding by Company's Share Registrar.
- b. According to the FBR, withholding tax in case of joint shareholders accounts will be determined separately based on the 'Filer/ Non-Filer' status of the principal shareholder as well as the status of the joint holder(s) as per their shareholding proportions. Members that hold shares jointly with other shareholders are requested to provide, in writing, the shareholding proportions of the principal shareholder and the joint holder(s) in respect of shares held by them to the Company's Share Registrar, M/s FAMCO Shares Registration Services (Pvt.) Limited. In case the required information is not provided to the Company's Registrar by April 22, 2024 it will be assumed that the shares are held in equal proportion by the principal shareholder and the joint holder(s).
- c. Withholding tax exemption from dividend income shall only be allowed if a copy of valid tax exemption certificate is made available to the Company's Share Registrar by April 22, 2024.
- d. Non-resident shareholder(s) shall submit declaration of such undertaking with copy of valid passport under definition contained in Section 82 of the Income Tax Ordinance, 2001 for determination of their residential status for the purposes of tax deduction on dividend to the Company Share Registrar latest by April 22, 2024. Member may send a declaration using a standard format as placed on Registrar and Company's websites as mentioned below:

www.famcosrs.com & www.packages.com.pk

## **Zakat Deduction**

To claim exemption from compulsory deduction of Zakat, shareholders are requested to submit a notarized copy of Zakat Declaration Form "CZ-50" on NJSP of Rs. 50/- to the Share Registrar. In case shares are held in scrip less form such Zakat Declaration Form (CZ -50) must be uploaded in the CDC account of the shareholder, through their participant/ Investor Account Services. Further, Non-Muslim shareholders are also required to file Solemn Affirmation (on the format available on Company's website) with the Share Registrar of the Company in case shares are held in physical certificates or with CDC Participant/Investor Account Services in case shares are in scripless form. No exemption from deduction of Zakat will be allowed unless the above documents complete in all respects have been made available as above.

Payment of Cash Dividend Through Electronic Mode (Mandatory)

Under the Section 242 of the Companies Act, 2017, it is mandatory for all listed companies to pay cash dividend to its shareholders through electronic mode directly into the bank account designated by the entitled shareholders. In order to receive dividend directly into their bank account.

Furthermore, in accordance with the Companies (Distribution of Dividend) Regulations, 2017, shareholders are advised to provide their CNIC Number and International Bank Account Number (IBAN) details, if they have not already done so, to our Share Registrar (if shares are held in physical form) at their above-referred office address or to the respective Participants/Broker (if shares are held through CDS Account). In case of non-receipt of information, the Company will be constrained to withhold payments of dividend.

## **Unclaimed Dividend/Shares**

Under Section 244 of the Companies Act, 2017 the Company is required to approach shareholders to claim their unclaimed dividend/shares. In this regard the Company has been reaching out to its shareholders by publishing notices in newspapers after sending individual letters. Those shareholders, who have not claimed their dividend amounts as yet, are hereby once again requested to ensure that their claims for unclaimed dividend amounts and/or shares certificate are lodged promptly.

# **Submission of Copy of Valid CNIC and/or NTN (Mandatory)**

Further to SECP's directives, including SRO 831(1)/2012 and other relevant rules, for processing of electronic dividend the shareholder should provide CNIC number, except in the case of minor(s) and corporate shareholders.

Accordingly, individual members who have not yet submitted a copy of their valid CNIC to the Company's Share Registrar are once again requested to send their CNIC copy at the earliest directly to the Company's Share Registrar. Corporate members are requested to provide their NTN and Folio Number along with the authorized representative's CNIC copy.

As per Regulation No. 6 of the Companies (Distribution of Dividend) Regulations, 2017 and Section 243(3) of the Companies Act, 2017, the Company will be constrained to withhold payment of dividend to shareholders in case of non-availability of CNIC and/or NTN of the shareholder or authorized person, as the case may be.

# Change of Particulars (Postal/Email Address and IBAN etc.)

Shareholders having physical shares are requested to promptly notify any change in their particulars to Company's Share Registrar, in writing whereas CDC account holders are requested to update their addresses with their CDC Participant/CDC Investor Account Services on immediate basis of any change occurring in the particulars.

# **Conversion of Physical Shares into CDC Account**

As per Section 72 of the Companies Act, 2017, every existing listed company shall be required to replace its physical shares with book-entry form in a manner as may be specified and from the date notified by the SECP. The Company has reached out to its shareholders through newspaper notices requesting those who have physical shareholding. The shareholders are hereby again encouraged to open a CDC sub-account with any broker or Investor Account directly with CDC to convert their physical shares into scripless form. This is beneficial in many ways, including safe custody and sale of shares, any time they want, as the trading of physical shares is not permitted as per existing regulations of the Pakistan Stock Exchange.

## Postal Ballot/E-Voting

In accordance with the Companies (Postal Ballot) Regulations, 2018, for the purpose of Election of Directors and for any other agenda item subject to the requirements of Section 143 and 144 of the Companies Act, 2017, members holding in aggregate 10% or more shareholding as per law, will be allowed to exercise their right of vote through postal ballot i.e. by post or e-voting, in the manner and subject to conditions contained in aforesaid Regulations.

The Company Secretary
Packages Limited
4th Floor, The Forum, Suite No. 416-422, G-20,
Block-9, Khayaban-e-Jami, Clifton,
Karachi-75600, Pakistan

# Form of Proxy

69th Annual General Meeting

I/W	/e			
of .				being member(s) of
Pa	ckages Limited and h	nolder of		
Ord	dinary Shares as per	Share Register Folio	and/or C	DC Participant I.D. No. and
Sul	b Account No	h	ereby appoint Mr./Ms	of
		or failing him / he	r	
my of A	/our behalf at the Six April 2024, at 04:00 p countants Avenue, C	cty-Ninth Annual General Mon.m. at the Auditorium of the lifton, Karachi and at any a	•	eld on Monday, the 29th day
Sig	ned	this day of	2024.	
1.	Witness			
	Signature:			
	Name:		Signature	Please affix
	Address:			Rupees five revenue stamp
	CNIC or			
	Passport No.			
2.	Witness			(Signature should agree with the specimen signature registered with the Company)
	Signature:			. , ,
	Name:			
	Address:			
	CNIC or			
	Passport No.			

## Note:

Proxies must be received by the Company not less than 48 hours before the meeting. A proxy need not be a member of the Company.

CDC Shareholders and their Proxies are requested to attach an attested photocopy of their Computerized National Identity Card or Passport with this proxy form before submission to the Company.



# تشكيل نيابت داري

# 69وال سالانه اجلاسِ عام

ا کن		بطور پیکجز کمیٹڈ
ن وحامل	عام خصص بمطابق شيئررج	ڙِ فوليونمبر
تصص کی تعداد)	اورذیلی کھا تہ نمبر	یا بصورت دیگر
ا کن	يا بصورت ديگر	ماكن
		ا كاؤنٹنٹس، چارٹرڈ اكاؤنٹنٹس ايونيو، بلاك 8 كلفٹن كراچى ميں ريمہ ::
نعقد یا ملتوی ہونے والا 69واں سالانہ ا	ہلاسِ عام میں رائے دہندگی کے لئے اپنا نما ئندہ مقر	ر تا / کرنی ہوں۔
نتخط کیے گئے مور خہ	2024	
گوامان:		
رستخط:		
ئام:		
:ૠૢૻ		
سى اين آئى سى يا ياسپورٹ نمبر:		
**************************************		وستخط:
وستخط:		(دستخط سمپنی کے پاس درج نمونہ
نام:		دستخط کے مطابق ہونے چا بیئے)
:=;		

. نوك:

۔۔۔ پراکسیز کے مؤثر ہونے کے لئے لازم ہے کہ وہ اجلاس سے 48 گھٹنے قبل سمپنی کو موصول ہوں۔ نیابت دار کا سمپنی کا رکن ہوناضروری نہیں ہے۔ سی ڈی سی کے خصص یافتگان اور ان کے نمائندوں سے التماس ہے کہ وہ اپنے کمپیوٹر ائزڈ قومی شاختی کارڈنمبریا پاسپورٹ کی تصدیق کا پی پراکسی فارم کے ساتھ سمپنی میں جمع کرائیں۔

# **Electronic Credit Mandate Form**

We wish to inform you that in accordance with the provisions of Section 242 of the Companies Act, 2017, it is mandatory for a listed company to pay cash dividend to its shareholders only through electronic mode directly into the bank account designated by the entitled shareholders.

In order to receive your dividends directly in your bank account, please complete the particulars as mentioned below and return this letter duly signed along with a copy of your CNIC to the Share Registrar of the Company M/s FAMCO Share Registration Services, 8-F, Near Hotel Faran, Nursery, Block 6, P.E.C.H.S., Shahrah-e-Faisal, Karachi.

In case your shares are held in CDC then you must submit this dividend mandate form directly to your Broker/Participant/CDC Account Services.

Yours sincerely, **Iqra Sajjad** For Packages Limited Company Secretary

## SHAREHOLDER'S SECTION:

I hereby communicate to receive my future dividends directly in my bank account as detailed below:

Name of snareholder	:	
Folio No. / CDC Participant ID & A/C No.	:	Company name: Packages Limited
Contact number of shareholder	: Landline	Cell:
Name of Bank	:	
Bank branch & full mailing address		
BAN Number (See Note below)		
Title of Account	:	
CNIC No. (copy attached)		
NTN (in case of corporate entity)	:	
		ct to the best of my knowledge and I shall is informed in case of any change in the said
		CNIC No.
Shareholder's Signature		(Copy attached)

Note: Please provide complete IBAN, after checking with your concerned branch to enable electronic credit directly into your bank account.

The payment of cash dividend will be processed on the basis of the account number alone. Your Company is entitled to rely on the account number as per your instructions. The Company shall not be responsible for any loss, damage, liability or claim arising, directly or indirectly, from any error, delay, or failure in performance of any of its obligations hereunder which is caused by incorrect payment instructions and/or due to any event beyond the control of the Company.

# اليكثرونك كريثرث مينثريث فارم

معز زشيئر ہولڈر

آپُ وطلعُ کیا جاتا ہے کمپینزا یکٹ 2017 کے سیشن 242 کی شقوں کے مطابق ایک اسٹر نمپنی کے لئے بیضروری ہے کہ وہ اپنے شیئر ہولڈرز کونفذ منافع منقسمہ کی ادائیگی صرف بذریعہ الیکٹرونک طریقہ کاربراہ راست شیئر ہولڈرز کی جانب سے نامز دکردہ بینک اکاؤنٹ میں کرے۔

ا پے منافع منقسمہ کو براہ راست اپنے بینک اکاؤنٹ میں وصولی کی غرض سے برائے مہر بانی ذیل میں درج کوائف کو کمسل کریں اور اس خط کو با قاعدہ دستخط کر کے اپنے کمپیوٹر اکر ڈ / اسارٹ شناختی کارڈ کی کا پی کے ہمراہ کمپنی کے رجٹر ارمیسرز فیمکو شیمٹرر جسٹریشن سروسز (پرائیویٹ) کمپیٹڑ، 8-ایف،نز دہوٹل فاران،نرسری، بلاک-6، پی ایسی انتج الیس،شاہراہ فیصل،کرا چی کوجمع کرادیں۔ سی ڈی سی شیمٹر ہولڈرز سے درخواست ہے کہ اینے منافع منقسمہ سے مینٹریٹ اور کمپیوٹر اکرز ڈشناختی کارڈ کی کا بی کو براہ راست اینے بروکر (پارٹیسپیٹ ) کسی ڈی سی کوجمع کرادیں۔

> آپ کی مخلص برائے پیکجز لمیٹڈ

اقراء سجاد تمپنیسیریڑی

شيئر ہولڈر کا نام : _	
فوليونمبر/سي ڈي سیا اکاؤنٹ نمبر د	
شيئر ہولڈر کا رابطہ نمبر : : : : : : :	
شيئر ہولڈر کا بینک ا کا ؤنٹ کا ٹائٹل توزیر میں میں میں میں میں کا ٹائٹل	
آئی بیاےاین نمبر(نیچدرج نوٹ نمبر 1 ملاحظہ فرما ئیں) : بر ب	
بینک کانام	
بینک براخ اور ڈاک کامکمل پتہ کی میں میں ختریں نے درید دیرے کی ہوت	
کمپیوٹرائز ڈشناختی کارڈنمبر( کا پی منسلک کریں) : رید ڈی پر دیں ہے ، مید ریاں کے مصابحہ کا دیا	
این ٹی این( کارپوریٹ ادارے کی صورت میں) :	
اً گاہ کیا جا تا ہے کہ میری جانب سے فراہم کردہ فدکورہ بالا کوا نف سی ڈی سی انویسٹرا کا ؤنٹ سروسز کو طلع کر تار ہوں گا۔	معلومات کے عین مطابق ہیں اور میں آئندہ ان کوا ئف میں کسی بھی تبدیلی کی صورت میں کمپنی/ پارٹیسپینٹ/
شیئر ہولڈر کے دستخط	كمپيوٹرائز در اسارٹ شاختی كار دنمبر (كا يي منسلک)

- نوك:
- 1- برائے مہربانی اپنا کمل آئی بی اے این اپنی متعلقہ برائج سے چیک کرنے کے بعد فراہم کریں تا کہ الیکٹرونک کریڈٹ براہ راست آپ کے بینک اکاؤنٹ میں ممکن ہوسکے۔
- 2- نقد منافع منقسمہ کی ادائیگی صرف بینک اکاؤنٹ نمبر کی بنیاد پڑمل میں لائی جائے گی۔ کمپنی آپ کی ہدایات کے مطابق اکاؤنٹ نمبر پرانحصار کرنے کا استحقاق رکھتی ہے۔ کمپنی ایسے کسی بھی نقصان، ضیاع، مالی ذمید داری یادعوی کے لئے بلواسطہ فطعی ذمید دارنہ ہوگی جو کسی ملطی، تاخیر الیمی کسی مالی ادائیگی کی پرفارمنس میں ناکامی کی صورت میں سامنے آئے جو ادائیگی کی غلط اور نامناسب ہدایات کی وجہ سے ہواور/یا کسی ایسے واقعے کے باعث پیش آئے جس پر کمپنی کا کوئی اختیار نہ ہو۔

# Request Form for Transmission of Annual Report & Notice of Meeting(s) Through Email or in Hard Copy

FAMCO Share Registration Services (Pvt) Limited 8-F, Next to Hotel Faran Nursery, Block 6, P.E.C.H.S. Shahrah-e-Faisal Karachi.

# Sub: Request for transmission of Annual Reports and Notice of AGM through Email or in Hard copy

I/we hereby request to receive the Annual Report and Notice of the Meeting through email or in hard copy instead of receiving the same through QR code;

Name of the Shareholder(s)_		Folio No. / CDC
Participants ID A/C No	CNIC No	Contact
Number	_ Passport No. (in case of foreign sharehold	der)
ValidEmail Add	ress	Valid Postal
Address		
_	Annual Reports along with Notice of the Me Companies Act, 2017, instead of receiving the	
(Please select any one option	n)	
OPTION 1: Through email or OPTION 2: Hard copy(s) on r	n the valid email address provided above my postal address	
-	e the Company to update my/our particular ng with email address mentioned.	s mentioned above in the member
Signature of the Member/ Sh		

# درخواست فرام برائے ترسیل سالانہ رپورٹ / اجلاس عام کا نوٹس

فيمكو شيئر رجسر يثن سروسز پرائيويك لمثيد ایف 8 نزد ہوٹل فاران، زسری بلاک 6، پی ای می ایچ ایس زسری شاہراہ فیصل، کراچی

عنوان: درخواست برائے سالانہ رپورٹ اور نوٹس برائے سالانہ اجلاس عام کی ای میل یا ہارڈ کاپی کی صورت میں ترسیل

میں/ہم اس کے ذریعے میٹنگ کی سالانہ راپورٹ اور نوٹس کیو آر کوڈ کے ذریعے وصول کرنے کی بجائے ای میل یا ہارڈ کاپی میں وصول کرنے کی درخواست کرتے ہیں۔

) آئی ڈی اکاؤنٹ نمبر	فولیو نمب/ ی ڈی می شرکت کنندہ کی	شیئر ہولڈر کا نام
موہائل نمبر	مليفون نمبر	قومی شاختی کارڈ نمبر
		پاسپورٹ نمبر (غیر ملکی ثیئر ہولڈر کی صورت میں)
ایڈریس	valid	valid ای میل ایڈریس
بجائے ای میل کے ذریعے یا ہارڈ کائی میں وصول کرنے کا طریقہ:	، تمام سالانہ رپورٹس سی ڈی / ڈی وی ڈی / یو ایس بی کے	کمپنیز ایکٹ 2017 کی دفعہ 223 (6) کے تحت متقبل کے
		برائے مہربانی ورج ذیل میں سے ایک کا انتخاب کریں
		اپشن 1: درج بالا فراهم کرده Valid ای میل ایڈریس پر <b>؛</b> اپشن 2: میرے رجسٹرڈ پوشل ایڈرلیس پر ہارڈ کاپیز کی صور
) کے ممبر رجسٹر میں مذکورہ بالا میری جاری تفصیلات آپ ڈیٹ کرے۔	۔۔۔۔۔۔۔۔۔۔۔۔۔۔۔۔۔۔۔۔۔۔۔۔۔۔۔۔۔۔۔۔۔۔۔۔۔	اس درخواست کے ذریعے سمپنی کو مزید اس بات کا اختیار دیتا
نيئر ہولڈر کر دستنا	÷	

- برائے مہربانی قومی valid قومی شاختی کارڈ / valid اسپورٹ کی فوٹو کائی منسلک کریں۔ یہ درخواست فارم افتیاری ہے اور لازمی نہیں ہے۔

# کارآمہ سی این آئی سی اور / یا این ٹی این کی کانی جمع کرانا (لازمی)

ایس ای سی پی کی ہدایات کے علاوہ، بشمول2012 (1) 831 SRO اور دیگر متعلقہ تواعد، الیکٹرانک ڈیویڈنڈ کی پروسیسنگ کے لیے ، شیئر ہولڈر کو CNIC نمبر فراہم کرنا چاہیے ماسوائے نابالغ اور کارپوریٹ شیئر ہولڈرز۔

اسی طرح جن انفرادی ممبرز نے اپنے کارآمد سی این آئی سی کی سمپنی کے شیئر رجسٹرار کے پاس جمع نہیں کرائی ہے، ان سے ایک مرتبہ پھر گزارش ہے کہ وہ نیشل کہ وہ اپنے سی این آئی سی کی کاپی جلد اس جلد سمپنی کے شیئر رجسٹرار کراچی کو براہ راست بھیج دیں۔ کارپوریٹ اداروں سے درخواست ہے کہ وہ نیشل شیس نمبر (این ٹی این) اور فولیو نمبرمع مجاز نمائندے کے سی این آئی سی کی کاپی فراہم کریں۔

کمپنیز(ڈسٹری بیوش آف ڈیویڈنڈ) ریگولیشنز2017 کے ریگولیشن6 اور کمپنیز ایکٹ2017 کے سیکشن 243(3) کی رو ہے، کمپنی ان شیئر ہولڈرزکے ڈیویڈنڈ کی اوائنگی روک لے گی جن شیئر ہولڈرز یا مجاز فرد کے شاختی نمبر(سی این آئی سی یا این ٹی این) نمبر دستیاب نہیں ہوں گے۔

# تفصيلات كى تبديلي (يوسل / اى ميل ايدريس اور IBAN وغيره)

فنریکل شیئرز رکھنے والے شیئرز ہولڈرز سے درخواست کی جاتی ہے کہ وہ اپنی تفصیلات میں ہونے والی کسی بھی تبدیلی کوفوری طور پر سمپنی کے شیئر رجسٹرار کو تحریری طور پر مطلع کریں جبکہ CDC اکائونٹ ہولڈرز سے درخواست کی جاتی ہے کہ وہ اپنی تفصیلات میں ہونے والی کسی بھی تبدیلی، اپنے پتے کو فوری بنیاد پر CDC پارٹسیپنٹ / CDC انویسٹر اکائونٹ سروسز کے ساتھ اپ ڈیٹ کریں۔

# فزیکل شیئرز کی CDC اکاؤنٹ میں تبدیلی

کمپنیز ایک ،2017 کے سیکشن 72 کے مطابق، ہر موجودہ اسٹا کمپنی کے لیے لازم ہے کہ وہ اپنے فنزیکل شیئرز کو بک انٹری فارم میں تبدیل کرے جیسا کہ بیان کیا ہے اور SECP کی مطلع کردہ تاریخ سے کمپنی نے اپنے شیئر ہولڈرز سے، جن کے باس فنزیکل شیئر ہولڈنگ ہے،اخباری نوٹس کے ذریعے درخواست کی ہے۔شیئر ہولڈرز کی ایک بار پھر حوصلہ افنزائی کی جاتی ہے کہ وہ کسی بھی بروکر یا انویسٹر اکاؤنٹ میں براہ راست CDCکے ساتھ اکاؤنٹ کو کھولیں جس میں وہ اپنے فنزیکل شیئرز کو سکرپ لیس فارم میں تبدیل کراسکتے ہیں،یہ بہت سے طریقوں سے فائدہ مند ہے، بشمول شیئرز کی محفوظ تحویل اور جب چاہیں ان کی فروخت،کیونکہ پاکستان اسٹاک ایکس چینج کے موجودہ ضوابط کے تحت فنزیکل شیئرز کی تجارت کی اجازت نہیں ہے۔

# بوسل بیك/ای وومنگ

گمپنیز (پوسل بیك) ریگولیشنز،2018 کے مطابق،ڈائریکٹرز کے انتخاب کے مقصد کے لیے اور کمپنیز ایکٹ،2017 سیکشن 143اور144کے تقاضوں سے مشروط کسی دوسرے ایجنڈا کے لیے مجموعی طور پر100 یا اس سے زیادہ کے حامل ممبرز قانون کے مطابق شیئر ہولڈنگ کو پوسٹل بیك کے ذریعے یعنی ڈاک یا ای ووٹنگ کے ذریعے اپنے ووٹ کا حق استعال کرنے کی اجازت دی جائے گی،ذکورہ ضابطوں میں موجود شرائط کے ساتھ۔

http://www.fbr.gov.pk پر دستیاب ATL میں اپنی مطلقہ جیثیت کو چیک کریں اور بیقینی بنائیں اور ساتھ ہی یہ بھی بیقینی بنائیں کہ ان کا http://www.fbr.gov.pk نمبر پارٹیسیپنٹ/ انویسڑ اکائونٹ سروسز یا کمپنی کے شیئر رجسٹرار (فنریکل شیئر ہولڈنگ کی صورت میں ) کے ذریعے ریکارڈ کیا گیا ہے۔

- ب. FBR کے مطابق جوائٹ ثیم ہولڈرز اکائونٹس کی صورت میں ودھ ہولڈنگ ٹیکس کا تعین الگ سے پرنیل ثیم ہولڈر کے ا فائلر/ نان فائلرا ہونے کی جیثیت اور ساتھ ساتھ جوائٹ ہولڈرز کی ثیم ہولڈرز کے تناسب کے مطابق جیثیت کی بنیاد پر کیا جائے گا۔ دوسرے ثیم ہولڈرز کے ساتھ مشتر کہ طور پر شیئرز رکھنے والے ممبرز سے درخواست کی جاتی ہے کہ وہ تحریری طور پر پرنیل ثیم ہولڈر اور جوائٹ ہولڈر ز کے ثیم ہولڈرنگ کا تناسب سمپنی کے شیئر رجسٹرار ، میسرز فیمکو شیئرز رجسٹریٹن سروسز (پرائیوٹ) کمیٹڈ کو فراہم کریں۔ اگر 22 اپریل، 2024 تک سمپنی کے رجسٹرار کو مطلوبہ معلومات فراہم نہیں کی گی تو یہ تصور کیا جائے گا کہ شیئرز پرنیل شیئر ہولڈر اور جوائٹ ہولڈرز کے برابر تناسب میں رکھ گئے ہیں۔
- ج. ڈیویڈنڈ انکم سے ودھ ہولڈنگ ٹیکس سے استثنیٰ کی اجازت صرف اس صورت میں دی جائے گی جب 22 اپریل، 2024 تک کمپنی کے شیئر رجسٹرارکو درست ٹیکس استثنیٰ کے سرٹیفیکیٹ کی کابی دستیاب کردی جائے۔
- د. اکلم ملیک آرڈیننس، 2001 کے سیکشن 82 برائے رہائثی کی حیثیت کے تعین کی تعریف کے تحت، ڈیویڈنڈ پر ملیک ک ٹوتی کے لیے غیر رہائثی شیئر ہولڈرز کو انڈر ملیکگ کی ڈیکلریشن مع کارآمہ پاسپورٹ کی کائی، سمپنی کے شیئر رجسٹرار کے پاس 22اپریل، 2024 سے پہلے جمع کرانا ہوگ۔ ممبرز درج ذیل رجسٹرار اور سمپنی کی ویب سائٹ پر موجود مقررہ فارمیٹ استعال کرتے ہوئے ڈیکلریشن بھیج سکتے ہیں:

# www.famcosrs.com & www.packages.com.pk

# ز کوہ کی سوتی

ز کوۃ کی لازمی کوتی سے استثنیٰ کا دعویٰ کرنے کے لیے، شیئر ہولڈرز سے درخواست کی جاتی ہے کہ وہ NJSP پر زکوۃ اعلامیہ فارم CZ-50کی ایک نوٹرائز ڈکائی شیئر رجسٹرار کو جمع کرائیں۔ اگر شیئرز اسکرپ لیس فارم میں رکھے گئے ہیں تو اس طرح کے زکوۃ اعلامیہ فارم (CZ-50)کو شیئر ہولڈر کے سی ڈی سی اکاؤنٹ میں، ان کے شریک / انویسٹر اکاؤنٹ سروسز کے ذریعے آپ اوڈ کیا جانا چاہیے۔ مزید برآل، غیر مسلم شیئر ہولڈرز کے لئے بھی لازمی ہے کہ وہ کمپنی کے شیئر رجسٹرار کے پاس (کمپنی کی ویب سائٹ پر دستیاب فارمیٹ پر) شیئرز کے فنریکل سرٹیگیٹ میں یا سی ڈی سی کے شراکت دار انویسٹر اکاؤنٹ کی خدمات کے پاس اسکرپ لیس فارم کی صورت میں شیئرز ہونے کی تصدیق کریں۔ زکوۃ کی کٹوتی سے اس وقت تک کوئی رعایت نہیں دی جائے گی جب تک کہ مندرجہ بالا تمام دستاویزات مکمل طور پر جمع نہ کر دی جائیں۔

# كيش ڈيويدند كى اليكٹرونك ذريعہ سے ادائلگى (لازمى)

کمپنیز ایگٹ، 2017 کے سیکشن 242 کے تحت، تمام لسٹڈ کپنیوں کے لئے لازمی ہے کہ وہ اپنے حقدار شیئر ہولڈرز کو الیکٹرانک موڈ کے ذریعے براہِ راست اُن کے نامزد کردہ بینک اکائونٹ میں نقد ڈلویڈنڈ ادا کریں۔ براہِ راست اُن کے بینک اکائونٹ میں ڈلویڈنڈوصول کرنے کے لئے۔

مزید برآں ، کمپنیز (ڈسٹری بیوشن آف ڈیویڈنڈ ریگولیشنز، 2017 کے مطابق، شیئر ہولڈرز کو مشورہ دیا جاتا ہے کہ وہ اپنا CNIC نمبر اور انٹر نیشل بیک اکائونٹ نمبر (IBAN) کی تفصیلات ہمارے شیئر رجسٹرار (اگر شیئر فریکل فارم میں رکھے گئے ہیں) کو اُن کے اوپر دیئے گئے دفتری پتے یا متعلقہ پارٹیسیپنٹس/ بروکر (اگر شیئرز CDS اکائونٹ کے ذریعے رکھے گئے ہیں) کو فراہم کریں، اگر اب تک ایسا نہیں کیا گیا ہے۔ معلومات نا ملنے کی صورت میں، کمپنی ڈیویڈنڈ کی ادائیگی روکنے پر مجبور ہوگی۔

# غیر دعویٰ شده دیویدند/ شیئرز

کمپنیز ایک ، 2017 کے سیکشن 244 کے تحت ، کمپنی کو چاہیے کہ وہ شیئر ہولڈرز سے رجوع کرے تاکہ وہ اپنے غیر دعویٰ شدہ ڈیویڈنڈ/ شیئرز کا دعویٰ کریں۔ اِس سلسلے میں کمپنی انفرادی خطوط بھیجنے کے بعد اخبارات میں نوٹس شائع کرکے اپنے شیئر ہولڈرز سے رابطہ میں ہے۔ وہ شیئر ہولڈرز، جنہوں نے ابھی تک اپنے ڈیویڈنڈ کی رقم کا دعویٰ نہیں کیاہے، اُن سے ایک بار پھر اس بات کو یقینی بنانے کی درخواست کی جاتی ہے کہ غیردعویٰ شدہ ڈیویڈنڈ کی رقم اور / یا شیئرز سرٹیفیکیٹ کے لئے فوری طور پر دعوئی درج کریں۔



کمپنی نے اپنی ایک جزل میٹنگ میں ایبا کرنے کے لئے شیئر ہولڈرز کی منظوری حاصل کی ہے۔ مزید برآں ، ممبرز کو مطلع کیا جاتا ہے کہ کمپنیز ایکٹ، 2017 کے سیکشن 223(6) اور 473 کے مطابق ، جس کے تحت ای میل کے ذریعے الیکٹرانک فارمیٹ میں آڈٹ شدہ مالیاتی گوشوارے اور اجلاس کی اطلاع کی گردش کی اجازت دی گئی ہے۔ یہ ای میل کے ذریعے اُن ممبرز کو بھیجا گیا ہے جن کی جانب سے کمپنی کو ای میل ایڈریس فراہم کیا گیا ہے اور اس لیے ای میل کے ذریعے کاپیاں وصول کرنے کے لیے ممبرز کی رضامندی کی ضرورت شیں ہے۔

ممبرز اس کی ہارڈ کاپی کی درخواست کر سکتے ہیں، جو ایک ہفتے کے اندر مفت فراہم کی جائے گی، اگر ممبر کی جانب سے کمپنی کی ویب سائٹ پر دستیاب اسٹینڈرڈ ریکویٹ فارم پر درخواست کی گئی ہو۔

- 20- کمپنی کی شیئرٹرانسفر بکس حتی ڈیویڈنڈ کی ادائیگی کے سلسلے میں اہلیت کا تعین کرنے کے لئے 23اپریل ، 2024بروز منگل ہے 29 اپریل ، 2024 بروز پیر (بشمول دونوں ایام) بند رہیں گی۔ تاہم کمپنی کے رجسٹرار میسرز فیمکو شیئرز رجسٹریٹن سروسز (پرائیویٹ) کمیٹیڈ، 8-F متصل ہوٹل فاران، نرسری، بلاک۔ 6،پی ای سی انتخ ایس، شاہراہ فیصل، کراچی میں 22اپریل 2024 بروز پیر کو کاروباری اوقات کے اختتام تک وصول ہونے والی ٹرانسفری درخواستیں ٹرانسفریز کی اہلیت کے لئے بروقت تصور ہوں گی۔
- 3- کوئی ممبر جو اجلاس میں شرکت کرنے اور ووٹ دینے کا حقدارہے، وہ اپنی جگہ کسی دوسرے فرد کوشرکت کرنے، بولنے اور ووٹ دینے کے لئے اپنا پراکسی مقرر کرسکتا ہے۔ پراکسی کی تقرری کی دستاویز کمپنی کے رجسٹرڈ دفترواقع چوتھی منزل، دی فورم، سوئٹ نمبر416-422، 30-0، بلاک اوم خیابان جامی، کلفٹن، کراچی کے پتے پر اجلاس کے وقت سے کم از کم 48 گھٹے قبل جمع کرانی ہوگی ۔
- 4- فزیکل ثیبئر کے حامل ثیبئر ہولڈرزکو اپنا اصل می این آئی می اور یا ثیبئر ہولڈر(ز) کے می این آئی می کا کی ہے، جن کی پراکسی کے حامل ہیں، ساتھ لانا ہوگی ۔ می این آئی می کے بغیر ثیبئر ہولڈرز کو AGM میں شرکت کرنے اور یا ثیبئر ہولڈرز ممبرز کے رجسٹر میں وستخط کرنے کی اجازت منیں ہوں گی۔
- 5- سی ڈی سی اکائونٹ ہولڈرز اور سب اکائونٹ ہولڈرز ، جن کے رجسٹریشن کی تفصیلات شیئر بک تفصیلات رپورٹ میں دستیاب ہیں، ان کو سالانہ اجلاس عام میں شرکت کے وقت اپنی شاخت کی تصدیق کے لئے اپنا متعلقہ اصل کمپیوٹرائزڈ قومی شاختی کارڈ (سی این آئی سی) یا اصل پاسپورٹ پیش کرنا ہوگا۔ایے اکائونٹ ہولڈرز اور سب اکائونٹ ہولڈرز کو اپنا متعلقہ شرکت کا آئی ڈی نمبر اور سی ڈی سی اکائونٹ نمبر، اور پراکسی ہونے کی صورت میں اورڈ کی قرارداد میں اپنے سی این آئی سی یا پاسپورٹ کی تصدیق شدہ کائی منسلک کرنا ہوگی۔ کارپوریٹ ممبر(ز) کے نمائندہ ہونے کی صورت میں بورڈ کی قرارداد پاور آف اٹارنی اور یا ایس تمام دشاویز ساتھ لانا ہون گی جو سیکورٹی اینڈ ایمپیجنج کمیشن آف پاکستان ( ایس ای سی پی ) کے سرکلر نمبر 1 مجریہ 26 جنوری سیسید سیس مقصد کے لئے درکار ہیں۔ پراکسی فارم کمپنی کی ویب سائٹ پر بھی دستیاب ہے۔www.packages.com.pk

# اے جی ایم میں قانونی ضابطہ اخلاق

مجران سے درخواست ہے کہ وہ کمپنیز ایک 2017کے سیکشن125ور کمپنیز(جزل پرویژن اینڈ فارمز) ریگولیشن2018 کے ریگولیشن20 کے مطابق اے جی ایم میں قانونی ضابطہ اخلاق کی پابندی کریں، جب کہ شیئر ہولڈرز کو اثرو رسوخ پر زور دینے یا فیصلوں کے لئے براہ راست انتظامیہ تک پینچنے کی اجازت نہیں ہوگی جو انتظامیہ کے لئے امور کی ہموار انجام دہی میں رکاوٹ کا سبب بن سکتے ہیں۔ جیسا کہ ان پرویژنز میں درج ہے، شیئر ہولڈرز کوئی ایسا سامان اپنے ساتھ نہیں لائیں گے جو شرکا ء یا AGM کے منعقد ہونے کی حدود میں کسی خطرے کا باعث ہو، اور خود کو AGMکے نوٹس میں شامل ایجنڈا تک محدود رکھیں گے اور نہ ہی ایسا رویہ افتیار کریں گے جو کسی سیاس وابطنگی کو ظاہر کرتا ہو۔ اس کے علاوہ کمپنیز ایکٹ 2017 کے سیکشن کی روسے کمپنی کو اپنے اجلاسوں میں شیئر ہولڈرز کوکسی بھی شکل میں تخانف تقسیم کرنے اجازت نہیں ہے۔

# ڈیویڈنڈ اکم پر ودھ ہولڈنگ میس

الف. انکم کُیکُن آرڈینینس، 2001 کے سیکشن 150 کے مطابق ، ادا کردہ ڈیویڈنڈ پر ودھ ہولڈنگ کُیکن ' فاکلر' اور ' نان فاکلر' شیئر ہولڈرز کے لئے بالترتب 15 اور 30 فیصد پر کٹوتی ہوگ۔ تمام ممبرز/ شیئر ہولڈرز جن کے نام فیڈرل بورڈ آف ریونیو (FBR) کی ویب سائٹ پر فراہم کردہ ایکٹو مخیکس پیپرزلسٹ (ATL) میں درج نہیں ہیں، باوجود اس کے کہ وہ فاکلرزہیں، کو مشورہ دیا جاتا ہے کہ وہ اس بات کو یقینی بنائیں کہ اُن کے نام کارآمد CNIC/NTNs نیشل کئیل نمبرز) کے ساتھ 22 اپریل ،2024 سے پہلے ATL میں درج ہوں؛ تاکہ کمپن کے لئے کیش ڈیویڈنڈ پر مطلوبہ کئیل کی کٹوتی کرنا ممکن ہو۔ اسی مناسبت سے، شیئر ہولڈرز کو یہ مشورہ بھی دیا جات ہے کہ وہ وہ FBR کی ویب سائٹ



# اطلاع برائے سالانہ 69 واں اجلاس عام

بذريعه المراعظع كيا جاتا ہے كه پيكبز كمينڈكے شيئر مولدرز كا 69 وال سالانه اجلاس بروز پير29اپريل2024بوقت00:04 بجسه پہر بمقام انسى شيوٹ آف چارٹرڈ اکائو نشنٹس آف پاکستان (ICAP) ، چارٹرڈ اکائو نٹنٹس ایوینیو، بلاک-8، کلفٹن، گراچی اور ورچو کل بذریعہ زوم (ویڈیو) میں درج ذیل امور کی انحام دہی کے لئے منعقد ہوگا۔

# عمومي امور

- 1۔ سمپنی کے گزشتہ غیر معمولی اجلاس منعقدہ29 مئی 2023 کی کارروائی کی توشیق۔
- 2- آڈٹ شدہ مالیاتی گوشوارے مع ڈائر یکٹرز کی رپورٹ برائے سال محتتمہ 31د سمبر 2023وصول کرنا، ان پر غور کرنا اور ان کو اختیار کرنا۔



# www.packages.com.pk/financial-reports/

3- سمپنی کے عمومی شیئرز پر ڈیویڈنڈ پر غور کرنا، منظوری دینا اور اعلان کرنا۔ ڈائر یکٹرز نے نقلہ منافع منقسمہ برائے سال مختتمہ 31دسمبر2023 درج ذیل سفارش کی ہے۔

الف) ترجیحی شیئر/ تبادلہ پذیر اسٹاک ہولڈرز (انٹر نمیشل فنانس کارپوریشن) کو 26.787 روپے (14.098%) 190 روپے کی فی ترجیحی شیئر/ تبادلہ پذیر اسٹاک کے حیاب سے ادائیگی جو بورڈ کی جانب سے تبحیز کردہ اور پیکجز کمیٹٹ اور انٹر نمیشل فنانس کارپوریشن کے درمیان سبسکریشن معاہدہ کی روسے اسٹاک کے حیاب سے ادائیگی جو بورڈ کی جانب سے تبحیز کردہ اور پیکجز کمیٹٹ اور انٹر نمیشل فنانس کارپوریشن کے درمیان سبسکریشن معاہدہ کی روسے اور اس کے تحت ہم آہنگ کیا گیا مجموعی مزانیہ 219,298,977 ویے اور

ب) عام شیئر ہولڈرز کو 275 فیصد ( 27.50 روپے ) فی 10 روپے والے عام حصص پر

4- رواں سال کے لئے کمپنی کے بیرونی آڈیٹرز کا تقرر کرنا اور ان کے مشاہرے کا تعین کرنا۔ موجودہ آڈیٹرز میسرز اے ایف فرگوس اینڈ کمپنی (حارٹرڈ اکائونٹنٹس) نے اہل ہونے کی بنا پر بطور آڈیٹر تقرر کے لئے رضامندی ظاہر کی ہے اور بورڈ آف ڈائریکٹرز نے ان کے تقرر کی سفارش کی ہے۔

دیگر امور 1- صدرِ مجلس کیااجازت سے کسی دیگر امور کی انجام دہی ۔

بحكم بورد

08 ايريل، 2024

# AGM کی کاروائی میں ورچوکل طور پر شرکت

سکورٹیز اینڈ ایمپیج پنج کمیش آف پاکستان (ایس ای سی پی) نے اپنے وقا فوقا جاری کردہ سرکلرز کے ذریعے لسٹڈ کمپنیزکو ہدایت کی ہے کہ وہ اپنے سالانہ اجلاس فنر لکل میٹنگ کی ضروریات کے علاوہ ورچوئل طور پر بھی منعقد کریں۔ ممپنی کی جانب سے شیئر ہولڈرز کوAGMمیں شرکت کے لئے مزید سہولت فراہم کرنے کی غرض سے درج ذیل انظامات کئے ہیں۔ AGMمیں ورچوکل طور پر شرکت کے خواہشمند شیئر ہولڈرز سے درخواست ہے کہ وہ اینے کوائف مقررہ ای میل ایڈریس shares.desk@packages.com.pk پر بھیج کر خود کو رجسٹر کروالیں جن میں ان کا نام، فولیو نمبر، اینا ای میل ایڈرلیں ہو، مور خد 25اپریل 2024تک کاروباری او قات کے اختتام تک مل جانے چاہئیں۔ AGM میں شرکت کے لئے لاگ اِن اور لنک کی تفصیلات رجسٹرڈ شیئر ہولڈرز کو ای میل کے ذریعے فراہم کردی جائیں گی۔شیئر ہولڈرز کی حوصلہ افزائی کی جاتی ہے کہ وہ اسی تاریخ تک مذکورہ ای میل ایڈریس یر AGM کے ایجنڈا آئیٹمز سے متعلق اپنے تبقرے / تجاویز بھیجیں۔

1- کمپنیز ایک ،2017 کے سیکش 223 اور 2023/(1)/2023 SRO مور نہ 21 مارچ 2023 کے مطابق ، 31 دسمبر 2023 کو ختم ہونے والے سال کے لیے ممپنی کے آڈٹ شدہ مالیاتی گوشوارے ، ڈائر یکٹرز، آڈیٹرز اور چیئر مین ربورٹ کے ساتھ ، سالانہ اجلاس عام کی اطلاع اور دیگر متعلقہ مواد کمپنی کی ویب سائٹ پر دستیاب اور بذریعہ QR کوڈ اشتراک کے لئے شائع کردیا گیا ہے۔



- مالیاتی گوشوارے، کمپنیز ایک 2017 اور بین الاقوامی مالیاتی رپورٹنگ معیارات کے مطابق تیار کیے گئے ہیں جیسے پاکستان میں لاگو ہیں۔ البتہ کسی بھی قشم کے انحراف کو مناسب طور پر وضاحت کے ساتھ ظاہر کیا گیا ہے؟
- اندرونی کنزول سستم بشمول مالی و آپریشل کنژول، خرید و فروخت، وصولیوں اور ادائیگیوں، باتوں اور واجبات کے بروقت اور مناسب اندراج کے لئے اکاؤنٹنگ کا نظام، اور رپورٹنگ کا ڈھانچہ اپنی ساخت میں مضبوط ہیں جن کا نفاذ اور نگرانی موثر انداز سے کی جاتیٰ ہے؛
- کمپنی کی صلاحیتوں کے متعلق کوئی شک نہیں ہے کہ وہ مستقبل میں بھی ایک مستخکم ادارے کی حیثیت سے اپنا سفر جاری رکھے گی؛
- کارپوریٹ گورنیس کے بہترین اطوار سے کوئی مادی انحراف اختیار نہیں کیا گیا ہے جیسا کہ اسٹنگ ریگونشنز میں تفصیل سے بیان کیا گیا ہے؛
- سمینی کے پھیلے سال کے آپریٹنگ نتائج سے نمایاں انحواف کو اجا گر کیا گیا ہے اور اسکی وجوہات کی وضاحت ڈائر یکٹرز رپورٹ میں کی گئی ہے؛
  - گزشتہ چھ سالوں کے اہم آپریٹنگ اور مالیاتی اعداد و شار صفحہ 97 پر منسلک ہیں؛
- جہاں محصولات، ڈبوٹی، لیویز اور چارجز کی وجہ سے کوئی قانونی ادائنگی واجب الادا ہو، وہ رقم ایک مختصر وضاحت اور اس کی وجوہات کے ساتھ مالیاتی گوشواروں میں ظاہر کی گئی ہے؛
- کار پوریٹ شنظیم نو، کاروبار کی توسیع اور آپریشنز کو بند کرنے جیسے اہم منصوبوں اور فیصلوں کے ساتھ اگر مستقبل کے کوئی امکانات، خطرات اور غیر یقینی صور تحال بھی ہو تو اسے بھی واضح کیا
- سال کے دوران منعقد ہونے والے بورڈ اور کیٹیول کے اجلاسوں کی تعداد اور ہر ڈائریکٹر کی حاضری کو مسلک کیا گیا ہے؟
- ڈائر یکٹروں نے جن تربیتی پرو گراموں میں شرکت کی، ان کی تفصیلات صفحہ 88 پر منسلک ہیں؛
  - شیئر ہولڈنگ کا پیران صفحہ 306 پر منسلک ہے؛ اور
- سمپنی کے حصص میں تمام تجارت ، جو اس کے ڈائریکٹرز ، ایگریکٹوز اور ان کے شریک حیات اور نابالغ بچوں کے ذریعہ کی گئی ہے، منسلک ہیں۔

CEO دائر یکٹروں /ا سانسرز / شریک حمات اور ایگزیکٹیوز کے ذریعہ حصص کی تجارت ڈائر یکٹروں، چیف ایگزیکٹو آفیسر، چیف فٹانشل آفیسر، شمپنی سیریٹری، اندرونی محاسبہ کے سربراہ، دیگر ایگز یکٹوز، ان کے شریک حیات / سیانسرول اور نابالغ بچوں کی جانب سے کی گئی تھنص کی ٹریڈنگ کی تفصیلات درج زیل ہیں

حصص کی تعداد	حصص کی خریداری / منتقلی	
-		چيف ايگزيکڻو آفيسر
-		چیف فنانشل آفیسر
-		سمپنی سیریٹری
-		اندرونی آڈٹ کے سر براہ
-		دیگر ایگزیکشیوز
203,867		شریک حیات / اسپانسر
-		نا بالغ بچ
الايم الايا الايم الايا	حصص کی فروخت / عطیہ / تخفہ	
مخصص کی تعداد	ل في فروخت المحقير المحقه	
		2 ///

# ایگزیکٹو کی جانب سے خصص کا عطیہ 1,214,172 ایگزیکٹو کی جانب سے حصص کا تحفہ 2,849,491

# شیئر ہولڈنگ کا طریقہ کار

31 دسمبر 2023ء تک ثیئر ہولڈرز کے مخصوص طبقے کے حصص کے پیٹرن کا ایک گوشوارہ، جس کا انکشاف ربورٹنگ فریم ورک کے تحت ضروری ہے، ربورٹ میں منسلک ہے، براہ مہر بانی صفحہ 306 ملاحظه كريں۔

ڈائریکٹرز، چیف ایگزیکٹو آفیسر، چیف فنانشل آفیسر، کمپنی سیکریٹری، اندرونی آڈٹ کے سر براہ اور ان کے شریک حیات یا نابالغ بچوں نے سال کے دوران کمپنی کے حصص میں کوئی تجارت نہیں کی،ما سوائے اس کے کہ جیسا کہ اویر مذکور ہے۔

# بورڈ اور اس کی کمٹیوں کا سالانہ جائزہ

لسٹد کمینیز (کوڈ آف کارپوریٹ گورنش) ریگولیشنز، 2019 کے مطابق، بورڈ نے اپنے انفرادی ممبران، بورڈ اور اپنی کیٹیول کی کارکردگی کا جائزہ لیا ہے۔

بورڈ کی جانچ کا عمل اندرونی طور پر سمپنی سکریٹری کے ذریعے کیا گیا جس نے ایک سالانہ ایویلیوایش اسمنٹ سوالنامہ تیار کیا جسے بورڈ کے اراکین کے در میان بورڈ کی کار کردگی کے بارے میں وضاحتیں اور مزید بصیرتیں اور نقطہ نظر فراہم کرنے کے لیے تقسیم کیا جاتا ہے۔

سکینی سکریٹری اس کے بعد جمع کی گئی معلومات سے تمام جوابات اکٹھا کرتے ہے۔ ل سکینی سکریٹری کی جانب سے بھرے ہوئے سوالنامے اور ڈائر یکٹرز کے تبھرے موصول ہونے پر رازداری کی سختی سے عمل کیا جاتا ہے۔

# سمپنی کا عملیہ اور صارفین

انظامی کمپنی کے اسٹیک ہولڈرز بالخصوص اپنے صارفین کا سروسز پر مکمل اعتاد کے لئے ان کی مشکور ہے۔ انظامیہ اس امر پر بھی اپنی خوشی کا اظہار کرتی ہے کہ سمپنی کے تمام ملازمین نے غیر معمولی کار کردگی اور انتقک محنت کا مظاہرہ کیا۔ ہم ان کی محنت ، ایمانداری اور عزم کو خراج محسین پیش

کمپن کو توقع کے کہ آئی ایم ایف پروگرام کے اہم اشاریوں کو حاصل کرنے کے ساتھ مالیاتی نظم و ضبط، بیای استخام، دوست ممالک کی جانب سے اقتصادی امداد کی بحالی کے لیے اصلاحات کے مسلسل نفاذ سے ملک کا معاشی منظر نامہ بہتر ہوگا۔ تاہم، یہ اقدامات صارفین کی طلب کو قابو میں رھیں کے اور مختصر مدت میں مہنگائی میں اضافہ ہوگا۔ مندرجہ بالا عوامل مجموعی صنعتی ترقی کو متاثر کرتے

ان تمام چیلنحوں کے پیش نظر، آپ کی ممپنی ان کے منفی اثرات کو کم کرنے پر توجہ مرکوز رکھتی ہے، اینے اسٹیک ہولڈرز کی قدر کی فراہمی اور اس کے متنوع یورٹ فولیو سے فائدہ اٹھاتے ہوئے این منافع بخش ترقی کی خواہشات کو جاری رکھنے پر مرکوز ہے۔

Mhron

26 ارچ، 2024ء

سال کے دوران بیومن ریبورس اینڈ ریمونریش کمیٹی کے چار (4) اجلاس ہوئے۔ ہر ممبر کی حاضری مندرجہ ذیل ہے

اجلاسول کی تعداد جن میں شر کت کی گئی	اراکین کے نام
4	محترمه صبا کمال (چیئرپرین)
4	سيد حيدر على ِ
-	جناب <sup>حس</sup> ن عسکری *
3	جناب عاطف اسلم باجوه
4	جناب توفیق حبیب چنائے
4	جناب جوزف مينراذ مولر
1	جناب عرفان مصطفی (25 اگست 2023 کو مستعفی ہوئے)
	* سمینی 30 اکتوبر 2023 سے دوبارہ تھکیل دی گئی۔

افرادی قوت اور معاوضہ کمیٹی کے اجلاسوں میں شرکت نہ کر پانے والے اراکین کو غیر حاضری کی ر خصت دے دی گئی تھی۔

افرادی قوت اور معاوضہ کمیٹی نے اپنی حوالہ جات کی شرائط و ضوابط کو لسٹلہ کمینیز (کوڈ آف کار اوریٹ گورنفس) ریگو میشنز، 2019 میں فراہم کردہ اصول و ضوابط کے تحت تشکیل دیا ہے۔

متعلقہ فریق سے لین دین(ٹرانزیکشر) کمپنیز ایک 2017 کی دفعہ 208 اور کمپنیز (متعلقہ پارٹی ٹرانزیکشنز اور متعلقہ ریکارڈ کی دیکھ جمال ریگونیشن 2018 کے مطابق۔

(الف) متعلقہ یارٹی ٹرانز بیشنز کی ایک پالیسی تشکیل دی جے بورڈ نے باقاعدہ طور پر منظور کیا ہے۔

- (ب) متعلقہ پارٹیوں کے ساتھ لین دین کے لئے شرائط مرتب کیں جنہیں " آرمز لینتھ ٹرانزیکشنز(arm's length transactions)"کے طور پر شار کیا جاسکے۔
- (ج) متعلقہ بارٹی ٹرانزیکشنز کی منظوری کے لئے درکار کم از کم معلومات کو بورڈ کے کاغذات میں ڈائر یکٹروں کے آگے تقسیم اور ظاہر کیا۔

# ڈائریکٹروں کا معاوضہ

اس پالیسی کا مقصد بورڈ اور اس کی کیٹیوں کے اجلاسوں میں شرکت کے لئے انفرادی ڈائر یکٹروں کے معاوضہ بیکیجز کی تعین کے لئے ایک شفاف طریقہ کار کو وجود میں لانا ہے۔

ڈائریکٹروں کے بورڈ یا کیٹیوں کے اجلاسوں میں شرکت کے لئے ڈائریکٹروں کے معاوضے تعین وقتا فوقنا مارکیٹ کے رجمان کی بنمادیر بورڈ کما کرے گا۔

گروپ کی دیگر کینیوں ہے، پیکیجز کے نامزد ڈائریکٹرز بورڈ کمیٹی میٹنگ فیس وصول کرنے کے الل نیں ہوں گے۔ اگر کوئی ڈائر یکٹر اس جگه کا مقامی رہائشی نئیں ہے جہاں بورڈ کا اجلاس منعقد ہو رہا ے، اور وہ بالخصوص بورڈ / کمٹی کے اجلاسوں میں شرکت کے مقصد سے اس جگد پنچے گا، تو ایے . ڈائر کیٹرز اصل معاوضہ کی مد میں میں ادائیگی کا استحقاق رکھتے ہوں گے۔

ایگز یکٹو اور نان ایگزیکٹیو ڈائریکٹر کو معاوضے کی مجموعی رقم کی مزید تفصلات مالیاتی گوشوارے کے نوٹ 33، صفحہ نمبر 171 پر درج ہے۔

# كاربوريك اور مالياتي ربور ثنگ فريم ورك آپ کی سمپنی کے ڈائریکٹرز کہتے ہیں کہ:

- کمپنی کی انتظامیہ کی جانب سے تیار کردہ مالیاتی گوشوارے منصفانہ طور پر معاملات کی حالت، اس کے آپریشز کے نتائج، نقد بہاو نی اور ایکویٹی میں تبدیلیوں کی نمائندگی کرتے ہیں؟
  - سمپنی کے کھاتوں کی کتابیں درست برقرار رکھی گئی ہیں؛ (b)
- یالیاتی گوشواروں کی تیاری میں مناسب اکاؤنٹنگ پالسیوں کا اطلاق کیا گیا ہے اوراکا و تفنگ کے تحتینے معقول اور دانشمندانہ فیصلوں پر مبنی ہیں؛

شرح فيصد آزاد ڈائریکٹرز 30% نان ایگزیکٹیو ڈائریکٹرز 50% ايگزيکڻو ڈائریکٹرز 20%

# بورڈ کی تشکیل میں تبدیلیاں

سال کے دوران، جناب عثان خالد وحید نے 30 اکتوبر 2023 ءکو سمپنی کے بورڈ آف ڈائر یکٹرز میں جناب عرفان مصطفی کی جگہ سے آزاد ڈائر یکٹر کے طور پر شولیت اختیار کی۔

# بورڈ آف ڈائریکٹرز کے اجلاس

سال 2023ء کے دوران ، چار (4) بورڈ اجلاس منعقد ہوئے اور ہر ڈائر یکٹر کی جانب سے اجلاسوں میں شرکت کی ان کی تعداد درج ذیل ہے:

اجلاسول کی تعداد جمن میں شرکت کی گئی	ڈائریکٹروں کے نام
5	جناب توفیق حبیب چنائے (چیئرمین)
5	سید حیدر علی
1	سيد شاہد على ِ
5	جناب حسن عسکری
3	جناب عاطف اسلم باجوه
5	محترمه صبا کمال
5	جناب طارق اقبال خان
5	سید اسلم مهدی
3	جناب جوزف مينراؤ مولر
2	جناب عرفان مصطفی (25 اگست 2023 کو مستعفی ہو گئے)
-	جناب عثمان خالد وحید (30 اکتوبر 2023 کو مقررہوئے)

بورڈ کے اجلاسوں میں شرکت نہ کر پانے والے ڈائر یکٹروں کو غیر حاضری کی رخصت دے دی گئی تھی۔

# آڈٹ سمیٹی

کوڈ آف کاربوریٹ گورننس کے نفاذ کے بعد سے بورڈ کی ایک آڈٹ کمیٹی موجود ہے۔ یہ تین (3) نان ایگزیکٹو ڈائر یکٹرز اور دو (2) آزاد ڈائر یکٹرز بشمول چیئر مین پر مشتمل ہے۔

روال سال کے دوران آڈٹ سمیٹل کے چار (4) اجلاس منعقد ہوئے۔ ہر ممبر کی حاضری ذیل میں دی گئی ہے

اجلاسوں کی تعداد جن میں شر کت کی گئی	اراکین کے نام
4	جناب حسن عسکری (چیئر مین)
2	سید شاہد علی
3	جناب عاطف اسلم باجوه
4	جناب طارق اقبال خان
3	سید اسلم مهدی*
-	جناب عثمان خالد وحيد*
	* سمیٹی 30 اکتوبر 2023 سے دوبارہ تشکیل دی گئی۔

آڈٹ کمیٹی کے اجلاسوں میں شرکت نہ کر پانے والے اراکین کو غیر حاضری کی رخصت دے دی

گئی تھی۔

آڈٹ کمیٹی نے اپنی حوالہ حات کی شرائط و ضوابط کو لسٹد کمینے (کوڈ آف کارپوریٹ گورنس ریگولیشنز، 2019 میں فراہم کردہ قوائد و ضوابط کے تحت تشکیل دیا ہے۔

# افرادی قوت اور معاوضه سمیعتی

ہیومن رایورس اینڈ ریموزیش کمیٹی چھ (6) اراکین پر مشمل ہے جس میں تین (3) نان ایگزیکو . ڈائریکٹرز، ایک (1) ایگزیکٹو ڈائریکٹر اور دو (2) آزاد ڈائریکٹرز بشمول چیئریرین شامل ہیں۔



سمینی کی سرمایہ کاری کا پورٹ فولیو کافی متنوع ہے، جس کی عکاسی نیسلے پاکستان کمیٹڈ، بیکیجز کنورٹرز لميندُ، مُرانَى - پيك فلمز كميندُ، بلجه شاه بيكيجنگ (پرائيويث) لميندُ، DIC پاكستان كميندُ بينجز ريل اسٹیٹ (پرائیویٹ) لمیٹڈ، بیکیجز انکا (پرائیویٹ) لمیٹڈ، بیکجز ٹریڈنگ FZCO، اسٹارچ پیک (پرائویٹ) لمیٹڈ، کمیٹ پاکتان لمیٹڈ(سابقہ سنوفی-ایونٹس پاکتان لمیٹڈ)، اینیمون ہولڈنگز (پرائیویٹ) کمیٹڈ اور دیگر اسٹریٹنگ سرمایہ کاری میں ایکویٹی شراکت داری سے ہوتی ہے۔

بورڈ اس بات سے مطمئن ہے کہ وسمبر 2023ءمیں کوئی قلیل مدتی یا طویل مدتی مالی رکاوٹیں سیں ہیں جس میں قرض تک بھی رسائی شامل ہے اور ایک مضبوط بیلنس شیٹ موجود ہے جس میں خالص قرضہ: ایکویٹ کا تناسب 11:89ہے۔ تاہم یہ امر قابل ذکر ہے کہ موجودہ معاشی حالات میں غیر ملکی زرمبادلہ کی فراہمی تنگی کا شکار ہے۔

# خطرات مين تخفيف

بورڈ آف ڈائر یکٹرز اور بورڈ کی آڈٹ سمیٹی با قاعد گی سے اثرات اور وقوع کے امکان کے کحاظ سے رسک میٹر کس کا جائزہ لیتی ہے۔ چیف ایگزیکو آفیسر کی سربراہی میں اعلی انتظامی شیم رسک کو تم کرنے کے اقدامات کی ذمہ دار ہے۔ سمپنی کی مارکیٹ کے حالات کا مسلسل جائزہ کینے اور اس کے ہر وقت رو عمل کی صلاحیت سمپنی کو موثر طریقے سے رسک کے لیے انتظامات کرنے کے قابل بناتی ہے۔

تمپنی کے تمام مالیاتی اثاثے، سوائے نقد رقم کے، کریڈٹ رسک کے تابع ہیں۔ تمپنی کا ماننا ہے کہ اسے کریڈٹ رسک کے بڑے ار نکاز کا سامنا نہیں ہے اور وہ متوقع کریڈٹ نقصانات (ECL) نقطہ نظرکے ذریعے مالیاتی اثاثوں پر پڑنے والے اثرات کا جائزہ لینا جاری رکھے ہوئے ہے۔ ایکسپوژر کا انظام اس کے سرمایہ کاری کے پورٹ فولیو کے تنوع کے ذریعے بھی کیا جاتا ہے، جے 'A' درجہ بندی والے بینکوں اور مالیاتی اداروں کے ساتھ رکھا جاتا ہے۔

# لیکویڈیٹی رسک

دانشمندانہ لیکویڈیٹی رسک انتظام اتنے فنڈز کی دستیابی کو یقینی بناناہے جو معاہدے کے وعدول کو اپورا کرنے کے لیے کافی ہو۔ شکینی کی فنڈ مینجنٹ و حکمت عملی کا مقصد اندرونی پیسہ بنانے اور کسی مالیاتی ادارے سے پابند کریڈٹ لائن کے ذریعے لیکویڈیٹی رسک کے لئے انظامات کرتا ہے۔

# شرح سود کا رسک

متغیر شرح طویل - مدتی فنانسنگ کو " قبل از ادائیگی آ آپٹن" کے ذریعہ شرح سود کے رسک کو کم کرنے کے لئے استعال کیا جاتا ہے، جے بنیادی شرح سود میں ہونے والی کسی بھی منفی نقل و حرکت کے نتیجے میں بروئے کار لایا جا سکتا ہے۔ کمپنی کے سود کی شرح کا خطرہ طویل مدتی فنانسنگ اور قلیل مدتی قرضوں سے پیدا ہوتا ہے۔ مقررہ شرحوں پر مالیاتی دستاویزات سمپنی کو منصفانہ شرح سود کے خطرات سے دوچار کرتے ہیں۔ متغیر شرحول پر مالیاتی دستاویزات سمپنی کو نقد بہاو نے سود کی شرح کے خطرات سے دوچار کرتے ہیں۔ ہمارا ادارہ مالیاتی نتائج پر مکنہ اثرات کو کم کرنے کے لیے سود کی شرح کی ایکسپوژر کو فعال طور پر مانیٹر اور منظم کرتی ہے۔

# غیر ملکی زر مبادله کا رسک

غیر ملکی زر مبادلہ کا رسک بنیادی طور پر وہاں پیدا ہوتا ہے جہاں غیر ملکی کرنسیوں میں لین دین کی وجہ سے وصولیاں اور واجبات موجود ہوتے ہیں۔

# سرمایه کا انتظام

سمپنی کی پالیسی ایک مضبوط سرمائے کی بنیاد کو مستحکم رکھنا ہے تاکہ سرمایہ کار، قرض وہندہ اور مارکیٹ کے اعتاد اور کاروبار کی مستقبل کی ترقی کو بر قرار رکھا جاسکے۔ روال سال کے دوران سرمائے کا انتظام کے حوالے سے ممپنی کے نقطہ نظر میں کوئی تبدیلی نہیں آئی۔

# قومی خزانے میں معاونت

آپ کی کمپنی قومی معیشت میں ایک اہم حصہ دار کی جیشت رکھتی ہے اور اس نے سال 2023 ء کے دوران سیر نئیس انکم نئیس، درآمدی محصول اور دیگر قانونی محصولات کی مدمیں قومی خزانے کو 338ملین روپے ادا کیے ہیں۔

اس وقت کمپنی تین ریٹائر منٹ فنڈز چلا رہی ہے جن میں پروویڈنٹ فنڈ، گریجو یٹی فنڈ اور پیکنشن فنڈ شامل ہیں۔ 31 دسمبر 2023ء کو ان فنڈز کے آڈٹ شدہ کھاتوں کی بنیاد پر ان فنڈز کی سرمایہ کاری کی مالیت حسب ذیل تھی

3,495.46 ملين روي	پروویڈنٹ فنڈ
684.85 ملین روپے *	گریجوین فنڈ
2,605.5 ملین روپ	پينش فنڈ

سال 2023ء کے لیے کمپنی کے مالیاتی نتائج کے پیش نظر، کمپنی کے بورڈ آف ڈائر یکٹرز نے 275 فیصد نقد منافع (یعنی 27.50رویے فی خصص) کی تجویز دی ہے۔ اس کے مطابق، مندرجہ ذیل تحضیصات کی گئی ہیں:

روپے ۔ ہزاروں میں	ر جیعی ڈیویڈنڈ / ریٹرن کا اختصاص کے
2,709,399	بعد سال 2023 کے لئے کل جامع آمدنی
298,316	يآگ لايا گيا غير مختص شده منافع
3,007,715	تحضیص کے لیے دستیاب
(63,749)	شرائتی ڈیویڈنڈ -ترجیحی حصص تافتگان
(2,457,937)	نقد ڈیویڈنڈ
486,029	2024تک کے جایا جائے گا

موجودہ آڈیٹر A.F فرگو من اینڈ سمپنی کے چارٹرڈ اکاو نی ننٹس ریٹائر ہو بیکے ہیں اور انہوں نے دوبارہ تقرری کی خواہش ظاہر کی ہے۔ انہوں۔ نے تصدیق کی ہے کہ انسی ٹیوٹ آف چارٹرڈ اکاو نیش آف پاکتان (ICAP) کی جانب سے اطمینان بخش درجہ بندی حاصل کرنے کے ساتھ ساتھ انٹر نیشل نیدریش آنی اکاو ن ننتش (IFAC) کے ضابطہ اخلاق پر ICAP کی جانب سے اپنائے گئے رہنما اصولوں کی تعمیل کی گئی ہے۔

آڈٹ سمیٹی کی تجویز کے مطابق، بورڈ آف ڈائر یکٹرز نے 31 دسمبر 2024ء کو مختم ہونے والے سال کے لیے سمپنی کے آڈیٹرز کے طور پر ان کی دوبارہ تقرری کی سفارش کی ہے،ایک ایسی اجرت یر جس پر باہمی اتفاق رائے ہو۔

# ماحولیات پر سمپنی کے کاروبار کے اثرات اور ادارتی ساجی ذمہ داری

ماحولیات پر سمپنی کے کاروبار کے اثرات اور ادارتی ساجی ذمہ داری کے حوالے سے آپ کی سمپنی کی طرف سے اٹھائے گئے اقدامات سالانہ رپورٹ میں صفحہ 60 پر مذکور ہیں۔

# کوڈ آپ کاربوریٹ گور ننس کی تعمیل

لسٹٹ کمپنیز کوڈ آف آف کارپوریٹ گور ننس) ریگو میشز، 2019 کو سمپنی نے اپنایا ہے اور ان کی حتی الامکان مناسب تعمیل کی گئی ہے۔ اس سلیلے میں ایک ، بیانیہ ربورٹ کے ساتھ منسلک ہے، براہ مہربانی صفحہ 95 ملاحظہ کریں۔

# اہم تبدیلیاں

31 دسمبر 2022 سے کوئی اہم تبدیلیاں نہیں ہوئیں اور سمپنی نے ایسا کوئی معاہدہ نہیں کیا جس ہے اس تاریخ تک سمین کی مالیاتی پوزیش متاثر ہو سوائے جن کا تذکرہ سمینی کے مالیاتی گوشواروں برائے محتتمہ مدت 31 وسمبر 2023 میں کیا گیا ہے۔

# ڈائریکٹروں کی تعداد

9	3/	الف
1	عورت	ب
	u≝".	۲.,

# بورڈ کی تشکیل

تعداد	
3	آزاد ڈائریکٹرز
5	نان ایگزیکشیو ڈائریکٹرز
2	ايگزيكۋ ڈائريكٹرز
1	خواتین (آزاد ڈائر یکٹرز میں شامل)

# خصص داروں کے لئے ڈائر یکٹرز کی ربورٹ

کمپن کے ڈائریکٹرز بمسرت 31 دسمبر 2023 و نختم ہونے والے سال کے مالیاتی گوشواروں بمع آپ کی مکپنی کی سالانہ رپورٹ بیش کررہے ہیں۔

# مالیاتی کار کردگی

مالیاتی کار کردگ کا خلاصہ درج ذیل ہے:

2022	2023
ن میں)	( روپے _ ملیر
4,862	5,840
488	553
5,350	6,393
4,477	5,517
(664)	(1,438)
121	210
(687)	(1,202)
929	
4,176	3,087
(309)	(309)
3,867	2,778
43.27	31.08

پیکجز لمیٹڈ ایک ہولڈنگ کمپنی کے طور پر کام کر رہی ہے اور اسکی کارکردگی کا انحصار پاکتان میں داخلی اور خاری کے دری کے دری کے اور کارکردگی پر ہوتا ہے، جو کہ عمومی اقتصادی صور تحال سے اثرانداز ہوتی ہے۔ منافع منتقمہ (ڈیویڈنڈ) کی آمدنی پیکجز لمیٹڈ کی آمدنی کا کلیدی ذریعہ ہے۔ نتیجے کے طور پر، اس کی آمدنی کا کلیدی ذریعہ ہے۔ نتیجے کے طور پر، اس کی آمدنی کا کلیدی ذریعہ ہے۔ نتیجے کے در کر انتظامہ کی

آمدنی کا پیٹون گردپ کیسنیوں کے ڈیویڈنڈ کی تقتیم کے طریقہ کار کی پیروی کرے گا۔ انظامیہ کی رائے ہے کہ یہ کارپوریٹ ساخت گروپ کیسنیوں کے مرکوز انتظام کے لئے سازگار ہے اور بہتر آپریٹنگ کارکردگی کا باعث ہے۔

# بياتي لأكتين

کینی کی مالیاتی لاگت میں 2023ء کے دوران 2022ء کے مقابلے میں 774ملین روپے کا اضافہ ہوا ہے جس کی بنیادی وجہ شرح سود میں اضافہ اور طویل مدتی قرض ہے جو کہ کہٹ پاکستان کمیٹڈ (سابقہ سنوفی-ایو نئس پاکستان کمیٹڈ)میں 35 فیصد شیئر ہولڈنگ کے حصول کے لیے حاصل کیا گیا تھا جیسا کہ ذیل کے نوٹس میں درج ہے۔

# گروپ کپینیول میں سرمایہ کاری

آپ کی سمینی نے کہکٹ پاکستان لمیٹیڈ (سابقہ سنونی-ایونٹس پاکستان لمیٹیڈ)، پیکجز انویسٹمنٹ لمیٹیڈ ('PIL')، پیکیجز ٹریڈنگ (FZCO) اور اسٹاری پیک (پرائیویٹ) لمیٹیڈ ("SPAC")میں ایکویٹی سرمایہ کاری کے طور پر 3,628.5 ملین روپے کا تعاون کیا۔

# کہنٹ پاکستان کمیٹٹٹ (سابقہ سانوفی-اوینٹس پاکستان کمیٹٹر)میں شیئر ہولڈنگ کے حصول کی سخمیل

سنوفی فارن شراکت 'BV، کے ساتھ تصفی کی خریداری کے معاہدے کے مطابق، کمپنی نے ہمٹ پاکستان کمپیٹر (سابقہ سنوفی-ایونٹس پاکستان کمیٹرٹر) ('HPL') میں 28 امریل 2023 کو 940 روپے فی تصفی کی قبیت خرید پر 35 فیصد شیئر ہولڈنگ حاصل کی ہے۔ کمپنی اب HPL میں کل 41.07 فیصد هسد دار ہے۔ کمپنی کی انتظامیہ نے IFRS10 کے تحت ایک تفصیلی جائزہ لیا ہے اور HPL کو اپنا ذیلی ادارہ سجمتا ہے کیونکہ اس کا اس پر ڈی فیکٹو کنٹرول ہے۔

# انیون ہولڈنگز کمیٹڈ، ماریشس ('AHL') کے ایکویٹی آلات کی قدر کا نقصان

انیون بولڈ گُر کسیٹر ('AHL) کا اصل کاروبار جونی افریقہ میں مقیم AHL کے ذیلی ادارے فیلیسیل پیکیجز کنورٹرز (ملکیتی) کمیٹر ('FPCPL') میں سرمایہ کاری کا انظام کرنا ہے۔ایف پی می فیلیسیل پیکیجز کنورٹرز (ملکیتی) کمیٹر ('FPCPL') میں سرمایہ کاری گا انظام کرنا ہے۔ایف پی میلیسیل کی ایل کی مالی کارکردگی متاثر ہوتی جاری تھی اور وہ انظامی نقسانت کا شکار تھی میلیس کی میلیس کے غیر آؤٹ شدہ مالیاتی گوشواروں کی بنیاد پر اے جونی افریقی رینئر ('999 ('ARL ملین (تقریباً 5330) ملین (تقریباً 5330) ملین (تقریباً کاری کی واجب الادا رقم کا تحمید لگیا اور اے اصل قبیت اس کے غیر مشفقہ مالیاتی سے کم ہونے والے سال کے غیر مشفقہ مالیاتی گوشواروں میں 687.121 ملین روپے کے نقصان کو تسلیم کیا۔

سال کے دوران، اس کی غیر آڈیٹ شدہ مالیاتی معلومات کی بنیاد پر،ایف پی می پی ایل کو کیم جنوری 2023 سے 12 کا قشان 2023 سے 13 کی مدت کے لیے 26 ملین ZAR کا قبل از کیکس کا نقصان جوا ہے (تقریباً 389.649 ملین روپے)جس نے قومی اقتصادی منظر نامے کی وجہ سے پاکستان سے بہر ترسیلات زر کے بہاؤ کو محدود کرنے کے ساتھ FPCPL کو سرمایہ کاری کی رقم کی عدم ترسیل نے اسکی مزید مالی پریشانی میں اضافہ کیا۔

گرتی ہوئی مالی کارکردگی اور سخت معاثی حالات کے ساتھ کلیدی صارفین کو فروخت میں کی، نامناسب مصنوعات کی آمیزش اور متوقع متغیر اور مقررہ لاگت سے تجازونے FPCPL کے ورکنگ کمپیشل پر نقد دہاؤ بڑھا دیا جس نے پیداواری صلاحیت کو محدود کرنا شروع کر دیا۔

تتبجتاً ایف پی می پی ایل کو جنوبی افریقہ کے توانین کے تحت قانونی طور پر از سر نو تشکیل کے مما کے تحت کیا گیا تاکہ اس کے منافع کے امکانات اور آپریشز کی پائیداری کا اندازہ لگایا جا سکے۔ ہذکورہ شظیم نو کا جائزہ حال ہی ممیں ممل کیا گیا ہے جس کے تحت قانونی طور پر مقرر کردہ برنس ریکیو پریکٹیشنز ('BRP') نے اس بات کی تصدیق کی کہ FPCPL اپنے قرض دہندگان کے لیے اپنی ذمہ داریوں کو پورا کرنے ہے قاصر ہے۔ بی آر پی نے قابل اطلاق قوانمین کے مطابق، قرض دہندگان کی ادائیگی کے دہندگان کا اجلاس طلب کیا تاکہ یا تو FPCPL کو ختم کرنے یا بقایا قرض دہندگان کی ادائیگی کے لیے کمپین کے اثاثوں کو فروخت کرنے کا جائزہ لیا جا سکے۔ قرض دہندگان نے اجماعی طور پر کی فریق ثالث کو اثاثوں کی فروخت کرنے کا جائزہ لیا جا سکے۔ قرض دہندگان نے اجماعی طور پر کی فریق ثالث کو اٹائوں کی فروخت کے حق ممیں ووٹ دیا تاکہ ان کے بقایا قرضوں کو جزوی طور پر میں کی درآمد کی توقع شمیں ہے کونکہ قابل وصولی رقم صفر ہونے کا تعین کیا گیا ہے۔ ان حالات میں کی سرمایہ کاری کو مممل طور پر نقصان پہنچا ہے اور اس نے 1,201.648 ملین روپے میں کی فتصان کا اعتراف کیا ہے جیہا کہ نوٹ 29 میں غیر متفقہ مالیاتی گوشواروں ممیں درج کیا گیا

# پیکجز ٹریڈنگ FZCO,دنی متحدہ عرب امارات میں ایکویٹی انجیکش

سال کے دوران، کمپنی نے پیکجز ٹریڈنگ FZCO میں ایکویٹی کے طور پر عرب امارات درہم ('2.670') (AED' ملین روپے تحریک کی تاریخ (2022: صفر) کے مساوی 202.928 ملین روپے کی سرمایہ کاری گی۔ اس ادارے کو سال کے دوران ایک مکمل سکیتی ذیلی ادارے کے طور پر شامل کیا گیا ، جس کا مقصد گروپ اداروں کی طرف سے چیش کردہ تیار اثیاء کی برآمدات میں اضافہ کرنا اور گروپ کی سطح پر درآمدی بل کو کم کرنے کے لیے لاگت کی بچت کے اقدامات کی نشاندہی کرنا اور ان پر عمل درآمد کرنا ہے۔

# اسٹارچ پیک (پرائیویٹ) لمیٹٹ میں ایکویٹی انجیکشن

سرمایہ کارنے سال کے دوران 10,500,000 ثیئرز جاری کیے ، جبکہ گزشتہ سال کی شیئر ڈپازٹ کی 800 ملین روپے اور سال کے دوران دی گئی 250 ملین شیئر ڈپازٹ رقم تھی۔

# حکومت پنجاب (GoPb) سے لیز پر لی گئی زمین کا کرایہ

زمین کا ایک حصہ جس پر کمپنی کی عمارتیں واقع ہیں (جیما کہ اس رپورٹ کے ساتھ منسلک مالی گوشواروں کے نوٹ 19 میں ذکر کیا گیا ہے جس کا رقبہ 231 کنال اور 19 مرلہ ہے، دسمبر 1955 ء 1955 ء 195 Gopb کے کمپنی کو لیز پر دی تھی جس کے بعد لیز کی تجدید نمیں گئی ہے۔ یہ معاملہ معزز سپریم کورٹ میں اٹھایا گیا اور اس کی ہدایات کے مطابق کمپنی نے 500 ملین روپے جن کرائے جس کے بعد صنعی استعال کے لئے زمین کے کرائے کا حباب لگانے کے لئے دو سروے کرنے والے بھی مقرر کیے گئے۔ سروے رپورٹس جن کرا دی گئی تھیں اور اس کے لئے دو سروے کرنے والے بھی مقرر کیے گئے۔ سروے رپورٹس جن کرا دی گئی تھیں اور اس کے بعد سے یہ معاملہ ان غیر مربوط مالیاتی گوشواروں کی اجازت اجرائ کی تاریخ طفے تک مزید کارروائی کے لئے زیر التواء ہے۔ علاوہ ازیں، عدالت نے فیصلہ کیا ہے کہ یہ زمین ایک صنعتی زمین کے طور پر کھلی نیائی کے ذریعے فروخت کی جائے گ جس میں اٹکار کا پہلا حق کمپنی کو ملے گا۔

آزاد مالیت تشخیص کنندہ کے ذریعہ زمین کے مذکورہ ھے کی فیئر ویلیو کے جائزے کی بنیاد پر، انتظامیہ نے کرائے کی مد ممیں دسمبر 2023 تک 115.998 ملین روپے (2021: 120.697 ملین روپے کے افراجات کی نظاندہی کی ہے۔

مزید برآں، انظامیہ کا ارادہ ہے کہ جب عدالت اس معالمے کا فیصلہ کرے گی تو زمین کے مذکورہ ھے کے مالکانہ حقوق حاصل کیے جائیں گے۔

# مالياتى انتظام

مضبوط کار دباری حکمت عملی، آپریٹنگ افادیت اور پورے ادارے میں لاگت کی بچت نے مثبت نقد بہاؤ پیدا کرنے میں مدد کی۔

کمپنی کے پاس ایک موثر کیش فلو مینجنٹ سٹم ہے جس کے تحت پیے کی آمد اور اخراج کا مستقل بنیادوں پر تخمینہ لگایا جاتا ہے اور اس کی سخت مگرانی کی جاتی ہے۔

منافع اور خطرات کی تشخیص کے ذریعے سرمائے کے اخراجات کا احتیاط سے انتظام کیا جاتا ہے۔ بڑے سرمائے کے اخراجات کو طویل مدتی معاہدوں سے مزید مدد ملتی ہے تاکہ کاروبار میں نقد بہاؤ کے خطرے کو کم سے کم کیا جا سکے۔ سال 2023ء کے دوران سرمائے کے اخراجات 249.2ملین روپے

ٹرائی پیک فلمز کیمیٹڈ

ٹرائی پیک فلمز کمیٹڈ('TPFL') گروپ کا ایک کسٹٹہ پبلک کمیٹٹہ ذیلی ادارہ ہے، جو بنیادی طور پر بائی اگزیلی اور بیند میولی پروپلین (BOPP) فلمز اور کاسٹ یولی پروپلین (CPP) فلم کی تیاری اور فروخت میں مصروف عمل ہے۔TPFL نے سال 2023 کے دوران 24,842 ملین رویے کی خالص فروخت حاصل کی ہے جو کہ 2022 کے دوران حاصل کی گئی 24,120 ملین روپے کی فروخت کے مقابلے میں 3 فیصد کی فروخت میں اضافے کی نمائندگی کرتا ہے۔TPFL نے میکن سے قبل 1,708 ملین رویے کا منافع ریکارڈ کیا ہے جو کہ گزشتہ سال کے دوران حاصل کردہ 1,382 ملین روپے کے مقابلے میں 24 فیصد اضافہ کی نشاندہ کرتا ہے جو بنیادی طور پر صارفین تک مہنگائی کی لاگت میں بچت،لاگت پر قابو پانے کے بہتر اقدامات اور ورکنگ کیپیٹل کے موثر انتظام بروقت بروے کارلانے پر منحصر ہے۔

اقتصادی زونز اتھارٹی کے نفاذ کے ضوابط، 2022 کے تحت تشکیل دیا گیا ہے اور دبئ انٹیگریٹڈ اکنامک زونز اتھارٹی کے ساتھ رجسٹرڈ ہے۔ذیلی ادارہ بنمادی طور پر کمرشل ٹریڈنگ بشمول میں درآمد، برآمد، تقیم اور وئیر ہاؤسٹگ کی ذیلی سر گرمیوں میں مصروف عمل ہے۔ موجودہ مدت کے دوران، اپنے آپریشنز کا پہلا سال ہونے کی وجہ سے، پیرنٹ سمپنی نے ایکویٹی کے طور پر 2.670 ملین درہم کی سرمایہ کاری کی اور FZCO نے 5.5 ملین درہم کی خالص آمدنی حاصل کی اور 0.8 ملین درہم کا نقصان ہوا۔

فلیس ایبل بیکیجز کورٹرز ( رورائٹر کی) کمینڈ('FPC') جنوبی افریقہ میں قائم پرائیویٹ کمیٹڈ ادارہ ہے جو بنیادی طور پر فلیس ایبل بیکیجنگ میٹریل کی تیاری اور فروخت میں مصروف عمل ہے۔ پیکجز کمیٹڈ، این مکمل ملکیتی ذیلی ممینی، انیون ہولڈ تکز کمیٹڈ، ماریشس ('AHL') کے ذریعے FPC کے 63.5 فیصد شیئر ہولڈنگ دائرہ اختیار کا حامل ہے۔FPC کو بگزتی مالی کار کردگی کا سامنا تھا اور وہ انتظامی نقصانات کا شکاررہی۔31 دسمبر 2022 کو ختم ہونے والے سال کے لیے اس کے غیر آڈٹ شدہ مالیاتی گوشواروں کی بنیاد پر، اسے جنوبی افریقی ریند 99 ملین زار (ZAR) رتفریاً 1,155.330 ملین روپے) قبل از نیکس نقصان موا۔ نتیجتاً پیرنٹ سمپنی نے خالص اٹاثوں کی وصولی کی رقم کا تخمینہ لگایا اوراصل قیمت خریدہے کم ہونے کا تعین کیا، لہذا 31 دسمبر2022 کو ختم ہونے والے سال کے مجموعی مالیاتی گوشواروں میں 1,056 ملین روپے کے نقصان کااعتراف کیا گیا۔

روال سال کے دوران، اپنی غیر آڈٹ شدہ مالیاتی معلومات کی بنیاد پر، FPC کو یکم جنوری 2023 ہے 13 اپریل 2023 تک کی مدت کے لیے 26 ملین ZAR (تقریباً 389.649 ملين رويے) كا قبل از طيكس نقصان ہوا ہے، 30 جون 2023 كو ختم ہونے والى ششاہی مدت کے دوران، FPC نے مزید 38 ملین ZAR غیر آڈٹ شدہ قبل از مملین خسارہ ریکارڈ کیا جس نے قومی اقتصادی صور تحال کے پیش نظر پاکستان سے باہر ترسیات زر کے پہاؤ کو محدود کیا اور اس وجہ ہے FPC کو سرمایہ کاری کی رقم کی عدم ترسیل نے اسے ناخوشگوارمالی بریشانی شمیس مبتلا کردیا۔

بگڑتی ہوئی مالی کار کردگی اور سخت معاثی حالات کے ساتھ کلیدی صارفین کو فروخت میں کمی، نامناسب مصنوعات کی آمیرش اور متوقع متغیر اور مقررہ لاگت سے تحاذونے FPC کے ور کنگ کمپییٹل پر نقد دباؤ بڑھا دیا جس نے پیداواری صلاحیت کو محدود کرنا شروع کر دیا۔

پیکجز ٹریڈنگ FZCO، وبئ، متحدہ عرب امارات پیکجز ٹریڈنگ FZCO') FZCO') گروپ کا مکملِ ملکیتی ذیلی ادارہ ہے، جو دبئ ضمنی

فلیس ایبل پیکیجز کنورٹرز ( پروپرائٹری ) لمیٹڈ

26 ارچ، 2024ء

نتیجتاً، ایف پی سی پی ایل کو جنوبی افریقہ کے قوانین کے تحت قانونی طور پر از سر نو تشکیل کے عمل کے تحت مرتب کیا گیا تاکہ اس کے منافع کے امکانات اور آپریشز کی پائیداری کا ک کے خص حرب میں یا کہ اس کے ماں کہ اس کے ماں کے اندازہ لگایا جا سکے۔ بذکورہ شطیم نو کا جائزہ حال ہی میں مکمل کیا گیا ہے، جس کے تحت 13 اپریل 2023 کو قانونی طور پر مقرر کردہ برنس ریسکیو پر پیکشیشر ('BRP') نے اس بات کی تصدیق کی کہ FPC اپنے قرض دہندگان کے لیے اپنی واجبات کو پورا کرنے سے قاصر ہے۔BRPنے قابل اطلاق قوانین کے مطابق قرض دہندگان کا اجلاس طلب کیا تاکہ یا تو FPCPL کو ختم کرنے یا بقایا قرض دہندگان کی ادائنگی کے لیے عمینی کے اثاثوں کو فروخت کرنے کا جائزہ لیا جا سکے۔ قرض دہندگان نے اجھاعی طور پر فریق ثالث کے حق میں فروخت کا ووٹ دیا ہے تاکہ جزوی طور پر قابل اطلاق ریگولیٹری منظوریوں سے مشروط اتکے بقایا قرضہ جات کا تصفیہ کیا جات کا تصفیہ کیا جات کا تصفیہ کیا جا سے۔ نتیجتاً، کمپنی کو اس سرمایہ کاری سے مستقبل میں کسی درآمد کی توقع نہیں ہے کیونکہ تابل وصولی رقم صفر ہونے کا تعین کیا گیا ہے۔ کیونکہ FPC کی واجبات اس کے اثاثوں سے زیادہ ہیں اور وہ اپنی ذمہ داریوں کو پورا نہیں کر سکتی۔

ان حالات کے نتیجے میں ذیلی ادارے کا کٹرول ختم ہو گیا اور پیرنٹ کمپنی نے بین الاقوامی مالیاتی رپورٹنگ اطینٹررڈ (IFRS)10) اکسولیرٹریٹر فنانشل اسٹیٹمٹس کے مطابق مذکورہ تاریخ کو آپنی ذیلی کمپنی کو غیر منظم کر دیا اور کمپنی نے FPC کے بند آپریشز پر 96.281 ملین روپے کا منافع تسلیم کیا ۔ اسے IFRS 5 'غیرجاریہ اثاثے برائے فروخت اور بند آپریشزائے تقاضوں کے مطابق منافع یا نقصان کے مربوط گوشوارے کے پیش نظر منقطع آپریشز سے ہونے والے نقصان کے طور پر پیش کیا گیا ہے۔

بُست بإكتان لميثة (سابقه سنو في الوينتش بإكتان ليميينة)

مبسٹ پاکستان کمیٹڈ (سابقہ سنو فی ایوینٹس پاکستان کیمیٹڈ ) ('ĤPL') بنیادی طور پر دواسازی اور متعلقه مصنوعات کی تیاری، فروخت اور تجارت میں مصروف عمل ہے۔ HPL نے 2023 کے دوران 21,369 ملین روپے کی خالص آمدنی حاصل کی ہے جو کہ 2022 کے دوران 18,560 ملین روپے کے مقابلے میں 15 فیصد کی آمدنی میں اضافے کی نظائد ہی کرتی ہے۔ HPL نے 2022 کے دوران 724 ملین روپے کے قبل از ٹیکس منافع کے مقابلے میں موجودہ سال کے دوران 916 ملین روپے کا قبل از ٹیکس منافع کمایا ہے، جو کہ 27 فیصد اضافے کی نمائندگی کرتا ہے، جو بنمادی طور پر آپریٹنگ لاگت کے کنڑول اور موثر ورکنگ کیبیش اور ٹریزاری مینجنٹ پر توجہ مرکوز کرنے کی بدولت حاصل کیا گیا

مستقبل کا منظر نامه

گروپ کو توقع ہے کہ IMF پرو گرام کے اہم اشاریوں کو حاصل کرنے کے ساتھ مالیاتی نظم و ضبط، سیاسی استحکام، دوست ممالک سے اقتصادی امداد کی بحالی کے لیے اصلاحات کے مسلسل نفاذ سے ملک کا معاثی نقطہ نظر بہتر ہوگا۔ تاہم، یہ اقدامات صارفین کی طلب کو قابو میں رکھیں گے اور قلیل مدت میں مہنگائی میں اضافہ ہوگا۔ مندرجہ بالا عوامل مجموعی صنعتی ترقی کو متاثر کرتے رہیں گے۔

ان تمام چیکنجوں کے پیش نظر، گروپ کی انتظامیہ منفی اثرات کو کم کرنے، قدر کی فراہمی اور اس کے متنوع پورٹ فولیو سے فائدہ اٹھاتے ہوئے اپنی منافع بخش ترقی کو جاری رکھنے کے لیے اینے اسٹیک ہولڈرز کی خدمت پر گامزن ہے۔

# مربوط مالیاتی گوشواروں کے بارے میں ڈائریکٹرز کی ربورٹ

31 دسمبر 2023 کو ختم ہونے والے سال کے لیے

پیرنٹ عمپنی کے ڈائر یکٹرز 31 دسمبر 2023 کو ختم ہونے والے سال کے لیے گروپ کے مجموعی مالیاتی گوشواروں کو پیش کرتے ہوئے خوشی محسوس کررہے ہیں۔ سال 2023 اور سال 2022 کے مقابلے میں مجموعی نتائج کا موازنہ حسب ذیل ہے:

2022	2023
بن میں)	( روپے _ ملد
121,894	156,972
15,837	23,507
252	289
1,875	4,136
1,204	998
(7,258)	(13,534)
11,910	15,396

ہمیں یہ اطلاع دیتے ہوئے خوشی ہو رہی ہے کہ گروپ کے بنمادی مینو فیکچرنگ آپریشز نے ایک چیلنجنگ اور مسابقتی ماحول میں نمایاں طور پر بہتر کارکردگی کا مظاہرہ کیا۔سال 2023 کے دوران، گروپ نے گزشتہ سال کے دوران حاصل کردہ 121,894 ملین روپے کی خالص فروخت کے مقابلے میں 156,972 ملین روپے کی خالص فروخت عاصل کی گئی جو کہ 15,396 ملین روپے قبل از کیس منافع کے ساتھ فروخت میں گزشتہ سال کے دوران حاصل کردہ 11,910 ملین کے مقابلے میں 29 فیصد اضافہ ہوا، جو که بنیادی طور پر گروپ میں ہکسٹ پاکتان کمیٹڈ (سابقہ سنوفی-ایونٹس پاکتان کمیٹڈ) ('HPL') کے حصول پر کاروباری امتزاج کے تحت آمدنی میں اضافے، لاگت کے کنرول اور ایک وقتی خالص بار کتین کی خریداری کے منافع کی ریکارڈنگ کی وجہ سے 29 فیصد اضافے کی نشاندہی کرتا ہے۔

28 اپریل، 2023 کو، سنوفی فارن پارٹیسیٹیٹش BV کے ساتھ HPL کے 3,375,665 تھنص (35 فیصد شیئرز ہولڈنگ کی نمائندگی کرتے ہوئے 940 روپے فی تھنس کی متعین کردہ قبیت پر) حصول کا لین دین مکمل ہو گیا جس کے نتیجے میں گروپ فی الحال HPL میں کل 41.07 فیصد شیئر ہولڈنگ کی ملکت رکھتا ہے۔ گروپ کی انظامیہ نے IFRS 10 کے تحت ایک تفصیلی جائزہ لیا ہے اور HPL کو اپنا زیلی ادارہ تصور کیا ہے کیونکہ گروپ کا اس پر ڈی فیکٹو کنرول ہے اور اس وجہ سے اسے مجموعی مالیانی گوشواروں میں شامل کیا گیا ہے۔ HPL کی جانب سے شاخت شدہ اثاثوں کی خریداری ، قرضہ جات یا واجبات کے خریداری کی تاریخ یعنی 28 اپریل 2023 تک فیئرویلیو پر تصرف کیا گیا ہے، اور ذیلی اداروں میں سرمایہ کاری حصول کی تاریخ تک فیئرویلیو پر تصرف کردیا گیا ہے۔جس کے نتیجے میں کاروباری امتزاج کے ِتحت گروپ کے مالیاتی گوشواروں میں تسلیم نشدہ 4,136 ملین روپے کا یک وقتی بار کمین کی خریداری میں منافع حاصل ہوا ہے۔سال 2022 میں،پیرنٹ مینی نے گزشتہ سال کی ای مدت میں ٹرائی پیک فلمز کمیٹڈ کے اضافہ شدہ شیئر ہولڈنگ کی خریداری پر 1,875 ملین روپے کے کاروباری مجموعہ کے تحت ایک وقتی ہارگین خریداری کا نفع بھی ریکارڈ کیا۔

مندرجہ بالا میں شامل، موجودہ سال کے لیے، انٹرا گروپ ایڈجسٹمنٹ کے بعد 248 دن کی آمدنی 15,241 ملین روپے ہے ،جس نے HPL سے 957 ملین روپے کے منافع کو شمولیت کے ساتھ آمدنی کو بھی متاثر کیا ہے۔

گروپ کی مالیاتی لاگت میں 6,276 ملین روپے کا اضافہ ہوا ہے جو بنیادی طور پر معیاری سود کی شرح میں اضافے اور ہکسٹ پاکستان کمیٹڈ، اسٹارچ پیک (پرائیویٹ) کمیٹڈ اور پیلجز ٹریڈنگ FZCO میں سرمایہ کاری کے اخراجات اور نئی اسٹریٹجک سرمایہ کاری کے مقصد سے حاصل کیے گئے قرضوں سے منسوب ہے۔

پیکیجز کنورٹرز لمیٹر ('PCL') گروپ کا ایک نان نسٹڈ پبلک لمیٹیڈ مکمل ملکیتی ماتحت ادارہ ہے، جو بنیادی طور پر پیکیجنگ مواد، نُشو مصنوعات اور سینیٹری نیپکن کی تیاری اور فروخت میں مصروف عمل ہے۔PCL نے سال 2023 کے دوران 49,379 ملین روپے کی خالص فروخت حاصل کی ہے جو کہ 2022 کے دوران 41,585 ملین روپے کے مقابلے

میں فروخت میں 19 فیصد اضافے کی نشاندہی کرتا ہے۔ PCL نے اس دوران گزشتہ سال 2022 کے دوران 2,587 ملین روپے کے مقابلے میں سال 2023 کے دوران 5,387 مِلین روپے قبل از مُکِس منافع حاصل کیا جو کہ 108 فیصد کی نمو کی نمائندگی كرتا ہے۔ لمينى بہتر كاركردگى، صارفين تك مهنگائى كى لاگت ميں اضافے كے بروقت انظام اورور کنگ کیپیٹل کے موثر انتظام مزید بہتر بنانے پر توجہ دے رہی ہے۔

بلھے شاہ پیلیجنگ (پرائیویٹ) کمیٹڈ

بلھے شاہ بیکیجنگ (پرائویٹ) کمیٹڈ ('BSPL') گروپ کا مکمل ملکیتی ذیلی ادارہ ہے، جو بنیادی طور پر پیپر اور پیپر بورد اور کورو گیند مبکس کی تیاری اور منتقلی میں مصروف عمل ہے۔ بی ایس پی ایل نے سال 2023 کے دوران 59,074 ملین رویے کی فروخت حاصل کی ہے جبکہ 2022 کے دوران 47,589 ملین روپے کی فروخت میں 24 فیصد اضافہ ہوا ہے۔BSPLنے 2022 کے دوران 5,485 ملین روپے کے مقابلے میں سال 2023 کے دوران 1,452 ملین روپے کا قبل از منگیں منافع حاصل کیا ہے۔منافع میں کی بنیادی طور پر مالیاتی لاگت میں اضافہ، شرح مبادلہ میں آثار چڑھاو کی وجہ سے م کی فروخت میں کمی اور تبادلے کے نقصانات کی وجہ سے ہے۔آگے بڑھتے ہوئے، BSPL میں اضافے، لاگت پر سخت کنزول اور موثر ور کنگ کیپیل مینیجمنٹ کے ذریع آیریٹنگ نتائج کو بہتر بنانے پر توجہ مرکوز کرے گا۔

# DIC يا كستان كميشة

DIC پاکستان کمیٹرٹہ ('DICP') گروپ کا ایک نان کسٹرٹہ پبلک کمیٹرٹہ ذیلی ادارہ ہے، جو بنیادی طور پر صنعتی سیاہی (inks) کی تیاری، پروسیسنگ اور فروخت میں مصروف عمل ہے۔DICP نے سال 2023 کے دوران 10,632 ملین روپے کی خالص فروخت حاصل کی ہے جو کہ گزشتہ سال کی مدت میں 9,365 ملین رویے کے مقابلے میں 14 فصد کی فروخت میں اضافے کو ظاہر کرتا ہے۔DICP نے سال 2023 کے دوران 1,876 ملین روپے کا قبل از عمیں منافع حاصل کیا ہے جو کہ 2022 میں 1,070 ملین روپے تھا، جو کہ 75 فیصد کی نمو کی نمائندگی کرتا ہے۔ سمپنی کی بہتر کارکردگی کا تعلق صِار فین تُک مہنگائی کی لاگت میں بجت،لاگت پر قابو پانے کے بہتر اقدامات اور ور کنگ کیپیٹل کے موثر انظام بروقت بروئے کارلانے پر منحصر ہے۔

# پیلجز انکا (پرائیویٹ) کمیٹڈ

سیکیجز انکا (پرائویٹ) کمیٹڈر ('PLL') گروپ کا سری انکا کا ذیلی ادارہ ہے، جو بنیادی طور پر کیکدار(flexible) پیکیجنگ کی تیاری اور فروخت میں مصروف عمل ہے۔PLL نے سال 2023 کی پہلی ششماہی کے دوران SLR 4,659 ملین کی خالص فروخت حاصل کی ہے جو کہ 2022 سِال کی مدت میں SLR 4,987 ملین کے مقابلیے میں 7ِ فیصد کی کمی کو ظاہر کرتی ہے۔ کمپنی نے سال 2023 میں 818 SLR ملین کا قبل از کیس منافع حاصل کیا ہے جو کہ 2022 کے SLR 849 ملین قبل از کیس منافع کے مقابلے میں %4 کی کمی کو ظاہر کرتا ہے ، جو کہ کمی کے نتائج بنیادی طور پر مجم میں کمی ک وجہ سے ہے۔ منتقبل میں، PLL کچم میں اضافے کے ذریعے آپریٹنگ نتائج کو بہتر بنانے پر توجہ مرکوظ کرے گا۔

# بيكيجز رئيل اسٹيٹ (پرائيويٹ) لميٹڈ

یجز رئیل اسٹیٹ (پرائیویٹ) کمیٹڈ ('PREL') گروپ کا ایک ذیلی ادارہ ہے، جو بنیادی طور یہ ہر قشم کی تعمیراتی سر گرمیوں اور رئیل اسٹیٹ کی ترقی کے کاروبار میں سر گرم عمل ہے۔یہ فی الحال السلیجز مال کے نام سے ایک رئیل اسٹیٹ پروجیکٹ چلا رہا ہے اور کار توریث صارفین کو دفتر کی جگه لیز پر دے رہا ہے۔PREPL نے 2022 کے دوران 4,569 ملین روپے کے مقابلے میں سال 2023 کے دوران 5,311 روپے کی خالص آمدنی عاصل کی ہے، جو کہ 16 فیصد کی ترقی کی نمائندگی کرتا ہے۔PREPL نے سال 2023 کے دوران 2,131 ملین روپے کا آپریٹنگ منافع ریکارڈ کیا ہے جو کہ 2022 میں 1,507 ملین رویے کے مقابلے میں 41 فیصد کی نمو کو ظاہر کرتا ہے۔

# اسٹارچ پیک (پرائیویٹ) کمیٹٹڑ

اسٹاری پیک (پرائیویٹ) میں۔ اسٹاری پیک (پرائیویٹ) کمیٹڈ ایک مکمل ملکیتی ذیلی ادارہ ہے جو بنیادی طور پر مکئی پر مبنی اسٹاری کی مصنوعات،اس کے مشتقات اور ضمنی مصنوعات ، اس کے اخذ کردہ، ضمنی مصنوعات اور مکئ کی تجارت میں مصروف عمل ہے۔موجودہ مدت کے دوران، اپنے آپریشز کا پہلا سال ہونے کے تحت ،SPL نے یکم وسمبر 2023 سے تجارتی پیداوار حاصل کرنے کے بعد 52 ملین روپے کی خالص آمدنی حاصل کی اور 364 ملین روپے کا قبل از ممکیں نقصان ہوا۔



# **Registered Office:**

4th Floor, The Forum, Suite No. 416-422 G-20, Block No. 9, Clifton, Khayaban-e-Jami, Karachi-75600, Pakistan. Tel: 92-21 35874047-49,

Fax: 92-21 35860251

# **Head Office:**

Shahrah-e-Roomi P.O. Amer Sidhu Lahore-54760, Pakistan PABX: 92-42 35811541-46

Fax: 92-42 35811195