



About this Cover



As we embark on the next phase of our journey, we remain steadfast in our commitment to delivering superior value to our stakeholders while upholding the highest standards of corporate governance, ethics, and social responsibility. With a clear strategic vision, a resilient business model, and a passionate team driving us forward, we are well-positioned to capitalize on emerging opportunities and overcome future challenges



Contents

Organizational Overview and External Environment

04

Company Information

06

Company Profile

08

Business Model

10

Journey so far

11

Geographical Presence

12

At the Forefront of Al-Futtaim Success

14

Profile of CNHi

16

Vision & Mission

18

Values & Ethical Principals

19

Corporate Focus and Strategic Planning

20

Board of Directors / Management

24

Organizational Chart

26

Significant Events

Messages for Stakeholders

30

Chairman's Review

33

Chairman's Review (Urdu)

34

Directors' Report

49

Directors' Report (Urdu)

50

Achievement

52

Stakeholders Engagement

54

Notice of 41st Annual General Meeting

58

Investors Relation & Stakeholders Engagement

59

Legitimate Needs, Interests of Key Stakeholders and Industry Trends

59

Legislative and Regulatory Environment and Political Environment where Organization Operates

60

Pattern of Shareholding

6

Categories of Shareholding

62

Categories of Shareholders

Corporate Governance

66

Corporate Governance Report

79

Independent Auditor's Review Report on the Statement of Compliance

80

Statement of Compliance with the Code of Corporate Governance

84

Statement of Adherence with International Integrated Reporting Framework

85

Statement of Unreserved Compliance of IFRS Issued by IASB

86

Internal Audit

87

Report of the Audit Committee

90

Report of the Human Resource and Remuneration Committee

92

Report of the Technical Committee

Strategy, Risks and Opportunities

96

Risk and Opportunities

98

Enterprise Risk Management (FRM)

Year 2023 in Review

102

Company Transformation

104

Information Technology

HR Initiatives

108

Human Resource Management (HRM)

109

HR Initiatives

113

Marketing & Sales Initiatives

Sustainability and Corporate Social Responsibility

118

CEO's Message on Sustainability Report

120

Sustainability Highlights

122

Health, Safety, & Environment (HSE) Initiatives

Performance Analysis

126

Analysis of Financial & Non-Financial Performance

128

Key Operating & Financial Data

129

Analysis of Financial Ratios

132

Graphical Analysis

134

Six Years Horizontal Analysis

136

Six Years Vertical Analysis

138

Quarterly Analysis

Dupont Analysis

140

142

Direct Cash Flow Statement

143

Free Cash Flows

144

Statement of Value Addition

146

Economic Value Added

147

Share Price Sensitivity Analysis

148

Summary of Statement of Cashflows - Last Six Years

150

Segment Review of Business

152

Product Portfolio

Financial Statement

167

Independent Auditor's Report to the Members

171

Auditors confirmation on compliance with IFAC guidelines

172

Statement of Financial Position

Statement of Profit or Loss

174

173

Statement of Comprehensive Income

175

Statement of Cash Flows

176

Statement of Changes in Equity

177

Notes to Financial Statements

Other Information

215

Investor Feedback Form

217 E-Dividend Mandate Form

219 Proxy Form

221

Proxy Form - Urdu

Company Information



Board of Directors

Mr. Robert Ian McAllister Chairman, Non-Executive Director

Mr. Dmitrii Bogatyrev

Non-Executive Director

Mr. Malik Ehtisham Ikram Non-Executive Director

Mr. Marco Votta
Non-Executive Director

Mr. Matthieu Sejourné
Non-Executive Director

Mr. Vincent Delassagne
Non-Executive Director

Ms. Farah Qureshi Independent Director

Mr. Shahid Shahbaz Toor
Independent Director

Mr. Mirza Malik Independent Director

Chief Executive Officer
Mr. Sakib Eltaff

Audit Committee

Ms. Farah Qureshi Chairperson, Independent Director

Mr. Marco Votta Member, Non-Executive Director

Mr. Malik Ehtisham Ikram Member, Non-Executive Director

Mr. Malik Mirza Member, Independent Director

Human Resource & Remuneration Committee

Ms. Farah Qureshi Chairperson, Independent Director

Mr. Marco Votta Member, Non-Executive Director

Mr. Malik Ehtisham Ikram Member, Non-Executive Director

Mr. Sakib Eltaff Member, CEO

Technical Committee

Mr. Shahid Shahbaz Toor Chairman, Independent Director

Mr. Robert Ian McAllister
Member, Non-Executive Director

Mr. Matthieu Sejourné
Member, Non-Executive Director

Mr. Vincent Delassagne Member, Non-Executive Director

Mr. Malik Ehtisham Ikram Member, Non-Executive Director

Mr. Marco Votta

Member, Non-Executive Director

Mr. Dmitrii Bogatyrev Member, Non-Executive Director

Chief Financial Officer

Mr. Javed Iqbal

Company Secretary
Mr. Mansoor Khan

Chief Internal Auditor

Mr. Muneeb Ahmed Khan

Auditors

A.F. Ferguson & Co.
Chartered Accountants

Tax Advisors

EY Ford Rhodes
Chartered Accountants

Tola Associates
Chartered Accountants

KPMG Taseer Hadi & Co.
Chartered Accountants

Legal Advisors

Orr, Dignam & Co.

Engagement Partner: Mr. Shahzaib Siddiqui

Share Registrar

FAMCO Associates (Pvt) Limited

8-F, Adjacent to Hotel Faran, Block 6, P.E.C.H.S., Near Nursery, Shahrah-e-Faisal, Karachi. Tel: (92 21) 34380101-5 Fax: (92 21) 34380106

Registered Office

Tractor House

102-B, 16th East Street, DHA Phase I, off Korangi Road, Karachi. Tel: (92 21) 35318901-5 Fax: (92 21) 35660882 Email: agtl@alghazitractors.com Website: www.alghazitractors.com

Corporate Office

Askari Corporate Tower

9th Floor, 75/76 D-1, Main Boulevard, Gulberg – III, Lahore

Plant

Sakhi Sarwar Road,, P.O. Box 38, Dera Ghazi Khan. Tel: (92 64) 2463750, 2463812, 2020750-51

Marketing Centres

Dera Ghazi Khan Lahore Multan Islamabad Sukkur

Company Profile

ncorporated in June 1983, privatized in December 1991, Al-Ghazi Tractors Limited, the subsidiary Company of Al-Futtaim group of Dubai, is a story of rollicking success. With consistent corporate achievements, the Company is recognized for its corporate excellence.

With its head office in Karachi, the AGTL plant at Dera Ghazi Khan, some 700 kms away from Karachi, manufactures New Holland (Fiat) tractors in technical collaboration with CNHI - Case New Holland, the Number One manufacturer of agricultural tractors in the world. The AGTL plant, an icon of engineering dynamics operates on high efficiency. With Quality Control and Quality Assurance, quality improvement systems exist at every level.

One of our mission statements reads, "Our most enduring competitive edge is the quality of tractors". Robust and sturdy, the Company's products of 55, 65, 75 and 85 HP, carry a local content of 92% - the highest in the country.

Monitoring the efficiency and effectiveness of each production process is the key to our success. Effort is made to make each process efficient to drive down the cost per tractor. Competent material and plant utilization has resulted in the Company's achieving its core objective of being the lowest cost producer of quality products. AGTL's produced tractors in all hp ranges are therefore among the most affordable tractors in the world.

Documentation of the entire manufacturing process and improved quality measurement being our priority, Al-Ghazi was the first automobile Company in Pakistan to earn the ISO-9000 certification. With yearly audits the Company is now registered for ISO-9001:2015 upto January 11,

AGTL products being a household name with the farmer community, our product profile reflects consumer needs. Price and convenience being the customer's first priority. The Company's objectives include: focus on all target markets and focus on all types of customers. As many dealers in every nook and cranny of the country, and over 3000 mechanical workshops across the country to work as customer care centers.

AGTL's name is synonymous with brand strength and customer loyalty and experience. One of the best performing stocks in the automobile sector, AGTL is a story of continued success achieved through resilient and consistent efforts.

At AGTL we believe that effective individuals make a difference: effective teams make a business. Of all the things that we have built the most admired is our teamwork. AGTL's human talent does not depreciate with time. AGTL workers are happy workers. AGTL values the stakeholders, customers, employees and the investors. The management works to ensure that all supply chain

associates, dealers, shareholders and employees share in the Company's growth and prosperity.

Al-Futtaim's flagship in Pakistan with over 93% foreign shareholding, Al-Ghazi Tractors Limited is a text book example of good corporate governance, conforming to all the Governance Reforms promulgated by the government.

AGTL's long list of accolades received year after year include Top Companies Award of the Karachi Stock Exchange, Corporate Excellence Award of the Management Association of Pakistan, Best Presented Annual Report Awards of ICAP, Best Calendar Awards of NCCA, Excellence Award on Human Resources and Industrial Relations and Excellence Award in Productivity from the Employer's Federation of Pakistan.

AGTL's Vision Statement is categoric: "To make AGTL a symbol of success." This sets the direction as well as the destination in sight and each of the employee lives to achieve the Company's Mission.



09

Business Model



Our Capitals

Financial Capital

- Equity PKR 5.78 billion
- Assets PKR 14.22 billion

Natural Capital

- Water, energy & environment conservation
- Waste water treatment plant

Manufactured Capital

- State-of-the-art Tractor assembling facility
- 30k per annum production capacity

- Company's knowledge base
 - Product manufacturing capabilities

Intellectual Capital

- Well-equipped reporting tools
- Corporate reputation
- Brand (CNHi)

Human Capital

- 410 employees
- People-centered culture
- Strong governance

Social & **Relationsship Capital**

- Relations with customers regulators, communities & other stakeholders
- Vast network of dealers, distributors & end-users

Value Creation for our Stakeholders

Customers/Suppliers

- Customer satisfaction
- Trust of vendors
- Growing network of vendors, dealers & customers

Shareholders

- Delivered strong and healthy returns for shareholders
- Return on equity: 45

Employees

- Talent nourishment and growth
- Rewarding high performance and investing in attracting, developing, and retaining our people

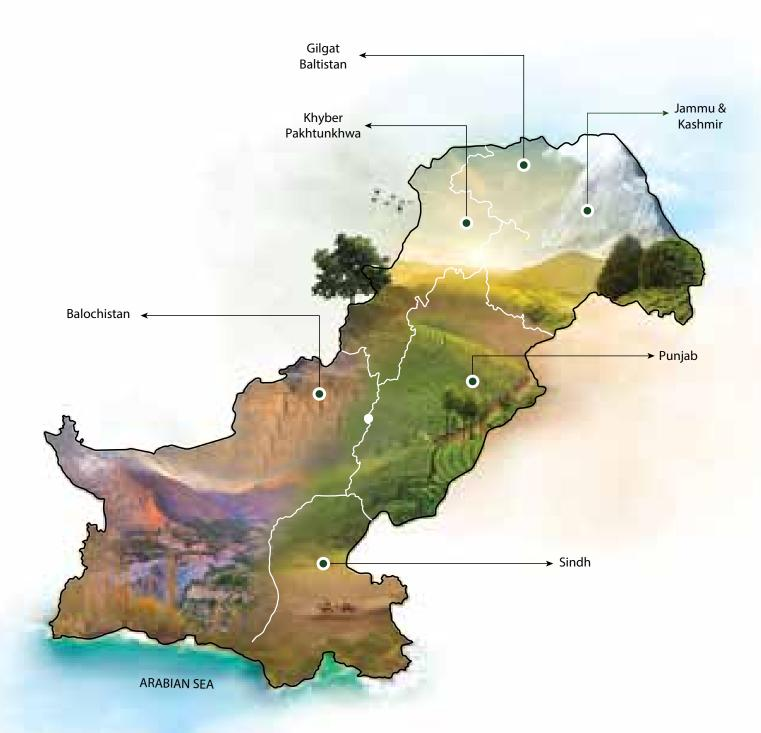
Governing Bodies & Regulators

- Compliance with all the regulatory requirements
- Contributed PKR 3 billion to national exchequer

Our Journey so far



Geographical Presence



Head Office: Karachi Plant: Dera Ghazi Khan Marketing Centres: Lahore, Multan, Islamabad, Sukkur, Dera Ghazi Khan. Dealership Network: For customized customer satisfaction, AGTL has dotted the whole country with a large dealer network, and tractor workshops, in every nook and cranny of thecountry.



At the Forefront of Al-Futtain Success



stablished in the 1930s as a trading business, Al-Futtaim is one of the most progressive regional business houses headquartered in Dubai, United Arab Emirates.

Al-Futtaim operates through more than 200 companies across sectors as diverse as commerce, industry and services, and employs in excess of 42,000 people across the UAE, Bahrain, Kuwait, Oman, Qatar, Saudi Arabia, Egypt, Pakistan, Sri Lanka, Syria, Singapore and Europe. Entrepreneurship and rigorous customer focus have enabled Al-Futtaim to grow its business by responding to the changing needs of the customers and societies in which it operates. Al-Futtaim is committed to offering customers an unrivalled choice of the world's best brands from the USA, UK, Japan, Sweden, France, Germany and Switzerland (from sectors as diverse with each other as automotive, retail, real estate and finance). Al-Futtaim's exceptional standards of customer service and after sales support is the reason some of the world's most admired and innovative brands trust Al-Futtaim with their own reputation and commercial success.

Structured into seven operational divisions; automotive, electronics, engineering and technologies, retail, financial services, general services, real estate and joint ventures, Al-Futtaim maintains a decentralized approach, giving individual businesses flexibility and versatility to maintain a competitive stance. The decades-long experience allows Al-Futtaim to embrace and foster new, forward-thinking business practices and seamlessly blend those into corporate DNA and people-first philosophy whilst upholding the value of integrity within a spirit of collaboration.

This benefits employees, providing a clearly defined work culture where individuals are empowered with authority and responsibility for their work. Al-Futtaim is the holding company of Al-Ghazi Tractors Limited with 50.02% shares.





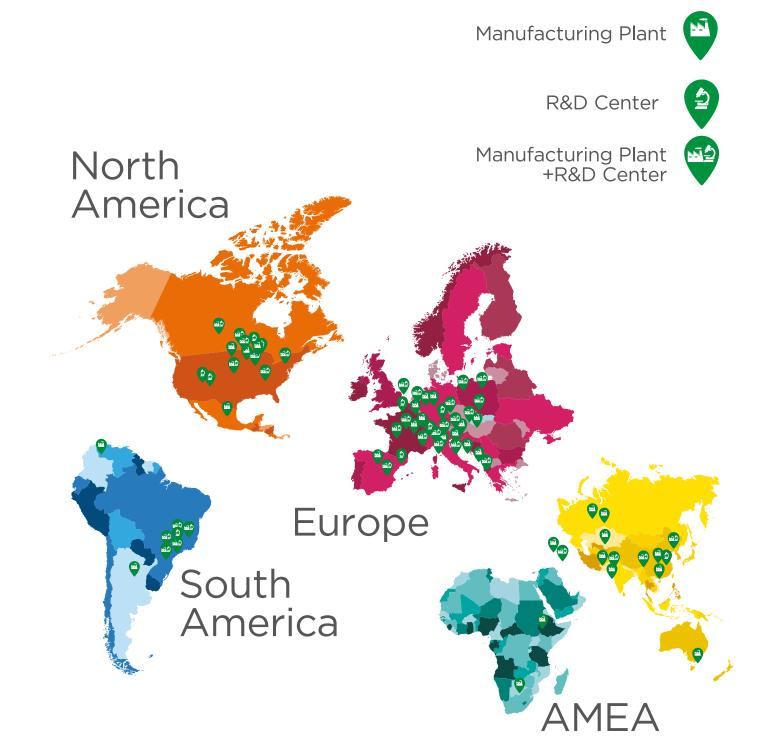
NH Industrial is a global leader in capital goods that implements design, manufacturing, distribution, commercial and financial activities in international markets.

CNH Industrial is an international front-runner in the capital goods sector that designs, produces and sells agricultural and construction equipment (tractors, combines, excavators), wheel loaders, trucks, commercial vehicles, buses and specialty vehicles (including firefighting and civil protection vehicles), in addition to a broad portfolio of powertrain applications. CNHI's symbolism is that they design, manufacture and sell 'machines for work'.

Across its 12 brands, 67 manufacturing plants, 56 research and development centers and a workforce of more than 63,000 people, CNH Industrial is present in 180 countries giving it a unique competitive position.

The Group has the flexibility to pursue the most advantageous strategic options and capitalize on opportunities for growth and consolidation consistent with our ambitions for it to become a leader in the sector.

CNHI holds 43.17% shares of Al-Ghazi Tractors Limited.



CNHi Global Footprint

Our Vision

To make AGTL a symbol of success

Our Mission

With AGTL's name being synonymous with stability, profitability, brand strength and customer loyalty, AGTL's mission is to retain market leadership as the cost competitive producer of the highest quality products – the most enduring competitive edge being the quality of our tractors. With corporate virtue, AGTL's mission is to be a text book case example of good Corporate Governance and through Corporate Social Responsibility create mutually beneficial relationships between the Company, Stakeholders and the Community.



Values & Ethical Principles

I-Ghazi Tractors Limited is a public limited Company with 93.19% foreign shareholding. The Company with its superior performance is recognized by all stakeholders as economically rewarding to all parties, acknowledged as being ethically, socially and environmentally responsible, welcomed by the communities, businesses, customers in which it operates. It facilitates economic, human resources and community development within a stable operating environment. The Directors believe that they can make a difference within their sphere of influence. Thus it is envisaged that:

- The Company should take a leadership role through establishment of ethical business principles.
- That while reflecting cultural diversity, the Company should do business consistent with the requirements of laws & regulations in Pakistan.
- The Company should show ethical leadership.
- The Company should facilitate the achievement of sound financial results and a fair sharing of economic benefits.
- The Company must have open, honest and transparent relationships, which are considered critical to the Company's success.

- The Company should create a business environment, which instigates against bribery and corruption and refrain from participation in any corrupt business practices.
- The Company should maintain good relations with stakeholders including contractors, suppliers and other business participants.
- The Company should aspire for stability and continuous improvement within the operating environment.
- The Company should focus on the protection of
- The Company should promote community efforts as good corporate citizens.
- The Company should ensure consistency with labour laws and standards, ensure health and safety of workers and their rights.
- The Company should promote training and human resource development as an engine for growth with particular reference to the policy on succession planning.

The Company has established a defined code of ethics and business practices which is signed by all directors as well as employees of the Company.

Corporate Focus

o achieve evolution through continuous change with the deliverables being: to pursue lean management, to eliminate all activities which don't add value, to eliminate waste, to reduce costs, to focus on all target markets and customers, and to continuously add customer care centres.

Strategic Planning

ith roles and responsibilities clearly defined, strategic planning at Al-Ghazi Tractors aligns its vision with actionable roadmap to ensure optimal performance.

Sound business plans are outlined, brainstormed and developed to coordinate strategies for overall success of the Company. With disciplined efforts to take fundamental decisions and actions that shape and guide the Company with focus on the future, Strategic Planning at AGTL provides the best way to respond to circumstances of the Company's environment and its resources. By incorporating them, the Company remains consciously responsive to a dynamic and changing environment.

Strategic Planning at Al-Ghazi Tractors Limited supports strategic thinking and leads to strategic management – the basis for the making of an effective organization.



Board of Directors



Al-Ghazi Tractors Limited

Mr. Robert McAllister Chairman, Non-Executive Director

Al-Ghazi Tractors Limited (AGTL) appointed Mr. Robert McAllister as Chairman and Non-Executive Director on the Board in January 2022. Mr. McAllister brings with him a wealth of experience and knowledge of the automotive industry, having held several leadership positions with renowned business conglomerates. His understanding of the key factors required for delivering at the highest level coupled with an objective perspective is a valuable asset to the Board.

Mr. Robert McAllister's impressive track record in organizing and leading diverse, multi-cultural teams to achieve outstanding results is a testament to his exceptional leadership skills. Having worked in several different geographic locations, he has demonstrated an adaptable nature that has enabled him to thrive in varied environments and face new challenges with enthusiasm.

Furthermore, Mr. McAllister's academic credentials, which include multiple finance degrees, further bolster his qualifications to serve on the Board. His appointment marks an important addition to the team, and the Board eagerly anticipates his valuable contributions in driving the Company's continued success.



Mr. Dmitrii Bogatyrev Non-Executive Director

Mr. Dmitrii Bogatyrev was appointed as Director on the Board of AGTL in June

Mr. Dmitrii Bogatyrev is an accomplished corporate financial executive with a remarkable almost 20-year record of success in improving financial performance, productivity, and internal controls. He has held several key positions at Volkswagen Group, with the headquarters in Germany, as well as the Group's offices in the United Kingdom. His expertise extends to managing finance functions, assessing risks, guiding product profitability, promoting innovation, executing turnarounds, and improving operations.

Prior to his automotive roles, Mr. Dmitrii excelled at PricewaterhouseCoopers, leading audits and due diligence engagements across various industries. His exceptional skills, strategic mindset, and cross-functional expertise make him an asset to the Company.



Mr. Malik Ehtisham Ikram Non-Executive Director

Malik Ehtisham Ikram was appointed as Director on the Board of AGTL in December 2019.

Mr. Ikram is a seasoned Senior Finance Executive with a career spanning 19 years in Finance with strong emerging market experience. He joined Al-Futtaim Group in 2012 and has been working at various Senior Finance & Leadership positions, independently handling high profile Automotive Projects for the Group. He has also served as Chief Financial Officer and Acting CEO of AGTL.

Over his career span he has worked with various consultancy firms including PwC and KPMG. Mr. Ikram is a member of the Institute of Chartered Accountants of Pakistan and holds a post graduate degree in Managerial Economics.



Mr. Vincent De Lassagne **Non-Executive Director**

Mr. Vincent de Lassagne has been appointed on the Board of Al-Ghazi Tractors Limited since October 2015.

Mr. De Lassagne is the brand leader for New Holland Agriculture - Asia Pacific Region. He initially joined CNH in 1995. Within CNH, he acquired a significant experience in the CIS, AME and Asia Pacific markets. Since 2004, he has been posted as Business Director in Asia Pacific Region. Mr. De Lassagne holds an Agronomist Engineer degree & Masters in Marketing & Sales from the HEC University.



Mr. Matthieu Séjourné **Non-Executive Director**

Mr. Matthieu Séjourné has been appointed as a Non-Executive Director on the Board of the Company since February 2020.

Mr. Séjourné joined CNHi in March 2002 covering several sales & marketing positions in the African continent. He also joined TurkTraktor, the JV of CNHi in Turkey, where he was Marketing Director. He then joined the Asia Pacific Region, where he was successively appointed as Head of Product Marketing and afterwards Brand Leader for Case IH. Since January 2019, he is the Brand Leader - New Holland & Case IH for Asia, Middle East and Africa Region.

Mr. Séjourné holds a Master degree in Business Administration from SDA Bocconi - Milan, Italy and Master in Engineering from CESTI-Paris (newly named SUPMECA, Superior Centre of Study in Industrial Techniques -Mechanical Engineering School) with a major in Supply Chain Management.



Mr. Marco Votta **Non-Executive Director**

Mr. Marco Votta completed his undergraduate studies at the Business Administration Department of the Luigi Bocconi University of Commerce - Milan,

He started his career in the industrial automation sector, moving in 1994 to Andersen Consulting as Management Consultant.

Mr. Votta joined the Business Development Department of New Holland in 1998 and was appointed as Assistant General Manager in charge of Business Control at Türk Traktör ve Ziraat Makineleri A.Ş. and New Holland Trakmak Traktör ve Ziraat Makinaları Ticaret A.S. in 1999. He then became the company's CFO from 2006 to 2010, and then the CEO from April 2010 till December 2018. Since the beginning of 2019, Mr. Votta has remained a board member in Türk Traktör ve Ziraat Makineleri A.Ş. In addition, he is associated with CNH Industrial as the Managing Director of Turkey. From 2019 to 2021 he has been in charge of the product offering and development of the tractors up to 130hp as VP of Global Product Line – Small and Specialty Tractors.

Board of Directors Management



Mr. Shahid Shahbaz Toor Independent Non-Executive Director

Mr. Shahid Shahbaz Toor was elected as Independent Non-Executive Director on the Board of Al-Ghazi Tractors in March 2021.

He has more than 35 years of experience in the Tractor manufacturing industry in areas pertaining to management, development, production, quality assurance, project management, supply chain management, etc. He has served as Director Technical at Millat Tractors Limited, CEO at Millat Equipment Limited as well as Mannan Shahid Forgings (an Abraaj Capital UAE Group Company).

Mr. Toor graduated with a degree in Mechanical Engineering from Kingston University, UK. He has attended various professional training courses in Pakistan and abroad in institutions like Ashraigh School of Management - United Kingdom (UK), Perkins Engines, Massey Ferguson Tractors - UK, AOTS - Japan, Pakistan Institute of Management, Lahore University of Management Sciences, Pakistan Institute of Quality Control. etc.



Ms. Farah Qureshi Independent Non-Executive Director

Ms. Farah Qureshi was appointed as Independent Non-Executive Director on the Board of the Company in May 2020.

Ms. Qureshi is a fellow member of the Institute of Chartered Accountants of Pakistan. With over 25 years of experience in corporate governance, internal control, accounting, financial reporting, mergers and acquisitions, project feasibilities, banking and financial arrangements, legal, company secretarial

Her present occupation is providing consulting services in the areas of accounting, finance, IT systems, corporate governance, internal controls, preparing projections and feasibilities, banking and financial arrangements, etc. She has served as Company Secretary on the Board of Jahangir Siddiqui & Co. Limited., a listed company in financial services sector. Presently, she is on the Board of First UDL Modaraba as Director and in the past, she has remained on the Board of Network Microfinance Bank Limited (subsidiary of Jahangir Siddiqui & Co. Limited). Ms. Qureshi has also served on the sub-committee on taxation of the Overseas Investors' Chamber of Commerce and Industry.



Mr. Malik Mirza Independent Non-Executive Director

Mr. Malik Mirza, a distinguished Fellow of the Institute of Chartered Accountants of Pakistan (ICAP) and the Association of Chartered Certified Accountants (ACCA UK), brings over two decades of comprehensive experience in Corporate Governance, Financial Management, Accounting, Financial Reporting, Financial Inclusion, and Capacity Building to his role as a Board member. With a proven track record of leadership, Mr. Mirza has notably contributed to the expansion of two national financial institutions, overseeing their growth in terms of branches, staff, and systems from a single city to a country-wide presence.

As the author of a book on financial literacy for children, Mr. Mirza's contributions to the accounting profession have been acknowledged by the ICAP with a bronze medal. His international representation includes serving at the ACCA assembly in the UK for two consecutive years. Mr. Mirza's extensive consultancy experience encompasses prestigious clients such as the World Bank, IFAD, the School of Frankfurt, ACCA, WFP Iraq, and various financial institutions, with a geographic footprint that spans Afghanistan, Iraq, Tajikistan, Kyrgyzstan, and Pakistan.

Currently, as the CEO of Finman Group, he oversees operations across the USA, UK, and Pakistan for consulting and advisory in areas of financial inclusion, entrepreneurship and capacity building. His previous roles include serving as CFO and Company Secretary on the Boards of The First Micro Finance Bank and U Bank. In addition, Mr. Mirza has facilitated numerous capacity-building sessions focusing on Corporate Governance, Entrepreneurship, and Financial Management for ICAP, ACCA, and other esteemed organizations, underscoring his commitment to the development of professional skills and knowledge in the financial sector.



Mr. Sakib Eltaff **Chief Executive Officer**

Sakib has over 25 years of experience, ranging from finance, business processes, transformation, and business operations across a variety of industries.

Prior to becoming CEO of Al Ghazi, he was serving as the Managing Director for the CMC Group, a subsidiary of the Al Futtaim Group, where he has led the transformation of the company towards the Agriculture Sector capitalizing on the growing potential of the sector across the East Africa region. The company is the distributor of New Holland Tractors in East Africa. He joined the Al Futtaim Group 5 years ago and previously held the position of General Manager Finance, Automotive, managing a portfolio of businesses covering operations in 9 countries across South Asia, MENA and East Africa.

Prior to joining Al Futtaim, Sakib worked with Kansai Paints, one of the top 10 paint manufacturers in the world covering operations with the MENA and CIS regions. Sakib was responsible for all financial matters of the regional business spanning over 8 countries with 6 manufacturing sites including 1 in Lahore, Pakistan. He is a Certified Director and has remained on the board of several companies as an Independent Director. He is a Fellow Member of Institute of Chartered Accountants of Pakistan.

Sakib also worked with the Hashoo Group. a family conglomerate, whose portfolio included business operations in Pakistan ranging from Oli & Gas, Hospitality, Manufacturing and Real Estate.

He was a non-executive director of Al Ghazi from February - November 2021.

Sakib holds MBA from Oxford Brookes University and is a Chartered Accountant holding the designation of CGA from Canada and a Fellow of the Association of Chartered Certified Accountants (FCCA) of England and Whales.



Mr. Javed Iqbal Chief Financial Officer (CFO)

Javed Iqbal joined AGTL as CFO in July 2022 and has served the company as the acting CEO from December 2022 till September 2023.

Javed is a proactive, dynamic, diligent and result oriented professional with a career spanning 30 years across Chemical Manufacturing, FMCG and Service sectors. He specializes in Finance & Accounts, Financial and Corporate Governance, Strategic Planning, Merger & Acquisition, Fund Management & Analysis and Business Development. Prior to joining AGTL, he has worked at Management Positions for companies like Pakistan Services Limited (Hashoo Group), Ittehad Chemicals Ltd, Unilever, Daewoo and American Express Bank Ltd.

He is a Certified Director and has remained on the board of several companies as an Independent Director.

He is a Fellow Member of Institute of Chartered Accountants of Pakistan.



Mr. Mansoor Khan **Company Secretary**

Mansoor Khan was appointed as Head of Compliance, Corporate Affairs and Company Secretary in August 2022.

He has more than 15 years of experience of handling corporate, regulatory affairs and governance matters. Prior to joining AGTL, he has served at senior management positions and as member of Board of Directors of various companies of Hashoo Group.

He is an advocate of High Court and holds Commerce and MBA degrees besides this he is an associate member of Institute of Corporate Secretaries of Pakistan (ICSP). Mr. Khan is also a Certified Director from Pakistan Institute of Corporate Governance (PICG).



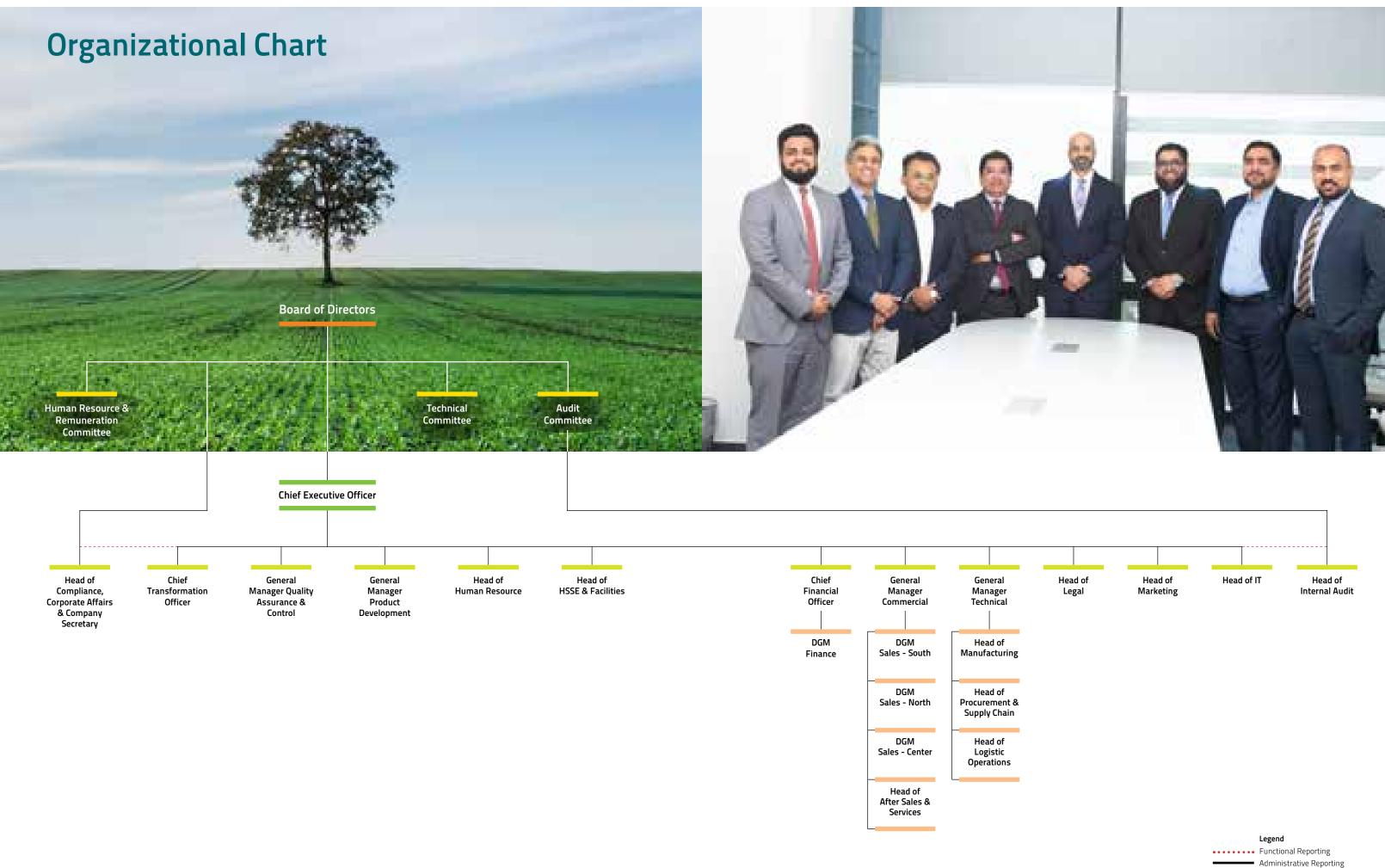
Mr. Muneeb Ahmed Khan **Chief Internal Auditor**

Muneeb Ahmed Khan was appointed as Head of Internal Audit in June 2022.

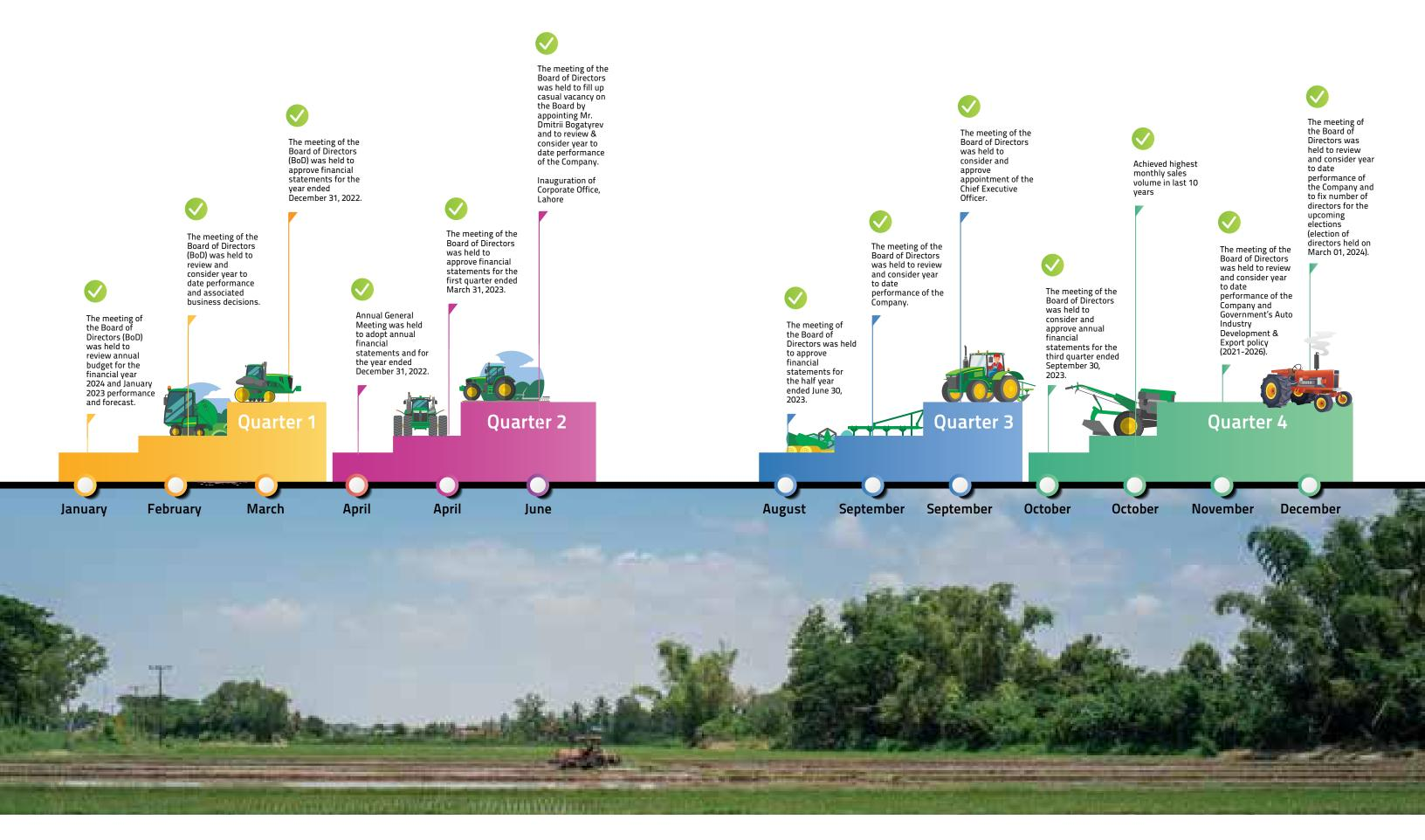
He has more than 10 years of experience in the field of Audit & Assurance, Risk Advisory and Compliance . Muneeb joined AGTL in February 2021 as Lead Auditor and was later promoted to Head of Internal Audit.

Prior to joining AGTL, he was leading a team of internal audit professionals across different entities of a group and has also worked with a listed automotive company.

He is an ACCA Member, CA-Intermediate and has completed his articleship from KPMG Taseer Hadi & Co., Karachi, Pakistan



Significant Events





Chairman's Review



Company's Performance Overview

n 2023, Pakistan's economy faced both opportunities and challenges. Key economic indicators fluctuated, the value of the Pakistani Rupee changed compared to major currencies, and there were constraints on consumer spending. Inflation along with restrictions on imports remained a concern. Additionally, political complexities added uncertainty to the business environment.

In the backdrop of a complex economic environment, Al-Ghazi Tractors Limited ("the Company") demonstrated resilience and growth. The Company achieved sales of 15,420 tractors, generating a Sales revenue of Rs. 34.543 billion, marking a substantial growth of 22.49% compared to the previous year's Rs. 28.201 billion. Gross profit for the year stood at Rs. 6.423 billion, a growth of Rs. 1.361 billion or 26.9% from last year's Rs. 5.061 billion. Profit before Tax for the year ended 31 December 2023 amounted to Rs. 4.687 billion, reflecting a significant increase of 23.47% compared to the previous year. These financial achievements underscore the Company's resilience and adaptability in navigating through economic challenges. The details of the Company's performance are elaborated in the director's report.

Throughout the year, the Company placed particular emphasis on a comprehensive revitalization endeavor. This initiative encompassed various aspects, including enhancing its product portfolio, refining its commercial and sales operations optimizing the supply chain, strategically redesigning the organizational structure, and implementing lean principles and



total quality management methodologies for manufacturing operations. Additionally, continuing the Company's transition from its existing BAAN system to SAP S/4HANA underscores its commitment to embracing stateof-the-art ERP solutions.

Looking ahead, our firm commitment to delivering uncompromised quality products will remain a pivotal focal point of our management endeavors. Simultaneously, the formulation and execution of robust business plans will feature prominently on our strategic agenda, aimed at ensuring the holistic success of the Company, especially in underexplored markets and segments.

Contribution to Government Exchequer

During the period under review, the Company made a substantial contribution of Rs. 3 billion to the national exchequer. This contribution encompasses various taxes and duties, including income tax, customs duties, general sales tax, and other requisite levies.

Board's Performance and Role Effectiveness

The Board of Directors ('the Board') consistently demonstrated

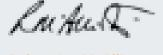
commendable performance, underscored by its effective contributions towards realizing the strategic objectives of the Company throughout the year.

The Board diligently fulfilled its duties and exercised its authority in strict accordance with the provisions of the Companies Act, 2017, and the Code of Corporate Governance. The Company has adhered to the pertinent principles outlined in the aforementioned code, as meticulously mentioned in the Company's 2023 statement of compliance with corporate governance. Detailed directors' reviews have been disclosed alongside all condensed interim financial information and annual financial statements for the financial year 2023. Demonstrating diligence, the Board has effectively supervised the Company's operations, ensuring the utmost protection of shareholders' interests.

The Board recognizes the critical significance of welldefined corporate governance procedures in enhancing corporate accountability. To reinforce meticulous oversight, the Board has established pertinent committees. In the fiscal year 2023, the Board convened regularly, conducting a total of

eleven meetings, supplemented by thirteen meetings held by its committees. The Board's effective leadership was instrumental in navigating the Company's affairs adeptly, achieving commendable performance amid a challenging economic landscape.

I extend my heartfelt gratitude to the esteemed members of the Board for their invaluable contributions towards AGTL's success in 2023. I also express sincere appreciation to our shareholders, customers, suppliers, and stakeholders for their unwavering support and trust. Special commendation is due to the dedicated efforts of AGTL's management and employees, whose commitment and hard work were pivotal in achieving our objectives. As we forge ahead, I am confident in AGTL's ability to overcome future challenges and create enduring value for all stakeholders.



Robert Ian McAllister Chairman

22nd March 2024

م مینی کی کارکردگی کا جائز ہ

سال 2023ء میں پاکستان کی معیشت بے شار مواقعوں اور چیلنجز کے در میان گھری رہی، بالخصوص اہم اکنا مک انڈیکیٹرز میں اتار چڑھاؤ، بین الاقوامی کرنسیوں کے مقابلے میں پاکستانی روپے کی قدر میں تبدیلی، صارفین کی قوت خرید میں کمی، مہنگائی بشمول درآمدی پابندیاں کا دباؤر ہا۔ مزید میر کمہوجودہ غیر شخکم سیاسی صور تحال نے کا روباری منظرنا مے کوغیر بیٹنی کا شکار کھا۔

اس پیچیدہ معاثی صور تحال کے پس منظر میں الغازی ٹریکٹرزلمیٹڈ (کمپنی) نے مستعدی کا مظاہرہ کیا۔ کمپنی نے 15,420 ٹریکٹرز فروخت کیے۔ جس میں 34.543 ارب روپے ک مظاہرہ کیا۔ کمپنی خوی آمدنی حاصل ہوئی جو کہ گزشتہ سال 201.281رب روپے کے مقابلے میں 82.49 ارب روپے کے مقابلے میں 82.49 کا نمایاں اضافہ ہے۔ سال کے دوران مجموعی منافع 22.49 ارب روپے یا جو کہ گزشتہ سال کے 61 0. 5 ارب روپے کے مقابلے میں 136.1روپے یا 82.90 نیادہ ہے۔ 31 و کمبر 2023ء کو اختتام ہونے والے مالی سال کے دوران قبل از گئیس منافع 43.40 روپے رہا جو کہ گزشتہ سال کے مقابلے میں 34.687 کا نمایاں اضافہ ہے۔ یہ مالیاتی کامیابی کی تھلکیوں کی مستعدی اور معاثی پیچید گیوں سے نبرد آ زما ہونے کا جوت ہیں۔ کمپنی کی کامیابی کی تھلکیوں کی مزید تفصیلات ڈائر کیکٹرز کی رپورٹ میں ہونے کا جوت ہیں۔ کمپنی کی کامیابی کی تھلکیوں کی مزید تفصیلات ڈائر کیکٹرز کی رپورٹ میں پیش کی گئی ہیں۔

پوری مالی مدت کے دوران کمپنی کا سب سے زیادہ رجمان جدت اور معیار کوتقویت دینے کی کوشش کی جانب رہا۔ اس ہمہ جہت تبدیلی کے پروگرام میں پروڈ کٹ پورٹ فولیوز میں بہتری، تبلائی چین میں بہتری، کمپنی کے انظامی بہتری، تبلائی چین میں بہتری، کمپنی کے انظامی ڈھانچ کی تنظیم نو، اور مینوفیکچرنگ آپریشنز کے لیے اصولوں اور ٹوٹل کو الٹی مینجمنٹ کے طریقہ کار پڑمل درآمد شامل ہے۔ مزید برآں، موجودہ BAAN سٹم سے SAP سٹم سے SAP میں کی جانب منتقلی کمپنی کے جدید ترین ERP سلوشنز کو اپنانے کے عزم کی نشاندہی کرتی ہے۔

کمپنی اپنی معیاری مصنوعات کی فراہمی کویقینی بنانے کے ساتھ ساتھ مستقبل میں بھی اسی معیار کو برقر رار رکھنے کی کوششوں کا اعادہ کرتی ہے۔ اس کے ساتھ ساتھ مضبوط کاروباری منصوبوں کی تشکیل اوران برعمل در در آمد ہماری حکمت عملی میں نمایاں ہے جس کا مقصد کمپنی کی مجموعی کامیابی اورخصوصائی منڈیوں تک رسائی کرنا ہے۔

سركارى خزانے میں حصہ ڈالنا

زیر جائزہ مدت کے دوران ممپنی نے قومی خزانے میں 3 ارب کی خطیر رقم جمع کروائی۔اس مد میں مختلف میکسز اور ڈیوٹیز بشمول ائم ٹیکس، کشم ڈیوٹی، جزل سیلز ٹیکس، اور دیگر مطلوبہ محصولات شامل ہیں۔

بورڈ کی کارکردگی اورکردار کااثر

بورڈ آف ڈائر کیٹرز ('بورڈ') نے سال بھر کمپنی کے اسٹر پیجگ مقاصد کو حاصل کرنے کے لیے اپنی موژشراکت کے ذریعے مسلسل قابل ستائش کارکردگی کامظاہرہ کیا۔

بورڈ نے پوری تندی سے اپنی ذمہ داریاں نبھائی ہیں اورکیپنیز ایکٹ 2017ء اور کوڈ آف
کار پوریٹ گورنس میں بیان کردہ شرائط کے مطابق اپنے اختیارات کا استعال کیا ہے۔ کمپنی
نے ندکورہ کوڈ میں بیان کردہ متعلقہ اصولوں کا مشاہدہ کیا ہے، جبیبا کہ کمپنی کے 2023ء کے
کار پوریٹ گورنس کے ضابطہ کی تعمیل کے بیان میں جامع طور پر بیان کیا گیا ہے۔
ڈائر یکٹرز کے جامع جائزوں کا اجراتمام جامع عبوری مالیاتی معلومات اور مالی سال 2023
ڈائر یکٹرز کے جامع جائزوں کا اجراتمام جامع عبوری مالیاتی معلومات اور مالی سال 2023
عرب سالانہ مالیاتی گوشواروں کے ساتھ کیا گیا ہے۔ بورڈ نے محت اور گن کے ساتھ کمپنی کے فشیر ہولڈرز کے مفادات کے تحفظ کے لیے کوشاں رہتے ہوئے کمپنی کے کاروبار کی بخو بی

بورڈ کار پوریٹ جوابدہی کو بڑھانے میں اچھی طرح سے طےشدہ کار پوریٹ گورننس کے عمل کی بنیادی اہمیت کو سلیم کرتا ہے مختاط نگرانی کو مضبوط بنانے کے لیے بورڈ نے متعلقہ کمیٹیاں قائم کی بیں۔سال 2023ء کے دوران بورڈ نے با قاعد گی سے اجلاس بلایا اور کل گیارہ اجلاس منعقد کیے، جواس کی کمیٹیوں کی طرف سے منعقدہ تیرہ اجلاسوں کے علاوہ بیں۔مشکل معاشی حالات میں قابل ستائش کارکردگی حاصل کرتے ہوئے کمپنی کے معاملات کو بخو بی جلانے میں بورڈ کا مورڈ کردارا ہم تھا۔

میں 2023ء میں AGTL کی کا میا بی میں بھر پورشراکت کے لیے بورڈ کے معزز اراکین کا تہد دل سے شکریہ اداکرتا ہوں۔ میں اپنے شیئر ہولڈرز، صارفین، سپلائرز، اور دیگر تمام اسٹیک ہولڈرز کی اور ان کی غیر متزلزل جمایت اور اعتاد کے لیے تہد دل سے تعریف کرتا ہوں۔ خصوصی تعریف مقرلین کی بھر پورکا وشوں کی وجہ سے ہے جن کاعزم اور محنت ہمارے مقاصد کے حصول میں اہم تھی۔ جیسا کہ ہم آگر بور محاور ہے ہیں، جھے AGTL کی مستقبل کے چیلنجوں پر قابو پانے اور تمام اسٹیک ہولڈرز کے لیے پائیدار قدر پیدا کرنے کی صلاحیت پریفین ہے۔

رابرث اینن میک ایلسٹر چیز مین

22مارچ2024ء



Directors' Report



The Directors of Al-Ghazi Tractors Limited ("the Company" or "AGTL") are pleased to present the annual report together with the Company's audited financial statements for the year ended 31 December 2023.

Operating Results

The financial results for the year under review are as follows:

	2023 (Ru	2022 ipees in '000)
Sales	34,543,545	28,201,812
Gross profit	6,423,068	5,061,446
Profit before taxation	4,687,092	3,795,949
「axation	(2,075,320)	(1,639,905)
Profit after tax	2,611,772	2,156,044
Other comprehensive income	36,368	(39,371)
Total income	2,648,140	2,116,673

Dividend & General Reserve

For the year ended 31 December 2023, the Board in its meeting held on March 22, 2024 has proposed a final cash dividend of PKR Nil per share amounting to PKR Nil.

Earnings Per Share

The Basic earnings per share were Rs. 45.06 in 2023 compared to Rs. 37.20 in 2022.

Performance Highlights

The economic landscape of Pakistan in 2023 continued to present formidable challenges, characterized by political turmoil, high inflation, diminished consumer purchasing power, a contracting GDP, and currency depreciation, amidst intermittent import restrictions. Despite these adversities, AGTL sold 15,420 tractors during the year 2023 and achieved



market share of 36% with an impressive sales revenue of Rs. 34.543 billion as compared to Rs. 28.201 billion last year registering growth of 22.49%. Gross profit for the year under review was Rs. 6.423 billion as compared to Rs. 5.061 billion last year recording growth of Rs. 1.361 billion (26.9%). Profit before Tax for the year ended 31 December 2023 stood at Rs.4.687 billion, 23.47% higher than the previous year.

Profit after Tax for the year ended 31 December 2023 stood at Rs.2.611 billion as compared to Rs. 2.156 billion, which was 21.13% higher than the previous year translating into earnings per share (EPS) of Rs. 45.06 per

"Key Operating and Financial Data" and the "Horizontal and Vertical Analysis of Financial Statements" highlighted in the Annual Report testify to the strength of the Company.

Appropriations

The statement of unappropriated profit for the year under review is as follows:

	2023 (Ru	2022 ipees in '000)
Unappropriated profit – brought forward	2,842,264	3,683,446
Total income for the year	2,648,140	2,116,673
Transfer from general reserve to unappropriated profit	+	<u>-</u>
Amount available for appropriation	5,490,404	5,800,119
Appropriation:		
Final dividend paid for the year		
2021: Rs. 51.03 per share	-	(2,957,855)
Unappropriated profit – carried forward	5,490,404	2,842,264

Chairman's Review

The Directors fully endorse the contents of the Chairman's Review included in the Annual Report.



36 Al-Ghazi Tractors Limited Annual Report 2023

Directors' Report



Board Structure

As at the signing of this report, the Board of directors comprise of following ten members including CEO of which one female member and nine male members.

1.	Mr. Robert McAllister	Non-Executive director
2.	Mr. Dmitrii Bogatyrev	Non-Executive director
3.	Mr. Malik Ehtisham Ikram	Non-Executive director
4.	Mr. Marco Votta	Non-Executive director
5.	Mr. Vincent De Lassagne	Non-Executive director
6.	Mr. Matthieu Sejourné	Non-Executive director
7.	Mr. Shahid Shahbaz Toor	Independent director
8.	Ms. Farah Qureshi	Independent director
9.	Mr. Malik Mirza	Independent director
10	. Mr. Sakib Eltaff	CEO

Following are the names of persons who, at any time during the financial year were directors/CEO of the Company:

1.	Mr. Robert McAllister	Non-Executive director
2.	Mr. Dmitrii Bogatyrev	Non-Executive director
3.	Mr. Malik Ehtisham Ikram	Non-Executive director
4.	Mr. Marco Votta	Non-Executive director
5.	Mr. Vincent De Lassagne	Non-Executive director
6.	Mr. Matthieu Sejourné	Non-Executive director
7.	Mr. Shahid Shahbaz Toor	Independent director
8.	Ms. Farah Qureshi	Independent director
9.	Mr. Sakib Eltaff	CEO
10.	Mr. Javed Iqbal	Acting CEO

During the period under review, Mr. Dmitrii Bogatyrev was co-opted as a nonexecutive and nominee director of Al-Futtaim Industries Co. LLC, succeeding Mr. Ramesh Narasimhan. Subsequently, Mr. Javed Iqbal, who had been serving as CFO & Acting CEO, resigned from the position of Acting CEO. In his place, Mr. Sakib Eltaff was appointed as CEO. Subsequent to the year-end, elections of the Board of Directors were held on March 01, 2024. All retiring directors were re-elected (unopposed) for a three-year term. Additionally, Mr. Malik Mirza was elected as an Independent Director for the first time on the Board. The Board re-elected Mr. Robert McAllister as the Chairman and re-appointed Mr. Sakib Eltaff as the Chief Executive Officer of the Company.

Gender diversity on the Board:

a)	Male	9
b)	Female	1

Functional diversity on the Board:

a)	Independent directors	3
o)	Non-Executive directors	6
<u>-</u>)	Executive director (CEO)	1

Committees

The Board has formed three committees, comprising of the following members of the Board as at the signing of this report:

(a) Audit Committee

Ms. Farah Qureshi	Chairperson & Independent director
Mr. Mr. Marco Votta	Non-Executive director
Mr. Malik Ehtisham Ikram	Non-Executive director
Mr Malik Mirza	Independent Director

(b) Human Resource & Remuneration Committee

Ms. Farah Qureshi	Chairperson & Independent directo
Mr. Marco Votta	Non-Executive director
Mr. Malik Ehtisham Ikram	Non-Executive director
Mr. Sakib Eltaff	Chief Executive Officer

(c) Technical Committee

Mr. Shahid Shahbaz Toor	Chairman & Independent directo
Mr. Robert McAllister	Non-Executive director
Mr. Matthieu Sejourné	Non-Executive director
Mr. Vincent De Lassagne	Non-Executive director
Mr. Marco Votta	Non-Executive director
Mr. Malik Ehtisham Ikram	Non-Executive director
Mr. Dmitrii Bogatyrev	Non-Executive Director

Directors' Remuneration

In order to retain the best talent, the Company's remuneration policies are structured in line with prevailing industry trends and business practices. The Company has approved the remuneration policy of directors. In accordance with the remuneration policy and the Code of Corporate Governance, it is ensured that no Director takes part in deciding his own remuneration. The Company does not pay remuneration to non-executive directors except independent directors for attending the meetings.

The Company has no executive directors other than the CEO.

Kindly refer to note 34 of the Unconsolidated Financial Statements for details of remuneration of Directors and Chief Executive.

The aggregate amount charged for the statement of profit or loss for the year in respect of fee to director was Rs.8.59 million (2022: Rs. 7.22 million).

The remuneration package of Directors on account of Salary, perquisites, benefits, and fee are:

Chief Executive Officer Rs. 3.385 million **Executive Director** Rs. Nil million



Review of CEO's performance

The performance of the CEO is formally appraised through the evaluation system which is based on quantitative and qualitative values. It includes the performance of the business, the accomplishment of objectives with reference to profits, organization building, succession planning and corporate success.

Pattern of Shareholding

The pattern of shareholding of the Company is annexed to this report under the section of "Investor Relations".

Foreign Holding Position

Al Futtaim Industries Co. LLC., incorporated in United Arab Emirates, being the holder of 50.02% shares, is the holding company of AGTL. CNH Industrial N.V, incorporated in the Netherlands, is the other major shareholder, holding 43.17% shares of AGTL.

Business Continuity Plan

There are no significant doubts on the Company's ability to continue as a going concern.

Annual Report 2023 Annual Report 2023

Directors' Report

Awards & Recognition

AGTL participated in Best
Corporate Reports Awards 2022
and secured a merit certificate in
the Engineering & Auto sector. This
certificate was presented to AGTL
by the Joint Committee of The
Institute of Chartered Accountants
of Pakistan (ICAP) and the
Institute of Cost and Management
Accountants of Pakistan (ICMAP).

Environment, Social and Governance (ESG)

The Company actively considers social, environmental, and ethical factors within the broader business landscape. It is steadfast in its commitment to serving the best interests of all stakeholders, especially the community and workforce at its Dera Ghazi Khan plant, which forms a crucial part of its customer and employee base.

The Corporate Social Responsibility (CSR) report, which discusses the company's approach to health and safety, human resources, social, environmental, and related issues, is included in the 'Sustainability Report' within this Annual Report.

Throughout the year, the Company has continued to carry out various CSR activities, focusing on initiatives such as local talent development, employment of individuals with special needs, and active involvement in community welfare, particularly in Dera Ghazi Khan. Efforts have also been directed towards improving industrial relations, ensuring consumer protection, and upholding business ethics.

Regarding environmental impact, the Company remains dedicated



and has implemented several processes aimed at energy conservation, reuse, recycling, environmental conservation, tree planting, and fuel efficiency.

Flood Relief

In wake of the devastating floods that wreaked havoc in the southern region of Pakistan, AGTL stood in solidarity with the flood victims, offered vital assistance in form of relief kits. Those kits comprised of essential items such as rice, flour, pulses, ghee, sugar, and clothing. As a responsible corporate citizen and in line with shareholders' values to support local communities, and farmers, AGTL distributed 2,175 kits to flood-affected individuals across nine different cities.

Nature of Business

No change has occurred during the financial year concerning the nature of the business of the Company.

Significant Plans and Decisions

The year marked a significant milestone with the initiation of the SAP kickoff, a monumental step towards upgrading our technological infrastructure.

This transition aligns AGTL with cutting-edge technology platforms, ensuring enhanced operational efficiency and adaptability to

evolving market demands. Furthermore, comprehensive organizational transformation endeavors were undertaken, fostering agility, prioritizing new product development, and elevating product quality across the organization.

Default of Payments, Debt/Loan, Taxes and Levies

Operating according to the highest business standards, the Company acknowledges its obligation to make timely repayments of due amounts. There were no instances of default on loan or debt payments during the reviewed year. Additionally, as of the end of the financial year, there are no overdue or outstanding payments for taxes, duties, or levies.

Macro-Economic Environment & Tractor Industry

As per State Bank of Pakistan's report, the country's economy achieved a real GDP growth of around 0.3% in FY23. The agriculture sector is indispensable to the country's economic growth, food security, employment generation and poverty alleviation, particularly at the rural level. It constitutes 22.9% of the GDP and provides employment to around 37.3% of the labor force. Overall, the tractor industry witnessed a sales drop of 3% in the calendar

year 2023 as compared to Last Year. According to published numbers, approx. 42,840 tractors were sold during the current period as compared to 43,981 last year.

Subsequent Events

No material changes or commitments affecting the financial position of the Company have occurred between the end of the financial year of the Company and the date of this report, except as disclosed.

Adequacy of Internal Controls

The Board of Directors recognizes its responsibility for the internal control environment and has established a robust system to ensure effective and efficient operations, safeguard the Company's assets, comply with laws and regulations, and provide reliable financial reporting. The independent Internal Audit function regularly evaluates and oversees the implementation of financial controls, while the Audit Committee reviews the effectiveness of the internal control framework and financial statements quarterly.

Future Development & Outlook

Over the past several years, the company has maintained its position as a key player in the industry, particularly in the 55

to 75 HP segments nationwide. The evolving industry landscape presents an opportunity for the company to increase its market share across all HP segments, focusing on delivering superior product capabilities and services to customers in agriculture, commercial, government, and other sectors, while maximizing shareholder value. To achieve this goal, AGTL has initiated a comprehensive transformation journey aimed at fostering innovation, enhancing its product portfolio, and strengthening its business operations.

However, it is important to note the unprecedented challenges facing the Pakistani economy due to political instability and critically low foreign exchange reserves, which are exerting pressure on all sectors, particularly the automobile industry. Given the economic uncertainties, the company may face a challenging period ahead. Experts predict further devaluation of the PKR in the coming months, which could exacerbate difficulties for the company, especially due to import restrictions and rising prices of parts. Consequently, the purchasing power of customers is expected to decline significantly, potentially leading to a drop in sales volume for the entire tractor sector.

The transformation program targets improvements across all company operations, including Supply Chain, Sales and Marketing, Production Enhancement & Development, and Information Technology, among others.

The Company is actively working to implement mitigation strategies to minimize the adverse effects of these risks. However, the outcome largely depends on external factors, such as the country's economic situation and fiscal policies.

Financial & Corporate Governance Framework

The Company has ensured compliance with all material requirements of the Listed Companies (Code of Corporate Governance) Regulations, 2019.

The following statements regarding financial and corporate governance/control framework are as follows:

- The financial statements prepared by the management of the Company, fairly present its state of affairs, the results of its operations, cash flows, and changes in equity.
- Accounting policies disclosed in the financial statements have been consistently applied in the preparation of financial statements. Accounting estimates are based on reasonable and prudent judgment.
- International Financial Reporting Standards, as applicable in Pakistan,

Directors' Report



have been followed in the preparation of these financial statements.

- The Company has fully complied with the Listing Regulations of the Pakistan Stock Exchange.
- The Directors, Chief Financial Officer, Head of Internal Audit, Company Secretary, and their spouses and minor children have not traded in the Company's shares during the year, except as disclosed to the Stock Exchange/SECP from time to time in compliance with PSX Regulations & Securities Act 2015.
- The key audited operating and financial results for the last six years have been included in this Annual Report.

- Eleven meetings of the Board of Directors were held during the year, six meetings of the Board's Technical Committee were held, and the number of meetings of the Board's Audit Committee held was six. One meeting of the Human Resources & Remuneration Committee was held during the year. Details of attendance by each director/member are shown in this Annual Report under the section of "Corporate Governance."
- The Board Audit Committee reviewed the related party transactions, and the Board approved them. These transactions were in line with the requirements of International Financial Reporting Standards (IFRS) and the Companies Act, 2017. The Company maintains a thorough and complete record of all such transactions. The details of related party transactions are disclosed in a note of the financial statements of the Company.
- Information about taxes and levies is given in the financial statements.

Credit Rating

Credit rating is an assessment of credit standing of entities in Pakistan. VIS Credit Rating Company Limited (VIS) has maintained the entity ratings of AGTL of 'A+/A-1' (Single A Plus/A-One). Long Term Rating of 'A+' reflects good credit quality and adequate protection factors. Risk factors may vary with possible changes in the economy. Short Term Rating of 'A-1' signifies

high certainty of timely payment, excellent liquidity factors supported by good fundamental protection factors. Risk factors are minor. Outlook on the assigned ratings is 'Stable'.

Principal Risks, Challenges and Uncertainties

To mitigate the main risks and uncertainties, the Company is actively managing its strategies. For example, its strategies and medium-term business plans consider relevant internal and external factors to address business risks. In 2023, the Company implemented various strategies to effectively manage the rising costs of metals. The localization drive, currently at 92%, along with short-term supplier management, played a crucial role in balancing the increased cost of metals and other raw materials.

The Company aims to strengthen its position as a market leader by becoming one of the most cost-effective producers of high-quality tractors. Its enduring competitive advantage lies in the quality of its tractors.

External Auditors

The current auditors, Messrs. A. F. Ferguson & Co., Chartered Accountants, are set to retire on the day of the Annual General Meeting. Being eligible, they have offered themselves for re-appointment. The Board of Directors endorse the recommendation of the Audit Committee for the reappointment of Messrs. A. F. Ferguson & Co., Chartered Accountants, as the statutory auditors for the financial year 2024.

Financials on Website

The financial results for the year 2023 will be available on the Company's website at www.alghazitractors.com.

Acknowledgments

The Board expresses gratitude to our employees, dealers, and principals Al Futtaim Industries Co. LLC., and CNH Industrial for their ongoing support and dedication. We are committed to not only maintaining but enhancing our performance to deliver exceptional results in the years ahead.

On behalf of the Board of Directors







تمپنی خطرات کے منفی اثرات کو کم کرنے کیلئے تخفیف کی حکمت عملیوں کو یقینی بنائیکیلئے انتقک محنت کررہی ہے۔ تاہم ،صورتحال کا زیادہ تر انحصار بیرونی عوامل یعنی ملکی معاثی صورتحال اورنا فذ کردہ مالیاتی پالیسیز پرہے۔

مالياتی اور کار پوريٺ گورننس فريم ورک

سینی نے لے کیپنیز (کوڈ آف کارپوریٹ گورننس)ریگولیشنز 2019ء کے تمام مادی

مالیاتی اور کارپوریٹ گوزننس/کنٹرول فریم ورک کے بارے میں گوشوارہ جات درج زیل ہیں:

- سینی کی انتظامیہ کی طرف سے تیار کردہ مالیاتی گوشواروں، اس کی حالت،اس کے کاموں کے نتائج، کیش فلو، اورا یکویٹی میں ہونے والی تبدیلیوں کو منصفانہ طور پرپیش کرتے ہیں۔
- مالياتي گوشوارون مين ظاهر كرده ا كاؤنٹنگ ياليسيوں كو مالياتي گوشواروں کی تیاری میں مسلسل لا گوکیا گیا ہے۔اکاؤنٹنگ تنجینے معقول اور دانشمندانہ فیصلے برمبنی ہوتے ہیں۔
- ان مالیاتی بیانات کی تیاری میں بین الاقوامی مالیاتی رپورٹنگ کے معیارات، جبیها که پاکستان میں لا گوہوتا ہے، کی پیروی کی گئی ہے۔
 - تمپنی نے پاکستان اسٹاک ایکھینج کے لسٹنگ کے ضوابط کی مکمل
- ڈائر *یکٹرز، چیف فنانشل آ*فیسر، ہیڈ آف انٹرنل آ ڈٹ، کمپنی *سیکرٹر*ی،اور ان کی شریک حیات اور نابالغ بچوں نے سال کے دوران کمپنی کے صص میں کوئی لین دین نہیں کیا، سوائے اس کے کہجس کا سیکورٹیز ایکٹ 2015 ء اسٹاک ایکیچنیخ/PSX کوPSX کےضا بطے کی تعمیل میں وقتاً فو قتأانكشاف كيا گيا هو_
- گزشتہ چھسالوں کے اہم آڈٹ شدہ آپریٹنگ اور مالیاتی نتائج کواس سالانەر پورٹ میں شامل کیا گیا ہے۔
- رواں سال کے دوران بورڈ آف ڈائر کیٹرز کی گیارہ میٹنگز ہوئیں، بورڈ کٹیکنیکل کمیٹی کی چیمیٹنگز ہوئیں، اور بورڈ کی آ ڈٹ کمیٹی کی میٹنگز کی تعداد چیتھی۔ سال کے دوران ہیومن ریسورسز اینڈ ریموزیش سمیٹی کا ایک اجلاس منعقد ہوا۔ ہرڈ ائر یکٹر/ممبر کی حاضری کی تفصیلات" کارپوریٹ گورننس" كے سيكشن كے تحت اس سالا نه رپورٹ ميں د كھائي گئي ہيں۔

لیے قانونی آڈیٹرز کے طور پرمیسرز اے ایف فرگون اینڈ نمپنی، حیارٹرڈ ا کا وَمُنْتُس کی دوبارہ تقرری کے لیے آڈٹ کمیٹی کی سفارش کی توثیق کرتے ہیں۔

ويبسائث يرماليات

سال 3 2 0 2 ء کے مالیاتی نتائج کمپنی کی ویب سائٹ www.alghazitractors.com پردستیاب ہوں گے۔

بورڈ ہمارے ملاز مین، ڈیلرز، اور پر پیل Al-Futtaim Industries ,CO. LLC اور CNH انڈسٹریل کامسلسل تعاون اور لگن کے لیے شکر بیادا كرتا ہے۔ ہم آنے والے سالوں ميں غير معمولي نتائج فراہم كرنے كے ليےاپي کارکردگی کونہ صرف برقرارر کھنے بلکہ بڑھانے کے لیے برعزم ہیں۔

بورڈ آف ڈائر یکٹرز کی جانب سے

LANGEL TO رابرٹ میکالیسٹر چیئر مین بورڈ

22ارچ2024ء





اہم خطرات اور غیریقینی صورتحال کوئم کرنے کے لیے کمپنی فعال طور پراپنی حکمت عملی پر عمل درآ مد کر رہی ہے۔ مثال کے طور یر، اس حکمت عملی اور درمیانی مدت کے کاروباری منصوبے کاروباری خطرات سے نمٹنے کے لیے متعلقہ اندرونی اور بیرونی عوامل برغور کرتے ہیں۔2023ء میں کمپنی نے دھاتوں کی بڑھتی ہوئی قیمتوں کومؤثر طریقے ہے منظم کرنے کے لیے مختلف حکمت عملیوں کو نافذ کیا۔لوکلائزیشن ڈرائیو، فی الحال 92 فیصد پر قلیل مدتی سیلائر مینجمنٹ کے ساتھ، دھاتوں اور دیگر خام مال کی بڑھتی ہوئی قیت کومتوازن کرنے میں اہم کر دارا دا کرتی ہے۔ کمپنی کا مقصداعلی معیار کےٹریکٹرز کے سب سے زیادہ کفاتی پروڈیوسرمیں سے ایک بن کر مارکیٹ لیڈر کے طور پراپی بوزیشن مضبوط کرنا ہے۔اس کا پائیدارمسابقتی فائدہ اس کےٹریکٹرز کے

موجوده آ ڈیٹرز،میسرز اےالیف فرگون اینڈ کمپنی، چارٹرڈ ا کاوئٹنٹس ، سالانہ جنرل میٹنگ کے دن ریٹائر ہونے والے ہیں۔اہل ہونے کی وجہ سے انہوں نے خود کو دوبارہ تقرری کے لیے پیش کیا ہے۔ بورڈ آف ڈائر کیٹرز مالی سال 2024ء کے

بورڈ آ ڈٹ میٹی نے متعلقہ فریق کے لین دین کا جائزہ لیا،اور بورڈ نے ان کی منظوری دی۔ یہ لین دین بین الاقوامی مالیاتی رپورٹنگ کے معیارات (IFRS) او کیپنز ایک 2017 کے تقاضوں کے مطابق تھے کمپنی اس طرح کے تمام لین دین کا مکمل ریکارڈرکھتی ہے۔متعلقہ فریق کے لین دین کی تفصیلات ممپنی کے مالیاتی گوشواروں کے ایک نوٹ میں ظاہر کی گئی ہیں۔

> ٹیکس اور لیویز کے بارے میں معلومات مالیاتی گوشواروں میں دی گئی ہیں۔

كريڈٹ ريٹنگ

کریڈٹ ریٹنگ یا کتان میں اداروں کے کریڈٹ سٹینڈنگ کا اندازہ ہے۔VIS کریڈٹ ریٹنگ ممپنی لمیٹڈ (VIS) نے AGTL کے ادارے کی ورجہ بندی کوA'+'A - السنگل One-A/Plus A) برقرار رکھا ہے۔ A'+' کی طویل مدتی درجہ ہندی ا چھے کریڈٹ کواٹی اور مناسب تحفظ کے عوامل کی عکاسی کرتی ہے۔معیشت میں مکنه تبریلیوں کے ساتھ خطرے کے عوامل مختلف ہو سکتے ہیں۔ A'-'1 کی قلیل مدتی درجہ بندی بروقت ادائیگی کے اعلیٰ یقین کی نشاندہی کرتی ہے، بہترین کیویڈیٹی عوامل جن کی حمایت اچھے بنیادی تحفظ کے عوامل سے ہوتی ہے۔ خطرے کے عوامل معمولی ہیں۔ تفویض کردہ درجہ بندی پرآ ؤٹ لک استحکم 'ہے۔

بنيادي خطرات، چيلنجز اورغيريقيني صورتحال

ڈائر یکٹر کامعاوضہ

بہترین ٹیلنٹ کو برقرار رکھنے کے لیے کمپنی کی معاوضے کی پالیسیز صنعت کے مروجہ ر جحانات اور کاروباری طریقوں کے مطابق بنائی گئی میں۔ کمپنی نے ڈائر یکٹرز کے معاوضے کی پالیسی کی منظوری دے دی ہے۔ معاوضے کی پالیسی اور کوڈ آف کارپوریٹ گورننس کےمطابق اس بات کویقنی بنایا جا نا ہے کہ کوئی بھی ڈائر یکٹراینے معاوضے کا فیصلہ کرنے میں حصہ نہ لے۔ کمپنی اجلاس میں شرکت کے لیے آزاد ڈائر یکٹرز کےعلاوہ نان ایگزیکٹوڈائر یکٹرز کومعاوضہادانہیں کرتی ہے۔

کمپنی میں ہی ای او کے علاوہ کوئی ایگیزیکٹوڈ ائریکٹرنہیں ہے۔

ڈائر کیٹرز اور چیف ایگزیٹو کے معاوضے کی تفصیلات کے لیے برائے مہر بانی ممپنی کے آڈٹشدہ مالیاتی گوشواروں کے نوٹ 34 کودیکھیں۔

ڈائر کیٹر کوفیس کی مدمیں سال کے منافع یا نقصان کے گوشوارے پر وصول کی گئی مجموعی رقم8.59ملین روپے(2022میں 7.22ملین روپے)تھی۔

تنخواه،مراعات،فوائداورفیس کےحساب سے ڈائر یکٹرز کامعاوضہ پیکیج پیہے: چيف الگزيکٹوآفيسر3.385ملين روپي ایگزیگٹوڈائریکٹر صفرملین رویے

سی ای او کی کارکردگی کا جائزه

سی ای او کی کارکردگی کا باضابطہ طور پرشخیصی نظام کے ذریعے اندازہ لگایا جاتا ہے جو مقداری اور معیاری اقدار بربنی ہوتا ہے۔اس میں کاروبار کی کارکردگی، منافع کے حوالے سے مقاصد کی تکمیل، تنظیم سازی، جانشینی کی منصوبہ بندی اور ادارہ جاتی کامیابیشامل ہے۔

شيئر مولدنك كا پييرن

کمپنی کے شیئر ہولڈنگ کا نمونہ''سرمایہ کارتعلقات'' کے جزو کے تحت اس رپورٹ کے ساتھ منسلک ہے۔

غيرمكى مولدنك بوزيش

الفطیم انڈسٹریز سمپنی ایل ایل سی، متحدہ عرب امارات میں قائم ہے، جو کہ % 2 . 0 و حصص کی حامل ہے، AGTL کی ہولڈنگ کمپنی ہے۔ انڈسٹر یلN.V، نیدرلینڈز میں قائم، دوسرا بڑا شیئر ہولڈر ہے، جس کے پاس AGTL کے 43.17% خصص ہیں۔

کاروہار کے شکسل کامنصوبہ

جاری وساری ادارے کے طور پر چلتے رہنے کی کمپنی کی صلاحیت کے بارے میں کوئی خاص شک وشبہیں ہے۔

اعزازات واعترافات

AGTL نے بہترین کارپوریٹ رپورٹس ایوارڈ ز2022ء میں حصہ لیااورانجینئر نگ اورآ ٹوسکٹر میں میرٹ شیفکیٹ حاصل کیا۔ پیشفیکیٹ AGTL کودی انسٹی ٹیوٹ آف چارٹرڈ اکا وَنُنتُس آف پاکتان (ICAP) اور انسٹی ٹیوٹ آف کاسٹ اینڈ مینجنٹ اکاونٹنٹس آف پاکستان (ICMAP) کی مشتر کہ کمیٹی نے پیش کیا تھا۔

انوائرمنٹ،سوشل اینڈ گورننس (ای ایس جی)

تمپنی وسیج تر کاروباری تناظر میں ساجی ، ماحولیاتی ، اوراخلاقی عوامل پر فعال طور پرغور كرتى ہے۔ بداين وره عازى خان بلانك ميس تمام اسٹيك مولدرز، خاص طور پر کمیونی اور افرادی قوت کے بہترین مفادات کی خدمت کے لیے اپنے عزم پر ثابت قدم ہے، جواس کے سٹمراور ملاز مین کی بنیاد کا ایک اہم حصہ ہے۔

کارپوریٹ سابی ذمہ داری (CSR) رپورٹ جو کہ ممپنی کے صحت اور حفاظت، انسانی وسائل، ساجی، ماحولیاتی، اورمتعلقه مسائل پرمبنی ہے، اس سالانه رپورٹ میں اسسٹین ایبلٹی رپورٹ 'میں شامل ہے۔

پورے سال کے دوران کمپنی نے مختلف CSR سرگرمیاں جاری رکھی ہیں،جن میں مقامی ٹیلنٹ کو پروان چڑھانا،خصوصی ضروریات کے حامل افراد کی ملازمت، اور خاص طور پر ڈیرہ غازی خان میں کمیونی ویلفیئر میں فعال شمولیت جیسے اقد امات پر توجه مرکوز کی گئی ہے۔ صنعتی تعلقات کو بہتر بنانے ،صارفین کے شخفط کو بیٹنی بنانے اور کاروباری اخلاقیات کوبرقرارر کھنے کے لیے بھی کوششیں کی گئی ہیں۔

ماحولياتی اثرات كيليح كميني كلمل طور يروقف ہاوراس نے توانائی كے تحفظ، دوبارہ استعال، ری سائیکلنگ، ماحولیاتی تحفظ، شجرکاری، اور ایندهن کی بچت کے لیے متعدداموركونا فذكياہے۔

یا کتان کے جنوبی علاقے میں تباہی محانے والے تباہ کن سیلاب کے تناظر میں، AGTL سیلاب متاثرین کے ساتھ بیجہتی کے لیے کھڑا ہوا، ریلیف کٹس کی شکل میں مد د کی ۔ان کٹس میں چاول، آٹا، دالیں، گھی، چینی اور کیڑ ہے جیسی ضروری اشیاء شامل تھیں۔ایک ذمہ دار کارپوریٹ شہری کے طور پر اور مقامی کمیونٹیز اور کسانوں کی مدد

کے لیے شیئر ہولڈرز کی اقدار کے مطابق ،AGTL نے نومختلف شہروں میں سیلاب ہے متاثر ہافراد میں 2,175 کش تقسیم کیں۔

كاروباركي نوعيت

مالی سال کے دوران کمپنی کے کاروبار کی نوعیت ہے متعلق کوئی تبدیلی نہیں آئی۔

اہم منصوبےاور فیصلے

سیسال SAP کک آف کے آغاز کے اہم سنگ میل سے شروع ہوا جو ہمارے تکنیکی بنیادی ڈھانچے کواپ گریڈ کرنے کی طرف ایک یاد گار قدم ہے۔ یہ نقلی AGTL کو جدیدترین ٹیکنالوجی پلیٹ فارمز کے ساتھ ہم آ ہنگ کرتی ہے،جس سے بہتر آ پریشنل کارکردگی اور مارکیٹ کی بڑھتی ہوئی طلب کے مطابق موافقت کو نیٹنی بنایا جاتا ہے۔ مزید برآن، جامع تنظیمی تبدیلی کی کوششیں کی گئیں، برق رفتاری کوفروغ دینا، نئی مصنوعات کی ترقی کوتر جیح دینا،اور پوری تنظیم میں مصنوعات کے معیار کو بلند کرنا۔

ادائيگيون كاناد هنده ،قرض/مخضر قرض ، نيكس اور محصول

بہترین کاروباری طریقوں کی پابندی کرتے ہوئے کمپنی مقررہ رقم کی بروقت ادائیگی کرنے کی اپنی ذمہ داری کوسلیم کرتی ہے۔زیر جائزہ سال کے دوران قرض یا قرض کی ادائیکیوں میں کوئی ڈیفالٹ ریکارڈنہیں کیا گیا۔ مزید برآن، مالی سال کے اختتام تك ، ثيكس، ڈيوٹی، پاليويز کی مدميں کوئی ادائيگی واجب الا دايا بقايانہيں ہيں۔

میکروا کنا مک انوائر نمنٹ اورٹر بکٹرانڈسٹری

اسٹیٹ بینک آف یا کتان کی رپورٹ کے مطابق، ملکی معیشت نے مالی سال 2023ء ميں تقريباً 3.0 فيصد كي حقيقي جي دُي بي نموحاصل كي _زراعت كا شعبه ملك کی اقتصادی ترقی، غذائی تحفظ، روزگار کے مواقع پیدا کرنے اورغربت کے خاتمے کے لیے خاص طور پر دیمی سطح پر ناگز ہر ہے۔ یہ جی ڈی بی کا2.98 فیصد بنتا ہے اور تقریباً 37. فیصد لیبر فورس کوروز گار فرا ہم کرتا ہے۔ مجموعی طور پر،ٹریکٹری صنعت نے گزشتہ سال کے مقالبے کیلنڈر سال 2023ء میں فروخت میں 3 فیصد کی کمی دیکھی ہے۔ جاری کردہ نمبروں کے مطابق، تقریبا موجودہ مدت کے دوران42,840 ٹریکٹر فروخت ہوئے جو کہ گزشتہ سال 43,981 تھے۔

پیش آنے والے واقعات

سمپنی کے مالی سال کے اختتام اور اس رپورٹ کی تاریخ کے درمیان سمپنی کی مالی حالت کومتا ٹر کرنے والی کوئی مادی تبدیلیاں یا وعدے نہیں ہوئے ہیں سوائے ان کے جنہیں ظاہر کر دیا گیاہے۔

داخلی کنٹرول کی اکتفادیت

بورڈ آف ڈائر کیٹرز داخلی کٹرول کے ماحول کے لیےاین ذمہداری سے آگاہ ہے اوراسکےمطابق، آبریش کے موثر اورموثر انعقاد کولیٹنی بنانے، کمپنی کے اثاثوں کی حفاظت، توانین اور ضوارط کی تغیل، اور قابل اعتماد مالیاتی رپورٹنگ فراہم کرنے کے لیے ایک مضبوط نظام قائم کیا ہے۔ آزادانہ اندرونی آ ڈٹ فنکشن مالیاتی کنٹرولز کے نفاذ کا با قاعدگی سے جائزہ اور نگرانی کرتا ہے جبکہ آڈٹ سمیٹی سہ ماہی بنیادوں پر اندرونی کنٹرول کے فریم ورک اور مالیاتی گوشواروں کے اثرات کا جائزہ لیتی ہے۔

مستقبل كي ترقى اورتو قعات

گزشته کی سالوں نے کمپنی نے انڈسٹری کے اہم رکن کے طور پراپنا مقام برقر اررکھا ہے، بالخصوص قومی سطح پر 55 اور 75 ہارس یاور ٹریکٹر کے سیمنٹ میں۔ انڈسٹری میں برلتی صورتحال درحقیقت کمپنی کوایک موقع فراہم کرتی ہے کہ وہ تمام HP کے شعبول میں اپنے مارکیٹ شیئر کوزراعت، تجارتی ،حکومت اور دیگر شعبوں میں صارفین کواعلیٰ مصنوعات کی صلاحیتوں اور خدمات کی فراہمی کویقینی بنانے کے ساتھ ساتھ شیئر ہولڈر کی قدر کوزیادہ سے زیادہ بڑھائے۔اس مقصد کو حاصل کرنے کیلئے AGTL نے ایک مکمل تبدیلی کے سفر کا آغاز کیا ہے جو نمپنی کواینے براڈ کٹ یورٹ فولیواور کاروباری آپریشنز کو جدید، بہتر اورمضبوط کرنے کی طرف لے جارہا ہے۔تبدیلی کا پروگرام ممپنی کے تمام آپریشنر بشمول سیلائی چین، بیلز ایندٌ مار کیٹنگ، پیداوار میں اضافہ اور ترقی، انفارمیشن ٹیکنالو جی، تنظیمی ڈھانچہ سمیت دیگر کاموں میں بہتری پر مرکوز

تاہم، یہاں یہ بات قابلِ ذکرہے کہ سیاسی عدم استحکام اورز رِمبادلہ کے ذخائر کی کم ترین سطح کی وجہ سے پاکستانی معیشت کو در پیش بے مثال چیلنجز معیشت کے تمام شعبوں بالخصوص آٹومو ہائل سکٹر کیلئے دباؤپیدا کررہے ہیں۔معاثی بدحالی کومدِنظر ر کھتے ہوئے کمپنی کوآ گے بڑھنے میں مشکل دور کا سامنا کرنا پڑسکتا ہے۔ ماہرین کی طرف سے پیپیش گوئی کی گئی ہے کہ رویے کی قدرا گلے چندمہینوں میں مزید گرسکتی ہے، جو کمپنی کیلئے خاص طور پر درآ مدی یا بندیوں اور پرزوں کی قیمتوں میں اضافے کی وجہ سے مزید مشکلات پیدا کرے گی۔ نتبتا صارفین کی قوت ِخرید نمایاں طور برخراب ہونے کاامکان ہے۔ یہ پورےٹر یکٹرسیٹر کے جم میں کمی کاباعث بن سکتا ہے۔ سمینی کا تبدیلی کا پروگرام ممپنی کے تمام آپریشنز بشمول سپلائی چین، سپز اینڈ مارکیٹنگ، پروڈکشن میں بہتری اورتر قی ،اورانفارمیشن ٹیکنالو جی سمیت دیگرتمام امور میں بہتری

ڈائز یکٹرز ربورٹ



ر پورٹ برد شخط کرنے تک بورڈ نے مندرجہ ذیل ممبران پرشمل 3 کمیٹیز تشکیل دی ہیں:

(الف) آ ڈٹ میٹی

للمحتر مهفرح فريسي	چئىرپرس وآ زاددائر يكثر	للمسشر ماركوووثا	نان ایز یکٹوڈ ائر یکٹر
جناب ملك اختشام اكرام	نانا يگريکڻوڈائر بکٹر	جناب ملک مرزا	آزاد ڈائر یکٹر
رب)هیومن ریسورس)اینڈریمونریش کمیٹی		
محتر مفرح قريثي	چئىزىرس وآ زاد ڈائر يكٹر	مسشر مار کو ووٹا	نان ایگزیکٹوڈائریکٹر
جناب ملك احتشام اكرام	نانا گیریکٹوڈائریکٹر	جناب ثاقب الطاف	سی ای او
(ج) ٹیکنیکل کمیٹی			
جناب شامد شهباز طور	چئیر مین وآ زاد ڈائر یکٹر	مسٹررابرےمیک ایلسٹر	نان ایگریکٹوڈ ائزیکٹر
مسٹمیتھیوسیورنے	نان ایگر یکٹوڈ ائر یکٹر	مسٹرونسنٹ ڈی لاسا گئے	نان الگريكڻو دائريكٹر
مسٹر مارکوووٹا	نان ایگزیکٹوڈ ائریکٹر	جناب ملك اختشام اكرام	نان ایگریکٹوڈ ائزیکٹر
مسٹردی متری بوگاتر ریو	نان ایگریکٹوڈ ائریکٹر		

چئیر مین کی جائزہ رپورٹ

ڈائر یکٹرزسالا نہر پورٹ میں شامل چیئر مین کے جائزے کے مندر جات کی مکمل توثیق کرتے ہیں۔

بورد كادُ هانچه

اس رپورٹ پر دشخط ہونے تک بورڈ آف ڈائر کیٹرزمندرجہ ذیل دس ممبران پرمشتل ہے جس میں ہی ای اوبھی شامل میں سے ایک خاتون ممبراورنومر دممبران میں۔

1. مسٹررابرٹ میک ایلسٹر	نان ایگزیکٹوڈ ائریکٹر	2. مسٹر دی متری بو گاتر بریو	نان ایگزیکٹوڈ ائریکٹر
3. جناب ملك اختشام اكرام	نان الگیزیکٹوڈائریکٹر	4. مسٹر مارکوووٹا	نانا بگزیکٹوڈائریکٹر
	نانا بگزیکٹوڈائریکٹر	6. مسٹریتھیوسیجو رنے	نانا بگزیگوڈائریکٹر
	آ زاد ڈائر یکٹر	8. محتر مەفرح قريشي	آزاد ڈائریکٹر
9. جناب ملک مرزا	آ زاد ڈائر کیٹر	10. جناب ثا قب الطاف	سی ای او
ان افراد کے نام درج ذیل ہیں ج	ِ مالی سال کے دوران کسی بھی وقت کمپنی کے ڈائر یک	یکٹرز/سیایاوتھے:	
1. مسٹررابرٹ میک ایلسٹر	نان ایگزیکٹوڈ ائزیکٹر	2. مسٹر دی متری بوگاتر ریو	نانا گیزیگودائر یکٹر
	b (1, b b (1, 1, 1, 1, 1, 1, 1, 1, 1, 1, 1, 1, 1,	" (b & a	الماري

ىترى بوگاترىر يو نان الگيزىكٹوڈائر يكثر	نا گیزیکٹوڈائر میکٹر 2. مسٹردی	1. مسٹررابرٹ میک ایکسٹر نال
ووڻا نان ايگزيکڻو ڏائريکٽر	ن ایگزیکٹوڈ ائریکٹر 4. مسٹر مارک	
بسچورنے نانا <u>یگزی</u> ٹوڈائریکٹر	نا يگزيڭڻوۋائريكٹر 6. مسٹرميتھ	5. مسٹرونسنٹ ڈی لاسا گئے نال ^ہ
ح قریثی آزاد ڈائریکٹر	زاد ڈائر بکٹر 8. محتر مەفر	
جاويدا قبال قائم مقام سي اي او	ای او 10. جناب	

ز رجائزہ مدت کے دوران، جناب رمیش نزسمہن کی جگہ مسٹر دی متری بوگاتر پر یوکوالفظیم انڈسٹر پر بمپنی ایل ایل سی کے نان ایگزیکٹواور نامز دڈائز کیٹر کے طور پر منتخب کیا گیا۔اس کے بعد جناب جاویدا قبال جو کہ بطور CFO اور قائم مقام CEO خدمات انجام دےرہے تھے، نے قائم مقام می ای او کے عہدے سے استعفیٰ دے دیا۔ان کی جگہ جناب ٹا قب الطاف کوی ای اومقرر کیا گیا۔سال کے اختتام کے بعد ، بورڈ آف ڈائز مکٹرز کے انتخابات 0 مارچ 2024ء کومنعقد ہوئے۔تمام ریٹائز ہونے والے ڈائز مکٹرز تین سال کی مدت کے لیے دوبارہ (بلامقابلہ) منتخب ہوئے۔مزید برآں، جناب ملک مرز ابورڈ میں پہلی بارآ زادڈ ائر کیٹر کےطور پرمنتخب ہوئے۔بورڈ نےمسٹر رابرٹ میک ایلسٹر کودوبارہ چیئر مین کےطور پر فتخب کیاا ورمسٹر ثاقب الطاف کو کمپنی کے ہی ای او کےطور پر دوبارہ مقرر کیا۔

بوردٌ میں صنفی تنوع:

 1	(ب) خاتون	9	(الف) مرد
			بورد میں فنکشنل تنوع
6	(ب) نان الگزيکڻوڈائر يکٹرز	3 1	(الف) آزادڈائر یکٹرز (ج) ایگزیکٹوڈائر یکٹرز

ڈائر کیٹرز ربورٹ

منافع منقسمه

31 دسمبر2023ء کوختم ہونے والے سال کیلئے بورڈنے 22 مارچ2024ء کومنعقد ہونے والے اپنے اجلاس میں فی حصص صفر روپے کے حتمی نقد منافع کی تجویز پیش کی ہے جس کی کل مالیت صفر روپے بنتی ہے۔

فی شیئر آمدنی

2022ء میں 37.20 روپے کے مقابلے میں 2023ء میں فی حصص بنیادی آمدنی 45.06روپے تھی۔

كاركردگى كى جھلكياں

2023ء میں پاکتان کے معاثی منظرنا مے پرز بردست چیلنجز سامنے آئے ،سیاسی انتشار، بلندا فراط زر،صارفین کی قوت خرید میں کی ، وقفے وقفے سے درآ مدی پابندیاں ، بی ڈی پی میں کی ، اورکن کی قدر میں کی ہے۔ان مشکلات کے باوجود، AGTL نے سال 2023ء کے دوران 15,420 ٹریکٹر فروخت کیے اور 34.543 ارب روپے کی شاندار مجموعی آمدن کے ساتھ %36 مارکیٹ ٹیمٹر حاصل کیا جو گزشتہ سال کے مقابلے 2018 ارب روپے تھا در 2041 ارب روپے تھا۔جس کے مقابلے میں گزشتہ سال 5.061 ارب روپے تھا اور 136.1 ارب روپے کے ساتھ %26.9 نمور یکارڈ کی گئی۔ 13 دسمبر 2023ء کو ختم ہونے والے سال کے لیقبل از ٹیکس منافع 14.687 ارب روپے کے ساتھ 23.47 فیصد نیادہ ہے۔

31 دئمبر2023ء کوفتم ہونے والے سال کے لیے بعداز ٹیکس منافع گزشتہ برس کے منافع 15.5 ارب روپے کی نسبت 16.1 دارب روپے رہاجو کہ گزشتہ سال کے مقابلے میں 21.13 فیصد زیادہ ہے جس کی فی خصص آمدنی (EPS) 45.06 فی شیئر روپے کی تھی۔

سالا نه رپورٹ میں نمایاں کردہ" کلیدی آپریٹنگ اور مالیاتی ڈیٹا" اور "فائنانشل اٹیٹمنٹ کا افقی اورعمودی تجزییہ" سمپنی کی مضبوطی کی گواہی دیتے ہیں۔

اخضاصات

ز برنظرسال کے لیے غیر مختص منافع کابیان حسب ذیل ہے:

	£2023	£2022	
	ہزار روپے میں		
۔ آگےلایا گیاغیراخصاصی منافع	2,842,264	3,683,446	
سال کی کل آمدن	2,648,140	2,116,673	
غيرمختص منافع سے عمومی ذخائر میں منتقلی	-	-	
اختصاص کیلئے دستیاب رقم	5,490,404	5,800,119	
اخضاص			
سال2021ء کیلئے ادا کیا گیا حتمی منافع 03 _. 51روپے فی شیئر	-	(2,957,855)	
آ گے بڑھایا گیا غیر مختص منافع	5,490,404	2,842,264	



31 دمبر 2023 كوفتم مونے والے سال كيلئے

الغازی ٹریکٹرزلمیٹڈ (کمپنی AGTL)کے ڈائر کیٹرز31 دیمبر2023ء کوفتم ہونے والے سال کیلئے کمپنی کے آڈٹ شدہ مالیاتی کوشواروں کے ساتھ سالانہ رپورٹ پیش کرتے ہوئے خوشی محسوس کررہے ہیں۔

ع<mark>ملی نتائج</mark> زیرنظرسال کے مالیاتی نتائج حبِ ذیل ہیں:

	<i>-</i> 2023	£2022
	ہزاررہ	ر پے می ں
رن	34,543,545	28,201,812
فع	6,423,068	5,061,446
از شیس	4,687,092	3,795,949
((2,075,320)	(1,639,905)
راز ٹیکس	2,611,772	2,156,044
<i>ي</i> آمدني	36,368	(39,371)
نى	2,648,140	2,116,673

Achievement



Best Corporate Report Award

Al-Ghazi Tractors Limited was awarded Certificate of Merit for "Best Corporate Report Award 2022" in the Engineering & Auto Sector.

This award was presented to AGTL by the Joint Committee of the Institute of Chartered of the Institute of Chartered Accountants of Pakistan (ICAP) and Institute of Cost and Management Accountants of Pakistan (ICMAP).

Stakeholders' Engagement

AGTL is committed to conducting and enhancing its relationship with all classes of stakeholders acting in good faith, with loyalty, fairness, transparency and due respect for the Company's core ethical values. Further, the objective of the Company's investor relations policy is to govern the disclosure of material information to analysts, shareholders and potential investors in a manner designated to provide broad non-exclusionary distribution of information.

Building and retaining the trust of the Company's internal and external stakeholders is essential to Al-Ghazi's continued business success. Engagement and dialogue are consequently an important component required for the understanding of their expectations, needs and concerns.

Stakeholders' expectation and tools and interaction channel as detailed in adjacent table represent our engagement and relationship management.

Stakeholder	Stakeholders' Expectation	Tools and Interaction channel	Effect on AGTL's Performance and Value
Government and Regulatory Bodies	 Compliance with laws and regulations Collaboration and access to information Technical support on specific industry related issues 	Periodic and ad hoc reporting	The Company remains focused on having a sufficient level of compliance with laws and regulations.
Employees	 Clarity of organization and protection in periods of uncertainty Clear and transparent reward system Training and professional development Stimulating and safe work environment Information on Company's strategy and results 	 Daily dialogue Employee lunches/dinners Discussions regarding appraisals and development path In-house communication Easy access to top management Adherence to labour laws Adherence to labour laws 	Human resources play a key role in organisation's success.
Employees' families/ Community development	Indirect participation in corporate life	 Staff town with family and bachelors' accommodation Transport facility Vaccination/health awareness campaigns Participation in sports events Health care plans, and community hall 	Adequate activities of the Company assist in maintaining positive image of the Company at the levels of local community and employees.
Dealers and Service Network	 Complete and rapidly accessible product information Business profitability Quality and reliability of products/parts Competitive prices Extension of financial and non-financial assistance 	 Daily contacts and periodic meetings with the network Individuals responsible for monitoring the network and ensuring fulfillment of contractual standards Programmes to support dealers, including training, conferences and incentives. Tractor festivals After-sales Service programme 	Dealers act as business partners. Satisfactory after-sales services helps in enhanced customer satisfaction.
Existing and Prospective Customers	 Quality, reliability and safety of products Competitive prices Speed and efficiency of after sales services 	 Market research Three-way communication through dealership, service centres and mechanical workshops 	Loyalty of customers to our products is key in achieving success and good financial performance.
Suppliers	Continuity of supplyFulfillment of contractual obligations	Daily relationship through Supply Chain Department	Effective management of suppliers helps in achieving production objectives.
Shareholders	 Access to information Transparent and responsible management Value creation (return on investment, sustainability of business) 	 Shareholders meetings Annual/Quarterly reports Price sensitive communication and information Daily dialog (email, telephones) Investor relations section of the Company's website: www.alghazitractors.com 	Support of shareholders serves as a foundation for Company's efforts to achieve its objectives and vision.
Analysts/Institutional Investors	Availability of relevant information	 Communication to PSX Investor relation section of AGTL's website, containing relevant information about the Company 	Availability of adequate information about the Company helps in maintaining positive image of the Company with analysts and institutional investors.
Banks/ Financial Institutions	 Continuity of business and operations Good financial management 	 Provision of information as per the requirements of banks Frequent meetings and interaction 	Attractive rates and terms of overdrafts and other arrangements.
Media	Fulfillment of obligations of arrangement	Promotional activities are carried out as per marketing requirements	Necessary awareness about the Company and its products is imparted.

Notice of 41st Annual General Meeting



Notice is hereby given that the 41st Annual General Meeting of Al-Ghazi Tractors Limited (the Company) will be held on Thursday, April 25, 2024, at 3:00 PM at Pearl Continental Hotel, Karachi, to transact the following business:

Ordinary Business:

- 1. To confirm the minutes of the Extraordinary General Meeting held on March 01, 2024.
- To receive, consider and adopt the Audited Financial Statements together with the Chairman's Review Report, the Directors' Report and the Auditors' Report for the year ended 31 December 2023.
 - As required under section 223(6) of the Companies Act, 2017, annual audited financial statements of the Company are available on the website of the Company which can be downloaded from the following website link. https://www.alghazitractors.com/investor-information/
- 3. To appoint the Auditors for the financial year ending on December 31, 2024, and to fix their remuneration. The retiring Auditors M/s. A. F. Ferguson & Co., Chartered Accountants, being eligible, have offered themselves for reappointment. The members are hereby notified that the Audit Committee as well as the Board of Directors have recommended the name of retiring auditors, M/s. A. F. Ferguson & Co., Chartered Accountants, for re-appointment as auditors of the Company for the financial year ending on December 31, 2024.
- 4. Any other business with the permission of the Chair.

By Order of the Board

-Sd-

Mansoor Khan Company Secretary

Notes:

- 1. The share transfer books of the Company will remain closed from April 19, 2024, to April 25, 2024 (both days inclusive). Transfers received in order at the office of our Share Registrars, M/s. FAMCO Associates (Private) Limited, situated at 8-F, Next to Hotel Faran, Nursery, Block 6, P.E.C.H.S., Shahrah-e-Faisal, Karachi, by the close of business on April 18, 2024 will be treated in time for the purpose of entitlement of the transferees to attend and vote at the meeting.
- 2. Members holding in aggregate 10% or more shareholding residing at a geographical location other than Karachi, may participate in the meeting through video conference by submitting their application to the Company Secretary at least seven days prior to the date of the meeting. The Company will arrange video conference facility in the requested city subject to availability of such facility in that city. The Company will intimate members regarding the venue of the video conference facility at least 5 days before the date of the general meeting along with complete information necessary to enable them to access such facility.
- 3. The shareholders of the Company desirous to attend the meeting through video conferencing facility may inform the Company and provide their relevant information including Name, copy of the CNIC, Folio No./ CDC Account, cell phone number and email address before close of business on Thursday, April 18, 2024 at the company's dedicated email "agm@ alghazitractors.com".
- 4. A member entitled to attend, and vote may appoint a proxy to attend and vote on his/her behalf. Proxies, in order to be effective, must be received at the Registered Office of the Company duly stamped and signed not less than 48 hours before the time of the meeting. Proxies may also be appointed by emailing a scanned copy of signed form by the shareholder authorizing proxy along with email address of proxy and relevant details (as stated above) to agm@ alghazitractors.com.

The Form of Proxy in English and Urdu is attached in the Annual Report and should be witnessed by two persons whose names, addresses and CNIC Numbers should be mentioned on the forms. For CDC



shareholders, attested copies of CNIC or the passport of the beneficial owners and the proxy shall be furnished with the proxy form; and in case of corporate entity, the Board of Directors' resolution / power of attorney and attested copy of valid CNIC of the person nominated to represent and vote on behalf of the corporate entity, shall be submitted (unless provided earlier) along with proxy form to the Company. The Form of Proxy is also available on Company's website.

- 5. Shareholders or their proxies are requested to bring with them or otherwise furnish their Computerized National Identity Card or Passport along with the folio number or participants ID number and their account number at the time of attending the Annual General Meeting physically or through videoconference in order to facilitate their identification. The representatives of corporate bodies should provide attested copies of Board of Directors' resolution/powers of attorney and/ or all such documents as are required under Circular No.1 dated 26 January 2000 issued by the Securities and Exchange Commission of Pakistan ("SECP") for the purpose.
- 6. Members (non-CDC) are requested to promptly communicate to the Share Registrars of the Company any change in their addresses. CDC shareholders should submit any change in their addresses to

Al-Ghazi Tractors Limited 57

Notice of 41st Annual General Meeting

56

the CDC. The individual members who have not yet submitted photocopy of their valid CNICs and corporate entities who have not yet submitted their NTNs are once again reminded to have these details updated with their respective CDS participants, in case of CDC account holders and to send the same at the earliest directly to the Company's Share Registrars at the address given here-in-above, in case of physical shareholders. Please provide folio numbers with a copy of CNIC/NTN.

7. Shareholders who could not collect their previous dividend/shares are advised to contact our Share Registrars to claim their unclaimed dividend or shares, if any. The Unclaimed shares, Dividend which remain so unclaimed or unpaid for a period of three years from the date it is due and payable shall be dealt with in accordance with the requirements of the Companies

As per the provisions of Section-242 of the Companies Act, 2017 and directives of Securities & Exchange Commission of Pakistan vide Circular no. 18 dated August 01, 2017, after October 31, 2017 the cash dividends will only paid through electronic mode directly in the bank accounts of the shareholders, therefore the Shareholders are requested to provide copies of their valid CNICs and Dividend Mandate including Name, Bank Account Number, Bank and Respective Branch addresses to the Company in order to enable the Company to pay cash dividend electronically. The Dividend Mandate Form is attached with printed Annual Report and also placed on Company's website.

8. In compliance with Section 150 read with Division I of Part III of the First Schedule of the Income Tax Ordinance, 2001 withholding tax on dividend income will be deducted for 'filer' and 'non-filer' shareholders at 15% and 30% respectively. A 'filer' is a taxpayer whose name appears in the Active Taxpayers List (ATL) issued by the FBR from time to time and a 'non-filer' is a person other than a filer. To enable the Company to withhold tax at 15% for filers, all shareholders are advised to ensure that their names appear in the latest available ATL on FBR website, otherwise tax on their cash dividend will be deducted at 30%. Withholding tax exemption from the dividend income shall only be allowed if a copy of valid tax exemption certificate is made available to the Share Registrars

of the Company, M/s. FAMCO Associates (Private) Limited, by the first day of book closure.

According to the FBR, withholding tax in case of joint accounts will be determined separately based on the 'Filer' Non-Filer' status of the principal shareholder as well as the status of the joint holder(s) based on their shareholding proportions. Members those hold shares with joint shareholders are requested to provide the shareholding proportions of the principal shareholder and the joint holder(s) in respect of shares held by them to our Share Registrars, M/s. FAMCO Associates (Private) Limited, in writing. In case the required information is not provided to our Registrars it will be assumed that the shares are held in equal proportion by the principal shareholder and the joint holder(s).

- 9. The financial statements of the Company for the year ended 31 December 2023 along with reports have been placed on the website of the Company. The Annual Report of the Company for 2023 shall also be electronically available on PUCARS system of Pakistan Stock Exchange Limited and the Company's website under section of Shareholders Information. Additionally, in the interest of shareholders who had previously provided their valid email addresses, arrangements have been made to send 2023's Annual Report to such shareholders through email.
- 10. As per Section-72 of the Companies Act, 2017, all listed companies are required to replace its physical shares with book-entry form within four years from the promulgation of the Companies Act, 2017. Further SECP vide its letter dated March 26, 2021, had advised to comply with Section 72 of the Act and encourage shareholders to convert their physical shares into book-entry form. Accordingly, all shareholders of the Company having physical shares are requested to convert their shares into bookentry form at the earliest. The shareholders may contact the Company's Share Registrar, M/s. FAMCO Associates (Private) Limited for the conversion of physical shares into book-entry form. Furthermore, the withdrawal requests from shareholders holding shares in electronic form in CDC for conversion into physical form, will not be entertained.



Annual Report 2023

Investors Relation & Stakeholders Engagement

he Company is committed to ensuring that shareholders and investors have easy access to clear, reliable, and meaningful information on the company to make informed investment decisions. In the context of constantly evolving requirements of disclosure, transparency, and corporate governance, we aim to provide investors with an accurate, coherent, and balanced account of the company's performance. To do this, multiple communication platforms are utilized including annual general meetings with shareholders and the investor relations section on our website. Apart from financial results, the website, www.alghazitractors. com, has other investor-related information including Company profile, annual and quarterly reports, major announcements, and information on free float shares.

Understanding Stakeholders' views through Corporate Briefing Session

The Company's stakeholders represent a diverse range of interests and include institutional investors, private investors, and individuals from various backgrounds. Regular interaction with these stakeholders is maintained through Corporate/Investor briefings, press releases, and quarterly reports. The Company ensures that its leadership is accessible to address any stakeholder queries in person or by phone, fostering a positive relationship with the investor community. In compliance with Pakistan Stock Exchange requirements, the Company planning to hold its Corporate Briefing Session in April/May 2024. This session aims to inform stakeholders about the Company's historical performance,

strategic and operational developments, financial status, and future prospects. It will also include a question-and-answer segment to address any stakeholder queries or concerns.

Shareholding Information

The Company is listed on Pakistan stock Exchange. The share symbol is AGTL. The share capital of the Company is Rs. 289.8 million. With a base price of Rs. 5 per share, the total number of the shares is 57,964,201.

There are 2.475 shareholders which are listed as follows:

Al-Futtaim Industries Company	28,992,705 shares	=	50.02%
CNH Industrial N.V.	25,022,379 shares	=	43.17%
Companies and corporations	779,836 shares	=	1.35%
Individual and others	3,169,281 shares	=	5.47%
Total	57,964,201 shares	=	100.00%

Dividend Policy

AGTL has a long history of paying rich dividends. The dividend policy is in the best interest of the Company, the shareholders and the stakeholders.

AGTL's equity now stands at Rs. 5,780 million. The Company's five-rupee share is without any doubt the top stock of the Auto and Industrial Engineering sector of Pakistan.

Annual General Meeting

The Annual General Meeting of the Company will be held at Pearl Continental Hotel, Karachi, on April 25, 2024 at 3:00 PM.

Dividend Payments during the year

Dividend is not recommended by the Board of Directors for the year ended December 31, 2023.

Investors' Queries, Grievances, and Complaint Resolution

The Company provides a dedicated section on its website for shareholders to register their grievances. Additionally, shareholders can contact the relevant person in the Company via email, telephone, or postal address, as listed on the website. The company secretary is actively involved in liaising with shareholders to ensure a timely and appropriate resolution of all queries and grievances, in compliance with legal requirements. Moreover, the contact details of the Company's Share Registrar are available on the website for addressing queries related to shares, transmission of notices and financial reports, unclaimed share certificates, dividends, and other matters

Legitimate Needs, Interests of Key Stakeholders and Industry Trends

takeholders are the cornerstone of our success, driving our commitment to robust engagement practices. Our approach involves identifying and prioritizing stakeholders who are significantly impacted by our operations or whose actions can significantly influence our value creation over varying timeframes. We meticulously profile, map, and prioritize stakeholders based on criteria such as influence, responsibility, proximity, dependency, willingness to engage, and representation.

We employ specific measures to gain a profound understanding of stakeholder needs and interests. Our key stakeholders and their interests include:

- 1. Investors, who closely track our financial performance and strategic direction, seeking stability and growth opportunities.
- 2. Customers, who rely on our products for quality and innovation, expecting seamless experiences and sustainable practices.
- 3. Employees, who seek fulfilling careers, opportunities for development, and fair compensation, driving our commitment to a supportive work environment.
- 4. Business Partners, who value our reliability and seek long-term, mutually beneficial

- partnerships founded on trust and shared values.
- 5. Wider Community, who expect us to operate responsibly, support local initiatives, and contribute positively to societal well-being.
- Government, who rely on us to adhere to regulations, contribute to the economy, and support national development goals.

This refined approach underscores our dedication to stakeholder satisfaction and sustainable value creation.

Legislative and Regulatory Environment and Political Environment where Organization Operates

The Company places a high priority on adhering to all statutory and regulatory requirements, ensuring full compliance with the relevant legal frameworks. This commitment not only underscores our dedication to ethical business practices but also serves as a foundation for refining our strategies, goals, and achievements. As part of our commitment to good corporate governance, we are continuously enhancing our understanding and application of the legislative and regulatory environment, benefiting

our employees, stakeholders, and overall business operations.

The impact of the political environment on organizational strategy is profound and cannot be ignored. In Pakistan, persistent political instability has resulted in the formulation of short-term economic policies and frequent changes, impeding economic growth. This situation has given rise to several challenges, including high inflation, dwindling foreign exchange reserves, currency devaluation, increases in energy

prices, and high interest rates. These factors have created demand pressures in sectors such as the automobile industry. Prolonged political uncertainty exacerbates these challenges, eroding investor confidence and hindering long-term planning. Striking a balance between political expediency and economic stability is crucial for achieving sustained growth and prosperity.

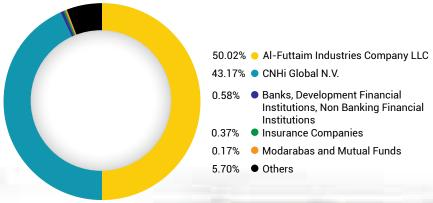
Pattern of Shareholding

As at December 31, 2023

No of Shareholders	No. of Sharesholdings		Total Shares	
No or Snareholders	From	То	Total Silales	
1,004	1	100	37,973	
675	101	500	189,279	
313	501	1,000	244,601	
358	1,001	5,000	759,360	
63	5,001	10,000	468,708	
25	10,001	15,000	326,173	
10	15,001	20,000	165,935	
4	20,001	25,000	88,418	
7	25,001	30,000	187,632	
2	30,001	35,000	67,349	
1	40,001	45,000	42,152	
4	45,001	50,000	194,200	
1	65,001	70,000	68,290	
1	85,001	90,000	90,000	
1	100,001	105,000	100,785	
1	145,001	150,000	148,000	
1	165,001	170,000	166,362	
1	270,001	275,000	273,400	
1	330,001	335,000	330,500	
1	25,020,001	25,025,000	25,022,379	
1	28,990,001	28,995,000	28,992,705	
2,475			57,964,201	

Categories of Shareholding As at December 31, 2023

S.No.	Shareholders Category	No. of Shareholder	No. of Shares	Percentage
1	Directors, Chief Executive Officer, and their spouse and minor children	1	1,000	0.00
2	Associated Companies, Undertakings and related Parties	2	54,015,084	93.19
3	NIT and ICP	-	-	-
4	Banks, Development Financial Institutions, Non Banking Financial Institutions	4	333,649	0.58
5	Insurance Companies	3	217,312	0.37
6	Modarabas and Mutual Funds	7	228,875	0.39
7	Share holders holding 10%	2	54,015,084	93.19
8	General Public :			
	a. local	2,413	2,714,194	4.68
	b .Foreign	-	-	-
9	Others	45	454,087	0.78
Tota	l (excluding : share holders holding 10%)	2,475	57,964,201	100.00





Categories of Shareholders As at December 31, 2023

S.No.	FOLIO	NAME		Holding	Percentage
Associ	ated Companies, L	Indertakings and related Parties			'
1	5336	M/s. Al-Futtaim Industries Company (LLC)		28,992,705	50.02
2	5635	M/s. CNH Industrial N.V.		25,022,379	43.17
			Total >>	54,015,084	93.19
Banks,	, Development Fina	ancial Institutions, Non Banking Financial Institutions			•
1	4707	Pak Libya Holding Company		183	0.00
2	5356	M/s. Crescent Investment Bank		2,914	0.01
3	5718	M/s. National Bank of Pakistan - Investor A/C (Former NDFC)		52	0.00
4	02626-37	Bank Al Habib Limited	Financial Institutions	330,500	0.57
			Total >>	333,649	0.58
Insura	nce Companies				•
1	02683-23	State Life Insurance Corporation of Pakistan	Insurance Companies	166,362	0.29
2	03277-10526	Habib Insurance Co. Limited	Insurance Companies	32,350	0.06
3	03277-8372	Ghaf Limited	Insurance Companies	18,600	0.03
		•	Total >>	217,312	0.37
Modar	abas and Mutual F	- Funds			•
1	01917-504	First Prudential Modaraba	Modarabas	675	0.00
2	05959-27	CDC - Trustee Atlas Stock Market Fund	Mutual Fund	148,000	0.26
3	09449-25	CDC - Trustee Atlas Islamic Stock Fund	Mutual Fund	46,200	0.08
4	09480-21	CDC - Trustee NBP Stock Fund	Mutual Fund	6,800	0.01
5	10603-21	CDC - Trustee APF - Equity Sub Fund	Mutual Fund	10,000	0.02
6	10900-25	CDC - Trustee APIF - Equity Sub Fund	Mutual Fund	9,700	0.02
7	17681-26	CDC - Trustee Atlas Islamic Dedicated Stock Fund	Mutual Fund	7,500	0.01
		•	Total >>	228,875	0.39
Others					
1	4175	M/s. Alviya Limited		236	0.00
2	4598	M/s. Fateh Textile Mills Limited		765	0.00
3	4748	Punjabi Saudagar Multipurpose		207	0.00
4	5322	Midland Bank Trust Corporation		274	0.00
5	5398	Citibank N.A. Hongkong		714	0.00
6	5403	M/s. Coutts & Co.		5,800	0.01
7	5597	M/s. James Capel Incorporated		13,016	0.02
8	00307-46	IGI Finex Securities Limited	Joint Stock Companies	1	-
9	01669-26	Shaffi Securities (Pvt) Limited	Joint Stock Companies	200	0.00
10	01917-41	Prudential Securities Limited	Joint Stock Companies	270	0.00
11	03277-100272	Kiran Foundation	Cooperative Societies	850	0.00
12	03277-124224	Saao Capital (Private) Limited	Joint Stock Companies	250	0.00
13	03277-2102	The Agha Khan University Foundation	Charitablefoundation	15,000	0.03
14	03277-7421	Trustees Saeeda Amin Wakf	Wakf Alal Aulad	10,125	0.02
15	03277-7633	Trustees Mohamad Amin Wakf Estate	Wakf Alal Aulad	34,999	0.06

S.No.	FOLIO	NAME		Holding	Percentage
16	03277-9199	Loads Limited	Unlisted Public Limited	1	-
17	03277-94363	K.F. Corporation (Private) Limited	Joint Stock Companies	9,726	0.02
18	03277-98643	Merin (Private) Limited	Trading	1,000	0.00
19	03293-38	S.H. Bukhari Securities (Pvt) Limited	Joint Stock Companies	294	0.00
20	03525-105464	Innovative Investment Bank Limited (Under Liquidation)	Financial Institutions	1,350	0.00
21	03525-28788	Trustees D.G. Khan Cement Co. Ltd. Emp. P.F	Provident Fund	12,700	0.02
22	03525-57191	Sarfraz Mahmood (Private) Limited	Joint Stock Companies	100	0.00
23	03525-63817	NH Securities (Pvt) Limited.	Joint Stock Companies	1,350	0.00
24	03525-87235	Maple Leaf Capital Limited	Joint Stock Companies	1	_
25	04002-22	Memon Securities (Pvt.) Limited	Joint Stock Companies	1,250	0.00
26	04705-101031	Khayyam Securities (Pvt.) Limited	Joint Stock Companies	50	0.00
27	04705-65373	Associated Consultancy Centre (Pvt) Limited	Joint Stock Companies	1,000	0.00
28	04879-28	Akhai Securities (Private) Limited	Joint Stock Companies	50	0.00
29	05736-15	NCC - Pre Settlement Delivery Account	Joint Stock Companies	200	0.00
30	12203-12148	Merin (Private) Limited	Joint Stock Companies	5,900	0.01
31	12666-1831	Trustee Pakistan Petroleum Senior Provident Fund	Retirement Fund	3,100	0.01
32	12666-1849	Trustee Pakistan Petroleum Non-Executive Staff Pension Fund	Retirement Fund	9,700	0.02
33	12666-1856	Trustee Pakistan Petroleum Non-Executive Staff Gratuity Fund	Retirement Fund	1,900	0.00
34	12666-1864	Trustee Pakistan Petroleum Junior Provident Fund	Retirement Fund	1,900	0.00
35	12666-1872	Trustee Pakistan Petroleum Executive Staff Pension Fund	Retirement Fund	25,700	0.04
36	12666-1880	Trustee Pakistan Petroleum Executive Staff Gratuity Fund	Retirement Fund	1,700	0.00
37	12666-2037	Pakistan Petroleum Executive Staff Pension Fund-DC Shariah	Retirement Fund	8,900	0.02
38	12666-2250	Kaisar Shahzada (Pvt) Limited	Private Limited Company	4,300	0.01
39	13748-980	Trustee - Gul Ahmed Textile Mills Ltd. Emp. Provident Fund	Provident Fund	200	0.00
40	13987-24	Employees Old Age Benefits Institution	Federal Govt. Institution	273,400	0.47
41	14241-22	Fikrees (Private) Limited	Joint Stock Companies	1,208	0.00
42	14431-29	CDC - Trustee Nafa Islamic Pension Fund Equity Account	Pension Fund	3,500	0.01
43	16857-26	MRA Securities Limited - MF	Joint Stock Companies	200	0.00
44	17509-26	Trust Securities & Brokerage Limited - MF	Joint Stock Companies	200	0.00
45	18432-3177	Margalla Financial (Private) Limited	Financial Institutions	500	0.00
			Total >>	454,087	0.78



Corporate Governance



orporate Governance refers to the system of rules, practices, and processes through which a company is directed and controlled. It encompasses the framework of accountability, transparency, and ethical conduct that guides a company's decision-making and relationships with its stakeholders.

At Al-Ghazi Tractors Limited, the Board of Directors is fully committed to upholding the principles of corporate governance and fulfilling its obligations to all stakeholders, including shareholders, employees, customers, and the wider community. We recognize the critical role that effective governance plays in ensuring the long-term success of the Company

and strive to maintain the highest standards of governance in all our operations.

In line with this commitment, we have implemented all of the corporate governance reforms mandated by our regulators and have developed a comprehensive framework that aligns with the Revised Code of Corporate Governance 2019. Our governance practices are designed to promote accountability, transparency, and integrity, and to ensure that our decision-making is always guided by the best interests of the Company and its stakeholders.

We remain committed to maintaining these high standards and will continue to review and improve our governance practices to ensure that we uphold our responsibilities and obligations to all stakeholders.

Board Of Directors

The Board recognizes the importance of transparency, accountability, and effective communication with its stakeholders. It remains committed to ensuring that the Company is managed with integrity, and that its operations are conducted ethically and in compliance with all relevant laws and regulations.

To support these objectives, the Board regularly reviews and updates the Company's policies and procedures and monitors the implementation of these policies across all departments. It also places a strong emphasis on training and development programs for its employees, to promote a culture of ethical behavior and professional excellence.

During the year 2023, the Board focused on overseeing management's performance in implementing the Company's strategies, particularly in the challenging economic environment. It closely monitored the financial position of the Company and approved the financial statements.

Furthermore, the Board reviewed the Company's business operations and development plans, including budgets, and approved revisions to its policies. It also prioritized the development of standard operating procedures (SOPs) across all departments to promote consistency and efficiency.

Looking ahead to the year 2024, the Board will continue to focus on these key areas while also monitoring and responding to the evolving business and regulatory landscape. It will strive to maintain the highest standards of corporate governance and ethical behavior, while delivering sustainable growth and value to its shareholders and other stakeholders.

Matters Delegated to the Management

The Management is responsible for ensuring that the Company's routine business operations and day-to-day management of affairs

are carried out in accordance with the policies and decisions of the Board in an effective and ethical manner. It is also their responsibility to identify key risks and opportunities that may impact on the Company and to address them appropriately while keeping the Board updated on any significant changes.

In addition to their operational duties, the Management is also responsible for the preparation and presentation of financial statements in compliance with applicable accounting and reporting standards, and for maintaining related internal controls. The Board, on the other hand, oversees the financial reporting process and ensures that the financial statements present a true and fair view of the Company's financial position and performance.

The Management also plays a key role in implementing the Board's strategic objectives and plans. It is responsible for the day-to-day execution of the Company's strategy, as well as for developing and presenting business plans, budgets, and operational metrics. The Management also works closely with the Board to identify and assess emerging risks and opportunities that could impact the Company's long-term success.

AGTL has a robust corporate governance framework in place that ensures effective oversight, management, and control of the Company's affairs. The Board and Management work together to promote a culture of transparency,

accountability, and ethical conduct, and are committed to ensuring the long-term success of the Company for the benefit of its stakeholders. For effective governance, the Board had constituted following management committees and approved TORs of respective committees:

- Product Development,
 Engineering and Quality
 Committee
- Marketing Committee
- Learning and Development Committee

Board Composition

AGTL recognizes the importance of having a diverse and competent Board that can effectively oversee and guide the Company's affairs. The Board comprises Ten members, including the CEO, of which one member is female and nine are male. All directors, except the CEO, are Non-Executive Directors, and three of them are Independent Directors. The Independent Directors have provided their declaration of independence in accordance with the criteria defined in the Companies Act 2017, as well as the requirements of the Code of Corporate Governance Regulations.

AGTL believes that a diverse
Board helps to promote a wider
range of perspectives and ideas,
leading to better decision-making
and ultimately benefiting the
Company and its stakeholders. The
Board continues to evaluate its
composition and regularly reviews
the skills and expertise of its
members to ensure that it is well
equipped to meet the Company's
current and future challenges.

Al-Ghazi Tractors Limited



Board Committees

The Board has constituted an Audit Committee, a Human Resource & Remuneration Committee, and a Technical Committee to aid in fulfilling its responsibilities.

The Board Committees are chaired by independent directors. The directors, who are not members of any of the afore-said Committees, may attend their meetings by invitation. Each committee operates under a written specific TORs approved by the Board.

The Chairman/Chairperson of each committee provides a detailed report to the Board along with recommendations of the Committee.

The Composition of above-mentioned committees is as follows (as on March 03, 2024 post-election of directors):

Name of Directors	Audit Committee	Technical Committee	Human Resource & Remuneration Committee
Mr. Robert McAllister	-	Member	-
Malik Ehtisham Ikram	Member	Member	Member
Mr. Marco Votta	Member	Member	Member
Ms. Farah Qureshi	Chairperson	-	Chairperson
Mr. Shahid Shahbaz Toor	-	Chairman	_
Mr. Vincent Delassagne	-	Member	_
Mr. Matthieu Sejourné	-	Member	-
Mr. Dmitrii Bogatyrev	-	Member	-
Mr. Malik Mirza	Member	-	-
Mr. Sakib Eltaff	-	-	Member

Changes In Board Composition

Subsequent to the year end, the Election of Directors of the Company was held on March 01, 2024 in the Extraordinary General Meeting of the Company and following directors were elected unopposed for the a term of 3 years commencing March 03, 2024, in the respective category:

Sr. No.	Name	Technical Committee
1	Mr. Robert Ian McAllister	Non-Executive Director
2	Mr. Dmitrii Bogatyrev	Non-Executive Director
3	Mr. Malik Ehtesham Ikram	Non-Executive Director
4	Mr. Marco Votta	Non-Executive Director
5	Mr. Matthieu Sejourne	Non-Executive Director
6	Mr. Vincent Dellassagne	Non-Executive Director
7	Mr. Shahid Shahbaz Toor	Independent Director
8	Ms. Farah Qureshi	Independent Director (female director)
9	Mr. Malik Mirza	Independent Director

Independent Directors

The Board of Directors comprises of three (3) independent directors namely Mr. Shahid Shahbaz Toor, Ms. Farah Qureshi and Mr. Malik Mirza, who are neither involved in the Company's management nor are connected with any business or other relationships that could interfere or materially affect their judgement.

The Board of Directors in terms of Section 166(1) of the Companies Act, 2017, has exercised its due diligence before selecting the independent directors and has ensured that their names are duly included in the databank of independent directors maintained by the Pakistan Institute of Corporate Governance, duly authorized by the SECP in accordance with the Companies (Manner and Selection of Independent Directors) Regulations 2018. All the independent directors have also provided their consent to act as director, along with 'Declaration to the Company' that they qualify the criteria of independence notified under the Companies Act 2017 and the Companies (Manner and Selection of Independent Directors) Regulations, 2018.

Diversity in the Board

The Company takes pride in its well-rounded Board of Directors, comprising a diverse cohort of highly skilled professionals equipped with a blend of core competencies, essential skills, knowledge, and extensive experience. This diversity serves to ensure that decision-making processes benefit



from a comprehensive range of perspectives. The Company remains committed to maintaining gender diversity on the Board of Directors, with the inclusion of one female member.

Presence of Executive Directors on Other Boards

The Company does not have any Executive Director on its Board of Directors except the Chief Executive Officer.

Role of the Chairman of the Board of Directors and the Chief Executive Officer

As a proponent of good corporate governance practices, the Company adheres to the principle of appointing distinct individuals for the roles of Chairman of the Board of Directors and Chief Executive Officer, ensuring a clear division of roles and responsibilities. In accordance with Section 192(2) of the Companies Act 2017, the Board of Directors at Al-Ghazi Tractors Limited has delineated the specific roles and responsibilities attributed to both the Chairman and the Chief

Executive Officer (CEO) of the Company, as elucidated below:

Role of Chairman

The primary role of the Chairman of the Board is to oversee and provide leadership to the Board of Directors at the Company.

The Chairman serves as the spokesperson for Board decisions when appropriate. Specifically, the Chairman's duties and responsibilities encompass:

- Presiding as the chair at all General Meetings of the Company.
- Ensuring necessary arrangements for Polls/Secret Balloting/via Postal Ballots and announcing results at general meetings.
- Leading the board and ensuring its effectiveness in fulfilling its responsibilities.
- Preparing a review report on the overall performance of the Board of Directors and assessing the effectiveness

Corporate Governance

of the Board in achieving the Company's objectives.

- Developing and setting agendas for Board meetings.
- Ensuring timely circulation of meeting agendas, notices, and relevant materials, allowing adequate time for discussion.
- Providing proper information to Directors for informed decision-making.
- Overseeing the accurate recording of Board meeting minutes and reviewing and signing them.
- Ensuring compliance with laws in maintaining Board meeting minutes.
- Providing facilities for the smooth conduct of general shareholder meetings.
- Declaring quorum to conduct and conclude shareholder meetings in accordance with the law.
- Ensuring the Board fulfills its responsibilities effectively.
- Issuing letters to directors at the beginning of each threeyear term outlining their roles, obligations, powers, and responsibilities.
- Safeguarding shareholders' interests in the Company.

Role of Chief Executive Officer

The CEO, subject to the control and direction of the Board, holds the

authority to manage the Company's affairs. In this capacity, the CEO's roles and responsibilities include following:

- Planning, formulating, and implementing strategic policies.
- Ensuring the achievement of productivity and profitability targets and overseeing efficient Company operations.
- Facilitating coordination between various Company departments for smooth and effective operations.
- Maintaining an ongoing dialogue with the Directors regarding changes in and implementation of Company policies, as well as the performance and development of the Company's business.
- Ensuring the proper protection and maintenance of the Company's interests and assets, and timely compliance with all required government obligations.
- Maintaining close liaison with the Government, customers, suppliers, and sales offices.
- Developing human resource policies to achieve high professional standards and overall progress for the Company.
- Ensuring proper succession planning at all levels of the Company's hierarchy, consistently updating the plans.

- Overseeing the proper functioning of the Management Committees within the Company.
- Preparing and presenting to the Board of Directors reports on the annual business plan, cash flow projections, longterm plans, budgets (including capital, manpower, and overhead budgets), along with variance analysis.
- Keeping the Board informed of quarterly operating results, segmented by operating divisions, and addressing any changes in laws, rules, regulations, and accounting standards that may affect the Company.
- Reviewing performance against budgets/targets, analyzing revenue and capital expenditures, profits, and other critical administrative, commercial, and personnelrelated matters.
- Creating an open and progressive atmosphere among employees, fostering a sense of participation, and providing opportunities for them to perform at their best.

Board Effectiveness

The Board has access to complete, adequate, and timely information and resources. A formal agenda is prepared for all Board meetings. The agenda and supporting documents are circulated to all directors before the meeting.

The Board meets on a quarterly

basis to review and approve the release of quarterly results. Ad-hoc meetings may be convened as necessary to consider other specific matters. In addition to having meetings, decisions of the Board and its Committees may also be obtained via circular resolution(s) which are being ratified in subsequent Board Meetings. Schedule of all board and committees' meetings and Annual General Meeting (AGM) for the next calendar year is planned in advance.

The Board has access to the CEO, members of the management and the Company Secretary at all times. The Company Secretary provides support to the Board and ensures that Board procedures and applicable rules and regulations are followed. The Company Secretary also assists the Chairman in ensuring proper information flow within the Board and its Committees as well as advising the Board on all governance matters.

The Company Secretary attends all meetings and ensures that the minutes of the meetings of the Board are circulated among its members. The attendance of directors at the meetings of the Board and of the Committees held during the year ended December 31, 2023 was as follows:

Name of Directors	Board	Audit Committee	Technical Committee	Human Resource & Remuneration Committee
Mr. Robert McAllister	11	-	6	-
Malik Ehtisham Ikram	11	6	6	1
Mr. Marco Votta	8	5	4	1
Ms. Farah Qureshi	11	6	-	1
Mr. Shahid Shahbaz Toor	10	-	4	_
Mr. Vincent Delassagne	9	-	6	_
Mr. Matthieu Sejourné	9	-	6	_
Mr. Dmitrii Bogatyrev	5	-	-	_

Evaluation of Board's Performance, its Members and Committees

There is a formal process for appraisal of Board performance, members of Board and its committees. Annual appraisals are carried out through a structured questionnaire addressing the following:

- Board organization.
- Board meeting and materials.
- Board responsibility and performance.
- Interaction with management and key stakeholders.
- The Audit Committee, internal audit, and corporate reporting.
- Performance of the Board Committees.

The questionnaire also includes the assessment of the Chairman of the



Board including his ability to lead the Board meetings. The evaluation and feedback are consolidated and presented to the Board. The Chairman of the Board announces the results after its compilation.

Directors' Orientation and Training

The company is committed to delivering thorough orientation through in-house training and awareness sessions for its executives and directors, ensuring they are well-prepared to fulfill their roles effectively. Our orientation program encompasses crucial aspects of corporate governance, updates on the regulatory environment and compliance, insights into the company's operations, understanding industry dynamics, and aligning with strategic objectives. This ongoing commitment to education and awareness is pivotal in

Corporate Governance



maintaining a well-informed and capable leadership team.

External Oversight of Functions and Measures taken to Enhance the Credibility of Internal Controls and Systems

Internal Audit

The company upholds a robust internal control system subject to continuous assessment for effectiveness and adequacy. Oversight by the Audit Committee is integral to achieving operational, compliance, risk management, financial reporting, and control objectives, ensuring the safeguarding of the company's assets and shareholders' wealth. The internal audit function adheres to an approved annual audit plan, with the Committee scrutinizing significant findings and taking requisite actions or elevating matters to the Board when necessary.

Provisions are in place to facilitate staff and management in reporting concerns about potential improprieties in financial and other matters to the Audit Committee confidentially. Necessary remedial and mitigating measures are promptly implemented. The Head of Internal Audit maintains direct access to the Chairman of the Audit Committee, and the Committee guarantees that the function possesses the essential access to management and the right to seek information and explanations.

Risk Management

The company established a dedicated Risk Management function in the current financial year with the primary goal of identifying and mitigating risks that could affect the Company. This function concentrates on assessing the likelihood, impact, and velocity of risks to ensure that the Company's management team directs efforts towards the most pertinent areas. Periodic updates on risks and their mitigation strategies are presented by the Head of Risk Management to the Audit Committee.

Diversity and Inclusion

Promoting diversity and inclusion is a cornerstone of the Company's leadership philosophy. The Company is dedicated to fostering an environment that supports and embraces every individual, irrespective of factors such as race, gender, age, disability, ethnicity, or nationality. Our objective is to establish a culture where inclusivity is inherent, transcending the status of a mere initiative. We aspire for it to be the default mode of operation at the Company. Creating and maintaining the fair and inclusive culture we envision demands collective efforts from each member of our organization.

Conflict of Interest among Board Members

Directors are required to disclose, at the time of appointment and during their term, the directorships they hold in other corporate bodies. As per the provisions of the Companies Act, 2017, every director is required to provide to the Board complete details regarding any material transaction which may bring conflict of interest with the Company.

Closed periods are determined and announced by the Company, precluding the Directors from dealing in the shares of the company, prior to each Board meeting involving announcement of interim/final results, distribution to shareholders or any other business decision which could materially affect the share price. Also, all directors are required to disclose any transaction in the shares of the Company

immediately to the Company Secretary. All trading in shares of the Company by the Directors or executives and all related party transactions are fully disclosed in the financial statements of the Company.

No conflict of interest was reported during 2023.

Retention of Board Fee by the Executive Director earned by him against his Services as Non-Executive Director in other Companies

The Company does not have any Executive Director except the Chief Executive Officer who is not serving as Non-Executive Director in any other company.

Policy for Conflicts of Interest among Board Members, and Management of Conflict of Interest

All business decisions and choices taken on behalf of the Company are made in the best interests of the Company. The Directors are obligated to avoid every possible conflict of interest, with particular regard to personal or family considerations, which might affect the independence of judgment when deciding what is in the Company's interests and what is the most appropriate way to pursue it.

Policy on Directors' Remuneration

The Board of Directors has a formal policy and transparent procedures for remuneration of directors in accordance with corporate law and regulations. According to the policy, only

independent directors are entitled to the fee for attending the Board and its committees' meetings as approved by the Board.

Security Clearance of Foreign Directors

Foreign Directors on our Board are mandated to furnish pertinent documents, encompassing declarations, undertakings, and any other requisite paperwork essential for expediting security clearance procedures conducted by the Ministry of Interior. Timely submission of the requisite documents for all Foreign Directors is diligently carried out to the SECP's Company Registration Office (CRO) in Karachi, adhering to the stipulated timelines.

Moreover, the Company is committed to facilitating the clearance process for Foreign Directors by actively cooperating with the Ministry of Interior and other law enforcement agencies. In the event of any necessity, the Company ensures the provision of all essential documentation required to facilitate the clearance process. This approach reflects our dedication to ensuring compliance with regulatory procedures and fostering a transparent and accountable governance framework.

Board Meetings held outside Pakistan

No Board meeting was held outside Pakistan during the year.

Human Resource Management Including Preparation of Succession Plan

The Company's HR strategy aims

to develop a skilled workforce, crucial for organizational growth and success. We are committed to providing continual learning and developmental opportunities to our employees, with technical, professional, and leadership training programs integrated into our HR program. These initiatives not only enhance skills, knowledge, and creativity but also support career advancement.

We foster a culture of performance excellence, encouraging employees to contribute their best and align with our core values. Transparency and meritocracy are fundamental to our HR activities, including employee induction, development, compensation, evaluation, and promotion. Performance-based awards are granted to stimulate healthy competition and motivate employees to embrace challenges for business growth and sustainability. Our competitive reward structure is benchmarked against industry best practices and tailored to meet the diverse needs of our workforce.

Furthermore, we emphasize critical thinking and decision-making to enhance productivity and maintain high standards of professionalism, promptness, and effectiveness. Our HR functions ensure effective communication and provide support regarding issues and challenges faced by employees across different establishments and locations.

Overall, our HR strategy is designed to cultivate a skilled, motivated, and engaged workforce, aligned with our business **Corporate Governance**

objectives and values, to drive sustainable growth and success.

Succession Planning

The Company places a strong emphasis on developing its key talent with leadership skills, preparing them for more complex and growth-oriented roles in the future. Our culture of succession planning is deeply ingrained, with ongoing efforts to develop a professional team and implement both short and long-term succession plans for critical positions.

In 2023, we conducted a rigorous succession planning exercise to identify potential leaders who could contribute to organizational growth. This involved regular training programs, skill enhancement workshops, and management courses aimed at preparing successors to assume higher responsibilities. These initiatives ensure the sustainability of our business operations in the long run.

Our commitment to developing leadership skills and succession planning reflects our dedication to nurturing a skilled workforce that can drive our organization forward. We will continue to focus on these efforts to ensure a seamless transition of leadership and sustain our growth momentum.

Social and Environmental Responsibility

The company is deeply committed to various social initiatives as part of its corporate social responsibility, reflecting its conscientious role in the corporate

community. It demonstrates this commitment by generously supporting a variety of social and charitable causes. Additionally, the company actively participated in flood relief activities. Furthermore, the company places a strong emphasis on environmental responsibility, ensuring strict compliance of its products and operations with all relevant environmental legislation and regulations. It continuously enhances its environmental management systems to meet or exceed recognized standards and adapts to changing requirements. Operating with a firm commitment to ongoing improvements in environmental sustainability, the company engages in initiatives such as recycling, resource conservation, pollution prevention, product innovation, and fostering environmental awareness among its employees. It ensures that no hazardous materials are emitted from its plant and informs and educates its suppliers and contractors about its environmental expectations, encouraging them to embrace environmentally friendly practices in line with these expectations.

Salient Features of Terms of Reference of Board Committees

Audit Committee

The Audit Committee comprises of three members, who are Non-Executive Directors. The committee is chaired by an Independent Director. The Audit Committee meets at least four times a year. The Company Secretary acts as the secretary to the Audit Committee. The brief terms of reference of the

Audit Committee are as follows:

- To recommend to the Board the appointment and removal of external auditors;
- To review quarterly, halfyearly and annual financial statements;
- To review the internal control systems and internal audit function; and
- To monitor compliance of statutory requirements.

Human Resource and Remuneration Committee

The Human Resource and Remuneration Committee comprises of three members, who are Non-Executive Directors. The committee is chaired by an Independent Director. The Committee meets at least once a year. The Company Secretary acts as the secretary to the Committee. The brief terms of reference of the Human Resource and Remuneration Committee are as follows:

- Recommend human resource management policies to the Board;
- Recommend to the Board the selection, evaluation, compensation (including retirement benefits) of CFO, Company Secretary and Head of Internal Audit:
- Recommend to the Board the selection, evaluation, compensation (including retirement benefits) and

succession planning of the CEO;

- Consideration and approval on the recommendations of CEO on such matters for key management positions who report directly to CEO;
- Assess periodically the Board's performance and the performance of the Committees of the Board.

Technical Committee

The Technical Committee is composed of six members, all of whom are Non-Executive Directors, with an Independent Director serving as the chair. Regular meetings of the Technical Committee are convened, typically on a monthly basis, and the Company Secretary assumes the role of the committee's secretary. The outlined terms of reference for the Technical Committee include:

- Review of Technical Drawings and Parts Availability.
- Vendor Evaluation and Validation.
- Cost Optimization Recommendations.
- Review of Quality Key Performance Indicators (KPIs).
- Examination of Customer Feedback and Warranty Claims.
- Assessment of Model Change Projects.
- Evaluation of Various Projects.

Use of an External Search Consultancy in the Appointment of Chairman or Non-Executive Directors

The appointment of directors to the Board did not involve the engagement of any external search consultancy.

Chairman's Significant Commitments

Mr. Robert McAllister assumed the role of Chairman and Non-Executive Director of the Company in January 2022. He has since been re-elected in the Directors' Election conducted on March 01, 2024. Further details about his professional engagements and background can be found in his profile.

Governance Practices Exceeding Legal Requirements

AGTL is committed to compliance with all applicable laws and regulations. In addition, the Company also endeavors to go the extra-mile voluntarily in terms of adopting best governance practices exceeding legal requirements and following are

examples in this respect:

- Disclosure of various important information in the annual report, as per best practices, like ratios and trends, graphs, commentary, analysis, etc.
- Health, Safety and Environment strategies for the safety of employees and equipment.
- High standards of management and reporting practices, as evident from numerous awards consistently bestowed by ICAP/ICMAP, MAP, etc.

Diversity Policy

AGTL strives to be an equal opportunity employer, free from any discrimination whatsoever due to gender, caste, creed, religion, ethnicity, color, or the like. The Company is committed to a merit-based environment where there is fair and equal treatment of employees. In all aspects of human resources management,



Corporate Governance

short-listing of candidates for hiring through to their selection, compensation, and benefits - monetary and otherwise, promotions and increments, transfers, social and recreational activities, professional grooming, terminations, etc., our endeavor is to remain non-discriminate and free of any bias. Accordingly, in all aspect employees are treated according to their abilities to meet job requirements and all decisions are free from any form of discrimination.

Related Parties

Disclosures relating to related parties have been provided in the financial statements section of this annual report, in accordance with applicable approved accounting and reporting standards. The said disclosures include name, basis of relationship and percentage of shareholding of related parties including associated companies with whom the Company had entered into transactions or have arrangements/agreements in place. Related party transactions have also been disclosed in the

financial statements appropriately along with other related parties related disclosures.

The Company has a policy of compliance with corporate laws and regulations regarding related party transactions. All such transactions along with relevant information were placed before the Audit Committee for review quarterly. After review by the Committee, the transactions were considered and approved by the Board, keeping in view the recommendations made by the Committee. Directors are also required to disclose their interest, if any, in accordance with the requirements of corporate laws and regulations.

Statement of Management's Responsibility towards the **Preparation and Presentation** of Financial Statements

The Board of Directors, Audit Committee and the management have been committed to keeping the Company in compliance with accounting and reporting framework as applicable under

corporate law. The management is responsible for the preparation and presentation of financial statements as per applicable accounting and reporting standards and for related internal

The Company has adopted a whistle blowing culture to detect and deter wrongdoing in preparing and implementing accurate and complete financial reports and records as well as the internal controls essential to support its financial and accounting system and operations. Violation of matters referred to in the Code of Conduct signed by all the employees may also be reported. The establishment of whistle blowing structure also augments the Company's ability to detect potential fraud, providing another level of comfort and assurance to the stakeholders.

The policy provides a mechanism for employees to report possible wrongdoings to the Company Secretary without fear of reprisal or discrimination. Every report case is considered and investigated. The whole process is looked after by the Audit Committee.

The Company also has a policy on "Suggestion System", encouraging all employees to make suggestions. These are discussed and employees are often rewarded for their input.

Shareholder Rights and Responsibilities

The Company ensures that all shareholders are treated fairly and equitably. The Company is committed to ensuring that all shareholders have access to clear, reliable and meaningful information. The Company regularly communicates major developments in business operations to the stock exchange, SECP, press releases, circular to shareholders and placement of information on Company' website. The Company also encourages shareholder participation at the general meetings of the shareholders.

All shareholders are invited to participate in the Company's general meeting in person or through proxy. The Chairman delivers a short presentation at each AGM to shareholders to update them on performance of the Company. Every matter requiring approval is proposed as a separate resolution. Shareholders presents are given an opportunity to clarify or direct questions on issues pertaining to the proposed resolution. The Board is in attendance to address these queries and obtain feedback from shareholders. External auditors are also present as required by law.

Issues Raised at Last AGM

The Company's AGM was held on April 27, 2023. The following were approved by the shareholders:

- Minutes of Annual General Meeting held on May 17, 2022.
- Financial statements for the year ended December 31, 2022
- Re-appointment of M/s. A.

F. Ferguson & Co., Chartered Accountants, as external auditors

 Circulation of annual financial statements through QR enabled code and weblink.

For above-stated shareholders' approvals, related implementation was timely completed by the Company.

During the AGM held on April 27, 2023, the shareholders asked general queries related to annual financial statements for the year 2022 and fee of external auditors which were appropriately responded by the directors present in the meeting. No significant matter was raised at the AGM.

Extraordinary General Meeting for Election of Directors

An Extraordinary General Meeting (EOGM) was held on March 01, 2024 to elect nine directors, as fixed by the Board in accordance with the provisions of the Companies Act, 2017 for a term of three years.

Employee Health, Safety and **Protection**

The well-being and safety of our employees and contract workers are of utmost importance to the Company. Our in-house Environment, Health, and Safety mechanism are integral to instilling a culture of safety throughout all aspects of our business. Acknowledging that employees perform optimally when they can balance work and family responsibilities, we have implemented programs that

support work-life harmony and prioritize good health.

Presence of the Chairman of the Audit Committee at AGM

The Chairperson of the Audit Committee was also present at the AGM of the Company held on April 27, 2023 to answer any questions asked on the Audit Committee's activities and matters within the scope of the Audit Committee's responsibilities.

Encouraging Minority Shareholders to Attend General Meetings

The Company's management aims to encourage minority shareholders to attend general meetings.

Accordingly, the Company sends notice of its general meetings to all shareholders in addition to these notices being published in Urdu and English newspapers.

Understanding of the Views of Major Shareholders by the Directors including Non-**Executive Directors**

AGTL is owned to the extent of 93% by two foreign shareholders, namely Al-Futtaim Industries Company (L.L.C.) and CNH Industrial N.V. At the time of induction of each of the new directors, the Company carries out orientation in respect of the expectations and views of major shareholders.

Investor Relations Policy and Grievance Programme

The Company is committed to maintaining the highest standards of corporate transparency and



controls. **Whistle Blowing Policy** disclosure and believes that it should provide regular, effective, and fair communication with its shareholders. An investor relation program has been put in place to provide clear, timely and fair disclosure of information about the Company's business development and performance.

Shareholders are also welcome to seek any information that they may require by contacting the Company Secretary at the Head Office – Telephone Number 021-35318901-5. Information / complaints may also be sent in writing or through email. All efforts are made to provide the required information / resolve their complaints on a priority basis.

Policy of Safety of Records

The Company places emphasis on safety and storage of its financial and other records. The Company ensures that all data and records are retained to meet legal, administrative, and operational requirements. No loss or breach of confidential data was reported during 2023.

Company's Approach to Managing and Reporting Policies like Procurement, Waste and Emissions

The Company is dedicated to managing and reporting on essential practices such as procurement, waste, and emissions in an open and sustainable manner. Our approach involves strict compliance with regulatory standards, continual enhancement through engaging stakeholders, and the incorporation of leading practices



to reduce environmental impact and enhance resource efficiency. By implementing effective management systems and conducting regular monitoring, we aim to streamline procurement processes, minimize waste generation, and mitigate emissions. This demonstrates our commitment to being a responsible corporate entity.

Business Continuity/Disaster Recovery Plan and Review by the Board

The Company places paramount importance on ensuring business continuity/disaster recovery. The following measures are in place to ensure smooth restoration of key operations:

- Application and data back-ups are maintained at different sites to ensure maximum security. In case of failure of the primary server, a backup server with the same configuration is also available.
- Comprehensive fire prevention systems have been put in place through mechanical installations as well as frequent fire drills.
- Adequate insurance arrangements have been made to mitigate business risks.

- Preventive maintenance
 Programme coupled with training is carried out intermittently to minimize business disruptions.
- 24-hour security at the plant, head office and staff town has been provided.

The Board is apprised relating to disaster recovery strategies and mitigating plans.

Information Technology Governance

Information Management and Information Technology is built into AGTL's strategy. IT system plays an important role in supporting AGTL's current operations and its new initiatives. Our ERP system continues to integrate all functions across the Company, facilitating greater efficiency and effectiveness of all processes and controls. However, keeping in view the new business requirements and competencies required to compete with the new business challenges, The Company has initiated the process of moving from its existing BAAN system to SAP S/4HANA which will be completed and implemented in due course of time.

Analyst Briefing:

As required under PSX regulations, the Company will be arranging this year a corporate briefing session for the analyst community.





INDEPENDENT AUDITOR'S REVIEW REPORT TO THE MEMBERS OF AL-GHAZI TRACTORS LIMITED

Review Report on the Statement of Compliance contained in Listed Companies (Code of Corporate Governance) Regulations, 2019.

We have reviewed the enclosed Statement of Compliance with the Listed Companies (Code of Corporate Governance) Regulations, 2019 (the Regulations) prepared by the Scient of Directors of Al-Grapi Tractors Limited (the Company) for the year ended December 31, 2023 in accordance with the requirements of regulation 36 of the Regulations.

The responsibility for compliance with the Regulations is that of the Board of Directors of the Company. Our responsibility is to review whether the Statement of Compliance reflects the status of the Company's compliance with the provisions of the Regulations and report if it does not and to highlight any non-compliance with the requirements of the Regulations. A review is broked primarily to organise of the Company's personnel and review of various documents prepared by the Company to comply with the Regulations.

As a part of our audit of the financial statements we are required to obtain an understanding of the accounting and internal control systems sufficient to plan the audit and develop an effective audit approach. We are not required to consider whether the Board of Directors' statement on internal control occurs all mass and controls or to form an opinion on the effectiveness of such internal controls, the Company's corporate governance procedures and risks.

The flagulations require the Company to place before the Audit Committee, and upon recommendation of the Audit Committee, place before the Soard of Directors for their review and approval, its related party transactions. We are only required and have ensured compliance of this requirement to the extent of the approval of the related party transactions by the Board of Directors upon recommendation of the Audit Committee.

Based on our review, nothing has come to our attention which causes us to believe that the Statement or Compliance does not appropriately reflect the Company's compliance, in all material respects, with the requirements contained in the Regulations as applicable to the Company for the year ended December 31, 2023.

Margn- an

Chartered Accountants Karachi

Dated: Merch 28, 2924

UDIN: CR202310073JL2xGVWmR

A. F. FERGUSON & CO., Chartered Assumbusta, a member first of the Port naturel.

Seete Life Building No. s.C., L.E. Charafrigar Road, F.O. Ben 47th, Karnohi-nation, Paktalon
Tel: +48 (81) 3444666 A/Shalmirro & Fee: +98 (81) 31415001/31417008/30404740 retrievament-percental-plan.

*WARNACH! HUAHOME * (SUAHMAA)

Annual Report 2023

Statement of Compliance

with Listed Companies (Code of Corporate Governance) Regulations, 2019
For the year ended December 31, 2023



The company has complied with the requirements of the Regulations in the following manner:

1. The total number of directors including the Chief Executive are 9 as per the following:

a. Male 8b. Female 1

2. The composition of Board as at the year-end is as follows:

Category	Names
a) Independent Director	Ms. Farah Qureshi
	Mr. Shahid Shahbaz Toor
b) Non-Executive Directors	Mr. Robert McAllister
	Mr. Dmitrii Bogatyrev
	Mr. Malik Ehtisham Ikram
	Mr. Marco Votta
	Mr. Vincent De Lassagne
	Mr. Matthieu Séjourné
c) Chief Executive Officer	Mr. Sakib Eltaff

- * *One casual vacancy resulting from the resignation of an independent director on September 15, 2021 remained open till the year end. Subsequent to the year end, fresh elections of the Board were held on March 1, 2024, wherein the Company have elected three independent directors for a term of three years starting from March 3, 2024. For the purpose of rounding up of fraction, the Company did not round up the fraction as the Board determined that composition is adequate.
- 3. The directors have confirmed that none of them is serving as a director of more than seven listed companies, including this company.
- 4. The company has prepared a Code of Conduct and has ensured that appropriate steps have been taken to disseminate it throughout the company along with its supporting policies and procedures.

- 5. The Board has developed a vision/mission statement, overall corporate strategy, and significant policies of the company. A complete record of particulars of significant policies along with the dates on which they were approved or amended has been maintained.
- 6. All the powers of the Board have been duly exercised and decisions on relevant matters have been taken by Board/ shareholders as empowered by the relevant provisions of the Companies Act, 2017 [the Act] and the Listed Companies (Code of Corporate Governance) Regulations, 2019 [the Regulations].
- 7. The meetings of the Board were presided over by the Chairman and, in his absence, by a director elected by the Board for this purpose. The Board has complied with the requirements of the Act and the Regulations pertaining to frequency, recording, and circulating minutes of meeting of the Board.
- 8. The Board of Directors have a formal policy and transparent procedures for remuneration of directors in accordance with the Act and the Regulations.
- 9. All the directors on the Board are fully conversant with their duties and responsibilities as directors of corporate bodies.
- 10. The Board has approved the appointment of the Chief Financial Officer (CFO), Company Secretary and Head of Internal Audit, including their remuneration and terms and conditions of employment and complied with relevant requirements of the Regulations.
- 11. The Chief financial officer and Chief Executive Officer duly endorsed the financial statements before approval of the Board.
- 12. The Board has approved formation of Audit Committee, Human Resources and Remuneration Committee and Technical Committee. The composition of the said committees as at December 31, 2023 is as follows:

a) Audit Committee

Ms. Farah Qureshi (Chairperson)

Mr. Marco Votta

Mr. Malik Ehtisham Ikram

c) Technical Committee

Mr. Shahid Shahbaz Toor (Chairperson)

Mr. Robert McAllister

Mr. Malik Ehtisham Ikram

Mr. Marco Votta

Mr. Vincent De Lassagne

Mr. Matthieu Séjourné

b) Human Resources and Remuneration Committee

Ms. Farah Qureshi (Chairperson)

Mr. Marco Votta

Mr. Malik Ehtisham Ikram

- 13. The terms of reference of the aforesaid committees have been formed, documented, and advised to the committee for compliance.
- 14. Six (6) meetings of the Audit Committee were held during the year where at least one meeting was held in each quarter. Six (6) meetings of the Technical Committee were held during the year under review. One meeting of the Human Resources and Remuneration Committee was held during the year under review.

Annual Report 2023
Al-Ghazi Tractors Limited

Statement of Compliance

- 15. The board has set up an effective internal audit function.
- 16. The statutory auditors of the company have confirmed that they have been given a satisfactory rating under the quality control review program of Institute of Chartered Accountants of Pakistan [ICAP] and they are registered with Audit Oversight Board of Pakistan. They have further confirmed that they or any of the partners of the firm, their spouses and minor children do not hold shares of the Company and that the firm and all its partners are in compliance with International Federation of Accountants (IFAC) guidelines on code of ethics as adopted by ICAP.
- 17. The statutory auditors or the persons associated with them have not been appointed to provide other services except in accordance with the Act, the Regulations or any other regulatory requirement and the auditors have confirmed that they have observed IFAC guidelines in this regard.
- 18. We confirm that all requirements of regulations 3, 6, 7, 8, 27, 32, 33 and 36 of the Regulations have been complied with in all material respects.
- 19. Explanation for non-compliance with requirements, other than those of regulations 3, 6, 7, 8, 27, 32, 33 and 36, are provided below:

 It is encouraged that: by June 30, 2020 at least half of the director on their Boards. by June 30, 2021 at least 75% of the director on their Boards; and by June 30, 2022 all the directors on their Boards have acquired the prescribed certification under any director training program offered by institutions, local or foreign, that meet the criteria specified by Commission and approved by it. A newly appointed director on the Board may acquire, the directors training program certification within a period of one year from the date of appointment as a director on the Board: Provided that director having a minimum of 14 years of education and 15 years of experience on the Board of a listed company, local and/or foreign, shall be exempt from the directors train program. Companies are also encouraged to arrange train 	ors	19
foreign, shall be exempt from the directors train program.		
for:	ning	
 (i) at least one female executive every year ur the Directors' Training program from year J 2020; and (ii) at least one head of department every yea under the Directors' Training program from 	July	



S. No.	Requirement	Explanation	Reg. No.
2.	The Board may constitute a separate committee, designated as the nomination committee, of such number and class of Directors, as it may deem appropriate in its circumstances.	The responsibilities prescribed for the Nomination Committee are being taken care of at Board level.	29
3.	The Board may constitute the Risk Management Committee, of such number and class of Directors, as it may deem appropriate in its circumstances, to carry out a review of effectiveness of risk management procedures and present a report to the Board.	The Board has constituted a Risk Management Function of the Company and tasked the Audit Committee to oversee Risk Management related matters of the Company.	30
4.	The Company may post on its website key elements of its significant policies including but not limited to the following: I. Communication and disclosure policy II. Code of conduct for members of Board of Directors senior management and other employees III. Risk management policy IV. Internal control policy V. Whistle blowing policy VI. Corporate social responsibility / sustainability / environmental, social and governance related policy	As the Regulation provides concession with respect to disclosure of significant policies on the website, only key elements of relevant policies are available on the Company's website.	35





Date: March 22, 2024

Statement of Adherence

with the International Integrated Reporting Framework

his annual report (report) of Al-Ghazi Tractors Limited has been prepared in accordance with the guidelines of the International Integrated Reporting (IR) framework. The Company's primary objective under the subject is to enhance shareholders' and stakeholders' awareness for better understanding and valued decision-making. We always strive to achieve our objective through excellence in corporate governance and management practices regarding human resources.

AGTL has been continuously working towards transparency of the information presented to its stakeholders. It has considered various transformations to adapt to a changing corporate environment and the need for additional information beyond the basic financial statements. This information includes management commentary, governance disclosures, performance analysis, forward outlook and footnotes to the financial statement to better reflect the corporate reporting for information needs of different stakeholders.

The Company has included the following content elements for the users of this report:

Organizational Overview and External Environment

- Messages for Stakeholders
- Strategies, Risks and Opportunities
- Performance Analysis
- Sustainability and Corporate Social Responsibility
- Financial Statements

Other Information

The adoption of integrated reporting requires involvement and support of the Board of Directors and the leadership team. Henceforth, Management of the Company provides guidance to achieve organizational objectives by advising, assessing, and monitoring business strategies; ensuring the execution and modification of strategies; and evaluating their own effectiveness and contribution in these activities. Reporting is being monitored and it is ensured that the relevant information is shared in the most suited way for the stakeholders of the Company.

We will continue to improve the information produced to make it even easier to understand, while taking into account the opinion of stakeholders reading this

Sakib Eltaff

Statement of Unreserved Compliance

of International Financial Reporting Standards (IFRSs) issued by International Accounting Standards Board (IASB)

I-Ghazi Tractors Limited is preparing statutory financial statements in accordance with the IFRS issued by IASB as notified under the Companies Act 2017 including the disclosure requirements of the fourth schedule.

In addition to this, note 2.1.3 to the financial statement specifies a few standards, interpretations and disclosures which are yet to be effective in Pakistan. The Company believes that the impact of such standards, interpretations and disclosures does not have any material impact on the financial statements.





Internal Audit



Report of the Audit Committee



he Board has set up an effective independent Internal Audit function, which is headed by a Chartered Certified Accountant. The Head of Internal Audit reports functionally to the Chairman of the Audit Committee and administratively to the CEO. Using a risk-based approach, an annual Internal Audit plan is formulated which is reviewed and approved by the Audit Committee.

The key role of the Internal Audit is to assist the Audit Committee to provide reasonable assurance that the Company is maintaining an adequate system of internal controls. The internal audit function examines Company records and operations, ensuring fair financial reporting processes, compliance with applicable laws

and adherence with internal control systems. It provides detailed reports to the audit committee on the same.

The Audit Committee ensures that the internal audit function has adequate resources and appropriate standing within the Company. On an ongoing basis, it assesses the effectiveness of the Internal Audit function, such as its scope of work and quality of audit reports.

Composition

The Audit Committee, as of March 03, 2024, comprised of two independent and two Non-Executive Directors namely.

- Ms. Farah Qureshi Chairperson & Independent Director
- Mr. Malik Mirza Independent Director
- Mr. Marco Votta
 Non-Executive Director
- Malik Ehtisham Ikram
 Non-Executive Director

The Secretary of the Board functions as the Secretary to the Committee.

Charter of the Committee

The terms of reference of the Committee are clearly defined in the Charter of the Committee.

salient features of which are stated below:

- To recommend to the Board the appointment and removal of external auditors;
- To review quarterly, halfyearly and annual financial statements;
- To review the internal control systems and internal audit function;
- To monitor compliance of statutory requirements.

Meetings during 2023

The Audit Committee met six times during the year. The attendance of the members at these meetings is stated in the table on page 71

of the Annual Report. The Chief Financial Officer and the Chief Internal Auditor attended all meetings.

Role of the Committee

The Audit Committee assists the Board to effectively carry out its supervisory oversight responsibilities on financial reporting and compliance, internal controls and risks, internal and external audit functions of the Company.

The Committee ensured compliance with its terms of reference. The Committee has concluded its annual review of the operations of the Company for the year ended December 31, 2023 and reports that:

88

Al-Ghazi Tractors Limited

Report of the Audit Committee



- The Committee reviewed and approved the quarterly and annual financial statements of the Company and recommended them for approval of the Board.
- Appropriate accounting policies have been consistently applied and all applicable accounting standards were followed in preparation of the financial statements for the year ended December 31, 2023, which present fairly the state of affairs, results of operations, profits, cash flows, and changes in equity of the Company.
- The Chief Executive Officer/ Chief Financial Officer has reviewed the financial statements of the Company. They acknowledge their responsibility for true and fair presentation of the financial statements, accuracy of reporting and compliance with regulations and applicable accounting standards.

- Review process of financial statements by Audit Committee also includes detailed consideration of related matters and issues which were dealt in accordance with applicable accounting and reporting standards. Contents of External Audit Report for the financial year 2023 are in accordance with applicable Regulations in Pakistan. The auditors have
- Accounting estimates are based on reasonable and prudent judgment.

issued unmodified audit report

in respect of the financial

statements for the said

financial year.

- Proper, accurate and adequate accounting records have been maintained by the Company.
- The Company's system of internal control is sound in design and has been continually evaluated for effectiveness and adequacy.

- The Company has a proper approach in place for risk management whereby identification and mitigation of relevant risks take place. Details regarding risk identified by the Company and mitigating strategies are included in respective section of this annual report and summary is mentioned in the Directors' Report. The Audit Committee has reviewed this information.
- The Audit Committee has reviewed and approved all related party transactions.
- The Committee has reviewed arrangements for staff and management for reporting to the Committee, their concerns, if any, about improprieties in financial and other matters, and remedial and mitigating measures. No cases of complaints regarding accounting, internal accounting controls or audit matters, or whistleblowing were received by the Committee.
- Closed periods were duly determined and announced by the Company, precluding the directors and executives (as defined by the Board to be an employee drawing a basic salary of Rs. 1,200,000 and above in a financial year) from dealing in the shares of the Company, prior to each Board meeting involving announcement of interim / final results, distribution to shareholders or any other

- business decision which could materially affect the share price.
- The Company's 2023 Annual Report is properly structured to provide all necessary information in detail yet in a lucid way. Not only it gives financial information like state of affairs and financial performance as per applicable accounting framework, it also enlightens through financial analysis in easy to comprehend style. Besides the core financial information, it also covers all other necessary domains like background details about company and its directors, comprehensive management reviews and future prospects, stakeholder's information and corporate governance.

Internal Audit

- The Board has effectively implemented the internal control framework through the Chief Internal Auditor who is a qualified Certified Chartered Accountant.
- The Internal Auditor reviews the risks and control processes. It carries out reviews in accordance with the internal audit plan approved by the Committee.
- The internal audit function has direct access to the Committee. The Committee reviews the findings and observation of the internal audit and provides appropriate guidance.

The Committee met with the internal audit in absence of the management.

External Audit

- The statutory auditors of the Company, A. F. Ferguson & Co., Chartered Accountants, have completed their audit assignment of the Company's financial statements and the statement of compliance with the Code of Corporate Governance for the year ended December 31, 2023 and shall retire on conclusion of 41st Annual General Meeting.
- The Audit Committee has reviewed and discussed audit observations with the external auditors. A meeting was also held with the external auditors in absence of the management.
- The external auditors have direct access to the Audit Committee and internal audit department, hereby ensuring the effectiveness, independence and objectivity of the audit process.
- The performance, cost and independence of the external auditors is reviewed annually by the Audit Committee. Being eligible for reappointment under the listing regulations, the Committee has recommended to the Board the reappointment of A. F. Ferguson and Co., Chartered Accountants for the year 2024. A resolution to this effect has been proposed at the forthcoming Annual General Meeting.



Self-Evaluation of Audit Committee

The Committee's evaluation was conducted internally using a bespoke process during the review period. Each Committee member performed a self-assessment in alignment with the Committee's terms of reference.

Performance of Audit Committee

The Committee views that it discharged its responsibilities as per its terms of reference. A separate mechanism is in place for annual evaluation of members of the Board of Directors and its Committees.

Farah Qureshi

Chairperson, Audit Committee

Report of the Human Resource & Remuneration Committee



Composition

The Human Resource & Remuneration Committee, as of March 03, 2024, comprised of one independent, two Non-Executive Directors and the CEO namely:

- Ms. Farah Qureshi Chairperson & Independent Director
- Mr. Marco Votta Non-Executive Director
- Malik Ehtisham Ikram Non-Executive Director
- Mr. Sakib Eltaff
 Chief Executive Officer

The Secretary of the Board functions as the Secretary to the Committee.

Terms of Reference

The terms of reference of the Committee are clearly defined in the Charter of the Committee,

salient features of which are stated below:

Salient Terms of Reference of the Committee are as follows:

- Recommend human resource management policies to the Board.
- Recommend to the Board the selection, evaluation, compensation (including retirement benefits) of CFO, Company Secretary and Head of Internal Audit.
- Recommend to the Board the selection, evaluation, compensation (including retirement benefits) and succession planning of the CEO.

- Consideration and approval on the recommendations of CEO on such matters for key management positions who report directly to CEO.
- Assess periodically the Board's performance and the performance of the Committees of the Board.

Meetings during 2023

One meeting of the Committee was held during the year as listing regulations requirement.

-Sd-

Farah Qureshi

Chairperson Human Resource and Remuneration Committee





Composition

The Technical Committee, as of March 03, 2024, comprised of one independent and six Non-Executive Directors namely:

- Mr. Shahid Shahbaz Toor Chairman & Independent Director
- Mr. Robert lan McAllister Non-Executive Director
- Mr. Matthieu Sejourné
 Non-Executive Director
- Mr. Vincent Delassagne Non-Executive Director
- Mr. Marco Votta
 Non-Executive Director
- Malik Ehtisham Ikram
 Non-Executive Director
- Mr. Dmitrii Bogatyrev
 Non-Executive Director

The Secretary of the Board functions as the Secretary to the Committee.

Terms of Reference of the Committee

- Technical Drawings Availability of Production Parts and Sub-Assemblies.
 - Technical Committee will review the data of available drawings for function parts only.
 - Technical Committee will ensure to make available the data and drawings of missing functional parts.
- Vendor's Evaluation & Validation.
 - Technical Committee will review the existing evaluation procedure of New Vendors.

- Periodic Quality Audits of existing vendors will be executed and Technical Committee will review.
- Cost Optimization of Existing Parts – Product Development/ Finance
 - Technical Committee will review Top 100 expensive parts cost estimation and optimization process.
 - Technical Committee
 will review and ensure
 regular costing updates of
 existing parts according to
 market situation.

- Inspection Facility Availability at AGTL Quality Assurance
 - Technical Committee will review the KPI's of Quality-in and Qualityout.
 - Technical Committee will review and suggest improvements in existing quality facility and skills.
- Customer Feedback & Warranty Claims – Sales / Quality Assurance.
 - Technical Committee will review Top 5 customer complaints and failed components.
 - Technical Committee will review the KPI of no. of complaints and warranty claims on periodic basis.
- Full Model Change / Major Model Change / Minor Model Change Projects.

- Technical Committee will review the product specifications, capacity requirement and price indication of model change projects before presenting to BOD.
- Technical Committee will review the progress of model change projects during planning, execution and closing phases.
- Projects (Vertical Integration / Cost Reduction / Capacity Enhancement / Power Generation / HSE / IT / Marketing & Sales)
 - Technical Committee will review the business case and / or cost feasibility of other above mentioned large-scale projects before presenting to BOD.
 - Technical Committee will review the progress of the large-scale projects during planning, execution and closing phases.

Meetings during 2023

The Technical Committee met six times during the year. The attendance of the members at these meetings is stated in the table on page 71 of the Annual Report. The Chief Executive Officer, Chief Financial Officer, and General Managers of plant, Quality Assurance and Supply Chain attended all meetings.

Performance of Audit Committee

The Committee views that it discharged its responsibilities as per its terms of reference. A separate mechanism is in place for annual evaluation of members of the Board of Directors and its Committees.

-54

Mr. Shahid Shahbaz Toor

Chairman, Technical Committee



Al-Ghazi Tractors Limited

Annual Report 2023 9

Risks and Opportunities

Rick

To achieve an informed understanding of our tolerance for risks when delivering our overall business plan, we must be mindful that the objective of risk management is not necessarily to eliminate risk but to ensure that the risks we do accept remain within a predetermined level of acceptability and control while pursuing value-enhancing opportunities. The ultimate goal of risk management within AGTL is to continually assess the control environment to prevent and build resilience against any internal or external shocks, both anticipated and unforeseen.

Within the automotive industry, uncertainties stem from various sources including changes in the economy, technology, government regulations, relative prices, and market dynamics.

Following are the major risks that may affect our business operations and mitigating strategies for controlling these risks.

	Financial Capital (External Source)			
Risk	Risk level/ Impact	Likelihood	Risk Description	Mitigation Strategy
Exchange Rate Fluctuation	High/High	High	It becomes challenging for the Company to compete in the market due to frequent fluctuation of PKR parity against USD.	The Company's product has around 92% local components, thus reducing the dependency on imported material and hence reducing negative consequences resulting from exchange rate fluctuations.
Working Capital Management	Moderate/ Moderate	Moderate	Any increase in raw material cost or increase in the volume of raw material stock or debts may limit the avenues for availability of sufficient working capital.	Management has addressed the risk of shortage of working capital by availing the sufficient credit lines from different banks in order to meet the short-term requirements of the Company.
Import Restrictions	High/High	High	It has become challenging for the company to ensure business continuity and fulfil production demand requirements due to import restrictions on tractor's parts. This is because of record low forex reserves in the country.	Management addresses the risk by escalating the importance of tractor industry and its contribution to agriculture at relevant forums including the central bank. Advocacy efforts being done for exemption of import restrictions for AGTL along with exploring various FOREX funding options including shareholder's funding support.

			Human Capital (Internal Source)	
Risk	Risk level/ Impact	Likelihood	Risk Description	Mitigation Strategy
High Employee Turnover	Moderate/ Moderate	Moderate	Key employees and workers may leave the Company causing a lack of a competent workforce.	The Company believes in the importance of having the right people with the requisite qualifications, skills and expertise to achieve its strategic business plans. The Company has in place comprehensive human resources policies and procedures for recruitment, compensation, staff development and management succession.





	Manufactured Capital (External Source)			
Risk	Risk level/ Impact	Likelihood	Risk Description	Mitigation Strategy
Information System Failure risk	Moderate	Moderate	Loss of Company data and theft of sensitive information	A comprehensive disaster recovery policy is in place and addresses the underlying risk. The Company maintains backup servers to recover data in case of any disaster. Further, the Company has a well-established disaster recovery plan and data backup to cope with any unwarranted event.
Natural Catastrophe	Moderate	Moderate	Becoming unable or constrained to continue the business	The Company recognizes that quick recovery and resumption of business operations after a disruption are critical to minimizing financial, operational and reputational impact. To mitigate these risks, the Company has in place a Business Continuity Plan, which complements its ERP framework.

Opportunities

Based on detailed analyses, we have identified various opportunities in the current economic landscape along with the strategy to maximize benefits from it:

			Opportunities	
Opportunity	Impact Area	Source	Opportunity Description	Strategy to Capitalize on Opportunity
High Horse Power Tractors	Manufactured Capital	Internal	The market contains significant potential for high-power tractors.	Under the transformation efforts, with alignment with CNHi, AGTL is currently conducting R&D efforts for the development of durable and superior high horse power tractors.
Modernization of the AGTL Plant	Manufactured Capital	External	Most modern and state-of-the-art machinery for the production of high-quality tractors.	Under the transformation efforts, AGTL with Kaizen Institute has launched a comprehensive plant modernization program at the facility in DG Khan. This will focus on quality management and modernization.
Diversification	Manufactured Capital	External	A potential market for lube oil and spare parts exists.	Under the transformation efforts, AGTL is currently conducting R&D efforts to enter into the spare parts market.
Efficiency at Workplace by Employees	Human Capital	External	Provide a congenial work environment where the employee feels motivated and works for the betterment of the Company.	Provide an effective environment without excessive work pressure. Continuous training and development of employees. Benefit aligned with efficient and effective work and team management.

98

Al-Ghazi Tractors Limited

Enterprise Risk Management (ERM)

At Al-Ghazi Tractors, we are committed to maintaining a robust and dynamic enterprise risk management (ERM) framework that safeguards our stakeholders' interests and enhances long-term value creation. Our ERM approach is designed to identify, assess, mitigate, and monitor risks across all facets of our operations, enabling us to navigate uncertainties effectively and seize opportunities for sustainable growth. This policy statement outlines our commitment to managing risks comprehensively and proactively.

- The purpose of our Enterprise Risk Management Policy is to:
 - Identify and prioritize key risks that may impact our strategic objectives, operations, financial performance, and reputation.

- Establish a structured framework for assessing and managing risks throughout the organization.
- Promote a culture of riskawareness and accountability at all levels.
- Enhance decision-making processes by integrating risk considerations into strategic planning and daily operations.
- Ensure compliance with applicable laws, regulations, and industry standards.
- The Board of Directors and senior management are responsible for providing oversight of the ERM framework and ensuring its alignment with the company's strategic goals. The Risk Management Function,

- comprised of key stakeholders from various functions, oversees the implementation and effectiveness of the ERM process and reports regularly to the Board and senior management on risk exposures, mitigation efforts, and emerging
- We employ a systematic approach to identify, evaluate, and prioritize risks across the organization. This includes both internal and external factors that may impact our business objectives. Risk assessments are conducted regularly, taking into account qualitative and quantitative factors, historical data, industry benchmarks, and expert insights. Key risk indicators (KRIs) are established to monitor risk trends and trigger timely responses.







Impact		Risk Management Actions	;
Significant	Considerable Management Required	Must manage and monitor risks	Extensive management essential
Moderate	Risks may be worth accepting with monitoring	Management effort worthwhile	Management effort required
Minor	Accept risks	Accept, but monitor risks	Manage and monitor risks
	Low	Medium	High
		Likelihood	



Appropriate mitigation strategies and controls are implemented to reduce the likelihood and impact of adverse events. Risk owners are assigned to each identified risk, responsible for implementing mitigation measures and monitoring risk indicators. Mitigation plans are reviewed periodically to ensure effectiveness and alignment with changing risk profiles.

- Ongoing monitoring and reporting are essential components of our ERM framework. Regular risk assessments, performance reviews, and scenario analyses are conducted to track the effectiveness of risk mitigation efforts and identify emerging risks. Comprehensive reports are provided to the Board, senior management, and relevant stakeholders to facilitate informed decision-making and transparency.
- We are committed to continuous improvement in our ERM practices to adapt to evolving business environments and emerging risks. Lessons learned from past experiences, industry trends, and stakeholder feedback are incorporated into our risk management processes to enhance resilience and agility.

At Al-Ghazi Tractors, we recognize that effective risk management is integral to achieving our strategic objectives and maintaining stakeholder trust. By embedding a robust ERM framework into our organizational culture and decision-making processes, we strive to proactively manage risks, seize opportunities, and create sustainable value for our shareholders, employees, customers, and communities.

Annual Report 2023 101



Excellent

Year 2023 in Review

Company Transformation



he ongoing increase in the world's population leads to a growing demand for agricultural products. This industry not only ensures food security for many nations but also supplies raw materials for various manufacturing sectors such as textiles. Moreover, it faces increasing pressure from regulators to adopt sustainable practices. Consequently, profit opportunities are shifting towards precision farming, data-driven solutions, connectivity, and autonomy. There is also a need for greater vertical integration, with some original equipment manufacturers (OEMs) creating platforms to capture future profit opportunities.

These global trends are also relevant to the tractor industry in Pakistan. With a steady 2% annual population growth, expected to reach 265 million by 2030, there will be changes in per capita consumption. The agricultural sector will expand to meet the rising demand. While the industry currently focuses on high-horsepower (HP) tractors for high yields, there is also growth potential for low HP tractors due to the limited financial resources of farmers with smaller land holdings.

For the company:

 Over the years, the company has maintained a strong position in the industry, particularly in the 55 to 75

HP segment. The evolving industry dynamics, influenced by major trends and specific socioeconomic conditions, present an opportunity for the company to increase its market share across all HP categories. This involves delivering superior products and services to customers in agriculture, commercial sectors, government, and other areas, while also maximizing shareholder value.

To achieve this, the company is undergoing a comprehensive transformation focused on innovation, improving its product lineup, and enhancing business operations.

Transformation Objectives and Benefits:

1. Objectives:

a. Innovating Product Portfolio:

- Collaborating with CNHi to enhance products across all segments and HP types through cutting-edge research and technical partnerships.
- Prioritizing innovations in hydraulic lift, transmission capabilities, engine performance, and aesthetics for enhanced customer experience.

b. Improving Sales Channels and **Customer Experience:**

 Partnering with dealers to enhance the overall customer experience, including one-stop facilities for purchasing tractors, spare parts, lubricants, and top-notch repair services.

c. Strengthening Core Supply Chain:

 Focusing on cost-effective delivery by ensuring quality throughout the supply chain, empowering vendors to provide quality products at optimal costs.



d. Modernizing Manufacturing Operations:

 Implementing a plant modernization program in DG Khan to meet growing production needs, focusing on total quality management, pull flow production, and process standardization.

e. Reimagining Organizational Structure:

 Undertaking organizational design projects to foster agility, clarify roles, empower employees, and create a motivating work environment.

f. Change Management:

 Executing a change readiness plan to ensure the transformation's success through engagement strategies, impactful communications, innovation, and alignment of people, processes, and systems.

2. Benefits:

- a. Engaged Customers
- b. Increased Market Share and Revenue Growth
- c. Enhanced Brand Image
- d. Improved Employee Experience



Annual Report 2023 10!

Information Technology



Project Falcon

I Ghazi Tractors Limited, one of Pakistan's largest agricultural equipment manufacturers, is currently in the second phase of a major digital transformation initiative with an investment of PKR 2 billion.

With the deployment of the world's premier manufacturing ERP solution, SAP S/4HANA, an integrated end to end visibility of the company's operations and data-driven strategic decision making will be enabled. In addition, the new ERP shall be

leveraged to achieve efficiencies in all aspects of the business.

The digital transformation at Al Ghazi Tractors Limited has currently entered the second year of a planned 4-year project aiming to utilize the latest technology effectively to maximize ROI and create value. The transformation project is being led by a dedicated Steering Committee which includes the Al-Futtaim Group Technology and Digital Platforms, local IT, Transformation and Strategy teams.

SAP Implementation

In today's times, technology and digitalization is essential for driving business sustainability and unlocking growth. Through datadriven decision making and performance management systems, Al Ghazi Tractors Limited continues to strive to deliver unprecedented levels of customer satisfaction as well as shareholder confidence. SAP S/4HANA will enable flexibility, responsiveness and resilience in adapting to evolving consumer demands and variable market

conditions. Advanced integrated technologies from SAP including AI, Data Analytics, IoT and Machine Learning will enable AI Ghazi Tractors Limited to streamline its adaptiveness and agility, making the way business is done easier, faster and better.

AGTL continues its journey to become a high-tech, customer-centric organization that strives to exceed the expectations of its customers and shareholders.

IT Infrastructure Revamp

With the adoption of modern ways of doing business, including

cloud-based and bandwidth intensive data storage and processing technologies, the need for a robust IT Infrastructure framework is paramount. Complete overhaul of our network and IT Infrastructure and implementation of state-ofthe-art equipment will enable adherence to the latest global compute, storage, networking, Cybersecurity and digital experience (DX) standards. AGTL is committed to ensuring that the technology on the ground can match our digital value creation vision.

Scope of the Project

The scope of the project includes
Finance and Controlling, Sales
and Distribution, Materials
Management, Customer Service,
Logistics, Quality Management,
Vehicle Management, Plant
Maintenance, Dealer Management,
Production Planning, Warehouse
Management and Human Capital
Management, covering all the
major operational and strategic
functions at Al Ghazi Tractors
Limited.



Human Resource Management (HRM)



AGTL is committed to attracting and retaining exceptional talent to drive business growth. To achieve this, we are enhancing our employer brand through a strong presence on social media and engaging employee initiatives.

We are currently refining our recruitment process to ensure it is best-in-class and have recently recruited professionals for key positions, focusing on individuals who are top performers in their respective fields. Our dedication to diversity and inclusivity ensures that we attract, retain, and develop high-potential employees without bias. Additionally, we offer a variety of job learning and mentoring opportunities to enhance the strengths and professional skills of our new appointees.

Performance Appraisals

In our commitment to continuous improvement, we constantly refine our performance appraisal

practices. This includes leveraging cutting-edge tools and techniques to ensure that all targets are in line with the corporate Balanced Scorecard (BSC). Regular briefings for employees and line managers underscore the importance of performance management, highlighting its direct impact on employee engagement and motivation. As part of our digital transformation journey, we are transitioning from a paper-based to a system-based module for performance appraisals, enhancing user experience and streamlining HR processes. This shift reflects our dedication to embracing technology to drive efficiency and effectiveness across our HR practices.

process to align with industry best

Succession Planning

As part of our Succession Planning strategy, AGTL has commenced internal recruitment to fill critical positions across all departments, ensuring organizational continuity

and a sustainable talent pipeline for critical roles. We are also developing Individual Development Plans (IDPs) for successors, tailored to their short, mid-term, or long-term readiness levels. This effort is part of our strong focus on developing key talent with leadership skills to take on more complex and growthoriented roles in the future. We maintain a culture of succession planning by making persistent efforts to develop a professional team and short- and longterm succession plans for all critical positions. During the period under review, a rigorous succession planning exercise was conducted to identify potential performers for leadership roles, contributing to organizational growth. Regular training programs, skill enhancement workshops, and management courses were arranged to prepare successors for higher responsibilities, ensuring the sustainability of business operations in the long run.

Harassment

AGTL has a comprehensive harassment policy in place, aligning with the Protection Against Harassment of Women at Workplace Act 2010, ensuring a safe and respectful work environment for all employees. We are committed to upholding ethical standards and promoting diversity and inclusion within our organization. It's noteworthy that no instances of harassment were reported in 2023, reflecting our commitment to maintaining a harassment-free workplace. We continuously strive to create a culture where all employees feel valued, respected, and supported.

HR Initiatives

AGTL Values Awards

In 2023, the AGTL Values Awards recognized 15 exceptional individuals for their unwavering commitment to excellence and embodiment of our core values. In recognition of their efforts, certificates and a cash reward of AED 300 in Pakistani Rupees were presented by the CEO and Functional Heads.





Sports Festival at DGK Plant

The Sports Festival at DGK Plant in mid-February showcased athleticism, teamwork, and employee engagement, featuring the "Ghazi Got Talent" segment for employees to flaunt their skills. CEO Sakib Eltaaf, alongside distinguished guests Mr. Robert McAllister and Mr. Ehtisham Malik from Al Futtaim, joined Heads of Departments and the enthusiastic DG Khan plant workforce, fostering camaraderie.



Prioritizing safety, AGTL conducted a First Aid and Fire Fighting Refresher training session at DGK Plant, with 62 employees and family members participating, reinforcing our commitment to a safer workplace.









Birthday Bashes for Employees

AGTL's HR and Admin team spread joy by celebrating quarterly birthday bashes for employees across all locations.

HR Initiatives

New Corporate Office Inaugurations

The inauguration of AGTL's Lahore Corporate Office at Askari Corporate Towers on June 6th, 2023, was graced by Chairman BOD Mr. Robert McAllister and Director Mr. Malik Ehtisham, marking a significant milestone for the company.



Long Service Award

The Long Service Award and Training Certificates
Distribution Ceremony at DGK Plant AGTL honored
employees' dedication. Muhammad Ali and Ejaz Ahmad
were recognized for 10 years of service.



Collaborating with UCP Lahore, AGTL prioritized skill development through a two-day training on "Material Testing and Heat Treatment," attended by 21 employees.



Independence Day

AGTL celebrated Independence Day across all locations with traditional fervor and patriotism. Events included flag-raising ceremonies, recitation of the national anthem and dua, and cake cutting. Additionally, a quiz competition on Pakistan's history and a Milli-Naghma competition were held, with chocolates distributed to the winners.






AGTL's CSR initiative conducted mock interviews on March 30, 2023 at Lahore School of Economics, aiming to enhance employer branding and support student readiness.





Allama Iqbal's Day AGTL commemorates Allama Iqbal's

Allama Iqbal's contributions on November 8th, 2023, with employees inscribing his poetry on flip charts.



Al Ghazi Palat De Baazi" Training Session

The "Al Ghazi Palat De Baazi" training session January 18th, 2024 emphasized customer engagement and teamwork, receiving positive feedback for fostering growth mindset and sales skills.



Technical Training Program at the DGK plant, in collaboration with our manufacturing and aftersales teams focused on providing essential skills in utilizing standard tools and practices for troubleshooting, including Hydraulics Lift Control (HLC) and Periodic Maintenance







Established a Technical Training Center at the DGK

AGTL and factory management established a technical training center at the DGK plant, enhancing skills for our technical team. Initially focusing on assembling tractor subcomponents, future plans include expanding to cater to the training needs of plant and aftersales staff with paint booths, welding booths, and workbenches.



HR Initiatives

Annual Dinner





Gold Pin Award To recognize high performers

Communication **Skills Training**





Iftaar Dinner 2023

Marketing & Sales Initiatives

Annual Sales Conference 2023

The AGTL Annual Sales Conference convened at PC Hotel Lahore on July 7th, 2023, with the active participation of all 72 dealers from across Pakistan. The event commenced with a warm welcome from Mr. Muhammad Afzal, GM Commercial, setting the tone for the proceedings. A video message from the Chairman of the Board, Mr. Robert McAllister, further enriched the gathering with strategic insights.


Throughout the conference, AGTL's top management acknowledged and commended the dedication and efforts of our esteemed business partners in fortifying our market presence. Mr. Muhammad Afzal, in his comprehensive analysis, delved into the intricacies of our sales accomplishments, providing valuable insights.

CEO Mr. Javed Iqbal shared profound reflections on our notable achievements, prevailing challenges, and forthcoming initiatives aimed at enhancing business prospects and solidifying AGTL's market standing. His vision outlined key projects poised to elevate our market share and seize emerging opportunities.

The grand finale of the event was marked by a captivating live Qawali performance, delighting all attendees with its cultural resonance and melodious charm. The festivities culminated in a sumptuous Grand Dinner, fostering bonds and leaving a lasting impression of camaraderie and shared success.

Summary

The AGTL Annual Sales Conference held at PC Hotel Lahore on July 7th, 2023, brought together all 72 dealers nationwide. GM Commercial, Mr. Muhammad Afzal, and Chairman of the Board, Mr. Robert McAllister, set the tone with inspiring messages. Throughout, AGTL management praised partners' contributions, while Mr. Afzal and CEO Mr. Javed Iqbal highlighted sales achievements and future strategies. The event concluded with a lively Qawali performance and a grand dinner, reinforcing bonds and success.











114 Al-Ghazi Tractors Limited Annual Report 2023

Marketing & Sales Initiatives

Expo Center Exhibition

Al Ghazi Tractors Ltd. proudly presented their portfolio at the 2nd Engineering & Health Care Show organized by TDAP on February 23rd, 24th, and 25th, 2023. This event garnered significant attention, attracting over 400 foreign delegates and 2000 visitors, including dignitaries from major countries and African nations. AGTL participation, highlighted by informative presentations and engaging interactions, contributed to bolstering Pakistan's export market expertise.











Bankers Engagement Activity

Throughout 2023, Al Ghazi Tractors engaged in multiple activities to familiarize bankers with AGTL products and unique selling points (USPs). One standout event was the Product Awareness & Networking Session held at PC Hotel Lahore, which saw participation from Agri Heads and their regional teams representing esteemed financial institutions such as BOP, MCB, NBP, Bank Al-Falah, Faysal Bank & Bank Al Habib. This interactive session, attended by over 50 banking professionals, featured presentations on AGTL product features followed by a Q&A session.











Farmers Engagement Activity

Engaging with farmers is essential for educating them about AGTL products, services, and government financing schemes. These ongoing activities are conducted year-round to empower progressive farmers with knowledge and support.















Flood Relief Activity

AGTL stands in solidarity with the flood victims, offering vital assistance in the form of Relief Kits. These kits comprise of essential items such as rice, flour, pulses, ghee, sugar, clothing, and blankets. AGTL distributed approximately 2,175 Relief Kits to flood-affected individuals across 10 different cities. This operation was executed seamlessly, with distribution taking place at respective dealerships and in the most severely affected villages.











CEO's Message on Sustainability Report







am pleased to present the company's comprehensive Sustainability Report, which underscores our unwavering commitment to sustainability throughout 2023. This report serves as a testament to our dedication to responsible business practices, highlighting sustainability as a cornerstone of our corporate strategy. We remain steadfast in our efforts to optimize growth, preserve the environment, and enhance stakeholder value, reflecting our commitment to longterm sustainable development.

Despite the challenging economic landscape in Pakistan, marked by political turmoil and economic uncertainties, our dedication to sustainability remained steadfast. We have made significant strides in reducing carbon emissions and implementing sustainable

business practices, showcasing our proactive stance on environmental responsibility.

The company's enduring commitment to sustainable business practices has evolved significantly, highlighting our unwavering dedication to resource efficiency and sustainable growth for all stakeholders. Our sustainability strategy is comprehensive, encompassing environmental, social, and economic impacts across our operations.

The company actively considers social, environmental, and ethical factors within the broader business context. We are steadfast in our commitment to serving the best interests of all stakeholders, particularly the community and workforce at our Dera Ghazi Khan

plant, which is integral to our customer and employee base.

Throughout the year, we remained dedicated and implemented several processes aimed at energy conservation, reuse, recycling, environmental conservation, tree planting, and fuel efficiency.

I would like to express my sincere gratitude to our shareholders, AI-Futtaim LLC and CNH Industrial, for their unwavering support and dedication throughout our journey toward sustainable development for all stakeholders.





Sakib Eltaff

Chief Executive Officer

Annual Report 2023 121

Sustainability Highlights





Health, Safety, & Environment (HSE) Initiatives

ealth, Safety, Security, and Environment (HSSE) are paramount considerations at Al Ghazi Tractors. We are committed to ensuring the well-being of our employees, contractors, visitors, and the communities in which we operate. Our HSSE policies are designed to proactively manage risks, prevent incidents, and promote a culture of safety and environmental stewardship.

At our company, we prioritize the health of our workforce. We provide regular health and wellness programs, access to medical facilities, ergonomic assessments, and mental health support. We are dedicated to promoting a healthy and safe work environment for all employees.

Safety is a core value at our company. We have stringent safety protocols in place to protect our employees from workplace hazards. Regular safety training, hazard identification programs, incident reporting mechanisms, and emergency response procedures are all integral parts of our safety culture. Our goal is to have zero incidents and injuries in the workplace.

Security is a top priority to safeguard our employees, facilities, and assets. We have robust security measures in place to prevent unauthorized access, theft, vandalism, and other security threats. By ensuring a secure working environment, we aim to provide peace of mind to our employees and stakeholders.

Environmental responsibility is central to our business practices. We are committed to minimizing our environmental impact through

sustainable operations, waste reduction programs, energy efficiency initiatives, and pollution prevention measures. We strive to comply with all environmental regulations and standards to protect the environment for future generations.

Our HSSE performance is regularly monitored, assessed, and reported to ensure transparency and accountability. We conduct internal and external audits, performance evaluations, and continuous improvement initiatives to enhance our HSSE practices. We encourage open communication, feedback, and collaboration to promote a positive HSSE culture across our organization.

In conclusion, Al Ghazi Tractors management is dedicated to upholding the highest standards of HSSE to ensure the well-being of our people and the protection of the environment. We remain





committed to promoting a culture of safety, security, and environmental stewardship in all aspects of our operations.



Dengue Awareness at DGK

The HSSE, HR, and Admin teams collaborated for a dengue awareness drive at DGK plant, emphasizing employee well-being through pamphlets and rallies.









Annual Report 2023

Analysis of Financial and Non-Financial Performance

GTL believes in the achievement of business objectives through both financial and non-financial factors. From financial indicators like Sales revenue, net profit, gearing, liquidity, etc. to non-financial indicators like brand image, customer centricity, shareholders satisfaction, and human resource development, the Company focuses on all the aspects to maintain sustainable growth and to timely identify key focus areas for remedial actions and growth.

Budgets are set for both financial and non-financial factors and performance is assessed accordingly. Overall, most of the targets set by the Company were achieved.

Financial Indicators

Actual Results

In 2023, the Tractor industry faced significant challenges due to a convergence of severe rupee devaluation, all time high inflation, political instability, and government-imposed restrictions on imported parts. These factors led to unprecedented increases in material costs and disruptions in parts procurement. Additionally, Government had imposed additional super tax on current and prior year profit which has impacted the profitability of the company.

Despite the formidable challenges, AGTL's secured to sale an impressive 15,420 tractors, showcasing the company's resilience and determination. Building on the solid foundation of selling 19,929 tractors in 2022, AGTL continued to make strides forward, even amidst adverse market conditions. Securing



a market share of 36%, AGTL demonstrated its unwavering commitment to excellence and its ability to adapt and thrive. This achievement not only highlights AGTL's strength but also its potential for continued growth and success, poised to seize opportunities and overcome obstacles in the everevolving market landscape."

The summarized operating performance of the Company for the current year as compared to last year is as follows:

	2023	2022
	Rupe	es '000
Sales	34,543,545	28,201,812
Gross Profit	6,423,068	5,061,446
Profit before taxation	4,687,092	3,795,949
Taxation	(2,075,320)	(1,639,905)
Profit after tax	2,611,772	2,156,044

The summarized operating performance of the Company for the current year as compared to last year is as follows:

	Units	
	2023	2022
Sales	15,420	19,929
Production	14,317	21,216

Methods and Assumptions in Compiling Indicators

The Company has identified indicators that effectively reflect the Company's performance and profitability. The Company analyzes market positioning, competitors, and general market conditions while compiling key indicators. Sales are monitored on daily basis through various management reports and future lines of action are decided accordingly. Gross profit, expenses, profit after tax, and EPS are monitored on monthly basis to gauge performance. For management reporting purposes, the Company has developed a mix of systems based on ERP and dashboard reports to compute various KPIs. An effective financial reporting system coupled with various management reports and a three-layer review system enables AGTL to report accurate, complete, and reviewed information to all its stakeholders.

Non-Financial Indicators

Objective	Monitoring
Manufactured Capital	
Product Development	Research and Development projects undertaken in collaboration with CNHi to enable production of high-quality tractors bearing low cost.
Increase in Market Share	Aggressive marketing strategies resulting in increased market share Operational Efficiency and Effectiveness Continuous commitment to operational effectiveness through monitoring of production efficiency ratios and minimal production losses.
Operational Efficiency and Effectiveness	Continuous commitment to operational effectiveness through monitoring of production efficiency ratios and minimal production losses.
Economize on Cost – Eliminating Redundancies	Optimum utilization of resources resulting in elimination of redundant costs.
Human Capital	
Health, Safety and Environment	Effective system of horticulture and annual plantation project results in better environment for the employees.
Training and Education	Continuous training of employees and workers. Monitoring training need analysis with special focus on safety at work.
Relationship Capital	
Supplier relationship	Timely payment to vendors to enhance vendor confidence and reliance.
Customer relationship	Providing exquisite after sales services and support services to enhance customer loyalty and trust worthiness.



Key Operating & Financial Data

	2023	2022	2021	2020	2019	2018
Quantitative Data						
Units:						
Sales	15,420	19,929	18,156	12,142	15,719	23,933
Production	14,317	21,216	17,120	12,654	15,400	24,823

	Rupees '000							
Profitability								
Revenue	34,543,545	28,201,812	20,578,906	11,935,172	13,992,388	19,372,522		
Gross profit	6,423,068	5,061,446	4,721,228	2,766,012	2,544,716	4,665,484		
Depreciation	187,794	120,952	84,846	81,512	80,836	70,061		
Operating Profit (before investment income)	4,242,843	3,688,799	4,078,670	1,887,289	1,330,943	3,705,802		
Investment income	444,249	107,150	91,060	40,618	17,581	29,033		
Profit before taxation	4,687,092	3,795,949	4,169,730	1,927,907	1,348,524	3,734,835		
Income tax expense	2,075,320	1,639,905	1,211,868	578,250	370,872	1,282,321		
Profit for the year	2,611,772	2,156,044	2,957,862	1,349,657	977,652	2,452,514		
Earnings before investment income,								
tax and depreciation (EBITDA)	4,430,637	3,809,751	4,163,516	1,968,801	1,411,779	3,775,863		
Manpower Cost - Direct	680,089	515,339	397,871	302,194	345,368	375,240		
Manpower Cost - Indirect	596,291	356,872	263,703	283,646	287,773	303,572		
Total Manpower Cost	1,276,380	872,211	661,574	585,840	633,141	678,812		
Financial position								
Fixed assets	1,608,167	1,331,267	1,108,805	1,066,974	1,068,382	828,804		
Other non-current assets	16,919	20,473	11,334	4,941	4,757	4,696		
Employee benefit prepayments	32,039		8,481	36,197		-		
Deferred tax asset	129,972	101,819	85,553	111,756	87,090	_		
	1,787,097	1,453,559	1,214,173	1,219,868	1,160,229	833,500		
Current assets	12,442,536	10,827,170	8,275,942	3,963,576	4,315,154	5,951,957		
Current liabilities	8,299,836	8,990,546	5,467,934	2,849,239	4,442,078	5,299,961		
Net working capital	4,142,700	1,836,624	2,808,008	1,114,337	(126,924)	651,996		
Less: Non-current liabilities	149,572	158,098	48,914	46,083	129,588	116,099		
Capital employed	5,780,225	3,132,085	3,973,267	2,288,122	903,717	1,369,397		
Represented by:								
Share capital	289,821	289,821	289,821	289,821	289,821	289,821		
Reserves	_	-	-	1,049,000	-	_		
Unappropriated profit	5,490,404	2,842,264	3,683,446	949,301	613,896	1,079,576		
	5,780,225	3,132,085	3,973,267	2,288,122	903,717	1,369,397		
Cook Floure								
Cash Flows	2.054.200	// 270 (24)	/ (20 / 00	2 425 202	1 026 700	/1 1FF CO2\		
Operating activities	3,051,290	(4,270,631)	4,630,496	2,125,302	1,936,798	(1,155,682)		
Investing activities	(11,685)	(162,817)	(34,067)	(38,909)	(303,716)	(151,004)		
Financing activities	(1,234,748)	2,353,917	(1,240,189)	(4,708)	(1,393,589)	(3,713,121)		

Analysis of Financial Ratios

	2023	2022	2021	2020	2019	2018
Analysis of Financial Ratios						
Profitability Ratios						
Gross profit ratio	18.59%	17.60%	22.94%	23.18%	18.19%	24.08%
Pre-tax profit ratio	13.57%	13.46%	20.26%	16.15%	9.64%	19.28%
Net profit to Sales	7.56%	7.65%	14.37%	11.31%	6.99%	12.66%
EBITDA margin to sales	12.83%	13.51%	20.23%	16.50%	10.09%	19.49%
Operating Leverage ratio	0.72	-0.23	1.54	-2.68	2.25	-6.31
Return on asset	18.35%	17.56%	31.17%	26.04%	17.86%	36.14%
Return on Equity / Capital employed	45.18%	68.84%	74.44%	58.99%	108.18%	179.09%
Liquidity Ratios	4.50	4.20	4 = 4	4.20	0.07	4.45
Current Ratio	1.50	1.20	1.51	1.39	0.97	1.12
Quick Ratio	0.77	0.62	0.99	0.69	0.34	0.46
Cash to current liabilities	0.21	0.08	0.37	0.08	0.04	0.06
Activity / Turnover Ratios						
Inventory turnover ratio	4.96	5.71	6.50	3.83	3.64	5.05
Receivables turnover ratio	427.00	339.00	9,455.00	2,480.00	423.00	565.00
Creditors turnover ratio	29.00	16.00	18.00	28.00	26.00	22.00
Fixed assets turnover ratio	21.48	21.18	18.56	11.19	13.10	23.37
Total assets turnover ratio	2.43	2.30	2.17	2.30	2.56	2.86
Operating Cycle						
No. of days in inventory	74	64	56	95	100	72
No. of days in receivables	1	1	0	0	1	1
No. of days in payables	13	22	21	13	14	<u>'</u> 17
Operating Cycle	62	43	36	83	87	56
Capital Structure Ratios						
Financial leverage ratio	0.31	0.38	0.39	0.75	0.88	0.44
Weighted average cost of debt	3.84%	3.84%	0.00%	0.00%	10.87%	3.10%
Debt to equity ratio (As per book value)	1.18	1.18	0.00	0.08	4.02	2.90
Debt to equity ratio (As per market value)	0.17	0.17	0.00	0.00	0.00	0.12
Interest cover ratio	6.72	0.54	477.32	14.22	4.38	30.74
Investment / Market ratios						
Pre-Tax earning per share (Basic and diluted) - Rs	80.86	65.49	71.94	33.26	23.26	64.43
Post-Tax earning per share (Basic and diluted) - Rs	45.06	37.20	51.03	23.28	16.87	42.31
Price earnings ratio	8.12	8.55	6.60	15.95	21.79	12.90
Dividend yield ratio	0.00%	0.00%	15.14%	5.76%	4.08%	7.14%
Dividend ratio	-	-	6.60	17.37	24.50	14.00
Dividend payout ratio	0.00%	0.00%	100.00%	91.86%	88.93%	92.17%
Dividend cover	-	_	1.00	1.09	1.12	1.08
Dividend per share						
- Cash	-	-	51.03	21.39	15.00	39.00
- Bonus	-					
Dividend payout - Rs ' 000	-	_	2,957,862	1,239,854	869,463	2,260,604
Cash dividend - %	0%	0%	1021%	428%	300%	780%
Market value per share - Rs						
- Closing	366.0	318.0	337.0	371.5	367.5	546.00
- High	462.4	470.0	408.0	418.8	564.0	775.31
- Low	247.5	315.0	320.1	210.2	232.0	490.04
Market capitalisation - Rs Million	21,215	18,433	19,534	21,531	21,302	31,648
Breakup value per share - Rs	99.72	54.03	68.55	39.47	15.59	23.62
Market price to break up value	3.67	5.89	4.92	9.41	23.57	23.11
Earning Yield (%)	12.31%	11.70%	15.14%	6.27%	4.59%	7.75%

131

Analysis of Financial Ratios



Comments on Ratios

Profitability Ratios:

The company's profitability ratios for the year 2023 indicate a solid performance. The gross profit ratio stands at 18.59%, demonstrating efficient management of production costs. The pre-tax profit ratio is strong at 13.57%, indicating robust operational efficiency and effective cost management strategies. The net profit to sales ratio is at 7.56%, showcasing the company's ability to convert sales revenue into net income. Additionally, the EBITDA margin to sales ratio is healthy at 12.83%, reflecting strong earnings before interest, taxes, depreciation, and amortization relative to sales. The return on assets and return on equity/capital employed ratios are impressive, standing at 18.35% and 45.18%, respectively, indicating efficient utilization of assets and shareholder equity to generate profits.

Liquidity and Turnover Ratios:

The company's liquidity ratios for 2023 depict a healthy financial position. The current ratio of 1.50

and quick ratio of 0.77 indicate that the company possesses adequate current assets to cover its short-term liabilities. However, the cash to current liabilities ratio is relatively low at 0.21, suggesting that the company may need to improve its cash position to meet immediate obligations. In terms of turnover ratios, the inventory turnover ratio, receivables turnover ratio, and creditors turnover ratio indicate efficient management of inventory, receivables, and payables, respectively. The fixed assets turnover ratio and total assets turnover ratio also reflect efficient utilization of assets to generate sales revenue.

Market Ratios:

The market ratios for the company in 2023 exhibit mixed results. The pre-tax earnings per share (EPS) and post-tax EPS are commendable at Rs 80.86 and Rs 45.06, respectively, indicating strong earnings potential for shareholders. However, the price-earnings ratio is relatively low at 8.12, suggesting that the stock may be undervalued relative to its earnings. The absence of dividend yield and dividend payout ratios suggests that the company did not distribute dividends during the period. The market value per share indicates volatility in the stock price throughout the year, with a high of Rs 462.4 and a low of Rs 247.5. The market capitalization stands at Rs 21,215 million, reflecting the total market value of the company's outstanding shares.

Operating Cycle:

The operating cycle analysis for the year 2023 provides insights into the efficiency of the company's operational processes. The number of days in inventory, which stands

at 74 days, indicates the average number of days it takes for the company to convert its inventory into sales. A lower value for this metric suggests better inventory management and faster turnover of goods, potentially leading to improved liquidity and profitability.

The remarkably low number of days in receivables, at just 1 day, reflects the company's efficient collection of accounts receivable, indicating prompt payment from customers. This efficiency contributes to a shorter cash conversion cycle and ensures that funds are readily available for the company's operations.

Capital Structure Ratios:

The company's capital structure ratios highlight a conservative financial approach. The financial leverage ratio of 0.31 indicates a low level of financial leverage, suggesting that the company relies more on equity financing than debt. The weighted average cost of debt is reasonable at 3.84%, indicating the cost of debt on minimal side. The debt to equity ratio is moderate at 1.18 based on book value and significantly lower at 0.17 based on market value, indicating a healthy balance between debt and equity financing. The interest cover ratio of 6.72 suggests that the company can comfortably meet its interest obligations with its earnings.

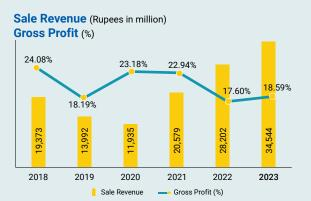
In conclusion, the company's financial analysis for 2023 reflects strong profitability, liquidity, and turnover, coupled with a conservative capital structure. However, there may be opportunities to enhance market valuation through improved earnings multiples and dividend distributions.

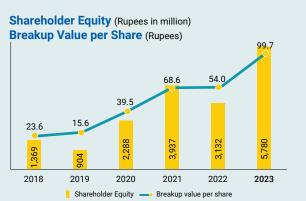


Annual Report 2023 133

Graphical Analysis

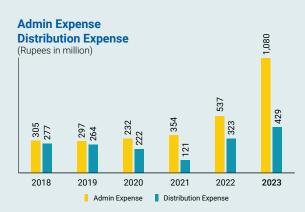


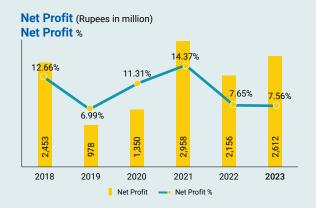


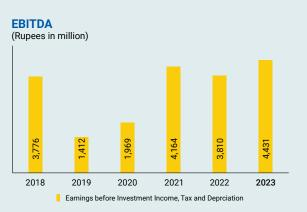




















Six Years Horizontal Analysis

										Incr	ease / (decrease)	from preceeding	year in Rs 000
	2023	2022	2021 (Rupe	2020 s '000)	2019	2018		2023	2022	2021 (Rup	2020 ees '000)	2019	2018
BALANCE SHEET							BALANCE SHEET						
Fixed assets	1,608,167	1,331,267	1,108,805	1,066,974	1,068,382	828,804	Fixed assets	276,900	222,462	41,831	(1,408)	239,578	114,072
Long-term investments	-	_	-	-	_	-	Long-term investments	-	-	-	-	-	-
Long-term loans and deposits	16,919	20,473	11,334	4,941	4,757	4,696	Long-term loans and deposits	(3,553)	9,139	6,393	184	61	36
Employee benefit prepayments	32,039	-	8,481	36,197	_	_	Employee benefit prepayments	32,039	(8,481)	(27,716)	36,197	_	-
Deferred tax asset	129,972	101,819	85,553	111,756	87,090	-	Deferred tax asset	28,153	16,266	(26,203)	24,666	87,090	-
Inventories	6,084,499	5,263,574	2,875,085	2,004,517	2,786,893	3,507,588	Inventories	820,925	2,388,489	870,568	(782,376)	(720,695)	1,186,424
Trade receivables	-	161,820	4,651	=	9,624	56,606	Trade receivables	(161,820)	157,169	4,651	(9,624)	(46,982)	44,583
Loan and advances	95,715	91,105	147,874	86,561	93,216	132,337	Loan and advances	4,610	(56,769)	61,313	(6,655)	(39,121)	(69,351)
Trade deposits and short-term prepayments	324,848	372,903	114,772	24,925	7,398	43,305	Trade deposits and short-term prepayments	(48,055)	258,131	89,847	17,527	(35,907)	31,434
Interest accrued	3,371	1,550	1,396	197	-	1	Interest accrued	1,821	154	1,199	197	(1)	(946)
Other receivables	201	4,833	8,283	8,225	108,134	12,964	Other receivables	(4,632)	(3,450)	58	(99,909)	95,170	992
Taxation - payments less provision	-	-	142,313	157,786	347,462	108,040	Taxation - payments less provision	-	(142,313)	(15,473)	(189,676)	239,422	67,965
Refunds due from the Government	4,210,453	4,203,395	2,983,446	1,450,847	773,334	1,797,206	Refunds due from the Government	7,058	1,219,949	1,532,599	677,513	(1,023,872)	575,518
Other financial assets		-	-	-	-	-	Other financial assets		-	-	-	-	-
Cash and bank balances	1,723,449	727,990	1,998,122	230,518	189,093	293,910	Cash and bank balances	995,459	(1,270,132)	1,767,604	41,425	(104,817)	(1,046,601)
Total assets	14,229,633	12,280,729	9,490,115	5,183,444	5,475,383	6,785,457	Total assets	1,948,904	2,790,614	4,306,671	(291,939)	(1,310,074)	904,126
								(((
Current liabilities	8,299,836	8,990,546	5,467,934	2,849,239	4,442,078	5,299,961	Current liabilities	(690,710)	3,522,612	2,618,695	(1,592,839)	(857,883)	1,629,706
Non-current liabilities	149,572	158,098	48,914	46,083	129,588	116,099	Non-current liabilities	(8,526)	109,184	2,831	(83,505)	13,489	30,839
Total liabilities	8,449,408	9,148,644	5,516,848	2,895,322	4,571,666	5,416,060	Total liabilities	(699,236)	3,631,796	2,621,526	(1,676,344)	(844,394)	1,660,545
Capital employed	5,780,225	3,132,085	3,973,267	2,288,122	903,717	1,369,397	Capital employed	2,648,140	(841,182)	1,685,145	1,384,405	(465,680)	(756,419)
Share capital	289,821	289,821	289,821	289,821	289,821	289,821	Chara capital						
Reserves	5,490,404	2,842,264	3,683,446	1,998,301	613,896	1,079,576	Share capital Reserves	2,648,140	- (841,182)	- 1,685,145	- 1,384,405	- (465,680)	- (756,419)
													-
Capital employed	5,780,225	3,132,085	3,973,267	2,288,122	903,717	1,369,397	Capital employed	2,648,140	(841,182)	1,685,145	1,384,405	(465,680)	(756,419)
PROFIT AND LOSS ACCOUNT							PROFIT AND LOSS ACCOUNT						
Revenue	34,543,545	28,201,812	20,578,906	11,935,172	13,992,388	19,372,522	Revenue	6,341,733	7,622,906	8,643,734	(2,057,216)	(5,380,134)	501,074
Cost of sales	28,120,477	23,140,366	15,857,678	9,164,670	11,447,672	14,707,038	Cost of sales	4,980,111	7,282,688	6,693,008	(2,283,002)	(3,259,366)	1,095,328
Gross profit	6,423,068	5,061,446	4,721,228	2,770,502	2,544,716	4,665,484	Gross profit	1,361,622	340,218	1,950,726	225,786	(2,120,768)	(594,254)
Distribution expenses	429,463	322,944	120,631	221,904	263,946	276,950	Distribution expenses	106,519	202,313	(101,273)	(42,042)	(13,004)	36,120
Administrative expenses	1,080,390	536,715	353,849	322,675	296,763	305,425	Administrative expenses	543,675	182,866	31,174	25,912	(8,662)	67,627
rammstrative expenses	4,913,215	4,102,618	4,246,748	2,225,923	1,984,007	4,083,109	Administrative expenses	810,597	(144,130)	2,020,825	241,916	(2,099,102)	(698,001)
eu .							Out .				(2.52-)		(00.474)
Other income	560,091	184,613	146,057	58,798	61,423	61,902	Other income	375,478	38,556	87,259	(2,625)	(479)	(82,174)
Other operating expenses	429,812	345,416	214,321	211,025	298,443	284,608	Other operating expenses	84,396	131,095	3,296	(87,418)	13,835	(54,636)
	5,043,494	3,941,815	4,178,484	2,073,696	1,746,987	3,860,403		1,101,679	(236,669)	2,104,788	326,709	(2,113,416)	(725,539)
Finance cost	356,402	245,035	8,754	145,789	398,463	125,568	Finance cost	111,367	236,281	(137,035)	(252,674)	272,895	124,639
Profit before taxation	4,687,092	3,795,949	4,169,730	1,927,907	1,348,524	3,734,835	Profit before taxation	891,143	(373,781)	2,241,823	579,383	(2,386,311)	(850,178)
Income tax expense	2,075,320	1,639,905	1,211,868	578,250	370,872	1,282,321	Income tax expense	435,415	428,037	633,618	207,378	(911,449)	(179,572)
Profit for the year	2,611,772	2,156,044	2,957,862	1,349,657	977,652	2,452,514	Profit for the year	455,728	(801,818)	1,608,205	372,005	(1,474,862)	(670,606)
Tone for the year	2,011,772	2,130,044	2,001,002	וכטופרכוו	211,022	2,732,J 14	Frontion the year	455,720	(001,010)	1,000,200	ع، ک _ا رات	(1,77,7,002)	(0,000)

Six Years Vertical Analysis

								Increase / (decrease) from preceeding year					year in Rs 000
	2023 (Rupees '000)	2023 %age	2022 (Rupees '000)	2022 %age	2021 (Rupees '000)	2021 %age		2020 (Rupees '000)	2020 %age	2019 (Rupees '000)	2019 %age	2018 (Rupees '000)	2018 %age
BALANCE SHEET							BALANCE SHEET						
Fixed assets	1,608,167	27.82%	1,331,267	42.50%	1,108,805	27.91%	Fixed assets	1,066,974	46.63%	1,068,382	118.22%	828,804	60.52%
Long-term investments	-	0.00%	-	0.00%	-	0.00%	Long-term investments	-	0.00%	-	-	-	-
Long-term loans and deposits	16,919	0.29%	20,473	0.65%	11,334	0.29%	Long-term loans and deposits	4,941	0.22%	4,757	0.53%	4,696	0.34%
Employee benefit prepayments	32,039	0.55%	_	0.00%	8,481	0.21%	Employee benefit prepayments	36,197	1.58%	-	-	-	-
Deferred tax asset	129,972	2.25%	101,819	3.25%	85,553	2.15%	Deferred tax asset	111,756	4.88%	87,090	9.64%	-	-
Inventories	6,084,499	105.26%	5,263,574	168.05%	2,875,085	72.36%	Inventories	2,004,517	87.61%	2,786,893	308.38%	3,507,588	256.14%
Trade receivables	-	0.00%	161,820	5.17%	4,651	0.12%	Trade receivables	-	0.00%	9,624	1.06%	56,606	4.13%
Loan and advances	95,715	1.66%	91,105	2.91%	147,874	3.72%	Loan and advances	86,561	3.78%	93,216	10.31%	132,337	9.66%
Trade deposits and short-term prepayments	324,848	5.62%	372,903	11.91%	114,772	2.89%	Trade deposits and short-term prepayments	24,925	1.09%	7,398	0.82%	43,305	3.16%
Interest accrued	3,371	0.06%	1,550	0.05%	1,396	0.04%	Interest accrued	197	0.01%	-	0.00%	1	0.00%
Other receivables	201	0.00%	4,833	0.15%	8,283	0.21%	Other receivables	8,225	0.36%	108,134	11.97%	12,964	0.95%
Taxation - payments less provision	-	0.00%	-	0.00%	142,313	3.58%	Taxation - payments less provision	157,786	6.90%	347,462	38.45%	108,040	7.89%
Refunds due from the Government	4,210,453	72.84%	4,203,395	134.20%	2,983,446	75.09%	Refunds due from the Government	1,450,847	63.41%	773,334	85.57%	1,797,206	131.24%
Other financial assets	-	0.00%	-	0.00%	-	0.00%	Other financial assets	-	0.00%	-	0.00%	-	0.00%
Cash and bank balances	1,723,449	29.82%	727,990	23.24%	1,998,122	50.29%	Cash and bank balances	230,518	10.07%	189,093	20.92%	293,910	21.46%
Total assets	14,229,633	246.18%	12,280,729	392.09%	9,490,115	238.85%	Total assets	5,183,444	226.54%	5,475,383	605.87%	6,785,457	495.51%
Current liabilities	8,299,836	143.59%	8,990,546	287.05%	5,467,934	137.62%	Current liabilities	2,849,239	124.52%	4,442,078	491.53%	5,299,961	387.03%
Non-current liabilities	149,572	2.59%	158,098	5.05%	48,914	1.23%	Non-current liabilities	46,083	2.01%	129,588	14.34%	116,099	8.48%
Total liabilities	8,449,408	146.18%	9,148,644	292.09%	5,516,848	138.85%	Total liabilities	2,895,322	126.54%	4,571,666	505.87%	5,416,060	395.51%
	.,,		-,,		.,,.			,,-		7		-,,	
Capital employed	5,780,225	100.00%	3,132,085	100.00%	3,973,267	100.00%	Capital employed	2,288,122	100.00%	903,717	100.00%	1,369,397	100.00%
•													
Share capital	289,821	5.01%	289,821	9.25%	289,821	7.29%	Share capital	289,821	12.67%	289,821	32.07%	289,821	21.16%
Reserves	5,490,404	94.99%	2,842,264	90.75%	3,683,446	92.71%	Reserves	1,998,301	87.33%	613,896	67.93%	1,079,576	78.84%
Capital employed	5,780,225	100.00%	3,132,085	100.00%	3,973,267	100.00%	Capital employed	2,288,122	100.00%	903,717	100.00%	1,369,397	100.00%
PROFIT AND LOSS ACCOUNT							PROFIT AND LOSS ACCOUNT						
Revenue	34,543,545	100.00%	28,201,812	100.00%	20,578,906	100.00%	Revenue	11,935,172	100.00%	13,992,388	100.00%	19,372,522	100.00%
Cost of sales	28,120,477	81.41%	23,140,366	82.05%	15,857,678	77.06%	Cost of sales	9,164,670	76.79%	11,447,672	81.81%	14,707,038	75.92%
Gross profit	6,423,068	18.59%	5,061,446	17.95%	4,721,228	22.94%	Gross profit	2,770,502	23.21%	2,544,716	18.19%	4,665,484	24.08%
Distribution expenses	429,463	1.24%	322,944	1.15%	120,631	0.59%	Distribution expenses	221,904	1.86%	263,946	1.89%	276,950	1.43%
Administrative expenses	1,080,390	3.13%	536,715	1.90%	353,849	1.72%	Administrative expenses	322,675	2.70%	296,763	2.12%	305,425	1.58%
	4,913,215	14.22%	4,102,618	14.55%	4,246,748	20.64%		2,225,923	18.65%	1,984,007	14.18%	4,083,109	21.08%
Other income	560,091	1.62%	184,613	0.65%	146,057	0.71%	Other income	58,798	0.49%	61,423	0.44%	61,902	0.32%
Other operating expenses	429,812	1.24%	345,416	1.22%	214,321	1.04%	Other operating expenses	211,025	1.77%	298,443	2.13%	284,608	1.47%
	5,043,494	14.60%	3,941,815	13.98%	4,178,484	20.30%	1 0 1	2,073,696	17.37%	1,746,987	12.49%	3,860,403	19.93%
Finance cost	356,402	1.03%	245,035	0.87%	8,754	0.04%	Finance cost	145,789	1.22%	398,463	2.85%	125,568	0.65%
Profit before taxation	4,687,092	13.57%	3,795,949	13.46%	4,169,730	20.26%	Profit before taxation	1,927,907	16.15%	1,348,524	9.64%	3,734,835	19.28%
Income tax expense	2,075,320	6.01%	1,639,905	5.81%	1,211,868	5.89%	Income tax expense	578,250	4.84%	370,872	2.65%	1,282,321	6.62%
Profit for the year	2,611,772	7.56%	2,156,044	7.65%	2,957,862	14.37%	Profit for the year	1,349,657	11.31%	977,652	6.99%	2,452,514	12.66%

Quarterly Analysis

	1st Quarter	2nd Quarter	3rd Quarter	4th Quarter	Annual
	Mar-23	Jun-23	Sep-23	Dec-23	
Revenue	4,173,540	10,577,842	11,378,827	8,413,336	34,543,545
Cost of sales	(3,541,503)	(8,878,368)	(9,317,027)	(6,383,579)	(28,120,477)
Gross profit	632,037	1,699,474	2,061,800	2,029,757	6,423,068
Gross profit %	15.1%	16.1%	18.1%	24.1%	18.6%
Distribution expenses	(85,418)	(93,053)	(143,080)	(107,912)	(429,463)
Administrative expenses	(208,817)	(210,500)	(330,118)	(330,955)	(1,080,390)
	(294,235)	(303,553)	(473,198)	(438,867)	(1,509,853)
Other income	117,348	209,540	62,096	171,107	560,091
Other operating expenses	(42,804)	(129,531)	(122,303)	(135,174)	(429,812)
Operating Profit	412,346	1,475,930	1,528,395	1,626,823	5,043,494
Finance cost	(67,870)	(156,802)	110,353	(242,083)	(356,402)
Profit before taxation	344,476	1,319,128	1,638,748	1,384,740	4,687,092
Income tax expense	(114,771)	(746,507)	(657,966)	(556,076)	(2,075,320)
Profit for the year	229,705	572,621	980,782	828,664	2,611,772
	5.5%	5.4%	8.6%	9.8%	7.6%



Quarter 1 Quarter 2 Quarter 3 Quarter 4

Quarterly Result Commentary for the Year 2023:

Revenue Analysis:

Throughout the year 2023, the company demonstrated consistent revenue growth, with quarterly revenues of Rs 4,173,540 in Q1, Rs 10,577,842 in Q2, Rs 11,378,827 in Q3, and Rs 8,413,336 in Q4, totaling Rs 34,543,545 for the year. Notably, Q3 recorded the highest revenue, indicating strong performance and market demand during that period.

Gross Profit Margin:

The gross profit margin fluctuated across quarters, ranging from 15.1% in Q1 to 24.1% in Q4, with an annual average of 18.6%. The increase in gross profit margin towards the latter part of the year suggests improved cost management and pricing strategies, contributing to higher profitability.

Operating Expenses:

Distribution expenses, administrative expenses, and other operating expenses were incurred consistently across quarters to support business operations. However, Q3 witnessed a spike in administrative expenses, reflecting increased operational activities or one-time expenditures during that period.

Other Income and Expenses:

The company generated additional income from non-operating sources, contributing Rs 560,091 for the year. Conversely, finance costs fluctuated, with significant expenses incurred in Q2 and Q4, impacting overall profitability.

Profitability:

Despite fluctuations in revenue and expenses, the company maintained a relatively stable net profit margin throughout the year, ranging from 5.4% to 9.8% across quarters, with an annual average of 7.6%. This consistency indicates effective cost management and operational efficiency, resulting in sustained profitability.

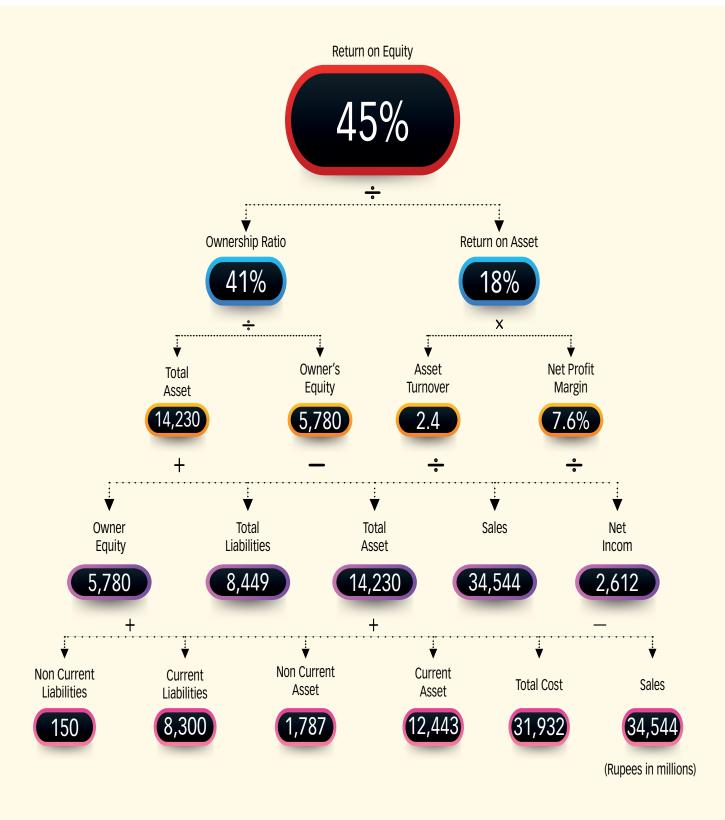
Overall Performance:

The company's performance in 2023 reflects resilience and adaptability in navigating market challenges and capitalizing on opportunities. While revenue growth was steady, profitability remained robust, underscoring the company's ability to maintain financial stability and deliver value to shareholders amidst changing market dynamics. Moving forward, continued focus on cost optimization, revenue diversification, and prudent financial management will be essential to sustain growth and profitability in the future.



141 Annual Report 2023

Dupont Analysis





Comments on Dupont Analysis:

The DuPont analysis for the year 2023 provides a detailed examination of the company's return on equity (ROE) and the underlying factors contributing to its financial performance.

Asset Utilization:

The company's asset turnover ratio of 2.4 indicates that for every rupee of total assets, the company generated Rs 34,544 million in sales revenue during the year. This suggests efficient utilization of assets to drive sales growth and revenue generation.

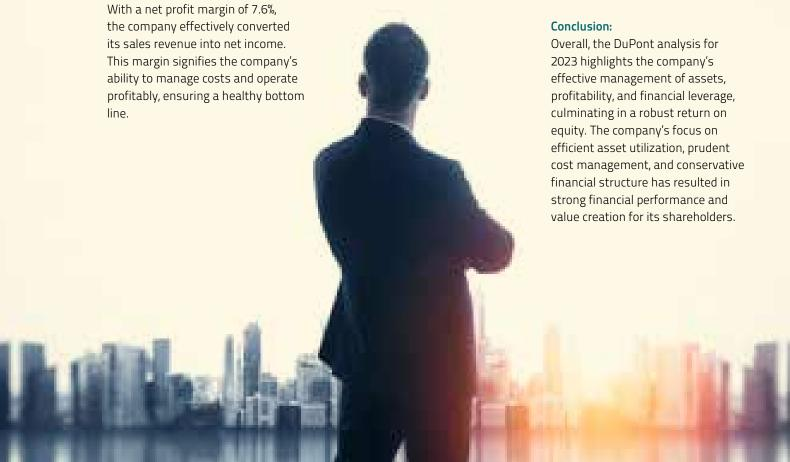
Profitability:

Financial Leverage:

The ownership ratio, indicating the proportion of assets financed by owner's equity, stands at 41%. This suggests that the company relies more on equity financing than debt, indicating a conservative financial structure. Additionally, the return on assets (ROA) of 18% demonstrates the company's efficiency in generating profits from its assets.

Return on Equity (ROE):

The return on equity (ROE) of 45% reflects the company's ability to generate strong returns for its shareholders. This metric is derived from the combined effects of asset utilization, profitability, and financial leverage, indicating the overall effectiveness of the company's operations in generating profits for its owners.



Direct Cash Flow Statement

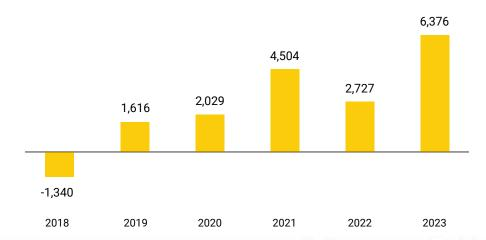
For the year ended December 31, 2023

	2023	2022
	Rup	ees '000
Cash flows from operating activities		
Cash receipts from customers	34,725,660	24,667,268
Cash paid to suppliers / service providers and employees	(29,146,863)	(25,759,729)
Workers Funds	(356,460)	(283,664)
Income tax paid	(1,908,092)	(1,495,592)
Sales tax refund / (Payment)	(7,058)	(1,219,949)
Finance costs paid	(227,024)	(18,835)
Retirement benefits	(61,974)	(25,605)
Loans, deposits & other operating income - net	33,895	75,237
(Decrease) / increase in long-term loans	(793)	(209,762)
Net Cash (used) / generated from operating activities	3,051,290	(4,270,631)
Cash flows from investing activities		
Fixed Capital Expenditure	(468,994)	(272,627)
Proceeds from disposal of fixed assets	14,881	2,814
Return on bank deposits	442,428	106,996
Net Cash (used) / generated from investing activities	(11,685)	(162,817)
Cash flows from financing activities		
Dividend paid	(9,853)	(537,687)
Musharkah facility obtained	(1,136,320)	2,784,973
Recovery of other financial asset	44,000	-
Short term borrowing obtained	(115,000)	115,000
Lease rentals paid	(17,574)	(8,369)
Net (decrease) / increase in cash and cash equivalents	1,804,857	(2,079,531)
Cash and cash equivalents at beginning of the year	(81,409)	1,998,122
Cash and cash equivalents at end of the year	1,723,448	(81,409)



Free Cash Flows

	2023	2022	2021	2020	2019	2018
	Rupees '000					
Profit before taxation	4,687,092	3,795,949	4,169,730	1,927,907	1,348,524	3,734,835
Adjustment of non cash items	(147,678)	175,530	14,896	204,542	475,355	175,568
working capital changes	2,306,076	(971,384)	445,869	(8,803)	112,919	(5,066,085)
Net cash generated						
from operating activities	6,845,490	3,000,096	4,630,495	2,123,646	1,936,798	(1,155,682)
Capital expenditure	(468,994)	(272,627)	(126,743)	(94,945)	(320,631)	(184,195)
Free Cash flows	6,376,496	2,727,469	4,503,752	2,028,701	1,616,167	(1,339,877)



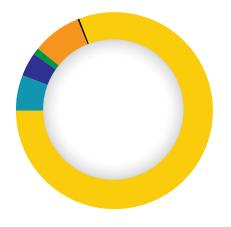


145 Annual Report 2023

Statement of Value Addition



	2023		2022	2	
	Rs '000	%	Rs '000	%	
Wealth Generated					
Sales	34,543,545	98.4	28,201,812	99.3	
Other income	560,091	1.6	184,613	0.7	
	35,103,636	100.0	28,386,425	100.0	
Distribution of Wealth					
Cost of sales & overheads (excluding remuneration)	28,522,558	81	23,251,897	82	
To employees as remuneration	1,276,380	4	872,211	3	
To government as tax	2,075,320	6	1,639,905	6	
WPPF and WWF	356,460	1	286,468	1	
To shareholders as dividend	-	0	-	0	
Cash Retained within the business	2,872,918	8	2,335,944	8	
	35,103,636	100	28,386,425	100	



81% Ocst of sales and overheads

To government as tax

To employees as remuneration

WPPF and WWF

Retained within the business

To shareholders as dividend

Statement of Value Addition Commentary for 2023:

The statement of value addition for the year 2023 provides insights into the company's wealth generation and distribution, highlighting its contribution to various stakeholders and the retention of value within the business.

Wealth Generation:

The company generated a total of Rs 35,103,636 in wealth during 2023, representing a significant increase from the previous year's figure of Rs 28,386,425. This growth in wealth generation is primarily attributed to the substantial increase in sales revenue amount due to price increase, which accounted for 98.4% of total wealth generated, reflecting the company's successful revenue generation efforts and market expansion strategies. Additionally, other income contributed 1.6% to the total wealth, indicating diversified revenue streams.

Distribution of Wealth:

The distribution of wealth demonstrates the company's commitment to various stakeholders and societal obligations. The majority of wealth, represented by 81%, was allocated to covering costs of sales and overheads, excluding

remuneration. This allocation underscores the importance of maintaining operational efficiency and controlling expenses to ensure sustainable business operations.

A significant portion of wealth, accounting for 4%, was distributed to employees as remuneration, highlighting the company's dedication to rewarding its workforce for their contributions to its success. Additionally, 6% of wealth was allocated to the government as taxes, fulfilling the company's fiscal responsibilities and supporting public welfare initiatives.

Furthermore, contributions to welfare funds such as WPPF and WWF, representing 1% of total wealth, reflect the company's commitment to corporate social responsibility and community development.

Retention of Value:

Despite the substantial distribution of wealth to various stakeholders, the company retained 8% of total wealth within the business, amounting to Rs 2,872,918. This retained cash is essential for reinvestment in growth initiatives, research and development, Transformation and strengthening the company's financial position for future opportunities and challenges.

In conclusion, the statement of value addition for 2023 illustrates the company's ability to generate wealth through robust sales performance and diversified income streams while ensuring equitable distribution to stakeholders and retaining value for sustained growth and prosperity.

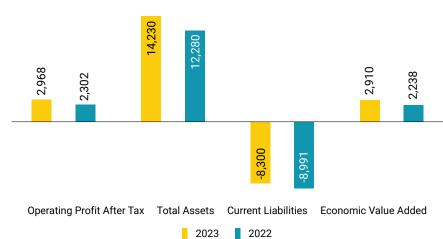


Annual Report 2023 147

Economic Value Added

	2023	2022
	Rupees '000	
Net Operating Profit after Tax Cost of Capital	2,968,174 (58,094)	2,301,910 (63,464)
Economic Value Added	2,910,081	2,238,446
Total Assets Current Liabilities	14,229,633 (8,299,836)	12,280,729 (8,990,546)
Invested Capital WACC	5,929,797 0.98%	3,290,183 1.93%
Cost of Capital	58,094	63,464





Comments on Economic Value Added (EVA):

The economic value added (EVA) analysis for the years 2023 and 2022 reveals a positive trend in the company's performance. In 2023, the net operating profit after tax amounted to Rs 2,968,174, marking a significant increase from the previous year's figure of Rs 2,301,910. This increase in profitability contributed to the growth of economic value added, which reached Rs 2,910,081 in 2023 compared to Rs 2,238,446 in 2022.

Furthermore, the company's invested capital witnessed a substantial increase from Rs 3,290,183 in 2022 to Rs 5,929,797 in 2023, reflecting potential expansion or investment activities during the period. Despite fluctuations in the weighted average cost of capital (WACC), the company managed to maintain a favorable cost of capital, contributing to the overall enhancement of economic value added.

Overall, the EVA analysis underscores the company's ability to generate wealth above the cost of capital, thereby creating value for its shareholders and stakeholders.

Share Price Sensitivity Analysis

The performance of the company's share price is intricately tied to its financial performance and exhibits a positive correlation with various factors influencing the company's operations. In the current economic climate of Pakistan, management carefully assesses several key factors that may impact the company's share price sensitivity.

Agriculture

Given Pakistan's agrarian economy, where a significant portion of the population relies on agriculture for their livelihoods, the agricultural sector's performance is pivotal to the company's success. Factors such as crop acreage, weather conditions, availability of irrigation water and farm inputs, and government support prices significantly influence agricultural growth, directly impacting the company's sales and profitability. Consequently, favorable agricultural conditions typically result in increased sales and improved profitability, positively influencing the company's share price.

Government Decisions and Policies

Government policies regarding crop prices, taxation, and subsidized tractor schemes exert a substantial influence on the company's share prices. Positive government decisions that support the agricultural industry generally foster a favorable environment for the tractor industry, leading to increased share prices. Conversely, adverse governmental decisions can have a detrimental effect on share prices.

Plant Operations

The stability of plant operations is paramount, directly impacting production levels and, consequently, the company's profitability. Stable plant operations enable higher production output, which can positively impact the company's share price.

Variation in Material Costs

As a manufacturing entity, material costs constitute a significant portion of variable expenses. Any increase in material costs directly affects gross profit margins, potentially leading to reduced profitability and, consequently, a decline in share prices.

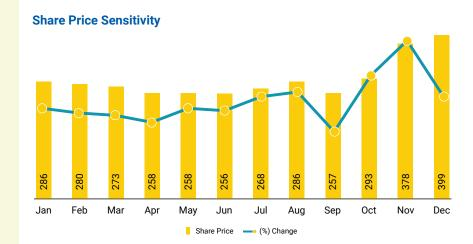
Law and Order

Political uncertainty and disruptions in law and order pose significant challenges to business operations, disrupting economic activity and supply chains. Such disruptions can adversely impact production levels and profitability, consequently affecting the company's share price.

Exchange Fluctuation

The company's exposure to exchange rate fluctuations, particularly due to its reliance on imported raw materials, poses a significant risk to its financial performance. Continuous depreciation of the Pakistani Rupee can adversely affect the company's financial performance, potentially influencing its share price dynamics.

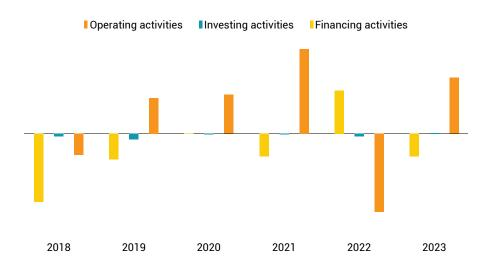
In conclusion, the company's share price sensitivity analysis underscores the importance of closely monitoring various internal and external factors that can significantly impact its financial performance and market valuation. By proactively addressing these factors and implementing strategic measures to mitigate risks, the company aims to enhance shareholder value and ensure sustainable long-term growth.



Summary of Statement of Cash Flows

Last Six Years

	2023	2022	2021	2020	2019	2018
		Rupees '000				
Net cash (used in) / generated from operating activities	3,051,290	(4,270,631)	4,630,496	2,125,302	1,936,798	(1,155,682)
Net cash used in investing activities	(11,685)	(162,817)	(34,067)	(38,909)	(303,716)	(151,004)
Net cash generated from / (used in) financing activities	(1,234,748)	2,353,917	(1,240,189)	(4,708)	(1,393,589)	(3,713,121)
Net (decrease) / increase in cash and cash equivalents	1,804,857	(2,079,531)	3,356,240	2,081,685	239,493	(5,019,807)
Cash and cash equivalents as at the beginning of the year	(81,409)	1,998,122	(1,358,118)	(3,439,803)	(3,679,296)	1,340,511
Cash and cash equivalents as at the end of the year	1,723,449	(81,409)	1,998,122	(1,358,118)	(3,439,803)	(3,679,296)





Comments on Cash flow Analysis:

The cash flow statement for the year 2023 provides valuable insights into the company's liquidity position, operational efficiency, and financing activities. The Company monitors its cash inflows and outflows on a daily basis. Cash management and investment strategies are planned well in advance to maximize returns.

Operating Activities:

Net cash generated from operating activities amounted to Rs 3,051,290, indicating that the company's core business operations were profitable and generated positive cash flows during the year. This positive cash flow from operations suggests efficient management of working capital and effective revenue generation.

Investing Activities:

The company utilized Rs 11,685 in investing activities during the year, reflecting expenditures on capital investments, acquisitions, or other long-term assets. While this represents a cash outflow, it also signifies the company's commitment to investing in its future growth and expansion.

Financing Activities:

Net cash used in financing activities amounted to Rs 1,234,748, indicating cash outflows related to financing activities mainly short-term bank borrowings repayments. This negative cash flow from financing activities may suggest that the due to lower sales, company relied on external financing sources to fund its financial obligations.

For the past few years, the Company has obtained a notable value of running finance facility to ensure smooth business operations.
Funded finance facility from difference banks as at 31st Dec, 2023 stood at PKR 5.5 billion.

Net Increase in Cash:

Overall, the company experienced a net increase in cash and cash equivalents of Rs 1,804,857 during the year. This positive cash flow indicates that the company's cash inflows exceeded outflows, resulting in a stronger liquidity position at the end of the year.

Cash Position:

The company's cash and cash equivalents at the end of the year stood at Rs 1,723,449, significantly higher than the beginning-of-year balance of Rs 81,409. This substantial increase in cash reserves indicates improved liquidity and financial stability, providing the company with flexibility to pursue future opportunities or weather unforeseen challenges.

In conclusion, the cash flow statement for 2023 reflects the company's ability to generate positive cash flows from its core operations, effectively manage its investing and financing activities, and strengthen its cash position. This prudent cash management underscores the company's financial health and resilience in achieving its strategic objectives.

The Company monitors its cash inflows and outflows on a daily basis. Cash management and investment strategies are planned well in advance to maximize returns. Operating cash flows contracted in 2022 mainly on account of utilization of customer advances of year 2021, increase in finished goods tractor inventories and sales tax refund accumulation in 2022.

Net cash used in investing activities depicts cash utilization on account of fixed capital expenditure. Moreover, in current year fixed capital expenditures mainly represented additions related to turnaround initiatives, IT infrastructure upgrade, replacement of essentials plant and machinery at manufacturing plant and staff wellbeing. Company expects to generate additional returns on the investments being made in assets.

Annual Report 2023 151

Segmental Review of Business

Market Segment / Share

The agricultural sector stands as the cornerstone of Pakistan's economy, constituting a vital segment of the nation's GDP and employing most of its workforce. However, the tractor industry has grappled with formidable challenges stemming from a perfect storm of factors including drastic rupee devaluation, recordhigh inflation rates, political turbulence, and governmental restrictions on imported components. This confluence has led to unprecedented spikes in material costs and disruptions in the procurement of essential parts. Moreover, the imposition of an additional super tax on profits for both the current and preceding years has further dented the profitability landscape for companies within the sector.

Among these entities, Al-Ghazi Tractors Limited (AGTL) holds a significant position as the secondlargest player in Pakistan's tractor industry, commanding a 36% market share, while competitors control the remaining 64%. However, AGTL has experiencing a decline in market share compared to the previous year. This decline can be attributed to the formidable macroeconomic challenges plaguing the nation and the tractor industry. The ongoing severe rupee devaluation, coupled with continued restrictions on imports by the central bank and persistent political instability, have compounded matters, leading to unprecedented escalations in material costs and disruptions in the timely arrival of imported parts.

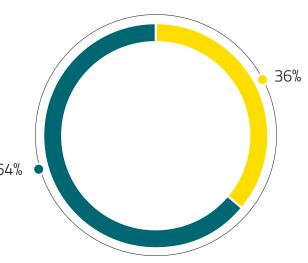
In light of these adversities, AGTL's sales figures for the year reflect the toll of these challenges, with the company selling 15,420 tractors compared to the previous year's tally of 19,929 units.

Operating Segments

The company's primary focus remains on the manufacturing and/or sale of agricultural tractors, implements, and spare parts. This core activity forms the backbone of its operations and revenue streams.


In line with its business structure and operational focus, the financial statements of the company have been meticulously prepared, consolidating all relevant financial data under a single reportable segment. This approach ensures transparency and coherence in financial reporting, allowing stakeholders to gain a comprehensive understanding of the company's performance within its core business domain. By adhering to this reporting framework, the company maintains clarity and consistency in presenting its financial position and operational results to investors, regulators, and other

stakeholders.



■ Competitors Market Share

AGTL Market Share



NH-480 SPECIAL

SPECIFICATIONS

ENGINE POWER At flywheel

OPERATING WEIGHT

ENGINE

New Holland 8035 06

4-Stroke, direct injection diesel engine

Number of cylinder: Bore and stroke: Pston Displacement: 2,710 cc 17:1

Max. Torque at 1,500 rpm: 22.7 kgm

Dry-type cylinder liners

Compression ratio:

Water cooled, Four-row brass tube & copper fin radiator Forced-feed lubrication system

Distributor-type fuel injection pump with mechanical speed governor

Vertical exhaust muffler **FILTERS**

Air: Oil-bath with pre-cleaner Fuel: 2 replaceable cartridges.

Oil: Easy-to-change, continuous flow cartridge

Dual plate, dry-type, with separate controls (pedal for transmission and hand lever for PTO), diameter of plates: 11 inch

Plate facing of asbestos compound

TRANSMISSION

Gear box with constant-mesh gears: 8 forward and 2 reverse speeds;

Synchromesh on 3rd, 4th, 7th and 8th speeds Differential with pedal actuated lock and automatic disconnection

Single-reduction spur gear final drives Gear Box mounted starter safety switch

Front (8 position): 1.320- 1,420- 1,520- 1,620-

1,720- 1,820 - 1,920- 2,020 mm Rear (8 position): 1,200- 1,300- 1,400- 1.500-

1.600 - 1.700- 1.800 - 1.900 mm

TRACKS

STEERING (OPTIONAL)

Option 1: Manual, recirculating ball type. Centre relay lever. Joints lubricated for life.

Option 2: Hydro assisted power steering with independent

Turning radius: -with brakes: 3,400 mm

-without brakes: 3.900 m POWER TAKE OFF

6 spline shaft - 35 mm dia/1- $\frac{3}{8}$ "

Fully independent: 540 rps at 2.160 engine rpm High-speed DTO (*) 35 mm dia / $1-\frac{3}{8}$ " same speed as engine

(*) for application of high speed implements.

HYDRAULIC LIFT

With draft and position control. Draft control through top link, Gear type hydraulic pump driven from engine crankshaft. Pump capacity: 22.7 \(l/min \) Relief value opening pressure: 150-170 kg/cm

3-Point linkage Cat I-II Manual response control

Lower links with sway restrictors Control Lever with safety stop. Max. Lifting capacity: 1.450 kg

DRIVER'S SEAT

Fully upholstered with parallelogram suspension, adjustable to driver`s weight.

CAPACITY

Fuel tank: 54 l Engine oil: Hydraulic Transmission: Rear Axle:

2+2 ℓ at both sides Air Cleaner

BRAKES

Service dry band-type with mechanical control Parking: with hand lever

TYRES

12.4/11-28

BODY

Hood has side-hinged cover for engine inspection. Front grill is easily removable for quick access to air cleaner and battery

LIGHTING SYSTEM

With 3-position headlights, plough lamp, blue high beam warning light on dashboard, low oil pressure warning light

ELECTRICAL SYSTEM

12 Volt starting system, 4hp (3kw) starter motor, 400 watts alternator,100 ah battery.

FRONT AXLE

Telescopic type,inverted U, variable track

Al-Ghazi Tractors Ltd reserves the rights to change specifications without prior notice.

DIMENSIONS

(With 6.00-16 and 12.4/11-28 tyres) A. Wheelbase: 1,920 mm

- B. Overall length: 2,960 mm
- C. Height to top of hood: 1,390 mm D. Height to steering wheel: 1,490 mm
- E: Front track (8 positions): from 1,320 to 2,020 mm
- F: Rear track (8 positions): from 1,200 to 1,900 mm
- G: Ground clearance under front axle: 480 mm





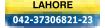






AL-GHAZI TRACTORS LTD. Producers of NEW HOLLAND Tractors in Pakistan

Head Office: Tractor House, Plot No. 102-B, 16th East Street, DHA Phase I, Off. Korangi Road, Karachi, Pakistan, Ph: 021-35318901-5 Email: agtl@alghazitractors.com | Website: www.alghazitractors.com




DERA GHAZI KHAN 064-2020750-51

ISLAMABAD 051-5419484-86

MULTAN 061-6514057-59

SUKKUR 0300-0205642



NH-480 POWER PLUS

SPECIFICATIONS

ENGINE POWER	
flywheel	55 HP
OPERATING WEIGHT	
	1,710 KG

ENGINE

New Holland 8035.06

4-Stroke, direct injection diesel engine Number of cylinder:

100x115 mm Bore and stroke: Pston Displacement: 2,710 cc Compression ratio:

Max. Torque at 1,500 rpm: 22.7 kgm Dry-type cylinder liners

Water cooled, Four-row brass tube & copper fir radiator Forced-feed lubrication system Distributor-type fuel injection pump with mechanical

speed governor Vertical exhaust muffler

FILTERS

Air: Oil-bath with pre-cleaner Fuel: 2 replaceable cartridges.

Oil: Easy-to-change, continuous flow cartridge

CLUTCH

Dual plate, dry-type, with separate controls (pedal for transmission and hand lever for PTO), diameter of plates: 11 inch Plate facing of asbestos compound

TRANSMISSION

Gear box with constant-mesh gears: 8 forward and 2 reverse speeds;

Synchromesh on 3rd, 4th, 7th and 8th speeds Differential with pedal actuated lock and automatic disconnection

Single-reduction spur gear final drives Gear Box mounted starter safety switch

TRACKS

Front (8 position): 1,320- 1,420- 1,520- 1,620-1,720- 1,820 - 1,920- 2,020 mm Rear (8 position): 1 200- 1 300- 1 400- 1 500-1,600 - 1,700- 1,800 - 1,900 mm

STEERING (OPTIONAL)

Hydro assisted with independent circuit.

Minimum turning radius: -with brakes: 3400mm -without brakes: 3900mm

POWER TAKE OFF

6 spline shaft - 35 mm dia/1-3" Fully independent: 540 rps at 2.160 engine rpm High-speed DTO (*) 35 mm dia / $1-\frac{3}{8}$ " same speed as engine (*) for application of high speed implements.

HYDRAULIC LIFT

With draft and position control. Draft control through top link, Gear type hydraulic pump driven from engine crankshaft. Pump capacity: 22.7 l/min Relief value opening pressure: 150-170 kg/cm² 3-Point linkage Cat I-II Manual response control

Lower links with sway restrictors Control Lever with safety stop. Max. Lifting capacity: 1.450 kg

DRIVER'S SEAT

Fully upholstered with parallelogram suspension, adjustable to driver's weight.

CAPACITY

Fuel tank: 54 l Engine oil: Hydraulic Transmission: 18 l Rear Axle: 2+2 l at both sides Air Cleaner:

Service dry band-type with mechanical control Parking: with hand lever

TYRES

Front: 6 00-16 14.9/13-28

BODY

Hood has side-hinged cover for engine inspection. cleaner and battery

LIGHTING SYSTEM

With 3-position headlights, plough lamp, blue high beam warning light on dashboard, low oil pressure warning light

ELECTRICAL SYSTEM

12 Volt starting system, 4hp (3kw) starter motor, 400 watts alternator, 100 ah battery.

Telescopic type, inverted U, variable track

Al-Ghazi Tractors Ltd reserves the rights to change specifications without prior notice.

DIMENSIONS

(With 6.00-16 and 12.4/13-28 tyres) A. Wheelbase: 1.920 mm

- B. Overall length: 2.960 mm
- C. Height to top of hood: 1,390 mm
- E: Front track (8 positions): from 1,320 to 2,020 mm
- F: Rear track (8 positions): from 1.200 to 1.900 mm G: Ground clearance under front axle: 480 mm





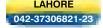






AL-GHAZI TRACTORS LTD. Producers of NEW HOLLAND Tractors in Pakistan

Head Office: Tractor House, Plot No. 102-B, 16th East Street, DHA Phase I, Off. Korangi Road, Karachi, Pakistan, Ph: 021-35318901-5 Email: agtl@alghazitractors.com | Website: www.alghazitractors.com










0300-0205642



NH-GHAZI SPECIFICATIONS

ENGINE POWER

At flywheel

OPERATING WEIGHT

1,785 KG

ENGINE

New Holland 8035.05

4-Stroke, direct injection diesel engine Number of cylinder:

104x 115 mm Bore and stroke: Piston Displacement: 2,931 cc Compression ratio:

Max. Torque at 1,500 rpm: 23.9 kgm Dry-type cylinder liners Water cooling system,

Five-row brass tube and fin radiator Forced-feed lubrication system

Vertical exhaust muffler Distributor type fuel injection pump with mechanical speed governor

FILTERS

Air: Oil-bath with pre-cleaner Fuel: 2 replaceable cartridges;

Oil: Easy-to-change, continuous flow cartridge

CLUTCH

Dual plate, dry-type, with separate controls (pedal for transmission and hand lever for PTO), diameter of plates: 11 inch Plates facing of asbestos compound

TRANSMISSION

Gear box with constant-mesh gears: 8 forward and 2 reverse speeds Synchromesh on 3rd, 4th,7th and 8th speeds Differential with pedal actuated lock and automatic disconnection

Single-reduction spur gear final drives Gear Box mounted starter safety switch

TYRES

Front: Rear 6.00-16 FRONT AXI F

FRONT AXI F

Telescopic type, inverted U, variable tread

FENDER

Flat top

TRACKS

Front (8 positions): 1.320 - 1.420- 1.520 - 1.620 1,720 - 1,820 -1.920 - 2,020 mm. Rear (8 positions): 1,200 - 1,300- 1,400 - 1.500-1,600 - 1,700- 1,800 - 1,900 mm.

STEERING

Hydro assisted power steering with independent circuit. Turning radius:
-with brakes: 3,400 mm

without brakes: 3,900 mm DRIVER'S SEAT

Deluxe seat with spring suspension, adjustable to driver's

POWER TAKE OFF

6 spline shaft -35 mm dia $/1-\frac{3}{8}$ " Fully independent: 540 rpm at 2.160 engine rpm High-speed DTO (*) 35 mm dia / $1-\frac{3}{8}$ * same speed as engine
(*) for application of high speed implements.

HYDRAULIC LIFT

With draft and position control, Draft control through top link, Gear type hydraulic pump driven from engine crank Pump capacity: 22.7 / min 150-170kg/cm

Reliefvalve opening pressure: 3-point linkageCat I - II

Manual response control.

Lower links with inter changeable balls & sway restrictors Control Lever with safety stop. Max. Lifting capacity: 1,650 kg

Hood has side-hinged cover for engine inspection. Front grill is easily removable for quick access to air cleaner and battery

LIGHTING SYSTEM

With 3-position halogen headlamps Blue high beam warning light on dashboard. Low oil pressure warning light. Direction Indicators, Parking & Hazard lights.

ELECTRICAL SYSTEM

12 volt starting system, 4 HP (3kw) starter motor, 400 watt alternator, 100 ah battery, starting aid.

CAPACITIES

Fuel tank: 08 ℓ Engine oil: Hydraulic Transr 18 l 2+2 \ell at both sided Rear Axle: Air Cleaner: Power Steering:

BRAKES

Service dry band-type with mechanical control Parking: with hand lever.

Al-Ghazi Tractors Ltd reserves the rights to change specifications without prior notice.

DIMENSIONS

- (With 6.00-16 and 14.9/13-28 tyres)
- A. Wheelbase: 1,953 mm B. Overall length: 3,046 mm
- C. Height to top of hood: 1,390 mm D. Height to steering wheel: 1,490 mm
- E: Front track (8 positions): from 1,320 to 2,020 mm
- F: Rear track (8 positions):
- from 1,200 to 1,900 mm
- G: Ground clearance under front axle: 480 mm









AL-GHAZITH ACCTORISS. LIDD. Producers of NEW HOLLAND Tractors in Pakistan

Head Office: Tractor House, Plot No. 102-B, 16th East Street, DHA Phase I, Off. Korangi Road, Karachi, Pakistan, Ph: 021-35318901-5 Email: agtl@alghazitractors.com | Website: www.alghazitractors.com


LAHORE 042-37306821-23

DERA GHAZI KHAN 064-2020750-51

ISLAMABAD 051-5419484-86

MULTAN 061-6514057-59

SUKKUR 0300-0205642



NH-640

SPECIFICATIONS

ENGINE POWER	
At flywheel	75 HP
OPERATING WEIGHT	
	2,070 KG

ENGINE

New Holland 8045.06 4-Stroke, direct injection diesel engine Number of cylinder: 4

Bore and stroke: 100 x 115 mm Piston Displacement: 3,613 cc Flyweight type dynamic balancer.

Compression ratio: 17:1 Max. Torque at 1,400 rpm: 24.9 kgm

Dry-type cylinder liners.
Oil Cooler
Cooling system: water

Five-row, brass tube and copper fin radiator Forced-feed lubrication system. Two power outlets for hydraulic pump on timing over.

Distributor type injection pump with mechanical speed governor.

Exhaust muffler: vertical

Five bearing crankshaft.

Air: Oil-bath with pre-cleaner

Fuel: 2 replaceable cartridges;
Oil: Easy-to-change, continuous-flow cartridge

CLUTCH

FILTERS

Dual plate, dry-type with separate controls (pedal for transmission and hand ever for PTO).

Diameter of plates: 11inches
Plated facing of asbestos compound.

FRONT AXLE

Inverted U section, telescopic type.

TYRES

Front: Rear

TRANSMISSION

Gearbox with constant-mesh gears: 8 forward and 2 reverse speeds. Synchromesh on 3rd, 4th, 7th and 8th speeds Double control lever. Bevel gear 12/47 Differential lock with pedal actuated and automatic disconnection.

Spur gear final drives.
Gear Box mounted starter safety switch.

FENDER

Square type with flat top. TRACKS

Front (8 positions):

1.320-1,420-1,520-1,620 1,720-1,820-1,920-2,020 mm. Rear (8 positions): 1,320-1,420-1,520-1,620 1,720-1,820-1,920-2,020MM

STEERING

Hydro assisted with independent circuit. Minimum turning radius:

-with brakes: 3,400 mm -without brakes: 3,700 mm

6 spline shaft- 35 mm dia/1-3/8*
Fully independent: 540 rpm at 2,160 engine rpm High-speed DTO(*) 35 mm dia/1-3/8*
same speed as engine.
(*) for application of high speed implements

HYDRAULIC LIFT

POWER TAKE OFF

With draft and position control, Draft control through top link.

Gear type hydraulic pump driven from engine crankshaft.
Pump capacity (at 2,400 engine rpm): 24.8 /min Relief valve opening pressure: 190 kg/cm²

Response control,3-point linkage Cat I-II Sway chains. Lift lever lock bracket. Max. Lifting capacity: 1,650 kg

DRIVER'S SEAT

Fully upholstered, with parallelogram suspension, adjustable to driver's weight.

BODY

Hood with side-hinged cover for engine inspection. Front grill is easily removable for quick access to air cleaner and battery.

LIGHTING SYSTEM

3-position headlights (parking, low & high beam). Rear parking lights.

Blue high beam warning light on instrument panel and low oil pressure & battery charging light. Direction Indicators, Parking & Head lights.

ELECTRICAL SYSTEM

12 Volt starting system, 4hp (3kw) starter motor, 400 watts alternator, 108 ah battery.

CAPACITIES

Fuel tank: 54 ℓ Engine oil: 11.5 ℓ Hydraulic Transmission: 18 ℓ Rear Axle: 4+4 ℓ at both sides
Air Cleaner: 1 ℓ Power Steering: 1.5 ℓ

BRAKES

Service dry band-type; mechanically operated. Parking: manual lever.

Al-Ghazi Tractors Ltd reserves the rights to change specifications without prior notice.

DIMENSIONS

(With 7.50-16 and 16.9/14-30 tyres)

- A. Wheelbase: 2,070 mm B. Overall length: 3,200 mm
- C. Height to top of hood: 1,430 mm
 D. Height to steering wheel: 1,580 mm
- 80 tyres) E: Front track (8 positions): from 1,320 to 2,020 mm
 - F: Rear track (8 positions): from 1.320 to 2.020 mm
 - G: Ground clearance under front axle: 520 mm











AL-GHAZI TRACTORS LTD. Producers of NEW HOLLAND Tractors in Pakistan

Head Office: Tractor House, Plot No. 102-B, 16th East Street, DHA Phase I, Off. Korangi Road, Karachi, Pakistan, Ph: 021-35318901-5

Email: agtl@alghazitractors.com | Website: www.alghazitractors.com

LAHORE 042-37306821-23 DERA GHAZI KHAN 064-2020750-51 ISLAMABAD 051-5419484-86 MULTAN 061-6514057-59 SUKKUR 0300-0205642



NH 70-56 4WD

NH 70-56 4WD

SPECIFICATIONS

ENGINE POWER

At flywheel

2600 KG

OPERATING WEIGHT

ENGINE

New Holland 8045.05

Vertical, Water Cooled, 4 cycle Naturally aspirated

Cylinder Arrangement Bore & Storke 104 x 115 mm Piston Displacement Compression Ratio 17:1 Max. torque at 1500 RPM 27 Kgm

Dry type Cylinder Liners

Cooling System Lubrication System

Fuel Injection Distributor type injection pump with mechanical speed governor

FILTERS

Air Oil-bath air cleaner with semi automatic type dust unloader pre cleaner Fuel: Two replaceable cartridges; Oil Filter: Easy to change, flow cartridges.

CLUTCH

Type 305 mm x 254 mm Diameter Lining Material Cerametallic

TRANSMISSION

Exhaust Muffler: Vertical

Gear box with constant-mesh gears Synchromesh on 3rd, 4th, 7th. and 8th speeds Double control lever, Differential with mechanically operated lock, spur gear final drives

TYRES

Front: 18.4/15-30

4WD FRONT AXLE

Axle Type Parallel Drive Mechanical Engagemen

DRIVER'S SEAT

Deluxe, with parallelogram suspension and hydraulic shock absorber, adjustable to driver' weight reach and height

POWER TAKE OFF

Engine Speed at 540 PTO rpm 1750 rpm Shaft Diameter 35 mm No of Splines

HYDRAULIC LIFT

Lift-o-matic, automatic, with draft, position and mixed control. Draft control through the top link, pump capacity 34.5 L/min. (Max) Relief valve opening pressure 190 Kg/cm2 Automatic lifting and lowering device. Lowering speed adjustment & transport lock. Lifting capacity 2200 Kg

ELECTRICAL SYSTEM

Electrical System

Voltage Starting Motor 4 HP (3KW) Alternator 400 W 110/120Ah

Starter safety switch High-low beam head lights Parking, direction. stop lights

multiple gauge instrument panel, Rear flood light

OPERATION

Parking Dependent, operating on service brakes, with hand control lever and flashing warning light

STEERING

Hydrostatic power steering with independent circuit

GENERAL FEATURES

Efficient and automatic hydraulic system with latest technology of lift-o-matic

Heavy duty oil cooled disc brakes Adjustable & comfortable diver seat

Hydrostatic power steering Ease of engine hood for maximum access to engine

service points Advance & more visible instrument panel

BRAKES

Brake Type Oil immersed Multi-disc Brake Pedal Pendant Brakes Actuation Hydraulic Parking Brake Hand Lever Operated

STANDARD EQUIPMENT

Weight frame without weights. standard tool box with set of tools, top link. top link end. Cat-I,II.Check Chains,Stabliser Chains and operator manual

OPERATOR AREA

Cushioned Standard

Al-Ghazi Tractors Ltd reserves the rights to change specifications without prior notice.

For further information please contact

DIMENSIONS

(with 12.4/11-24 and 18.4/15-30 tyres)

- A: Wheelbase: 2,260 mm
- B: Overall length: 3,760 mm
- C: Height to top of hood: 1,390 mm D: Height to steering wheel: 1,655 mm
- E: Front tread (8 positions): from 1,320 to 2,020 mm
- F: Rear tread (8 positions):
- G: Ground clearance under front axle: 480 mm





AL-GHAZI TRACTORS LTD.

Producers of NEW HOLLAND Tractors in Pakistan



064-2020750-51

ISLAMABAD 051-5419484-86 061-6514057-59

SUKKUR



BHEW HOLLAND

NH-DABUNG

SPECIFICATIONS

TRANSMISSION

8th speeds Double control lever

automatic disconnection.

Spur gear final drives.

FRONT AXLE

front weight 160kg.

Front (8 positions):

Rear (8 positions):

STEERING

-without brakes:

-with brakes:

TRACKS

Gear box with constant-mesh gears:

Differential lock with pedal actuated and

Gear Box mounted starter safety switch.

Inverted U section, telescopic type,

1.320 - 1,420 - 1,520 - 1,620

1,320- 1,420- 1,520- 1,620

POWER TAKE OFF

6 spline shaft- 35 mm dia/

at 2,160 engine rpm

same speed as engine.

HYDRAULIC LIFT

Fully independent: 540 rpm

High-speed DTO (*) 35 mm dia/

(*) for application of high speed implements

With draft and position control. Draft control through

top link. Gear type pump driven from engine

Pump capacity (at 2,400 engine rpm). 26.7 ℓ /min

Relief valve opening pressure: 190kg/cm2 3-point linkage Cat I - II

1.720 - 1.820 - 1.920 - 2.020 mm.

1 720 - 1 820 - 1 920 - 2 020 mm

Hydrostatic power steering. Minimum turning radius:

3,600 mm

2,150 kg

8 forward and 2 reverse speeds Synchromesh on 3rd, 4th,7th and

ENGINE POWER		
At flywheel	85 HP	
OPERATING WEIGHT		
	2865Kg	
ENGINE		

29.7 kgm

New Holland 8045 05 4-Stroke, direct injection diesel engine Number of cylinder

Bore and stroke: . 104 x 115 mm Piston Displacement: 3,908 cc Flyweight type dynamic balancer.

Compression ratio: Max. Power at 2,600 rpm: Max. Torque at 1,600 rpm Dry-type cylinder liners. Oil Cooler

Cooling system Five-row, brass tube and copper fin radiator Forced-feed lubrication system. Two power outlets for hydraulic pump on timing cover. Distributor type fuel injection pump with mechanical Speed Governor

Exhaust Muffler: Five bearing crankshaft

FILTERS

Air: Oil-bath with pre-cleaner Fuel: 2 replaceable cartridges: Oil: Easy-to-change, continuous-flow cartridge

CLUTCH

Dual plate, dry-type, with separate controls (pedal for transmission and hand lever for PTO), 11 inch diameter of plates

Cera Metallic Clutch Plate

TYRE SIZE

Front: 18.4/15.30

DRIVER'S SEAT

Fully upholstered, with parallelogram suspension, adjustable, foot step for ease.

BODY

Front lifting hood. Three side access to Engine for ease

LIGHTING SYSTEM

3-position headlights: (parking, low 8< high beam). Blue high beam warning light on instrument panel.
Adjustable head light mounted in the

front grill, indicators, parking &. hazard lights. **ELECTRICAL SYSTEM**

12 Volt starting system,4hp (3KW) starter motor. 400 Watts alternator, 108 ah battery. 7 pin connector for trolley. Cold Starting aid. Provision for mobile charger and MP3.

INSTRUMENT PANEL Separate temperature, fuel gauge &

hour meter. CAPACITY

Fuel tank: 65 *l* 11.5 *l* Engine oil: Hydraulic Transmission: 29 / Rear Axle 4 £ at each side Air Cleaner: Power Steering:

BRAKES

Oil immersed disc brakes. Parking: manual lever on right side of operator.

ADDITIONAL

Rear seat, Front and Rear Weights, Towing Hook.

Al-Ghazi Tractors Ltd reserves the rights to change specifications without prior notice.

DIMENSIONS

(With 7.50-16 and 18.4/15-30 tyres) A. Wheelbase: 2.070 mm

- B. Overall length: 3,330 mm
- C. Height to top of hood: 1,402 mm
- D. Height to steering wheel: 1,675 mm
- E: Front track (8 positions): from 1,320 to 2,020 mm

Lift lever lock bracket.

Max. Lifting capacity:

Sway chains.

- F: Rear track (8 positions): from 1,320 to 2,020 mm
- G: Ground clearance under front axle: 500 mm











AL-GHAZI TRACTORS LTD. Producers of NEW HOLLAND Tractors in Pakistan

Head Office: Tractor House, Plot No. 102-B, 16th East Street, DHA Phase I, Off. Korangi Road, Karachi, Pakistan, Ph: 021-35318901-5 Email: agtl@alghazitractors.com | Website: www.alghazitractors.com


LAHORE 042-37306821-23


DERA GHAZI KHAN 0300-2039159

ISLAMABAD 051-5419484-86

MULTAN 061-6514057-59

SUKKUR 071-5806320







This page is intentionally left blank



A-F-FERGUSON&CO

167

INDEPENDENT AUDITOR'S REPORT

To the members of Al-Glass Tractors Limited

Report on the Audit of the Financial Statements:

Ogdations:

We have audited the property function of therements of N-Ghari Practices Limited the Company's which comprise the statement of thermal position or at Describer 12, story, and the statement of graft or from the element of complete comment of the statement of the appet the attenues of orthogon in spoilty. Our attenues of each flows for the year then ended, and move to the flowardal extrements, suchalling material accounting policy information and other explanatory information, and we state that we have obtained all the information and explanations which, in the last of our knowledge and belief, over unmounty for the purposes of the addition.

In our experient and he that has, of our information and argenting or the explanations go in the six, the aspectant of immerial position, the statement of profit or has, the statement of immerial positions in the statement of comprehensive become the statement of endorse with the normal part flerent excitors with the necessaring and reporting standards as applicable to fraints; and give the information, required by the Companies Act, once COIX of 2010, in the moreon so required and respectively give a season and late view of the north of the Company's affairs on at December 31, 2003 and of the pentir and owner memperisment became, the changes in equity and to cash flows for the pentile.

Blands For Opinsions

We concluded our stalls in accordance with International Standards on Andring (Stele) as applicable to Publisher. Our responsibilities reader those standards are further described in the Architect Requires for the Architect Standards of the Empirical Standards our report. We are independent of the Congrues in scornization with the International Elimin Standards Standards for Accordance Code of Elificial for Standards for Standards and Accordance as adopted by the Landards of Charmed Accordance of Publisher. (the Code) and not have fulfilled our other extend improvedibilities to internal and provide a factor for our nations.

Key Audit Mattern

Key modif, fourtees are those markets fact, in our performant judgement, were of most again factored in our modify of the Personal statements of the surrent position. These motives were arthroped to the context of our study of the financial statements as a while, and in foreign and options that we, and swide not personal an apparatus equition on these statem.



A. F. PERCOSCO & CO., Characteristic Assumptions, in manager from all the Popel Statement.

There (gib Residence for a C. E.E. Characteristic Bosel, F.O., Box great, Exception agrees, Palameter

The rest limit parameter is "parameters of Page" and Exception comparations (c) Page (c) and exception of the comparation of the comparation

TARBURAL SHE SHEET HELPHOTAL THE

168 Al-Ghazi Tractors Limited Annual Report 2023



Following is the Key Audit Materi

S.No. Key-Antid Matter	Hine the matter was addressed
	in our andit

Interphantics

Obelier note is to the atmosph Districted attacementals

limento-see comparates of tear nutrefulwork in proving and finlated grade. The timetably lines that we office eladets. represent on allow moving. Signaturest indgestatis, assumptions and astimatesare stroplered by determine the ligestature at .* lines of mea and not regularly value.

Street: the lave? of startificant recognised are bedress; seturation box attenuescool mappend towers with oon a berackit. 0.000

The Company flow organization level of . We performed, assuming others, the billioning madifyersondment

- Company stoken previous against a thinties and containing of valuation muttodology; the base stal process for studied the investory powition.
 - relatived tendestreading of design inglementum and igentify effortivenes of the typ vention management had wrabbahed for Discountry growing wongstylings
 - recolculated a security of press laulusted within the prynamic provision to enture enimaly of spiralston and that Disconstately lark stated at the beaut of yout or not tealisable within at the transfirst date to vertexing priorant document and salar priore of investories enhancement to this regranting dates and
 - unitseld the adoptory of the disclosures. made by the Chimpany itt succedance with applicable economically held importing etandonis.

Information Other Oses Ove Fluincial Stateounds and Auditor's Report Persons.

Messagreened to improve the information. The office infrarmation comprises the information statistical to the atmost report but does not multiple the themselve enterments and not auditor's reports thereon.

Our persons on the Beautiel strettermus date out error the utility edictionism and the du ort regress pay form of amornior comfailed determi-

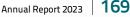
In consecting with our suits of the Straman recommen, our responsibility is to real file other isoforception and, in disking we extend the whether the either unbroadlest in terms mally inconstitute with the transmit statements, or our immededge obtained in the suits or otherwise appears to be numerially ristorbated, 11, haveld so the work we have performed, we remittade that there is a manufal, missisteness. of this offer information, we are required to report that fact. He have authors to report to this regard.

Responsibilities of Management and Board of Directors for the Financial Statements

Management is responsible to the propagation and fair propagation of the Special attenues in association with the accounting and reporting standards as applicable in Polistics and the requirements of Compress Art, over XXX of my/s and for each increase county as assumements determine in recountry to enable the perparation of Humpital entenancy that are line from material entenancement. whether but to track or cover.



Salamarken kallen k Ropart





AFFERGUSON&CO.

to property the literatial electronists, management is required to be assuming the Corporate adults to condition on's going comment, Biadcasta, in applicable, minime related to going convers and saleig the giving commerci. Eastly of accounting polices stampground without internals to Equilibrit the Overgoon or to eraine expensionals of his his restints afternative fact to do no-

Brack of Greening are experimely for convening the Company's financial recording process.

Auditor's Responsibilities for the Audit of the Financial Statements

Our elemetires are in alterny prantonious apprenties about whether the firegulal strumumit as a velocite and that from material ministricement, whether doc to froud or error, and to seem as made in a report than insidaden nen optimus. Rammunder nasunaren la 4 high level af anatzuren bad itt tust a giuntumen ebut an mulit conducted in accordance with libbs as septimble to Paleistan will alivest detect a material adouts frecing where it exists, it interceptain one arise francipel or error shift are insulfiered meteorid. it, statistically to to do aggregate, they estaid regressably by experted to tellamow the minimum. decimies of teers taken in the basis of Goro Engiselal atetoinesse.

As part of an early in accordance with DAA as a profession in Falcature, we come a conference of behaviors. and maintain professional shaptinism throughout the saids. We also:

- librarily had among the ratio of manying municipassent of the limmuch structures, whether does in Buyd or even, dougo and perfere suits providers engineers in those risks, and obtain madit extension that in sufferior and appropriate to governor a business our opinion. The task of and detecting a numerial equations; or tensifying front freed in higher than he one coulding from errole, as friend more consider collection. Request remarking a minister, unbergroundermon, or the observate of topograph asserted.
- Chiate as, underweating of coursel bound research to the south in under or design such glouned-large that are appropriate to the communication, but not for the purpose of experienting on equiption on the effectivement of the Company's improvi control.
- British the appropriations of accounting politics and but the resemble limit of accounting extraorns and rebook discharges much by promparement
- Constitute on the appropriate per consequence of the group control for a second and, based on the path intimus chinined, whether a spaterial processing enters related to events or enodificate that ever unit eigenfluent doubt on the Computer's eliffic to notificio as a gring contines. If we continde that a material undertainty artist, we are imprived to done attention havest windling's import to the nebard-Endowness to the Steaming economists or, if such disclarates are tradequents, by modely and epictors. Our configures are finised on the said? with new obtained up to the date of our auditor's report forwards. Exters soons or conditions. that you at the Complete to come to continue as a golden process.
- Evaluate the overall preparation, attention and correct of the freezond statements, hodralling the discounts, and whether the financial elements represent the evaluating trainments and breezith bit it discriped: Ethaf gaffuirsan fhor premiedfullow:

We assume with the board of directors regarding, among other matters, the planted scope and inning of the earli and eignfroms and thritings, lacinding our significant differentia in internal control that we identify during our addit.

We also provide the hourst of discernity with a common that we have sumplied with enhance others. regalityments regarding independence, and to assumunicate with there all relationships and other problem that ever intramentally be throught to hear on our tedroperatures, and where applicable, related netignation.

Forth the macron operationaried year the brand of alregory, reconcerned a factor transact that were of rockel algorithment to the audit of the firmedal atatisments of the unerport period and are therefore the houand b sumpos. We describe these numbers in our surface's report unless her or regulating procludes public deciners about the market or whos, in entertriely now tirrumination, we determine that a matter. should not be communicated to our report because the adverse consequence, of deleg on weeds. respond to be expected to marketyle the public printed broadle of such communications.



支付 4 万4000 Indigwodent Auditor's Report



A-F-FERGUSON&CO

Report on Other Local and Regulatory Requirements

Based on an audit, we further report that is our entities:

- proper books of account have been high by the Company or required by the Company Acc. more OXIX of annual
- 0.0 the statement of flameled position. The commerce of profit or ion, the storment of scorphishesenn brooms, the statement of charges at ready and the reasonment of such flows ingether with the nation thereins have been throne up to confurnity with the Orisposity Act, many DXIX of 20070 and against account with the books of account and seturns.
- Development under, expectificity incorred and purcuites determined during the confessor for the perjects of the Greekey's business; med-
- tion taken was also hard blass memory profess that Zukin tend Dates Over training training training

The experiment persons on the staff residing to this beloperated auditor's report in Soul Muhammad Manuali

Chartered Accountment Katherhi.

Date: March 28, 2024

EDIN: Althoughner: gSeZeEU3#R



A-F-FERGUSON&C

The Company Secretary: AL Griggs Tractions Limited Tractors Plause Wat No. 102-9. 16* East Street Off Kerling-Road, Phase-1 D.H.A. Kareete

13 March 2024

Discretemper ASP, 4259.

Short Sire

As required, we corkin the following:

- The partners of the first their apoules and monor children do con riols shails of Al-Dhall. Tractions Limited and all partitions are in compliance with the International Federation of Accountance OFACS purdenties on code of effice as educated by the institute of Chartered Accountaints of Pakistan (ICAP).
- War have trean given satisfactory rating under the quality commitment of mall ICAF. and are regarded with the Judit Overeight Shard of Pakistan.
- We are in compliance with IFAC opioistines on cose of ethics as adopted by the ICAP and that our partners wurdown in the puttlers not close washing laborum, parent, dependent and nondependent children) of the Chief Esecutive Officer, Chief Financial Office: Head of Imminel Auchi, Company Secondary or Director of the Company
- We have not performed any service lessifting in non-complaints of IFAC guidelines.
- The engagement lawn, others in the firm and the firm have complet with applicable efficient requirements recording independencial
- We are not aware of any responships and other matters between the firm, rietwinis firms, and the company that it our professional Lidgment may reasonably be thought to beer on indebendenciii

Yours truly

A. P. PERSTONN & CO., Chartered Assumptions, a member free of the Proc. action of Stehr Life Wolfelbry No. 447, Li. Churchraper Rose, P.D. Ster 4100, Korroldi 140000, Polymen. The equation graphenic dispropriately in Real way and graphen from providing a property of the control of the c

Statement of Financial Position

As at December 31, 2023

	Note	2023 (Rupees i	2022 n thousand)
ASSETS			
NON-CURRENT ASSETS			
Property, plant and equipment	3	1,607,672	1,330,613
Intangible assets	4	495	654
Deferred tax asset	5	129,972	101,819
Long-term loans		3,459	2,666
Long-term deposits and prepayments		13,460	17,807
Employee benefit prepayments	32	32,039	-
		1,787,097	1,453,559
CURRENT ASSETS			
Inventories	6	6,084,499	5,263,574
Trade receivables	7	-	161,820
Loans and advances	8	95,715	91,105
Trade deposits and short-term prepayments	9	324,848	372,903
Interest accrued	40	3,371	1,550
Other receivables	10	201	4,833
Refunds due from the Government Other financial asset	11 12	4,210,453	4,203,395
Cash and bank balances	13	1,723,449	727,990
Cush and Saint Saidifees		12,442,536	10,827,170
TOTAL ASSETS		14,229,633	12,280,729
SHARE CAPITAL AND RESERVES			
Share capital	14	289,821	289,821
Unappropriated profit		5,490,404	2,842,264
		5,780,225	3,132,085
NON-CURRENT LIABILITIES			
Deferred staff benefits - compensated absences		103,154	73,605
Lease liability	15	46,418	57,723
Employee benefit obligations	32	-	26,770
		149,572	158,098
CURRENT LIABILITIES			
Trade and other payables	16	3,812,570	2,651,918
Customers' and dealers' advances	17	131,452	111,157
Taxation - provision less payments		213,815	18,435
Unclaimed dividend		65,498	75,351
Unpaid dividend	18	2,416,858	2,416,858
Current portion of lease liability	15	10,990	7,455
Short term financing	19	1,648,653	3,709,372
		8,299,836	8,990,546
TOTAL LIABILITIES		8,449,408	9,148,644
COMMITMENTS	20	-	_
TOTAL EQUITY AND LIABILITIES		14,229,633	12,280,729

The annexed notes 1 to 41 form an integral part of these financial statements.

Director

Chief Executive Officer



Statement of Profit or Loss

For the year ended December 31, 2023

	Note	2023 (Rupees	2022 in thousand)
Revenue from contracts with customers	21	34,543,545	28,201,812
Cost of sales	22	(28,120,477)	(23,140,366)
Gross profit		6,423,068	5,061,446
Distribution expenses	23	(429,463)	(322,944)
Administrative expenses	24	(1,080,390)	(536,715)
		4,913,215	4,201,787
Other income	25	560,091	184,613
Other expenses	26	(429,812)	(345,416)
		5,043,494	4,040,984
Finance costs	27	(356,402)	(245,035)
Profit before taxation		4,687,092	3,795,949
Income tax expense	28	(2,075,320)	(1,639,905)
Profit for the year		2,611,772	2,156,044
Earnings per share (Rupees) - Basic and diluted	29	45.06	37.20

The annexed notes 1 to 41 form an integral part of these financial statements.

Director

Chief Executive Officer



Statement of Comprehensive Income For the year ended December 31, 2023

	2023 (Rupee:	2022 s in thousand)
Profit for the year	2,611,772	2,156,044
Other comprehensive income / (loss):		
Items that will not be subsequently reclassified in profit or loss		
Remeasurements of post employment benefit obligations	36,368	(39,371)
Total comprehensive income for the year	2,648,140	2,116,673

The annexed notes 1 to 41 form an integral part of these financial statements.

Statement of Cash Flows

For the year ended December 31, 2023

	Note	2023 (Rupees	2022 s in thousand)
CASH FLOWS FROM OPERATING ACTIVITIES			
Cash generated from / (used in) operations	30	5,215,278	(2,746,152)
Income tax paid		(1,908,092)	(1,495,592)
Finance cost paid		(227,024)	(18,835)
Increase in long-term deposits		4,346	(8,399)
Employee benefit obligations paid		(61,974)	(25,605)
Increase in deferred staff benefits			
- compensated absences		29,549	24,691
Increase in long-term loans		(793)	(739)
Net cash inflow / (outflow) from operating activities		3,051,290	(4,270,631)
CASH FLOWS FROM INVESTING ACTIVITIES			
Additions to property, plant and equipment		(468,664)	(272,376)
Additions to intangible assets		(330)	(251)
Proceeds from disposal of property, plant and equipment		14,881	2,814
Return on bank deposits received		442,428	106,996
Net cash outflow from investing activities		(11,685)	(162,817)
CASH FLOW FROM FINANCING ACTIVITY			
Dividend paid		(9,853)	(537,687)
Recovery of other financial asset		44,000	-
Musharkah facility (paid) / obtained - net		(1,136,320)	2,784,973
Short term borrowing (paid) / obtained		(115,000)	115,000
Lease rentals paid		(17,574)	(8,369)
Net increase / (decrease) in cash and cash equivalents		1,804,858	(2,079,531)
Cash and cash equivalents at beginning of the year		(81,409)	1,998,122
Cash and cash equivalents at end of the year	31	1,723,449	(81,409)

The annexed notes 1 to 41 form an integral part of these financial statements.













Statement of Changes in Equity

For the year ended December 31, 2023

	Issued, subscribed	Revenue	Reserves	
	and paid up capital	General reserve	Unappropriated profit	Total
		(Rupees in	thousand)	
Balance as at January 1, 2022	289,821	-	3,683,446	3,973,267
Transactions with the owners recorded directly in equity				
Final dividend @ Rs. 51.03 per share for the year ended December 31, 2021	-	-	(2,957,855)	(2,957,855)
Total comprehensive income for the year ended December 31, 2022	-	-	-	-
Profit for the year ended December 31, 2022	-	-	2,156,044	2,156,044
Other comprehensive loss for the year ended December 31, 2022	-	-	(39,371)	(39,371)
	-	-	2,116,673	2,116,673
Balance as at January 1, 2023	289,821		2,842,264	3,132,085
Transactions with the owners recorded directly in equity				
Total comprehensive income for the year ended December 31, 2023	-	-	-	-
Profit for the year ended December 31, 2023	-	-	2,611,772	2,611,772
Other comprehensive income for the year ended December 31, 2023	-	-	36,368	36,368
·	-	-	2,648,140	2,648,140
Balance as at December 31, 2023	289,821	-	5,490,404	5,780,225

The annexed notes 1 to 41 form an integral part of these financial statements.







Notes to and Forming Part of the Financial Statements

For the year ended December 31, 2023

1. THE COMPANY AND ITS OPERATIONS

1.1 The Company was incorporated in Pakistan under the Companies Act, 1913 (now Companies Act, 2017) as a public limited company in June, 1983 and is quoted on the Pakistan Stock Exchange. The Company is principally engaged in the manufacture and sale of agricultural tractors, implements and spare parts.

The Company is a subsidiary of Al-Futtaim Industries Company LLC, U.A.E and its ultimate parent is Al-Futtaim Holding Limited, U.A.E.

The financial statements are presented in Pak Rupee which is the Company's functional and presentation currency and all amounts have been rounded off to nearest thousands unless otherwise indicated.

- **1.2** The geographical locations and addresses of the Company's business units, including plant are as under:
 - The registered office of the Company is situated at Tractor House, 102-B, 16th East Street, DHA Phase I, Off. Korangi Road, Karachi
 - Corporate office situated at Askari Corporate Tower, Plot No. 75D, 76D LDA Scheme Gulberg III, District Lahore
 - The assembling plant of the Company is situated at Sakhi Sarwar Road, P.O. Box 38, Dera Ghazi Khan
 - The marketing centres of the Company are situated at:
 - J6CV 58, Sheikhupura Road, Lahore
 - Plot No. 20, Industrial Estate, Near Mill No. 4, Multan
 - Plaza No. 4, 2nd Floor, Sector A, Jinnah Boulevard (East), DHA Phase II, Islamabad
 - House No. B-166, Sukkur Society, 100 FT Road, Opposite JS bank, Sukkar.
- 1.3 In 2021, the Competition Commission of Pakistan (CCP) initiated proceedings against the Company under relevant provisions of the Competition Act, 2010. CCP has issued an enquiry report and multiple show cause notices to the Company. The Company has filed a petition against CCP proceedings and obtained interim relief from Islamabad High Court through which CCP is restrained from passing any adverse order against the Company during the pendency of the petition. Based on the relevant facts and advice of the Company's legal counsel, the Company believes that there are no grounds which could result in any adverse order against the Company.

2. SUMMARY OF MATERIAL ACCOUNTING POLICIES

The principal accounting policies applied in the preparation of these financial statements are set out below. These policies have been consistently applied to all the years presented, unless otherwise stated.

2.1 Basis of preparation

2.1.1 Statement of compliance

These financial statements have been prepared in accordance with the accounting and reporting standards as applicable in Pakistan. The accounting and reporting standards applicable in Pakistan comprise of:

- International Financial Reporting Standards (IFRS Standards) issued by the International Accounting Standards Board (IASB) as notified under the Companies Act, 2017;
- Islamic Financial Accounting Standards (IFAS) issued by the Institute of Chartered Accountants of Pakistan as notified under the Companies Act, 2017; and
- Provisions of and directives issued under the Companies Act. 2017.

Notes to and Forming Part of the Financial Statements

For the year ended December 31, 2023

Where provisions of and directives issued under the Companies Act, 2017 differ from the IFRS Standards, the provisions of and directives issued under the Companies Act, 2017 have been followed.

2.1.2 Critical Accounting Estimates and Judgements

The preparation of financial statements in conformity with approved accounting standards requires the use of certain critical accounting estimates. It also requires management to exercise its judgement in the process of applying the Company's accounting policies. The matter involving a higher degree of judgement or complexity, or areas where assumptions and estimates are significant to the financial statements are provision for taxation and provision for staff retirement benefit.

Estimates and judgements are continually evaluated and are based on historic experience and other factors, including expectation of future events that are believed to be reasonable under the circumstances. There were no significant judgements involved in the application of Company's accounting policies. The management has made the following estimates which are significant to the financial statements:

i. Employee benefit obligations

The Company has made certain actuarial assumptions as disclosed in note 32 to the financial statement for valuation of present value of defined benefit obligations and fair value of planned assets, based on actuarial valuation.

ii. Current and deferred income taxes

In making the estimates for income taxes payable by the Company, management considers current income tax laws and the decisions of appellate authorities on certain cases issued in the past. Where the final outcome is different from the amounts that were initially recorded, such differences will impact the income tax provision in the period in which such final outcome is determined. Deferred taxes are measured at the tax rates that are expected to apply to the period when the asset is realised or the liability is settled, based on the tax rates (and tax laws) that have been enacted or substantively enacted at the statement of financial position date.

iii. Property, plant and equipment and intangible assets

Estimates with respect to residual values and useful lives and pattern flow of economic benefit are based on the recommendation of technical teams of the Company. Further, the Company reviews the internal and external indicators for possible impairment of assets on an annual basis. Any change in the estimates in future years might affect the carrying amounts of the respective items of property, plant and equipment (note 3) and intangible assets (note 4) with a corresponding effect on the depreciation charge, amortisation charge and impairment.

iv. Provisions

Provisions are considered, among others, for legal matters, disputed indirect taxes and warranty obligations where a legal or constructive obligation exists at the statement of financial position's date and reliable estimate can be made of the likely outcome. The nature of these costs is such that judgement is involved in estimating the timing and amount of cashflows.

v. Inventories

Estimates with respect to obsolete and slow moving inventories are based on the management's assessment on aged based analysis regarding their future usability.

2.1.3 Changes in accounting standards, interpretations and pronouncements

a) Standards, interpretations and amendments to published approved accounting standards that are effective

There are certain amendments and interpretations to the accounting and reporting standards which

Notes to and Forming Part of the Financial Statements

For the year ended December 31, 2023

are mandatory for Company's annual accounting period which began on January 1, 2023. However, these do not have any significant impact on the Company's financial reporting.

b) Standards and amendments to published approved accounting standards that are not yet effective

There are standards and certain other amendments to the accounting and reporting standards that will be mandatory for the Company's annual accounting periods beginning on or after January 1, 2024. However, these are considered either not to be relevant or not to have any significant impact on the Company's financial statements and operations and, therefore, have not been disclosed in these financial statements.

2.2 Overall valuation policy

These financial statements have been prepared under the historical cost convention except as otherwise disclosed in the accounting policy notes.

2.3 Property, plant and equipment

Property, plant and equipment are stated at cost less accumulated depreciation / amortisation and impairment, if any, except freehold land which is stated at cost less impairment, if any.

The cost of leasehold land is amortised over the period of lease. Depreciation on all other assets is charged to statement of profit or loss applying straight-line method whereby the cost of an asset less residual value is written off over its estimated useful life. The useful life of the assets as estimated by the management is as follows:

- Leasehold land	99 years
- Building	40 years
- Plant and machinery	10 years
- Furniture and fixtures	4 - 10 years
- Office equipment	10 years
- Computer hardware	3 years
- Vehicles	4 years
- Factory equipments and tools	10 years

The assets' residual values and useful lives are reviewed, and adjusted if appropriate, at each date of statement of financial position.

Depreciation on additions is charged from the month during which the asset is available for use whereas no depreciation is charged in the month of disposal.

Maintenance and normal repairs are charged to statement of profit or loss as and when incurred. Major renewals and improvements are capitalised and the assets so replaced, if any, are retired.

Gains and losses on disposal / retirement of property, plant and equipment are included in statement of profit or loss.

2.4 Capital work-in-progress (CWIP)

Capital work in progress is stated at cost including, where relevant, related financing costs less impairment losses, if any. These costs are transferred to operating assets as and when assets are available for use.

Notes to and Forming Part of the Financial Statements

For the year ended December 31, 2023

2.5 Intangibles

Intangible assets having a finite useful life are carried at cost less accumulated amortisation and accumulated impairment losses, if any. Amortisation is calculated using the straight-line method to allocate the cost of intangible over its estimated useful life of 3 years.

Costs associated with maintaining computer softwares are charged to statement of profit of loss.

2.6 Impairment

The carrying values of assets are reviewed for impairment when events or changes in circumstances indicate that the carrying value may not be recoverable. If any such indication exists and where the carrying values exceed the estimated recoverable amount, the assets or cash-generating units are written down to their recoverable amount and the resulting impairment is charged to statement of profit or loss.

2.7 Loans, advances, deposits and prepayments

Loans, advances, deposits and prepayments are non-derivative financial assets with fixed and determinable payments. These are included in current assets, except those with maturities greater than twelve months after the reporting date, which are classified as non-current assets.

Interest free loans to employees are stated at amortised cost.

2.8 Taxation

Current

The charge for current taxation is based on the taxable income for the year, determined in accordance with the prevailing law for taxation on income, using prevailing tax rates after taking into account tax credits and rebates available, if any. Management periodically evaluates positions taken in tax returns with respect to situations in which applicable tax regulation is subject to interpretation and considers whether it is probable that the taxation authority will accept an uncertain tax treatment. The Company measures its tax balances either based on the most likely amount or the expected value, depending on which method provides a better prediction of the resolution of the uncertainty. Current tax assets and tax liabilities are offset where the Company has a legally enforceable right to offset and intends either to settle on a net basis, or to realise the asset and settle the liability.

Deferred

Deferred tax is accounted for using the balance sheet liability method on all temporary differences arising between tax base of assets and liabilities and their carrying amounts in the financial statements. Deferred tax liability is generally recognised for all taxable temporary differences and deferred tax asset is recognised to the extent that it is probable that future taxable profits will be available against which the deductible temporary differences, unused tax losses and tax credits can be utilised.

Deferred tax is charged or credited in the statement of profit or loss and other comprehensive income. Deferred tax is determined using tax rates and prevailing law for taxation on income that have been enacted or substantively enacted by the statement of financial position date and are expected to apply when the related deferred tax asset is realised or the deferred tax liability is settled.

2.9 Inventories

These are valued at the lower of cost and net realisable value. Cost is determined on moving average method except for stock-in-transit which is valued at invoice value plus other charges incurred thereon.

Cost of finished goods includes prime cost and appropriate portion of manufacturing expenses.

Net realisable value signifies the estimated selling price in the ordinary course of business less the estimated cost of completion and the estimated costs necessary to make the sale.

Notes to and Forming Part of the Financial Statements

For the year ended December 31, 2023

Stores and spares are valued at average cost. Items in transit are valued at cost comprising invoice value plus other charges incurred thereon.

2.10 Trade and other receivables

Trade and other receivables are initially recognised at the amount of consideration that is unconditional, unless they contain significant financing components when they are recognised at fair value. They are subsequently measured at amortised cost using the effective interest method, less loss allowance. Refer note 2.26 for a description of the Company's impairment policies.

2.11 Cash and cash equivalents

Cash and cash equivalents are carried in the statement of financial position at amortised cost. For the purposes of cash flow statement, cash and cash equivalents comprise cash, cheques, demand drafts in hand and balances with banks on current, savings and deposit accounts and other short term highly liquid investments that are readily convertible to known amounts of cash and which are subject to an insignificant risk of change in value. Cash and cash equivalents also include bank overdrafts / short term borrowings that are repayable on demand. Further, contractual borrowings are not part of cash and cash equivalents and are part of financing activities.

2.12 Staff retirement benefits

(i) Defined contribution plan

The Company operates an approved contributory provident fund for its permanent employees. Equal monthly contributions are made, both by the Company and the employees, to the fund at the rate of 10% of basic salary.

(ii) Defined benefit plan

Defined benefit plans define an amount of pension or gratuity that an employee will receive on or after retirement, usually dependent on one or more factors, such as age, years of service and compensation. A defined benefit plan is a plan that is not a defined contribution plan. The liability recognised in the Statement of Financial Position in respect of defined benefit plan is the present value of the defined benefit obligation at the end of the reporting period less the fair value of plan assets. The defined benefit obligation is calculated annually by independent actuary using the projected unit credit method.

The present value of the defined benefit obligation is determined by discounting the estimated future cash flows using interest rates of high quality corporate bonds or the market rates on Government bonds. These are denominated in the currency in which the benefits will be paid and that have terms to maturity approximating to the terms of the related employee benefit obligation.

The Company operates an approved funded gratuity scheme for all its permanent employees. The scheme defines an amount of gratuity benefit that an employee will receive on retirement subject to a minimum qualifying period of service under the scheme.

Contributions to the gratuity scheme are based on actuarial recommendations. The latest actuarial valuation of the scheme was carried out as at December 31, 2023 using the Projected Unit Credit Method.

The amount arising as a result of remeasurements are recognised in the statement of financial position immediately, with a charge or credit to other comprehensive income in the periods in which they occur.

Past-service costs are recognised immediately in statement of profit or loss.

Notes to and Forming Part of the Financial Statements

For the year ended December 31, 2023

2.13 Deferred staff benefits - compensated absences

The Company accounts for compensated absences of its employees on unavailed balance of leave in the period in which the leave is earned. The liability recognised in respect of compensated absences is based on employees last drawn salary.

2.14 Lease liability and right-of-use asset

At inception of a contract, the Company assesses whether a contract is, or contains, a lease based on whether the contract conveys the right to control the use of an identified asset for a period of time in exchange for consideration. Lease terms are negotiated on an individual basis and contain a wide range of different terms and conditions.

The lease liability is initially measured at the present value of the lease payments that are not paid at the commencement date, discounted using the interest rate implicit in the lease, or if that rate cannot be readily determined, the Company's incremental borrowing rate.

Lease payments include fixed payments, variable lease payments that are based on an index or a rate expected to be payable by the lessee under residual value guarantees, the exercise price of a purchase option if the lessee is reasonably certain to exercise that option, payments of penalties for terminating the lease, if the lease term reflects the lessee exercising that option, less any lease incentives receivable. The extension and termination options are incorporated in determination of lease term only when the Company is reasonably certain to exercise these options.

The lease liability is subsequently measured at amortised cost using the effective interest rate method. It is remeasured when there is a change in future lease payments arising from a change in fixed lease payments or an index or rate, change in the Company's estimate of the amount expected to be payable under a residual value guarantee, or if the Company changes its assessment of whether it will exercise a purchase, extension or termination option. The corresponding adjustment is made to the carrying amount of the right-of-use asset, or is recorded in the statement of profit and loss and other comprehensive income if the carrying amount of right-of-use asset has been reduced to zero.

The right-of-use asset is initially measured based on the initial amount of the lease liability adjusted for any lease payments made at or before the commencement date, plus any initial direct costs incurred and an estimate of costs to dismantle and remove the underlying asset or to restore the underlying asset or the site on which it is located, less any lease incentive received. The right-of-use asset is depreciated on a straight line method over the lease term as this method most closely reflects the expected pattern of consumption of future economic benefits. The right-of-use asset is reduced by impairment losses, if any, and adjusted for certain remeasurements of the lease liability.

2.15 Trade and other payables

Trade and other payables are initially measured at cost which is the fair value of the consideration received. These are subsequently measured at amortised cost.

2.16 Contract asset and contract liability (Advance from customers)

A contract asset is recognised for the Company's right to consideration in exchange for goods that it has transferred to a customer. If the Company performs by transferring goods to a customer before the customer pays consideration or before payment is due, the Company presents the amount as a contract asset, excluding any amounts presented as a receivable

A contract liability is recognised for the Company's obligation to transfer goods to a customer for which the Company has received consideration (or an amount of consideration is due) from the customer. If a customer pays consideration, or the Company has a right to an amount of consideration that is unconditional (i.e. a receivable), before the Company transfers a good to the customer, the entity shall present the contract as a contract liability when the payment is made or the payment is due (whichever is earlier).

Notes to and Forming Part of the Financial Statements

For the year ended December 31, 2023

2.17 Provisions

Provisions are recognised in the statement of financial position when the Company has a legal or constructive obligation, as a result of past events, and it is probable that an outflow of resources will be required to settle the obligation, and a reliable estimate can be made of the amount of obligation. However, the provisions are reviewed at each reporting date and adjusted to reflect current best estimate.

2.18 Warranty obligations

The Company recognises the estimated liability, on an accrual basis, to repair or replace products under warranty at the reporting date, and recognises the estimated product warranty costs in the statement of profit or loss when the sale is recognised.

2.19 Foreign currencies

Assets and liabilities in foreign currencies are recorded at the rates of exchange prevailing on the date of transaction. Monetary assets and liabilities in foreign currencies are translated into Pak Rupee at the rates of exchange approximating to those prevailing at the date of statement of financial position. Exchange gains and losses are taken to statement of profit or loss.

2.20 Revenue from contracts with customers

Revenue from contracts with customers is recognised in time when control over the goods transfers to the customer that is when the customer has the ability to control the use of the transferred goods provided and generally derive their remaining benefits and there is no unfulfilled obligation that could affect the customer's acceptance of the goods. Revenue is recognised as follows:

- revenue from local sales is recognised on dispatch of goods from the premises of the Company.
- revenue from export is recognised on the basis of the terms of sale with the customer.

It is measured at the transaction price which the Company expects to be entitled to and represents the amount of goods supplied, after netting off discounts, returns and value added taxes.

(a) Sale of goods

Revenue from contracts for sale of tractors, implements and trading goods is recognized upon delivery and acknowledgement of the good by the customer i.e. at a point-in-time when the performance obligation of the Company is satisfied. Since there is only one performance obligation the revenue is recognized at full amount. Payments for sale of tractors are received in advance from customers, while in the case of implements and trading goods credit periods are provided as per Company policy on a case to case basis. The credit term does not include any financing component.

(b) Warranties

When determining the nature of warranty-related promises, the Company considers whether all or part of the warranty provides the customer with an additional service beyond the basic assurance that it will perform in accordance with published specifications.

Standard-type warranties of free repair, parts replacement, assurance and major rectification to the customer along with free service after specific intervals are not offered separately for any consideration by the Company and rather are embedded in the sale price of the good. Accordingly, the same are not considered to be separate performance obligations and are accounted for under IAS 37.

2.21 Other income

Sale of Property, plant and equipment is recognised as income when risk and rewards of ownership are transferred

Profit from savings accounts is accounted for as income on accrual basis.

Investment income is recognized when right to receive the income is established.

Notes to and Forming Part of the Financial Statements

For the year ended December 31, 2023

2.22 Borrowings and their costs

Borrowings are initially recognised at fair value less any directly attributable transaction cost. Subsequently, these are recognised at amortised cost using the effective interest method. Borrowing costs are recognised as an expense in the period in which these are incurred except to the extent of borrowing costs that are directly attributable to the acquisition, construction or production of a qualifying asset. Such borrowing costs are capitalised as part of the cost of that asset. Borrowings payable within next twelve months are classified as current liabilities.

2.23 Dividend distribution

Dividend distribution to shareholders is recognised as liability in the financial statements in the period in which the dividends are approved by the shareholders / directors, as appropriate.

2.24 Share Capital

Ordinary shares are classified as equity and recognised at their face value. Incremental costs directly attributable to the issue of new shares are shown in equity as a deduction, net of tax, if any.

2.25 Contingent liabilities

Contingent liability is disclosed when:

- there is a possible obligation that arises from past events and whose existence will be confirmed only
 by the occurrence or non-occurrence of one or more uncertain future events not wholly within the
 control of the Company; or
- there is present obligation that arises from past events but it is not probable that an outflow of resources embodying economic benefits will be required to settle the obligation or the amount of the obligation cannot be measured with sufficient reliability.

2.26 Financial instruments - Initial recognition and subsequent measurement

Initial Recognition

All financial assets and liabilities are initially measured at cost which is the fair value of the consideration given or received. These are subsequently measured at fair value, amortised cost or cost as the case may be. Regular way purchases and sales of financial assets are recognised on trade date, being the date on which the Company commits to purchase the financial asset.

Classification of financial assets

The Company classifies its financial instruments in the following categories:

- at fair value through profit or loss (FVTPL),
- at fair value through other comprehensive income (FVTOCI), or
- at amortised cost.

The Company determines the classification of financial assets at initial recognition. The classification of instruments (other than equity instruments) is driven by the Company's business models for managing the financial assets and their contractual cash flow characteristics.

Financial assets that meet the following conditions are subsequently measured at amortised cost:

- the financial assets is held within a business model whose objective is to hold financial assets in order to collect contractual cash flows; and
- the contractual terms of the financial asset give rise on specified dates to cash flows that are solely payments of principal and interest on the principal amount outstanding.

Notes to and Forming Part of the Financial Statements

For the year ended December 31, 2023

Financial assets that meet the following conditions are subsequently measured at FVTOCI:

- the financial asset is held within a business model whose objective is achieved by both collecting contractual cashflows and selling the financial assets; and
- the contractual terms of the financial asset give rise on specified dates to cash flows that are solely payments of principal and interest on the principal amount outstanding.

By default, all other financial assets are subsequently measured at FVTPL.

Classification of financial liabilities

The Company classifies its financial liabilities in the following categories:

- at fair value through profit and loss (FVTPL), or
- at amortised cost.

Financial liabilities are measured at amortised cost, unless they are required to be measured at FVTPL (such as instruments held for trading or derivatives) or the Company has opted to measure them at FVTPL.

Subsequent measurement

(i) Financial assets at FVTOCI

Elected investments in equity instruments at FVTOCI are initially recognised at fair value plus transaction costs. Subsequently, they are measured at fair value, with gains or losses arising from changes in fair value recognised in other comprehensive income / (loss).

(ii) Financial assets and liabilities at amortised cost

Financial assets and liabilities at amortised cost are initially recognised at fair value, and subsequently carried at amortised cost, and in the case of financial assets, less any impairment.

(iii) Financial assets and liabilities at FVTPL

Financial assets and liabilities initially carried at FVTPL are initially recorded at fair value and transaction costs are expressed in the statement of profit or loss and other comprehensive income. Realised and unrealised gains and losses arising from changes in the fair value of the financial assets and liabilities held at FVTPL are included in the statement of profit or loss in the period in which they arise.

Where management has opted to recognise a financial liability at FVTPL, any changes associated with the Company's own credit risk will be recognised in other comprehensive income / (loss). Currently, there are no financial liabilities designated at FVTPL.

Impairment of financial asset

The Company recognises loss allowance for Expected Credit Loss (ECL) on financial assets measured at amortised cost and fair value through OCI at an amount equal to life time ECLs except for the following, which are measured at 12 months ECLs:

- bank balances for whom credit risk (the risk of default occurring over the expected life of the financial instrument) has not increased since the inception.
- employee receivables.
- other short term receivables that have not demonstrated any increase in credit risk since inception.

Loss allowance for trade receivables are always measured at an amount equal to life time ECLs.

Notes to and Forming Part of the Financial Statements

For the year ended December 31, 2023

The Company considers a financial asset in default when it is more than 30 days past due.

Life time ECLs are the ECLs that results from all possible default events over the expected life of a financial instrument. 12 month ECLs are portion of ECL that result from default events that are possible within 12 months after the reporting date.

ECLs are a probability weighted estimate of credit losses. Credit losses are measured as the present value of all cash shortfalls (i.e. the difference between cash flows due to the entity in accordance with the contract and cash flows that the Company expects to receive).

The gross carrying amount of a financial asset is written off when the Company has no reasonable expectation of recovering a financial asset in its entirety or a portion thereof.

Derecognition

(i) Financial assets

The Company derecognises financial assets only when the contractual rights to cash flows from the financial assets expire or when it transfers the financial assets and substantially all the associated risks and rewards of ownership to another entity. On derecognition of a financial asset measured at amortised cost, the difference between the asset's carrying value and the sum of the consideration received and receivable is recognised in profit or loss. In addition, on derecognition of an investment in a debt instrument classified as FVTOCI, the cumulative gain or loss previously accumulated in the investments revaluation reserve is reclassified to profit or loss. In contrast, on derecognition of an investment in equity instrument which the Company has elected on initial recognition to measure at FVTOCI, the cumulative gain or loss previously accumulated in the investments revaluation reserve is not reclassified to profit or loss, but is transferred to statement of changes in equity.

(ii) Financial liabilities

The Company derecognises financial liabilities only when its obligations under the financial liabilities are discharged, cancelled or expired. The difference between the carrying amount of the financial liability derecognised and the consideration paid and payable, including any non cash assets transferred or liabilities assumed, is recognised in the statement of profit or loss and other comprehensive income.

Off-setting of financial assets and liabilities

Financial assets and liabilities are off-set and net amount is reported in the statement of financial position if the Company has a legal right to set off the transaction and also intends either to settle on a net basis or to realise the asset and settle the liability simultaneously.

		Note	2023 (Rupees	2022 in thousand)
3.	PROPERTY, PLANT AND EQUIPMENT			
	Operating assets	3.1	1,380,918	1,264,102
	Capital work-in-progress	3.2	226,754	66,511
			1,607,672	1,330,613

Notes to and Forming Part of the Financial Statements

For the year ended December 31, 2023

Freehold Hold Hol					: (440	Contracts				7. 1.1.0	
Rupees in thousand Rupees Rupe		Freehold	Lease	on freehold land	on lease hold land	and machinery	and office equipment	Computer hardware	Vehicles	equipment and tools	Kignt of use assets (Note 3.1.2)	Total
4,334 70,945 392,204 149,375 189,149 50,146 66,660 96,191 176,817 68,281 1; - (824) 13,120						•	Rupees in t	housand				
4,334 70,945 392,204 149,375 189,149 50,146 66,660 96,191 176,817 68,281 1,127,869 1 1,220,896 3,688 3,766 16,005 3,064 17,789 11,444 1.27 176,817 104,942 11,444 1.27 17,889 11,394 1,276 1,1344 1,127 1,1344 1,127 1,1344 1,127 1,1344 1,127 1,1344 1,127 1,1344 1,127 1,1344 1,127 1,134 1,127 1,12	Net carrying value basis Year ended December 31, 2023											
- (824) (13,120) (4,652) (13,544) (13,126) (14,617) (1,785) (14,275) (14,617) (1,785) (14,275) (14,617) (1,785) (14,275) (14,617) (1,785) (14,275) (14,617) (1,785) (14,275) (14,617) (1,785) (14,275) (14,617) (1,785) (14,275) (14,617) (14	Opening net book value Additions	4,334	70,945	392,204 27,869	149,375	189,149 1,920	50,146 113,156	66,660 49,071	96,191 104,942	176,817 11,464	68,281	1,264,102 308,422
1. - - - - - - - - -	Disposals (Note 3.1.3)											
2022 4,334 70,121 406,953 144,720 159,091 149,062 76,179 149,685 166,767 54,006 11,376 14,334 70,121 406,953 144,720 159,091 149,062 76,179 149,685 166,767 54,006 11,378 11,434 70,121 406,953 144,720 159,091 149,062 76,179 149,685 166,767 54,006 11,378 11,434 70,121 406,953 144,720 159,091 149,062 76,179 149,685 166,767 54,006 11,378 11,434 71,769 388,782 150,061 111,657 33,783 110,213 72,930 120,190 - 16,292 288 - 16,292 14,334 70,945 392,204 149,375 189,149 50,146 66,660 96,191 176,817 176,817 176,817 176,817 176,817 176,817 176,817 176,817 176,817 177,103 188,546) 189,393 19,374 17,374 21,374 2	Cost Accumulated depreciation	1 1			1 1	20,596 (20,043)	3,658 (2,962)	3,766 (3,385)	16,005 (14,611)	3,061 (1,785)		47,086 (42,786)
- (824) (13,120) (4,655) (31,425) (13,544) (39,171) (50,054) (20,238) (14,275) (11 4,334 70,121 406,953 144,720 159,091 149,062 76,179 149,685 166,767 54,006 1,33 - (11,478) (140,650) (41,956) (349,804) (47,653) (89,056) (173,889) (54,333) (17,368) (99,056) (173,889) (17,368) (17,368) (17,368) (17,368) (17,368) (17,368) (17,368) (17,368) (17,368) (17,368) (17,368) (17,368) (17,368) (17,368) (17,368) (17,368) (17,368) (17,368) (17,368) (17,374 4,4.25) (17,374 4,4.334 70,124 19,575 189,149 50,146 66,660 96,191 176,817 68,281 1,20 - (824) (12,870) (4,643) (24,238) (7,128) (20,370) (31,988) (14,902) (30,993) (11,492) (12,870) (12,870) (31,989) (31,988) (14,902) (31,939) (17,374 2,00) (138,546) (35,930) (31,988) (13,939) (31,938) (13,939) (31,939)	-] '] '	553	969	381	1,394	1,276] '	4,300
2022 4,334 70,121 406,953 144,720 159,091 149,062 76,179 149,685 166,767 54,006 1,334 1 4,334 81,599 547,603 186,676 508,895 196,715 165,235 323,674 221,150 71,374 2,33 2002 4,334 70,121 406,953 144,720 159,091 149,062 76,179 149,685 166,767 54,006 1,334 2002 4,334 71,769 388,782 150,061 111,657 33,723 10,213 72,930 120,190 - 96 1 - 16,292 3,957 101,730 23,851 77,105 55,249 71,529 71,374 4,534 -	Depreciation charge	٠	(824)	(13,120)	(4,655)	(31,425)	(13,544)	(39,171)	(50,054)	(20,238)	(14,275)	(187,306)
4,334 81,599 547,603 186,676 508,895 196,715 165,235 323,674 221,150 71,374 2,33 (17,368) (97,065) (17,369) (41,956) (41,956) (41,956) (41,956) (41,956) (41,956) (41,956) (41,956) (41,956) (41,956) (41,956) (41,956) (41,956) (41,958) (41,958) (41,968) (41	Closing net book value	4,334	70,121	406,953	144,720	159,091	149,062	76,179	149,685	166,767	54,006	1,380,918
4,334 81,599 547,603 186,676 508,895 196,715 165,235 323,674 221,150 71,374 2,334 - (11,478) (140,650) (41,956) (349,804) (47,653) (89,056) (173,989) (54,383) (17,368) (9,056) 2022 4,334 70,121 406,953 144,720 159,091 149,062 76,179 149,685 166,767 54,006 1,38 9022 4,334 71,769 388,782 150,061 111,657 33,723 10,213 72,930 120,190 - 9 1 - 16,292 3,957 101,730 23,851 77,105 55,249 71,529 71,374 4 1 -	Gross carrying value basis At December 31, 2023											
2022 4,334 70,121 406,953 144,720 159,091 149,062 76,179 149,685 166,767 54,006 1,38 2022 4,334 71,769 388,782 150,061 111,657 33,723 10,213 72,930 120,190 - 9 - 16,292 3,957 101,730 23,851 77,105 55,249 71,529 71,374 44 16,292 3,957 101,730 23,851 77,105 55,249 71,529 71,374 44 (824) (12,870) (4,643) (24,238) (7,128) (20,370) (31,988) (14,902) (3,093) (11 (824) (12,870) (4,643) (24,238) (7,128) (20,370) (31,988) (14,902) (3,093) (11 (824) (12,870) (4,643) (24,238) (7,128) (20,370) (31,988) (14,902) (3,093) (7,128) (12,870) (37,301) (338,422) (35,270) (138,546) (35,930) (3,093) (7,128) (3,093) (7,128)	Cost	4,334	81,599	547,603	186,676	508,895	196,715	165,235	323,674	221,150	71,374	2,307,255
2022 4,334 70,121 400,753 144,720 159,091 149,062 70,179 149,685 166,767 54,006 1,334 4,334 71,769 388,782 150,061 111,657 33,723 10,213 72,930 120,190 - 99 - - 16,292 3,957 101,730 23,851 77,105 55,249 71,529 71,374 44 -	Accullulated depreciation	' ' ' '	10,470)	(140,030)	(41,730)	(347,004)	(47,033)	(000,40)	(1/3,707)	(504,505)	(000,11)	(720,337)
4,334 71,769 388,782 150,061 111,657 33,723 10,213 72,930 120,190 - 99 - - - 16,292 3,957 101,730 23,851 77,105 55,249 71,529 71,374 4 -	Net book value	4,334	70,121	406,953	144,720	159,091	149,062	76,179	149,685	166,767	54,006	1,380,918
4,334 71,769 388,782 150,061 111,657 33,723 10,213 72,930 120,190 - 99 - - 16,292 3,957 101,730 23,851 77,105 55,249 71,529 71,374 4 -	Net carrying value basis Year ended December 31, 2022											
16,292 3,957 101,730 23,851 77,105 55,249 71,529 71,374 47 16,292 3,957 101,730 23,851 77,105 55,249 71,529 71,374 47 300 288	Opening net book value	4,334	71,769	388,782	150,061	111,657	33,723	10,213	72,930	120,190		69,659
- (824) (12,870) (4,643) (24,238) (750) (641) (44,1) (4,251) (425) - (3,785) (13,785) (13,785) (14,902	Additions Disposals	ı	1	16,292	3,957	101,730	23,851	77,105	55,249	71,529	71,374	421,087
- (824) (12,870) (4,643) (750) (641) (4,251) (425)	+300					3 785	1 050	000	1751	125	•	10 /// 01
- (824) (12,870) (4,643) (24,238) (7,128) (20,370) (31,988) (14,902) (3,093) 4,334 70,945 392,204 149,375 189,149 50,146 66,660 96,191 176,817 68,281 1 4,334 81,599 519,734 186,676 527,571 87,217 119,930 234,737 212,747 71,374 2 - (10,654) (127,530) (37,301) (338,422) (37,071) (53,270) (138,546) (35,930) (3,093)	Accumulated depreciation	ı		1	ı	(3,785)	(750)	(641)	(4,251)	(425)	1	(9,852)
- (824) (12,870) (4,643) (24,238) (7,128) (20,370) (31,988) (14,902) (3,093) (3,093) (4,334 70,945 392,204 149,375 189,149 50,146 66,660 96,191 176,817 68,281 1 4,334 81,599 519,734 186,676 527,571 87,217 119,930 234,737 212,747 71,374 2 1 1,0654) (127,530) (37,301) (338,422) (37,071) (53,270) (138,546) (35,930) (3,093)							300	288				588
4,334 70,945 392,204 149,375 189,149 50,146 66,660 96,191 176,817 68,281 1 4,334 81,599 519,734 186,676 527,571 87,217 119,930 234,737 212,747 71,374 2 1 - (10,654) (127,530) (37,301) (338,422) (37,071) (53,270) (138,546) (35,930) (3,093)	Depreciation charge	•	(824)	(12,870)	(4,643)	(24,238)	(7,128)	(20,370)	(31,988)	(14,902)	(3,093)	(120,056)
4,334 81,599 519,734 186,676 527,571 87,217 119,930 234,737 212,747 71,374 2 - (10,654) (127,530) (37,301) (338,422) (37,071) (53,270) (138,546) (35,930) (3,093)	Closing net book value	4,334	70,945	392,204	149,375	189,149	50,146	099'99	96,191	176,817	68,281	1,264,102
4,334 81,599 519,734 186,676 527,571 87,217 119,930 234,737 212,747 71,374 2 depreciation - (10,654) (127,530) (37,301) (338,422) (37,071) (53,270) (138,546) (35,930) (3,093)	Gross carrying value basis At December 31, 2022											
depreciation (0.5,00) (0.5,00) (1.0,10) (1.0,10) (0.00,12) (0.00,10) (0.00,10)	Cost	4,334	81,599	519,734	186,676	527,571	87,217	119,930	234,737	212,747	71,374	2,045,919
700 0	אכנים וומומנים מכלון ככומנוסון		(+00,01)	(000,000)	(100, 10)	(330,422)	(1 (0) (0)	(0,7,7,7)	(100,010)	(00,700)	(5,0,0)	(10,101)

Annual Report 2023

Notes to and Forming Part of the Financial Statements

For the year ended December 31, 2023

3.1.1 Particulars of immovable property (i.e. land and building) in the name of the Company are as follows:

Location	Usage	Total Area (acres)
Sakhi Sarwar Road, P.O. Box 38, Dera Ghazi Khan	Assembling Plant / Staff Colony	90
Plot No. 20, Industrial Estate, Near Mill No, 4, Multan	Marketing Centre	10
J6CV - 58 , Sheikhupura Road, Lahore	Marketing Centre	1.86
Tractor House, 102-B, 16th East Street, DHA Phase I,		
Off. Korangi Road, Karachi	Head Office	0.18

- **3.1.2** This represents lease of premises acquired for business operations in Lahore.
- 3.1.3 Details of property, plant and equipment disposed off, having net book value in excess of five hundred thousand rupees or more are as follows:

	Original cost	Accumulated depreciation	Book value	Sale proceeds	Gain on disposal	Mode of disposal	Particulars of buyer	Relationship with buyer		
	(Rupees in '000)									
Vehicles										
Toyota Yaris 1330cc	2,625	(1,313)	1,312	4,000	2,688	Insurance claim	EFU Insurance	Insurer		

3.2 Capital Work-In-Progress

		2	023			202	22	
	Balance as at January 1, 2023	Additions Notes 3.2.1 & 3.2.2	Transfers	Balance as at December 31, 2023	Balance as at January 1, 2022	Additions	Transfers	Balance as at December 31, 2022
				Rupees in t	thousand			
Civil works	27,810	96,508	(114,021)	10,297	101,517	8,592	(82,299)	27,810
Software	-	164,338	-	164,338	-	-	-	-
Factory equipment and tools	-	-	-	-	1,952	-	(1,952)	-
Advances to suppliers	38,701	292,371	(278,953)	52,119	40,379	99,462	(101,140)	38,701
Total	66,511	553,217	(392,974)	226,754	143,848	108,054	(185,391)	66,511

- 3.2.1 These include expenditure incurred mainly in respect of renovation of premises acquired for business operations in Lahore amounting to Rs. 84.71 million (2022: Rs 8.59 million).
- 3.2.2 These include expenditure amounting to Rs. 164 million (2022: Nil) incurred for the purposes of implementation of SAP S/4 HANA cloud system. The implementation is expected to be completed in 2024 and the system will be available for use once implemented.

Notes to and Forming Part of the Financial Statements

For the year ended December 31, 2023

		2023 (Rupees	2022 s in thousand)
4.	INTANGIBLE ASSETS		
	Net carrying value basis		
	Opening net book value	654	1,298
	Additions	330	251
	Amortisation	(489)	(895)
	Closing net book value	495	654
	Gross carrying value basis		
	Cost	17,670	17,339
	Accumulated amortisation	(17,175)	(16,685)
	Net book value	495	654
		2023	2022
	Average remaining useful life in years	1.7	1.7

Intangibles include commercially acquired computer softwares.

		2023 (Rupees	2022 in thousand)
5.	DEFERRED TAX ASSET		
	(Credit) / debit balances arising on account of:		
	- accelerated tax depreciation allowances		
	compensated absences	(162,930)	(144,295)
	 deferred staff benefits - compensated absences 	40,232	24,290
	- provision for impairment on investment	-	16,269
	 provision for slow moving inventories 	98,389	75,927
	 provision for doubtful receivables 	4,592	9,705
	- provision for sales tax	24,950	21,112
	- provision others	40,586	24,588
	- provision warranty	10,032	8,940
	 provision for special excise duty 	51,732	43,774
	- lease liabilities	22,389	21,509
		129,972	101,819

5.1 Under the Finance Act, 2019, corporate rate of tax has been fixed at 29% for tax year 2020 and onwards. As per Finance Act, 2023, companies operating in certain sectors, including automobile, having income above Rs. 500 million are liable to pay super tax at 10% for tax year 2023 and onwards. Accordingly, deferred tax assets and liabilities have been recognised using the expected applicable rate of 39%.

Notes to and Forming Part of the Financial Statements

For the year ended December 31, 2023

			2023	2022
		Note	(Rupees ii	1 thousand)
6.	INVENTORIES			
	Raw materials and components – including in transit Rs. 1,232.99 million			
	(2022: Rs. 532.69 million)	6.1	5,233,080	2,889,465
	Less: Provision for obsolescence	6.2	(367,524)	(282,145)
			4,865,556	2,607,320
	Work-in-process		122,732	88,231
	Stores and spares		136,096	175,662
	Less: Provision for obsolescence	6.2	(14,346)	(21,414)
			121,750	154,248
	Finished goods			
	 tractors and implements 		945,811	2,400,451
	Less: Provision for obsolescence	6.2	-	(4,960)
			945,811	2,395,491
	Trading stock – spare parts		28,650	18,284
			6,084,499	5,263,574

6.1 The amount includes raw materials of Rs. 0.46 million (2022: Rs. 0.46 million) held by third parties.

			Note	2023 (Rupees i	2022 n thousand)
6.2	Prov	ision for obsolescence			
	(i) I	Raw material			
		Balance as at January 1 Charge for the year		282,145 85,379	226,904 55,241
		Balance as at December 31		367,524	282,145
	(ii) :	Stores and spares			
		Balance as at January 1 (Reversal) / charge for the year		21,414 (7,068)	18,640 2,774
		Balance as at December 31		14,346	21,414
	(iii) I	Finished goods			
		Balance as at January 1 (Reversal) / charge for the year		4,960 (4,960)	4,027 933
		Balance as at December 31		-	4,960
7.	TRAI	DE RECEIVABLES			
		ecured : Provision against doubtful receivables	7.1 7.2	11,776 (11,776)	191,230 (29,410)
				-	161,820

Notes to and Forming Part of the Financial Statements

For the year ended December 31, 2023

7.1 As at December 31, the age analysis of trade receivables is as follows:

	Note	2023 (Rupee	2022 s in thousand)
	Not yet due	_	81,776
	1 to 6 months	-	96,870
	6 to 12 months	-	9,608
	More than 1 year	11,776	2,976
		11,776	191,230
7.2	Provision for doubtful receivables		
	Balance as at January 1	29,410	2,826
	Provision made during the year	-	26,584
	Written down during the year	(17,634)	-
	Balance as at December 31	11,776	29,410
8.	LOANS AND ADVANCES – considered good		
	Loans and advances to employees 8.1	11,509	7,335
	Advances to suppliers for goods and services	84,206	83,770
		95,715	91,105

8.1 These represent current portion of interest free loans given to employees under employee loan schemes to facilitate purchase of domestic appliances and motor cycles. The said loans are repayable over a period of 24 to 36 months and are secured against provident fund balances.

		Note	2023 (Rupees ir	2022 1 thousand)
9.	TRADE DEPOSITS AND SHORT-TERM PREPAYMENTS			
	LC margin against imports	9.1	23,039	364,784
	Prepayments	9.2	84,936	7,606
	Deposit with government authority	9.3	215,282	-
	Other deposits		1,591	513
			324,848	372,903

- 9.1 This includes Nil (2022: Rs. 360.81 million) being 100% cash margin on import of specified items kept with commercial banks in accordance with the requirements of Circular No. 02 of 2017 of Banking Policy & Regulations Department, State Bank of Pakistan. During the year, the said circular has been withdrawn vide Circular No. 06 of 2023.
- 9.2 This includes prepayment of subscriptions amounting to Rs. 77.94 million (2022: Nil) in respect of cloud and related services.
- 9.3 This represents security deposit paid to Customs as a security for releasing container from the port without paying Customs duty due to non-availability of EDB quota.
- **9.4** These deposits do not carry any mark-up.

Notes to and Forming Part of the **Financial Statements**

For the year ended December 31, 2023

		Note	2023 (Rupees	2022 s in thousand)
10.	OTHER RECEIVABLES			
	Receivable from CNH Industrial N.V.	10.1	-	4,632
	Others		201	201
			201	4,833

10.1 The maximum aggregate due from the related party at the end of any month during the year was Rs. 4.63 million (2022: Rs. 4.63 million).

		Note	(Rupees in thousand)	
11.	REFUNDS DUE FROM THE GOVERNMENT			
	Sales tax Less: Provision for Sales Tax	11.1	4,274,428 (63,975)	4,267,370 (63,975)
	Special excise duty	11.2	4,210,453 -	4,203,395
			4,210,453	4,203,395

11.1 This represents a sales tax refund which has been accumulating since July 2019. The company has filed Refund applications through RCPS (Refund Claim Preparation System) of FBR. However, processing of refund through STARR (Sales Tax Automated Refund Repository) and RPOs (Refund Payment Orders) are pending at FBR end. The sales tax refund claims have been filed under Agricultural Tractor Refund Rules stipulated under SRO 363(I)/2012 and SRO 563(I)/2022. The company had challenged the retrospective change in Agricultural Tractor Sales tax refund rules in the Honourable Sindh High Court (SHC) where the court has directed the Company to take up the matter with the FBR. The company intends to challenge the decision of SHC in Honourable Supreme Court of Pakistan. Based on facts, legal advice, and legal precedents the refund claim of the company is legitimate, that it shall eventually be realized in full.

	2023 (Rupees	2022 in thousand)
11.2 Balance as at January 1	132,647	132,647
Provisions	(132,647)	(132,647)
Balance as at December 31	-	-

Special Excise Duty was levied on tractor components through Finance Act, 2008 from July 2007 at the rate of 1% of the invoice value, which was subsequently discontinued in June 2011. This 1% was refundable in the same manner as normal sales tax refunds.

Due to non-routine processing of the SED refunds the outstanding balance kept accumulating to the tune of Rs. 251 million till September 2013.

The matter was then taken up with the Federal Tax Ombudsman (FTO), and an appeal in this regard was filed. FTO decided the matter in the Company's favor and directed FBR to process the unprocessed claim. Certain claims were processed and refund payment order (RPO) of Rs. 135 million was issued till December 2019.

In 2019, the Company re-assessed its assessment for recovery of Special excise duty recoverable since 2008 and after due consideration on a prudent basis a provision of Rs 132.60 million has been created against balance for special excise duty.

Notes to and Forming Part of the **Financial Statements**

For the year ended December 31, 2023

		Note	2023 (Rupees	2022 s in thousand)
12.	OTHER FINANCIAL ASSET			
	Investment			
	Held at amortised cost - Certificate of Investment		-	49,300
	Less: Provision for impairment	12.1	-	(49,300)
			_	_

12.1 This represents investment in Certificate of Investment (COI) of Saudi Pak Leasing Company Limited (SPLCL) which matured in January 2009, however, encashment proceeds were not received due to liquidity problem of SPLCL. The Board of Directors filed a winding-up petition against SPLCL in Sindh High Court for recovery of the said outstanding amount and appointed M/s Saiduddin and Co. for the said purpose.

In 2018, the Company entered into a settlement agreement with SPLCL through The High Court and accordingly, petition was disposed off by the High Court. During the current year, the Company has received Rs. 44 million (2022: Nil) from SPLCL under an out of court settlement.

		Note	2023 (Rupees i	2022 in thousand)
13.	CASH AND BANK BALANCES			
	With banks in			
	Conventional			
	Current accountsSavings and deposit accounts	13.1	295,911 436,412	6,936 216,577
	Islamic			
	Current accountsSavings and deposit accounts	13.1	49,486 107,975	59,339 210,490
	Cash in hand		1,093	890
	Demand drafts in hand		832,572	233,758
			1,723,449	727,990

13.1 During the year, the mark-up / profit rates on savings and deposit accounts range from 7.51% to 21.05% per annum (2022: 7% to 14.5% per annum).

Notes to and Forming Part of the **Financial Statements**

For the year ended December 31, 2023

		2023 2022 (Rupees in thousand)	
14.	SHARE CAPITAL		
14.1	Authorised share capital		
	120,000,000 ordinary shares of Rs. 5 each (2022: 120,000,000 ordinary shares of Rs. 5 each)	600,000	600,000

14.2 Issued, subscribed and paid-up capital

	ry shares of . 5 each			
2022	2023		2023 (Rupees	2022 s in thousand)
4,500,000	4,500,000	Shares allotted for consideration paid in cash	22,500	22,500
53,464,201	53,464,201	Shares allotted as bonus shares	267,321	267,321
57,964,201	57,964,201		289,821	289,821

- **14.3** All ordinary shares rank equally with regard to the Company's residual assets. Holders of these shares are entitled to dividends as declared from time to time and are entitled to one vote per share at general meetings of the Company.
- 14.4 As at December 31, 2023, Al-Futtaim Industries Company LLC, U.A.E., the holding company, and CNH Industrial N.V. (formerly CNH Global N.V.), an associated company, held 50%, i.e., 28,992,705 (2022: 28,992,705) and 43%, i.e., 25,022,379 (2022: 25,022,379) shares of Rs. 5 each respectively.

		(Rupees in thousand)		
15.	LEASE LIABILITY			
	Balance as at January 1 Additions to lease liability Unwinding of finance cost Lease rentals paid	65,178 - 9,804 (17,574)	71,374 2,173 (8,369)	
	Balance as at December 31	57,408	65,178	
	Current portion Non-current portion	10,990 46,418 57,408	7,455 57,723 65,178	

Notes to and Forming Part of the **Financial Statements**

For the year ended December 31, 2023

15.1 Lease liabilities payable are as follows:

	20	2023		22
	Minimum lease payments	Interest	Present value of minimum lease payments	Present value of minimum lease payments
	(Rupees in thousand)			
Less than one year Between one and five years	19,332 56,909	(8,342) (10,491)	10,990 46,418	7,455 57,723
	76,241	(18,833)	57,408	65,178

15.2 Finance charge at rate of 17.06% (2022: 17.06%) per annum has been used for discounting factor.

		Note	2023 2022 (Rupees in thousand)	
16.	TRADE AND OTHER PAYABLES			
	Creditors	16.1	142,605	897,243
	Bills payable to foreign supplier		141,424	-
	Freight payable to Al Futtaim Logistics			
	- associated company		165,936	133,317
	Accrued liabilities	16.2	2,366,673	831,116
	Accrued markup		8,291	121,294
	Deposits	16.3	77,180	76,180
	Taxes deducted at source		48,519	18,854
	Workers' Welfare Fund	16.4	106,231	84,579
	Workers' Profit Participation fund		11,864	-
	Payable to employees' provident fund	16.5	-	25,476
	Royalty payable to CNH Industrial N.V.			
	- associated company		609,811	317,795
	Provision for warranty services	16.6	25,722	27,091
	Others		108,314	118,973
			3,812,570	2,651,918

- 16.1 These include amount payable to a related party, CNH Industrial N.V. (formerly CNH Global N.V.), amounting to Rs. 1.55 million (2022: Rs. 1.64 million) against purchases made in 2021.
- 16.2 This includes liabilities amounting to Rs. 1,232.99 million (2022: Rs. 532.69 million) pertaining to raw material and components in transit.
- 16.3 These include security deposits received from dealers / customers utilisable for the purpose of the business in accordance with requirements of written agreements, in terms of section 217 of the Companies Act, 2017.

196

Al-Ghazi Tractors Limited

Annual Report 2023

Notes to and Forming Part of the Financial Statements

For the year ended December 31, 2023

	2023 (Rupees in	2022 thousand)
16.4 Workers' Welfare Fund		
Balance as at January 1 Allocation for the year	84,579 104,283	85,222 82,348
Less: Amount paid during the year	188,862 (82,631)	167,570 (82,991)
Balance as at December 31	106,231	84,579

16.5 All investments out of provident fund have been made in the in collective investment schemes, listed equity and listed debt securities in accordance with the provisions of section 218 of the Companies Act, 2017 and the rules formulated for the purpose.

		2023 (Rupee:	2022 s in thousand)
16.6	Provision for warranty services:		
	Balance as at January 1	27,091	19,012
	Recognised during the year	27,307	37,925
	Expenses against provision	(28,676)	(29,846)
	Balance as at December 31	25,722	27,091

17. CUSTOMERS' AND DEALERS' ADVANCES

These represent amount received in advance from customers against performance obligations / sales to be made in subsequent periods i.e. sale of tractors, and carry no mark-up. Advance received from customer is recognised as revenue when the performance obligation in accordance with the policy as described in note 2.20 is satisfied.

During the year, the Company recognised revenue amounting to Rs. 126.20 million (2022: Rs. 3,390 million) out of the advance balance outstanding at beginning of the year.

18. UNPAID DIVIDEND

This represents unpaid dividend for the year ended December 31, 2021, awaiting approval from the State Bank of Pakistan.

		Note	2023 (Rupees	2022 s in thousand)
19.	SHORT TERM FINANCING - under mark up / profit arrangement			
	Islamic Finances	19.1 & 19.3	1,648,653	2,784,973
	Conventional Finances	19.2 & 19.3	-	924,399
			1,648,653	3,709,372

Notes to and Forming Part of the Financial Statements

For the year ended December 31, 2023

- 19.1 The facility for running musharkah available from banks amounted to Rs. 3,500 million (2022: Rs. 3,500 million) out of which the amount unavailed at the year end was Rs. 1,851.35 million (2022: Rs. 715.03 million). Rates of profit ranges from one month KIBOR plus 0.4% (2022: one month KIBOR plus 0.4%) to three months KIBOR plus 0.25% (2022: three months KIBOR plus 0.25%) per annum.
- 19.2 The facility for running finance available from banks amounted to Rs. 2,000 million (2022: Rs. 1,500 million) out of which the amount unavailed at the year end was Rs. 2,000 million (2022: Rs. 576.6 million). Rates of mark-up ranges from one month KIBOR plus 0.25% (2022: one month KIBOR plus 0.5%) to three months KIBOR plus 1% (2022: three months KIBOR plus 1%) per annum. Running finance facility payable on demand amounted to Nil (2022: Rs. 809.4 million).
- **19.3** The facilities for opening letters of credit and guarantees as at December 31, 2023, amounted to Rs. 4,350 million (2022: Rs. 2,850 million) out of which unutilised balance at year end amounted to Rs. 935.82 million (2022: Rs. 2,003.79 million).

The above arrangements are secured by way of hypothecation of selected plant and machinery and pari-passu charge against hypothecation of Company's present and future current assets amounting to Rs. 9,336 million (2022: Rs. 6,670 million)

20. COMMITMENTS

Commitments for capital expenditure outstanding as at December 31, 2023, amounted to Rs. 460.91 million (2022: Rs. 53.69 million).

21. REVENUE FROM CONTRACTS WITH CUSTOMERS

		2023			2022	
	Tractors	Trading goods and others	Total	Tractors	Trading goods and others	Total
			Rupees in	thousand		
Local sales Export sales	34,827,124 119,134	356,830 -	35,183,954 119,134	29,393,168 10,275	278,665 -	29,671,833 10,275
	34,946,258	356,830	35,303,088	29,403,443	278,665	29,682,108
Less: - Discounts,						
Commissions and incentives	(676,833)	(6,549)	(683,382)	(425,183)	(5,235)	(430,418)
- Sales tax	-	(76,161)	(76,161)	(1,006,952)	(42,926)	(1,049,878)
	(676,833)	(82,710)	(759,543)	(1,432,135)	(48,161)	(1,480,296)
	34,269,425	274,120	34,543,545	27,971,308	230,504	28,201,812

- **21.1** These financial statements do not include disclosure relating to IFRS 8 "Operating Segments" as the Company is considered to be a single operating segment.
- 21.2 Management considers that revenue from its ordinary activities are shariah compliant.

Notes to and Forming Part of the **Financial Statements**

For the year ended December 31, 2023

		Note	2023 (Rupees i	2022 n thousand)
22.	COST OF SALES			
	Manufactured goods			
	Raw materials and components consumed	22.1	24,759,178	23,667,081
	Salaries, wages and benefits		654,555	499,149
	Charge for defined benefit plan		14,092	8,698
	Charge for defined contribution plan		11,442	7,493
	Stores and supplies		313,050	315,493
	Royalty and technical fee		296,557	242,101
	Insurance		3,062	2,194
	Depreciation		75,193	54,392
	Fuel, power and electricity		154,838	114,965
	Inwards freight and transportation		13,454	23,145
	Repairs and maintenance		174,072	86,450
	Travelling, vehicle running and entertainment		24,878	18,732
	Rent, rates and taxes		1,734	1,176
	Communication		1,197	635
	Printing and stationery		4,878	16,173
	Others		19,126	4,925
	Opening stock of work-in-process		88,231	104,727
	Closing stock of work-in-process		(122,732)	(88,231)
	Cost of goods manufactured		26,486,805	25,079,298
	Opening stock of finished goods		2,395,491	318,164
	Closing stock of finished goods		(945,811)	(2,395,491)
			27,936,485	23,001,971
	Trading goods			
	Opening stock		18,284	16,559
	Purchases		194,358	140,120
			212,642	156,679
	Closing stock		(28,650)	(18,284)
			183,992	138,395
			28,120,477	23,140,366

22.1 In 2021, the Company received four show cause notices from Collector of Customs (Adjudication - I) for recovery of duty and taxes amounting to Rs. 394.74 million in respect of imports made during past years. Subsequently, the Collector of Customs (Adjudication - I) has decided these notices by upholding the charges levied in the notices. The Company filed appeals before Customs Appellate Tribunal, Karachi, against the order. The appeals were allowed in favour of the Company where the orders passed by Collector of Customs (Adjudication - I) was set aside. The Directorate of Intelligence and Investigation, Karachi, has filed three applications before Sindh High Court. The Company, based on the legal advisor's opinion, is confident that outcome of the case would be in the Company's favour.

Notes to and Forming Part of the **Financial Statements**

For the year ended December 31, 2023

	No	ote	2023 (Rupees	2022 s in thousand)
23.	DISTRIBUTION EXPENSES			
	Salaries, wages and benefits		148,049	109,775
	Charge for defined benefit plan		5,420	3,934
	Charge for defined contribution plan		5,118	3,471
	Insurance		2,891	2,196
	Provision against doubtful receivables		-	26,584
	Depreciation / amortisation		20,628	12,343
	Electricity		5,314	4,862
	Travelling, vehicle running and entertainment		36,341	29,317
	Repairs and maintenance		3,741	1,099
	Rent, rates and taxes		8,416	3,349
	Communication		6,601	2,036
	Advertisement and promotion		88,270	62,483
	After sales expense		44,232	7,729
	Warranty expense		27,307	37,925
	Freight charges		17,888	7,569
	Legal and professional charges		2,013	4,121
	Printing and stationery		2,044	1,236
	Others		5,190	2,915
			429,463	322,944
24.	ADMINISTRATIVE EXPENSES			
	Salaries, wages and benefits		404,498	222,202
	Charge for defined benefit plan		20,021	8,853
	Charge for defined contribution plan		13,184	8,637
	Insurance		6,732	2,874
	Depreciation		91,973	54,216
	Electricity		17,602	12,470
	Travelling, vehicle running and entertainment		101,761	20,974
	Repairs and maintenance		2,706	2,672
	Rent, rates and taxes		10,822	11,726
		& 24.2	218,094	57,359
	Communication		33,028	16,203
		1.3	8,775	13,450
	Advertising		471	112
	<u> </u>	1.4	88,195	
	Legal and professional charges		43,362	38,146
	Printing and stationery		7,374	2,230
	Donation		131	63,886
	Others		11,661	705
			1,080,390	536,715

- 24.1 This includes fee paid to directors amounting Rs. 8.59 million (2022: Rs. 7.22 million).
- 24.2 This includes subscription paid in respect of cloud and related services amounting to Rs. 197.43 million (2022: Nil).

Notes to and Forming Part of the Financial Statements

For the year ended December 31, 2023

		2023 (Rupee:	2022 s in thousand)
24.3	Auditors' remuneration		
	Audit fee	2,750	2,500
	Fee for limited review of half yearly financial statements	500	500
	Certification for compliance with Code of Corporate Governance, certifications for government and other agencies and other services	4,700	9,700
	Out of pocket expenses	4,700 825	750
	Out of pocket expenses	8,775	13,450

24.4 This represents transformation and consultancy charges in respect of quality and standards upgradation activity carried out during the year.

Note	(Rupee	s in thousand)
OTHER INCOME		
Income from financial assets Return on savings and deposit accounts	444,249	107,150
Income from other assets Scrap sales Provision against doubtful receivables written down Profit on disposal of Property, plant and equipment Recovery of other financial asset Others 12.1	43,173 17,635 10,581 44,000 453	73,710 - 2,226 - 1,527
	115,842	77,463
	560,091	184,613
OTHER EXPENSES		
Workers' Profit Participation Fund Workers' Welfare Fund Charge of provision against	252,178 104,283	204,120 82,348
slow moving and obsolete inventories	73,351	58,948
	429,812	345,416
FINANCE COSTS		
Bank charges and commission Mark up on Islamic financing Mark up on running finance Exchange loss Finance charges on finance lease	2,562 86,697 27,324 230,015 9,804	3,564 124,902 15,227 99,169 2,173 245,035
	Income from financial assets Return on savings and deposit accounts Income from other assets Scrap sales Provision against doubtful receivables written down Profit on disposal of Property, plant and equipment Recovery of other financial asset Others OTHER EXPENSES Workers' Profit Participation Fund Workers' Welfare Fund Charge of provision against slow moving and obsolete inventories FINANCE COSTS Bank charges and commission Mark up on Islamic financing Mark up on running finance Exchange loss	Income from financial assets Return on savings and deposit accounts Income from other assets Scrap sales Provision against doubtful receivables written down Profit on disposal of Property, plant and equipment Recovery of other financial asset Others OTHER EXPENSES Workers' Profit Participation Fund Workers' Welfare Fund Charge of provision against slow moving and obsolete inventories FINANCE COSTS Bank charges and commission Mark up on Islamic financing Mark up on running finance Exchange loss 43,173 43,173 43,173 17,635 10,581 10,581 12.1 44,000 45,381 12.1 44,000 45,381 115,842 560,091 252,178 429,812

Notes to and Forming Part of the Financial Statements

For the year ended December 31, 2023

		Note	2023 (Rupees	2022 in thousand)
28.	INCOME TAX EXPENSE			
	Current - for the year - prior year charge	28.2	1,869,622 233,849	1,257,936 398,237
	Deferred		(28,151)	(16,268)
			2,075,320	1,639,905

28.1 Relationship between tax expense and accounting profit:

	2023 (Perce	2022 entage)	2023 (Rupees	2022 in thousand)
Accounting profit before tax			4,687,092	3,795,949
Tax at applicable rate	29.00%	29.00%	1,359,257	1,100,825
Effect of final tax on exports	(0.11)%	(0.01)%	(4,936)	(305)
Tax credit	0.00%	(0.17)%	-	(6,380)
Tax effect on permanent differences	0.21%	(0.02)%	9,834	(583)
Super tax				
- Current year	10.25%	4.04%	480,409	153,250
- Prior year	4.99%	10.49%	233,849	398,237
Others	(0.07)%	(0.14)%	(3,093)	(5,139)
	44%	43%	2,075,320	1,639,905
Effective rate (percentage)			44%	43%

28.2 This represents super tax at the incremental rate of 6% under Finance Act, 2023, for the tax year 2023.

			2023	2022
29.	EARNINGS PER SHARE - Basic and diluted			
	Profit after taxation attributable to ordinary shareholders	(Rupees in thousand)	2,611,772	2,156,044
	Weighted average number of shares in issue during the year	(in thousand)	57,964	57,964
	Basic and diluted earnings per share	(Rupees)	45.06	37.20

29.1 A diluted earnings per share has not been presented as the Company does not have any convertible instruments in issue as at December 31, 2023 and 2022 which would have any effect on the earnings per share if the option to convert was exercised.

Notes to and Forming Part of the **Financial Statements**

For the year ended December 31, 2023

		Note	2023 (Rupees	2022 in thousand)
30.	CASH GENERATED FROM OPERATIONS			
	Profit before income tax		4,687,092	3,795,949
	Add / (less): Adjustment for non-cash charges and other items			
	Depreciation and amortisation Retirement benefits charge Recovery of other financial asset Gain on disposal of Property, plant and equipment Return on bank deposits Interest on lease liability Mark up on running finance		187,794 39,533 (44,000) (10,581) (444,249) 9,804 114,021 4,539,414	120,951 21,653 (2,226) (107,150) 2,173 140,129 3,971,479
			4,557,414	3,771,477
	Effect on cash flow due to working capital changes			
	Increase in current assets			
	Inventories Trade receivables Loans and advances Trade deposits and short-term prepayments Other receivables Refunds due from the Government		(820,925) 161,820 (4,610) 48,055 4,632 (7,058) (618,086)	(2,388,489) (157,169) 56,769 (258,131) 3,450 (1,219,949) (3,963,519)
	Ingresses / (degresses) in augment lightilities		(010,000)	(3,703,317)
	Increase / (decrease) in current liabilities Trade and other payables Customers' and dealers' advances		1,273,655 20,295 675,864	623,263 (3,377,375) (6,717,631)
	Cash generated from / (used in) operations		5,215,278	(2,746,152)
31.	CASH AND CASH EQUIVALENTS			
	Cash and bank balances Short term financing	13 19.2	1,723,449 -	727,990 (809,399)
			1,723,449	(81,409)

EMPLOYEE BENEFIT OBLIGATIONS / PREPAYMENTS

32.1 As stated in note 2.12 (ii) the Company operates an approved funded gratuity scheme for all its permanent employees. The scheme defines an amount of gratuity benefit that an employee will receive on retirement subject to a minimum qualifying period of service under the scheme. Actuarial valuation of the scheme is carried out every year and the latest actuarial valuations of the scheme was carried out as at December 31, 2023.

Notes to and Forming Part of the **Financial Statements**

For the year ended December 31, 2023

32.2 Plan assets held in trusts are governed by local regulations which mainly include Trust Act, 1882 (which is now repealed, and Provincial Trust Acts are promulgated in September 2020), Companies Act, 2017, Income Tax Rules, 2002, and Rules under the Trust deeds of the Plans. Responsibility for governance of the Plans, including investment decisions and contribution schedules, rests with the Board of Trustees. The Company appoints the trustees and all trustees are employees of the Company.

32.3 Risks on account of defined benefit plan

The Company faces the following risks on account of defined benefit plan:

Final Salary risk - The risk that the final salary at the time of cessation of service is greater than what the Company has assumed. Since the benefit is calculated on the final salary, the benefit amount would also increase proportionately.

Asset volatility - Most assets are invested in short term savings accounts. However, instruments in Openended Mutual Funds are subject to adverse fluctuation as a result of change of market price.

Discount rate fluctuation - The plan liabilities are calculated using discount rate set with reference to market yields on government bonds. A decrease in market yields on government bonds will increase plan liabilities.

Investment risks - The risk of the investment underperforming and not being sufficient to meet the liabilities. The risk is mitigated by closely monitoring the performance of plan investments.

Risk of insufficiency of assets - This is managed by making regular contribution to the fund as advised by the actuary.

32.4 The latest actuarial valuation of the Plan as at December 31, 2023 was carried out using the Projected Unit Credit Method. Details of the Fund as per the actuarial valuation are as follows:

		Note	2023 2022 (Rupees in thousand)	
32.5	Statement of financial position reconciliation as at December 31			
	Present value of defined benefit obligation	32.6	325,566	302,263
	Fair value of plan assets	32.7	(357,605)	(275,493)
			(32,039)	26,770
32.6	Movement in present value of defined benefit obligation			
	Obligation as at January 1		302,263	247,409
	Current service cost		43,696	26,454
	Interest expense		39,486	23,779
	Remeasurement on obligation		(48,980)	30,226
	Benefits paid		(10,899)	(25,605)
	Obligation as at December 31		325,566	302,263

Annual Report 2023

205

Notes to and Forming Part of the Financial Statements

For the year ended December 31, 2023

			2022 s in thousand)
32.7	Movement in the fair value of plan assets		
	Fair value as at January 1	275,493	255,890
	Interest income	43,649	28,748
	Remeasurement on plan assets	(12,612)	(9,145)
	Employer contributions	61,974	25,605
	Benefits paid	(10,899)	(25,605)
	Fair value as at December 31	357,605	275,493
32.8	Expense recognised in statement of profit or loss		
	Current service cost	43,696	26,454
	Interest (income) / expense - net	(4,163)	(4,969)
		39,533	21,485
32.9	Remeasurement recognised in other comprehensive income		
	Remeasurement of obligation	48,980	(30,226)
	Remeasurement of fair value of plan assets	(12,612)	(9,145)
	Remeasurements	36,368	(39,371)
32.10	Net recognised liability / (asset)		
	Balance as at January 1	26,770	(8,481)
	Expense for the year	39,533	21,485
	Employer contributions	(61,974)	(25,605)
	Remeasurement recognised in other		
	comprehensive income	(36,368)	39,371
	Balance as at December 31	(32,039)	26,770

32.11 Composition of plan assets:

	2023		2022			
	Rupees in thousand	%	Rupees in thousand	%		
	(Rupees in thousand)					
Cash at bank Mutual Funds	258,088 99,517	72.17 27.83	194,026 81,467	70.43 29.57		
	357,605	100.00	275,493	100.00		

Notes to and Forming Part of the **Financial Statements**

For the year ended December 31, 2023

	2023	2022
32.12 Actuarial assumptions		
Expected rate of increase in salaries		
- Management staff - Short-term - 1 year - Long-term - more than 1 year	10.00% 16.00%	10.00% 15.50%
Non-management staffShort-term - 1 yearLong-term - more than 1 year	10.00% 16.00%	10.00% 15.50%
Discount factor used	16.00%	14.50%

- 32.13 Pre-Retirement mortality was assumed to be SLIC (2001-05) for males and females, as the case may be, but rated down one year.
- 32.14 The Company ensures asset / liability matching by investing in short-term deposits and does not use derivatives to manage its risk.
- 32.15 The expected return on plan assets has been determined by considering the expected returns available on the assets underlying the current investment policy.

32.16 Sensitivity analysis for actuarial assumptions

The sensitivity of the defined benefit obligation to changes in the weighted principal assumptions is:

		Impact on defined benefit obligation		
	Change in assumption	Increase in assumption	Decrease in assumption	
		(Rupees in thousand)		
Discount rate at December 31	1%	(15,864)	18,288	
Future salary increases	1%	17,384	(15,331)	

If longevity increases by 1 year, the resultant decrease in obligation is insignificant.

The above sensitivity analysis are based on a change in an assumption while holding all other assumptions constant. In practice, this is unlikely to occur, and changes in some of the assumptions may be correlated. When calculating the sensitivity of the defined benefit obligation to significant actuarial assumptions the same method (present value of the defined benefit obligation calculated with the projected unit credit method at the end of the reporting period) has been applied as when calculating the gratuity liability recognised within the statement of financial position.

The methods and types of assumptions used in preparing the sensitivity analysis did not change compared to the previous period.

Notes to and Forming Part of the **Financial Statements**

For the year ended December 31, 2023

32.17 Historical information

	2023	2022	2021	2020	2019				
		Rupees in thousand							
As at December 31									
Present value of defined benefit obligation	325,566	302,263	247,409	207,226	258,137				
Fair value of plan assets	(357,605)	(275,493)	(255,890)	(243,423)	(206,938)				
Deficit / (surplus)	(32,039)	26,770	(8,481)	(36,197)	51,199				
Experience adjustments									
(Loss) / gain on obligation	48,980	(30,226)	(21,596)	39,065	(50,016)				
Loss on plan assets	(12,612)	(9,145)	(11,267)	(4,317)	(2,172)				
	36,368	(39,371)	(32,863)	34,748	(52,188)				

- 32.18 The expected return on plan assets is based on the market expectations and depends upon the asset portfolio of the fund, at the beginning of the period.
- 32.19 The expected return on plan assets was determined by considering the expected returns available on the assets underlying the current investment policy.

As per actuarial advice, the Company is expected to contribute Rs.30.08 million towards gratuity fund in 2024 (2023: Rs. 40.07 million).

The actuary conducts separate valuations for calculating contribution rates and the Company contributes to the gratuity fund according to the actuary's advice. Expense of the defined benefit plan is calculated by the actuary.

- 32.20 The weighted average duration of non-management employees is 19.93 years (2022: 2.65 years) and of management employees is 13.88 years (2022: 10.79 years).
- **32.21** Expected maturity analysis of undiscounted retirement benefit plan is as follows:

	Less than a year	Between 1 - 2 years	Between 2 - 5 years	Between 5 - 10 years	Over 10 years	Total			
	Rupees in thousand								
At December 31, 2023									
Retirement benefit plan	158,133	42,452	109,765	122,577	1,642,838	2,075,76			
At December 31, 2022									
Retirement benefit plan	78,361	39,826	112,404	129,028	1,222,258	1,581,87			

Notes to and Forming Part of the **Financial Statements**

For the year ended December 31, 2023

33. RELATED PARTY TRANSACTIONS

33.1 The related parties comprise related group companies, staff retirement benefits, directors, key management personnel and close members of the family of directors and key management personnel. The Company in the normal course of business carries out transactions with various related parties.

Transactions with related parties are as follows:

	Nature of relationship	Nature of transactions	(Rupees in thousand)	
i.	Associate company			
	CNH Industrial N.V. (formerly CNH Global N.V.)	Royalty paid Royalty charge	- 257,033	10,160 209,843
	Al Futtaim Logistics Company (LLC)	Services Rendered	-	133,317
ii.	Other related parties			
	Al-Ghazi Tractors Limited Staff Provident Fund	Contribution paid	88,514	23,170
	Al-Ghazi Tractors Limited Employees' Gratuity Fund	Contribution paid	61,974	25,605
	Key management personnel	Salaries and other employee benefits * Retirement benefits	210,680 17,171	162,031 26,906

^{*} Key management personnel includes CEO, CFO and all Head of the Departments.

The outstanding balances of related parties as at December 31, 2023 are included in trade and other payables. These are settled in the ordinary course of business.

33.2 Following are the related parties including associated companies with whom the Company had entered into transactions or have arrangements / agreements in place:

S. No.	Name of Related Party	Relationship	Direct Share Holding %	
1	Al-Futtaim Industries Company LLC	Parent	50.02%	
2	CNH Industrial N.V. (formerly CNH Global N.V.)	Associate	43.17%	

33.2.1 Al-Futtaim Industries Company (LLC) is a Company incorporated in Dubai.

33.2.2 CNH Industrial N.V. (formerly CNH Global N.V.) is a Company incorporated in the Netherlands.

Notes to and Forming Part of the Financial Statements

For the year ended December 31, 2023

34. REMUNERATION OF CHIEF EXECUTIVE, DIRECTORS AND EXECUTIVES

The aggregate amounts charged in the financial statements for remuneration, including all benefits, to the Chief Executive, Directors and Executives of the Company are as follows:

	Chief	Executive	Executives		Director					
	2023	2022	2023	2022	2023	2022				
	Rupees in thousand									
Managerial remuneration	1,381	5,707	-	2,398	261,900	98,047				
Bonus	-	-	-	-	8,080	2,479				
House rent	1,061	1,044	-	-	77,202	28,403				
Utilities	-	246	-	126	17,156	3,429				
Retirement benefits	253	7,936	-	-	31,447	36,063				
Leave passage	690	7,614	-	-	38,435	25,882				
	3,385	22,547	-	2,524	434,220	194,303				
Number of persons	1	2	0	1	49	46				

- The Chief Executive and Executives are also provided with Company maintained cars and are entitled to medical benefits in accordance with their entitlements.
- The Chief Executive is also provided with company maintained furnished accommodation. Further, the Chief Executive and Directors are entitled to other remuneration which is borne by the Parent Company therefore, it is not included here.
- Aggregate amount charged to statement of profit or loss for the year in respect of fee to director was Rs. 8.59 million (2022: Rs. 7.22 million).
- During the year, Mr. Javed Iqbal, CFO of the Company, served as the Acting CEO till September 26, 2023. Subsequently, Mr. Sakib Eltaff was appointed as the CEO of the Company.

35. FINANCIAL INSTRUMENTS AND RELATED DISCLOSURES

35.1 Financial risk factors

The Company's activities expose it to variety of financial risks namely market risks (including interest rate risk, currency risk and other price risk), credit risk and liquidity risk. The Company's overall risk management programme focuses on having cost effective funding as well as manage financial risk to minimise earnings volatility and provide maximum return to shareholders.

Notes to and Forming Part of the Financial Statements

For the year ended December 31, 2023

2022

35.2 Financial assets and liabilities by category and their respective maturities

209

846,213

Annual Report 2023

	Intere	st / mark-up b	earing	Non	Non interest bearing		
	Maturity up to one year	Maturity after one year	Sub-total	Maturity up to one year	Maturity after one year	Sub-total	Total
			Rupe	es in thousand			
AT DECEMBER 31, 2023							
FINANCIAL ASSETS							
Loans and receivables							
Loans and advances	_	-	-	11,509	3,459	14,968	14,9
Deposits	-	-	-	24,630	13,460	38,090	38,0
Interest accrued	-	-	-	3,371	· -	3,371	3,3
Other receivables	-	-	-	201	-	201	2
Cash and bank balances	544,387	-	544,387	1,179,062	-	1,179,062	1,723,4
	544,387	-	544,387	1,218,773	16,919	1,235,692	1,780,0
FINANCIAL LIABILITIES							
At amortised cost							
Trade and other payables	-	-	-	3,620,234	-	3,620,234	3,620,2
Unclaimed dividend	-	-	-	65,498	-	65,498	65,4
Short term borrowings	1,648,653	-	1,648,653	-	-	-	1,648,6
Lease liability	10,990	46,418	57,408	-	-	-	57,4
Unpaid dividend	-	· =	· =	2,416,858	=	2,416,858	2,416,8
	1,659,643	46,418	1,706,061	6,102,590	-	6,102,590	7,808,6
AT DECEMBER 31, 2022							
FINANCIAL ASSETS							
Loans and receivables							
Loans and advances	-	-	-	7,335	2,666	10,001	10,0
Deposits	-	-	-	365,297	17,807	383,104	383,
Interest accrued	-	-	-	1,550	-	1,550	1,
Trade receivables	-	-	-	161,820	-	161,820	161,
Other receivables	-	-	-	201	-	201	:
Cash and bank balances	427,067	-	427,067	300,923	-	300,923	727,
	427,067	-	427,067	837,126	20,473	857,599	1,284,6
FINANCIAL LIABILITIES							
At amortised cost							
Trade and other payables	-	-	-	2,521,394	-	2,521,394	2,521,3
Unclaimed dividend	-	-	-	75,351	-	75,351	75,3
Short term borrowings	3,709,372	-	3,709,372	-	-	-	3,709,
Lease liability	7,455	57,723	65,178	-	-	-	65,
Unpaid dividend	-	-	-	2,416,858	-	2,416,858	2,416,8
	3,716,827	57,723	3,774,550	5,013,603	-	5,013,603	8,788,1
Off balance sheet items							
Financial commitments:							
Contracts for capital 6							460,9
Letters of credit and g	guarantee						3,414,1
2023							3,875,0

Annual Report 2023

Notes to and Forming Part of the **Financial Statements**

For the year ended December 31, 2023

The effective mark-up rates for the monetary financial assets are mentioned in respective notes to the financial statements.

(i) Concentrations of credit risk

Credit risk represents the accounting loss that would be recognised at the reporting date if counterparties failed to perform as contracted. Financial assets are written of when there is no reasonable expectation of recovery such as a debtor failing to engage in a repayment plan of the Company. Out of the total financial assets of Rs. 1,780.08 million (2022: Rs. 1,284.67 million) the financial assets exposed to the credit risk amount to Rs. 946.41 million (2022: Rs. 1,050.02 million) which mainly comprise of balances with banks.

The Company places surplus funds with various reputed banks having credit ratings ranging from "A-1" to "A-1+" as assigned by credit rating agencies. The Company monitors its exposure to a single bank its ratings on continuous basis.

The Company's products are mainly sold against cash or demand drafts issued by Zarai Taraqiati Bank Limited (ZTBL) and certain other commercial banks. Hence, the Company believes that it is not exposed to credit risk against tractor sales. As of December 31, 2023, there are no trade receivables which relate to independent customers.

Loans to employees are not exposed to any material credit risk and are secured against the retirement benefits of the respective employees.

Other receivables are not exposed to any significant credit risk.

Deposits have been placed mainly with government institutions, hence exposed to no significant credit risk.

The management does not expect any losses from non-performance by these counterparts.

(ii) Liquidity risk

Liquidity risk is the risk that an entity will encounter difficulties in meeting obligations associated with financial liabilities. Prudent liquidity risk management implies maintaining sufficient cash, the availability of funding through an adequate amount of committed credit facilities and the ability to close out market positions.

The Company's liquidity management involves projecting cash flows and considering the level of liquid assets necessary to meet these monitoring statement of financial position liquidity ratios against internal and external regulatory requirements and maintaining debt financing plans.

Notes to and Forming Part of the **Financial Statements**

For the year ended December 31, 2023

The following are the contractual maturities of financial liabilities, including interest payments and excluding the impact of netting agreements:

			2023		
	Carrying amount	Contractual cash flows	Six months or less	Six to twelve months	One to five years
		F	Rupees in thousar	ıd	
Financial liabilities					
Trade and other payables	3,620,234	(3,620,234)	(3,620,234)	-	-
Unclaimed dividend	65,498	(65,498)	(65,498)	-	
Unpaid dividend	2,416,858	(2,416,858)	(2,416,858)	-	
Lease liability	57,408	(76,241)	(9,206)	(10,126)	(56,909
Short term financing	1,648,653	(1,648,653)	(1,648,653)	-	
	7,808,651	(7,827,484)	(7,760,449)	(10,126)	(56,909
			2023		
	Carrying amount	Contractual cash flows	Six months or less	Six to twelve months	One to five years
		ı	Rupees in thousar	ıd	
Financial liabilities					
Trade and other payables	2,521,394	(2,521,394)	(2,521,394)	-	
Unclaimed dividend	75,351	(75,351)	(75,351)	-	
Unpaid dividend	2,416,858	(2,416,858)	(2,416,858)	-	
Lease liability	65,178	(93,815)	(8,368)	(9,206)	(76,24
Short term financing	3,709,372	(3,709,372)	(3,709,372)	-	

(iii) Market risk

a) Currency risk

Currency risk is the risk that the fair value or future cash flow of the financial instruments, will fluctuate because of changes in foreign currency rates. Foreign currency risk arises mainly where receivables and payables exist due to foreign currency transactions. At December 31, 2023 trade and other payables exposed to foreign currency risk amount to Rs. 2,018.09 million (2022: Rs. 563.03 million).

The company imports raw materials and components in US Dollar and is exposed to Rupee / US Dollar exchange risk. If the Pakistan Rupee had weakened / strengthened by 4% against US Dollar with all other variables held constant, profit before tax for the year would have been lower/ higher by Rs. 80.72 million (2022: Rs. 22.52 million), mainly as a result of foreign exchange losses / gains on settlement of US Dollar denominated trade payables.

The sensitivity of foreign exchange rate looks at the outstanding foreign exchange balances of the Company only as at the statement of financial position date and assumes this is the position for the year. The volatility percentages for movement in foreign exchange rates have been used due to the fact that historically (five years) rates have moved on average basis by the mentioned percentage per annum.

Notes to and Forming Part of the Financial Statements

For the year ended December 31, 2023

b) Interest rate risk

Interest rate risk is the risk that the value of a financial instrument will fluctuate due to changes in the market interest rates. The Company's interest rate risk arises from short-term financing which includes running finance facilities (note 19), cash and bank in savings accounts and deposit accounts (note 13). Short-term financing availed at variable rates expose the Company to cash flow interest rate risk.

As at December 31, 2023, the Company's interest bearing financial assets amounted to Rs. 544.39 million (2022: Rs. 427.07 million) and liabilities of Rs. 1,648.65 million (2022: Rs. 3,710 million) had the interest rate varied by 100 basis points with all the other variables held constant, profit before tax for the year would have been approximately higher / lower by Rs. 11.04 million (2022: Rs. 32.82 million) as a result of lower / higher interest income on savings and deposit accounts.

c) Price risk

Price risk is the risk that fair value of a financial instrument will fluctuate as a result of changes in market prices, whether those changes are caused by factors specific to the fund or it's management company.

There is no exposure to price risk as at December 31, 2023 as the Company does not hold any financial assets subject to price risk.

(iv) Fair values of the financial instruments

Fair value is the price that would be received to sell an asset or paid to transfer a liability in an orderly transaction in the principal (or most advantageous) market at the measurement date under current market conditions (i.e. an exit price) regardless of whether that price is directly observable or estimated using another valuation technique.

As at December 31, 2023, all financial assets and financial liabilities are carried at amortised cost.

The carrying value of all financial assets and liabilities reflected in these financial statements approximate their fair values. The Company classifies fair value measurements using a fair value hierarchy that reflects the significance of the inputs used in making the measurements. The fair value hierarchy has the following levels:

- a) Quoted prices (unadjusted) in active markets for identical assets or liabilities (level 1).
- b) Inputs other than quoted prices included within level 1 that are observable for the asset or liability, either directly (that is, as prices) or indirectly (that is, derived from prices) (level 2).
- c) Inputs for the asset or liability that are not based on observable market data (that is, unobservable inputs) (level 3).

The Company recognises transfers between levels of the fair value hierarchy at the end of the reporting period during which the transfer has occurred.

The Company's policy for determining when transfers between levels in the hierarchy have occurred includes monitoring of the following factors:

- changes in market and trading activity (e.g. significant increases / decreases in activity).
- changes in inputs used in valuation techniques (e.g. inputs becoming / ceasing to be observable in the market).

There were no financial instruments classifiable under level 1, 2 or 3 of the fair value hierarchy during the year.

Notes to and Forming Part of the Financial Statements

For the year ended December 31, 2023

36. CAPITAL RISK MANAGEMENT

The Company's objectives when managing capital are to safeguard the entity's ability to continue as a going concern, so that it can continue to provide adequate returns for shareholders and benefits for other stakeholders.

The Company manages its capital structure and makes adjustments to it in the light of changes in economic conditions. To maintain or adjust the capital structure, the Company may adjust the dividend payment to shareholders or issue new shares.

2023

2022

37.	PLANT CAPACITY AND PRODUCTION		
	Plant capacity (single shift) - units	30,000	30,000
	Actual production - units	14,317	21,216
	Actual production of tractors varies in line with the market demand.		
		2023	2022
38.	NUMBER OF EMPLOYEES		
38.1	Number of employees including contractual employees at 31 December	410	393
38.2	Average number of employees including contractual employees during the year	407	389

39. CORRESPONDING FIGURES

Corresponding figures have been re-arranged and reclassified, wherever necessary, for the purpose of comparison and better presentation the effect of which is immaterial to the financial statements.

40. SUBSEQUENT EVENTS

The Board of Directors in their meeting held on 22 March 2024 have proposed a final cash dividend of Rs. Nil per share amounting to Rs. Nil (2022: Nil per share amounting to Nil) subject to approval of the Company in the forthcoming annual general meeting.

41. DATE OF AUTHORISATION FOR ISSUE

These financial statements were authorised for issue on 22 March 2024 by the Board of Directors. The directors have the power to amend and reissue the financial statements.







Notes

Investor Feedback Form

To request information	or submi	t a comment / query to the Company, please complete the following ar
return this page to-		
Company Secretary Tractor House, 102-B, 16th East Street, DHA F Off. Korangi Road, Ka		
Comment / Query		:
Name		:
Permanent Mailing Ad	dress	:
For the year ended Decemb	oer 31, 202	3
Contact Numbers	(Tel)	:
	(Fax)	:
Email	, ,	:
Name of Company		:
(If Applicable)		
Designation (If Applicable)		:
Company Address		:
(If Applicable)		
· · · · · · · · · · · · · · · · · · ·		



Date:

FAMCO ASSOCIATES (PVT) LTD.

8-F, Near Hotel Faran, Nursery Block 6, P.E.C.H.S. Shahra-e-Faisal Karachi.

Dear Sirs,

ELECTRONIC CREDIT MANDATE FORM (MANDATORY)

Name of share-holder/certificate-holder :	
Folio Number/CDC Account No. :	Company/Entity:
Contact number :	
Title of Bank Account :	
IBAN Number (see Note below)	
Name of Bank :	
Bank branch name & full mailing address :	
CNIC No. (copy attached) :	
NTN (in case of corporate entity)	
Cell / Landline number :	

I hereby communicate to receive my future dividends directly in my bank account as detailed below:

Company/Modaraba informed in case of any changes in the said particulars in future.

It is stated that the above particulars given by me are correct and to the best of my knowledge; I shall keep the

Shareholder/Certificate-holder's Signature

Notes and Instructions:

- 1. Please provide complete IBAN Number (24 digits), after checking with your concerned branch to enable electronic credit directly into your bank account.
- 2. The payment of cash dividend will be processed based on the account number alone. Company/Modaraba will rely on the account number as per Shareholder/Certificate holder's instructions and shall not be responsible for any loss, damage, liability or claim arising, directly or indirectly, from any error, delay, or failure in performance of any of its obligations hereunder which is caused by incorrect payment instructions and /or due to any event beyond the control of the Company/Modaraba.
- 3. Shareholders holding shares in physical form must submit this form separately for each Company/ Modaraba where they hold their shares/Modaraba Certificates quoting their folio number.
- 4. CDC shareholders are requested to submit their D ividend Mandate d irectly to t heir broker (participant)/CDC Investor Accounts Services. It is not required to file separate form for each Company.

Form of Proxy



mambar(a) of Al Cha=: To	ootoro Limitad and bal	ding	andinan, al
		_	ordinary shares,
as per Registered Folio			
nereby appoint		of	
or failing him,		of	, to vote for me/us and on
my/our behalf at the 41 st /	Annual General Meet	ting of Al-Ghazi Tractors	Limited to be held on Thursday,
∆nril 25, 2024 at 3:00 PM	l at Pearl Continenta	l Hotel Karachi as well as	through video-link arrangement.
ipin 20, 2024 at 0.00 i in	i de i dani donumenta	riotoi, italiaoni ao won ao	tinough video inik dirangement.
Signed on this	day of	, 2024 in the pre	conce of
signed on this	uay oi	, 2024 in the pres	Serice Of.
			Signature of
			member(s)
			across Revenue Stamp
			Revenue Stamp of appropriate
			Revenue Stamp
1. Signature:		2. Signature:	Revenue Stamp of appropriate
1. Signature: Name:			Revenue Stamp of appropriate value
Name:		Name:	Revenue Stamp of appropriate value
_		Name:	Revenue Stamp of appropriate value
Name:		Name:	Revenue Stamp of appropriate value
Name:		Name: Address:	Revenue Stamp of appropriate value

Important

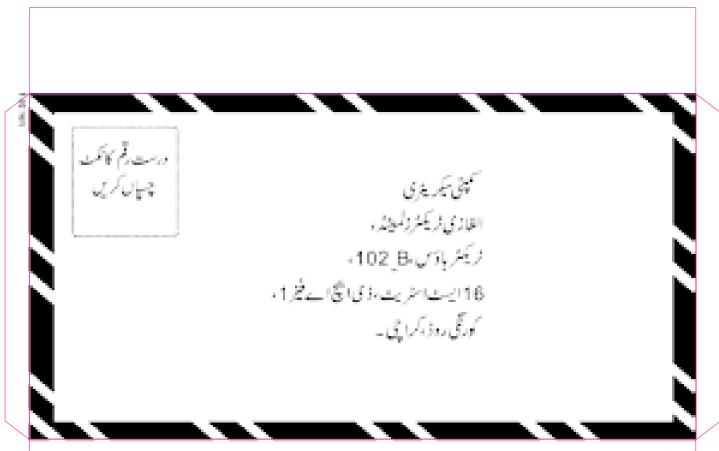
- 1. A member entitled to attend a General Meeting is entitled to appoint a proxy to attend and vote instead of him. No person shall act as proxy (except for a corporation) unless he is entitled to be present and vote in his own right.
- 2. The instrument appointing a proxy should be signed by the member or by his attorney duly authorized in writing. If the member is a corporation, its common seal (if any) should be affixed to the instrument.
- 3. The proxies shall be deposited at the Registered Office of the Company not less than 48 hours before the time of the meeting.

AFFIX CORRECT POSTAGE The Company Secretary Al-Ghazi Tractors Limited Tractor House, 102-B. 16th East Street, DHA Phase I, Off. Korangi Road, Karachi.

الغازی ٹریکٹر کمیٹڑ نمائندگی (پیراکسی) کا فارم



ليو يہال	بمطابق رجسٹرڈ فو	ٹر کمیٹڈ اور حق ملکیت رکھتے ہوئے عمومی شیئر ز	نخیثیت تمبر (ز) الغازی ٹری ^ل
اہوں، یاان کے ناجانے پر	_ کواپنی جانب سے منتخب کر ·		ىماكن
41 ویں سالانہ اجلاسِ عام میں میری / ہماری جگہ اور میری	_ کوالغازی ٹریکٹر زلمیٹڈ کے		ما کن
ر بذریعہ ویڈیولنک انتظام سے دوٹ دینے کیلئے نما ئندہ مقرر	ں ہوٹل، کراچی کے ساتھ ساتھ	3:0 بج جمعرات، 25اپریل 2024 کوپرل کانٹی نیٹٹا	ا ہماری طرف سے دو پہر 0
			ر تاہوں۔
بُو د گی میں دستخط کیے گئے:	_ 2024 کوان گواہان کی مو	کے دن	روز
	_ 2_ رستخط:		[- وتشخط:
	نام:		نام:
	:;;; _		پة: ۔
شاختی کارڈیاپاسپورٹ نمبر:	_	كارڈيايا سپورٹ نمبر:	قومی کمپیوٹرائزڈشاختی
			قابلِ توجه:
		ور ووٹ دینے کا استحقاق رکھنے والا کو ئی بھی ممبر اجلاس میں	









Tractor House Plot No 102-8: 16th Fast Street. DKA Phase-1: Off Karangi Road. Karachi Pakistan